

### DRAFT

Sac san francisco arts commission

## FY 2026 & FY 2027 Proposed Budget

Budget and Finance Committee Hearing June 12, 2025

La Rose des Vents by Jean-Michel Othoniel, 2015; Photo by Ethan Kaplan Photography

### Mission of the Arts Commission



Rúupaywa: Songs of the Watershed by Walter Kitundu, 2022; Alameda Creek Watershed Center, Sunol Photo by Ethan Kaplan Photography

The San Francisco Arts Commission is the City agency that champions the arts as essential to daily life by investing in a vibrant arts community, enlivening the urban environment, and shaping innovative cultural policy.

#### **Department Objectives & Goals:**

- Invest in a vibrant Arts Community
- Enliven the Urban Environment
- Shape Innovative Cultural Policy
- Build Public Awareness of the Value and Benefits of the Arts
- Improve Operations to Better Serve the San Francisco Arts Ecosystem

# Supporting San Francisco's Arts & Cultural Ecosystem: SFAC Core Programs

**Community Investments** 

**Art Vendor Program** 

**SFAC Galleries** 

\$12M

in grants awarded in FY2025

150+

Supported Local Artists, Nonprofit Arts & Cultural Organizations 227

Active Licensed Art Vendors 49

6,350

Gallery Exhibitions, Tours & Public Programs **Gallery Visitors** 

**Public Art Program & Civic Art Collection** 

4,000

Over 4,000 pieces in the Civic Art Collection

42

Completed Conservation & Vandalism Abatement Projects

18

New Artwork Commissions/ Purchases in FY2024 105

Monuments & Memorials



# Supporting San Francisco's Arts & Cultural Ecosystem: Cultural Centers

Community Investments: Investing in our Cultural Centers

- Funding Support of Physical and Virtual Cultural Centers
- Ongoing Seismic improvements at AAACC & MCCLA

\$2.85M

in general operating support for FY2026















## Putting the Art in City Partnerships:













CITY AND COUNTY OF SAN FRANCISCO

























San Francisco Public Library









SUPPORTIVE HOUSING









# **Bringing Together San Francisco Arts & Culture:**

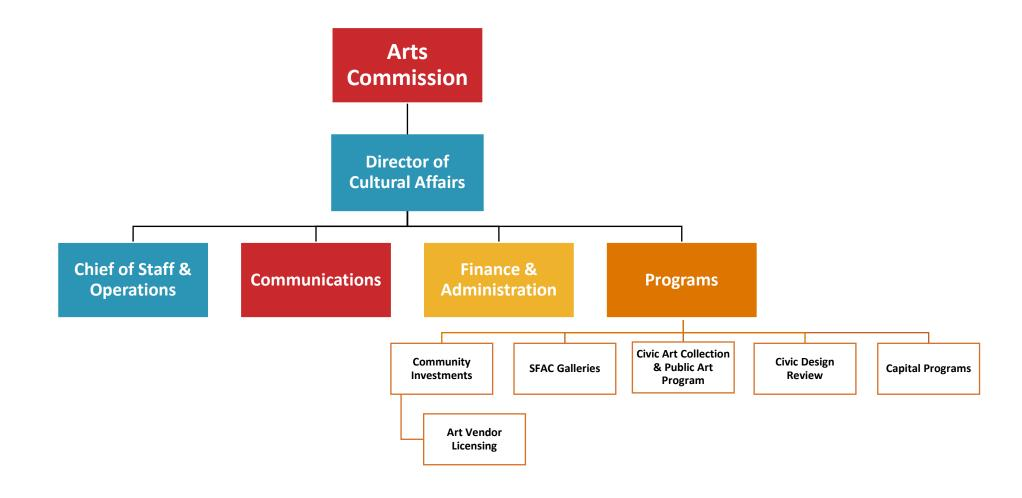




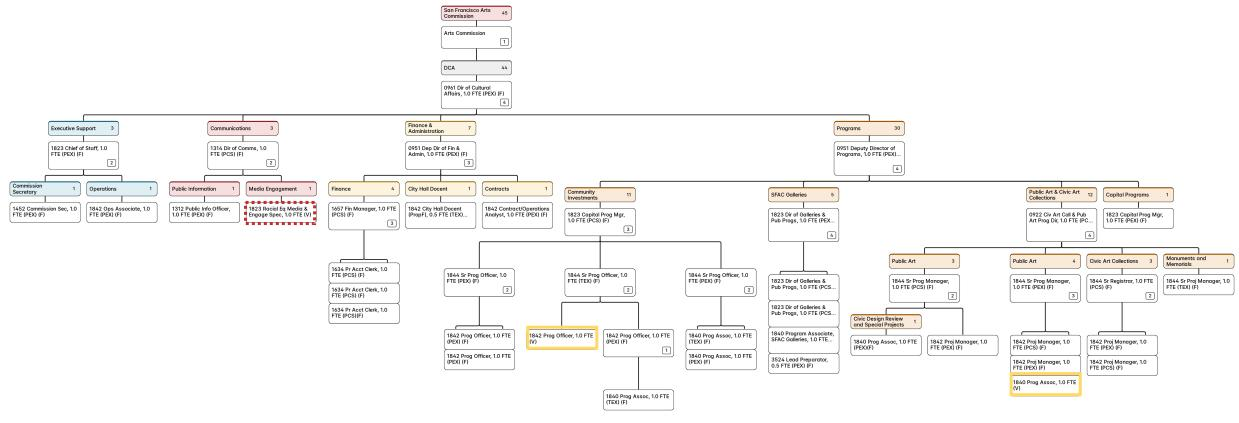




## Sac san francisco Organization Chart



## sfac san francisco Detailed Org Chart



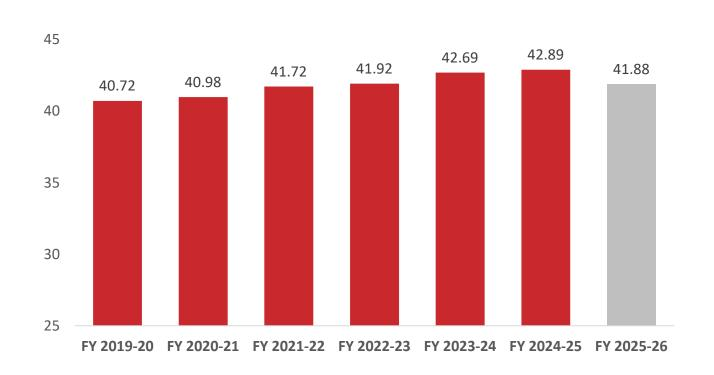
Total FTE: 43

Vacant Positions: 2 (Duration of Vacancy < 1 month)

Position Eliminated in Mayor's Budget Proposal: 1


## **Arts Commission Staffing Overview**

**Historical Staffing Levels Since FY 2019-2020** 





## **Budgeted Revenues**



Portrait of a Phenomenal Woman by Lava Thomas, 2024 Photo by SFAC Staf

ART Revenues by Funding Source (in Millions)				
	FY25	FY26	FY27	
Hotel Tax (Prop E Annual Revenue)	14.20	13.09	13.70	
General Fund <sup>[1]</sup>	6.41	6.16	6.33	
Interdepartmental Services	1.85	1.13	1.14	
Shaping Legacy (Mellon Grant)	1.50	-	-	
Other	3.04	2.51	2.00	
Total Operating Budget	27.00	22.89	23.17	
Cultural Centers and Collections - Capital	2.91	1.53	1.02	
Total Capital Budget	2.91	<b>1.53</b> <sup>[2]</sup>	<b>1.02</b> <sup>[2]</sup>	
Total Budget - (Operating + Capital)	29.91	24.42	24.19	

<sup>[1]</sup> FY26 and FY27 include General Fund target cuts



<sup>[2]</sup> FY26 and FY27 include CPC recommended capital allocations for the Cultural Centers and Civic Collection

## **Budgeted Expenditures**

ART Expenditures by Program (in Millions) [1]				
	FY25	FY26	FY27	
Community Investments	16.79	14.36	14.46	
Symphony Charter Allocation [2]	4.42	4.52	4.60	
Administration	2.19	1.90	1.95	
Shaping Legacy (Mellon Grant)	1.50	-	-	
Public Art & Civic Collection [3]	0.85	0.98	1.01	
Municipal Galleries [4]	0.94	0.77	0.79	
Other	0.31	0.36	0.36	
Total Operating Budget	27.00	22.89	23.17	
Cultural Centers and Collections - Capital	2.91	1.53	1.02	
Total Capital Budget	2.91	<b>1.53</b> <sup>[5]</sup>	<b>1.02</b> <sup>[5]</sup>	
Total Budget - (Operating + Capital)	29.91	24.42	24.19	

<sup>[1]</sup> FY26 and FY27 include General Fund target cuts



Bow by Walter Hood, 2022; Photo by Ethan Kaplan Photography



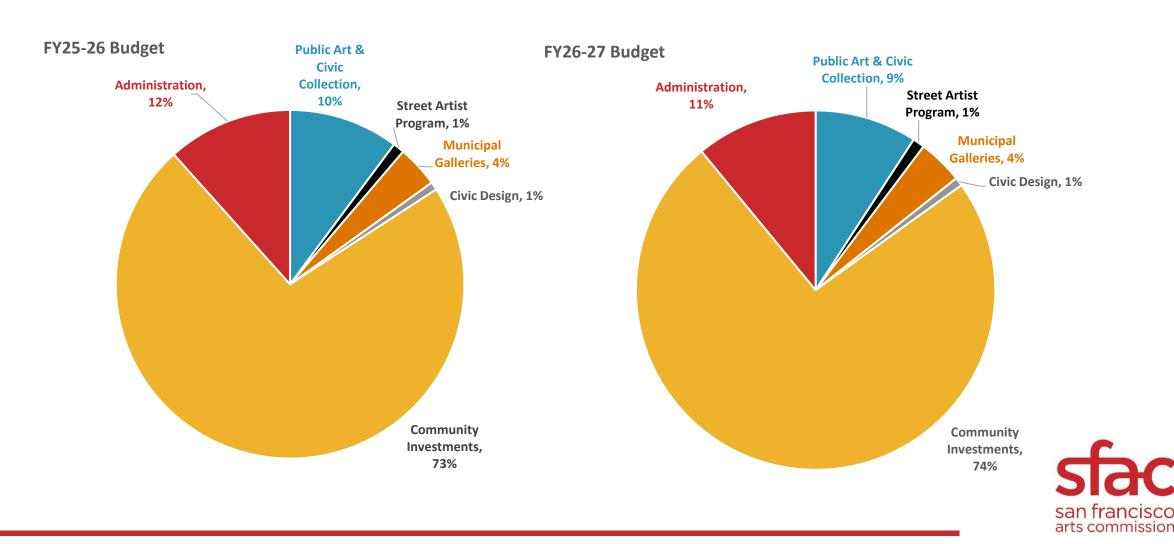
<sup>[2]</sup> Per Charter Section 16.106

<sup>[3]</sup> Public Art & Civic Collection figures exclude Art Enrichment funds budgeted in other departments

<sup>[4]</sup> FY26 and FY27 include projected grant awards

<sup>&</sup>lt;sup>[5]</sup> FY26 and FY27 include CPC recommended capital allocations for the Cultural Centers and Civic Collection

## **Budgeted Amounts Per Work Area**



### Performance Measures

- Build Public Awareness of the Value and Benefits of the Arts
  - Number of Arts and Culture Events Funded by the Arts Commission in a year
- Enliven the Urban Environment
  - Number of Permanently-sited artworks accessible to the public during the fiscal year
- Invest in a Vibrant Arts Community
  - Number of Payments to Individual Artists by the Arts Commission





Restoration and Relocation of *Invocation* by Pepe Ozan, 2004/2025 Images by SFAC Stai

## **Questions?**



The Only Blue Is The Sky by Craig Calderwood, 2024; Image Courtesy of SFO Airport





## Thank You!