File No	220094	Committee Item No	5	
		Board Item No.		

# **COMMITTEE/BOARD OF SUPERVISORS**

AGENDA PACKET CONTENTS LIST

Committee: Budget and Finance Committee Date March 16, 2022 Board of Supervisors Meeting Date
Cmte Board
Motion   Resolution   Ordinance   Legislative Digest   Budget and Legislative Analyst Report   Youth Commission Report   Introduction Form   Department/Agency Cover Letter and/or Report   MOU   Grant Information Form   Grant Budget   Subcontract Budget   Subcontract Budget   Contract/Agreement   Form 126 – Ethics Commission   Award Letter   Application   Public Correspondence
OTHER (Use back side if additional space is needed)
□ Draft Loan Agreement   □ Draft Developer Fee Agreement   □ Draft Secured Promissory Note   □ Draft Deed of Trust   □ Declaration of Restrictions   □ Secured Promissory Note - BMR   □ Secured Promissory Note - Deferred Loan   □ Secured Promissory Note - Market Rate Loan   □ Loan Committee - Gap, PASS, Loan Evaluation Request - 10/15/2021   □ General Plan Referral - 2/10/22
Completed by: Brent Jalipa Date March 8, 2022 Completed by: Brent Jalipa Date

1	[Loan Agreement - CCDC Throughline, L.L.C 777 Broadway Street, 1525 Grant Avenue, and
	1207 Mason Street - Not to Exceed \$26,286,000]
_	

Resolution approving and authorizing the execution of a Loan Agreement with CCDC Throughline L.L.C., a California limited liability corporation, in an aggregate total amount not to exceed \$26,286,000 for a minimum term of 55 years for a portion of the loan amount and maximum terms of 40 years for other portions of the loan amount based on the requirements of the funding sources, to finance the acquisition and rehabilitation of three existing 100% affordable multifamily rental housing projects for low income households, known as "Throughline Apartments," consisting of 88 rental units and four commercial spaces in three buildings located at 777 Broadway, 1525 Grant Avenue, and 1207 Mason Street; and adopting findings that the Loan Agreement is consistent with the General Plan, and the eight priority

WHEREAS, The City and County of San Francisco, acting through the Mayor's Office of Housing and Community Development ("MOHCD"), administers a variety of housing programs that provide financing for the development of new housing and the rehabilitation of single- and multi-family housing for low- and moderate-income households in San Francisco; and

WHEREAS, The City and County of San Francisco is authorized under a contract with the United States Department of Housing and Urban Development ("HUD") pursuant to Title I of the Housing and Community Development Act of 1974 (42 U.S.C. §§ 5301 et seq.), to distribute Community Development Block Grant ("CDBG") funds for the specific and special purpose of increasing the housing stock in the City for low- and very low-income persons; and

policies of Planning Code, Section 101.1.

WHEREAS, In November 2012, the voters of the City approved Proposition C, which
established a Housing Trust Fund to provide funds for the creation, acquisition, and
rehabilitation of rental and ownership housing affordable to households earning up to 120%
of the area median income, including, without limitation, the acquisition of land for such
purpose (the "HTF Funds"); under Section 16.110 et seq. of the San Francisco City
Charter, the City is authorized to provide funds from the Housing Trust Fund for the
development of affordable housing; and
WHEREAS, Among its programs, MOHCD administers the Preservation and

WHEREAS, Among its programs, MOHCD administers the Preservation and Seismic Safety Program ("PASS Program"), which provides low-cost and long-term financing for the acquisition, rehabilitation, and preservation of multi-family housing as well as seismic retrofits. The PASS Program plays a critical role in advancing the City's anti-eviction and preservation strategies by providing access to a nimble source of financing not currently available on the conventional market; and

WHEREAS, MOHCD enters into loan agreements with affordable housing developers and operators; administers loan agreements; reviews annual audits and monitoring reports; monitors compliance with affordable housing requirements in accordance with capital funding regulatory agreements; and if necessary, takes appropriate action to enforce compliance; and

WHEREAS, CCDC Throughline L.L.C., (or an affiliate thereof or successor thereto) (the "Borrower") desires to acquire and rehabilitate 88 units of affordable residential rental housing and four commercial spaces located at 777 Broadway ("Bayside"), 1525 Grant Avenue ("Tower"), and 1207 Mason Street ("Consorcia"), San Francisco, California 94133-108 (the "Project"); and

WHEREAS, The Project is found to be categorically exempt from the California Environmental Quality Act ("CEQA") as all three buildings are categorized as Historic

1	Resources, with no preservation designation under The Planning Department's		
2	Preservation Bulletin No. 16, which outlines the CEQA review process for Historic		
3	Resources and limits the Planning Department's review of the Project to the exterior		
4	façade, and is consistent, on balance, with the General Plan, and with the eight priority		
5	policies of Planning Code, Section 101.1, and made findings in connection therewith (the		
6	"General Plan Consistency Determination"), a copy of which is on file with the Clerk of the		
7	Board of Supervisors in File No. 220094 and is incorporated into this Resolution by		
8	reference; and		
9	WHEREAS, On October 15, 2021, the Citywide Affordable Housing Loan		
10	Committee, consisting of MOHCD, Department of Homeless and Supportive Housing, the		
11	Office of Community Investment and Infrastructure, and the Controller's Office of Public		
12	Finance, recommended approval to the Mayor of a loan for the Project in an amount not to		
13	exceed \$26,286,000; and		
14	WHEREAS, The City and County of San Francisco previously provided several		
15	loans for acquisition and rehabilitation of the Project, and MOHCD and Borrower have		
16	agreed to consolidate such existing loans to the Project in an amount up to \$6,125,000;		
17	and		
18	WHEREAS, On October 15, 2021, the Citywide Affordable Housing Loan		
19	Committee, consisting of MOHCD, Department of Homeless and Supportive Housing, the		
20	Office of Community Investment and Infrastructure, and the Controller's Office of Public		
21	Finance agreed to forgive the accrued interest on the existing loans to the Project in an		
22	amount up to \$2,399,000; and		
23	WHEREAS, The Borrower has requested a senior permanent loan in an amount up		
24	to \$8,499,000 of PASS Program funds and \$14,840,000 in HTF-CDBG funds for costs of		

rehabilitation and acquisition, for a total aggregate loan for the Project not to exceed \$26,286,000; and

WHEREAS, To leverage equity from an allocation of low-income housing tax credits, issuance of tax exempt bonds, and other funding sources in order for the Sponsor to construct the Project, MOHCD desires to provide a loan in the amount not to exceed \$26,286,000 to the Sponsor pursuant to a Loan Agreement ("Agreement") in substantially the form on file with the Clerk of the Board of Supervisors in File No. 220094, and in such final form as approved by the Director of MOHCD and the City Attorney; and

WHEREAS, The material terms of the Agreement include: (i) a minimum term of 55 years for a portion of the loan amount; 40 years for the portion of the loan amount based on the requirements of the PASS Program funding sources; (ii) interest rates shall be set at distinct rates for portions of the funds as follows: up to the Applicable Federal Rate, compounded annually, for the existing consolidated loan, and PASS Program interest rates of up to 3.87289%, 0.95763%, and 0.95763%; (iii) annual repayment of a portion of the loan through residual receipts Project; (iv) the Project shall be restricted for (a) the Seventy Fifth (75th) anniversary of the date the Deed of Trust is recorded in the Recorder's Office of San Francisco County, even if the Loan is repaid or otherwise satisfied or the Deed of Trust is reconveyed or (b) the end of the Life of the Project; provided, however, that if the Life of the Project is less than 75 years due to casualty, then the end date of the Life of the Project controls, as affordable housing to low-income households with annual maximum rent and income established by MOHCD; (v) the loan shall be secured by a deed of trust recorded against the Sponsor's interest in the Project; now, therefore, be it

RESOLVED, That the Board of Supervisors hereby finds that Project is consistent with the General Plan, and eight priority policies of Planning Code, Section 101.1, or the same reasons as set forth in the General Plan Consistency Determination; and, be it

FURTHER RESOLVED, That the Board of Supervisors hereby approves the Agreement and authorizes the Mayor and the Director of MOHCD or his designee to enter into any amendments or modifications to the Agreement (including, without limitation, preparation and attachment or, or changes to, any of all of the exhibits and ancillary agreements) and any other documents or instruments necessary in connection therewith that the Acting Director determines, in consultation with the City Attorney, are in the best interest of the City, do not materially increase the obligations or liabilities for the City or materially diminish the benefits of the City, are necessary or advisable to effectuate the purposes and intent of this Resolution and are in compliance with all applicable laws, including the City Charter; and, be it

FURTHER RESOLVED, That the Board of Supervisors hereby authorizes and delegates to the Mayor and Director of MOHCD, and his designee, the authority to undertake any actions necessary to protect the City's financial security in the Project and enforce the affordable housing restrictions, which may include, curing the default under a senior loan; and, be it

FURTHER RESOLVED, That all actions authorized and directed by this Resolution and heretofore taken are hereby ratified, approved and confirmed by this Board of Supervisors; and, be it

FURTHER RESOLVED, That within thirty (30) days of the Agreement being fully executed by all parties, MOHCD shall provide the final Agreement to the Clerk of the Board for inclusion into the official file.

1	RECOMMENDED:
2	
3	/s/ Eric D. Shaw
4	Eric D. Shaw
5	Director, Mayor's Office of Housing and Community Development
6	
7	
8	
9	
10	
11	
12	
13	
14	
15	
16	
17	
18	
19	
20	
21	
22	
23	
24	
25	

Item 5	Department:
File 22-0094	Mayor's Office of Housing and Community Development

#### **EXECUTIVE SUMMARY**

#### **Legislative Objectives**

The proposed resolution would approve a loan amount not to exceed \$26,286,000 for the
acquisition and rehabilitation of three existing affordable multi-family buildings, known as
the "Throughline Apartments," with 88 residential and four commercial units, located at
777 Broadway (Bayside), 1204 Mason Street (Consorcia) and 1525-1529 Grant Avenue
(Tower).

#### **Key Points**

- Two of the three properties—Consorcia and Tower—were placed in Tier 4 of the Mandatory Soft Story Retrofit Program (MSSP) in 2013 by the Department of Building Inspection. The deadline to complete the mandatory seismic retrofitting of these buildings has been extended to October and November 2023, respectively. Chinatown Community Development Center (CCDC) sponsored an application to the Mayor's Office of Housing and Community Development (MOHCD) to finance the acquisition and rehabilitation of these properties as a single project in order to achieve savings in legal and financing costs.
- At the recommendation of the Budget & Legislative Analyst, the Department is expected to request an amendment to the proposed resolution that memorializes the Department's intention to include an option and right of first refusal to acquire the Throughline properties upon transfer of sale.

#### **Fiscal Impact**

The cost of the rehabilitation project for the three project sites is \$31,223,750, or \$354,815
per unit. The proposed \$26,286,000 loan agreement's primary sources of funds are the
Community Development Block Grant and Preservation and Seismic Safety Program bond
funds.

#### **Policy Consideration**

• The current project proforma makes two assumptions about the ability to generate increased rent revenue: (1) that newly vacant units can be rented at the maximum allowable income level; and (2) that HUD will approve a Rent Comparison Study, which will restore the recently reduced Section 8 subsidies associated with the Bayside units. In addition, current contingencies for both soft and hard development costs for the project are below MOHCD standards. Given that actual tenant rents may be less than assumed in the project proforma included in the proposed loan package, outside or additional City funding may need to be identified for ongoing operating costs for the three projects.

#### Recommendation

Approve the proposed resolution, as amended by the Department.

#### MANDATE STATEMENT

City Charter Section 9.118(b) states that any contract entered into by a department, board or commission that (1) has a term of more than ten years, (2) requires expenditures of \$10 million or more, or (3) requires a modification of more than \$500,000 is subject to Board of Supervisors approval.

#### **BACKGROUND**

#### **Mandatory Soft Story Retrofit Program**

In 2013, the Board of Supervisors passed an ordinance amending the Building Code to establish a Mandatory Soft Story Retrofit Program (MSSP) to ensure the safety of San Francisco's housing stock through the retrofit of older, wood-framed multi-family buildings that include housing over a non-housing ground floor space that has less stability for lateral load resistance, creating a soft-story condition. The Department of Building Inspection (DBI) enforces compliance for the 2,800 buildings that were determined to have a soft-story vulnerability, and established a tiered system to create timelines for submitting permit applications and completing work. DBI placed 1204 Mason (Consorcia) and 1525-29 Grant Avenue (Tower) in Tier 4, which requires permit applications for the seismic retrofit work by September 15, 2018, with work completed by September 16, 2020. The deadline for completion of work has been extended to October and November 2023 for Consorcia and Tower, respectively.

#### **Preservation and Seismic Safety Program**

The Preservation and Seismic Safety Program (PASS) provides low-cost and long-term financing to fund seismic retrofits, as well as the acquisition, rehabilitation, and preservation of affordable multi-family housing. PASS was created to complement the City's anti-displacement and preservation strategy. PASS is funded by repurposing \$260.7 million in underutilized bond authority from the 1992 Seismic Safety Loan Program, as approved by the voters in 2016. PASS loans may include market interest rate, below market interest rates, and deferred interest payments.

#### Chinatown Community Development Center (CCDC)

Chinatown Community Development Center (CCDC) has built and rehabilitated 36 properties in San Francisco, including 874 units for seniors and 314 supportive housing units. According to the loan evaluation for the proposed loan, starting in 2015, CCDC assumed ownership of all 526 public housing units in Chinatown through HUD's Rental Assistance Demonstration Program and completed \$150 million in renovations. In 2017, CCDC launched its Small Sites and Single Room Occupancy (SRO) Programs to acquire and renovate Chinatown buildings housing vulnerable residents.

#### **Throughline Apartments Project**

According to the Project's Affordable Housing Loan Committee Evaluation Report, in March 2018, CCDC proposed to MOHCD the syndication<sup>1</sup> of three properties in its portfolio (Bayside, Consorcia, and Tower) as a single scattered site development project called the Throughline Apartments, to: (1) achieve some economies of scale by bundling three project rehabilitations into one project – saving in administrative, financing and legal costs, (2) leverage Bayside's Section 8 contracts to support two relatively lower rental income properties, and (3) efficiently use CDBG to put funds back into the project for acquisition.

CCDC planned to finance the project using Low Income Housing Tax Credits, but the project's application was denied due to the competitive nature of the CDLAC/TCAC program, where only one rehab project in the City and County of San Francisco was awarded funds in the 3<sup>rd</sup> round of the 2020 Notice of Funding Availability (NOFA).

#### **DETAILS OF PROPOSED LEGISLATION**

The proposed resolution would approve an amendment and restated loan agreement not to exceed \$26,286,000 for the acquisition and rehabilitation of three existing affordable multifamily buildings, known as the "Throughline Apartments," with 88 residential and four commercial units, located at 777 Broadway (Bayside), 1204 Mason Street (Consorcia) and 1525-1529 Grant Avenue (Tower) and (2) affirm the Planning Department's determination that this project is consistent with the General Plan and the priority policies of Planning Code Section 101.1. The proposed loan agreement adds \$25,486,000 to an existing City loan of \$800,000 made in 2020.

#### **Overview of Properties**

Chinatown Community Development Corporation currently owns the land at Consorcia and Tower. Bayside Elderly Housing Corporation, a subsidiary company of CCDC, holds an air rights lease with the San Francisco Housing Authority (SFHA) for an annual rent equal to 1.4 percent of the gross income from Bayside, as well as a non-exclusive easement agreement which allows CCDC to access the structural supports for long-term maintenance of Bayside improvements.

CCDC created the entity CCDC Throughline LLC for ownership of the "Throughline Apartments," which include Consorcia, Tower, and Bayside.

The Consorcia Apartments, built in 1909, consists of 24 units (studios and 1 bedrooms). The last major rehabilitation of this property was completed in 1982. In addition to the seismic retrofit required by the Mandatory Soft Story Retrofit Program, the building needs include accessibility improvements and fire and life safety code upgrades, estimated to cost \$8.7 million.

Tower Hotel, built in 1911, is a Single Room Occupancy building with 33 units. The last major rehabilitation of this property was completed in 1985. In addition to the seismic retrofit required

<sup>&</sup>lt;sup>1</sup> Syndication refers to selling tax credit to investors to fund development and rehabilitation costs.

by the Mandatory Soft Story Retrofit Program, the building needs include accessibility improvements and fire and life safety code upgrades, estimated to cost \$6.6 million.

Bayside Elderly Housing, built in 1990, includes 31 studio units built on the air rights above the parking lot for Ping Yuen, a former SFHA public housing building now owned by CCDC. The renovation needs in these units include accessibility improvements, seismic retrofitting, and energy efficiency upgrades, estimated to cost \$7 million.

#### **Prior City Financing**

Since 1981, the City has made investments in these properties through loans and grants, as shown in Table 1 below.

Table 1: Existing Debt on Properties from Previous City Loans, estimated at closing 3/15/22

		Original Loan	Outstanding		Total Outstanding
Property	Loan Year	Amount	Principal	<b>Accrued Interest</b>	Debt
Consorcia	1981	\$330,898	\$330,898	\$402,979	\$733,877
Tower	1983	645,286	645,286	392,872	1,038,158
Bayside	1989	829,387	829,387	2,732,139	3,561,526
Consorcia	2004	101,423	10,625	713	11,338
Total		\$1,906,994	\$1,816,196	\$3,528,702	\$5,344,898

Note that as part of the proposed project financing, MOHCD will forgive \$2,398,821.31 on the 1989 Bayside loan in order to reduce the sales price. This forgiveness will bring the total remaining debt on this project to \$2,946,077 at the estimated date of closing (March 15, 2022). The final amount of the forgiven date may change, depending on the actual final closing date.

In addition, MOHCD provided a loan of \$800,000 in Housing Trust Funds to Throughline LLC as a predevelopment loan, at a 3 percent interest rate for a 57-year term. The principal and accrued interest on this loan will be rolled into MOHCD's loan to the project.

#### **Tenant Relocation**

CCDC estimates a 17-month construction schedule, with three phases of relocation, during which current residents will be required to relocate off-site for approximately six months. The project budget includes \$1.9 million for relocation: \$1.3 million for residential relocation, \$457,000 for commercial relocation, and \$195,000 for relocation consultant fees.

The planned sequence of renovations is:

Consorcia April 2022 to September 2022

Tower October 2022 to February 2023

Bayside March 2023 to July 2023

CCDC will make 24 market-rate units at Hamlin House available to relocate residents from all three buildings.

#### **FISCAL IMPACT**

#### **Sources and Uses**

The proposed \$26,286,000 loan agreement's primary sources of funds are \$14,840,000 provided by a Community Development Block Grant, \$8,499,000 PASS funds, and \$2,947,077 in loan forgiveness funded by Community Development Block Grant funds. Additional resources include community project funding (made available through Congresswoman Pelosi's Office), Bayside's existing project reserves, and refinanced loans previously made on the properties, as shown in Table 2 below.

Table 2: Sources of Funds for Throughline Project

Sources	Amount
New City Funding	
CDBG/Housing Trust Fund	\$13,519,791
PASS - Market Rate Loan	5,175,891
PASS - Below Market Rate Loan	2,855,664
PASS - Deferred	467,445
Subtotal, New City Funding	\$22,018,791
City Loan Forgiveness	
Consorcia 1981 CDBG Debt	\$733,877
Tower 1983 CDBG Debt	1,038,158
Bayside 1989 CDBG Debt	1,162,698
Consorcia 2004 CDBG Debt	11,344
Subtotal, City Loan Forgiveness	\$2,946,077
Subtotal, City Loan	\$24,964,868
Community Project Fund	\$2,500,000
CCDC Sponsor Loan	309,523
GP Project Reserves	2,723,968
GP Project Reserves (Hamlin)	600,000
Predevelopment Expenses pre	
12/31/19	125,391
Total Sources	\$31,223,750

Source: MOHCD

Notes: CDBG refers to Community Development Block Grant, a federal source. Community Project Fund is also a federal source.

The uses of funds for the proposed loan agreement are shown in Table 3 below.

Table 3: Uses of Funds for Throughline Project

Uses	Amount
Acquisition	\$0
Construction	20,429,668
Hard Cost Contingency	2,323,792
Architecture & Design	895,000
Engineering	105,000
Financing	242,988
Legal	40,000
Other Development	6,010,397
Soft Cost Contingency	163,565
Reserves	513,341
Developer Costs	500,000
Total Uses	\$31,223,750

Source: MOHCD

#### **Loan Terms**

The details of the loan terms included in the proposed gap loan for this project are detailed in Table 4 below.

**Table 4: Repayment Terms** 

		Term	Interest
Loan Fund	Amount	Years	Rate
CDBG/HTF	14,840,000	55	3%
PASS - Market	5,175,891	40	3.87%
PASS - Below Market	2,855,664	40	0.96%
PASS - Deferred	467,445	40	0.96%
Total	\$23,339,000	•	

Source: MOHCD and Proposed Promissory Notes

As shown in Table 4 above, total new funding is \$23,339,000. The remaining \$2,946,000 of the proposed \$26,286,000 loan is \$2,946,000 in forgiveness of previously loaned City funds, noted above. The CDBG/Housing Trust Fund (HTF) loan amount of \$14,840,000 includes the \$13,519,791 in new funding noted above in Table 2 as well as a mortgage payment of \$987,209 and a transfer tax payment of \$333,000.

#### **Rehabilitation Cost per Unit**

The cost per unit for the proposed rehabilitation is estimated at \$354,815, with the estimated cost per residential square foot estimated at \$626, as shown in Table 5 below.

Table 5: Rehabilitation Costs per Unit and Square Foot

Residential Units	88
Residential Square Footage (SF)	49,870
Total Cost	\$31,223,750
Cost per Residential Unit	\$354,815
Cost per Residential SF	\$626

Source: BLA Analysis

#### **POLICY CONSIDERATION**

#### **Hard and Soft Cost Contingencies**

The hard and soft cost contingencies currently estimated in the project costs as detailed in the Loan Committee Evaluation Report and the Proforma do not meet MOHCD standards. Although the MOHCD hard cost contingency is 15 percent; the project's hard cost contingency is only 11.4 percent of hard costs.

Further, the MOHCD soft cost contingency typically ranges between five and 10 percent of total soft costs related to the project (including legal, financing and developer costs). This project's soft cost contingency equals 2.2 percent of soft costs.

As shown in Table 6 below, total project costs would increase \$0.9 million to bring the contingencies up to MOHCD standards for contingencies, at the lowest end of the range for soft cost contingencies.

**Table 6: Hard and Soft Cost Contingencies** 

Hard Costs	\$20,429,668
Current Hard Cost Contingency (11.4%)	\$2,323,792
15% Hard Cost Contingency	\$3,064,450
Difference in Current vs. Standard Hard Cost Contingency	\$740,658
Soft Costs	\$7,293,385
Current Soft Cost Contingency (2.2%)	\$163,565
5% Soft Cost Contingency	\$364,669
Difference in Current vs. Standard Soft Cost Contingency	\$201,105
Total Cost of Increasing Contingency Costs	\$941,763

Source: MOHCD

#### **Current versus Allowable Rent Levels**

According to the Affordable Housing Loan Evaluation Report, CCDC acknowledged in its 2018 Annual Monitoring Report a "large discrepancy between current rents and maximum allowed rents" at both Consorcia and Tower. The average rent currently collected at Consorcia is 23 percent of Area Median Income (AMI), and the average rent currently collected at Tower is 13 percent of AMI. According to the Affordable Housing Loan Evaluation Report, CCDC "plans to increase revenue at the Consorcia by charging the maximum allowed rents to incoming tenants.

However, there is very little turnover at the Consorcia. The last time a unit was vacated was in 2015 and currently, there are no vacancies." The discrepancy between current and maximum allowed rents impact the ability of these buildings to sustain sufficient reserves to cover future maintenance costs.

#### **Bayside Section 8 Subsidy**

The units at Bayside are subsidized through HUD's Section 8 subsidy program. In November 2020, a Rent Comparability Study was conducted that reduced the Section 8 subsidy for these units by \$500 per month from \$2,731 to \$2,231. CCDC has appealed this evaluation and has requested a new Rent Comparability Study; according to MOHCD, HUD has not yet approved this request. The current proforma assumes that the subsidy will be increased from \$2,231 to \$2,400 per month.

Given that actual tenant rents may be less than assumed in the project proforma included in the proposed loan package, outside or additional City funding may need to be identified for ongoing operating costs for the three projects.

#### **Ensuring Affordability**

At the recommendation of the Budget & Legislative Analyst, the Department is expected to request an amendment to the proposed resolution that memorializes the Department's intention to include an option and right of first refusal to acquire the Throughline properties upon transfer of sale.

#### RECOMMENDATION

Approve the proposed resolution, as amended by the Department.

# AMENDED AND RESTATED LOAN AGREEMENT (CITY AND COUNTY OF SAN FRANCISCO)

#### By and Between

#### THE CITY AND COUNTY OF SAN FRANCISCO,

a municipal corporation, represented by the Mayor, acting by and through the Mayor's Office of Housing and Community Development,

and

#### CCDC THROUGHLINE, LLC

a California limited liability corporation

for

THROUGHLINE APARTMENTS
777 Broadway
1525 Grant Avenue
1204 Mason Street

Total Loan: \$26,286,000 MOHCD CDBG Housing Trust Fund Gap: \$14,840,000 CDBG Consolidated Debt: \$2,946,077 2016 G.O. Bond (PASS-Series 2020C): \$8,499,000

> PASS - Market Rate Loan: \$5,175,891 PASS - Market Rate Loan: \$2,855,664 PASS - Deferred Loan: \$467,445

> > Dated as of March 22, 2022

# TABLE OF CONTENTS

-		Page
ARTICLE 1	DEFINITIONS	5
1.1	Defined Terms	5
1.2	Interpretation	14
1.4	Contracting Manual	15
ARTICLE 2	FUNDING	15
2.1	Funding Amount	15
2.2	Use of Funds	15
2.3	Accounts; Interest	16
2.4	Records	16
2.5	Conditions to Additional Financing	16
ARTICLE 3	TERMS	16
3.1	Maturity Date	16
3.2	Compliance Term; Declaration of Restrictions	16
3.3	Interest	16
3.4	Default Interest Rate	17
3.5	Repayment of Principal and Interest	17
3.6	Changes In Funding Streams	17
3.9	Failure to Provide Budgeted Supportive Services	18
3.10	Recordation of the Deed of Trust and Declaration of Restrictions	18
3.11	Additional City Approvals	18
ARTICLE 4	CLOSING; DISBURSEMENTS	19
4.1	Generally	19
4.2	Closing	19
4.3	Conditions Precedent to Closing	19
4.4	Disbursement of Funds	21
4.5	Disbursements	21
ARTICLE 5	DEMOLITION, REHABILITATION OR CONSTRUCTION	24
5.1	Selection Requirements	24

5.2	Plans and Specifications	24
5.3	Change Orders	24
5.4	Insurance, Bonds and Security	24
5.5	Notice to Proceed	25
5.6	Commencement and Completion of Project	25
5.7	Rehabilitation/Construction Standards	25
ARTICLE 6	MARKETING	25
6.1	Marketing and Tenant Selection Plan	25
6.2	Affirmative Marketing Elements	25
6.3	Marketing and Tenant Selection Plan & Tenant Screening Criteria Requ	uirements 26
6.4	Marketing Records	26
6.5	Waiting List	26
ARTICLE 7	AFFORDABILITY AND OTHER LEASING RESTRICTIONS	27
7.1	Term of Leasing Restrictions	27
7.2	Borrower's Covenant	27
7.3	Rent Restrictions	28
7.4	Certification	28
7.5	Form of Lease	29
7.6	Nondiscrimination	29
7.7	Security Deposits	29
7.8	Commercial Space	29
ARTICLE 8	MAINTENANCE AND MANAGEMENT OF THE PROJECT	30
8.1	Borrower's Responsibilities	30
8.2	Contracting With Management Agent	30
8.3	Borrower Management	30
ARTICLE 9	GOVERNMENTAL APPROVALS AND REQUIREMENTS	31
9.1	Approvals	31
9.2	Borrower Compliance	31
9.3	Additional Federal Requirements	31
ARTICLE 10	PROJECT MONITORING, REPORTS, BOOKS AND RECORDS	33
10.1	Generally	33
10.2	Monthly Reporting	33
10.3	Annual Reporting	33

10.4	Capital Needs Assessment	34
10.5	Project Completion Report	34
10.6	Response to Inquiries	35
10.7	Delivery of Records	35
10.8	Access to the Project and Other Project Books and Records	35
10.9	Records Retention	35
ARTICLE 11	USE OF INCOME FROM OPERATIONS	35
11.1	Project Operating Account	35
ARTICLE 12	REQUIRED RESERVES	36
12.1	Replacement Reserve Account	36
12.2	Operating Reserve Account	36
ARTICLE 13	DISTRIBUTIONS	37
13.1	Definition	37
13.2	Conditions to Distributions	37
13.3	Prohibited Distributions	37
13.4	Borrower's Use of Residual Receipts for Development	38
ARTICLE 14	SYNDICATION PROCEEDS	38
14.1	Distribution and Use	38
ARTICLE 15	DEVELOPER FEES	38
15.1	Amount	38
15.2	Fee Payment Schedule	38
ARTICLE 16	TRANSFERS	39
16.1	Permitted Transfers/Consent	39
ARTICLE 17	INSURANCE AND BONDS; INDEMNITY	39
17.1	Borrower's Insurance	39
17.2	Borrower's Indemnity Obligations	39
17.4	No Limitation	40
ARTICLE 18	HAZARDOUS SUBSTANCES	40
18.1	Borrower's Representations	41
18.2	Covenant	41
18.3	Survival	41
ARTICLE 19	DEFAULT	42
19 1	Event of Default	42

	19.2	Remedies	44
	19.3	Force Majeure	45
	19.4	City's Recourse	45
ARTICLE 20		REPRESENTATIONS AND WARRANTIES	45
	20.1	Borrower Representations and Warranties	45
ART	ICLE 21	NOTICES	46
	21.1	Written Notice	46
	21.2	Required Notices	46
ART	ICLE 22	GENERAL PROVISIONS	46
	22.1	Subordination	47
	22.2	No Third Party Beneficiaries	47
	22.3	No Claims by Third Parties	47
	22.4	Entire Agreement	47
	22.5	City Obligations	47
	22.6	Borrower Solely Responsible	47
	22.7	No Inconsistent Agreements	48
	22.8	Inconsistencies in City Documents	48
	22.9	Governing Law	48
	22.10	Joint and Several Liability	48
	22.11	Successors	48
	22.12	Attorneys' Fees	48
	22.13	Severability	48
	22.14	Time	48
	22.15	Further Assurances	49
	22.16	Binding Covenants	49
	22.17	Consent	49
	22.18	Counterparts	49
	22.19	Borrower's Personnel	49
	22.20	Borrower's Board of Directors	49
	22.23	Exhibits	49

#### \* \* \* \* \* \*

# **EXHIBITS**

Schedules of Income and Rent Restrictions
Table of Sources and Uses of Funds
Annual Operating Budget
20-Year Cash Flow Proforma
Form of Tenant Income Certification
First Source Hiring Requirements and Numerical Goals
Governmental Requirements
Lobbying/Debarment Certification Form
Form of Annual Monitoring Report
Tenant Selection Plan Policy
MOHCD Tenant Screening Criteria Policy
Developer Fee Policy
Hold Harmless Policy
Insurance Requirements
Promissory Notes
Deeds of Trusts
PASS Program Regulations
MOHCD Residual Receipts Policy
MOHCD Declaration of Restrictions
PASS Debt Service Coverage Certification
MOHCD Commercial Underwriting Guidelines

#### AMENDED AND RESTATED LOAN AGREEMENT

(City and County of San Francisco) (777 Broadway) (1525 Grant Avenue) (1204 Mason Street)

THIS AMENDED AND RESTATED LOAN AGREEMENT ("Agreement") is entered into as of March 22, 2022, by and between the CITY AND COUNTY OF SAN FRANCISCO, a municipal corporation (the "City"), represented by the Mayor, acting by and through the Mayor's Office of Housing and Community Development ("MOHCD"), and CCDC THROUHGLINE, LLC, a California limited liability corporation ("Borrower").

#### **RECITALS**

- A. In November 1996, the voters of the City approved Proposition A, which provided for the issuance of general obligation bonds to fund, among other things, the development of housing in the City affordable to low-income households (the "1996 GO Bond"). Under Chapter 43, Article III of the San Francisco Administrative Code and the regulations approved by the City's Board of Supervisors, the City is authorized to provide funds under this Agreement (the "Funds") to Borrower for the development of affordable housing.
- B. The City is authorized under a contract with the United States Department of Housing and Urban Development ("HUD") pursuant to Title I of the Housing and Community Development Act of 1974 (42 U.S.C. §§ 5301 *et seq.*), to distribute Community Development Block Grant ("CDBG") funds under this Agreement (the "CDBG Funds") for the specific and special purpose of increasing the housing stock in the City for low- and very low-income persons.
- C. In November 2012, the voters of the City approved Proposition C, which established a Housing Trust Fund to provide funds for the creation, acquisition, and rehabilitation of rental and ownership housing affordable to households earning up to 120% of the area median income, including, without limitation, the acquisition of land for such purpose (the "HTF Funds"). Under Section 16.110 *et seq.* of the San Francisco City Charter, the City is authorized to provide funds from the Housing Trust Fund under this Agreement to Borrower for the development of affordable housing. The funds provided from the Housing Trust Fund under this Agreement shall be referred to herein as the "HTF Funds."
- D. On November 3, 1992, the voters of the City and County of San Francisco approved Proposition A, which provided for the issuance of up to \$350 million in general obligation bonds to establish and fund a Seismic Safety Loan Program. On November 8, 2016, the voters of the City and County of San Francisco approved Proposition C expanding the permitted use of the bonds to finance the costs to acquire, improve, rehabilitate and convert atrisk multi-unit residential buildings to permanent affordable housing. Under Chapter 66 of the San Francisco Administrative Code and the Preservation and Seismic Safety ("PASS") Program Regulations adopted by MOHCD, the City is authorized to provide a portion of proceeds of the

bonds (the "2016 GO Bond (Series 2020C)" or the "PASS Bonds") under this Agreement to Borrower for the preservation of affordable housing. The proceeds of the PASS Bonds and the Fees are collectively referred to as the "PASS Funds." The 1996 GO Bonds, the CDBG Funds, the HOME Funds, the OFT Proceeds Funds, and the PASS Funds, are collectively referred to as the "Funds."

- E. CCDC Throughline, LLC, a California Limited Liability Corporation ("Borrower"), will acquire a fee interest in real property located at 1204 Mason Street (the "Consorcia Apartments"), 1525 Grant Avenue (the "Tower Hotel"), and 777 Broadway (the "Bayside Elderly Housing"), all in San Francisco, California (collectively, the "Site"). Borrower intends to rehabilitate three buildings located on the Site, comprised of 88 units, affordable to low-income households, including three commercial spaces located at 1200, 1206, and 1208 Mason Street below apartments at 1204 Mason Street (2,945 SF) and a commercial space at 1525 and 1529 Grant Avenue below the 1527 Grant Avenue SRO units (5,260 SF) (the "Commercial Spaces") which will be known collectively as Throughline Apartments (the "Project").
- F. Borrower's affiliates secured prior loans or grants from the City and outstanding loans from other sources in connection with the Site as described below:
  - 1. An Agreement for 1204 Mason Street dated November 16, 1981, amended on April 12, 1999, pursuant to which the City loaned Chinatown Community Development Center ("CCDC") (the "First Borrower") Three Hundred Thirty Thousand Eight Hundred Ninety-Eight and No/100 Dollars (\$330,898.00) of Community Development Block Grant ("CDBG") funds ("First CDBG Loan"), which is evidenced by that certain second amended Promissory Note dated April 12, 1999 ("First CDBG Note") and secured by a Deed of Trust recorded in the City and County of San Francisco as Document number 99-G551746-00 ("First CDBG Deed of Trust") executed by Borrower's affiliate in Favor of the City;
  - 2. A Community Housing Rehabilitation Program Agreement for 1525 Grant Avenue dated August 15, 1983, amended on March 23, 1984, March 22, 1985, and April 12, 1999, pursuant to which the City loaned Tower Hotel Partners Limited, Ltd., the predecessor in interest to CCDC (the "Second Borrower"), Six Hundred Forty Five Thousand Two Hundred Eighty Six and No/100 Dollars (\$645,286) of CDBG funds the ("Second CDBG Loan"), which is evidenced by that certain amended Promissory Note dated April 12, 1999 ("Second CDBG Note") and secured by a Deed of Trust recorded in the City and County of San Francisco as Document number 99-G551749-00 ("Second CDBG Deed of Trust") executed by Borrower's affiliate in Favor of the City;
  - 3. An Agreement for 777 Broadway dated September 25, 1989 pursuant to which the City loaned Bayside Elderly Housing Corporation (the "Third Borrower") Eight Hundred Twenty-Nine Thousand Three Hundred Eighty-Seven and No/100 Dollars (\$829,387.00) of San Francisco Hotel Room Tax Funds and CDBG Site Acquisition Pool funds ("Third CDBG Loan"), which is evidenced by that certain Deed of Trust dated September 25, 1989 ("Third CDBG Deed of Trust") executed by Borrower's affiliate in Favor of the City.

- 4. An Agreement for 1204 Mason Street dated December 9, 2004 pursuant to which the City loaned CCDC (the "Fourth Borrower"). One Hundred One Thousand Four Hundred Twenty-Three and No/100 Dollars (\$101,423.00) of CDBG funds ("Fourth CDBG Loan"), which is evidenced by that certain Promissory Note dated December 9, 2004 ("Fourth CDBG Note") and secured by a Deed of Trust recorded in the City and County of San Francisco as Document number 2004-H879036-00 ("Fourth CDBG Deed of Trust") executed by Borrower's affiliate in Favor of the City; and
- 5. A Predevelopment Loan Agreement for the Project dated September 11, 2020 pursuant to which the City loaned CCDC (the "Fifth Borrower"). Eight Hundred Thousand and No/100 Dollars (\$800,000.00) of Prop C Housing Trust Funds ("Predevelopment Loan"), which is evidenced by that certain Promissory Note dated September 11, 2020 ("Predevelopment Loan Note") executed by Borrower's affiliate in Favor of the City.

The First CDBG Loan, Second CDBG Loan, Third CDBG Loan, Fourth CDBG Loan, and Predevelopment Loan are hereinafter collectively referred to as the "Original City Loans."

The First Borrower, Second Borrower, Third Borrower, Fourth Borrower and Fifth Borrower are herein collectively referred to as the "Original Borrowers".

- G. The Borrower intends to acquire, from the Original Borrowers the fee interest in the real property and improvements commonly known as the Consorcia Apartments and the Tower Hotel, each pursuant to a Purchase and Sale Agreement, and a ground leasehold interest in the underlying fee plus a fee interest in the improvements commonly known as Bayside Elderly Housing pursuant to an option to lease and purchase agreement for a total of 88 residential units and four commercial spaces, which will be known collectively as Throughline Apartments (the "Project").
- H. Original Borrowers also intend to assign to Borrower, and Borrower intends to assume, all of Original Borrowers' rights and duties with respect to the existing loans described in **Recital F** (the "Assignment and Assumption"). Borrower has also requested that the City modify certain terms of the existing loans, including consolidation of the Original City Loans, interest rate, term, and affordability restrictions associated with each of the Original City Loans (the "Loan Modifications").
- I. The consent of the City is required for the Assignment and Assumption and the Loan Modifications. The City has reviewed Borrower's request for the Assignment and Assumption and Loan Modifications and, in reliance on the accuracy of the information provided by Borrower, has consented to these requests. The City and Borrower have agreed to the following: (1) Forgive Two Million Three Hundred Ninety Eight Thousand Eight Hundred Twenty one and No/100 Dollars (\$2,398,821) in accrued interest on the Third CDBG Loan reducing the balance of the Third CDBG Loan to One Million One Hundred Sixty Two Thousand Seven Hundred and Four No/100 (\$1,162,704.64) (2) and consolidate the remaining principal and accrued interest associated with the Original City Loans for a total consolidated loan of Funds to the Borrower in an amount equal to Two Million Nine Hundred Forty Six

Thousand Seventy Seven and No/100 Dollars (\$2,946,077) ("Consolidated Loan Amount") be governed by the terms of this Agreement.

- J. The City will make a new loan of CDBG and HTF Funds ("CDBG-HTF Loan") to the Borrower in an amount equal to Fourteen Million Eight Hundred Forty Thousand Dollars (\$14,840,000). The Borrower will pay off (1) an existing HUD 202 Mortgage in the approximate amount of Nine Hundred Eighty-Seven Thousand Two Hundred and Nine No/100 Dollars (\$987,209) to acquire Bayside Elderly Housing and (2) the balance of City and County of San Francisco transfer taxes. The remaining balance of the CDBG-HTF Loan will be used as a construction loan to fund the rehabilitation of the Project.
- K. In addition, the City has reviewed Borrower's application for PASS Funds under the PASS Program, and in reliance on the accuracy of the statements in that application, has agreed to make a new aggregate total loan of PASS Funds (the "PASS Loan," and together with the Consolidated Loan, the "Loan") to Borrower in an amount equal to Eight Million Four Hundred Ninety Nine Thousand Dollars (\$8,499,000) (the "PASS Loan Amount," and together with the Consolidated Loan Amount and CDBG-HTF Loan Amount, the "Funding Amount") for permanent financing of the Project under this Agreement comprised of the following:
- (1) a market rate loan of PASS Funds to Borrower (the "Market Rate Loan") in the amount of Five Million One Hundred Seventy Five Thousand Eight Hundred Ninety One and No/100 Dollars (\$5,175,891) (the "Market Rate Loan Amount"),
- (2) a below market rate loan of PASS Funds to Borrower (the "BMR Loan") in the amount of Two Million Eight Hundred Fifty Five Thousand Six Hundred Sixty Four and No/100 Dollars (\$2,855,664) (the "BMR Loan Amount"),
- (3) a deferred loan of PASS Funds to Borrower (the Deferred Loan") in the amount of Four Hundred Sixty Seven Thousand Four Hundred Forty Five and No/100 Dollars (\$467,445) (the "Deferred Loan Amount").

The Market Rate Loan, the BMR Loan, and the Deferred Loan will collectively be known as the "PASS Loans."

L. In addition, Borrower has secured the following additional financing sources to fund the rehabilitation of the Project: (1) approximately Two Million Seven Hundred Twenty Four Thousand Dollars (\$2,724,000) in existing Bayside Elderly Housing replacement reserves previously approved by HUD; (2) a HUD-Economic Development Initiative Grant ("HUD-EDIG") in the amount of Two Million Five Hundred Thousand Dollars (\$2,500,000) federally appropriated by Congresswoman Nancy Pelosi's Office; (3) Six Hundred Thousand Dollars (\$600,000) in excess rent proceeds from Section 8 subsidies as a result of the 2019 Rental Assistance Demonstration program transfer of an existing property located at 385 Eddy Street (the "Hamlin Hotel"); (4) a Deferred Developer Fee of \$500,000;

M. On the Agreement Date, this Agreement will amend, restate, supersede and replace the First CDBG Loan Agreement, the Second CDBG Loan Agreement, the Third CDBG Loan Agreement, the Fourth CDBG Loan Agreement, and the Predevelopment Loan Agreement. Concurrently herewith, Borrower will also (i) execute an amended and restated promissory note in favor of the City to supersede and replace the First CDBG Note, the Second CDBG Note, the Third CDBG Note, the Fourth CDBG Note, and Predevelopment Loan Note, (ii) reconvey the existing deeds of trust and enter into and record new Deeds of Trust against the Site to secure such amended and restated note, and (iii) execute and record a new declaration of restrictions against the Site. As of the Agreement Date, the City will (i) cancel and return the First CDBG Note, the Second CDBG Note, the Third CDBG Note, the Fourth CDBG Note, and the Predevelopment Loan Note; (ii) reconvey the First CDBG Deed of Trust, The Second CDBG Deed of Trust, the Third CDBG Deed of Trust, and the Fourth CDBG Deed of Trust; and (iii) reconvey the existing declaration of restrictions.

#### **AGREEMENT**

NOW, THEREFORE, in consideration of the mutual promises and covenants set forth in this Agreement, the parties agree as follows:

### ARTICLE 1 DEFINITIONS.

- 1.1 <u>Defined Terms</u>. As used in this Agreement, the following words and phrases have the following meanings:
- "Accounts" means all depository accounts, including reserve and trust accounts, required or authorized under this Agreement or otherwise by the City in writing. All Accounts must be maintained in accordance with **Section 2.3**.
  - "Agreement" means this Loan Agreement.
  - "Agreement Date" means the date first written above.
  - "Annual Monitoring Report" has the meaning set forth in **Section 10.3**.
- "Annual Operating Budget" means an annual operating budget for the Project attached hereto as **Exhibit B-2**, which may not be adjusted without the City's prior written approval.
  - "Approved Plans" has the meaning set for in **Section 5.2**.
  - "Approved Specifications" has the meaning set forth in **Section 5.2**.
- "Authorizing Resolutions" means: (a) in the case of a corporation, a certified copy of resolutions adopted by its board of directors; (b) in the case of a partnership (whether general or limited), a certificate signed by all of its general partners; and (c) in the case of a limited liability

company, a certified copy of resolutions adopted by its board of directors or members, satisfactory to the City and evidencing Borrower's authority to execute, deliver and perform the obligations under the City Documents to which Borrower is a party or by which it is bound.

"Borrower" means CCDC THROUHGLINE, LLC, a California limited liability company, whose sole member and manager, CCDC, is a California nonprofit public benefit corporation, and its authorized successors and assigns.

"CCDC" means Chinatown Community Development Center, a California public benefit nonprofit corporation.

"CDBG" has the meaning set forth in **Recital B**.

"CFR" means the Code of Federal Regulations.

"Charter Documents" means: (a) in the case of a corporation, its articles of incorporation and bylaws; (b) in the case of a partnership, its partnership agreement and any certificate or statement of partnership; and (c) in the case of a limited liability company, its operating agreement and any LLC certificate or statement. The Charter Documents must be delivered to the City in their original form and as amended from time to time and be accompanied by a certificate of good standing for Borrower issued by the California Secretary of State and, if Borrower is organized under the laws of a state other than California, a certificate of good standing issued by the Secretary of State of the state of organization, issued no more than ninety (90) days before the Agreement Date.

"City" means the City and County of San Francisco, a municipal corporation, represented by the Mayor, acting by and through MOHCD. Whenever this Agreement provides for a submission to the City or an approval or action by the City, this Agreement refers to submission to or approval or action by MOHCD unless otherwise indicated.

"City Documents" means this Agreement, the Notes, the Deeds of Trust, the Declarations of Restrictions, and any other documents executed or, delivered in connection with this Agreement.

"CNA" means a 20-year capital needs assessment or analysis of replacement reserve requirements, as further described under the CNA Policy.

"CNA Policy" means MOHCD's Policy For Capital Needs Assessments dated November 5, 2013, as it may be amended from time to time.

"Commercial Income" means all receipts received by Borrower from the operation of the Commercial Space, including rents, fees, deposits (other than security deposits), any accrued interest disbursed from any reserve account authorized under this Agreement for a purpose other than that for which the reserve account was established, reimbursements and other charges paid to Borrower in connection with the Commercial Space.

"Commercial Shell" means all components of an unfinished Commercial Space as further defined by MOHCD's commercial space policy, as it may be amended from time to time.

"Commercial Space" has the meaning set forth in **Recital E** and further defined in MOHCD's commercial space policy as it may be amended from time to time. As used in this Agreement, the term excludes non-residential space in the Project to be used primarily for the benefit of the Tenants.

"Completion Date" has the meaning set forth in **Section 5.6**.

"Compliance Term" has the meaning set forth in **Section 3.2**.

"Consolidated Loan" has the meaning set forth in **Recital I**.

"Consolidated Loan Amount" has the meaning set forth in **Recital I**.

"Construction Contract" has the meaning set forth in **Section 5.2**.

"Contracting Manual" means the Contracting Manual (2006 Amendment) for Federally Funded Construction Projects Financed by the Mayor's Office of Housing, issued by MOHCD on November 18, 2002, as amended on May 22, 2007, as the same may be further amended from time to time.

"Conversion Date" means the date on which construction financing for the Project is converted into permanent financing, if applicable.

"Declarations of Restrictions" means a recorded declaration of restrictions in form and substance acceptable to the City that requires Borrower and the Project to comply with the use restrictions in this Agreement for the Compliance Term, even if the Loan is repaid or otherwise satisfied, this Agreement terminates or the Deeds of Trust are reconveyed.

"Deeds of Trust" means, collectively, the deeds of trust executed by Borrower granting the City a lien on the Site and the Project to secure Borrower's performance under this Agreement and the Notes, in form and substance acceptable to the City.

"Deferred Loan" has the same meaning set forth in **Recital K**.

"Deferred Loan Amount" has the same meaning set forth in **Recital K**.

"Deferred Note" means the promissory note executed by Borrower in favor of the City in the original principal amount of the Deferred Loan Amount in the form attached hereto as **Exhibit N**.

"Department of Building Inspection" has the meaning set forth in **Section 5.2**.

"Developer" means Tenderloin Neighborhood Development Corporation, a California nonprofit public benefit corporation, and its authorized successors and assigns.

"Developer Fees" has the meaning set forth in **Section 15.1**.

"Developer Fee Policy" means the MOHCD Policy on Development Fees for Tax Credit Projects dated October 16, 2020, as amended from time to time, attached hereto as **Exhibit J**.

"Disbursement" means the disbursement of all or a portion of the Funding Amount by the City as described in **Article 4**.

"Distributions" has the meaning set forth in **Section 13.1**.

"Early Retention Release Contractors" means contractors who will receive retention payments upon satisfaction of requirements set forth in **Section 4.7.** 

"Environmental Activity" means any actual, proposed or threatened spill, leak, pumping, discharge, leaching, storage, existence, release, generation, abatement, removal, disposal, handling or transportation of any Hazardous Substance from, under, into or on the Site.

"Environmental Laws" means all present and future federal, state, local and administrative laws, ordinances, statutes, rules and regulations, orders, judgments, decrees, agreements, authorizations, consents, licenses, permits and other governmental restrictions and requirements relating to health and safety, industrial hygiene or the environment or to any Hazardous Substance or Environmental Activity, including the Comprehensive Environmental Response, Compensation, and Liability Act of 1980 (commonly known as the "Superfund" law) (42 U.S.C. §§ 9601 *et seq.*), the Resource Conservation and Recovery Act of 1976, as amended by the Solid Waste and Disposal Act of 1984 (42 U.S.C. §§ 6901 *et seq.*); the National Environmental Policy Act of 1969 ("NEPA") (24 CFR §§ 92 and 24 CFR §§ 58); the California Hazardous Substance Account Act (also known as the Carpenter-Presley-Tanner Hazardous Substance Account Law and commonly known as the "California Superfund" law) (Cal. Health & Safety Code §§ 25300 *et seq.*); and the Safe Drinking Water and Toxic Enforcement Act of 1986 (commonly known as "Proposition 65") (Cal. Health & Safety Code §§ 25249.2 *et seq.*); and Sections 25117 and 25140 of the California Health & Safety Code.

"Escrow Agent" has the meaning set forth in **Section 4.2**.

"Event of Default" has the meaning set forth in **Section 19.1**.

"Expenditure Request" means a written request by Borrower for a Disbursement from the Funding Amount, which must certify that the Project costs covered by the Expenditure Request have been paid or incurred by Borrower.

"Federal Funding" means funding provided by the federal government for capital improvements, operations or other direct financial assistance of the Project.

"Funding Amount" has the meaning set forth in **Recital K**.

"Funds" has the meaning set forth in **Recital D**.

"GAAP" means generally accepted accounting principles in effect on the date of this Agreement and at the time of any required performance.

"Governmental Agency" means: (a) any government or municipality or political subdivision of any government or municipality; (b) any assessment, improvement, community facility or other special taxing district; (c) any governmental or quasi-governmental agency, authority, board, bureau, commission, corporation, department, instrumentality or public body; or (d) any court, administrative tribunal, arbitrator, public utility or regulatory body.

"Hazardous Substance" means any material that, because of its quantity, concentration or physical or chemical characteristics, is deemed by any Governmental Agency to pose a present or potential hazard to human health or safety or to the environment. Hazardous Substance includes any material or substance listed, defined or otherwise identified as a "hazardous substance," "hazardous waste," "hazardous material," "pollutant," "contaminant," "pesticide" or is listed as a chemical known to cause cancer or reproductive toxicity or is otherwise identified as "hazardous" or "toxic" under any Environmental Law, as well as any asbestos, radioactive materials, polychlorinated biphenyls and any materials containing any of them, and petroleum, including crude oil or any fraction, and natural gas or natural gas liquids. Materials of a type and quantity normally used in the rehabilitation, operation or maintenance of developments similar to the Project will not be deemed "Hazardous Substances" for the purposes of this Agreement if used in compliance with applicable Environmental Laws.

"Hold Harmless Policy" means the Hold Harmless Policy for MOHCD's Income Limits & Maximum Rents dated May 3, 2019, as amended from time to time, attached hereto as **Exhibit K**.

"HUD" means the United States Department of Housing and Urban Development acting by and through the Secretary of Housing and Urban Development and any authorized agents.

"HUD-EDIG" means a HUD-Economic Development Initiative Grant ("HUD-EDIG").

"In Balance" means that the sum of undisbursed Funds and any other sources of funds that Borrower has closed or for which Borrower has firm commitments will be sufficient to complete acquisition/construction/rehabilitation of the Project, as determined by the City in its sole discretion.

"Income Restrictions" means the maximum household income limits for Qualified Tenants, as set forth in **Exhibit A**.

"Indemnitee" means, individually or collectively, (i) City, including MOHCD and all commissions, departments, agencies and other subdivisions of City; (ii) City's elected officials, directors, officers, employees, agents, successors and assigns; and (iii) all persons or entities acting on behalf of any of the foregoing.

"Laws" means all statutes, laws, ordinances, regulations, orders, writs, judgments, injunctions, decrees or awards of the United States or any state, county, municipality or Governmental Agency.

"Life of the Project" means the period of time in which the Project continues to operate as a multi-family apartment project substantially similar to its current condition in terms of square footage and number of units, and in the event the Project is substantially damaged or destroyed by fire, the elements, an act of any public authority or other casualty, and is subsequently replaced by a multi-family residential project substantially similar to its current condition in terms of square footage and number of units, the life of such replacement project will be deemed to be a continuation of the life of the Project.

"Loan" has the meaning set forth in **Recital K.** 

"Loss" or "Losses" includes any and all loss, liability, damage, obligation, penalty, claim, action, suits, judgment, fee, cost, expense or charge and reasonable attorneys' fees and costs, including those incurred in an investigation or a proceeding in court or by mediation or arbitration, on appeal or in the enforcement of the City's rights or in defense of any action in a bankruptcy proceeding.

"Manager" means CCDC.

"Marketing and Tenant Selection Plan" has the meaning set forth in **Section 6.1**.

"Maturity Date" has the meaning set forth in **Section 3.1**.

"Median Income" means median income as published annually by MOHCD for the City and County of San Francisco, derived in part from the income limits and area median income determined by HUD for the San Francisco area, adjusted solely for household size, but not high housing cost area, also referred to as "Unadjusted Median Income."

"Member" means CCDC.

"Modified Loan" has the meaning set forth in **Recital H**.

"Modified Loan Amount" has the meaning set forth in **Recital H**.

"Modified Note" means the promissory note executed by Borrower in favor of the City in the original principal amount of the Modified Loan Amount, in form and substance acceptable to the City.

"MOHCD" means the Mayor's Office of Housing and Community Development or its successor.

"MOHCD Monthly Project Update" has the meaning set forth in **Section 10.2**.

"Notes" means, collectively, the promissory notes executed by Borrower in favor of the City in the original principal amount of the Funding Amount, in form and substance acceptable to the City.

"Official Records" means the official records of San Francisco County.

"Operating Reserve Account" has the meaning set forth in **Section 12.2**.

"Opinion" means an opinion of Borrower's California legal counsel, satisfactory to the City and its legal counsel, that Borrower is a duly formed, validly existing California limited liability company in good standing under the laws of the State of California, has the power and authority to enter into the City Documents and will be bound by their terms when executed and delivered, and that addresses any other matters the City reasonably requests.

"Original Borrowers" means the entities in which Borrower's affiliates secured prior loans or grants from the City and outstanding loans from other sources in connection with the Site and includes Original City Loans.

"Out of Balance" means that the sum of undisbursed Funds and any other sources of funds that Borrower has closed or for which Borrower has firm commitments will not be sufficient to complete acquisition/construction/rehabilitation of the Project, as determined by the City in its sole discretion.

"Original City Loans" has the meaning set forth in **Recital F.** 

"PASS BMR Note" means the promissory note executed by Borrower in favor of the City in the original principal amount of the BMR Loan Amount in the form attached hereto as **Exhibit M**.

"PASS Deferred Note" means the promissory note executed by Borrower in favor of the City in the original principal amount of the Deferred Loan Amount in the form attached hereto as **Exhibit M.** 

"PASS Market Rate Note" means the promissory note executed by Borrower in favor of the City in the original principal amount of the Market Rate Loan Amount in the form attached hereto as **Exhibit M.** 

"PASS Loans" has the meaning set forth in Recital K.

"PASS Deed of Trust" means the deed of trust executed by Borrower granting the City a lien on the Ambassador Site and the Project to secure Borrower's performance under this Agreement, the Declaration of Restrictions, the Market Rate Notes, the BMR Note, and the Deferred Note, in form attached hereto as **Exhibit N**.

"PASS Program Regulations" means the Preservation and Seismic Safety Program (PASS) Regulations attached hereto as **Exhibit O**.

"Payment Date" means the first June  $30^{th}$  following the Completion Date and each succeeding June  $30^{th}$  until the Maturity Date.

"Permitted Exceptions" means liens in favor of the City, real property taxes and assessments that are not delinquent, and any other liens and encumbrances the City expressly approves in writing in its escrow instructions.

"Preferences and Lottery Manual" means MOHCD's Housing Preferences and Lottery Procedures Manual dated March 31, 2017, as amended from time to time.

"Preferences Ordinance" means Chapter 47 of the San Francisco Administrative Code, as amended from time to time.

"Project" means the development described in **Recital G**. If indicated by the context, "Project" means the Site and the improvements developed on the Site.

"Project Expenses" means the following costs, which may be paid from Project Income in the following order of priority to the extent of available Project Income: (a) all charges incurred in the operation of the Project for utilities, real estate taxes and assessments and premiums for insurance required under this Agreement or by other lenders providing secured financing for the Project; (b) salaries, wages and any other compensation due and payable to the employees or agents of Borrower employed in connection with the Project, including all related withholding taxes, insurance premiums, Social Security payments and other payroll taxes or payments; (c) required payments of interest and principal, if any, on any junior or senior financing secured by the Site and used to finance the Project that has been approved by the City; (d) all other expenses actually incurred to cover operating costs of the Project, including maintenance and repairs and the fee of any managing agent as indicated in the Annual Operating Budget; (e) required deposits to the Replacement Reserve Account, Operating Reserve Account and any other reserve account required under this Agreement; (f) the approved annual asset management fees indicated in the Annual Operating Budget and approved by the City; (g) any extraordinary expenses approved in advance by the City (other than expenses paid from any reserve account);

and (h) the approved annual Supportive Services indicated in the Annual Operating Budget.Project Fees are not Project Expenses.

"Project Income" means all income and receipts in any form received by Borrower from the operation of the Project, including rents, fees, deposits (other than tenant security deposits), any accrued interest disbursed from any reserve account required under this Agreement for a purpose other than that for which the reserve account was established, reimbursements and other charges paid to Borrower in connection with the Project. Interest accruing on any portion of the Funding Amount is not Project Income.

"Project Operating Account" has the meaning set forth in **Section 11.1**.

"Public Benefit Purposes" means activities or programs that primarily benefit low-income persons, are implemented by one or more nonprofit 501(c)(3) public benefit organizations, or have been identified by a City agency or a community planning process as a priority need in the neighborhood in which the Project is located.

"Qualified Tenant" means a Tenant household earning no more than the maximum permissible annual income level allowed under this Agreement as set forth in **Exhibit A**. The term "Qualified Tenant" includes each category of Tenant designated in **Exhibit A**.

"Rent" means the aggregate annual sum charged to Tenants for rent and utilities in compliance with **Article 7**, with utility charges to Qualified Tenants limited to an allowance determined by the SFHA.

"Replacement Reserve Account" has the meaning set forth in **Section 12.1**.

"Residual Receipts" means Project Income remaining after payment of Project Expenses and Project Fees. The amount of Residual Receipts must be based on figures contained in audited financial statements.

"Residual Receipts Policy" means the Mayor's Office of Housing and Community Development Residual Receipts Policy effective April 1, 2016, as amended from time to time, attached hereto as **Exhibit P**.

"Retention" has the meaning set forth in **Section 4.7**.

"SBE Manual" means that certain Small Business Enterprise Program manual dated July 1, 2015, as the same may be amended from time to time.

"Section 8" means rental assistance provided under Section 8(c)(2)(A) of the United States Housing Act of 1937 (42 U.S.C. § 1437f) or any successor or similar rent subsidy programs.

"Senior Lien" has the meaning set forth in **Section 22.1**.

"SFHA" means the San Francisco Housing Authority.

"Site" means, the real property described in **Recital B** of this Agreement.

"Supportive Services" means services provided by the Borrower or service partners for low income adults to offer linkages, service coordination, case management, health and wellness advocacy and referrals, employment coaching and resources, and community building; see also **Section 3.9**.

"Surplus Cash" means Commercial Income remaining after payment of the sum of commercial debt service, operating expenses for the Commercial Space and reserve deposits for the Commercial Space but excludes depreciation, amortization, depletion, other non-cash expenses or expenditures from reserve accounts.

"Table" means: (a) the Table of Sources and Uses, (b) the Annual Operating Budget, and (c) the 20-Year Cash Flow Proforma.

"Table of Sources and Uses" means a table of sources and uses of funds attached hereto as **Exhibit B-1**, including a line item budget for the use of the Funding Amount, which table may not be adjusted without the City's prior written approval.

"TCAC" means the California Tax Credit Allocation Committee.

"Tenant" means any residential household in the Project, whether or not a Qualified Tenant.

"Tenant Screening Criteria Policy" has the meaning set forth in **Section 6.3**.

"Title Policy" means an ALTA extended coverage lender's policy of title insurance in form and substance satisfactory to the City, issued by an insurer selected by Borrower and satisfactory to the City, together with any endorsements and policies of coinsurance and/or reinsurance required by the City, in a policy amount equal to the Funding Amount, insuring the Deed of Trust and indicating the Declaration of Restrictions as valid liens on the Site, each subject only to the Permitted Exceptions.

"20-Year Cash Flow Proforma" means the 20-year cash flow proforma for the Project attached as **Exhibit B-3**.

"Unit" means a residential rental unit within the Project.

"Waiting List" has the meaning set forth in **Section 6.5**.

1.2 <u>Interpretation</u>. The following rules of construction will apply to this Agreement and the other City Documents.

- (a) The masculine, feminine or neutral gender and the singular and plural forms include the others whenever the context requires. The word "include(s)" means "include(s) without limitation" and "include(s) but not limited to," and the word "including" means "including without limitation" and "including but not limited to" as the case may be. No listing of specific instances, items or examples in any way limits the scope or generality of any language in this Agreement. References to days, months and years mean calendar days, months and years unless otherwise specified. References to a party mean the named party and its successors and assigns.
- (b) Headings are for convenience only and do not define or limit any terms. References to a specific City Document or other document or exhibit mean the document, together with all exhibits and schedules, as supplemented, modified, amended or extended from time to time in accordance with this Agreement. References to Articles, Sections and Exhibits refer to this Agreement unless otherwise stated.
- (c) Accounting terms and financial covenants will be determined, and financial information must be prepared, in compliance with GAAP as in effect on the date of performance. References to any Law, specifically or generally, will mean the Law as amended, supplemented or superseded from time to time.
- (d) The terms and conditions of this Agreement and the other City Documents are the result of arms'-length negotiations between and among sophisticated parties who were represented by counsel, and the rule of construction to the effect that any ambiguities are to be resolved against the drafting party will not apply to the construction and interpretation of the City Documents. The language of this Agreement must be construed as a whole according to its fair meaning.
- 1.3 <u>Contracting Manual.</u> Borrower shall use the Contracting Manual as a guide to Borrower's responsibilities under Laws and regulations regarding soliciting, awarding and administering contracts associated with projects assisted by Federal Funds and some City funds. In the event of a conflict between the terms of the Contracting Manual and this Agreement, the terms of the Agreement shall prevail.

#### ARTICLE 2 FUNDING.

- 2.1 <u>Funding Amount</u>. The City agrees to lend to Borrower a maximum principal amount equal to the Funding Amount in order to refinance and consolidate the Original City Loans, and permanently finance the acquisition and rehabilitation of the Project. The PASS Funding Amount will be disbursed according to the terms and subject to the conditions set forth in this Agreement.
- 2.2 <u>Use of Funds</u>. Borrower acknowledges that the City's agreement to make the Loan is based in part on Borrower's agreement to use the Funds solely for the purpose set forth in **Section 2.1** and agrees to use the Funds solely for that purpose in accordance with the approved Table of Sources and Uses. Notwithstanding anything to the contrary contained herein, City will

not approve expenditure of Funds for expenses incurred by Borrower prior to the Agreement Date.

- 2.3 Accounts; Interest. Each Account to be maintained by Borrower under this Agreement must be held in a bank or savings and loan institution acceptable to the City as a segregated account that is insured by the Federal Deposit Insurance Corporation or other comparable federal insurance program. With the exception of tenant security deposit trust accounts, any interest earned on funds in any Account must be used for the benefit of the Project.
- 2.4 Records. Borrower must maintain and provide to the City upon request records that accurately and fully show the date, amount, purpose and payee of all expenditures from each Account authorized under this Agreement or by the City in writing and keep all estimates, invoices, receipts and other documents related to expenditures from each Account. In addition Borrower must provide to the City promptly following Borrower's receipt, complete copies of all monthly bank statements, together with a reconciliation, for each Account until all funds (including accrued interest) in each Account have been disbursed for eligible uses.
- 2.5 <u>Conditions to Additional Financing</u>. The City may grant or deny any application by Borrower for additional financing for the Project in its sole discretion.
- ARTICLE 3 <u>TERMS</u>. Borrower's repayment obligations with respect to the Funding Amount will be evidenced and governed by the Note, which will govern in the event of any conflicting provision in this Agreement.

#### 3.1 <u>Maturity Date.</u>

- (a) <u>Consolidated Loan</u>. For the Consolidated Loan, Borrower must repay all amounts owing under the Modified Note on the date that is the later of (a) the Fifty-Seventh (57<sup>th</sup>) anniversary of the date the Deed of Trust is recorded in the Recorder's Office of San Francisco County or (b) the Fifty Fifth (55<sup>th</sup>) Anniversary of the Conversion Date (the "Consolidated Loan Maturity Date").
- (b) <u>PASS Loans</u>. For the PASS Loans, (i) Borrower must repay all amounts owing under the Market Rate Note, BMR Note, and Deferred Note on the date that is the fortieth (40<sup>th</sup>) anniversary of the date that is the first day of the first full month following the date the PASS Deed of Trust is recorded in the Official Records (the "Maturity Date").
- 3.2 <u>Compliance Term; Declaration of Restrictions</u>. If the Borrower acquires Control of the Site, Borrower must comply with all provisions of the City Documents relating to the use of the Site and the Project as set forth in the Declarations of Restrictions to be recorded in the Official Records, for the period commencing on the date the Consolidated Deed of Trust is recorded in the Official Records and continue for the Life of the Project (the "Compliance Term"), even if the Loans are repaid or otherwise satisfied or the Deed of Trust is reconveyed before the end of the Compliance Term.

#### 3.3 Interest.

- (a) <u>Consolidated Loan</u>. The outstanding principal balance of the Consolidated Loan will bear interest as follows: (1) the Modified Loan Amount will bear interest at the rate of One and 73/100 percent (1.73%) per annum, for the balance of the Modified Loan, as provided in the Modified Note.
- (b) <u>PASS Loans</u>. The PASS Loans will bear interest rates as follows:
  - (i) The outstanding principal balance of the Market Rate Loan will bear interest at a rate of 3.87289%% per annum, compounding monthly, as provided in the Market Rate Note;
  - (ii) The outstanding principal balance of the BMR Loan will bear interest at a rate of 0.95763% per annum, compounding monthly, as provided in the Tranche A BMR Note;
  - (iii) The outstanding principal balance of the Deferred Loan will bear interest at a rate of 0.95763% per annum compounding monthly, as provided in the Deferred Note.
- 3.4 <u>Default Interest Rate</u>. Upon the occurrence of an Event of Default under any City Document, the principal balance of the Loan will bear interest at the default interest rate set forth in the Note, with such default interest rate commencing as of the date an Event of Default occurs and continuing until such Event of Default is fully cured. In addition, the default interest rate will apply to any amounts to be reimbursed to the City under any City Document if not paid when due or as otherwise provided in any City Document.
- 3.5 Repayment of Principal and Interest. The outstanding principal balance of the Loan, together with all accrued and unpaid interest, if any, will be due and payable on the Maturity Date according to the terms set forth in full in the Note.
- 3.6 <u>Changes In Funding Streams</u>. The City's agreement to make the Loan on the terms set forth in this Agreement and the Note is based in part on Borrower's projected sources and uses of all funds for the Project, as set forth in the Table of Sources and Uses. Borrower covenants to give written notice to the City within thirty (30) days of any significant changes in budgeted funding or income set forth in documents previously provided to the City. Examples of significant changes include loss or adjustments (other than regular annual adjustments) in funding under CoC, Section 8 or similar programs.

- 3.9 <u>Failure to Provide Budgeted Supportive Services</u>. If Borrower fails to provide Supportive Services in the amount shown in the approved 20-Year Cash Flow Proforma, Borrower shall provide notice to the City within 10 business days of the date the Supportive Services were terminated, which notice shall include, at a minimum, a proposed plan to restore the Supportive Services within a reasonable period of time. If at the time such notice is provided, Borrower is unable to propose a feasible plan for restoring the Supportive Service, Borrower shall include in the notice a detailed explanation as to the cause of the termination of Supportive Services and the reasons why it would not be feasible to restore the Supportive Services within a reasonable period of time. Notwithstanding the foregoing, Borrower is responsible for insuring that residents or clients residing in the HOPWA Units have access to appropriate case management, psychosocial supportive services, and other support services, as well as to health care, where required. For any Person with HIV/AIDS who requires more intensive care than can be provided at the Project, Borrower shall use its best efforts to locate a care provider who can appropriately care for the individual and shall refer the individual to the care provider.
  - 3.10 Default Requires Repayment of Loan and Payment of Liquidated Damages.
- 3.10.1 <u>Repayment of Loan</u>. Following the occurrence of an Event of Default under any City Document, the City will have the right to repayment of the Loan in full from Borrower, together with liquidated damages, as provided in **Section 3.10.2** below.

#### 3.10.2 Liquidated Damages.

- (a) Upon the occurrence of an Event of Default under any City Document, without waiving any other remedy of the City, interest will be deemed to have accrued on the t Loan at a compounded annual rate equal to the lesser of: (a) ten percent (10%); or (b) the maximum lawful rate of interest, commencing on the date of the Event of Default through the earlier of: (x) the date on which the Event of Default is cured; or (y) the date on which all amounts due under the City Documents are paid to the City.
- (b) Borrower acknowledges and agrees that the default interest that must be paid in the event of an Event of Default under this Section represents a reasonable sum considering all the circumstances existing on the date of this Agreement and represents a fair and reasonable estimate of the costs that will be sustained by the City if Borrower defaults. Borrower further agrees that proof of actual damages would be costly and inconvenient and that default interest will be paid without prejudice to the City's right to collect any other amounts to be paid or to exercise any of its other rights or remedies under any City Document. In addition, the default interest rate will apply to any amounts to be reimbursed to the City under any City Document if not paid when due or as otherwise provided in any City Document.
- 3.11 <u>Additional City Approvals.</u> Borrower understands and agrees that City is entering into this Agreement in its proprietary capacity and not as a regulatory agency with

certain police powers. Borrower understands and agrees that neither entry by City into this Agreement nor any approvals given by City under this Agreement shall be deemed to imply that Borrower will obtain any required approvals from City departments, boards or commissions which have jurisdiction over the Property. By entering into this Agreement, City is in no way modifying or limiting the obligations of Borrower to develop the Property in accordance with all local laws. Borrower understands that any development of the Property shall require approvals, authorizations and permits from governmental agencies with jurisdiction over the Property, which may include, without limitation, the San Francisco City Planning Commission and the San Francisco Board of Supervisors. Notwithstanding anything to the contrary in this Agreement, no party is in any way limiting its discretion or the discretion of any department, board or commission with jurisdiction over the Project, including but not limited to a party hereto, from exercising any discretion available to such department, board or commission with respect thereto, including but not limited to the discretion to (i) make such modifications deemed necessary to mitigate significant environmental impacts, (ii) select other feasible alternatives to avoid such impacts, including the "No Project" alternative; (iii) balance the benefits against unavoidable significant impacts prior to taking final action if such significant impacts cannot otherwise be avoided, or (iv) determine not to proceed with the proposed Project.

#### ARTICLE 4 CLOSING; DISBURSEMENTS.

- 4.1 <u>Generally</u>. Subject to the terms of this Agreement, the City will make Disbursements in an aggregate sum not to exceed the Funding Amount to or for the account of Borrower in accordance with this Agreement and the approved line item budget contained in the Table of Sources and Uses.
- 4.2 <u>Closing</u>. Unless otherwise agreed by the City and Borrower in writing, Borrower will establish an escrow account with the title company issuing the Title Policy, or any other escrow agent Borrower chooses, subject to the City's approval (the "Escrow Agent"). The parties will execute and deliver to the Escrow Agent written instructions consistent with the terms of this Agreement. In the event the escrow does not close on or before the expiration date of escrow instructions signed by the City, or any other mutually agreed date, the City may declare this Agreement to be null and void.
- 4.3 <u>Conditions Precedent to Closing</u>. The City will authorize the close of the Loan upon satisfaction of the conditions in this Section.
- (a) Borrower must have delivered to the City fully executed (and for documents to be recorded, acknowledged) originals of the following documents, in form and substance satisfactory to the City: (i) the Modified Note; (ii) this Agreement (in duplicate); (iii) the Consolidated Deed of Trust; (iv) the Declaration of Restrictions; (v) the Opinion; (vi) the Authorizing Resolutions; (vii) the Developer Fee Agreement; (viii) subordination, nondisturbance and attornment agreements from any commercial tenant in possession, or holding any right of possession, of any portion of the Site; and (ix) any other City Documents reasonably requested by the City.

- (b) Borrower must have delivered to the City: (i) Borrower's Charter Documents; (ii) a comprehensive maintenance and operating plan for the Project duly approved by Borrower's governing body that includes, but is not limited to, plans for emergencies and emergency maintenance, vacant unit turnover, preventive maintenance and inspection schedule, and marketing and resident selection; and (iii) a CNA that has been duly approved by Borrower's governing body.
- (c) Borrower must have delivered to the City insurance endorsements and, if requested by the City, copies of policies for all insurance required under **Exhibit L** of this Agreement.
- (d) Borrower must have delivered to the City satisfactory evidence that Borrower has obtained commitments for any additional financing that may be required for the Project, in amounts and from lenders or investors satisfactory to the City in its sole discretion, including, but not limited to, the following:
  - (1) Withdrawal of existing Bayside Elderly Housing project reserves in the amount of \$2,7223,968;
  - (2) Federal appropriations grant in the form of a HUD-EDIG award in the amount of \$2,500,000;
  - (3) Deferred Developer fee in the amount of \$500,000
  - (4) Withdrawal of Hamlin Hotel Funds in the amount of \$600,000;
  - (5) CCDC 1985 Tower Loan in the amount of \$309,523; and
  - (6) Withdrawal of Predevelopment Loan Project Reserves in the amount of \$125,391;
- (e) Borrower must have delivered to the City a preliminary report on title for the Site dated no earlier than thirty (30) days before the Agreement Date.
- (f) Borrower must have submitted a "Phase I" environmental report for the Site, or any other report reasonably requested by the City, prepared by a professional hazardous materials consultant acceptable to the City.
- (g) The Declaration of Restrictions and the Consolidated Deed of Trust must have been recorded as valid liens in the Official Records, subject only to the Permitted Exceptions, at the close of construction financing.
- (h) The Escrow Agent must have committed to provide to the City the Title Policy in form and substance satisfactory to the City.
- (j) Borrower must have submitted into escrow for disbursement to the City the following PASS program costs and fees associated with the PASS Loans: this section under CCDC AM review.

- (i) Borrower will pay the City an origination fee equal to the greater \$15,000 or 1.25% of the total PASS Loan funds disbursed ("Origination Fee").
- (ii) Borrower will pay MOHCD a fee equal to \$15,000 for the City Attorney expenses.
- (iii) Borrower will pay the initial installment of the compliance monitoring fee of \$2,500 ("Compliance Fee"), to cover the first year of monitoring under this Agreement. Thereafter, the compliance monitoring fee for the coming year, which is due on the anniversary of the Agreement Date, is \$2,500. For Properties subject to City-imposed affordability restrictions, the fee is payable annually in advance for the duration of the Compliance Term. For Properties not subject to such restrictions, the fee is payable annually in advance through Loan maturity or prepayment.
- (iv) Borrower will pay the first installment of the loan servicing fee of \$2,500 annually for the PASS loans in advance, which covers the first year of servicing. Thereafter, the loan servicing fee for the coming year is due on the anniversary of the Agreement Date through Loan maturity or prepayment.

The Origination Fee and Compliance Fee will be increased proportionately in the event of an increase in the PASS Loans, but shall not be decreased in the event of a reduction in the PASS Loans.

- 4.4 <u>Disbursement of Funds</u>. Following satisfaction of the conditions in **Section 4.3**, the City will authorize the Escrow Agent to disburse Funds as provided in the City's escrow instructions.
- 4.5 <u>Disbursements</u>. The City's obligation to approve any expenditure of PASS Funds after Loan closing is subject to Borrower's satisfaction of the following conditions precedent.
- (a) Borrower must have delivered to the City an Expenditure Request in form and substance satisfactory to the City, together with: (i) copies of invoices, contracts or other documents covering all amounts requested; (ii) a line item breakdown of costs to be covered by the Expenditure Request; and (iii) copies of checks issued to pay expenses covered in the previous Expenditure Request. The City may grant or withhold its approval of any line item contained in the Expenditure Request that, if funded, would cause it to exceed the budgeted line item as previously approved by the City. Additionally, the City must approve all requested reallocations of Funds for line items previously approved by the City.
- (b) No Event of Default, or event that with notice or the passage of time or both could constitute an Event of Default, may have occurred that remains uncured as of the date of the Expenditure Request.

- (c) With respect to any Expenditure Request that covers rehabilitation or construction costs, Borrower must have certified to the City that the Project complies with the labor standards set forth in **Exhibit E**, **Section 1**, if applicable.
- (d) With respect to any Expenditure Request that covers travel expenses, Borrower's travel expenses must be reasonable and must comply with the following:
- (i) Lodging, meals and incidental expenses shall not exceed the thencurrent per diem rates set forth by the United States General Services Administration for the County of San Francisco found at: https://www.gsa.gov/portal/category/104711.
- (ii) Air transportation expenses must use fares for coach-class accommodations, provided that purchases for air travel must occur no less than one week before the travel day.
- (iii) If ground transportation is required, the City urges the use of public transit or courtesy shuttles if provided by a lodging. If courtesy transportation is not provided by a lodging, ground transportation expenses for travel to or from regional airports must not exceed Fifty Dollars (\$50.00) each way. Other ground transportation expenses must not exceed then-current San Francisco taxi rates found at: https://www.sfmta.com/getting-around/taxi/taxi-rates. Ground transportation must not include any expenses for luxury transportation services, such as a limousine, or any expenses related to travel to or from Project site meetings by Borrower's employees.
- (iv) Miscellaneous travel expenses must not exceed Fifty Dollars (\$50.00) without prior written approval of the City.
- (v) Any Expenditure Request for travel expenses must include supporting documentation, including, without limitation, original itemized receipts showing rates and cost, air travel itinerary, proof of payment, and any written justification requested by the City. For the purpose of this Section, the terms "lodging," "meals" and "incidental expenses" shall have the same meanings defined in 41 CFR Part 300-3; the term "coach-class" shall have the same meaning defined in 41 CFR Part 301-10.121(a); and the term "miscellaneous" means copying services, printing services, communication services, or other services reasonably related to travel for the Project and approved by the City.
  - (e) The Loan must be In Balance.
- (f) The Project has achieved substantial completion pursuant to the Plans and Specifications, as evidenced by a certificate of occupancy or equivalent certification provided by the City's Department of Building Inspection.
- (g) A certificate, satisfactory to MOHCD, from either the Borrower's architect or engineer, stating that (i) the Project has been constructed substantially in accordance with the Plans and Specifications and is free from defects in materials and workmanship, and (ii) the construction of the Project and the intended operation of the Project are in substantial

compliance with the applicable zoning, environmental, preservation and all other applicable laws, ordinances, rules, regulations, restrictions and governmental requirements.

- (h) The construction lender shall have delivered to MOHCD an estoppel certificate that states that no Event of Default of which it has given written notice remains uncured (or has not otherwise been waived by the Construction Lender) under their construction loan mortgage.
- (i) The Borrower shall provide MOHCD with a certificate, substantially in the form attached hereto as **Exhibit R** and satisfactory to MOHCD stating that the Project meets the requirements of the PASS Program Regulations underwriting guidelines including, but not limited to, the following:
  - (i) Loan-to-value ratio ("LTV") that does not exceed the lesser of (a) 90% of appraised value or (b) 80% of total development costs
    - (ii) Debt service coverage ratio ("DSC") of at least 1.15x
  - (iii) Budgets must assume no more than 2.0% annual growth in operating income and no less than 3.0% annual growth in operating expenses.
    - (iv) Residential Vacancy Loss assumption of 10%
    - (v) Tenant Assistance Vacancy Loss assumption of 10%
    - (j) Omitted.
  - (k) All escrows, reserves and accounts for the Project required as of such date to be funded shall be fully funded in their required amounts, as evidenced by bank statements.
  - (l) Borrower must have delivered to the City sufficient evidence that all additional permanent sources of financing have been secured including the following:
    - (1) Income from Operations in the anticipated amount of \$409,373; and
    - (2) Member equity Contribution of \$3,324,000.
- (m) Borrower shall have delivered a final 95/5 Certification (including the qualified guaranty summary).
- (n) Borrower delivered the PASS Deed of Trust to the City, duly executed and acknowledged by Borrower. The PASS Deed of Trust must have been recorded as a valid lien in the Official Records, subject only to the Permitted Exceptions. A title company shall have committed to issue the Title Policy to City, and Borrower shall have delivered all documents reasonably required by such title company to issue the Title Policy, including, but not limited to, subordination agreements with HCD and Borrower. Borrower shall pay all amounts charged by the title company for the issuance of the Title Policy; provided that such amounts may be included in the Expenditure Request.
- (o) Borrower delivered to City the Market Rate Note, the BMR Note, and the Deferred Note, each duly executed and acknowledged by Borrower.

(p) The Borrower has delivered to the City a current certificate of insurance acceptable to the City evidencing satisfaction of the insurance requirements under **Exhibit L**.

## ARTICLE 5 DEMOLITION, REHABILITATION OR CONSTRUCTION.

- 5.1 <u>Selection Requirements</u>. In the selection of all contractors and professional consultants for the Project, Borrower must comply with the City's procurement requirements and procedures as described in the Contracting Manual and with the requirements of the Small Business Enterprise Program ("SBE Program") as set forth in the SBE Manual according to the procedures established by the City's Contract Monitoring Division.
- Plans and Specifications. Before starting any demolition, rehabilitation or 5.2 construction on the Site, Borrower must have delivered to the City, and the City must have reviewed and approved, plans and specifications and the construction contract for the Project entered into between Borrower and Borrower's general contractor and approved by the City (the "Construction Contract"). The plans approved by the City must also be approved by the City and County of San Francisco's Department of Building Inspection (the "Department of Building Inspection") (collectively, the "Approved Plans") prior to the start of any demolition, rehabilitation or construction on the Site. The Approved Plans must be explicitly identified in the Construction Contract. The specifications approved by the City, including the funder requirements and the technical specifications (the "Approved Specifications") must also be explicitly identified in the Construction Contract. The Construction Contract may include funder requirements not otherwise addressed in the Approved Specifications. The Contracting Manual provides further guidance to Borrower regarding the City's policies for the review and approval of plans, specifications and construction contracts. After completion of the Project, Borrower must retain the Approved Plans as well as "as-built" plans for the Project, the Approved Specifications and the Construction Contract, all of which Borrower must make available to the City upon request.
- 5.3 <u>Change Orders.</u> Borrower may not approve or permit any change orders to the plans and specifications approved by the City without the City's prior written consent. Borrower must provide adequate and complete justification for analysis of any change order request to the City. The City will provide any questions, comments or requests for additional information to Borrower within five (5) business days of receipt of a change order request. City will review and approve or disapprove of a change order request within ten (10) business days of a complete submission by Borrower. In the event the City fails to approve or disapprove the change order request within such ten (10) business day period, the change order shall be deemed approved. Borrower acknowledges that the City's approval of any change order will not constitute an agreement to amend the Table of Sources and Uses or to provide additional Funds for the Project, unless the City agrees in its sole discretion to amend the Table of Sources and Uses or provide additional Funds for that purpose.
- 5.4 <u>Insurance, Bonds and Security</u>. Before starting any demolition, rehabilitation or construction on the Site, Borrower must deliver to the City insurance endorsements and bonds as

described in **Exhibit L**. At all times, Borrower must take prudent measures to ensure the security of the Site.

- 5.5 <u>Notice to Proceed.</u> No demolition, rehabilitation or construction may commence until Borrower has issued a written notice to proceed with the City's approval.
- 5.6 <u>Commencement and Completion of Project</u>. Unless otherwise extended in writing by the City, Borrower must: (a) commence demolition, rehabilitation or construction by a date no later than September 15, 2021; (b) complete demolition, rehabilitation or construction by a date no later than December 1, 2023, in accordance with the plans and specifications approved by the City, as evidenced by a certificate of occupancy or equivalent certification provided by the City's Department of Building Inspection, and an architect's or engineer's certificate of completion (the "Completion Date"); and (c) achieve occupancy of <u>ninety five</u> percent (<u>95%</u>%) of the Units by a date no later than February 1, 2024.
- 5.7 <u>Rehabilitation/Construction Standards</u>. All rehabilitation or construction must be performed in a first class manner, substantially in accordance with final plans and specifications approved by the City and in accordance with all applicable codes. All newly constructed Units must meet the requirements of the Model Energy Code most recently published by the Council of American Building Officials. All Units must meet the accessibility requirements under 24 CFR part 8, implementing Section 504 of the Rehabilitation Act of 1973 (29 U.S.C. § 794) and the design and construction requirements under 24 CFR § 100.205, implementing the Fair Housing Act (42 U.S.C. §§ 3601-3619).

#### ARTICLE 6 MARKETING.

- 6.1 Marketing and Tenant Selection Plan. No later than six (6) months before the Completion Date, Borrower must deliver to the City for the City's review and approval an affirmative plan for ongoing marketing of the Units and a written Tenant selection procedure for initial and ongoing renting of the Units based on MOHCD's then-current form of marketing and tenant selection plan (the "Marketing and Tenant Selection Plan"), all in compliance with the restrictions set forth in **Exhibit A** and in form and substance acceptable to the City. Borrower must obtain the City's approval of reasonable alterations to the Marketing and Tenant Selection Plan. Borrower must market and rent the Units in the manner set forth in the Marketing and Tenant Selection Plan, as approved by the City.
- 6.2 <u>Affirmative Marketing and Tenant Selection Plan Requirements</u>. Borrower's Marketing and Tenant Selection Plan must address how Borrower intends to market vacant Units and any opportunity for placement on the Waiting List, as defined in 6.5. The Marketing and Tenant Selection Plan shall include as many of the following elements as are appropriate to the Project, as determined by the City:
- (a) A reasonable accommodations policy that indicates how Borrower intends to market Units to disabled individuals, including an indication of the types of accessible Units in

the Project, the procedure for applying, and a policy giving disabled individuals a priority in the occupancy of accessible Units.

- (b) A plan that satisfies the requirement to give preference in occupying units in accordance with the Preferences and Lottery Manual and the Preferences Ordinance.
- (c) Advertising in local neighborhood newspapers, community-oriented radio stations, on the internet and in other media that are likely to reach low-income households. All advertising must display the Equal Housing Opportunity logo.
- (d) Notices to neighborhood-based, nonprofit housing corporations and other low-income housing advocacy organizations that maintain waiting lists or make referrals for below-market-rate housing.
  - (e) Notices to SFHA.
  - (f) Notices to MOHCD.
  - (g) Notices to HSH.
- (h) To the extent practicable, without holding Units off the market, the community outreach efforts listed above must take place before advertising vacant Units or open spots on the Waiting List to the general public.
- (i) An acknowledgement that, with respect to vacant Units, the marketing elements listed above shall only be implemented if there are no qualified applicants interested or available from the Waiting List.
  - 6.3 <u>Marketing and Tenant Selection Plan & Tenant Screening Criteria Requirements:</u>
- (a) Borrower's Marketing and Tenant Selection Plan shall comply with the requirements of the Tenant Selection Plan Policy as set forth in the attached <u>Exhibit H</u>. The Marketing and Tenant Selection Plan must be kept on file at the Project at all times.
- (b) Borrower's tenant screening criteria must comply with the Tenant Screening Criteria Policy set forth in the attached Exhibit I.
- 6.4 <u>Marketing Records</u>. Borrower must keep records of: (a) activities implementing the Marketing and Tenant Selection Plan; (b) advertisements; and (c) other community outreach efforts.
- 6.5 <u>Waiting List</u>. Borrower's Marketing and Tenant Selection Plan must contain, at a minimum, policies and criteria that provide for the selection of tenants from a written waiting list that complies with the Marketing and Tenant Selection Plan (the "Waiting List"). The Marketing and Tenant Selection Plan may allow an applicant to refuse an available Unit for good cause without losing standing on the Waiting List but shall limit the number of refusals without cause

as approved by the City. Borrower shall at all times maintain the Waiting List. Upon the vacancy of any Unit, Borrower shall first attempt to select the new Tenant for such Unit from the Waiting List, and shall only market the Unit to the general public after determining that no applicants from the Waiting List qualify for such Unit. The Waiting List must be kept on file at the Project at all times.

# ARTICLE 7 AFFORDABILITY AND OTHER LEASING RESTRICTIONS.

7.1 Term of Leasing Restrictions. If Borrower obtains an allocation of low income housing tax credits for the Project, then Borrower will acknowledge and agree that the covenants and other leasing restrictions set forth in this Article will remain in full force and effect if Borrower obtains Control over the Site (a) for the Compliance Term and survive the prior repayment or other satisfaction of the Loan, termination of this Agreement or reconveyance of the Deed of Trust; (b) for any Unit that has been subject to a regulatory agreement with TCAC, for a period ending three (3) years after the date of any transfer of the Project by foreclosure or deed-in-lieu of foreclosure; and (c) with respect to any Unit occupied by a Qualified Tenant at expiration of either the Compliance Term or the 3-year period referred to in **Subsection (b)** above, until the Qualified Tenant voluntarily vacates his/her Unit or is evicted lawfully for just cause. The requirements to comply with the provisions of Internal Revenue Code Section 42, including Section 42(h)(6)(E)(ii), are hereby acknowledged.

# 7.2 <u>Borrower's Covenant.</u>

- Qualified Tenants at initial occupancy, as set forth in **Exhibit A**. In addition, eighty eight (88) units at the Ritz Site must be rented to holders of Section 8 certificates or similar subsidy benefits pursuant to the terms and conditions of the HAP; thirty-one (31) units must be rented to holders of subsidy benefits pursuant to the terms and conditions of that certain Grant Agreement (CoC) between the Tenderloin Neighborhood Development Corporation and HSH and that certain Assignment of Grant Funds dated as of September 1, 2021; and two units (2) at the Ritz Site must be rented to holders of subsidy benefits pursuant to that certain Agreement (Direct Access to Housing) between the City and the Tenderloin Neighborhood Development Corporation dated as of June 1, 2021. Further, Borrower acknowledges that sixteen (16) units will be rented to Qualified HOPWA tenants.
- (b) A Tenant who is a Qualified Tenant at initial occupancy may not be required to vacate the Unit due to subsequent rises in household income, except as provided in **Section 7.3**. After the over-income Tenant vacates the Unit, the vacant Unit must be rented only to Qualified Tenants as provided in this **Article 7**.

## 7.3 Rent Restrictions.

- (a) Rent charged to each Qualified Tenant may not exceed the amounts set forth in **Exhibit A**, *provided that* Rents may be adjusted annually, subject to the limitations below.
- (b) Subject to the Hold Harmless Policy, rents for all Units may be increased once annually up to the maximum monthly rent by unit type as published by MOHCD.
- (c) With the City's prior written approval, Rent increases for Units exceeding the amounts permitted under **Section 7.3(b)** may be permitted once annually in order to recover increases in approved Project Expenses, provided that: (i) in no event may single or aggregate increases exceed ten percent (10%) per year unless such an increase is contemplated in a Cityapproved temporary relocation plan or is necessary due to the expiration of Section 8 or other rental subsidies; and (ii) Rents for each Unit may in no event exceed the maximum Rent permitted under **Section 7.3(a)**. City approval for such Rent increases that are necessary to meet all approved Project Expenses shall not be unreasonably withheld.
- (d) For any Qualified Tenant participating in a Rent or operating subsidy program where the Rent charged is calculated as a percentage of household income, adjustments to Rent charged may be made according to the rules of the relevant subsidy program. There is no limit on the increase/decrease in Rent charged under this provision, as long as it does not exceed the maximum Rent permitted under **Section 7.3(a)**. There is no limit on the number of Rent adjustments that can be made in a year under this provision.
- (e) For any Qualified Tenant that becomes ineligible to continue participating in a rent or operating subsidy program, there is no limit on the increase in Rent charged as long as it does not exceed the maximum Rent permitted under **Section 7.3(a)**.
- (f) Unless prohibited under any applicable Laws, including without limitation Section 42 of the Internal Revenue Code of 1986, as amended, if the household income of a Qualified Tenant exceeds the maximum permissible income during occupancy of a Unit, then, upon no less than thirty (30) days' prior written notice to the Tenant or as otherwise required under the Tenant's lease or occupancy agreement, Borrower may adjust the charges for Rent for the previously Qualified Tenant to be equal to thirty percent (30%) of the Tenant's adjusted household income. Rents charged under this provision may exceed the Maximum Rent permitted under **Section 7.3(a)**.

#### 7.4 Certification.

(a) As a condition to initial occupancy, each person who desires to be a Qualified Tenant in the Project must be required to sign and deliver to Borrower a certification in the form shown in **Exhibit C** in which the prospective Qualified Tenant certifies that he/she or his/her household qualifies as a Qualified Tenant. In addition, each person must be required to provide any other information, documents or certifications deemed necessary by the City to

substantiate the prospective Tenant's income. Certifications provided to and accepted by the SFHA will satisfy this requirement.

- (b) Each Qualified Tenant in the Project must recertify his/her household income to Borrower one time in the year after the first year of tenancy in accordance with tax credit requirements. Each Qualified Tenant in the Project must also recertify his/her household income to Borrower one time in every 6<sup>th</sup> year of the project's affordability period using the full recertification method required by the HOME program. Interim recertifications are also required annually but may be done using the abbreviated annual income recertification method which requires Tenants to submit income certification forms but does not require verification of income or assets.
- (c) Income certifications with respect to each Qualified Tenant who resides in a Unit or resided therein during the immediately preceding calendar year must be maintained on file at Borrower's principal office, and Borrower must file or cause to be filed copies thereof with the City promptly upon request by the City.
- 7.5 Form of Lease. The form of lease for Tenants must provide for termination of the lease and consent to immediate eviction for failure to qualify as a Qualified Tenant if the Tenant has made any material misrepresentation in the initial income certification. The form of lease used for the HOPWA Units must also comply with the HOPWA Regulations. The form of lease must also comply with 24 CFR § 92.253. The term of the lease must be for a period of not less than one (1) year. Borrower may not terminate the tenancy or refuse to renew any lease of a Unit except for serious or repeated violation of the terms and conditions of the lease, for violation of applicable Laws or other good cause. Any termination or refusal to renew the lease for a Unit must be preceded by not less than thirty (30) days' written notice to the Tenant specifying the grounds for the action.
- 7.6 <u>Nondiscrimination</u>. Borrower agrees not to discriminate against or permit discrimination against any person or group of persons because of race, color, creed, national origin, ancestry, age, sex, sexual orientation, disability, gender identity, height, weight, source of income or acquired immune deficiency syndrome (AIDS) or AIDS related condition (ARC) in the operation and use of the Project except to the extent permitted by law or required by any other funding source for the Project. Borrower agrees not to discriminate against or permit discrimination against Tenants using Section 8 certificates or vouchers or assistance through other rental subsidy programs.
- 7.7 <u>Security Deposits</u>. Security deposits may be required of Tenants only in accordance with applicable state law and this Agreement. Any security deposits collected must be segregated from all other funds of the Project in an Account held in trust for the benefit of the Tenants and disbursed in accordance with California law. The balance in the trust Account must at all times equal or exceed the aggregate of all security deposits collected plus accrued interest thereon, less any security deposits returned to Tenants.
- 7.8 <u>Commercial Space</u>. At least sixty (60) days prior to the date that build-out of the Commercial Space begins, MOHCD must have reviewed and approved any proposed subleases

under the Prime Commercial Lease and development plans for the Commercial Space. With the exception of the Prime Commercial Lease, which the City hereby approves, all leases and subleases of Commercial Space must be to bona fide third party tenants capable of performing their financial obligations under their leases, which must reflect arms'-length transactions at the then-current market rental rate for comparable space, *provided that*, leases for Public Benefit Purposes may be at below-market rates so long as the sum of Project Income and Commercial Income meets approved cash flow requirements for the Project. Allowed uses of Commercial Space must be consistent with all applicable redevelopment plans and local planning and building codes and be reasonably compatible with the design and purpose of the Project. Each lease and sublease of Commercial Space must comply with the MOHCD Commercial Underwriting Guidelines as set forth in **Exhibit T** herein.

#### ARTICLE 8 MAINTENANCE AND MANAGEMENT OF THE PROJECT.

#### 8.1 Borrower's Responsibilities.

(a) Subject to the rights set forth in **Section 8.2**, Borrower will be specifically and solely responsible for causing all maintenance, repair and management functions performed in connection with the Project, including selection of tenants, recertification of income and household size, evictions, collection of rents, routine and extraordinary repairs and replacement of capital items. Borrower must maintain or cause to be maintained the Project, including the Units and common areas, in a safe and sanitary manner in accordance with local health, building and housing codes, California Health and Safety Code 17920.10 and the applicable provisions of 24 CFR Part 35 and all applicable federal requirements.

## 8.2 Contracting With Management Agent.

- (a) Borrower may contract or permit contracting with a management agent for the performance of the services or duties required in **Section 8.1(a)**, subject to the City's prior written approval of both the management agent and, at the City's discretion, the management contract between Borrower and the management agent, *provided*, *however*, that the arrangement will not relieve Borrower of responsibility for performance of those duties. Any management contract must contain a provision allowing Borrower to terminate the contract without penalty upon no more than thirty (30) days' notice.
- (b) The City will provide written notice to Borrower of any determination that the contractor performing the functions required in **Section 8.1(a)** has failed to operate and manage the Project in accordance with this Agreement. If the contractor has not cured the failure within a reasonable time period, as determined by the City, Borrower must exercise its right of termination immediately and make immediate arrangements for continuous and continuing performance of the functions required in **Section 8.1(a)**, subject to the City's approval. As of the Agreement Date, the City has approved Tenderloin Neighborhood Development Corporation as Borrower's management agent, subject to approval of the management contract.
- 8.3 <u>Borrower Management</u>. Borrower may manage the Project itself only with the City's prior written approval. The City will provide written notice to Borrower of any

determination that Borrower has failed to operate and manage the Project in accordance with this Agreement, in which case, the City may require Borrower to contract or cause contracting with a management agent to operate the Project, or to make other arrangements the City deems necessary to ensure performance of the functions required in **Section 8.1(a)**.

# ARTICLE 9 GOVERNMENTAL APPROVALS AND REQUIREMENTS.

- 9.1 <u>Approvals</u>. Borrower covenants that it has obtained or will obtain in a timely manner and comply with all federal, state and local governmental approvals required by Law to be obtained for the Project. Subject to **Section 17.2**, this Section does not prohibit Borrower from contesting any interpretation or application of Laws in good faith and by appropriate proceedings.
- 9.2 <u>Borrower Compliance</u>. Borrower must comply, and where applicable, require its contractors to comply, with all applicable Laws governing the use of Funds for the construction, rehabilitation and/or operation of the Project, including those set forth in **Exhibit E** and **Exhibit L**. Additionally, Borrower must comply with all applicable HOPWA Regulations, but only with respect to any HOPWA Units for which Borrower has not received a waiver from the City of Borrower's obligations set forth in **Exhibit A**. Borrower acknowledges that its failure to comply with any of these requirements will constitute an Event of Default under this Agreement. Subject to **Section 17.2**, this Section does not prohibit Borrower from contesting any interpretation or application of Laws in good faith and by appropriate proceedings.
- 9.3 <u>Additional Federal Requirements</u>. The following provision shall apply as long as Federal Funds are used to finance the Project.
- (a) <u>Compliance With Laws</u> Borrower agrees to abide by all applicable Laws, including HUD regulations, pertaining to this Agreement and to any contracts pertaining to the Project. In the event HUD formally amends, waives or repeals any HUD administrative regulation previously applicable to Borrower's performance under this Agreement, MOHCD expressly reserves the right, upon giving notice to HUD and Borrower, to require Borrower's performance as though the regulation were not amended, waived or repealed, subject only to written and binding objection by HUD. Borrower further acknowledges that the City may impose more stringent requirements with regard to affordability restrictions than those required by HUD and agrees to comply with the City's requirements as set forth in this Agreement.
- (b) <u>Drug-Free Workplace</u> Borrower acknowledges that under the Federal Drug-Free Workplace Act of 1988 (41 U.S.C. §§ 701 *et seq.*), the unlawful manufacture, distribution, dispensation, possession or use of a controlled substance is prohibited on its premises. Borrower agrees that any violation of this prohibition by Borrower, its employees, agents or assigns will be deemed an Event of Default under this Agreement.

#### (c) Restrictions on Lobbying Activities

(i) This Agreement is subject to 31 U.S.C. Section 1352, which provides in part that, with specified exceptions, no appropriated funds may be expended by the

recipient of a federal contract, grant, loan or cooperative agreement to pay any person for influencing, or attempting to influence, an officer or employee of any agency, a member of Congress, an officer or employee of Congress or an employee of a member of Congress in connection with any of the following covered federal actions: the awarding of any federal contract, the making of any federal grant, the making of any federal loan, the entering into of any cooperative agreement and the extension, continuation, renewal, amendment or modification of any federal contract, grant, loan or cooperative agreement.

- (ii) If the Funding Amount exceeds \$100,000, Borrower must file with MOHCD at the beginning of the Compliance Term and promptly after the occurrence of any change in the facts certified or disclosed:
- (A) a certification substantially the same as that attached hereto as **Exhibit F**, and otherwise, in form and content satisfactory to the City and to HUD, that Borrower, its employees, officers and agents have not made, and will not make, any payment prohibited by **Subsection (i)** above; and
- (B) a disclosure form, Federal Standard Form-LLL, "Disclosure of Lobbying Activities," if Borrower, its employees, officers or agents have made or agreed to make any payment using funds from a source other than the Funds that would be prohibited under **Subsection** (i) above if payment were made with Funds. The City will file the disclosure form with HUD and retain the certification for the City's records as required by Law.
- (d) <u>Debarment or Suspension</u> Borrower must certify in form and content substantially the same as that attached hereto as **Exhibit F** that neither it nor any of its principals is listed by the General Services Administration as debarred, suspended, ineligible or voluntarily excluded from receiving the Funds on the Agreement Date. In addition, Borrower will review the list to ensure that any contractor or subcontractor who bids for a contract in excess of \$100,000 is not debarred, suspended, ineligible or voluntarily excluded from participating in federal programs and activities in addition to obtaining the certification of each contractor or subcontractor whose bid is accepted.
- (e) <u>Single Audit</u>. If Borrower cumulatively expends \$750,000.00 or more in Federal Funds during Borrower's fiscal year, Borrower must conduct a single audit or program-specific audit by an independent auditor in accordance with OMB Uniform Guidance requirements in 2 CFR part 200 subpart F (§200.500 *et seq.*), as it may be amended from time to time ("Single Audit"). Borrower must submit a copy of the Single Audit report to MOHCD within nine (9) months after the end of Borrower's fiscal year or thirty (30) days after receiving the Single Audit report from the auditor.
- (f) <u>Other HUD Requirements</u> The following federal requirements are applicable to all activities funded under this Agreement:
- (i) the requirements of the "Uniform Administrative Requirements, Cost Principles, and Audit Requirements For Federal Awards," 2 CFR part 200, relating to

allowable costs chargeable to the Funds and contractual requirements for nonprofit organizations, as applicable; and

(ii) the provisions of 2 CFR part 200, "Uniform Administrative Requirements, Cost Principles, and Audit Requirements For Federal Awards," and 24 CFR part 570, "Community Development Block Grants."

# ARTICLE 10 PROJECT MONITORING, REPORTS, BOOKS AND RECORDS.

## 10.1 Generally.

- (a) Borrower understands and agrees that it will be monitored by the City from time to time to assure compliance with all terms and conditions in this Agreement and all Laws. Borrower acknowledges that, after the Borrower acquires Control of the Site, the City may also conduct periodic on-site inspections of the Project. Borrower must cooperate with the monitoring by the City and ensure full access to the Project and all information related to the Project as reasonably required by the City.
- (b) Borrower must keep and maintain books, records and other documents relating to the receipt and use of all Funds, including all documents evidencing any Project Income and Project Expenses. Borrower must maintain records of all income, expenditures, assets, liabilities, contracts, operations, tenant eligibility and condition of the Project. All financial reports must be prepared and maintained in accordance with GAAP as in effect at the time of performance.
- (c) Borrower must provide written notice of the replacement of its executive director, director of housing development, director of property management and/or any equivalent position within thirty (30) days after the effective date of such replacement.
- Monthly Project Update") describing progress toward developing the Project with respect to obtaining necessary approvals from other City departments, procuring architects, consultants and contractors, changes in scope, cost or schedule and significant milestones achieved in the past month and expected to be achieved in the coming month. The MOHCD Monthly Project Update must be submitted by email in substantially the form to be found in the Contracting Manual until such time as the Project Completion Report is submitted to the City pursuant to **Section 10.5** below.

# 10.3 Annual Reporting.

(a) From and after the Completion Date, Borrower must file with the City annual report forms (the "Annual Monitoring Report") that include audited financial statements with an income and expense statement for the Project covering the applicable reporting period, a statement of balances, deposits and withdrawals from all Accounts, line item statements of Project Expenses, Project Income, Project Fees (if any), Residual Receipts and any Distributions

made, evidence of required insurance, a description of marketing activities and a rent roll, no later than one hundred fifty (150) days after the end of Borrower's fiscal year. The Annual Monitoring Report must be in substantially the form attached as **Exhibit G** or as later modified during the Compliance Term.

- (b) If the source of Funds is Federal Funding, Borrower must also provide an annual accounting of program income, as defined in applicable federal regulations.
- 10.4 <u>Capital Needs Assessment</u>. In accordance with the CNA Policy, Borrower must deliver to MOHCD an updated CNA every five (5) years after the Completion Date for approval.
- 10.5 <u>Project Completion Report</u>. Within the specific time periods set forth below after the completion of rehabilitation or construction, the lease-up and/or permanent financing of the Project, as applicable, Borrower must provide to the City the reports listed below certified by Borrower to be complete and accurate. Subsequent to the required submission of the reports listed below, Borrower must provide to the City information or documents reasonably requested by the City to assist in the City's review and analysis of the submitted reports:
- (a) within <u>ninety</u> (90) days after the Completion Date, a draft cost certification (or other similar project audit performed by an independent certified public accountant identifying the sources and uses of all Project funds including the Funds;
- (b) within one hundred-eighty (180) days after the Completion Date, a report on use of Small Disadvantaged Business Enterprises as defined in the SBE Manual, including the type of work and the dollar value of such work;
- (c) within <u>ninety</u> (90) days after seventy-five percent (75%) occupancy, and one hundred percent (100%) occupancy, respectively, a report on the lease-up of the Units including number of leases by race, ethnicity and single-headed household by gender, to the extent available, location of previous residence, and also indicating the Units by income category; and
- (d) within <u>ninety</u> (90) days after the Completion Date, a report demonstrating compliance with all requirements regarding relocation, including the names of all individuals or businesses occupying the Site on the date of the submission of the application for Funds, those moving in after that date, and those occupying the Site upon completion of the Project.
- (e) within one hundred-eighty (180) days after the Completion Date, and if the Project has used Federal Funds, a report demonstrating compliance with all requirements regarding HUD Section 3, including documentation of total labor hours worked on the Project, total Section 3 hours worked, total wages paid, total Section 3 wages paid, and the names of all individuals employed to comply with the Section 3 and Section 3 goals, including the total hours worked for each individual and total wages paid to each individual.

- 10.6 <u>Response to Inquiries</u>. At the request of the City, its agents, employees or attorneys, Borrower must respond promptly and specifically to questions relating to the income, expenditures, assets, liabilities, contracts, operations and condition of the Project, the status of any mortgage encumbering the Project and any other requested information with respect to Borrower or the Project.
- 10.7 <u>Delivery of Records</u>. At the request of the City, made through its agents, employees, officers or attorneys, Borrower must provide the City with copies of each of the following documents, certified in writing by Borrower to be complete and accurate:
- (a) all tax returns filed with the United States Internal Revenue Service, the California Franchise Tax Board and/or the California State Board of Equalization on behalf of Borrower and any member or manager of Borrower;
- (b) all certified financial statements of Borrower and, if applicable, its member or manager, the accuracy of which must be certified by an auditor satisfactory to the City; and
- (c) any other records related to Borrower's ownership structure and the use and occupancy of the Site.
- 10.8 Access to the Project and Other Project Books and Records. In addition to Borrower's obligations under Sections 2.4, 10.1, 10.2, 10.3, 10.4, 10.5, 10.6 and 10.7 and any other obligations to provide reports or maintain records in any City Document, Borrower agrees that duly authorized representatives of the City will have: (a) access to the Project throughout the Compliance Term to monitor the progress of work on the Project and compliance by Borrower with the terms of this Agreement; and (b) access to and the right to inspect, copy, audit and examine all books, records and other documents Borrower is required to keep at all reasonable times, following reasonable notice, for the retention period required under Section 10.9.
- 10.9 <u>Records Retention</u>. Borrower must retain all records required for the periods required under applicable Laws.

## ARTICLE 11 USE OF INCOME FROM OPERATIONS.

#### 11.1 Project Operating Account.

(a) Borrower must deposit all Project Income promptly after receipt into a segregated depository account (the "Project Operating Account") established exclusively for the Project. Withdrawals from the Project Operating Account may be made only in accordance with the provisions of this Agreement and the approved Annual Operating Budget, as it may be revised from time to time with the City's approval. Borrower may make withdrawals from the Project Operating Account solely for the payment of Project Expenses and Project Fees. Withdrawals

from the Project Operating Account (including accrued interest) for other purposes may be made only with the City's express prior written approval.

(b) Borrower must keep accurate records indicating the amount of Project Income deposited into and withdrawn from the Project Operating Account and the use of Project Income. Borrower must provide copies of the records to the City upon request.

# ARTICLE 12 REQUIRED RESERVES.

## 12.1 Replacement Reserve Account.

- (a) Commencing no later than the Conversion Date, or any other date the City designates in writing, Borrower must establish or cause to be established a segregated interest-bearing replacement reserve depository account (the "Replacement Reserve Account"). On or before the 15<sup>th</sup> day of each month following establishment of the Replacement Reserve Account, Borrower must make monthly deposits from Project Income into the Replacement Reserve Account in the amount necessary to meet the requirements of this Section. The City may review the adequacy of deposits to the Replacement Reserve Account periodically and require adjustments as it deems necessary.
- (b) Borrower must make an initial deposit into the Replacement Reserve Account in an amount equal to \$1,000 per Unit. Thereafter, monthly deposits must equal the higher of (i) the amount needed under Borrower's approved CNA, or (ii)  $1/12^{th}$  of the following amount: \$XXXXX.

Borrower may request adjustments every five (5) years based on its most recently approved CNA. If the Project is unable to make a required replacement reserve deposit due to unavailable cash flow, the Borrower must submit a plan for review and approval to MOHCD that addresses the cash flow shortfall.

(c) Borrower may withdraw funds from the Replacement Reserve Account solely to fund capital improvements for the Project, such as replacing or repairing structural elements, furniture, fixtures or equipment of the Project that are reasonably required to preserve the Project. Borrower may not withdraw funds (including any accrued interest) from the Replacement Reserve Account for any other purpose without the City's prior written approval, which shall not be unreasonably withheld, conditioned or delayed.

# 12.2 Operating Reserve Account.

(a) Commencing no later than the Conversion Date, or any other date the City designates in writing, Borrower must establish or cause to be established a segregated interest-bearing operating reserve depository account (the "Operating Reserve Account") by depositing funds in an amount equal to twenty-five percent (25%) of the approved budget for Project Expenses for the first full year of operation of the Project. The City may review the adequacy of

deposits to the Operating Reserve Account periodically and require adjustments as it deems necessary.

- (b) No less than annually after establishing the Operating Reserve Account and continuing until the Compliance Term has expired, Borrower must make additional deposits, if necessary, to bring the balance in the Operating Reserve Account to an amount equal to twenty-five percent (25%) of the prior year's actual Project Expenses.
- (c) Borrower may withdraw funds from the Operating Reserve Account solely to alleviate cash shortages resulting from unanticipated and unusually high maintenance expenses, seasonal fluctuations in utility costs, abnormally high vacancies and other expenses that vary seasonally or from month to month in the Project. Borrower may not withdraw funds (including any accrued interest) from the Operating Reserve Account for any other purpose without the City's prior written approval.

## ARTICLE 13 DISTRIBUTIONS.

- 13.1 <u>Definition</u>. "Distributions" refers to cash or other benefits received as Project Income from the operation of the Project and available to be distributed to Borrower or any party having a beneficial interest in the Project, but does not include reasonable payments for property management, asset management or other services performed in connection with the Project. Distributions must be used for activities in San Francisco that would be eligible uses of Project Income under program regulations for the CDBG Program. Distributions may also be used for new construction if the activity is otherwise allowable under CDBG regulations.
- 13.2 <u>Conditions to Distributions</u>. The 20-Year Cash Flow Proforma attached hereto as Exhibit B-2 includes projections of annual Distributions. Exhibit B-2 is not intended to impose limits on the amounts to be annually distributed. Distributions for a particular fiscal year may be made only following: (a) City approval of the Annual Monitoring Report submitted for that year; (b) the City's determination that Borrower is not in default under this Agreement or any other agreement entered into with the City and County of San Francisco or the City for the Project; and (c) the City's determination that the amount of the proposed Distribution satisfies the conditions of this Agreement. The City will be deemed to have approved Borrower's written request for approval of a proposed Distribution unless the City delivers its disapproval or request for more information to Borrower within thirty (30) business days after the City's receipt of the request for approval.
- 13.3 <u>Prohibited Distributions</u>. No Distribution may be made in the following circumstances:
- (a) when a written notice of default has been issued by any entity with an equitable or beneficial interest in the Project and the default is not cured within the applicable cure periods; or
- (b) when the City determines that Borrower or Borrower's management agent has failed to comply with this Agreement; or

- (c) if required debt service on all loans secured by the Project and all operating expenses have not been paid current; or
- (d) if the Replacement Reserve Account, Operating Reserve Account or any other reserve account required for the Project is not fully funded under this Agreement; or
- (e) if the Loan is to be repaid from Residual Receipts, Borrower failed to make a payment when due on a Payment Date and the sum remains unpaid; or
- (f) during the pendency of an uncured Event of Default (including Borrower's failure to provide its own funds at any time the City determines the Loan is out of balance) under any City Document.
- 13.4 <u>Borrower's Use of Residual Receipts for Development</u>. To the extent that making a Distribution is not inconsistent with any other financing agreement for the Project, and subject to the limitations in this Article, with the City's prior written approval Borrower may retain a portion of Residual Receipts in lieu of using them to repay the Loan in an amount consistent with the Residual Receipts Policy attached hereto as **Exhibit P**. Borrower acknowledges that the City may withhold its consent to a Distribution in any year in which Residual Receipts are insufficient to meet Borrower's payment obligations under the City Note.

#### ARTICLE 14 SYNDICATION PROCEEDS.

14.1 <u>Distribution and Use</u>. If Borrower is a limited partnership or limited liability company, and unless otherwise approved by the City in writing, Borrower must allocate, distribute and pay or cause to be allocated, distributed and paid all net syndication proceeds and all loan and grant funds as specified in the Table. Borrower must notify the City of the receipt and disposition of any net syndication proceeds received by Borrower during the term of this Agreement.

## ARTICLE 15 DEVELOPER FEES.

- 15.1 <u>Amount</u>. The City has approved the payment of development fees to the Developer in an amount not to exceed Five Hundred Thousand and no/100 Dollars (\$500,000.00) for developing the Project ("Developer Fees"), subject to the Developer Fee Policy and the terms and conditions set forth in full in the Developer Fee Agreement between the City and Developer.
- 15.2 <u>Fee Payment Schedule</u>. Developer will receive payment of the Developer Fees pursuant to Section 2(b) of the Developer Fee Agreement, provided, however, if there is any conflict between the Borrower's Development Services Agreement and the Developer Fee Agreement, the Borrower's Development Services Agreement will control.

## ARTICLE 16 TRANSFERS.

Permitted Transfers/Consent. Borrower may not cause or permit any voluntary transfer, assignment or encumbrance of its interest in the Site or Project or of any ownership interests in Borrower, or lease or permit a sublease on all or any part of the Project, other than: (a) leases, subleases or occupancy agreements to occupants of Units and/or Commercial Space in the Project; or (b) security interests for the benefit of lenders securing loans for the Project as approved by the City on terms and in amounts as approved by City in its reasonable discretion (c) transfers from Borrower to a limited partnership or limited liability company formed for the tax credit syndication of the Project, where Borrower or an affiliated nonprofit public benefit corporation is the sole general partner or manager of that entity or is the manager of a limited liability company that is the sole general partner or manager of that entity; (d) transfers of the general partnership or manager's interest in Borrower to a nonprofit public benefit corporation approved in advance by the City; (e) transfers of any limited partnership or membership interest in Borrower to an investor pursuant to the tax credit syndication of the Project; (f) the grant or exercise of an option agreement between Borrower and Borrower's general partner or manager or any of its affiliates in connection with the tax credit syndication of the Project where such agreement has been previously approved in writing by the City; or (g) to remove or replace the General Partner in accordance with the terms of the Borrower's Partnership Agreement, a transfer of any general partnership interest to a new general partner approved in advance by the City. such approval not to be unreasonably withheld, delayed or conditioned. Any other transfer, assignment, encumbrance or lease without the City's prior written consent will be voidable and, at the City's election, constitute an Event of Default under this Agreement. The City's consent to any specific assignment, encumbrance, lease or other transfer will not constitute its consent to any subsequent transfer or a waiver of any of the City's rights under this Agreement.

## ARTICLE 17 INSURANCE AND BONDS; INDEMNITY.

- 17.1 <u>Borrower's Insurance</u>. Subject to approval by the City's Risk Manager of the insurers and policy forms, Borrower must obtain and maintain, or cause to be obtained and maintained, insurance and bonds as set forth in **Exhibit L** from the date the Deed of Trust is recorded in the Recorder's Office of San Francisco County until the expiration of the Compliance Term at no expense to the City.
- and hold harmless each of the Indemnitees from and against any and all Losses arising out of:
  (a) any default by Borrower in the observance or performance of any of Borrower's obligations under the City Documents (including those covenants set forth in **Article 18** below); (b) any failure of any representation by Borrower to be correct in all respects when made; (c) injury or death to persons or damage to property or other loss occurring on or in connection with the Site or the Project, whether caused by the negligence or any other act or omission of Borrower or any other person or by negligent, faulty, inadequate or defective design, building, construction, rehabilitation or maintenance or any other condition or otherwise; (d) any claim of any surety in connection with any bond relating to the construction or rehabilitation of any improvements or offsite improvements; (e) any claim, demand or cause of action, or any action or other proceeding, whether meritorious or not, brought or asserted against any Indemnitee that relates to

or arises out of the City Documents, the Loan, the Site or the Project or any transaction contemplated by, or the relationship between Borrower and the City or any action or inaction by the City under, the City Documents; (f) the occurrence, until the expiration of the Compliance Term, of any Environmental Activity or any failure of Borrower or any other person to comply with all applicable Environmental Laws relating to the Project or the Site; (g) the occurrence, after the Compliance Term, of any Environmental Activity resulting directly or indirectly from any Environmental Activity occurring before the expiration of the Compliance Term; (h) any liability of any nature arising from Borrower's contest of or relating to the application of any Law, including any contest permitted under **Sections 9.1, 9.2** and **18.2**; or (i) any claim, demand or cause of action, or any investigation, inquiry, order, hearing, action or other proceeding by or before any Governmental Agency, whether meritorious or not, that directly or indirectly relates to, arises from or is based on the occurrence or allegation of any of the matters described in clauses (a) through (h) above, *provided that* no Indemnitee will be entitled to indemnification under this Section for matters caused solely by its own gross negligence or willful misconduct.

- Duty to Defend. Borrower acknowledges and agrees that its obligation to defend 17.3 the Indemnitees under Section 17.2: (a) is an immediate obligation, independent of its other obligations hereunder; (b) applies to any Loss which actually or potentially falls within the scope of Section 17.2, regardless of whether the allegations asserted in connection with such Loss are or may be groundless, false or fraudulent; and (c) arises at the time the Loss is tendered to Borrower by the Indemnitee and continues at all times thereafter. In the event any action or proceeding is brought against an Indemnitee by reason of a claim arising out of any Loss for which Borrower has indemnified the Indemnitees, upon written notice, Borrower must answer and otherwise defend the action or proceeding using counsel approved in writing by the Indemnitee at Borrower's sole expense. Each Indemnitee will have the right, exercised in its sole discretion, but without being required to do so, to defend, adjust, settle or compromise any claim, obligation, debt, demand, suit or judgment against the Indemnitee in connection with the matters covered by this Agreement. The Indemnitee must give Borrower prompt notice of any Loss and Borrower has the right to defend, settle and compromise any such Loss; provided, however, that the Indemnitee has the right to retain its own counsel at the expense of Borrower if representation of such Indemnitee by the counsel retained by Borrower would be inappropriate due to conflicts of interest between such Indemnitee and Borrower. An Indemnitee's failure to notify Borrower promptly of any Loss does not relieve Borrower of any liability to such Indemnity under Section 17.2, unless such failure materially impairs Borrower's ability to defend such Loss. Borrower must seek the Indemnitee's prior written consent to settle or compromise any Loss if Borrower contends that such Indemnitee shares in liability with respect thereto.
- 17.4 <u>No Limitation</u>. Borrower's obligations under **Section 17.2** are not limited by the insurance requirements under this Agreement.
- 17.5 <u>Survival</u>. The provisions of this Section will survive the repayment of the Loan and/or termination of this Agreement.

#### ARTICLE 18 HAZARDOUS SUBSTANCES.

- Borrower's Representations. Borrower represents and warrants to the City that, to the best of Borrower's actual knowledge, without independent investigation or inquiry as of the Agreement Date, the following statements are true and correct except as disclosed in the Phase I and Phase II environmental reports dated June 26, 2020, June 11, 2021, and June 23, 2021 by AEW Engineering, Inc., or otherwise in writing: (a) the Site is not in violation of any Environmental Laws; (b) the Site is not now, nor has it been, used for the manufacture, use, storage, discharge, deposit, transportation or disposal of any Hazardous Substances, except in limited quantities customarily used in residences and offices and in compliance with Environmental Laws; (c) the Site does not consist of any landfill or contain any underground storage tanks; (d) the improvements on the Site do not consist of any asbestos-containing materials or building materials that contain any other Hazardous Substances; (e) no release of any Hazardous Substances in the improvements on the Site has occurred or in, on, under or about the Site; and (f) the Site is not subject to any claim by any Governmental Agency or third party related to any Environmental Activity or any inquiry by any Governmental Agency (including the California Department of Toxic Substances Control and the Regional Water Quality Control Board) with respect to the presence of Hazardous Substances in the improvements on the Site or in, on, under or about the Site, or the migration of Hazardous Substances from or to other real property.
- 18.2 <u>Covenant</u>. Unless the City otherwise consents in writing, at all times from and after the date of this Agreement, at its sole expense, Borrower must: (a) comply with all applicable Environmental Laws relating to the Site and the Project, and not engage in or otherwise permit the occurrence of any Environmental Activity in violation of any applicable Environmental Laws or that is not customary and incidental to the intended use of the Site, *provided that* nothing contained in this Section will prevent Borrower from contesting, in good faith and by appropriate proceedings, any interpretation or application of Environmental Laws; and (b) deliver to the City notice of the discovery by Borrower of any event rendering any representation contained in this Section incorrect in any respect promptly following Borrower's discovery.
- 18.3 <u>Survival</u>. Borrower and City agree that this Article 18 is intended as City's written request for information (and Borrower's response) concerning the environmental condition of the Site as security as required by California Code of Civil Procedure § 726.5; and each provision in this Article (together with any indemnity applicable to a breach of any such provision) with respect to the environmental condition of the Site as security is intended by City and Borrower to be an "environmental provision" for purposes of California Code of Civil Procedure § 736, and as such it is expressly understood that Borrower's duty to indemnify City hereunder shall survive: (a) any judicial or non-judicial foreclosure under the Deed of Trust, or transfer of the Property in lieu thereof, (b) the release and reconveyance or cancellation of the Deed of Trust; and (c) the satisfaction of all of Borrower's obligation under the City Documents.

#### ARTICLE 19 DEFAULT.

- 19.1 <u>Event of Default</u>. Any material breach by Borrower of any covenant, agreement, provision or warranty contained in this Agreement or in any of the City Documents that remains uncured upon the expiration of any applicable notice and cure periods contained in any City Document will constitute an "Event of Default," including the following:
- (a) Borrower fails to make any payment required under this Agreement within ten (10) days after the date when due; or
- (b) Any lien is recorded against all or any part of the Site or the Project without the City's prior written consent, whether prior or subordinate to the lien of the Deed of Trust or Declaration of Restrictions, and the lien is not removed from title or otherwise remedied to the City's satisfaction within thirty (30) days after Borrower's receipt of written notice from the City to cure the default, or, if the default cannot be cured within a 30-day period, Borrower will have sixty (60) days to cure the default, or any longer period of time deemed necessary by the City, *provided that* Borrower commences to cure the default within the 30-day period and diligently pursues the cure to completion; or
- (c) Borrower fails to perform or observe any other term, covenant or agreement contained in any City Document, and the failure continues for thirty (30) days after Borrower's receipt of written notice from the City to cure the default, or, if the default cannot be cured within a 30-day period, Borrower will have sixty (60) days to cure the default, or any longer period of time deemed necessary by the City, *provided that* Borrower commences to cure the default within the 30-day period and diligently pursues the cure to completion; or
- (d) Any representation or warranty made by Borrower in any City Document proves to have been incorrect in any material respect when made; or
- (e) All or a substantial or material portion of the improvements on the Site is damaged or destroyed by fire or other casualty, and the City has determined upon restoration or repair that the security of the Deed of Trust has been impaired or that the repair, restoration or replacement of the improvements in accordance with the requirements of the Deed of Trust is not economically practicable or is not completed within two (2) years of the receipt of insurance proceeds; or all or a substantial or material portion of the improvements is condemned, seized or appropriated by any non-City Governmental Agency or subject to any action or other proceeding instituted by any non-City Governmental Agency for any purpose with the result that the improvements cannot be operated for their intended purpose; or
- (f) Borrower is dissolved or liquidated or merged with or into any other entity; or, if Borrower is a corporation, partnership, limited liability company or trust, Borrower ceases to exist in its present form and (where applicable) in good standing and duly qualified under the laws of the jurisdiction of formation and California for any period of more than ten (10) days; or, if Borrower is an individual, Borrower dies or becomes incapacitated; or all or substantially all of the assets of Borrower are sold or otherwise transferred except as permitted under **Section 16.1**; or

- (g) Without the City's prior written consent, Borrower assigns or attempts to assign any rights or interest under any City Document, whether voluntarily or involuntarily, except as permitted under **Section 16.1**; or
- (h) Without the City's prior written consent, Borrower voluntarily or involuntarily assigns or attempts to sell, lease, assign, encumber or otherwise transfer all or any portion of the ownership interests in Borrower or of its right, title or interest in the Project or the Site except as permitted under **Article 16**; or
- (i) Without the City's prior written consent, Borrower transfers, or authorizes the transfer of, funds in any Account required or authorized under this Agreement; or
- (j) Either the Deed of Trust or the Declaration of Restrictions ceases to constitute a valid and indefeasible perfected lien on the Site and improvements, subject only to Permitted Exceptions; or
- (k) Borrower is subject to an order for relief by the bankruptcy court, or is unable or admits in writing its inability to pay its debts as they mature or makes an assignment for the benefit of creditors; or Borrower applies for or consents to the appointment of any receiver, trustee or similar official for Borrower or for all or any part of its property (or an appointment is made without its consent and the appointment continues undischarged and unstayed for sixty (60) days); or Borrower institutes or consents to any bankruptcy, insolvency, reorganization, arrangement, readjustment of debt, dissolution, custodianship, conservatorship, liquidation, rehabilitation or similar proceeding relating to Borrower or to all or any part of its property under the laws of any jurisdiction (or a proceeding is instituted without its consent and continues undismissed and unstayed for more than sixty (60) days); or any judgment, writ, warrant of attachment or execution or similar process is issued or levied against the Site, the improvements or any other property of Borrower and is not released, vacated or fully bonded within sixty (60) days after its issue or levy; or
- (l) Any material adverse change occurs in the financial condition or operations of Borrower, such as a loss of services funding or rental subsidies, that has a material adverse impact on the Project; provided, however, that if Borrower provides an alternate funding source to cover a loss of funding or rental subsidy that is reasonably satisfactory to the City, a material adverse impact shall not be deemed to have occurred; or
- (m) Borrower fails to make any payments or disbursements required to bring the Loan In Balance after the City determines that the Loan is Out of Balance; or
- (n) Before a certificate of occupancy or equivalent certification is issued for the Project, Borrower ceases rehabilitation or construction of the Project for a period of twenty five (25) consecutive calendar days, and the cessation is not excused under **Section 19.3**; or

- (o) Borrower is in default of its obligations with respect to any funding obligation (other than the Loan) for the Project, and the default remains uncured following the expiration of any applicable cure periods; or
- (p) Borrower is in default of its obligations under any other agreement, with respect to the Project entered into with the City and County of San Francisco, and the default remains uncured following the expiration of any applicable cure periods.
- 19.2 <u>Remedies</u>. During the pendency of an uncured Event of Default, the City may exercise any right or remedy available under this Agreement or any other City Document or at law or in equity. All of the City's rights and remedies following an Event of Default are cumulative, including:
- (a) The City at its option may declare the unpaid principal balance of the Note, together with default interest as provided in the Note and any other charges due under the Note and the other City Documents, immediately due and payable without protest, presentment, notice of dishonor, demand or further notice of any kind, all of which Borrower expressly waives.
- (b) The City at its option may terminate all commitments to make Disbursements or to release the Site from the Deed of Trust or Declaration of Restrictions, or, without waiving the Event of Default, the City may determine to make further Disbursements or to release all or any part of the Site from the Deed of Trust or Declaration of Restrictions upon terms and conditions satisfactory to the City in its sole discretion.
- (c) The City may perform any of Borrower's obligations in any manner, in the City's reasonable discretion.
- (d) The City, either directly or through an agent or court-appointed receiver, may take possession of the Project and enter into contracts and take any other action the City deems appropriate to complete or construct all or any part of the improvements, subject to modifications and changes in the Project the City deems appropriate.
- (e) The City may apply to any court of competent jurisdiction for specific performance, or an injunction against any violation, of this Agreement or for any other remedies or actions necessary or desirable to correct Borrower's noncompliance with this Agreement.
- (f) Upon the occurrence of an Event of Default described in **Section 19.1(k)**, the unpaid principal balance of the Note, together with default interest as provided in the Note and any other charges due under the Note and the other City Documents, will become due and payable automatically.
- (g) All costs, expenses, charges and advances of the City in exercising its remedies or to protect the Project will be deemed to constitute a portion of the principal balance

of the Note, even if it causes the principal balance to exceed the face amount of the Note, unless Borrower reimburses the City within ten (10) days of the City's demand for reimbursement.

- 19.3 Force Majeure. The occurrence of any of the following events will excuse performance of any obligations of the City or Borrower rendered impossible to perform while the event continues: strikes; lockouts; labor disputes; acts of God; inability to obtain labor, materials or reasonable substitutes for either; governmental restrictions, regulations or controls; judicial orders; enemy or hostile governmental actions; civil commotion; fire or other casualty and other causes beyond the control of the party obligated to perform. The occurrence of a force majeure event will excuse Borrower's performance only in the event that Borrower has provided notice to the City within thirty (30) days after the occurrence or commencement of the event or events, and Borrower's performance will be excused for a period ending thirty (30) days after the termination of the event giving rise to the delay.
- 19.4 <u>City's Recourse</u>. The City's recourse against Borrower following an Event of Default is limited as set forth more specifically in the Note.

## ARTICLE 20 REPRESENTATIONS AND WARRANTIES.

- 20.1 <u>Borrower Representations and Warranties</u>. As a further inducement for the City to enter into this Agreement, Borrower represents and warrants as follows:
- (a) The execution, delivery and performance of the City Documents will not contravene or constitute a default under or result in a lien upon assets of Borrower under any applicable Law, any Charter Document of Borrower or any instrument binding upon or affecting Borrower, or any contract, agreement, judgment, order, decree or other instrument binding upon or affecting Borrower.
- (b) When duly executed, the City Documents will constitute the legal, valid and binding obligations of Borrower. Borrower hereby waives any defense to the enforcement of the City Documents related to alleged invalidity of the City Documents.
- (c) No action, suit or proceeding is pending or threatened that might affect Borrower or the Project adversely in any material respect.
- (d) Borrower is not in default under any agreement to which it is a party, including any lease of real property.
- (e) None of Borrower, Borrower's principals or Borrower's general contractor has been suspended or debarred by the Department of Industrial Relations or any Governmental Agency, nor has Borrower, any of its principals or its general contractor been suspended, disciplined or prohibited from contracting with any Governmental Agency.
- (f) The Loan is In Balance, and the Funding Amount, together with all other committed sources of financing for the Project, are sufficient to complete the Project in accordance with this Agreement.

- (g) All statements and representations made by Borrower in connection with the Loan remain true and correct as of the date of this Agreement.
- (h) The Borrower is duly organized and in good standing under applicable laws of the State of California and is qualified to do business in the City and County of San Francisco.

## ARTICLE 21 NOTICES.

21.1 <u>Written Notice</u>. All notices required by this Agreement must be made in writing and may be communicated by personal delivery, by a nationally recognized courier that obtains receipts, facsimile (if followed within one (1) business day by first class mail) or by United States certified mail, postage prepaid, return receipt requested. Delivery will be deemed complete as of the earlier of actual receipt (or refusal to accept proper delivery) or five (5) days after mailing, *provided that* any notice that is received after 5 p.m. on any day or on any weekend or holiday will be deemed to have been received on the next succeeding business day. Notices must be addressed as follows:

To the City: Mayor's Office of Housing and Community Development

1 South Van Ness Avenue, 5th Floor

San Francisco, CA 94103

Attn: Director of Portfolio Management and Preservation

To Borrower: Chinatown Community Development Center

1525 Grant Avenue

San Francisco, CA 94133 Attn: Housing Development

With a copy to: Gubb & Barshay LLP

505 14<sup>th</sup> Street, Suite 450 Oakland, CA 94612 Attn: Sarah C. Perez, Esq.

or any other address a party designates from time to time by written notice sent to the other party in manner set forth in this Section.

21.2 <u>Required Notices</u>. Borrower agrees to provide notice to the City in accordance with **Section 21.1** of the occurrence of any change or circumstance that: (a) will have an adverse effect on the physical condition or intended use of the Project; (b) causes the Loan to be out of balance; or (c) will have a material adverse effect on Borrower's operation of the Property or ability to repay the Loan.

# ARTICLE 22 GENERAL PROVISIONS.

- 22.1 <u>Subordination</u>. The Deed of Trust may be subordinated to other financing secured by and used for development of the Project (in each case, a "Senior Lien"), but only if MOHCD determines in its sole discretion that subordination is necessary to secure adequate acquisition, construction, rehabilitation and/or permanent financing to ensure the viability of the Project. Following review and approval by MOHCD and approval as to form by the City Attorney's Office, the Director of MOHCD or his/her successor or designee will be authorized to execute any approved subordination agreement without the necessity of any further action or approval.
- 22.2 <u>No Third Party Beneficiaries</u>. Nothing contained in this Agreement, nor any act of the City, may be interpreted or construed as creating the relationship of third party beneficiary, limited or general partnership, joint venture, employer and employee, or principal and agent between the City and Borrower or Borrower's agents, employees or contractors.
- 22.3 <u>No Claims by Third Parties</u>. Nothing contained in this Agreement creates or justifies any claim against the City by any person or entity with respect to the purchase of materials, supplies or equipment, or the furnishing or the performance of any work or services with respect to the Project. Borrower must include this requirement as a provision in any contracts for the development of the Project.
- 22.4 <u>Entire Agreement</u>. This Agreement and its Exhibits incorporate the terms of all agreements made by the City and Borrower with regard to the subject matter of this Agreement. No alteration or variation of the terms of this Agreement will be valid unless made in writing and signed by the parties hereto. No oral understandings or agreements not incorporated herein will be binding on the City or Borrower.
- 22.5 <u>City Obligations</u>. The City's sole obligation under this Agreement is limited to providing the Funds as described in this Agreement, up to the Funding Amount. Under no circumstances, including breach of this Agreement, will the City be liable to Borrower for any special or consequential damages arising out of actions or failure to act by the City in connection with any of the City Documents.
- 22.6 <u>Borrower Solely Responsible</u>. Borrower is an independent contractor with the right to exercise full control of employment, direction, compensation and discharge of all persons assisting in the performance contemplated under this Agreement. Borrower is solely responsible for: (a) its own acts and those of its agents, employees and contractors and all matters relating to their performance, including compliance with Social Security, withholding and all other Laws governing these matters and requiring that contractors include in each contract that they will be solely responsible for similar matters relating to their employees; (b) any losses or damages incurred by Borrower, any of its contractors or subcontractors and the City and its officers, representatives, agents and employees on account of any act, error or omission of Borrower in the performance of this Agreement or any other City Document and the development and operation of the Project; and (c) all costs and expenses relating to Borrower's performance of obligations under the City Documents, the delivery to the City of documents, information or items under or in connection with any of the City Documents and taxes, fees,

costs or other charges payable in connection with the execution, delivery, filing and/or recording of any City Document or document required under any City Document.

- 22.7 <u>No Inconsistent Agreements</u>. Borrower warrants that it has not executed and will not execute any other agreement(s) with provisions materially contradictory or in opposition to the provisions of this Agreement.
- 22.8 <u>Inconsistencies in City Documents</u>. In the event of any conflict between the terms of this Agreement and any other City Document, the terms of this Agreement control unless otherwise stated; *provided*, *however*, that any provision in this Agreement in conflict with any Law will be interpreted subject to that Law.
- 22.9 <u>Governing Law</u>. This Agreement is governed by California law without regard to its choice of law rules.
- 22.10 <u>Joint and Several Liability</u>. If Borrower consists of more than one person or entity, each is jointly and severally liable to the City for the faithful performance of this Agreement.
- 22.11 <u>Successors</u>. Except as otherwise limited herein, the provisions of this Agreement bind and inure to the benefit of the undersigned parties and their heirs, executors, administrators, legal representatives, successors and assigns. This provision does not relieve Borrower of its obligation under the City Documents to obtain the City's prior written consent to any assignment or other transfer of Borrower's interests in the Loan, the Site or the ownership interests in Borrower except as permitted under the provisions of this Agreement.
- 22.12 Attorneys' Fees. If any legal action is commenced to enforce any of the terms of this Agreement or rights arising from any party's actions in connection with this Agreement, the prevailing party will have the right to recover its reasonable attorneys' fees (including allocated fees of the City Attorney's Office) and costs of suit from the other party, whether incurred in a judicial, arbitration, mediation or bankruptcy proceeding or on appeal. For the purposes of this Agreement, reasonable fees of attorneys in the City Attorney's office will be based on the fees regularly charged by private attorneys with the equivalent number of years of experience in the subject matter of law for which the City Attorney's services were rendered, who practice in the City of San Francisco in law firms with approximately the same number of attorneys as employed by the City Attorney's Office. An award of attorneys' fees and costs will bear interest at the default rate under the Note from the date of the award until paid.
- 22.13 <u>Severability</u>. The invalidity or unenforceability of any one or more provisions of this Agreement will in no way affect any other provision.
- 22.14 <u>Time</u>. Time is of the essence in this Agreement. Whenever the date on which an action must be performed falls on a Saturday, Sunday or federal holiday, the date for performance will be deemed to be the next succeeding business day.

- 22.15 <u>Further Assurances</u>. Borrower agrees to: (a) pursue in an effective and continuous manner; (b) use best efforts to achieve; and (c) take all actions reasonably required by the City from time to time to confirm or otherwise carry out the purpose of this Agreement.
- 22.16 <u>Binding Covenants</u>. The provisions of the City Documents constitute covenants running with the land and will be binding upon Borrower and Borrower's successors and assigns, and all parties having or acquiring any right, title or interest in whatever form, including leasehold interests (other than Tenants and approved commercial tenants), in or to any part of the Property, except that the same will terminate and become void automatically at the expiration of the Compliance Term of this Agreement. Any attempt to transfer any right, title or interest in the Property in violation of these covenants will be void.
- 22.17 <u>Consent</u>. Except as expressly provided otherwise, whenever consent or approval of a party is required in any City Document, that party agrees not to withhold or delay its consent or approval unreasonably.
- 22.18 <u>Counterparts</u>. This Agreement may be executed in any number of counterparts, all of which will constitute but one agreement.
- 22.19 <u>Borrower's Personnel</u>. The Project shall be implemented only by competent personnel under the direction and supervision of Borrower.
- 22.20 <u>Borrower's Board of Directors</u>. Borrower, or Borrower's member, shall at all times be governed by a legally constituted and fiscally responsible board of directors. Such board of directors shall meet regularly and maintain appropriate membership, as established in the bylaws and other governing documents of Borrower, Borrower's manager or Borrower's member, as applicable, and shall adhere to applicable provisions of federal, state and local laws governing nonprofit corporations. Such board of directors shall exercise such oversight responsibility with regard to this Agreement as is necessary to ensure full and prompt performance by Borrower of its obligations under this Agreement.
- 22.23 <u>Exhibits</u>. The following exhibits are attached to this Agreement and incorporated by reference:
- A Schedules of Income and Rent Restrictions
- B-1 Table of Sources and Uses of Funds
- B-2 Annual Operating Budget
- B-3 20-Year Cash Flow Proforma
- C Form of Tenant Income Certification
- D First Source Hiring Requirements and Numerical Goals
- E Governmental Requirements
- F Lobbying/Debarment Certification Form
- G Form of Annual Monitoring Report
- H Tenant Selection Plan Policy
- I MOHCD Tenant Screening Criteria Policy
- J Developer Fee Policy

- **Hold Harmless Policy** K
- Insurance Requirements
  Promissory Notes
  Deeds of Trusts L
- M
- N
- O
- PASS Program Regulations MOHCD Residual Receipts Policy P
- Q
- MOHCD Declaration of Restrictions
  PASS Debt Service Coverage Certification R
- MOHCD Commercial Underwriting Guidelines T

# SIGNATURES ON THE NEXT PAGE

IN WITNESS WHEREOF, the parties hereto have executed this Agreement at San Francisco, California as of the date first written above.

THE CITY:	BORROWER:
CITY AND COUNTY OF SAN FRANCISCO, a municipal corporation	CCDC THROUHGLINE, LLC a California limited liability corporation
By: London N. Breed Mayor	By: Chinatown Community Development Center, Inc.  a California nonprofit public benefit corporation  Its: sole member / manager
By: Eric D. Shaw Director, Mayor's Office of Housing and Community Development	By: Name: Malcolm Yeung Executive Director
APPROVED AS TO FORM:	
DAVID CHIU City Attorney	
By: Deputy City Attorney	

## **EXHIBIT A**

## Schedules of Income and Rent Restrictions[DL1][SP2]

1. Income and Rent Restrictions. Maximum rent is XX% of maximum income level. As used in this Agreement, the term "Qualified Tenant" includes each category of Tenant included below:

## Throughline Apartments Site:

Unit Number	No. of Units	Unit Size	Maximum Income Level
Bayside 102, 103, 104, 105, 106, 107, 108, 109, 110, 201, 202, 203, 204, 205, 206, 207, 208, 209, 210, 211, 301, 302, 303, 304, 305, 306, 307, 308, 309, 310	30	Studio	30% of Median Income
Tower 2, 3, 5, 6, 7, 8, 9, 10, 11, 12, 14, 15, 16, 17, 18, 19, 20, 21, 22, 23, 24, 25, 26, 27, 28, 29, 30, 31, 32, 33, 34, 35	32	SRO	50% of Median Income
Consorcia 1, 3, 4, 5, 6, 9, 11, 12, 14, 15, 16, 18, 19, 21, 22, 24, 25	17	Studio	60% of Median Income
Consorcia 2, 8, 10, 17, 20, 26	6	1BR	60% of Median Income
Bayside - Manager's Unit	1	Studio	N/A
Consorcia – Manager's Unit	1	1BR	N/A
Tower – Manager's Unit	1	SRO	N/A
	88		

Property	No. of Units	Maximum Income Level
Bayside	30	30% of Median Income
Tower	32	50% of Median Income
Consorcia	23	60% of Median Income
Manager's Units	3	N/A
	88	

The Project serves 88 households including three unrestricted manager units. Tower Hotel includes a mix of SROs restricted to 80% to 140% AMI (per the low- and moderate-income definitions under the CDBG program ). Consorcia Apartments is comprised of studios and one-bedrooms to accommodate individuals, couples, and families, restricted at 80% HUD AMI. Bayside Elderly Housing has 30 studios restricted to 50% HUD AMI for seniors receiving Project Based Rental Assistance with Section 8. Existing MOHCD-CDBG loans on the Projects reflect the maximum income restrictions in the table.

#### Consorcia Income Restrictions:

In the 2018 Annual Monitoring Report (AMR), the Sponsor stated there is now a large discrepancy between current rents and maximum allowed rents. Rents had been set at the State of California, Housing & Community Development's (HCD) required limit of 40% TCAC AMI. Chinatown CDC paid off the HCD loan in 2018 and the rent restrictions sunset. The maximum rent now goes to the next most restricted level as required by the MOHCD regulatory agreement which sets rents at 30% of 80% AMI. The average rent is at 23% AMI.

Chinatown CDC plans to increase revenue at the Consorcia by charging the maximum allowed rents to incoming tenants. However, there is very little turnover at the Consorcia. The last time a unit was vacated was in 2015 and currently, there are no vacancies. Chinatown CDC will use tiered rent increases to move the building toward the correct levels without harming already over-burdened tenants.

#### **Tower Income Restrictions:**

Similar to Consorcia, there is a large discrepancy between charged rents and maximum allowed rents at Tower. The current average rent at Tower is at 13% AMI. The 1983 CHRP-CDBG loan to Tower, Section 8.15 states, "51% of the units [are] to be restricted to HUD low-income (18 units at 80% AMI) and the remaining units [are] to be moderate-income (15 units up to 140% AMI)." This is per the low- and moderate-income definitions under the CDBG program.

### Bayside Section 8 PBRA Contract Rents:

Bayside's Section 8 PBRA contract is directly with HUD and administered through the California Affordable Housing Initiatives, Inc. (CAHI).

- 2. <u>Rent and Utilities</u>. The total amount for rent and utilities (with the maximum allowance for utilities determined by the San Francisco Housing Authority) charged to a Qualified Tenant may not exceed the greater of:
- (i) thirty percent (30%) of the applicable maximum income level, adjusted for household size; or
- (ii) the tenant paid portion of the contract rent as determined by the San Francisco Housing Authority for Qualified Tenants holding Section 8 vouchers or certificates.

Rents may be increased as permitted pursuant to Section 7.3 of the Agreement.

EXHIBIT B-1
Table of Sources and Uses of Funds

EXHIBIT B-2
Annual Operating Budget

# EXHIBIT B-3 20-Year Cash Flow Proforma

EXHIBIT C
Tenant Income Certification Form

#### **EXHIBIT D**

### First Source Hiring Requirements and Numerical Goals

Borrower's use of Funds triggers the following hiring requirements imposed by the City's First Source Hiring Ordinance (San Francisco Administrative Code Chapter 83). Borrower will, or will require its general contractor to, separately execute a First Source Hiring Agreement with the City as set forth below, although the lack of such a separate execution will not affect the requirements of Chapter 83 as incorporated herein.

- A. <u>Incorporation of Administrative Code Provisions by Reference</u>. The provisions of Chapter 83 of the San Francisco Administrative Code are incorporated in this Section by reference and made a part of this Agreement as though fully set forth herein. Contractor will comply fully with, and be bound by, all of the provisions that apply to this Agreement under such Chapter, including but not limited to the remedies provided therein. Capitalized terms used in this Section and not defined in this Agreement have the meanings assigned to such terms in Chapter 83.
- B. <u>First Source Hiring Agreement</u>. On or before the effective date of the Consolidated Loan, Borrower will, or will require its general contractor to, enter into a first source hiring agreement ("FSH Agreement") with the City, that will include the terms as set forth in Section 83.9(b). Borrower also enter into a FSH Agreement with the City for any other work that it performs in the City.
- C. <u>Hiring Decisions</u>. Borrower or its general contractor will make the final determination of whether an Economically Disadvantaged Individual referred by the System is "qualified" for the position.
- D. <u>Exceptions</u>. Upon application by Contractor, the First Source Hiring Administration may grant an exception to any or all of the requirements of Chapter 83 in any situation where it concludes that compliance with this Chapter would cause economic hardship.
- E. <u>Liquidated Damages</u>. Borrower agrees:
  - 1. To be liable to the City for liquidated damages as provided in this Section;
  - 2. To be subject to the procedures governing enforcement of breaches of contracts based on violations of contract provisions required by this Chapter as set forth in this Section;
  - 3. That the Borrower's commitment to comply with this Chapter is a material element of the City's consideration for this contract; that the failure of the contractor to comply with the contract provisions required by this Chapter will cause harm to the City and the public which is significant and substantial but extremely difficult to quantity; that the harm to the City includes not only the financial cost of funding public assistance programs but also the insidious but impossible to quantify harm that this community and its families suffer as a result

of unemployment; and that the assessment of liquidated damages of up to \$5,000 for every notice of a new hire for an entry level position improperly withheld by the contractor from the first source hiring process, as determined by the FSHA during its first investigation of a contractor, does not exceed a fair estimate of the financial and other damages that the City suffers as a result of the contractor's failure to comply with its first source referral contractual obligations.

- 4. That the continued failure by a contractor to comply with its first source referral contractual obligations will cause further significant and substantial harm to the City and the public, and that a second assessment of liquidated damages of up to \$10,000 for each entry level position improperly withheld from the FSHA, from the time of the conclusion of the first investigation forward, does not exceed the financial and other damages that the City suffers as a result of the contractor's continued failure to comply with its first source referral contractual obligations;
- 5. That in addition to the cost of investigating alleged violations under this Section, the computation of liquidated damages for purposes of this Section is based on the following data:
  - a. The average length of stay on public assistance in San Francisco's County Adult Assistance Program is approximately 41 months at an average monthly grant of \$348 per month, totaling approximately \$14,379; and
  - b. In 2004, the retention rate of adults placed in employment programs funded under the Workforce Investment Act for at least the first six months of employment was 84.4%. Since qualified individuals under the First Source program face far fewer barriers to employment than their counterparts in programs funded by the Workforce Investment Act, it is reasonable to conclude that the average length of employment for an individual whom the First Source Program refers to a contractor and who is hired in an entry level position is at least one year; therefore, liquidated damages that total \$5,000 for first violations and \$10,000 for subsequent violations as determined by FSHA constitute a fair, reasonable, and conservative attempt to quantify the harm caused to the City by the failure of a contractor to comply with its first source referral contractual obligations.
- 6. That the failure of contractors to comply with this Chapter, except property contractors, may be subject to the debarment and monetary penalties set forth in Sections 6.80 et seq. of the San Francisco Administrative Code, as well as any other remedies available under the contract or at law; and
- 7. That in the event the City is the prevailing party in a civil action to recover liquidated damages for breach of a contract provision required by this Chapter, the contractor will be liable for the City's costs and reasonable attorneys fees.

Violation of the requirements of Chapter 83 is subject to an assessment of liquidated damages in the amount of \$5,000 for every new hire for an Entry Level Position improperly withheld from the first source hiring process. The assessment of liquidated damages and the evaluation of any defenses or mitigating factors shall be made by the FSHA.

F. <u>Subcontracts</u>. Any subcontract entered into by Borrower or its general contractor will require the subcontractor to comply with the requirements of Chapter 83 and will contain contractual obligations substantially the same as those set forth in this Section.

#### **EXHIBIT E**

#### Governmental Requirements

- Prevailing Wages and Working Conditions. Any undefined, initiallycapitalized term used in this Section shall have the meaning given to such term in San Francisco Administrative Code Section 6.1. Every contract for the rehabilitation or construction of housing assisted with Funds must contain a provision requiring: (1) the payment of not less than the Prevailing Rate of Wage in accordance with Administrative Code Section 6.22(e)(3) to all laborers and mechanics employed in the development of any part of the housing, (2) provide the same hours, working conditions and benefits as in each case are provided for similar work performed in San Francisco County, and (3) employ Apprentices in accordance with San Francisco Administrative Code Section 6.22(n) (collectively, "Prevailing Wage Requirements"). The Prevailing Wage Requirements of this Section apply to all laborers and mechanics employed in the development of the Project, including portions other than the assisted Units. Borrower agrees to cooperate with the City in any action or proceeding against a Contractor or Subcontractor that fails to comply with the Prevailing Wage Requirements. If applicable, Borrower must include, and require its Contractors and Subcontractors (regardless of tier) to include, the Prevailing Wage Requirements and the agreement to cooperate in City enforcement actions in any Construction Contract with specific reference to San Francisco Administrative Code Chapter 6.
- 2. <u>Environmental Review</u>. The Project must meet the requirements of the California Environmental Quality Act (Cal. Pub. Res. Code §§ 2100 *et seq.*) and implementing regulations.

#### 3. Conflict of Interest.

Except for approved eligible administrative or personnel costs, no (a) employee, agent, consultant, officer or official of Borrower or the City who exercises or has exercised any function or responsibilities with respect to activities assisted by Funds, in whole or in part, or who is in a position to participate in a decision-making process or gain inside information with regard to such activities, may obtain a financial interest in or benefit from the activities assisted under this Agreement, or have an interest, direct or indirect, in any contract, subcontract or agreement with respect thereto, or in the proceeds thereunder either for himself/herself or for those with whom he/she has family or business ties, during his/her tenure and for one year thereafter. In order to carry out the purpose of this Section, Borrower must incorporate, or cause to be incorporated, in all contracts, subcontracts and agreements relating to activities assisted under the Agreement, a provision similar to that of this Section. Borrower will be responsible for obtaining compliance with conflict of interest provisions by the parties with whom it contracts and, in the event of a breach, Borrower must take prompt and diligent action to cause the breach to be remedied and compliance to be restored.

- (b) Borrower represents that it is familiar with the provisions of 24 CFR § 84.42, Section 15.103 of the San Francisco Charter, Article III, Chapter 2 of the San Francisco Campaign and Governmental Conduct Code, and Sections 1090 through 1097 and 87100 *et seq.* of the California Government Code, all of which relate to prohibited conflicts of interest in connection with government contracts. Borrower certifies that it knows of no facts that constitute a violation of any of these provisions and agrees to notify the City immediately if Borrower at any time obtains knowledge of facts constituting a violation.
- (c) In the event of any violation of the conflict of interest prohibitions, Borrower agrees that the City may refuse to consider any future application for funding from Borrower or any entity related to Borrower until the violation has been corrected to the City's satisfaction, in the City's sole discretion.
- 4. <u>Disability Access</u>. Borrower must comply with all applicable disability access Laws, including the Americans With Disabilities Act (42 U.S.C. §§ 1201 *et seq.*), Section 504 of the Rehabilitation Act (29 U.S.C. § 794) and the Fair Housing Amendments Act (42 U.S.C. §§ 3601 *et seq.*). Borrower is responsible for determining which disability access Laws apply to the Project, including those applicable due to the use of Funds. In addition, before occupancy of the Project, Borrower must provide to the City a written reasonable accommodations policy that indicates how Borrower will respond to requests by disabled individuals for accommodations in Units and common areas of the Project.
- 5. <u>Lead-Based Paint</u>. Borrower must satisfy the requirements of Chapter 36 of the San Francisco Building Code ("Work Practices for Exterior Lead-Based Paint") and the Lead-Based Paint Poisoning Prevention Act (42 U.S.C. §§ 4821 *et seq.*) and implementing regulations at 24 CFR part 35. Borrower must also comply with the provisions contained in 17 CCR 350000 *et seq.*, and 8 CCR 1532.1 and all other applicable Laws governing lead-based hazards.
- 6. <u>Relocation</u>. Borrower must meet any applicable requirements of the California Relocation Assistance Act (Cal. Gov. Code §§ 7260 *et seq.*) and implementing regulations in Title 25, Chapter 6 of the California Administrative Code and similar Laws.
- 7. <u>Low-Income Hiring Requirements</u>. The use of Funds triggers compliance with certain hiring requirements imposed by the City's First Source Hiring Ordinance (S.F. Admin. Code Chapter 83),. To ensure compliance with those requirements, Borrower must include the provisions attached as **Exhibit D** in its contract with the general contractor for the Project. Borrower will be responsible to the City for ensuring compliance with the requirements listed on **Exhibit D**.

- 8. Non-Discrimination in City Contracts and Benefits Ordinance.
- (a) <u>Borrower Shall Not Discriminate</u>. In the performance of this Agreement, Borrower agrees not to discriminate against any employee, City and County employee working with Borrower or any subcontractor, applicant for employment with Borrower or any subcontractor, or against any person seeking accommodations, advantages, facilities, privileges, services or membership in all business, social or other establishments or organizations operated by Borrower.on the basis of the fact or perception of a person's race, color, creed, religion, national origin, ancestry, age, sex, sexual orientation, gender identity, domestic partner status, marital status, height, weight, disability or Acquired Immune Deficiency Syndrome or HIV status (AIDS/HIV status), or association with members of such protected classes, or in retaliation for opposition to discrimination against such classes.
- (b) <u>Subcontracts</u>. Borrower shall incorporate by reference in all subcontracts the provisions of Sections 12B.2(a), 12B.2(c)-(k), and 12C.3 of the San Francisco Administrative Code. Borrower's failure to comply with the obligations in this subsection shall constitute a material breach of this Agreement.
- (c) <u>Non-Discrimination in Benefits</u>. Borrower does not as of the date of this Agreement and will not during the term of this Agreement, in any of its operations in San Francisco or where the work is being performed for the City or elsewhere within the United States, discriminate in the provision of bereavement leave, family medical leave, health benefits, membership or membership discounts, moving expenses, pension and retirement benefits or travel benefits, as well as any benefits other than the benefits specified above, between employees with domestic partners and employees with spouses, and/or between the domestic partners and spouses of such employees, where the domestic partnership has been registered with a governmental entity pursuant to state or local law authorizing such registration, subject to the conditions set forth in Section 12B.2(b) of the San Francisco Administrative Code.
- (d) <u>Condition to Contract</u>. As a condition to this Agreement, Borrower shall execute the "Chapter 12B Declaration: Nondiscrimination in Contracts and Benefits" form (Form CMD-12B-101) with supporting documentation and secure the approval of the executed form by the San Francisco Contract Monitoring Division.
- (e) <u>Incorporation of Administrative Code Provisions by Reference.</u>
  The provisions of Chapters 12B ("Nondiscrimination in Contracts") and 12C ("Nondiscrimination in Property Contracts") of the San Francisco Administrative Code are incorporated in this Section by reference and made a part of this Agreement as though fully set forth herein. Borrower shall comply fully with and be bound by all of the provisions that apply to this Agreement under such Chapters of the Administrative Code, including the remedies provided in such Chapters. Without limiting the foregoing, Borrower understands that pursuant to Sections 12B.2(h) and 12C.3(g) of the San Francisco Administrative Code, a penalty of \$50 for each person for each calendar day during which such person was discriminated against in violation of the provisions of this

Agreement may be assessed against Borrower and/or deducted from any payments due Borrower.

- 9. <u>MacBride Principles</u>. Pursuant to San Francisco Administrative Code Section 12F.5, City urges companies doing business in Northern Ireland to move towards resolving employment inequities, and encourages such companies to abide by the MacBride Principles. The City urges San Francisco companies to do business with corporations that abide by the MacBride Principles. By signing below, the person executing this agreement on behalf of Borrower acknowledges and agrees that he or she has read and understood this Section.
- 10. <u>Tropical Hardwood & Virgin Redwood Ban</u>. Pursuant to § 804(b) of the San Francisco Environment Code, City urges all grantees and borrowers not to import, purchase, obtain or use for any purpose, any tropical hardwood, tropical hardwood wood product, virgin redwood or virgin redwood wood product.
- Preservative-Treated Wood Containing Arsenic. Borrower may not 11. purchase preservative-treated wood products containing arsenic until the Deed of Trust has been fully reconveyed unless an exemption from the requirements of Chapter 13 of the San Francisco Environment Code is obtained from the Department of Environment under Section 1304 of the Code. The term "preservative-treated wood containing arsenic" shall mean wood treated with a preservative that contains arsenic, elemental arsenic, or an arsenic copper combination, including, but not limited to, chromated copper arsenate preservative, ammoniacal copper zinc arsenate preservative, or ammoniacal copper arsenate preservative. Borrower may purchase preservative-treated wood products on the list of environmentally preferable alternatives prepared and adopted by the Department of the Environment. This provision does not preclude Borrower from purchasing preservative-treated wood containing arsenic for saltwater immersion. The term "saltwater immersion" shall mean a pressure-treated wood that is used for construction purposes or facilities that are partially or totally immersed in saltwater.
- 12. <u>Submitting False Claims; Monetary Penalties</u>. Any borrower, grantee, contractor, subcontractor or consultant who submits a false claim shall be liable to the City for the statutory penalties set forth in that section. A borrower, grantee, contractor, subcontractor or consultant will be deemed to have submitted a false claim to the City if the borrower, grantee, contractor, subcontractor or consultant:
- (a) knowingly presents or causes to be presented to an officer or employee of the City a false claim or request for payment or approval;
- (b) knowingly makes, uses or causes to be made or used a false record or statement to get a false claim paid or approved by the City;

- (c) conspires to defraud the City by getting a false claim allowed or paid by the City;
- (d) knowingly makes, uses or causes to be made or used a false record or statement to conceal, avoid or decrease an obligation to pay or transmit money or property to the City; or
- (e) is a beneficiary of an inadvertent submission of a false claim to the City, subsequently discovers the falsity of the claim, and fails to disclose the false claim to the City within a reasonable time after discovery of the false claim.

#### 13. Sunshine Ordinance.

- (a) Borrower acknowledges and agrees that this Agreement and the Application Documents are subject to Section 67.24(e) of the San Francisco Administrative Code, which provides that contracts, including this Agreement, grantee's bids, responses to Requests for Proposals (RFPs) and all other records of communications between City and persons or entities seeking contracts, shall be open to inspection immediately after a contract has been awarded. Nothing in such Section 67.24(e) (as it exists on the date hereof) requires the disclosure of a private person's or organization's net worth or other proprietary financial data submitted for qualification for a contract or other benefit until and unless that person or organization is awarded the contract or benefit. All information provided by Borrower that is covered by such Section 67.24(e) (as it may be amended from time to time) will be made available to the public upon request. Further, Borrower specifically agrees to conduct any meeting of its governing board that addresses any matter relating to the Project or to Borrower's performance under this Agreement as a passive meeting. Further, Borrower specifically agrees that any meeting of the governing body of its member/manager that addresses any matter relating to the Project or to Borrower's performance under this Agreement will be conducted as a passive meeting.
- (b) By executing this Agreement, Borrower agrees to comply with the provisions of Chapter 12L of the San Francisco Administrative Code to the extent applicable.
- (c) In accordance with the Citizen's Right to Know Act of 1998 (S. F. Admin. Code Chapter 79), no officer, department, board or commission of the City may approve a City Project, as defined in Chapter 79, unless a sign has been posted on the applicable property at least fifteen (15) days before approval. A City Project is a project that involves new construction, a change in use or a significant expansion of an existing use where the City funding for the project is \$50,000 or more. If the Loan will be used for a City Project, this Agreement will not become effective until fifteen (15) days following the posting of the requisite sign, or, in the alternative, thirty (30) days following the delivery of written notices to residents and owners within 300 feet of the Site, and the City will have the right to nullify or revoke this Agreement without cost or liability of any sort whatsoever at any time before that date. If Borrower believes that

this Agreement relates to a City Project and that the requisite sign has not been posted, Borrower must notify the City so that the City may determine the applicability of Chapter 79, and, if necessary, post the requisite sign.

- 14. <u>Prohibition on Use of Public Funds for Political Activities.</u> Borrower shall comply with San Francisco Administrative Code Chapter 12G, which prohibits funds appropriated by the City for this Agreement from being expended to participate in, support, or attempt to influence any political campaign for a candidate or for a ballot measure. Borrower is subject to the enforcement and penalty provisions in Chapter 12G.
- 15. Nondisclosure of Private Information. Borrower has read and agrees to the terms set forth in San Francisco Administrative Code Sections 12.M.2, "Nondisclosure of Private Information", and 12M.3, "Enforcement" of Administrative Code Chapter 12M, "Protection of Private Information," which are incorporated herein as if fully set forth. Borrower agrees that any failure of Borrower to comply with the requirements of Section 12M.2 of this Chapter shall be a material breach of the Agreement. In such an event, in addition to any other remedies available to it under equity or law, the City may terminate the Agreement, bring a false claim action against Borrower pursuant to Chapter 6 or Chapter 21 of the Administrative Code, or debar Borrower.
- 16. <u>Graffiti Removal</u>. Graffiti is detrimental to the health, safety and welfare of the community in that it promotes a perception in the community that the laws protecting public and private property can be disregarded with impunity. This perception fosters a sense of disrespect of the law that results in an increase in crime; degrades the community and leads to urban blight; is detrimental to property values, business opportunities and the enjoyment of life; is inconsistent with the City's property maintenance goals and aesthetic standards; and results in additional graffiti and in other properties becoming the target of graffiti unless it is quickly removed from public and private property. Graffiti results in visual pollution and is a public nuisance. Graffiti must be abated as quickly as possible to avoid detrimental impacts on the City and County and its residents, and to prevent the further spread of graffiti.
- (a) Borrower shall remove all graffiti from any real property owned or leased by Borrower in the City and County of San Francisco within forty eight (48) hours of the earlier of Borrower's (a) discovery or notification of the graffiti or (b) receipt of notification of the graffiti from the Department of Public Works. This section is not intended to require a Borrower to breach any lease or other agreement that it may have concerning its use of the real property. The term "graffiti" means any inscription, word, figure, marking or design that is affixed, marked, etched, scratched, drawn or painted on any building, structure, fixture or other improvement, whether permanent or temporary, including by way of example only and without limitation, signs, banners, billboards and fencing surrounding construction sites, whether public or private, without the consent of the owner of the property or the owner's authorized agent, and which is visible from the public right-of-way. "Graffiti" shall not include: (1) any sign or banner that is authorized by, and in compliance with, the applicable requirements of the San Francisco Public Works Code, the San Francisco Planning Code or the San Francisco Building Code; or

- (2) any mural or other painting or marking on the property that is protected as a work of fine art under the California Art Preservation Act (California Civil Code Sections 987 et seq.) or as a work of visual art under the Federal Visual Artists Rights Act of 1990 (17 U.S.C. §§ 101 et seq.).
- (b) Any failure of Borrower to comply with this section of this Agreement shall constitute an Event of Default of this Agreement.
- 17. <u>Resource-Efficient Building Ordinance</u>. Borrower acknowledges that the City and County of San Francisco has enacted San Francisco Environment Code Chapter 7 relating to resource-efficient City buildings and resource-efficient pilot projects. Borrower hereby agrees it shall comply with the applicable provisions of such code sections as such sections may apply to the Property.
  - 18. Consideration of Criminal History in Hiring and Employment Decisions.
- (a) Borrower agrees to comply fully with and be bound by all of the provisions of Chapter 12T "City Contractor/Subcontractor Consideration of Criminal History in Hiring and Employment Decisions," of the San Francisco Administrative Code (Chapter 12T), including the remedies provided, and implementing regulations, as may be amended from time to time. The provisions of Chapter 12T are incorporated by reference and made a part of this Agreement as though fully set forth herein. The text of the Chapter 12T is available on the web at www.sfgov.org/olse/fco. A partial listing of some of Borrower's obligations under Chapter 12T is set forth in this Section. Borrower is required to comply with all of the applicable provisions of 12T, irrespective of the listing of obligations in this Section. Capitalized terms used in this Section and not defined in this Agreement shall have the meanings assigned to such terms in Chapter 12T.
- (b) The requirements of Chapter 12T shall only apply to a Borrower's or Subcontractor's operations to the extent those operations are in furtherance of the performance of this Agreement, shall apply only to applicants and employees who would be or are performing work in furtherance of this Agreement, shall apply only when the physical location of the employment or prospective employment of an individual is wholly or substantially within the City of San Francisco, and shall not apply when the application in a particular context would conflict with federal or state law or with a requirement of a government agency implementing federal or state law.
- (c) Borrower shall incorporate by reference in all subcontracts the provisions of Chapter 12T, and shall require all subcontractors to comply with such provisions. Borrower's failure to comply with the obligations in this subsection shall constitute a material breach of this Agreement.
- (d) Borrower or Subcontractor shall not inquire about, require disclosure of, or if such information is received base an Adverse Action on an applicant's or potential applicant for employment, or employee's: (1) Arrest not leading to a Conviction, unless the Arrest is undergoing an active pending criminal investigation or trial that has not yet been resolved; (2) participation in or completion of a diversion or a deferral of judgment program; (3) a Conviction that has been judicially dismissed, expunged, voided, invalidated, or otherwise rendered inoperative; (4) a Conviction or any other adjudication in the juvenile justice system; (5) a Conviction that is more than seven years old, from the

date of sentencing; or (6) information pertaining to an offense other than a felony or misdemeanor, such as an infraction.

- (e) Borrower or Subcontractor shall not inquire about or require applicants, potential applicants for employment, or employees to disclose on any employment application the facts or details of any conviction history, unresolved arrest, or any matter identified in subsection 16.16(d), above. Borrower or Subcontractor shall not require such disclosure or make such inquiry until either after the first live interview with the person, or after a conditional offer of employment.
- (f) Borrower or Subcontractor shall state in all solicitations or advertisements for employees that are reasonably likely to reach persons who are reasonably likely to seek employment to be performed under this Agreement, that the Borrower or Subcontractor will consider for employment qualified applicants with criminal histories in a manner consistent with the requirements of Chapter 12T.
- (g) Borrower and Subcontractors shall post the notice prepared by the Office of Labor Standards Enforcement (OLSE), available on OLSE's website, in a conspicuous place at every workplace, job site, or other location under the Borrower or Subcontractor's control at which work is being done or will be done in furtherance of the performance of this Agreement. The notice shall be posted in English, Spanish, Chinese, and any language spoken by at least 5% of the employees at the workplace, job site, or other location at which it is posted.
- (h) Borrower understands and agrees that if it fails to comply with the requirements of Chapter 12T, the City shall have the right to pursue any rights or remedies available under Chapter 12T, including but not limited to, a penalty of \$50 for a second violation and \$100 for a subsequent violation for each employee, applicant or other person as to whom a violation occurred or continued, termination or suspension in whole or in part of this Agreement.
- 19. Food Service Waste Reduction Requirements. Borrower agrees to comply fully with and be bound by all of the provisions of the Food Service Waste Reduction Ordinance, as set forth in San Francisco Environment Code Chapter 16, including the remedies provided, and implementing guidelines and rules. The provisions of Chapter 16 are incorporated herein by reference and made a part of this Agreement as though fully set forth. This provision is a material term of this Agreement. By entering into this Agreement, Borrower agrees that if it breaches this provision, City will suffer actual damages that will be impractical or extremely difficult to determine; further, Borrower agrees that the sum of one hundred dollars (\$100) liquidated damages for the first breach, two hundred dollars (\$200) liquidated damages for the second breach in the same year, and five hundred dollars (\$500) liquidated damages for subsequent breaches in the same year is reasonable estimate of the damage that City will incur based on the violation, established in light of the circumstances existing at the time this Agreement was made. Such amount shall not be considered a penalty, but rather agreed monetary damages sustained by City because of Borrower's failure to comply with this provision.
- 20. <u>Bottled Drinking Water</u>. Unless exempt, Borrower agrees to comply fully with and be bound by all of the provisions of the San Francisco Bottled Water Ordinance, as set forth in San Francisco Environment Code Chapter 24, including the administrative

fines, remedies, and implementing regulations provided therein, as the same may be amended from time to time. The provisions of Chapter 24 are incorporated herein by reference and made a part of this Agreement as though fully set forth.

.

#### **EXHIBIT F**

#### Lobbying/Debarment Certification Form

The undersigned certifies, to the best of his or her knowledge and belief, that:

- 1. No federal appropriated funds have been paid or will be paid, by or on behalf of the undersigned, to any person for influencing or attempting to influence an officer or employee of any agency, a member of Congress, an officer or employee of Congress, or an employee of a member of Congress in connection with the awarding of any federal contract, the making of any federal grant, the making of any federal loan, the entering into of any cooperative agreement and the extension, continuation, renewal, amendment or modification of any federal contract, grant, loan or cooperative agreement.
- 2. If any funds other than federal appropriated funds have been paid or will be paid to any person for influencing or attempting to influence an officer or employee of any agency, a member of Congress, an officer or employee of Congress or an employee of a member of Congress in connection with this federal contract, grant, loan or cooperative agreement, the undersigned shall complete and submit Standard Form-LLL, "Disclosure of Lobbying Activities," in accordance with its instructions.

This lobbying certification is a material representation of fact upon which reliance was placed when this transaction was made or entered into. Submission of this certification is a prerequisite for making or entering into this transaction imposed under Section 1352, Title 31, U.S. Code. Any person who fails to file the required certification shall be subject to a civil penalty of not less than \$10,000 and not more than \$100,000 for such failure.

3. Neither the undersigned nor its principals is listed by the General Services Administration as debarred, suspended, ineligible or voluntarily excluded from receiving the Funds on the Agreement Date. The undersigned will review the list to ensure that any contractor or subcontractor who bids for a contract in excess of \$100,000 is not debarred, suspended, ineligible or voluntarily excluded from participating in federal programs and activities and will obtain the certification of each contractor or subcontractor whose bid is accepted that such contractor or subcontractor is not debarred, suspended, ineligible or voluntarily excluded from participating in federal programs and activities.

BY:	
NAME:	Malcolm Yeung
TITLE:	Executive Director of Chinatown Community Development Center, Inc., sole member/manager of CCDC Throughline LLC
DATE:	

# EXHIBIT G

Form of Annual Monitoring Report

#### **EXHIBIT H**

#### Tenant Selection Plan Policy

This policy is in addition to the obligations to comply with applicable federal, state and local civil rights laws, including laws pertaining to reasonable accommodation and limited English proficiency (LEP),<sup>1</sup> and the applicable provision of the Violence Against Women Act, Pub. Law 109-62 (January 5, 2006), as amended.

#### **Application Process**

- **Application Materials**. MOHCD shall provide an application to be used prior to the housing lottery. The housing provider agrees to use this application to determine lottery eligibility. The housing provider's written and/or electronic application materials should:
  - o outline the screening criteria that the housing provider will use;
  - o be in compliance with San Francisco Police Code Article 49 or the Fair Chance Ordinance,
  - outline how an applicant may request a modification of the admission process and/or a change in admission policies or practices as a reasonable accommodation;
  - o be written in language that is clear and readily understandable,
- **First Interview**. In accordance with the housing provider policies, an initial interview is required to assess each applicant's minimum eligibility requirements for housing units. All applicants shall be offered the opportunity for an interview in lottery rank order.
- **Second Interview**. Before issuing a denial, the housing provider should consider offering a second interview to resolve issues and inconsistencies, gather additional information, and assist as much as possible with a determination to admit the applicant.
- **Confidentiality**. All information provided will be kept confidential and be used only by the housing provider, the referring agency and the funding agency for the purpose of assisting and evaluating the applicant in the admission process. All applicant information shall be retained for 12 months after the final applicant interview.
- **Delays in the Process**. If delays have occurred or are likely to occur in the application and screening process or the process exceeds the housing provider's normal timeline for application and screening, the housing provider must immediately inform the referring agency and the funding agency, of the status of the application, the reason for the delay and the anticipated time it will take to complete the application process.

<sup>&</sup>lt;sup>1</sup>See for e.g., Title VIII of the Civil Rights Act of 1968 (Fair Housing Act), 42 U.S.C. §§ 3601, et seq.; 24 C.F.R. Part 100; Title VI of the Civil Rights Act of 1964, 42 U.S.C. §§ 2000d-2000d-7; Executive Order 13,166, Improving Access to Services for Persons with Limited English Proficiency (August 11, 2000); Department of Housing and Urban Development Limited English Proficiency Guidance, 72 Fed. Reg. 2732 (Jan. 22, 2007); Section 504 of the Rehabilitation Act of 1973, 29 U.S.C. § 794; 24 C.F.R. Parts 8 and 9; Title II of the Americans with Disabilities Act of 1990, as amended; California Fair Employment and Housing Act, Gov't Code §§ 12,955-12,956.2; Unruh Civil Rights Act, Civil Code § 51; California Disabled Persons Act, Civil Code § 51.4; Dymally-Alatorre Bilingual Services Act, Gov't Code §7290-7299.8; San Francisco Language Access Ordinance, No. 202-09 (April 14, 2009)

- **Problems with the Referring Agency**. If at any point the housing provider has difficulty reaching or getting a response from the applicant and referring agency, the housing provider must immediately contact the referring agency, if possible, and the funding agency, DPH or HSA.
- <u>Limited English Proficiency Policy.</u> Throughout the application process, the housing provider must comply with City policy for language access requirements for applicants with limited English proficiency.

### Reasonable Accommodation and Modification Policy

**Reasonable Accommodation**: The application process should provide information about how an applicant may make a reasonable accommodation request. At any stage in the admission process, an applicant may request a reasonable accommodation, if the applicant has a disability and as a result of the disability needs a modification of the provider's rules, policies or practices, including a change in the way that the housing provider communicates with or provides information to the applicant that would give the applicant an equal chance to be selected by the housing provider to live in the unit.

**Reasonable Modification**: Applicant may request a reasonable modification if he or she has a disability and as a result of the disability needs:

- o a physical change to the room or housing unit that would give the applicant an equal chance to live at the development and use the housing facilities or take part in programs on site;
- o a physical change in some other part of the housing site that would give the applicant an equal chance to live at the development and use the housing facilities or take part in programs on site.

**Response to Request**: The housing provider shall respond to a request for reasonable accommodation or modification within ten (10) business days. The response may be to grant, deny, or modify the request, or seek additional information in writing or by a meeting with the applicant. The housing provider will work with the applicant and referring agency to determine if there are ways to accommodate the applicant.

The housing provider shall grant the request if the provider determines that:

- o the applicant has a disability;
- o reasonable accommodation or modification is necessary because of the disability; and
- o the request is reasonable (i.e., does not impose an undue financial or administrative burden or fundamentally alter the nature of the housing program.)

If the reasonable accommodation request is denied, the rejection must explain the reasons in writing. If the denial of the reasonable accommodation request results in the applicant being denied admission to the unit, the provisions of the section on Notice of Denial and Appeal Process apply.

### **Notice of Denial and Appeal Process**

- The housing provider shall:
  - o Hold a comparable unit for the household during the entire appeal process.
  - o promptly send a written and electronic notice (to the addresses provided) to each applicant denied admission with a written and/or electronic copy to the referring agency and the funding agency. The notice should:
    - list all the reasons for the rejection, including the particular conviction or convictions that led to the decision in cases where past criminal offenses were a reason for rejection;
    - explain how the applicant can request an in person appeal to contest the decision;
    - state that an applicant with a disability is entitled to request a reasonable accommodation to participate in the appeal;
    - inform the applicant that he or she is entitled to bring an advocate or attorney to the in person appeal;
    - provide referral information for local legal services and housing rights organizations;
    - describe the evidence that the applicant can present at the appeal;
  - o give applicants denied admission a date within which to file the appeal, which shall be at least ten (10) business days from the date of the notice;
  - o unless an extension is agreed to by the applicant and the housing provider, hold the appeal within ten (10) business days of the request for the appeal;
  - o confine the subject of the appeal to the reason for denial listed in the notice;
  - o give the applicant a chance to present documents and/or witnesses showing that he or she will be a suitable tenant:
  - o have an impartial supervisor or manager from the housing provider, but who is not the person who made the initial decision or a subordinate of the person who made the initial decision, conduct the appeal;
  - o within 5 business days of the in person appeal, provide the applicant with a written decision that states the reason for the decision and the evidence relied upon. A copy of the written decision must be sent (electronically or otherwise) to the referring agency and the funding agency.
- If the rejection is based on a criminal background check obtained from a tenant screening agency, the Fair Chance Ordinance imposes additional notice requirements.

#### EXHIBIT I

### **Tenant Screening Criteria Policy**

The screening criteria and considerations outlined below encourage providers to "screen in" rather than "screen out" applicants. These requirements are also designed to satisfy the requirements of San Francisco Police Code Article 49, Sections 4901-4920 or the Fair Chance Ordinance. This policy describes a minimum level of leniency; providers are encouraged to adopt less restrictive policies and processes whenever appropriate. For example, providers may opt not to review or consider applicant criminal records at all.

### **Screening Criteria**

- Housing providers shall not automatically bar applicants who have a criminal record<sup>2</sup> in recognition of the fact that past offenses do not necessarily predict future behavior, and many applicants with a criminal record are unlikely to re-offend.
- Housing providers shall not consider:
  - o arrests that did not result in convictions, except for an open arrest warrant;
  - o convictions that have been expunged or dismissed under Cal. Penal Code § 1203.4 or 1203.4a;<sup>3</sup>
  - o juvenile adjudications.
- Housing providers shall consider:
  - o the individual circumstances of each applicant; and
  - o the relationship between the offense, and
    - (1) the safety and security of other tenants, staff and/or the property; and
    - (2) mitigating circumstances such as those listed below.
  - only those offenses that occurred in the prior 7 years, except in exceptional situations, which must be documented and justified, such as where the housing provider staff is aware that the applicant engaged in violent criminal activity against staff, residents or community members and/or that the applicant intentionally submitted an application with materially false information regarding criminal activity.
  - o mitigating factors, including, but not limited to:
    - (1) the seriousness of the offense:
    - (2) the age and/or circumstances of the applicant at the time of the offense;
    - (3) evidence of rehabilitation, such as employment, participation in a job training program, continuing education, participation in a drug or alcohol treatment program, or letters of support from a parole or probation officer, employer, teacher, social worker, medical professional, or community leader;

<sup>&</sup>lt;sup>2</sup> The policy recognizes that some housing may be subject to mandatory laws that require the exclusion of an applicant based upon certain types of criminal activity.

<sup>&</sup>lt;sup>3</sup> The purpose of the statute is allow a petitioner to request a dismissal of the criminal accusations, a change in plea or setting aside of a verdict and to seek to have certain criminal records sealed or expunged and a release "from all penalties and disabilities resulting from the offense."

- (4) if the offense is related to acts of domestic violence committed against the applicant;
- (5) if the offense was related to a person's disability.

# EXHIBIT J

Developer Fee Policy

# EXHIBIT K

**Hold Harmless Policy** 

#### **EXHIBIT L**

#### Insurance Requirements – Under Review

Subject to approval by the City's Risk Manager of the insurers and policy forms, Borrower must obtain and maintain, or caused to be maintained, the insurance and bonds as set forth below from the date of this Agreement or other applicable date set forth below throughout the Compliance Term at no expense to the City:

- 1. <u>Liability Insurance</u>. Borrower must obtain and maintain, or cause its contractors, subcontractors, property managers and/or agents, as appropriate for each, to obtain and maintain, insurance and bonds as follows:
- (a) to the extent Borrower or its contractors and subcontractors have "employees" as defined in the California Labor Code, workers' compensation insurance with employer's liability limits not less than One Million Dollars (\$1,000,000) each accident, injury or illness;
- (b) commercial general liability insurance, with limits no less than Two Million Dollars (\$2,000,000) combined single limit per occurrence and Four Million Dollars (\$4,000,000) annual aggregate limit for bodily injury and property damage, including coverage for contractual liability; personal injury; fire damage legal liability; advertisers' liability; owners' and contractors' protective liability; products and completed operations; broad form property damage; and explosion, collapse and underground (XCU) coverage during any period in which Borrower is conducting any activity on, alteration or improvement to the Site with risk of explosions, collapse, or underground hazards;
- (c) business automobile liability insurance, with limits not less than One Million Dollars (\$1,000,000) each occurrence, combined single limit for bodily injury and property damage, including owned, hired and non-owned auto coverage, as applicable;
- (d) professional liability insurance of no less than Two Million Dollars (\$2,000,000) per claim and Four Million Dollars (\$4,000,000) annual aggregate limit covering all negligent acts, errors and omissions of Borrower's architects, engineers and surveyors. If the professional liability insurance provided by the architects, engineers, or surveryors is "Claims made" coverage, Borrower shall assure that these minimum limits are maintained for no less than three (3) years beyond completion of the constructions or remodeling. Any deductible over Fifty Thousand Dollars (\$50,000) each claim must be reviewed by Risk Management; and
- (e) a crime policy or fidelity bond covering Borrower's officers and employees against dishonesty with respect to the Funds of no less than Seventy Five Thousand Dollars (\$75,000) each loss, with any deductible not to exceed Five Thousand Dollars (\$5,000) each loss, including the City as additional obligee or loss payee;
- (f) as applicable, pollution liability and/or asbestos pollution liability covering the work being performed with a limit no less than Two Million Dollars (\$2,000,000) per claim or occurrence and Two Million Dollars (\$2,000,000) annual aggregate per policy. This

coverage shall be endorsed to include Non-Owned Disposal Site coverage. This policy may be provided by the Borrower's contractor, provided that the policy must be "claims made" coverage and Borrower must require Borrower's contractor to maintain these minimum limits for no less than three (3) years beyond completion of the construction or remodeling.

2. <u>Property Insurance</u>. Borrower must maintain, or cause its contractors and property managers, as appropriate for each, to maintain, insurance and bonds as follows:

#### (a) Prior to construction:

(i) Property insurance, excluding earthquake and flood, in the amount no less than One Hundred Percent (100%) of the replacement value of all improvements prior to commencement of construction and City property in the care, custody and control of the Borrower or its contractor, including coverage in transit and storage off-site; the cost of debris removal and demolition as may be made reasonably necessary by such perils, resulting damage and any applicable law, ordinance or regulation; start up, testing and machinery breakdown including electrical arcing; and with a deductible not to exceed Ten Thousand Dollars (\$10,000) each loss, including the City and all subcontractors as loss payees.

### (b) During the course of construction:

- (i) Builder's risk insurance, special form coverage, excluding earthquake and flood, for one hundred percent (100%) of the replacement value of all completed improvements and City property in the care, custody and control of the Borrower or its contractor, including coverage in transit and storage off-site; the cost of debris removal and demolition as may be made reasonably necessary by such covered perils, resulting damage and any applicable law, ordinance or regulation; start up, testing and machinery breakdown including electrical arcing, copy of the applicable endorsement to the Builder's Risk policy, if the Builder's Risk policy is issued on a declared-project basis; and with a deductible not to exceed Ten Thousand Dollars (\$10,000) each loss, including the City and all subcontractors as loss payees.
- (ii) Performance and payment bonds of contractors, each in the amount of One Hundred Percent (100%) of contract amounts, naming the City and Borrower as dual obligees or other completion security approved by the City in its sole discretion.

#### (c) Upon completion of construction:

- (i) Property insurance, excluding earthquake and flood, in the amount no less than One Hundred Percent (100%) of the replacement value of all completed improvements and City property in the care, custody and control of the Borrower or its contractor. For rehabilitation/construction projects that are unoccupied by residential or commercial tenants, Tenant must obtain Property Insurance by the date that the project receives a Certificate of Substantial Completion.
- (ii) Boiler and machinery insurance, comprehensive form, covering damage to, loss or destruction of machinery and equipment located on the Site that is used by Borrower for heating, ventilating, air-conditioning, power generation and similar purposes, in an amount not less than one hundred percent (100%) of the actual replacement value of such

machinery and equipment with a deductible not to exceed Ten Thousand Dollars (\$10,000) each loss, including the City as loss payee.

The following notice is provided in accordance with the provisions of California Civil Code Section 2955.5: Under California law, no lender shall require a borrower, as a condition of receiving or maintaining a loan secured by real property, to provide hazard insurance coverage against risks to the improvements on that real property in an amount exceeding the replacement value of the improvements on the property.

- 3. <u>Commercial Space</u>. Borrower must require that all nonresidential tenants' liability insurance policies include Borrower and the City as additional insureds, as their respective interests may appear. Throughout the term of any lease of Commercial Space in the Project, Borrower must require commercial tenants to maintain insurance as follows:
- (a) to the extent the tenant has "employees" as defined in the California Labor Code, workers' compensation insurance with employer's liability limits not less than One Million Dollars (\$1,000,000) each accident;
- (b) commercial general liability insurance, with limits not less than One Million Dollars (\$1,000,000) each occurrence, combined single limit for bodily injury and property damage, including coverage for contractual liability; personal injury; advertisers' liability; including coverage for loss of income due to an insured peril for twelve (12) months; owners' and contractors' protective; broadform property damage; explosion, collapse and underground (XCU); products and completed operations coverage;
- (c) business automobile liability insurance, with limits not less than One Million Dollars (\$1,000,000) each occurrence, combined single limit for bodily injury and property damage, including owned, hired and non-owned auto coverage, as applicable;
- (d) with respect to any tenant who has (or is required by Law to have) a liquor license and who is selling or distributing alcoholic beverages and/or food products on the leased premises, to maintain liquor and/or food products liability coverage with limits not less than One Million Dollars (\$1,000,000), as appropriate;
- (e) special form coverage insurance, including vandalism and malicious mischief, in the amount of 100% of the full replacement cost thereof, covering all furnishings, fixtures, equipment, leasehold improvements, alterations and property of every kind of the tenant and of persons claiming through the tenant; and
- (f) full coverage plate glass insurance covering any plate glass on the commercial space.

### 4. <u>General Requirements</u>.

- (a) General and automobile liability policies of Borrower, contractors, commercial tenants and property managers must include the City, including its Boards, commissions, officers, agents and employees, as an additional insured by endorsement acceptable to the City.
- (b) All policies required by this Agreement must be endorsed to provide no less than thirty (30) days' written notice to the City before cancellation or intended non-renewal is effective. The endorsement must provide the City with the same rights as the named insured in the event of cancellation or intended non-renewal.
- (c) With respect to any property insurance, Borrower hereby waives all rights of subrogation against the City to the extent of any loss covered by Borrower's insurance, except to the extent subrogation would affect the scope or validity of insurance.
- (d) Approval of Borrower's insurance by the City will not relieve or decrease the liability of Borrower under this Agreement.
- (e) Any and all insurance policies called for herein must contain a clause providing that the City and its officers, agents and employees will not be liable for any required premium.
- (f) The City reserves the right to require an increase in insurance coverage in the event the City determines that conditions show cause for an increase, unless Borrower demonstrates to the City's satisfaction that the increased coverage is commercially unreasonable and unavailable to Borrower.
- (g) All liability policies must provide that the insurance is primary to any other insurance available to the additional insureds with respect to claims arising out of this Agreement, and that insurance applies separately to each insured against whom claim is made or suit is brought and that an act of omission of one of the named insureds that would void or otherwise reduce coverage will not void or reduce coverage as to any other insured, but the inclusion of more than one insured will not operate to increase the insurer's limit of liability.
- (h) Any policy in a form of coverage that includes a general annual aggregate limit or provides that claims investigation or legal defense costs are included in the general annual aggregate limit must be in amounts that are double the occurrence or claims limits specified above.
- (i) All claims based on acts, omissions, injury or damage occurring or arising in whole or in part during the policy period must be covered. If any required insurance is provided under a claims-made policy, coverage must be maintained continuously for a period ending no less than three (3) years after recordation of a notice of completion for builder's risk or the Compliance Term for general liability and property insurance.

(j) Borrower must provide the City with copies of endorsements for each required insurance policy and make each policy available for inspection and copying promptly upon request.

# Exhibit M Form of PASS Notes

EXHIBIT N Form of PASS Deeds of Trust

# EXHIBIT O PASS Program Regulations

# EXHIBIT P

Residual Receipts Policy

# EXHIBIT Q

MOHCD Commercial Underwriting Guidelines

# **EXHIBIT R**

# PASS Debt Service Coverage Certification

Project Name: Throughline Apartments Project Owner: CCDC Throughline LLC

Project Sponsor: CCDC

Total Units: 88

Total Occupied Units: 88 Percentage Occupied: 100%

INCOME	Total
Residential - Tenant Rents	327,876
Residential - Tenant Assistance Payments (Non-LOSP)	866,988
Commercial Space	163,428
Residential Parking	0
Miscellaneous Rent Income	640
Supportive Services Income	
Interest Income - Project Operations	0
Laundry and Vending	1,500
Tenant Charges	0
Miscellaneous Residential Income	0
Other Commercial Income	14,832
Withdrawal from Capitalized Reserve (deposit to operating account)	
Gross Potential	
Income	1,375,264
Vacancy Loss - Residential - Tenant Rents	(16,394)
Vacancy Loss - Residential - Tenant Assistance Payments	(43,349)
Vacancy Loss - Residential - Tenant Assistance Payments Vacancy Loss - Commercial	•
Vacancy Loss - Residential - Tenant Assistance Payments	(43,349)
Vacancy Loss - Residential - Tenant Assistance Payments Vacancy Loss - Commercial  EFFECTIVE GROSS INCOME  OPERATING EXPENSES	(43,349) (32,686)
Vacancy Loss - Residential - Tenant Assistance Payments Vacancy Loss - Commercial  EFFECTIVE GROSS INCOME  OPERATING EXPENSES Management	(43,349) (32,686) 1,282,835
Vacancy Loss - Residential - Tenant Assistance Payments Vacancy Loss - Commercial  EFFECTIVE GROSS INCOME  OPERATING EXPENSES Management Management Fee	(43,349) (32,686) 1,282,835
Vacancy Loss - Residential - Tenant Assistance Payments Vacancy Loss - Commercial  EFFECTIVE GROSS INCOME  OPERATING EXPENSES Management  Management Fee Asset Management Fee	(43,349) (32,686) 1,282,835
Vacancy Loss - Residential - Tenant Assistance Payments Vacancy Loss - Commercial  EFFECTIVE GROSS INCOME  OPERATING EXPENSES Management  Management Fee Asset Management Fee Sub-total	(43,349) (32,686) 1,282,835
Vacancy Loss - Residential - Tenant Assistance Payments Vacancy Loss - Commercial  EFFECTIVE GROSS INCOME  OPERATING EXPENSES Management  Management Fee Asset Management Fee	(43,349) (32,686) 1,282,835
Vacancy Loss - Residential - Tenant Assistance Payments Vacancy Loss - Commercial  EFFECTIVE GROSS INCOME  OPERATING EXPENSES Management  Management Fee  Asset Management Fee  Sub-total Management	(43,349) (32,686) 1,282,835 72,405 22,670
Vacancy Loss - Residential - Tenant Assistance Payments Vacancy Loss - Commercial  EFFECTIVE GROSS INCOME  OPERATING EXPENSES Management  Management Fee Asset Management Fee  Sub-total Management Expenses	(43,349) (32,686) 1,282,835 72,405 22,670
Vacancy Loss - Residential - Tenant Assistance Payments Vacancy Loss - Commercial  EFFECTIVE GROSS INCOME  OPERATING EXPENSES Management  Management Fee Asset Management Fee  Sub-total Management Expenses Salaries/Benefits	(43,349) (32,686) 1,282,835 72,405 22,670 95,075

Other Salaries/Benefits	3,914
Administrative Rent-Free Unit	0
Sub-total	
Salaries/Benefits	152,600
Administration	
Advertising and Marketing	3,000
Office Expenses	29,626
Office Rent	
Legal Expense - Property	3,000
Audit Expense	23,570
Bookkeeping/Accounting Services	10,032
Bad Debts	8,393
Miscellaneous	11,377
Sub-total	
Administration Expenses	88,998
Utilities	00,990
Electricity	35,166
Water	27,523
Gas	15,749
Sewer	37,850
OCWCI	
Sub-total Utilities	
Sub-total Utilities Taxes and Licenses	116,288
Taxes and Licenses	116,288
Taxes and Licenses  Real Estate Taxes  Payroll Taxes  Miscellaneous Taxes, Licenses and Permits	6,778
Taxes and Licenses  Real Estate Taxes  Payroll Taxes  Miscellaneous Taxes, Licenses and Permits  Sub-total Taxes and	6,778 12,926 5,149
Taxes and Licenses  Real Estate Taxes  Payroll Taxes  Miscellaneous Taxes, Licenses and Permits  Sub-total Taxes and Licenses	6,778 12,926
Taxes and Licenses  Real Estate Taxes Payroll Taxes Miscellaneous Taxes, Licenses and Permits Sub-total Taxes and Licenses Insurance	116,288 6,778 12,926 5,149 24,853
Taxes and Licenses  Real Estate Taxes  Payroll Taxes  Miscellaneous Taxes, Licenses and Permits  Sub-total Taxes and Licenses  Insurance  Property and Liability Insurance	6,778 12,926 5,149
Real Estate Taxes Payroll Taxes Miscellaneous Taxes, Licenses and Permits Sub-total Taxes and Licenses Insurance Property and Liability Insurance Fidelity Bond Insurance	6,778 12,926 5,149 24,853
Real Estate Taxes Payroll Taxes Miscellaneous Taxes, Licenses and Permits Sub-total Taxes and Licenses Insurance Property and Liability Insurance Fidelity Bond Insurance Worker's Compensation	116,288 6,778 12,926 5,149 24,853
Real Estate Taxes Payroll Taxes Miscellaneous Taxes, Licenses and Permits Sub-total Taxes and Licenses Insurance Property and Liability Insurance Fidelity Bond Insurance Worker's Compensation Director's & Officers' Liability Insurance	116,288  6,778  12,926  5,149  24,853  87,012
Taxes and Licenses  Real Estate Taxes  Payroll Taxes  Miscellaneous Taxes, Licenses and Permits  Sub-total Taxes and Licenses  Insurance  Property and Liability Insurance  Fidelity Bond Insurance  Worker's Compensation  Director's & Officers' Liability Insurance  Sub-total Insurance	116,288 6,778 12,926 5,149 24,853
Real Estate Taxes Payroll Taxes Miscellaneous Taxes, Licenses and Permits Sub-total Taxes and Licenses Insurance Property and Liability Insurance Fidelity Bond Insurance Worker's Compensation Director's & Officers' Liability Insurance Sub-total Insurance Maintenance & Repair	116,288  6,778  12,926  5,149  24,853  87,012
Taxes and Licenses  Real Estate Taxes  Payroll Taxes  Miscellaneous Taxes, Licenses and Permits  Sub-total Taxes and Licenses  Insurance  Property and Liability Insurance  Fidelity Bond Insurance  Worker's Compensation  Director's & Officers' Liability Insurance  Sub-total Insurance  Maintenance & Repair  Payroll	116,288  6,778 12,926 5,149  24,853
Real Estate Taxes Payroll Taxes Miscellaneous Taxes, Licenses and Permits Sub-total Taxes and Licenses Insurance Property and Liability Insurance Fidelity Bond Insurance Worker's Compensation Director's & Officers' Liability Insurance  Sub-total Insurance Maintenance & Repair Payroll Supplies	116,288  6,778 12,926 5,149  24,853  87,012  87,012
Real Estate Taxes Payroll Taxes Miscellaneous Taxes, Licenses and Permits Sub-total Taxes and Licenses Insurance Property and Liability Insurance Fidelity Bond Insurance Worker's Compensation Director's & Officers' Liability Insurance Sub-total Insurance Maintenance & Repair Payroll Supplies Contracts	116,288  6,778  12,926  5,149  24,853  87,012  87,012  65,000  101,892
Real Estate Taxes Payroll Taxes Miscellaneous Taxes, Licenses and Permits Sub-total Taxes and Licenses Insurance Property and Liability Insurance Fidelity Bond Insurance Worker's Compensation Director's & Officers' Liability Insurance  Maintenance & Repair Payroll Supplies Contracts Garbage and Trash Removal	116,288  6,778 12,926 5,149  24,853  87,012  87,012
Real Estate Taxes Payroll Taxes Miscellaneous Taxes, Licenses and Permits Sub-total Taxes and Licenses Insurance Property and Liability Insurance Fidelity Bond Insurance Worker's Compensation Director's & Officers' Liability Insurance Sub-total Insurance Maintenance & Repair Payroll Supplies Contracts	6,778 12,926 5,149 24,853 87,012 87,012 65,000

Vehicle and Maintenance Equipment Operation and Repairs	
Miscellaneous Operating and Maintenance Expenses	
Sub-total Maintenance & Repair Expenses	205,390
Supportive Services	38,000
Commercial Expenses	7,446
TOTAL OPERATING EXPENSES  Reserves/Ground Lease Base Rent/Bond Fees	815,662
Ground Lease Base Rent	0
Bond Monitoring Fee	5,000
Replacement Reserve Deposit	52,800
Operating Reserve Deposit	02,000
Other Required Reserve 1 Deposit	
Other Required Reserve 2 Deposit	
Required Reserve Deposit/s, Commercial	0
Sub-total	<u> </u>
Reserves/Ground Lease Base Rent/Bond Fees	57,800
TOTAL OPERATING EXPENSES (w/ Reserves/GL Base Rent/ Bond Fees)	873,462
NET OPERATING INCOME (INCOME minus OP EXPENSES)	409,373
DEBT SERVICE/MUST PAY PAYMENTS ("hard debt"/amortiz	zed loans)
Hard Debt - First Lender	321,924
Hard Debt - Second Lender (HCD Program 0.42% pymt, or other 2nd Lender)	0
Hard Debt - Third Lender (Other HCD Program, or other	0
3rd Lender)	0
Hard Debt - Fourth Lender	0
Commercial Hard Debt Service	0
TOTAL HARD DEBT SERVICE	321,924
CASH FLOW (NOI minus DEBT SERVICE)	87,449
Debt Service Coverage Ration (This row also shows DSCR.	) 1.27

I certify that the information contained herein is true and accurate.		
Authorized signatory:		
Name:		
Date:		

# DEVELOPER FEE AGREEMENT (1204 Mason Street, 1525 Grant Avenue, 777 Broadway)

THIS DEVE	LOPER FEE AGREEMENT ("Agreement") is dated for reference purposes only
as of	, 2022, by and between the CITY AND COUNTY OF SAN
<b>FRANCISCO</b>	<b>D</b> , a municipal corporation represented by the Mayor, acting by and through the
Mayor's Offic	e of Housing and Community Development (the "City"), and <b>CHINATOWN</b>
COMMUNIT	TY DEVELOPMENT CENTER, INC., a California nonprofit corporation
("Developer")	).

#### RECITALS

- A. CCDC Throughline LLC, a California Limited Liability Corporation ("Borrower"), has acquired or is about to acquire a fee interest in real property located at 1204 Mason Street, 1525 Grant Avenue, and 777 Broadway, San Francisco, California (collectively, the "Land"). Borrower intends to rehabilitate three buildings located on the Land, comprised of 88 units, affordable to low-income households, including three commercial spaces located at 1200, 1206, and 1208 Mason Street below apartments at 1204 Mason Street and a commercial space at 1525 and 1529 Grant Avenue below the 1527 Grant Avenue SRO units (the "Project").
- B. Under an agreement with Borrower, Developer will perform services for the development of the Project, for which Developer will receive developer fees for the Project (the "Developer Fees") in the allowed amounts set forth below.
- C. The City is providing financing for a portion of the rehabilitation costs of the Project, including financing to cover related soft costs (the "Loan"). The City's financing is or will be evidenced by, among other documents, a Loan Agreement dated as of the date of this Agreement (the "Loan Agreement"). Definitions and rules of interpretation set forth in the Loan Agreement apply to this Agreement.
- D. As a condition to the City's financing for the Project, Developer has agreed with the City to restrict the use of Developer Fees in accordance with this Agreement.

#### **AGREEMENT**

NOW, THEREFORE, in consideration of the City's agreement to provide financing for the Project, the parties agree as follows:

- 1. Amount and Payment Schedule.
- (a) Developer shall be entitled to receive a maximum of Five Hundred Thousand Dollars (\$500,000.00) (the "Developer Fee") from the proceeds of the Loan Agreement, for the services it shall render for the development and completion of the Project, subject to the terms and conditions of this Agreement.

(b) Developer shall receive payment of the Developer Fee as specified below:

Residential Developer Fee Disbursement Schedule		
Payment Milestone	% of Project Mgmt Fee	Amount
PM Fee: At closing of initial predevelopment financing	15%	\$75,000
PM Fee: Permanent Loan Close	85%	\$425,000
Total Developer Fee from Proceeds of this Loan Agreement \$50		

- 2. <u>Eligible Uses of Developer Fee</u>. Developer agrees to limit the use of Developer Fee to pay only for eligible activities according to the guidelines for program income under the Community Development Block Grant ("CDBG") Program administered by the United States Department of Housing and Urban Development ("HUD"), as set forth in OMB Circular A-122 (available at www.whitehouse.gov/OMB/circulars) and any other applicable federal, state or local requirements. Examples of eligible activities include, to the extent authorized under applicable requirements:
- (a) Developer's organizational capacity building and maintenance programs; working capital; housing development production and related programs; physical improvements to existing housing owned or sponsored by Developer; increasing housing operations and asset management activities; improving tenant improvements or commercial space in existing housing owned or sponsored by Developer; funding community facilities associated with existing housing owned or sponsored by Developer providing supplemental tenant rental assistance for existing housing owned or sponsored by Developer; or programs supporting the welfare of residents residing in existing housing owned or sponsored by Developer; and
- (b) predevelopment, preconstruction and construction costs, including reasonable administrative expenses, of future affordable housing development sponsored by Developer in San Francisco.
- 3. <u>Disallowed Developer Fees</u>. Under the circumstances set forth below, all or a portion of the amount of the Developer Fees that have been paid to Developer must be paid to the City or, with the City's prior written consent, used for the Project.
- (a) Developer must pay to the City the amount equal to the portion of the Developer Fee, if any, used in violation of this Agreement within three (3) years of the date of final disbursement.
  - (b) Reserved.
- 4. Reporting Requirement. Developer must provide the City with an annual report no later than 120 days after the end of Borrower's fiscal year providing specific detail as to the use

of any portion of the Restricted Fees that was paid during the reporting period. The use of Developer Fee must be included in Borrower's annual CDBG/OMB audit report.

5. <u>Term</u>. This Agreement will terminate five (5) years after the City has approved Developer's accounting of its use of Developer Fees.

#### 6. Public Disclosure.

- (a) Developer understands and agrees that under the City's Sunshine Ordinance (S.F. Admin. Code, Chapter 67) and the State Public Records Law (Cal. Gov. Code §§ 6250 *et seq.*), this Agreement and any and all records, information and materials submitted to the City hereunder are public records subject to public disclosure. Developer hereby authorizes the City to disclose any records, information and materials submitted to the City in connection with this Agreement. Further, Developer specifically agrees to conduct any meeting of its governing board that addresses any matter relating to the Project or to Developer's performance under this Agreement as a passive meeting.
- (b) By executing this Agreement, Developer agrees to comply with the provisions of Chapter 12L of the San Francisco Administrative Code. Developer agrees to open its meetings and records to the public in the manner set forth in Sections 12L.4 and 12L.5 of the San Francisco Administrative Code. Developer further agrees to make good faith efforts to promote community membership on its Board of Directors in the manner set forth in Section 12L.6 of the Administrative Code. Developer acknowledges that its failure to comply with any of the provisions of this Section will constitute an event of default under this Agreement.
- 7. <u>Amendment</u>. This Agreement may not be amended except by an instrument in writing signed by the parties.
- 8. <u>Controlling Document</u>. In the event of any inconsistency between this Agreement and the terms of any financing from the City with respect to the Project, this Agreement will control.

IN WITNESS WHEREOF, the parties have executed this Agreement as of the date first written above.

"CITY"
CITY AND COUNTY OF SAN FRANCISCO, a municipal corporation
By: Eric D. Shaw, Director Mayor's Office of Housing and Community Development
APPROVED AS TO FORM:
David Chiu City Attorney
By: Heidi J. Gewertz Deputy City Attorney

#### SECURED PROMISSORY NOTE

(Housing Trust Fund)

Principal Amount: \$ 17,786,077.00		San Francisco, CA
Date:	, 2022	

FOR VALUE RECEIVED, the undersigned, **CCDC THROUGHLINE LLC**, a California limited liability corporation ("Maker"), hereby promises to pay to the order of the **CITY AND COUNTY OF SAN FRANCISCO**, a municipal corporation, or holder (as the case may be, "Holder"), the principal sum of Seventeen Million Seven Hundred Eighty Six Thousand Seventy Seven and No/100 Dollars (\$17,786,077.00) (the "Funding Amount"), or so much of the Funding Amount as may be disbursed from time to time pursuant to the Agreement described in **Section 1** below, together with interest thereon, as provided in this Note.

- 1. <u>Agreement</u>. This Secured Promissory Note ("Note") is given under the terms of a Loan Agreement by and between Maker and Holder (the "Agreement") dated as of the date set forth above, which Agreement is incorporated herein by reference. Definitions and rules of interpretation set forth in the Agreement apply to this Note. In the event of any inconsistency between the Agreement and this Note, this Note will control.
- 2. <u>Interest</u>. Interest will accrue on the principal balance outstanding under this Note from time to time at the rate of three percent (3.0%) per annum, simple interest, from the date of disbursement of funds by Holder through the date of full payment of all amounts owing under the City Documents; provided, however, that prior to the date Maker acquires Control of the Site, the Director of MOHCD shall have the right, in his or her reasonable discretion, to reduce the interest rate to as low as zero percent (0%) upon receipt of adequate documentation supporting the need for such reduction in order to make the Project financially feasible. Interest will be calculated on the basis of actual days elapsed and a 360-day year, which will result in higher interest charges than if a 365-day year were used.
- 3. Default Interest Rate. Upon the occurrence of an Event of Default under any City Document, interest will be deemed to have accrued on the outstanding principal balance of the Loan at a compounded annual rate equal to the lesser of: (a) ten percent (10%); or (b) the maximum lawful rate of interest, commencing on the date the Funding Amount is disbursed through the earlier of: (x) the date on which the Event of Default is cured; or (y) the date on which all amounts due under the City Documents are paid to Holder. Maker acknowledges and agrees that the default interest that must be paid in the event of an Event of Default pursuant to this Section represents a reasonable sum considering all the circumstances existing on the date of this Note and represents a fair and reasonable estimate of the costs that will be sustained by Holder if Maker defaults. Maker further agrees that proof of actual damages would be costly and inconvenient and that default interest will be paid without prejudice to Holder's right to collect any other amounts to be paid or to exercise any of its other rights or remedies under any City Document.

## 4. Repayment of Funding Amount.

4.1 Subject to Section 13.4 of the Agreement, Maker must make annual payments of principal and interest (each, a "Payment") in an amount equal to the Residual Receipts, if any, attributable to the prior calendar year, beginning on the first June 30th after the end of the calendar year of the Completion Date, and continuing each June 30th thereafter up to and including the Maturity Date, as defined below (each, a "Payment Date"). All Payments will be applied to the following in the following order: (a) costs and fees incurred and unpaid; (b) accrued and unpaid interest; and (c) reduction of the principal balance of the Loan. The unpaid principal balance of the Loan, together with all accrued and unpaid interest and unpaid

costs and fees incurred, will be due and payable on the date that is the later of (a) the Fifty-Seventh (57<sup>th</sup>) anniversary of the date the Deed of Trust is recorded in the Recorder's Office of San Francisco County or (b) the Fifty-Fifth (55<sup>th</sup>) anniversary of the Conversion Date (the "Maturity Date"), provided however that if Maker fails to acquire Control of the Site on or before March 22, 2022 (the "Outside Acquisition Date"), the Maturity Date shall be the Outside Acquisition Date. Any Payment Date, including any Excess Proceeds Payment Date and the Maturity Date, that falls on a weekend or holiday will be deemed to fall on the next succeeding business day. Notwithstanding the foregoing, if Borrower's failure to acquire Control of the Site by the Outside Acquisition Date is not caused by Borrower's acts or omissions, whether direct or indirect, and if Borrower has acted in good faith and no event has occurred and is continuing that constitutes an Event of Default or, with the passage of time would become an Event of Default under any of the City Documents, then in such an event, Borrower shall deliver to City all of the Work Product, the Agreement shall be deemed satisfied in full and Borrower shall be deemed to be released from all obligation or liability with respect to this Agreement and the Loan

- 4.2 Subject to Section 13.4 of the Agreement, Maker must make payments of principal and interest (each, an "Excess Proceeds Payment") in an amount equal to the Excess Proceeds, if any, on the date that is thirty (30) days after the later of the date on which Maker receives its Form 8609 from the California Tax Credit Allocation Committee or the date on which Maker receives Excess Proceeds from its limited partner or other financing sources (the "Excess Proceeds Payment Date"). All Excess Proceeds Payments will be applied to the following in the following order: (a) costs and fees incurred and unpaid; (b) accrued and unpaid interest; and (c) reduction of the principal balance of the Loan.
- 5. <u>Security</u>. Maker's obligations under this Note and the Agreement are secured by the pledge of Work Product contained in the Agreement and, if Maker (or its affiliate) acquires Control of the Site, by that certain Deed Of Trust, Assignment Of Rents, Security Agreement And Fixture Filing to be recorded pursuant to the Agreement, made by Maker for the benefit of Holder.

### 6. <u>Terms of Payment.</u>

- 6.1 All Payments must be made in currency of the United States of America then lawful for payment of public and private debts.
- 6.2 All Payments must be made payable to Holder and mailed or delivered in person to Holder's office at One South Van Ness Avenue, 5<sup>th</sup> Floor, San Francisco, CA 94103, or to any other place Holder from time to time designates.
- 6.3 In no event will Maker be obligated under the terms of this Note to pay interest exceeding the lawful rate. Accordingly, if the payment of any sum by Maker pursuant to the terms of this Note would result in the payment of interest exceeding the amount that Holder may charge legally under applicable state and/or federal law, the amount by which the payment exceeds the amount payable at the lawful interest rate will be deducted automatically from the principal balance owing under this Note.
- 6.4 Maker waives the right to designate how Payments will be applied pursuant to California Civil Code Sections 1479 and 2822. Holder will have the right in its sole discretion to determine the order and method of application of Payments to obligations under this Note.

6.6 Except as otherwise set forth herein or in the Agreement, no prepayment of this Note shall be permitted without Holder's prior written consent.

#### 7. Default.

- 7.1 Any of the following will constitute an Event of Default under this Note:
- (a) Maker fails to make any Payment required under this Note within ten (10) days of the date it is due; or
- (b) the occurrence of any other Event of Default under the Agreement or other instrument securing the obligations of Maker under this Note or under any other agreement between Maker and Holder with respect to the Project.
- 7.2 Upon the occurrence of any Event of Default, without notice to or demand upon Maker, which are expressly waived by Maker (except for notices or demands otherwise required by applicable laws to the extent not effectively waived by Maker and any notices or demands specified in the City Documents), Holder may exercise all rights and remedies available under this Note, the Agreement or otherwise available to Holder at law or in equity. Maker acknowledges and agrees that Holder's remedies include the right to accelerate the Maturity Date by declaring the outstanding principal balance of the Loan, together with all accrued and unpaid interest and unpaid fees and costs incurred, due and payable immediately, in which case, the Maturity Date will be superseded and replaced by the date established by Holder.

#### 8. Waivers.

- 8.1 Maker expressly agrees that the term of this Note or the date of any payment due hereunder may be extended from time to time with Holder's consent, and that Holder may accept further security or release any security for this Note, all without in any way affecting the liability of Maker.
- 8.2 No extension of time for any Payment made by agreement by Holder with any person now or hereafter liable for the payment of this Note will operate to release, discharge, modify, change or affect the original liability of Maker under this Note, either in whole or in part.
- 8.3 The obligations of Maker under this Note are absolute, and Maker waives any and all rights to offset, deduct or withhold any Payments or charges due under this Note for any reason whatsoever.

#### 9. Miscellaneous Provisions.

- 9.1 All notices to Holder or Maker must be given in the manner and at the addresses set forth in the Agreement, or to the addresses Holder and/or Maker hereafter designate in accordance with the Agreement.
- 9.2 In the event of any legal proceedings arising from the enforcement of or a default under this Note or in any bankruptcy proceeding of Maker, the non-prevailing party promises to pay all reasonable costs and expenses, including reasonable attorneys' fees, incurred by the prevailing party in the proceeding, as provided in the Agreement.
- 9.3 This Note may be amended only by an agreement in writing signed by the party against whom enforcement of any waiver, change, modification or discharge is sought.
- 9.4 This Note is governed by and must be construed in accordance with the laws of the State of California, without regard to the choice of law rules of the State.
  - 9.5 Time is of the essence in the performance of any obligations hereunder.

# "MAKER" CCDC Throughline LLC, a California limited partnership

By:	Chinatown Community Development Center, Inc a California nonprofit public benefit corporation, its managing member
	By:
	Malcolm Yeung
	Executive Director

Free Recording Requested Pursuant to Government Code Section 27383

When recorded, mail to:
Mayor's Office of Housing and Community Development
City and County of San Francisco
1 South Van Ness Avenue, 5<sup>th</sup> Floor
San Francisco, California 94103
Attn: [Name]

-----Space Above This Line for Recorder's Use-----

## 777 Broadway

San Francisco, CA 94133 Assessor's Lot 0160, Block 031-032

1525-1529 Grant Avenue San Francisco, CA 94133 Assessor's Lot 0103, Block 004

1204 Mason Street San Francisco, CA 94133 Assessor's Lot 0191, Block 016

# DEED OF TRUST, ASSIGNMENT OF RENTS, SECURITY AGREEMENT AND FIXTURE FILING

(Property Address: 777 Broadway, 1525-1529 Grant Avenue, and 1204 Mason Street (PASS Program)

THIS DEED OF TRUST, ASSIGNMENT OF RENTS, SECURITY AGREEMENT AND FIXTURE FILING ("Deed of Trust") is made as of January 19, 2022, by CCDC THROUGHLINE, LLC, a California limited liability company ("Trustor"), whose address is 1525 Grant Avenue, San Francisco, California 94133, to OLD REPUBLIC TITLE COMPANY ("Trustee"), whose address is 275 Battery Street, Suite 1500, San Francisco, California, 94111, for the benefit of the CITY AND COUNTY OF SAN FRANCISCO, a municipal corporation, represented by the Mayor, acting through the Mayor's Office of Housing and Community Development ("Beneficiary"). This Deed of Trust is executed pursuant to a Loan Agreement by and between Trustor and Beneficiary dated as of the date of this Deed of Trust, as it may be amended from time to time (the "Agreement"), the provisions of which are incorporated herein by reference. Definitions and rules of interpretation set forth in the Agreement apply to this Deed of Trust.

1. <u>Grant in Trust</u>. For valuable consideration, Trustor hereby grants, transfers and assigns to Trustee, in trust, with power of sale, for the benefit of Beneficiary, all right, title and interest Trustor now has or may have in the future in the following (all or any part of the following, or any interest in all or any part of it, as the context requires, the "Property"):

- (a) that real property situated in the City and County of San Francisco, State of California, described in **Exhibit A** attached hereto and incorporated herein by reference (the "Land"), on which Trustor intends to acquire and rehabilitate property including 88 units of multifamily rental housing affordable to low- to moderate-income households and, 4 units of commercial space under the City's Preservation and Seismic Safety (PASS) Program which will be known as Throughline Apartments (the "Project"); and
- (b) all buildings, structures and other improvements now or in the future located or to be constructed on the Land (the "Improvements"); and
- (c) all existing and future leases, subleases, tenancies, subtenancies, licenses, occupancy agreements and concessions ("Leases") relating to the use and enjoyment of all or any part of the Land and Improvements, and any and all guaranties and other agreements relating to or made in connection with any of the Leases; and
- (d) except for personal property and removable fixtures installed by tenants or subtenants, all goods, materials, supplies, chattels, furniture, fixtures, equipment and machinery now or later to be attached to, placed in or on, or used in connection with the use, enjoyment, occupancy or operation of all or any part of the Land and Improvements, whether stored on the Land or elsewhere, including all pumping plants, engines, pipes, ditches and flumes, and also all gas, electric, cooking, heating, cooling, air conditioning, lighting, refrigeration and plumbing fixtures and equipment, all of which will be considered to the fullest extent of the law to be real property for purposes of this Deed of Trust; and
- (e) all building materials, equipment, work in process or other personal property of any kind, whether stored on the Land or elsewhere, that have been or later will be acquired for the purpose of being delivered to, incorporated into or installed in or about the Land or Improvements; and
- (f) all Market Rate Loan, BMR Loan and Deferred Loan funds, whether disbursed or not, and all funds now or in the future on deposit in the Replacement Reserve Account, the Operating Reserve Account and any other account required or authorized for the Project; and
- (g) all proceeds, including proceeds of all present and future fire, hazard or casualty insurance policies and all condemnation awards or payments now or later to be made by any public body or decree by any court of competent jurisdiction for any taking or in connection with any condemnation or eminent domain proceeding, and all causes of action and their proceeds for any damage or injury to the Land, Improvements or the other property described above or any part of them, or breach of warranty in connection with the construction of the Improvements; and

- (h) all books and records pertaining to any and all of the property described above, including records relating to tenants under any Leases, the qualifications of any tenants and any certificates, vouchers and other documents in any way related thereto and records relating to the application and allocation of any federal, state or local tax credits or benefits; and
- (i) all rents, revenues, issues, royalties, proceeds and profits, including prepaid rent and security deposits ("Rents"), from the Land and the Improvements, subject to:
  (i) Trustor's right to collect and retain the same as they become due and payable; and
  (ii) Beneficiary's rights under **Section 3(d)**; and
- (j) all intangible personal property and rights relating to the Property or its operation or used in connection with it, including, without limitation, permits, licenses, plans, specifications, construction contracts, subcontracts, bids, soils reports, engineering reports, land planning maps, drawings, construction contracts, notes, drafts, documents, engineering and architectural drawings, deposits for utility services, installations, refunds due Trustor, trade names, trademarks, and service marks; and
- (k) all proceeds of, interest accrued on, additions and accretions to, substitutions and replacements for, and changes in any of the property described above.

This Deed of Trust constitutes a security agreement under, and a fixture filing in accordance with, the California Uniform Commercial Code, as it may be amended from time to time. The filing of a financing statement pertaining to personal property may not be construed in any way as derogating from or impairing the lien of, or the rights or obligations of the parties under, this Deed of Trust.

- 2. <u>Obligations Secured</u>. This Deed of Trust is given for the purpose of securing the following (collectively, the "Secured Obligations"):
  - (a) performance of all present and future obligations of Trustor set forth in the Agreement related to the Market Rate Loan, the BMR Loan and the Deferred Loan, specifically compliance with certain restrictions on the use of the Property recited in that certain Declaration of Restrictions executed by Trustor, dated as of the date of and being recorded concurrently with this Deed of Trust, as it may be amended from time to time, the market rate promissory note dated the date of this Deed of Trust made by Trustor to the order of Beneficiary (as it may be amended from time to time, the "Market Rate Note"), the below market rate promissory note dated the date of this Deed of Trust made by Trustor to the order of Beneficiary (as it may be amended from time to time, the "BMR Note"), the deferred promissory note dated the date of this Deed of Trust made by Trustor to the order of Beneficiary (as it may be amended from time to time, the "Deferred Note"), and performance of each agreement incorporated by reference, contained therein, or entered into in connection with the Agreement;

- (b) payment of the indebtedness evidenced by the Agreement and the Market Rate Note in the original principal amount of Five Million One Hundred Seventy Five Thousand Eight Hundred Ninety One and No/100 Dollars (\$5,175,891.00), with interest, according to the terms of the Agreement and the Market Rate Note;
- (c) payment of the indebtedness evidenced by the Agreement and the BMR Note in the original principal amount of Two Million Eight Hundred Fifty Five Thousand Six Hundred Sixty Four and No/100 Dollars (\$2,855,664.00), with interest, according to the terms of the Agreement and the BMR Note;
- (d) payment of the indebtedness evidenced by the Agreement and the Deferred Note in the original principal amount of Four Hundred Sixty Seven Thousand Four Hundred Forty Five and No/100 (\$467,445.00), with interest, according to the terms of the Agreement and the Deferred Note; and
- (e) payment of any additional sums Trustor may borrow or receive from Beneficiary, when evidenced by another note (or any other instrument) reciting that payment is secured by this Deed of Trust.

## 3. Assignment of Rents.

- (a) Assignment as Additional Security. Trustor hereby irrevocably grants, transfers, and assigns to Beneficiary all of its right, title, and interest in and to the Rents as additional security for the Secured Obligations. Subject to the provisions of subsection 3(d) below, Beneficiary hereby confers upon Trustor a license ("License") to collect and retain the Rents as they become due and payable, so long as no Event of Default exists and is continuing. If an Event of Default has occurred and is continuing, Beneficiary shall have the right, which it may choose to exercise in its sole discretion, to terminate this License without notice to or demand upon Trustor, and without regard to the adequacy of Beneficiary's security under this Deed of Trust.
- (b) Collection and Application of Rents. Subject to the License granted to Trustor under subsection 3(a) above, Beneficiary has the right, power, and authority to collect any and all Rents. Subject to the License granted to Trustor under subsection 3(a) above, Trustor hereby appoints Beneficiary its attorney-in-fact to perform any and all of the following acts, if and at the times when Beneficiary in its sole discretion may so choose:
  - 1. Demand, receive, and enforce payment of any and all Rents; or
  - 2. Give receipts, releases, and satisfactions for any and all Rents; or
  - 3. Sue either in the name of Trustor or in the name of Beneficiary for any and all Rents.

Beneficiary's right to the Rents does not depend on whether or not Beneficiary takes possession of the Property. In Beneficiary's sole discretion, it may choose to collect Rents either with or without taking possession of the Property. Beneficiary shall apply all Rents collected by it in the manner provided under this Deed of Trust. If an Event of Default occurs while Beneficiary is in possession of all or part of the Property and is collecting and applying Rents as permitted under this Deed of Trust, Beneficiary, Trustee and any receiver shall nevertheless be entitled to exercise and invoke every right and remedy afforded any of them under this Deed of Trust and at law or in equity, including the right to exercise the power of sale granted hereunder.

- (c) <u>Beneficiary Not Responsible</u>. Under no circumstances shall Beneficiary have any duty to produce Rents from the Property. Regardless of whether or not Beneficiary, in person or by agent, takes actual possession of the Real Property and Improvements, Beneficiary is not and shall not be deemed to be:
  - 1. A "mortgagee in possession" for any purpose; or
  - 2. Responsible for performing any of the obligations of the lessor under any lease; or
  - 3. Responsible for any waste committed by lessees or any other parties, any dangerous or defective condition of the Property, or any negligence in the management, upkeep, repair, or control of the Property; or
  - 4. Liable in any manner for the Property or the use, occupancy, enjoyment or operation of all or any part of it.
- (d) <u>Election by Beneficiary</u>. Upon the occurrence and during the continuance of an Event of Default, Beneficiary, at its option, may exercise its rights under this Section or otherwise provided under applicable law (including, but not limited to, under Section 2938 of the California Civil Code).
- 4. <u>Trustor's Covenants</u>. To protect the security of this Deed of Trust, Trustor agrees as follows:
  - (a) to perform the Secured Obligations in accordance with their respective terms;
  - (b) to keep the Land and the Improvements in good condition and repair, normal wear and tear and acts of God excepted; not to remove or demolish any Improvements without Beneficiary's prior written consent; to complete or restore promptly and in good and workmanlike manner any Improvement constructed, damaged or destroyed on the Land; to pay when due all claims for labor performed and materials furnished therefor, subject to Trustor's right to contest any claim in good faith; to comply with all laws affecting the Project, subject to Trustor's right to contest any claim in good faith; not to commit or permit waste with respect to the Land or the Improvements; not to commit, suffer or permit any act upon the Land or the Improvements in violation of law,

including Environmental Laws; and to do all other acts made reasonably necessary by the character or use of the Land and the Improvements;

- (c) to provide, maintain and deliver to Beneficiary property and liability insurance as required under the Agreement and apply any insurance proceeds as provided below:
- (d) to appear in and defend any action or proceeding purporting to affect the security hereof or the rights or powers of Beneficiary or Trustee; and to pay all costs and expenses, including cost of evidence of title and reasonable attorneys' fees and costs incurred in any such action or proceeding in which Beneficiary or Trustee may appear and in any suit brought by Beneficiary to foreclose this Deed of Trust following an Event of Default;
- (e) to pay in accordance with the Agreement, but in each case prior to delinquency: (i) all taxes and assessments affecting the Property, including assessments on appurtenant water stock; and (ii) all encumbrances, charges and liens, with interest, on the Property or any part thereof that appear to be prior or superior hereto;
- (f) should Trustor fail to make any payment or to do any act as herein provided, then, without: (i) obligation to do so; (ii) notice to or demand upon Trustor; or (iii) releasing Trustor from any obligation hereof, Beneficiary or Trustee may: (A) make or do the same in any manner and to the extent as it deems necessary to protect the security hereof; (B) appear in and defend any action or proceeding purporting to affect the security hereof or the rights or powers of Beneficiary or Trustee; (C) pay, purchase, contest or compromise any encumbrance, charge or lien that in its judgment appears to be prior or superior hereto; and (D) in exercising these powers, pay necessary expenses, employ counsel and pay reasonable attorneys' fees and costs, and Trustor consents to Beneficiary's and/or Trustee's entry upon the Land and Improvements for any purpose set forth in this Subsection, including Beneficiary's exercise of its rights under California Code of Civil Procedure Section 564(c); and
- (g) to reimburse within five (5) days of demand all sums expended by Beneficiary or Trustee pursuant to this Deed of Trust, with interest at an annual rate of interest equal to the lesser of: (i) ten percent (10%); or (ii) the maximum lawful rate from date of expenditure to the date of payment.

### 5. Insurance and Condemnation Proceeds.

(a) Trustor hereby assigns to Beneficiary any award of damages arising from the condemnation of all or any part of the Property for public use and any insurance proceeds arising from injury to all or any part of the Property or the Project.

- (b) Any condemnation award or insurance proceeds must be paid to Beneficiary or, if Beneficiary has consented to subordinate the lien of this Deed of Trust to the lien of another lender for the Project, according to the provisions in the senior lender's loan documents.
- (c) If a condemnation award or insurance proceeds are paid to Beneficiary, Beneficiary will release or authorize the release of funds to Trustor, provided that the funds will be used for the reconstruction of the Project in accordance with: (i) projections demonstrating that reconstruction is economically feasible; and (ii) Trustor's construction budget, each of which must be satisfactory to Beneficiary in its reasonable discretion. In all other cases, Beneficiary may choose in its discretion to apply funds to Trustor's obligations under the Market Rate Note, the BMR Note, the Deferred Note, and the Agreement or to any senior obligations, in accordance with the respective priorities of the approved lienholders as their interests may appear of record, with the remaining funds, if any, released to Trustor.
- (d) Trustor agrees that Beneficiary's application or release of funds pursuant to this Section will not cure or waive any default or Notice of Default (as defined below) or invalidate any act by Beneficiary performed following a default pursuant to any City Document unless the default has been cured by the application or release of funds.
  - 6. <u>Further Agreements</u>. Trustor further acknowledges and agrees as follows:
- (a) Beneficiary does not waive its right either to require prompt payment when due of all other sums secured by this Deed of Trust or to declare Trustor in default for failure to pay timely by accepting payment of any sum secured hereby after its due date.
- (b) Trustee may reconvey any part of the Property at any time or from time to time, without liability therefor and without notice, upon written request of Beneficiary and presentation of this Deed of Trust and the Market Rate Note, the BMR Note, and the Deferred Note for endorsement without affecting the liability of any entity or person for payment of the indebtedness secured hereby.
- (c) Upon: (i) written request of Beneficiary stating that all obligations secured hereby have been paid or performed; (ii) Beneficiary's surrender of this Deed of Trust and the Market Rate Note, the BMR Note, and the Deferred Note to Trustee for cancellation and retention or other disposition as Trustee in its sole discretion may choose; and (iii) payment of its fees, if any, Trustee shall reconvey the Property then held hereunder without covenant or warranty.
- (d) As additional security, Trustor hereby irrevocably, absolutely and unconditionally assigns to Beneficiary all Rents, whether now due, past due or to become due, subject to Beneficiary's grant to Trustor of a license to collect and retain Rents as

they become due and payable so long as Trustor has not defaulted in performance of the Secured Obligations.

- (e) Any voluntary or involuntary conveyance, sale, encumbrance, pledge or other transfer of all or any interest in the Property or in Trustor, including a security interest, in violation of the Agreement will constitute an Event of Default (as defined below) giving Beneficiary the right to exercise its remedies at law or in equity.
- (f) For the purposes of this Deed of Trust, Beneficiary from time to time may substitute a successor or successors to Trustee named herein or acting hereunder by instrument in writing executed by Beneficiary and duly acknowledged and recorded in the office of the recorder of San Francisco County, which instrument shall be conclusive proof of proper substitution of a successor trustee or trustees. Without conveyance from Trustee, any successor or substitute trustee will succeed to all title, estate, rights, powers and duties of Trustee. The instrument must contain the name of the original Trustor, Trustee and Beneficiary hereunder, the recording information for this Deed of Trust and the name and address of the new Trustee.
- (g) This Deed of Trust applies to, inures to the benefit of, and binds all parties hereto, their heirs, legatees, devisees, administrators, executors, successors and assigns, provided that this subsection does not constitute Beneficiary's consent to any transfer in violation of this Deed of Trust. The term Beneficiary shall mean the holder of the Market Rate Note, the BMR Note, or the Deferred Note, whether or not named as Beneficiary herein. In this Deed of Trust, whenever the context so requires, the masculine gender includes the feminine and/or the neuter, and the singular number includes the plural.
- (h) Trustee accepts this Trust when this duly executed and acknowledged Deed of Trust is made a public record as provided by law. Trustee is not obligated to notify any party hereto of pending sale under any other deed of trust or of any action or proceeding in which Trustor, Beneficiary or Trustee shall be a party unless brought by Trustee.
- 7. <u>Beneficiary's Rights Following Default</u>. Upon any default by Trustor in performance of the Secured Obligations following expiration of any applicable notice and cure periods ("Event of Default"):
  - (a) Trustor's license to collect and retain Rents will terminate automatically.
  - (b) Trustor consents to Beneficiary's entry upon and taking possession of the Property or any part thereof, at any time after the occurrence of an Event of Default without notice, either in person, by agent or by a receiver to be appointed by a court without regard to the adequacy of any security for the indebtedness hereby secured to sue for or otherwise collect and apply Rents, less costs and expenses of operation and collection, including those of the Property, in its own name or in the name of Trustor.

Beneficiary's collection and application of Rents shall not cure or waive any Event of Default or Notice of Default or invalidate any act done pursuant to any notice.

- (c) Beneficiary may declare all sums secured hereby immediately due and payable by delivery to Trustee of written declaration of default and demand for sale and of written notice of default and of election to cause to be sold the Property ("Notice of Default"), and:
  - i. Trustee shall cause the Notice of Default to be filed for record. Beneficiary also shall deposit with Trustee this Deed of Trust, the Market Rate Note, the BMR Note, the Deferred Note, and all documents evidencing expenditures secured hereby.
  - ii. After the lapse of time then required by law following the recordation of a Notice of Default, and notice of sale ("Notice of Sale") having been given as then required by law, Trustee without demand on Trustor may sell the Property at the time and place fixed in the Notice of Sale either as a whole or in separate parcels in any order at public auction to the highest bidder for cash in lawful money of the United States payable at time of sale. Trustee may postpone sale of all or any portion of the Property by public announcement at the time and place of sale and from time to time thereafter may postpone the sale by public announcement at the time fixed by the preceding postponement. Trustee shall deliver to any purchaser a trustee's deed conveying the property so sold, but without any covenant or warranty, express or implied. The recitals in the trustee's deed of any matters of facts shall be conclusive proof of the truthfulness thereof. Any person, including Trustor, Trustee or Beneficiary, may purchase at the sale.
  - iii. After deducting all costs, fees and expenses of Trustee and of this Trust, including cost of evidence of title in connection with sale, Trustee shall apply the proceeds of sale to payment of: (A) all sums expended under the terms of this Deed of Trust not then repaid, with accrued interest at the highest rate allowed by law in effect at the date hereof; (B) all other sums then secured hereby; and (C) the remainder, if any, to the person or persons legally entitled thereto.
- 8. <u>Notice of Default to Trustor</u>. The undersigned Trustor requests that a copy of any Notice of Default and of any Notice of Sale hereunder be mailed to it at its address set forth above or any succeeding address given by notice in accordance with the Agreement.

## **TRUSTOR:**

# CCDC THROUGHLINE, LLC, a California limited liability company

By: Chinatown Community Development Center a California limited liability company]

Its: Managing Member

By: \_\_\_\_\_\_\_
Name: \_\_\_\_\_\_
Title: \_\_\_\_\_

ALL SIGNATURES MUST BE NOTARIZED

## **EXHIBIT A**

### Legal Description of the Property

THE FOLLOWING LAND SITUATED IN THE CITY OF SAN FRANCISCO, COUNTY OF SAN FRANCISCO, STATE OF CALIFORNIA, DESCRIBED AS FOLLOWS:

Commencing at the point of intersection of the Northerly line of Washington Street and the Easterly line of Mason Street; running thence Easterly and along said line of Washington Street 46 feet; thence at a right angle Northerly 68 feet 9 inches; thence at a right angle Easterly 22 feet 9 inches, thence at a right angle Northerly 22 feet 11 inches; thence at a right angle Westerly 68 feet 9 inches to the Easterly line of Mason Street; thence at a right angle Southerly along said line of Mason Street 91 feet 8 inches to the to the point of commencement.

Being part of 50 Vara Lot No. 338 in Block No. 160.

Assessor's Lot 016; Block 0191

Street Address: 1204 Mason Street

### **EXHIBIT B**

(Legal Description of the Property)

# THE FOLLOWING LAND SITUATED IN THE CITY OF SAN FRANCISCO, COUNTY OF SAN FRANCISCO, STATE OF CALIFORNIA, DESCRIBED AS FOLLOWS:

Beginning at a point on the westerly line of Grant Avenue (formerly Dupont Street), distant thereon 97 feet, 6 inches Northerly from the Northerly line of Union Street; running thence along said Westerly line of Grant Avenue 40 feet; thence at a right angle Westerly 98 feet, 9 inches; thence at a right angle Southerly and parallel with said Westerly line of Grant Avenue 40 feet; thence at a right angle Easterly 98 feet, 9 inches to said Westerly line of Grant Avenue and the point of beginning.

Being a portion of Vera Lot No. 413, in Block No. 106

Assessor's Lot 004; Block 0103

Street Address: 1525 Grant Avenue

#### **EXHIBIT C**

(Legal Description of the Property)

# THE FOLLOWING LAND SITUATED IN THE CITY OF SAN FRANCISCO, COUNTY OF SAN FRANCISCO, STATE OF CALIFORNIA, DESCRIBED AS FOLLOWS:

Leasehold estate as created by that certain lease dated September 26, 1989, made by and between The Housing Authority of the City and County of San Francisco, as lessor, and Bayside Elderly Housing Corporation, a California non-profit public benefit corporation, as lessee, for the term of 75 years and upon the terms and conditions contained in said lease and subject to provisions contained in the lease which limit the right of possession, Memorandum of Lease thereof recorded September 28, 1989 in Reel E966 of Official Records, Image 1481 under Recorder's Serial Number E441261, in and to the following:

#### PARCEL 1:

All of that certain Lot 32 (Parcel B) as shown on Map entitled, "Parcel Map Showing the Subdivision of Lot 29" which Map was filed for record, in theOffice of the Recorder of the City and County of San Francisco, California, on April 7, 1989, in Book 39 of Parcel Maps, Pages 21 and 22.

#### PARCEL 2;

Easements for the benefit and use of Parcel 1 over Lot 31 (Parcel A) as shown on that certain Map entitled, "Parcel Map Showing the Subdivision of a Portion of Lot 29" which Map was filed for record, in the Office of the Recorder of the City and County of San Francisco, State of California, on April 7, 1989, in Book 39 of Parcel Maps, at Page 23 and 22, described as follows;

#### EASEMENT B-1 (Lobby Area)

Beginning at the intersection of the Southerly line of Broadway and the Westerly line of Cordelia Street, which point is hereinafter referred to as Point "A"; thence Southerly along said Westerly line of Cordelia Street, 29.00 feet; thence at a right angle Westerly 22.996 feet; thence deflecting 45° to the right, 3.30 feet; thence deflecting 45° to the right and proceeding Northerly 4.335 feet; thence deflecting 45° to the right, 2.83 feet; thence deflecting 45° to the left and proceeding Northerly, 20.33 feet to the Southerly line of Broadway; thence Easterly along said Southerly line, 23.33 feet to the point of beginning.

#### EASEMENT B-2 (Refuse Area)

Commencing Point "A", as hereinbefore described, thence Southerly along the Westerly line of Cordelia Street, 45.67 feet to the true point of beginning; thence Southerly along said Westerly line 10.00 feet; thence at a right angle Westerly, 22.00 feet; thence at a right angle Northerly, 10.00 feet; thence at a right angle Easterly, 22.00 feet to the true point of beginning.

#### **EASEMENT B-3 (Structural Support)**

Commencing at Point "A", as hereinbefore described, thence Southerly along the Westerly line of Cordelia Street, 72.50 feet to the true point of beginning; thence Southerly along said Westerly line 1.00 foot; thence at a right angle Westerly, 4.00 feet; thence at a right angle Northerly, 1.00 foot; thence at a right angle 8.00 feet Easterly to the true point of beginning.

#### **EASEMENT B-4 (Structural Support)**

Commencing at Point "A" as hereinbefore described; thence Southerly along the Westerly line of Cordelia Street, 72.50 feet; thence at a right angle Westerly, 11.00 feet to the true point of beginning; thence Southerly parallel with the Westerly line of Cordelia Street, 1.00 foot; thence at a right angle Westerly, 3.00 feet; thence at a right angle Northerly, 1.00 foot; thence at a right angle, 3.00 feet Easterly to the true point of beginning.

#### **EASEMENT B-5 (Structural Support)**

Commencing at Point "A", as hereinbefore described, thence Southerly along the Westerly line of Cordelia Street, 99.50 feet to the true point of beginning; thence Southerly along said Westerly line, 1.00 foot; thence at a right angle Westerly, 4.00 feet; thence et a right angle Northerly, 1.00 foot; thence at a right angle 4.00 feet Easterly to the true point of beginning.

### EASEMENT B-6 (Structural Support)

Commencing at Point "A", as hereinbefore described, thence Southerly along the Westerly line of Cordelia Street, 19.50 feet; thence at a right angle Westerly, 11.50 feet to the true point of beginning; thence Southerly parallel with the Westerly line of Cordelia Street, 1.00 foot; thence at a right angle Westerly, 3.00 feet; thence at a right angle Northerly, 1.00 foot; thence at a right angle, 3.00 feet Easterly to the true point of beginning.

#### EASEMENT B-7 (Structural Support)

Commencing at Point "A", as hereinbefore described, thence Southerly along the Westerly line of Cordelia Street, 126.50 feet to the true point of beginning; thence Southerly along said Westerly line, 1.00 foot; thence at a right angle Westerly, 4.00 feet; thence at a right angle Northerly, 1.00 foot; thence at a right angle, 4.00 feet Easterly to the true point of beginning.

#### **EASEMENT B-8 (Structural Support)**

Commencing at Point "A", as hereinbefore described, thence Southerly along the Westerly line of Cordelia Street, 126.50 feet; thence at a right angle Westerly, 18.00 feet to the true point of beginning; thence Southerly parallel with the Westerly line of Cordelia Street, 1.00 foot; thence at a right angle Westerly, 3.50 feet; thence at a right angle Northerly, 1.00 foot; thence at a right angle, 3.50 feet Easterly to the true point of beginning.

#### EASEMENT B-9 (Structural Support)

Commencing at Point "A", as hereinbefore described, thence Southerly along the Westerly line of Cordelia Street, 153.50 feet to the true point of beginning; thence Southerly along said Westerly line, 1.00 foot; thence at a right angle Westerly, 4.00 feet; thence rat a right angle

Northerly, 1.00 foot; thence at a right angle, 4.00 feet Easterly to the true point of beginning.

#### EASEMENT B-10 (Structural Support)

Commencing at Point "A", as hereinbefore described, thence Southerly along the Westerly line of Cordelia Street, 153.50 feet; thence at a right angle Westerly, 10.00 feet to the true point of beginning; thence Southerly parallel with the Westerly line of Cordelia Street, 1.00 foot; thence at a right angle Westerly, 3.50 feet; thence at a right angle Northerly, 1.00 foot; thence at a right angle, 3.50 feet Easterly to the true point of beginning.

#### EASEMENT B-11 (Structural Support)

Commencing at Point "A" as hereinbefore described, thence Southerly along the Westerly line of Cordelia Street, 10.50 feet; thence at a right angle Westerly, 47.3, feet to the true point of beginning; thence Southerly parallel with the Westerly line of Cordelia Street, 1.00 foot; thence at a right angle Westerly, 2.00 feet; thence at a right angle Northerly, 1.00 foot; thence at a right angle, 2.00 feet Easterly to the true point of beginning.

#### EASEMENT B-12 (Structural Support)

Commencing at Point "A", as hereinbefore described, thence Southerly along the Westerly line of Cordelia Street, 11.50 feet; thence at a right angle Westerly, 59.00 feet to the true point of beginning; thence Southerly parallel with the Westerly line of Cordelia Street, 1.00 foot; thence at a right angle Westerly, 4.00 feet; thence at a right angle Northerly, 1.00 foot; thence at a right angle, 4.00 feet Easterly to the true point of beginning.

#### EASEMENT B-13(Structural Support)

Commencing at Point "A", as hereinbefore described, thence Southerly along the Westerly line of Cordelia Street, 45.50 feet; thence at a right angle Westerly, 47.23 feet to the true point of beginning; thence Southerly parallel with the Westerly line of Cordelia Street, 1.00 foot; thence at a right angle Westerly, 2.00 feet; thence at a right angle Northerly, 1.00 foot; thence at a right angle, 2.00 feet Easterly to the true point of beginning.

#### EASEMENT B-14 (Structural Support)

Commencing at Point "A", as hereinbefore described, thence Southerly along the Westerly line of Cordelia Street, 45.50 feet; .thence at a right angle Westerly, 59.00 feet to the true point of beginning; thence Southerly, parallel with the Westerly line of Cordelia Street, 1.00 foot; thence at a right angle Westerly, 6.00 feet; thence at a right angle Northerly, 1.00 foot; thence at a right angle 6.00 feet Easterly to the true point of beginning.

#### EASEMENT B-15 (Structural Support)

Commencing at Point "A", as hereinbefore described, thence .Southerly along the Westerly line of Cordelia Street, 72.00 feet; thence at a right angle Westerly, 46.03 feet to the true point of beginning; thence Southerly parallel with the Westerly line of Cordelia Street, 1.50 feet; thence at a right angle Westerly, 2.50 feet; thence at a right angle Northerly, 1.50 feet; thence at a

right angle, 3.50 feet Easterly to the true point of beginning.

#### EASEMENT B-16 (Structural Support)

Commencing at Point "A", as hereinbefore described, thence Southerly alone the Westerly line of Cordelia Street, 72.50 feet; thence at a right angle Westerly, 59.00 feet to the true point of beginning; thence Southerly parallel with the Westerly line of Cordelia Street, 1.00 foot; thence at a right angle Westerly, 6.00 feet; thence at a right angle Northerly, 1.00 foot; thence at a right angle, 6.00 feet Easterly to the true point of beginning.

### EASEMENT B-17 (Structural Support)

Commencing at Point "A", as hereinbefore described, thence Southerly along the Westerly line of Cordelia Street, 09.50 feet; thence at a right angle Westerly, 47.22 feet to the true point of beginning; thence Southerly parallel with the Westerly line of Cordelia Street, 1.00 foot; thence at a right angle Westerly, 2.00 feet; thence et a right angle Northerly, 1.00 foot; thence at a right angle, 2.00 feet Easterly to the true point of beginning.

#### EASEMENT B-18 (Structural Support)

Commencing at Point "A", as hereinbefore described, thence Southerly along the Westerly line of Cordelia Street, 14.40 feet; thence at a right angle Westerly, 59.00 feet to the true point of beginning; thence Southerly parallel with the Westerly line of Cordelia Street, 1.00 foot; thence at a right angle Westerly, 6.00 feet; thence at a right angle Northerly, 1.00 foot; thence at a right angle, 4.00 feet Easterly to the true point of beginning.

#### EASEMENT B-19 (Structural Support)

Commencing at Point "A". as hereinbefore described, thence Southerly along the Westerly line of Cordelia Street, 126.50 feet; thence at a right angle Westerly, 47.83 feet to the true point of beginning; thence Southerly parallel with the Westerly line of Cordelia Street, 1.00 foot; thence at a right angle Westerly, 2.00 feet; thence at a right angle Northerly, 1.00 foot; thence at a right angle, 2.00 feet Easterly to the true point of beginning.

#### EASEMENT B-20 (Structural Support)

Commencing at Point "A", as hereinbefore described, thence Southerly along the Westerly line of Cordelia Street, 126.50 feet; thence at a right angle Westerly, 59.00 feet to the true point of beginning; thence Southerly parallel with the Westerly line of Cordelia Street, 1.00 foot; thence at a right angle Westerly, 6.00 feet; thence at a right angle Northerly, 1.00 foot; thence at a right angle, 6.00 feet Easterly to the true point of beginning.

#### EASEMENT B-21 (Structural Support)

Commencing at Point "A", as hereinbefore described, thence Southerly along the Westerly line of Cordelia Street, 153.50 feet; thence at a right angle Westerly, 46.03 feet to the true point of beginning; thence Southerly parallel with the Westerly line of Cordelia Street, 1.00 foot; thence at a right angle Westerly, 2.50 feet; thence at a right angle Northerly, 1.00 foot; thence at a

right angle, 2.59 feet Easterly to the true point of beginning.

**EASEMENT B-22 (Structural Support)** 

Commencing at Point "A", as hereinbefore described, thence Southerly along the Westerly line of Cordelia Street, 153.50 feet; thence at a right angle Westerly, 59.00 feet to the true point of beginning; thence Southerly parallel with the Westerly line of Cordelia Street, 1.00 foot; thence et a right angle Westerly, 4.00 feet; thence at a right angle Northerly, 1.00 foot; thence at a right angle, 4.00 feet Easterly to the true point of beginning.

The bottom elevation of all easements, B-1 through B-22, as described above, is elevation 89.00; and the elevation of the top all easements is elevation 98.00. Elevations are on City of San Francisco Datum.

Assessor's Lot 032; Block 0160

Street Address: 777 Broadway

Free Recording Requested Pursuant to Government Code Section 27383

Recording requested by and when recorded mail to:
City and County of San Francisco
Mayor's Office of Housing and Community Development
1 South Van Ness Avenue, 5th Floor
San Francisco, California 94103
Attn: Jonah Lee

-----Space Above This Line for Recorder's Use-----

777 Broadway San Francisco, CA 94133 Assessor's Lot 0160, Block 031-032

1525-1529 Grant Avenue San Francisco, CA 94133 Assessor's Lot 0103, Block 004

1204 Mason Street San Francisco, CA 94133 Assessor's Lot 0191, Block 016

#### **DECLARATION OF RESTRICTIONS**

777 Broadway, 1525-1529 Grant Avenue, and 1204 Mason Street

THIS DECLARATION OF RESTRICTIONS ("Declaration") is made as of January 19, 2022, by CCDC THROUGHLINE LLC, a California limited liability company("Borrower"), in favor of the CITY AND COUNTY OF SAN FRANCISCO, represented by the Mayor, acting through the Mayor's Office of Housing and Community Development (the "City").

#### RECITALS

A. The City is making a loan (the "Loan") to Borrower of Housing Trust Funds ("HTF") and Preservation and Seismic Safety ("PASS") funds to finance costs associated with the acquisition and rehabilitation of the real property described in **Exhibit A** attached hereto and incorporated herein by reference (the "Property") as low- to moderate-income housing (the "Project"). The Loan is evidenced by, among other documents, a Loan

Agreement between the City and Borrower dated as of the date of this Declaration, as it may be amended from time to time (the "Agreement"). The Agreement is incorporated by reference in this Declaration as though fully set forth in this Declaration and is available through the Mayor's Office of Housing and Community Development ("MOHCD") at the address first specified in the recording request set forth above. Definitions and rules of interpretation set forth in the Agreement apply to this Declaration.

B. Pursuant to the Agreement, Borrower has agreed to comply with certain affordability and other use and occupancy restrictions (collectively, the "**Regulatory Obligations**"), commencing on the Agreement Date, and continuing for as long as the Project or any modification of the Project remains in existence, but in any event no event less than seventy five (75) years from the date the Deed of Trust is recorded in the Official Records of San Francisco County (the "**Compliance Term**"), even if the Loan is repaid or otherwise satisfied or the Deed of Trust is reconveyed. Borrower's covenants and agreements described in this Declaration are a material part of the consideration for the City in making the Loan, and without Borrower's agreement to subject the Property to the Regulatory Obligations even after the Loan is satisfied, the City would be unwilling to make the Loan to Borrower.

#### **AGREEMENT**

Now, therefore, in consideration of the City's providing the Loan in accordance with the City Documents, Borrower agrees as follows:

- 1. <u>Definitions</u>. Any capitalized terms in this Declaration that are not defined herein shall have the meaning set forth in the Agreement. In the event of any conflict between the terms of this Declaration and the terms of the Agreement, the terms of the Agreement (including the following defined terms) shall control unless otherwise expressly stated. As used in this Declaration, the following words and phrases have the following meanings:
- (a) "CDBG" means Community Development Block Grant funds contracted with the United States Department of Housing and Urban Development ("HUD") pursuant to Title I of the Housing and Community Development Act of 1974 (42 U.S.C. §§ 5301 *et seq.*).
  - (b) "HTF" means Housing Trust Funds as approved by 2012 Proposition C.
- (c) "**Median Income**" means median income as published annually by MOHCD, derived from the Income Limits determined by HUD for the San Francisco area, adjusted solely for household size, but not high housing cost area, also referred to as "Unadjusted Median Income".
  - (d) "PASS" means the Preservation and Seismic Safety program
- (e) "Qualified Tenant" means a household occupying of the Project that has certified and been approved as earning no more than the maximum permissible annual income

level allowed by the Agreement and that has entered into a lease with Borrower in a form approved by City.

- (f) "**Rent**" means the monthly sum charged to Qualified Tenants for rent in accordance with this Declaration.
- (g) "Severely Rent Burdened" means a Qualified Tenant household paying monthly Rent that is fifty percent (50%) or more of its gross monthly income (as shown on the Qualified Tenant's income certification required by Section 5 and confirmed by MOHCD).
  - (h) "Unit" means any residential rental unit within the Project.
- 2. <u>Regulatory Obligations</u>. Borrower must comply with the Regulatory Obligations through the expiration of the Compliance Term, including without limitation those described in this Declaration, regardless of any reconveyance of the Deed of Trust.

## 3. Affordability and Restrictions.

- (a) <u>Restrictions</u>. The Project may be occupied only by Qualified Tenants and their households. As provided in Section 7.2(b) of the Agreement, a Qualified Tenant may not be required to vacate the Unit due to subsequent rises in household income. In no event shall any Qualified Tenant be required to pay Rent in excess of 30% of 120% Median Income except as provided in Section 4(c).
- (b) <u>Rents on Agreement Date</u>. Required Rents for the Units as of the Agreement Date shall be as follows:

Unit Number	Unit Size	Rent (monthly payments) as of the
		Agreement Date
Bayside		
102, 103, 104, 105, 106, 107,		
108, 109, 110, 201, 202, 203,	C4v. di a	200/ of Madian Income
204, 205, 206, 207, 208, 209,	Studio	30% of Median Income
210, 211, 301, 302, 303, 304,		
305, 306, 307, 308, 309, 310		
Tower		
2, 3, 5, 6, 7, 8, 9, 10, 11, 12,		
14, 15, 16, 17, 18, 19, 20, 21,	SRO	50% of Median Income
22, 23, 24, 25, 26, 27, 28, 29,		
30, 31, 32, 33, 34, 35		
Consorcia		
1, 3, 4, 5, 6, 9, 11, 12, 14, 15,	Studio	60% of Median Income
16, 18, 19, 21, 22, 24, 25		

Consorcia 2 8 10 17 20 26	1BR	60% of Median Income
2, 8, 10, 17, 20, 26		

- (c) <u>Vacancies after the Agreement Date</u>. After the Agreement Date, the Rent for each Unit that becomes vacant shall be set at the amount necessary to bring the Project's combined average Rents for all Units as close as is possible to the amount calculated as 30% of 80% Median Income, but no more than 30% of 120% Median Income.
- 4. <u>Rent Adjustments and Restrictions</u>. Rent for all Units shall be increased annually on the anniversary of the Agreement Date by the greater of: (x) the percentage change in annual operating expenses, up to a maximum of 3.5%; or (y) 2%, except as follows:
- (a) Severely Rent Burdened Qualified Tenants. If the Rent increase described in this Section 4 results in any Qualified Tenant household becoming Severely Rent Burdened, Borrower is not required to increase the Rent of the Severely Rent Burdened Qualified Tenant until such time as the Qualified Tenant is no longer Severely Rent Burdened, provided that: (i) Borrower first demonstrates to the satisfaction of MOHCD, in MOHCD's sole discretion, that the Project maintains short- and long-term financial sustainability in the form of positive cash flow, adequately funded reserves, and other indicators as MOHCD may reasonably request; (ii) at each annual income recertification, the ability of all households to pay required rent increases will be reassessed, as will the Borrower cash flow, to ensure short- and long-term financial sustainability if Borrower elects not to impose the required annual Rent increase for any Severely Rent Burdened Qualified Tenant; and (iii) all Regulatory Obligations continue to be met. Similarly, if the circumstances described in this subsection are met, a Unit becomes vacant and a Qualified Tenant demonstrates to Borrower that it is Severely Rent Burdened, Borrower may reduce such Qualified Tenant's Rent to a level no lower than 40% of that Qualified Tenant's gross monthly income, thus resulting in a higher Rent that will be required for the vacant Unit. If more than one Qualified Tenant is eligible for such a Rent reduction, the reduction shall be equally distributed among such eligible Qualified Tenants.
- (b) Recovery of Project Expenses. With the City's prior written approval, Rent increases for Units exceeding the amounts permitted under the first sentence of Section 4 may be permitted once annually in order to recover increases in approved Project Expenses, provided that: (i) in no event may single or aggregate Rent increases exceed ten percent (10%) per year unless such an increase is contemplated in a City-approved temporary relocation plan or is necessary due to the expiration of Section 8 or other rental subsidies; and (ii) Rents for each Unit may in no event exceed 30% of 120% Median Income. The City's approval for such Rent increases under this subsection shall not be unreasonably withheld.
- (c) <u>Rent Subsidy Programs</u>. For those households that hold rent subsidy vouchers, such as Section 8 and VASH, on an annual basis Borrower shall request and use best efforts to receive an increase in contract rent equivalent to the percentage change in Fair Market Rent or equivalent payment standard, whichever is greater. For any Qualified Tenant

participating in a rent or operating subsidy program where the rent charged is calculated as a percentage of household income, adjustments to Rent charged may be made according to the rules of the relevant subsidy program, provided that the Qualified Tenant paid portion of Rent does not exceed 30% of 120% Median Income. For any Qualified Tenant that becomes ineligible to continue participating in a rent or operating subsidy program, there is no limit on the increase in Rent charged as long as it does not exceed 30% of 120% Median Income.

- (d) Recovery of Property Tax Increases. In addition to the Rent increases contemplated in this Section 4 and with the City's prior written approval, if a Qualified Tenant's household income exceeds eighty percent (80%) of California Median Income (as published by the California Department of Housing and Community Development) during occupancy of a Unit, Borrower may adjust the charges for Rent for such Qualified Tenant to absorb the amount of property taxes attributable to the Qualified Tenant's Unit as a result of the loss of the State of California's welfare exemption for low-income housing properties. The City may, in its sole discretion, require that Rent increases allowed under this subsection be implemented over a period of time in order to reduce the burden on an existing Qualified Tenant. Rents charged under this subsection may not exceed 30% of 120% Median Income. The City's approval for such Rent increases shall not be unreasonably withheld. If such Qualified Tenant's household income subsequently decreases and the Unit becomes eligible for the California welfare property tax exemption, Borrower may reduce such Qualified Tenant's Rent by the amount of property tax savings attributable to the Qualified Tenant's Unit, as provided in Section 4(b).
- (e) Excess Rent. If Borrower increases Rents or offers a vacant Unit for rent at a rate that exceeds the rules described in this Declaration, the resulting excess cash flow will be paid by Borrower to the Qualified Tenants who were overcharged, and Borrower's actions will constitute an Event of Default pursuant to Section 19 of the Agreement.

#### 5. <u>Certification</u>.

- (a) As a condition to initial occupancy, each person who desires to be a Qualified Tenant in the Project must sign and deliver to Borrower a certification in the form attached to the Loan Agreement as <a href="Exhibit C">Exhibit C</a>, in which the prospective Qualified Tenant certifies that he/she or his/her household qualifies as a Qualified Tenant, which certification is reviewed and approved by Borrower and the City. In addition, each person must provide any other information, documents or certifications deemed necessary by the City to substantiate the prospective tenant's income. Certifications provided to and accepted by the San Francisco Housing Authority will satisfy this requirement.
- (b) Each Qualified Tenant in the Project must recertify its household income to Borrower annually.
- (c) Income certifications with respect to each Qualified Tenant who resides in a Unit or resided therein during the immediately preceding calendar year must be maintained

on file at Borrower's principal office, and Borrower must file copies thereof with the City promptly upon request by the City.

- 6. <u>Nondiscrimination</u>. Borrower agrees not to discriminate against or permit discrimination against any person or group of persons because of race, color, creed, national origin, ancestry, age, sex, sexual orientation, disability, gender identity, height, weight, source of income or acquired immune deficiency syndrome (AIDS) or AIDS related condition (ARC) in the operation and use of the Project except to the extent permitted by law or required by any other funding source for the Project. Borrower agrees not to discriminate against or permit discrimination against Qualified Tenants using Section 8 certificates or vouchers or assistance through other rental subsidy programs.
- 7. <u>Remedies</u>. During the Compliance Term the City may rely on the Deed of Trust and/or this Declaration, in the City's discretion, to enforce any of the City's rights under the City Documents.
- 8. Covenants Run with the Land. This Declaration and the Regulatory Obligations constitute covenants running with the land and bind successors and assigns of Borrower and any non-borrower owner of the Property. In the event that Borrower fails to comply with the Regulatory Obligations to the City's satisfaction, in its sole discretion, within thirty (30) days of Borrower's receipt of notice from the City to so comply, the City at its option may exercise any rights available at equity or in law, including, without limitation, institute an action for specific performance. Borrower shall pay the City's costs in connection with the City's enforcement of the terms of this Declaration, including, without limitation, the City's attorneys' fees and costs.

Borrower has executed this Declaration as of the date first written above.

### **BORROWER**

## ${\bf CCDC\ THROUGHLINE, LLC},$

a California limited liability company

By: Chinatown Community Development Center a California nonprofit public benefit corporation Its: Managing Member

By:	
Name:	
Title:	

## ALL SIGNATURES MUST BE NOTARIZED

### **EXHIBIT A**

### Legal Description of the Property

THE FOLLOWING LAND SITUATED IN THE CITY OF SAN FRANCISCO, COUNTY OF SAN FRANCISCO, STATE OF CALIFORNIA, DESCRIBED AS FOLLOWS:

Commencing at the point of intersection of the Northerly line of Washington Street and the Easterly line of Mason Street; running thence Easterly and along said line of Washington Street 46 feet; thence at a right angle Northerly 68 feet 9 inches; thence at a right angle Easterly 22 feet 9 inches, thence at a right angle Northerly 22 feet 11 inches; thence at a right angle Westerly 68 feet 9 inches to the Easterly line of Mason Street; thence at a right angle Southerly along said line of Mason Street 91 feet 8 inches to the to the point of commencement.

Being part of 50 Vara Lot No. 338 in Block No. 160.

Assessor's Lot 016; Block 0191

Street Address: 1204 Mason Street

### **EXHIBIT B**

(Legal Description of the Property)

## THE FOLLOWING LAND SITUATED IN THE CITY OF SAN FRANCISCO, COUNTY OF SAN FRANCISCO, STATE OF CALIFORNIA, DESCRIBED AS FOLLOWS:

Beginning at a point on the westerly line of Grant Avenue (formerly Dupont Street), distant thereon 97 feet, 6 inches Northerly from the Northerly line of Union Street; running thence along said Westerly line of Grant Avenue 40 feet; thence at a right angle Westerly 98 feet, 9 inches; thence at a right angle Southerly and parallel with said Westerly line of Grant Avenue 40 feet; thence at a right angle Easterly 98 feet, 9 inches to said Westerly line of Grant Avenue and the point of beginning.

Being a portion of Vera Lot No. 413, in Block No. 106

Assessor's Lot 004; Block 0103

Street Address: 1525 Grant Avenue

### EXHIBIT C

(Legal Description of the Property)

## THE FOLLOWING LAND SITUATED IN THE CITY OF SAN FRANCISCO, COUNTY OF SAN FRANCISCO, STATE OF CALIFORNIA, DESCRIBED AS FOLLOWS:

Leasehold estate as created by that certain lease dated September 26, 1989, made by and between The Housing Authority of the City and County of San Francisco, as lessor, and Bayside Elderly Housing Corporation, a California non-profit public benefit corporation, as lessee, for the term of 75 years and upon the terms and conditions contained in said lease and subject to provisions contained in the lease which limit the right of possession, Memorandum of Lease thereof recorded September 28, 1989 in Reel E966 of Official Records, Image 1481 under Recorder's Serial Number E441261, in and to the following:

### PARCEL 1;

All of that certain Lot 32 (Parcel B) as shown on Map entitled, "Parcel Map Showing the Subdivision of Lot 29" which Map was filed for record, in theOffice of the Recorder of the City and County of San Francisco, California, on April 7, 1989, in Book 39 of Parcel Maps, Pages 21 and 22.

### PARCEL 2:

Easements for the benefit and use of Parcel 1 over Lot 31 (Parcel A) as shown on that certain Map entitled, "Parcel Map Showing the Subdivision of a Portion of Lot 29" which Map was filed for record, in the Office of the Recorder of the City and County of San Francisco, State of California, on April 7, 1989, in Book 39 of Parcel Maps, at Page 23 and 22, described as follows;

### EASEMENT B-1 (Lobby Area)

Beginning at the intersection of the Southerly line of Broadway and the Westerly line of Cordelia Street, which point is hereinafter referred to as Point "A"; thence Southerly along said Westerly line of Cordelia Street, 29.00 feet; thence at a right angle Westerly 22.996 feet; thence deflecting 45° to the right, 3.30 feet; thence deflecting 45° to the right and proceeding Northerly 4.335 feet; thence deflecting 45° to the right, 2.83 feet; thence deflecting 45° to the left and proceeding Northerly, 20.33 feet to the Southerly line of Broadway; thence Easterly along said Southerly line, 23.33 feet to the point of beginning.

### EASEMENT B-2 (Refuse Area)

Commencing Point "A", as hereinbefore described, thence Southerly along the Westerly line of Cordelia Street, 45.67 feet to the true point of beginning; thence Southerly along said Westerly line 10.00 feet; thence at a right angle Westerly, 22.00 feet; thence at a right angle Northerly, 10.00 feet; thence at a right angle Easterly, 22.00 feet to the true point of beginning.

### EASEMENT B-3 (Structural Support)

Commencing at Point "A", as hereinbefore described, thence Southerly along the Westerly line of Cordelia Street, 72.50 feet to the true point of beginning; thence Southerly along said

Westerly line 1.00 foot; thence at a right angle Westerly, 4.00 feet; thence at a right angle Northerly, 1.00 foot; thence at a right angle 8.00 feet Easterly to the true point of beginning.

### EASEMENT B-4 (Structural Support)

Commencing at Point "A" as hereinbefore described; thence Southerly along the Westerly line of Cordelia Street, 72.50 feet; thence at a right angle Westerly, 11.00 feet to the true point of beginning; thence Southerly parallel with the Westerly line of Cordelia Street, 1.00 foot; thence at a right angle Westerly, 3.00 feet; thence at a right angle Northerly, 1.00 foot; thence at a right angle, 3.00 feet Easterly to the true point of beginning.

### EASEMENT B-5 (Structural Support)

Commencing at Point "A", as hereinbefore described, thence Southerly along the Westerly line of Cordelia Street, 99.50 feet to the true point of beginning; thence Southerly along said Westerly line, 1.00 foot; thence at a right angle Westerly, 4.00 feet; thence et a right angle Northerly, 1.00 foot; thence at a right angle 4.00 feet Easterly to the true point of beginning.

### EASEMENT B-6 (Structural Support)

Commencing at Point "A", as hereinbefore described, thence Southerly along the Westerly line of Cordelia Street, 19.50 feet; thence at a right angle Westerly, 11.50 feet to the true point of beginning; thence Southerly parallel with the Westerly line of Cordelia Street, 1.00 foot; thence at a right angle Westerly, 3.00 feet; thence at a right angle Northerly, 1.00 foot; thence at a right angle, 3.00 feet Easterly to the true point of beginning.

### EASEMENT B-7 (Structural Support)

Commencing at Point "A", as hereinbefore described, thence Southerly along the Westerly line of Cordelia Street, 126.50 feet to the true point of beginning; thence Southerly along said Westerly line, 1.00 foot; thence at a right angle Westerly, 4.00 feet; thence at a right angle Northerly, 1.00 foot; thence at a right angle, 4.00 feet Easterly to the true point of beginning.

### EASEMENT B-8 (Structural Support)

Commencing at Point "A", as hereinbefore described, thence Southerly along the Westerly line of Cordelia Street, 126.50 feet; thence at a right angle Westerly, 18.00 feet to the true point of beginning; thence Southerly parallel with the Westerly line of Cordelia Street, 1.00 foot; thence at a right angle Westerly, 3.50 feet; thence at a right angle Northerly, 1.00 foot; thence at a right angle, 3.50 feet Easterly to the true point of beginning.

### EASEMENT B-9 (Structural Support)

Commencing at Point "A", as hereinbefore described, thence Southerly along the Westerly line of Cordelia Street, 153.50 feet to the true point of beginning; thence Southerly along said Westerly line, 1.00 foot; thence at a right angle Westerly, 4.00 feet; thence rat a right angle Northerly, 1.00 foot; thence at a right angle, 4.00 feet Easterly to the true point of beginning.

### EASEMENT B-10 (Structural Support)

Commencing at Point "A", as hereinbefore described, thence Southerly along the Westerly line

of Cordelia Street, 153.50 feet; thence at a right angle Westerly, 10.00 feet to the true point of beginning; thence Southerly parallel with the Westerly line of Cordelia Street, 1.00 foot; thence at a right angle Westerly, 3.50 feet; thence at a right angle Northerly, 1.00 foot; thence at a right angle, 3.50 feet Easterly to the true point of beginning.

### EASEMENT B-11 (Structural Support)

Commencing at Point "A" as hereinbefore described, thence Southerly along the Westerly line of Cordelia Street, 10.50 feet; thence at a right angle Westerly, 47.3, feet to the true point of beginning; thence Southerly parallel with the Westerly line of Cordelia Street, 1.00 foot; thence at a right angle Westerly, 2.00 feet; thence at a right angle Northerly, 1.00 foot; thence at a right angle, 2.00 feet Easterly to the true point of beginning.

### EASEMENT B-12 (Structural Support)

Commencing at Point "A", as hereinbefore described, thence Southerly along the Westerly line of Cordelia Street, 11.50 feet; thence at a right angle Westerly, 59.00 feet to the true point of beginning; thence Southerly parallel with the Westerly line of Cordelia Street, 1.00 foot; thence at a right angle Westerly, 4.00 feet; thence at a right angle Northerly, 1.00 foot; thence at a right angle, 4.00 feet Easterly to the true point of beginning.

### EASEMENT B-13(Structural Support)

Commencing at Point "A", as hereinbefore described, thence Southerly along the Westerly line of Cordelia Street, 45.50 feet; thence at a right angle Westerly, 47.23 feet to the true point of beginning; thence Southerly parallel with the Westerly line of Cordelia Street, 1.00 foot; thence at a right angle Westerly, 2.00 feet; thence at a right angle Northerly, 1.00 foot; thence at a right angle, 2.00 feet Easterly to the true point of beginning.

### EASEMENT B-14 (Structural Support)

Commencing at Point "A", as hereinbefore described, thence Southerly along the Westerly line of Cordelia Street, 45.50 feet; .thence at a right angle Westerly, 59.00 feet to the true point of beginning; thence Southerly, parallel with the Westerly line of Cordelia Street, 1.00 foot; thence at a right angle Westerly, 6.00 feet; thence at a right angle Northerly, 1.00 foot; thence at a right angle 6.00 feet Easterly to the true point of beginning.

### EASEMENT B-15 (Structural Support)

Commencing at Point "A", as hereinbefore described, thence .Southerly along the Westerly line of Cordelia Street, 72.00 feet; thence at a right angle Westerly, 46.03 feet to the true point of beginning; thence Southerly parallel with the Westerly line of Cordelia Street, 1.50 feet; thence at a right angle Westerly, 2.50 feet; thence at a right angle Northerly, 1.50 feet; thence at a right angle, 3.50 feet Easterly to the true point of beginning.

### EASEMENT B-16 (Structural Support)

Commencing at Point "A", as hereinbefore described, thence Southerly alone the Westerly line of Cordelia Street, 72.50 feet; thence at a right angle Westerly, 59.00 feet to the true point of beginning; thence Southerly parallel with the Westerly line of Cordelia Street, 1.00 foot; thence at a right angle Westerly, 6.00 feet; thence at a right angle Northerly, 1.00 foot; thence at a

right angle, 6.00 feet Easterly to the true point of beginning.

### EASEMENT B-17 (Structural Support)

Commencing at Point "A", as hereinbefore described, thence Southerly along the Westerly line of Cordelia Street, 09.50 feet; thence at a right angle Westerly, 47.22 feet to the true point of beginning; thence Southerly parallel with the Westerly line of Cordelia Street, 1.00 foot; thence at a right angle Westerly, 2.00 feet; thence et a right angle Northerly, 1.00 foot; thence at a right angle, 2.00 feet Easterly to the true point of beginning.

### EASEMENT B-18 (Structural Support)

Commencing at Point "A", as hereinbefore described, thence Southerly along the Westerly line of Cordelia Street, 14.40 feet; thence at a right angle Westerly, 59.00 feet to the true point of beginning; thence Southerly parallel with the Westerly line of Cordelia Street, 1.00 foot; thence at a right angle Westerly, 6.00 feet; thence at a right angle Northerly, 1.00 foot; thence at a right angle, 4.00 feet Easterly to the true point of beginning.

### EASEMENT B-19 (Structural Support)

Commencing at Point "A". as hereinbefore described, thence Southerly along the Westerly line of Cordelia Street, 126.50 feet; thence at a right angle Westerly, 47.83 feet to the true point of beginning; thence Southerly parallel with the Westerly line of Cordelia Street, 1.00 foot; thence at a right angle Westerly, 2.00 feet; thence at a right angle Northerly, 1.00 foot; thence at a right angle, 2.00 feet Easterly to the true point of beginning.

### EASEMENT B-20 (Structural Support)

Commencing at Point "A", as hereinbefore described, thence Southerly along the Westerly line of Cordelia Street, 126.50 feet; thence at a right angle Westerly, 59.00 feet to the true point of beginning; thence Southerly parallel with the Westerly line of Cordelia Street, 1.00 foot; thence at a right angle Westerly, 6.00 feet; thence at a right angle Northerly, 1.00 foot; thence at a right angle, 6.00 feet Easterly to the true point of beginning.

### EASEMENT B-21 (Structural Support)

Commencing at Point "A", as hereinbefore described, thence Southerly along the Westerly line of Cordelia Street, 153.50 feet; thence at a right angle Westerly, 46.03 feet to the true point of beginning; thence Southerly parallel with the Westerly line of Cordelia Street, 1.00 foot; thence at a right angle Westerly, 2.50 feet; thence at a right angle Northerly, 1.00 foot; thence at a right angle, 2.59 feet Easterly to the true point of beginning.

### EASEMENT B-22 (Structural Support)

Commencing at Point "A", as hereinbefore described, thence Southerly along the Westerly line of Cordelia Street, 153.50 feet; thence at a right angle Westerly, 59.00 feet to the true point of beginning; thence Southerly parallel with the Westerly line of Cordelia Street, 1.00 foot; thence et a right angle Westerly, 4.00 feet; thence at a right angle Northerly, 1.00 foot; thence at a right angle, 4.00 feet Easterly to the true point of beginning.

The bottom elevation of all easements, B-1 through B-22, as described above, is elevation

89.00; and the elevation of the top all easements is elevation 98.00. Elevations are on City of San Francisco Datum.

Assessor's Lot 032; Block 0160

Street Address: 777 Broadway

### SECURED PROMISSORY NOTE

PASS – BMR Loan (Throughline Apartments

Principal Amount: 2,855,664 \$	San Francisco, CA
Date:, 2022	

FOR VALUE RECEIVED, the undersigned, **CCDC THROUGHLINE LLC**, a California limited liability company ("Maker"), hereby promises to pay to the order of the CITY AND COUNTY OF SAN FRANCISCO, a municipal corporation, or holder (as the case may be, "Holder"), the principal sum of Two Million Eight Hundred Fifty Five Thousand Six Hundred Sixty Four \_\_\_\_\_\_ and No/100 Dollars (2,855,664.00) (the "BMR Loan Amount"), or so much of the BMR Loan Amount as may be disbursed from time to time pursuant to the Agreement described in Section 1 below, together with interest thereon, as provided in this Note.

- 1. <u>Agreement</u>. This Secured Promissory Note ("Note") is given under the terms of a Loan Agreement by and between Maker and Holder dated as of the date of this Note, as it may be amended from time to time (the "Agreement"), which Agreement is incorporated herein by reference. Maker's obligations under this Note and the Agreement are secured by that certain Deed Of Trust, Assignment Of Rents, Security Agreement And Fixture Filing (PASS Program) dated as of the date of this Note, made by Maker for the benefit of Holder (the "PASS Deed of Trust"). Definitions and rules of interpretation set forth in the Agreement apply to this Note. In the event of any inconsistency between the Agreement and this Note, this Note will control.
- 2. <u>Interest</u>. Interest will accrue on the principal balance outstanding under this Note from time to time at the rate of 0.95763% per annum from the date of the close of escrow through the date of full payment of all amounts owing under the City Documents. Interest will be compounded monthly and computed on the basis of a 360-day year consisting of 12 months of 30 days each, which will result in higher interest charges than if a 365-day year were used.
- 3. Default Interest Rate. Upon the occurrence of an Event of Default under any City Document, interest will be deemed to have accrued on the outstanding principal balance of the BMR Loan at a compounded annual rate equal to the Prime Rate most recently announced by Bank of America, for the immediately preceding month, plus four percent (4%), which rate will automatically be reduced if it is higher than the rate an individual is permitted to legally charge, commencing on the date the BMR Loan Amount is disbursed through the earlier of: (x) the date on which the Event of Default is cured; or (y) the date on which all amounts due under the City Documents are paid to Holder. Maker acknowledges and agrees that the default interest that must be paid in the event of an Event of Default pursuant to this Section represents a reasonable sum considering all the circumstances existing on the date of this Note and represents a fair and reasonable estimate of the costs that will be sustained by Holder if Maker defaults. Maker further agrees that proof of actual damages would be costly and inconvenient and that default interest will be paid without prejudice to Holder's right to collect any other amounts to be paid or to exercise any of its other rights or remedies under any City Document.

- 4. Repayment of BMR Loan Amount. Maker must make payments of principal and interest in monthly installments (each, a "Payment") equal to the amount specified by the amortization schedule attached as Exhibit A. All Payments will be applied to the following in the following order: (a) costs and fees incurred and unpaid; (b) accrued and unpaid interest; and (c) reduction of the principal balance of the BMR Loan. The unpaid principal balance of the BMR Loan, together with accrued and unpaid interest and unpaid fees and costs incurred, will be due and payable on the date that is the fortieth (40<sup>th</sup>) anniversary of the First Payment Date as defined in Section 6.5 (the "Maturity Date"). Any Payment Date, including the Maturity Date, that falls on a weekend or holiday will be deemed to fall on the next succeeding business day.
- 5. <u>Security</u>. Maker's obligations under this Note are secured by the PASS Deed of Trust.

### 6. Terms of Payment.

- 6.1 All Payments must be made in currency of the United States of America then lawful for payment of public and private debts.
- 6.2 All Payments must be made payable to Holder and mailed or delivered in person to Holder's office at One South Van Ness Avenue, 5<sup>th</sup> Floor, San Francisco, CA 94103, or to any other place Holder from time to time designates.
- 6.3 In no event will Maker be obligated under the terms of this Note to pay interest exceeding the lawful rate. Accordingly, if the payment of any sum by Maker pursuant to the terms of this Note would result in the payment of interest exceeding the amount that Holder may charge legally under applicable state and/or federal law, the amount by which the payment exceeds the amount payable at the lawful interest rate will be deducted automatically from the principal balance owing under this Note.
- 6.4 Maker waives the right to designate how Payments will be applied pursuant to California Civil Code Sections 1479 and 2822. Holder will have the right in its sole discretion to determine the order and method of application of Payments to obligations under this Note as set forth in Section 4 of this Note.
- No prepayment of this Note shall be permitted except as otherwise set forth in this Note or in the Agreement. This Note may be prepaid on or after the tenth anniversary of the first day of the first full month following the date that the PASS Deed of Trust is recorded in the Recorder's Office of San Francisco County (the "First Payment Date"). On or after the tenth anniversary of the First Payment Date, the BMR Loan may be prepaid, in whole but not in part, and the Maker shall be required to pay a premium of: (i) 2% of the total amount being prepaid if the BMR Loan is prepaid prior to the eleventh anniversary of the First Payment Date; (ii) 1% of the total amount being prepaid if the BMR Loan is prepaid on or after the eleventh anniversary of the First Payment Date and prior to the twelfth anniversary of the First Payment Date; or (iii) no prepayment premium if the BMR Loan is prepaid on or after the twelfth anniversary of the First Payment Date. The BMR Loan may not be prepaid unless the Deferred Loan and the Market Rate Loan, and in Holder's sole discretion, the SSP Loan, are also all paid in full. Maker shall provide the Holder with at least thirty (30) days' prior written notice of any intended prepayments. Maker shall be required to pay any premiums, and proportionate costs and expenses associated with the redemption of the Bonds which would result from a prepayment of the BMR Loan including, but not limited to, accrued interest on the Bonds from the date of such prepayment to the date of redemption of the Bonds.

6.6 To compensate Holder for continued monitoring of compliance with the Declaration of Restrictions and/or the Agreement after a prepayment in full of the BMR Loan, Maker shall pay to the Holder \$2,500 per year for each remaining year of the Compliance Term. In connection with a prepayment of the BMR Loan, in its sole discretion Holder may require Maker to prepay such annual monitoring fees through the end of the Compliance Term. In such event, the prepayment amount will be calculated as the present value of the stream of annual monitoring fee payments through the end of the Compliance Term discounted at a rate not to exceed 2%.

### 7. Default.

- 7.1 Any of the following will constitute an Event of Default under this Note:
- (a) Maker fails to make any Payment required under this Note within ten (10) days of the date it is due; or
- (b) the occurrence of any other Event of Default under the Agreement or other instrument securing the obligations of Maker under this Note or under any other agreement between Maker and Holder with respect to the Project, including without limitation, the Market Rate Note, the Deferred Note, and the SSP Note.
- 7.2 Upon the occurrence of any Event of Default, without notice to or demand upon Maker, which are expressly waived by Maker (except for notices or demands otherwise required by applicable laws to the extent not effectively waived by Maker and any notices or demands specified in the City Documents), Holder may exercise all rights and remedies available under this Note, the Agreement or otherwise available to Holder at law or in equity. Maker acknowledges and agrees that Holder's remedies include the right to accelerate the Maturity Date by declaring the outstanding principal balance of the BMR Loan (along with the Market Rate Loan, the Deferred Loan, and the SSP Loan), together with all accrued and unpaid interest and unpaid fees and costs incurred, due and payable immediately, in which case, the Maturity Date will be superseded and replaced by the date established by Holder.

### 8. Waivers.

- 8.1 Maker expressly agrees that the term of this Note or the date of any payment due hereunder may be extended from time to time with Holder's consent, and that Holder may accept further security or release any security for this Note, all without in any way affecting the liability of Maker.
- 8.2 No extension of time for any Payment made by agreement by Holder with any person now or hereafter liable for the payment of this Note will operate to release, discharge, modify, change or affect the original liability of Maker under this Note, either in whole or in part.
- 8.3 The obligations of Maker under this Note are absolute, and Maker waives any and all rights to offset, deduct or withhold any Payments or charges due under this Note for any reason whatsoever.

### 9. Miscellaneous Provisions.

- 9.1 All notices to Holder or Maker must be given in the manner and at the addresses set forth in the Agreement, or to the addresses Holder and/or Maker hereafter designate in accordance with the Agreement.
- 9.2 In the event of any legal proceedings arising from the enforcement of or a default under this Note or in any bankruptcy proceeding of Maker, the non-prevailing party

promises to pay all reasonable costs and expenses, including reasonable attorneys' fees, incurred by the prevailing party in the proceeding, as provided in the Agreement.

- 9.3 This Note may be amended only by an agreement in writing signed by the party against whom enforcement of any waiver, change, modification or discharge is sought.
- 9.4 This Note is governed by and must be construed in accordance with the laws of the State of California, without regard to the choice of law rules of the State.
  - 9.5 Time is of the essence in the performance of any obligations hereunder.

## "MAKER"

# CCDC Throughline LLC a California limited liability corporation]

By:	Chinatown Community Development Center
	a California nonprofit public benefit corporation
Its:	Managing Member

By:	
Name:	
Title:	

## **EXHIBIT A**

Amortization Schedule Attached.

### SECURED PROMISSORY NOTE

PASS – Deferred Loan (Throughline Apartments)

Principal Amount: \$467,445	San Francisco, CA

Date: \_\_\_\_, \_\_\_ 2022

FOR VALUE RECEIVED, the undersigned, **CCDC THROUGHLINE LLC** a California limited liability company ("**Maker**"), hereby promises to pay to the order of the **CITY AND COUNTY OF SAN FRANCISCO**, a municipal corporation, or holder (as the case may be, "**Holder**"), the principal sum of <u>Four Hundred Sixty Seven Thousand Four Hundred</u> Forty Five\_\_\_\_\_\_ and No/100 Dollars (\$467,445) (the "**Deferred Loan Amount**"),

or so much of the Deferred Loan Amount as may be disbursed from time to time pursuant to the Agreement described in <u>Section 1</u> below, together with interest thereon, as provided in this Note.

- 1. <u>Agreement</u>. This Secured Promissory Note ("Note") is given under the terms of a Loan Agreement by and between Maker and Holder dated as of the date of this Note, as it may be amended from time to time (the "Agreement"), which Agreement is incorporated herein by reference. Maker's obligations under this Note and the Agreement are secured by that certain Deed Of Trust, Assignment Of Rents, Security Agreement And Fixture Filing (PASS Program) dated as of the date of this Note, made by Maker for the benefit of Holder (the "PASS Deed of Trust"). Definitions and rules of interpretation set forth in the Agreement apply to this Note. In the event of any inconsistency between the Agreement and this Note, this Note will control.
- 2. <u>Interest</u>. Interest will accrue on the principal balance outstanding under this Note from time to time at the rate of (0.95763%) per annum, from the date the close of escrow through the date of full payment of all amounts owing under the City Documents. Interest will be compounded monthly and computed on the basis of a 360-day year consisting of 12 months of 30 days each, which will result in higher interest charges than if a 365-day year were used.
- 3. Default Interest Rate. Upon the occurrence of an Event of Default under any City Document, interest will be deemed to have accrued on the outstanding principal balance of the Deferred Loan at a compounded annual rate equal to the Prime Rate most recently announced by Bank of America, for the immediately preceding month, plus four percent (4%), which rate will automatically be reduced if it is higher than the rate an individual is permitted to legally charge, commencing on the date the Deferred Loan Amount is disbursed through the earlier of: (x) the date on which the Event of Default is cured; or (y) the date on which all amounts due under the City Documents are paid to Holder. Maker acknowledges and agrees that the default interest that must be paid in the event of an Event of Default pursuant to this Section represents a reasonable sum considering all the circumstances existing on the date of this Note and represents a fair and reasonable estimate of the costs that will be sustained by Holder if Maker defaults. Maker further agrees that proof of actual damages would be costly and inconvenient and that default interest will be paid without prejudice to Holder's right to collect any other amounts to be paid or to exercise any of its other rights or remedies under any City Document.
- 4. Repayment of Deferred Loan Amount. Provided that no uncured Event of Default exists under any City Document, the entire principal balance of the Deferred Loan, together with

all interest and unpaid fees and costs incurred (all together, the "Payment"), will be due and payable on the date that is the fortieth (40<sup>th</sup>) anniversary of the First Month Date as defined in Section 6.5 (the "Maturity Date"). If the Maturity Date falls on a weekend or holiday, it will be deemed to fall on the next succeeding business day. Any Payments will be applied to the following in the following order: (a) costs and fees incurred and unpaid; (b) accrued and unpaid interest; and (c) reduction of the principal balance of the Deferred Loan.

5. <u>Security</u>. Maker's obligations under this Note are secured by the PASS Deed of Trust.

### 6. <u>Terms of Payment.</u>

- 6.1 All Payments must be made in currency of the United States of America then lawful for payment of public and private debts.
- 6.2 All Payments must be made payable to Holder and mailed or delivered in person to Holder's office at One South Van Ness Avenue, 5<sup>th</sup> Floor, San Francisco, CA 94103, or to any other place Holder from time to time designates.
- 6.3 In no event will Maker be obligated under the terms of this Note to pay interest exceeding the lawful rate. Accordingly, if the payment of any sum by Maker pursuant to the terms of this Note would result in the payment of interest exceeding the amount that Holder may charge legally under applicable state and/or federal law, the amount by which the payment exceeds the amount payable at the lawful interest rate will be deducted automatically from the principal balance owing under this Note.
- 6.4 Maker waives the right to designate how Payments will be applied pursuant to California Civil Code Sections 1479 and 2822. Holder will have the right in its sole discretion to determine the order and method of application of Payments to obligations under this Note as set forth in Section 4 of this Note.
- No prepayment of this Note shall be permitted except as otherwise set forth in this Note or in the Agreement. This Note may be prepaid on or after the tenth anniversary of the first day of the first full month following the date that the PASS Deed of Trust is recorded in the Recorder's Office of San Francisco County (the "First Month Date"). On or after the tenth anniversary of the First Month Date, the Deferred Loan may be prepaid, in whole but not in part, and Maker shall be required to pay a premium of: (i) 2% of the total amount being prepaid if the Deferred Loan is prepaid prior to the eleventh anniversary of the First Month Date; (ii) 1% of the total amount being prepaid if the Deferred Loan is prepaid on or after the eleventh anniversary of the First Month Date and prior to the twelfth anniversary of the First Month Date; or (iii) no prepayment premium if the Deferred Loan is prepaid on or after the twelfth anniversary of the First Month Date. The Deferred Loan may not be prepaid unless the Market Rate Loan and the BMR Loan, and, in Holder's sole discretion, the SSP Loan, are also all paid in full. Maker shall provide Holder with at least thirty (30) days' prior written notice of any intended prepayments. Maker shall be required to pay any premiums, and proportionate costs and expenses associated with the redemption of the Bonds which would result from prepayment of the Deferred Loan including, but not limited to, accrued interest on the Bonds from the date of such prepayment to the date of redemption of the Bonds.

### 7. <u>Default</u>.

- 7.1 Any of the following will constitute an Event of Default under this Note:
- (a) Maker fails to make any Payment required under this Note within ten (10) days of the date it is due; or

- (b) the occurrence of any other Event of Default under the Agreement or other instrument securing the obligations of Maker under this Note or under any other agreement between Maker and Holder with respect to the Project, including without limitation, the Market Rate Note, the BMR Note, and the SSP Note.
- 7.2 Upon the occurrence of any Event of Default, without notice to or demand upon Maker, which are expressly waived by Maker (except for notices or demands otherwise required by applicable laws to the extent not effectively waived by Maker and any notices or demands specified in the City Documents), Holder may exercise all rights and remedies available under this Note, the Agreement or otherwise available to Holder at law or in equity. Maker acknowledges and agrees that Holder's remedies include the right to accelerate the Maturity Date by declaring the outstanding principal balance of the Deferred Loan (along with the Market Rate Loan, the BMR Loan, and the SSP Loan), together with all accrued and unpaid interest and unpaid fees and costs incurred, due and payable immediately, in which case, the Maturity Date will be superseded and replaced by the date established by Holder.

### 8. Waivers.

- 8.1 Maker expressly agrees that the term of this Note or the date of any payment due hereunder may be extended from time to time with Holder's consent, and that Holder may accept further security or release any security for this Note, all without in any way affecting the liability of Maker.
- 8.2 No extension of time for any Payment made by agreement by Holder with any person now or hereafter liable for the payment of this Note will operate to release, discharge, modify, change or affect the original liability of Maker under this Note, either in whole or in part.
- 8.3 The obligations of Maker under this Note are absolute, and Maker waives any and all rights to offset, deduct or withhold any Payments or charges due under this Note for any reason whatsoever.

### 9. Miscellaneous Provisions.

- 9.1 All notices to Holder or Maker must be given in the manner and at the addresses set forth in the Agreement, or to the addresses Holder and/or Maker hereafter designate in accordance with the Agreement.
- 9.2 In the event of any legal proceedings arising from the enforcement of or a default under this Note or in any bankruptcy proceeding of Maker, the non-prevailing party promises to pay all reasonable costs and expenses, including reasonable attorneys' fees, incurred by the prevailing party in the proceeding, as provided in the Agreement.
- 9.3 This Note may be amended only by an agreement in writing signed by the party against whom enforcement of any waiver, change, modification or discharge is sought.
- 9.4 This Note is governed by and must be construed in accordance with the laws of the State of California, without regard to the choice of law rules of the State.
  - 9.5 Time is of the essence in the performance of any obligations hereunder.

### "MAKER"

## CCDC THROUGHLINE LLC, a California limited liability corporation]

By: Chinatown Community Development Center a California nonprofit public benefit corporation Its: Managing Member

By:	
Name:	
Title:	

### SECURED PROMISSORY NOTE

PASS – Market Rate Loan (Throughline Apartments)

Principal Amount: \$5,175,891	San Francisco, CA
Date:,, 2022	

FOR VALUE RECEIVED, the undersigned, **CCDC Throughline LLC**, a California limited liability company] ("**Maker**"), hereby promises to pay to the order of the **CITY AND COUNTY OF SAN FRANCISCO**, a municipal corporation, or holder (as the case may be, "**Holder**"), the principal sum of <u>Five Million One Hundred Seventy Five Eight Hundred and Ninety One</u> and No/100 Dollars (5,175,891) (the "**Market Rate Loan Amount**"), or so much of the Market Rate Loan Amount as may be disbursed from time to time pursuant to the Agreement described in <u>Section 1</u> below, together with interest thereon, as provided in this Note.

- 1. <u>Agreement</u>. This Secured Promissory Note ("Note") is given under the terms of a Loan Agreement by and between Maker and Holder dated as of the date of this Note, as it may be amended from time to time (the "Agreement"), which Agreement is incorporated herein by reference. Maker's obligations under this Note and the Agreement are secured by that certain Deed Of Trust, Assignment Of Rents, Security Agreement And Fixture Filing (PASS Program) dated as of the date of this Note, made by Maker for the benefit of Holder (the "PASS Deed of Trust"). Definitions and rules of interpretation set forth in the Agreement apply to this Note. In the event of any inconsistency between the Agreement and this Note, this Note will control.
- 2. <u>Interest</u>. Interest will accrue on the principal balance outstanding under this Note from time to time at the rate of 3.87289% per annum, from the date of the close of escrow through the date of full payment of all amounts owing under the City Documents. Interest will be compounded monthly and computed on the basis of a 360-day year consisting of 12 months of 30 days each, which will result in higher interest charges than if a 365-day year were used.
- 3. Default Interest Rate. Upon the occurrence of an Event of Default under any City Document, interest will be deemed to have accrued on the outstanding principal balance of the Market Rate Loan at a compounded annual rate equal to the Prime Rate most recently announced by Bank of America for the immediately preceding month, plus four percent (4%), which rate will automatically be reduced if it is higher than the rate an individual is permitted to legally charge, commencing on the date of the Event of Default through the earlier of: (x) the date on which the Event of Default is cured; or (y) the date on which all amounts due under the City Documents are paid to Holder. Maker acknowledges and agrees that the default interest that must be paid in the event of an Event of Default pursuant to this Section represents a reasonable sum considering all the circumstances existing on the date of this Note and represents a fair and reasonable estimate of the costs that will be sustained by Holder if Maker defaults. Maker further agrees that proof of actual damages would be costly and inconvenient and that default interest will be paid without prejudice to Holder's right to collect any other amounts to be paid or to exercise any of its other rights or remedies under any City Document.

- 4. Repayment of Market Rate Loan Amount. Maker must make payments of principal and interest in monthly installments (each, a "Payment") equal to the amount specified by the amortization schedule attached as Exhibit A. All Payments will be applied to the following in the following order: (a) costs and fees incurred and unpaid; (b) accrued and unpaid interest; and (c) reduction of the principal balance of the Market Rate Loan. The unpaid principal balance of the Market Rate Loan, together with accrued and unpaid interest and unpaid fees and costs incurred, will be due and payable on the date that is the fortieth (40<sup>th</sup>) anniversary of the First Payment Date as defined in Section 6.5 (the "Maturity Date"). Any Payment Date, including the Maturity Date, that falls on a weekend or holiday will be deemed to fall on the next succeeding business day.
- 5. <u>Security</u>. Maker's obligations under this Note are secured by the PASS Deed of Trust.

### 6. Terms of Payment.

- 6.1 All Payments must be made in currency of the United States of America then lawful for payment of public and private debts.
- 6.2 All Payments must be made payable to Holder and mailed or delivered in person to Holder's office at One South Van Ness Avenue, 5<sup>th</sup> Floor, San Francisco, CA 94103, or to any other place Holder from time to time designates.
- 6.3 In no event will Maker be obligated under the terms of this Note to pay interest exceeding the lawful rate. Accordingly, if the payment of any sum by Maker pursuant to the terms of this Note would result in the payment of interest exceeding the amount that Holder may charge legally under applicable state and/or federal law, the amount by which the payment exceeds the amount payable at the lawful interest rate will be deducted automatically from the principal balance owing under this Note.
- 6.4 Maker waives the right to designate how Payments will be applied pursuant to California Civil Code Sections 1479 and 2822. Holder will have the right in its sole discretion to determine the order and method of application of Payments to obligations under this Note as set forth in Section 4 of this Note.
- No prepayment of this Note shall be permitted except as otherwise set forth in this Note or in the Agreement. This Note may be prepaid on or after the tenth anniversary of the first day of the first full month following the date that the PASS Deed of Trust is recorded in the Recorder's Office of San Francisco County (the "First Payment Date"). On or after the tenth anniversary of the First Payment Date, the Market Rate Loan may be prepaid, in whole but not in part, and Maker shall be required to pay a premium of: (i) 2% of the total amount being prepaid if the Market Rate Loan is prepaid prior to the eleventh anniversary of the First Payment Date; (ii) 1% of the total amount being prepaid if the Market Rate Loan is prepaid on or after the eleventh anniversary of the First Payment Date and prior to the twelfth anniversary of the First Payment Date; or (iii) no prepayment premium if the Market Rate Loan is prepaid on or after the twelfth anniversary of the First Payment Date. The Market Rate Loan may not be prepaid unless the Deferred Loan and the BMR Loan, and in Holder's sole discretion, the SSP Loan, are also all paid in full. Maker shall provide Holder with at least thirty (30) days' prior written notice of any intended prepayments. Maker shall be required to pay any premiums, and proportionate costs and expenses associated with the redemption of the Bonds which would result from a prepayment of the Market Rate Loan including, but not limited to, accrued interest on the Bonds from the date of such prepayment to the date of redemption of the Bonds.

### 7. Default.

- 7.1 Any of the following will constitute an Event of Default under this Note:
- (a) Maker fails to make any Payment required under this Note within ten (10) days of the date it is due; or
- (b) the occurrence of any other Event of Default under the Agreement or other instrument securing the obligations of Maker under this Note or under any other agreement between Maker and Holder with respect to the Project, including without limitation, the SSP Note, the Deferred Note, and the BMR Note.
- 7.2 Upon the occurrence of any Event of Default, without notice to or demand upon Maker, which are expressly waived by Maker (except for notices or demands otherwise required by applicable laws to the extent not effectively waived by Maker and any notices or demands specified in the City Documents), Holder may exercise all rights and remedies available under this Note, the Agreement or otherwise available to Holder at law or in equity. Maker acknowledges and agrees that Holder's remedies include the right to accelerate the Maturity Date by declaring the outstanding principal balance of the Market Rate Loan (along with the BMR Loan, the Deferred Loan, and the SSP Loan), together with all accrued and unpaid interest and unpaid fees and costs incurred, due and payable immediately, in which case, the Maturity Date will be superseded and replaced by the date established by Holder.

### 8. Waivers.

- 8.1 Maker expressly agrees that the term of this Note or the date of any payment due hereunder may be extended from time to time with Holder's consent, and that Holder may accept further security or release any security for this Note, all without in any way affecting the liability of Maker.
- 8.2 No extension of time for any Payment made by agreement by Holder with any person now or hereafter liable for the payment of this Note will operate to release, discharge, modify, change or affect the original liability of Maker under this Note, either in whole or in part.
- 8.3 The obligations of Maker under this Note are absolute, and Maker waives any and all rights to offset, deduct or withhold any Payments or charges due under this Note for any reason whatsoever.

### 9. Miscellaneous Provisions.

- 9.1 All notices to Holder or Maker must be given in the manner and at the addresses set forth in the Agreement, or to the addresses Holder and/or Maker hereafter designate in accordance with the Agreement.
- 9.2 In the event of any legal proceedings arising from the enforcement of or a default under this Note or in any bankruptcy proceeding of Maker, the non-prevailing party promises to pay all reasonable costs and expenses, including reasonable attorneys' fees, incurred by the prevailing party in the proceeding, as provided in the Agreement.
- 9.3 This Note may be amended only by an agreement in writing signed by the party against whom enforcement of any waiver, change, modification or discharge is sought.
- 9.4 This Note is governed by and must be construed in accordance with the laws of the State of California, without regard to the choice of law rules of the State.

9.5	Time is of the essence in the performance of any obligations hereunder.		

## "MAKER"

# CCDC Throughline LLC, a California limited liability corporation]

By: Chinatown Community Development Center corporation	a California nonprofit public benefit
Its: Managing Member	
By: Name: Title:	

## **EXHIBIT A**

Amortization Schedule Attached.

## **Citywide Affordable Housing Loan Committee**

San Francisco Mayor's Office of Housing and Community Development
Department of Homelessness and Supportive Housing
Office of Community Investment and Infrastructure
Controller's Office of Public Finance

Throughline Apartments \$14,840,000 Gap Loan,

Up to \$8,499,000 of Preservation and Seismic Safety Program (PASS) Mortgage, and \$2,398,821 in Debt Forgiveness Request

Evaluation of Request for: Permanent Financing & Debt Forgiveness

Loan Committee Date: October 15, 2021

Prepared By: Joyce Slen, Project Manager

MOHCD Asset Manager: Scott Madden

Sources and Amounts of New \$14,040,000 - Community Development Block Grant (CDBG)

Funds Recommended: \$ 8,899,000 - PASS (Series 2020C)

\$22,939,000 - Total

Sources and Amounts of

\$ 330,898 – CHRP Loan (1981) \$ 645,286 – CDBG (1983)

Previous City Funds Committed:

\$ 829,387 - CDBG Site Acquisition (1989)

\$ 101,423 - CDBG (2004)

\$5,309,976- Total (w/outstanding balance & accrued interest as

of 10/15/21)

\$ 800,000 – Housing Trust Fund (HTF) (2020)

\$ 814,548- Total (w/accrued interest as of 10/15/21)

\$6,124,525 - Total

NOFA/PROGRAM/RFP: Housing Opportunity/Emergency Preservation

Applicant/Sponsor(s) Name: Chinatown Community Development Center (Chinatown CDC)

### **EXECUTIVE SUMMARY**

**Sponsor Information:** 

Project Name: Throughline Apartments Sponsor(s): Chinatown CDC

Project Address (w/ cross 777 Broadway Ultimate Borrower Entity: CCDC Throughline,

St): (Broadway & Cordelia St)

1204 Mason St. (Mason & Washington St) 1525-1529 Grant Ave (Grant Ave & Union St)

**Project Summary:** 

Chinatown Community Development Center (Chinatown CDC) requests up to \$2,398,821 in existing MOHCD debt forgiveness and gap financing of up to \$22,339,000, which includes \$14,840,000 in CDBG and HTF funds and a residential mortgage under the Preservation and Seismic Safety Loan Program (PASS) ("PASS Loan") of up to \$8,499,000 for the acquisition and rehabilitation of three buildings in the Chinatown, Nob Hill, and North Beach neighborhoods: Bayside Elderly Housing at 777 Broadway, Consorcia Apartments at 1204 Mason Street, and Tower Hotel, a Single Occupancy Room (SRO) Hotel, at 1525-1529 Grant Avenue (the "Throughline Apartments" or the "Project"). In total, Throughline Apartments is 88 existing affordable units in 3 buildings (including three manager's units) and four commercial spaces. Bayside Elderly Housing ("Bayside") serves low-income seniors and is funded under the U.S. Department of Housing & Urban Development (HUD) 202 program, with a Project Based Rental Assistance (PBRA) contract administered by the California Affordable Housing Initiatives, Inc. (CAHI); Consorcia Apartments ("Consorcia") serves low-income families with an average rent of 23% Area Median Income ("MOHCD AMI"); and Tower Hotel ("Tower") serves low- to very low-income individuals with an average rent of 13% MOHCD AMI, respectively.

The Project responds to the San Francisco Consolidated Plan, which furthers the objectives of the <u>Strategies for a Sustainable Chinatown</u>, and achieves MOHCD's racial equity goals by advancing opportunities and improving programmatic outcomes for low-income residents while expanding development opportunity for Black, Brown, Indigenous and other people of color (BIPOC) led community based organizations like Chinatown CDC. Scope of work includes mandatory seismic retrofits for Consorcia and Tower, exterior repairs, building system improvements to fire and life safety, building code, and energy efficiency upgrades, and overall common area and unit improvements.

MOHCD's \$14.84MM gap loan will be loaned to CCDC Throughline, LLC to acquire the Throughline Apartments from Bayside Elderly Housing Corporation (subsidiary of CCDC) and Chinatown CDC (the "Sellers"), with an appraised sales price of \$20.8MM. The Sellers will then disburse seller proceeds back to CCDC Throughline, LLC in two grant agreements to finance the critical rehab of the three buildings. Leveraging debt with the substantial cash flow from Bayside's Section 8 PBRA contract, the Sponsor will hold a 40-year PASS mortgage as part of the Project's financing. Additional permanent financing sources include a Federal Appropriations Grant ("Federal Appropriations Grant"), a MOHCD gap loan, project reserves, Hamlin Hotel excess proceeds, existing MOHCD and Sponsor debt, and a PASS mortgage. The Sponsor's target acquisition date is March 15, 2022, with an April 1, 2022 construction start and construction completion in July 2023.

### **Project Description:**

Three buildings are all Type V (wood-Construction Project Type: Rehabilitation

Type: framed)

Stories:

Number of Bayside: 3-story over 1-story concrete Lot Size (acres or sf): Total Lot: 19,933 sf

> masonry unit (CMU) over Ping Yuen North Bayside: 11,245 sf public housing garage building Consorcia: 4,738 sf Consorcia: 4-story with partial basement Tower: 3,950 sf

Tower: 3-story with 1-story partial basement

Number of 88 units Architect: Saida + Sullivan Design

Units: Partners (SSDP) Bayside: 31

Consorcia: 24 Tower: 33

Total 37,110 sf General Contractor: **BBI** Construction

Residential Bayside: 18,325 sf

Area: Consorcia: 11,255 sf Tower: 7,530 sf

Total Chinatown CDC 8,205 sf Property Manager:

Commercial Consorcia: 2,945 sf Area: Tower: 5,260 sf

Total 45,315 sf Supervisor and Supervisor Peskin (D3)

District: Building Bayside: 18,325 sf

Area: Consorcia: 14,200 sf Tower: 12,790 sf

Land Owner: Bayside: Chinatown CDC (air rights from the

San Francisco Housing Authority (SFHA))

Consorcia: Chinatown CDC Tower: Chinatown CDC

Total \$30,941,548 **Total Acquisition** \$20,819,568 sales price is Development Cost: part of separate acquisition

Cost (TDC): transaction

TDC/unit: \$351,609 TDC less land (total \$351,609

acquisition) cost /unit:

Loan Gap - \$14,840,000 Request Amount / Gap - \$168,636 Amount unit: PASS - \$8,499,000 PASS - \$96,580

Requested: Total - \$23,339,000

**HOME** No Parking? No

Funds?

### PRINCIPAL DEVELOPMENT ISSUES

- 1) HUD Contract Rents Bayside's HUD Section 8 subsidy reduced by \$500/unit/month based off HUD's third party Rent Comparability Study (RCS) conducted during the pandemic— from \$2,731/unit/month in June 2020 to \$2,231/unit/month in November 2020. After further discussion and appeal, HUD allowed the Sponsor to request a new RCS within a 5-year period to increase contract rents, when the market is expected to improve. The Sponsor has consulted with an appraiser regarding the current market rent to submit an updated RSC to HUD before closing. The proforma assumes HUD will approve higher contract rents at \$2,400/unit/month from an updated RCS. There is significant financial risk to the Project should HUD deny the Sponsor's RCS during closing. This will consequently force the Sponsor to use lower contract rents at \$2,231/unit/month to leverage a smaller mortgage--creating a larger financing gap in the Project. See Section 7.5 Income Restrictions for All Sources and Section 9.2 Recommended Loan Conditions.
- 2) Cross-collateral Financing & Extremely Low Rents Both Consorcia and Tower are unsubsidized buildings with an average rent below 25% AMI. The Project's financing structure relies heavily on cross-collateralizing Bayside's asset to secure the future loans on the Project. Because of the large discrepancies between current rents and maximum allowed rents at Consorcia and Tower, the buildings lack sufficient reserves to pay for long term maintenance costs. As a loan condition, the Sponsor will continue to apply tiered rent increases to the Project without harming already over-burdened tenants and will provide a marketing plan outlining the Sponsor's plan to lease up 9 vacant SRO units at Tower at the maximum allowed rents. See Section 4.8 Marketing & Occupancy Preferences, Section 7.6 MOHCD Restrictions, and Section 9.2 Recommended Loan Conditions.
- 3) GMP Contract The Sponsor has not received final bid numbers and budgeted only a 11.3% hard cost contingency—lower than MOHCD's standard 15% for rehabs. Given the age of the buildings, staff is concerned the Sponsor may encounter unforeseen conditions during construction and will not have sufficient funds to complete the repairs. As a loan condition, the Sponsor must submit the final GMP contract prior to execution for MOHCD's review and approval. If the \$333K transfer tax is deemed not applicable to the acquisition, the Sponsor must reallocate those funds to increase the Project's 11.3% hard cost contingency to be closer to MOHCD's 15% standard for rehabs. See Section 4.2 Proposed Rehab Scope, Section 6.4.1 Permanent Sources Evaluation Narrative, and Section 9.2 Recommended Loan Conditions.
- 4) HUD & SFHA Approvals The real estate transfer of Throughline Apartments to the Project's new ownership entity, requires various HUD and SFHA approvals prior to construction closing. HUD preapproved Chinatown CDC to prepay the existing HUD 202 mortgage at Bayside and to use the building's reserves and residual receipt reserves to finance Bayside's portion of the rehab. And as discussed as the Project's first principal development issue-- there is significant financial risk to the Project should HUD deny the Sponsor's request to increase contract rents—creating a financing gap in the Project. Chinatown CDC will continue to work with HUD and SFHA to seek necessary Project approvals prior to closing. As loan conditions, the Sponsor will allow MOHCD the opportunity to comment on the Project's HUD and SFHA documents prior to execution; and will provide bi-weekly progress updates to MOHCD on the HUD and SFHA approvals leading up to closing. See Section 4.1 Site Control, Section 7.5 Income Restrictions for All Sources, and Section 9.2 Recommended Loan Conditions.
- 5) Commercial & Residential Relocation There is \$1.93MM in the development budget for relocation. Prior to closing, the Sponsor will need to conduct residential interviews and identify appropriate relocation units in the market for residential relocation. For the commercial spaces at Consorcia, Chinatown CDC will need to negotiate with the commercial tenants on whether they'll proceed with temporary off-site relocation or temporary business closures. As a loan condition, the Sponsor will need to provide a relocation plan, detailed budget, and schedule to MOHCD for review and approval. Chinatown CDC will also need to provide bi-weekly progress updates on SFHA's approval on the relocation plan. See Section 4.9 Relocation and Section 9.2 Recommended Loan Conditions.
- 6) Affordable Housing Program (AHP) In effort to reduce MOHCD's gap loan and pay for potential cost overruns, Chinatown CDC will apply for the Federal Home Loan Bank of San Francisco (FHLBSF) Affordable Housing Program (AHP) for \$880,000 in March 2022. Awarded projects in the 2020 AHP round received a minimum score of 72.68 points. The Project will likely be competitive with a self-score of 76.65 points. As a loan condition, Chinatown CDC will apply for AHP financing in 2022 and if not awarded, will apply again during construction in 2023. See Section 6.4.1 Permanent Sources Evaluation Narrative and Section 9.2 Recommended Loan Conditions.

## **ACQUISTION SOURCES AND USES SUMMARY**

Step 1	Forgive Existing Debt (MOHCD)		
	\$5,344,898	Total Existing MOHCD Debt (principal & interest)	
This Request	-\$2,398,821.37	Forgive Interest on 1989 MOHCD-CDBG Loan	
This Request	\$2,946,077	Existing Debt Assigned (MOHCD)	
	\$309,523	Existing Debt Assigned (CCDC)	
	\$3,255,600	Remaining Existing Debt - Assign to Buyer (LLC)	
Step 2	Acquisition Sources (	Buyer - CCDC Throughline, LLC)	
This Request	\$14,840,000	MOHCD funds \$14.84MM CDBG-HTF Acquisition Loan at 55 yrs. @ 3% interest, with residual receipt payment	
	\$2,946,077	Existing Debt Assigned (MOHCD)	
	\$309,523	Existing Debt Assigned (CCDC)	
	\$2,723,968	LLC purchases Bayside reserves	
	\$20,819,568	Sales Price	
Step 3	Uses of Funds to Seller (Bayside & Chinatown CDC)		
	\$987,209	Repay remaining balance on HUD 202 Mortgage	
	\$333,000	Transfer taxes	
	\$2,723,968	Existing Project Reserves (Bayside)	
	\$2,946,077	Existing Debt Assigned (MOHCD)	
	\$309,523	Existing Debt Assigned (CCDC)	
	\$13,519,791	Due to Seller*	
	\$20,819,568	Total Funds to Seller	
Step 4	Source of Cash Funds	s for Rehab	
	\$13,519,791	Grant from Seller to LLC at 0% interest*	
	\$2,723,968	Existing Project Reserves (Bayside)	
	\$2,500,000	Federal Appropriations Grant	
This Request	\$5,175,891	PASS - Market Rate Loan	
This Request	\$2,855,664	PASS - Below Market Rate Loan	
This Request	\$467,445	PASS - Deferred Loan	
	\$27,242,759	Total	

<sup>\*\$13,519,791</sup> reflects amount due to seller after paying off HUD 202 mortgage and transfer taxes from the \$14.48MM MOHCD-CDBG-HTF for acquisition.

### PERMANENT SOURCES AND USES SUMMARY

Permanent Sources	Amount	Terms	Status
MOHCD - PASS Loan	\$8,031,555	40 yrs. @ 2.742%	This Request
MOHCD - PASS Deferred Loan	\$467,445	40 yrs. @ 0.95763%	This Request
Accrued Def Interest - PASS Deferred Loan	\$317		This Request
MOHCD-CDBG-HTF Gap*	\$13,519,791	55 yrs. @ 3% / Res Rec	This Request
MOHCD - 1981 CDBG Loan**	\$733,877	55 yrs. @ AFR	Existing
MOHCD - 1983 CDBG-CHRP Loan**	\$1,038,158	55 yrs. @ AFR	Existing
MOHCD - 1989 CDBG Acquisition Loan**	\$1,162,705	55 yrs. @ AFR	Existing
MOHCD - 2004 CDBG Loan**	\$11,338	55 yrs. @ AFR	Existing
Chinatown CDC - 1985 Tower Loan	\$309,523	55 yrs. @ AFR	Existing
Federal Appropriations Grant	\$2,500,000		Committed
Bayside Project Reserve	\$2,723,968		Committed
GP Capital – Hamlin Hotel Funds	\$600,000		Committed
GP Capital - Property Reserves for Predev Expenses prior to 12/31/2019	\$125,391		Committed
Total	\$31,224,067		

Uses	Amount	Per Unit	Per SF
Acquisition	\$0	\$0	\$0
Hard Costs	\$22,753,459	\$258,562	\$456
Soft Costs	\$7,582,658	\$86,621	\$153
Reserves	\$387,950	\$4,409	\$8
Developer Fee	\$500,000	\$5,682	\$10
Total	\$31,224,067	\$354,819	\$626

<sup>\*\$13,519,791</sup> reflects amount due to seller after paying off HUD 202 mortgage and transfer taxes from the \$14.48MM MOHCD-CDBG-HTF for acquisition.

#### 1. BACKGROUND

### 1.1. Project History Leading to This Request.

The Department of Building Inspections (DBI) created the Mandatory Soft Story Retrofit Program (MSSP) in 2013. The program is to ensure the safety and resilience of San Francisco's housing stock through the retrofit of older, wood-framed, multi-storied buildings that include housing over a non-housing ground floor space that has less stability or weakened ability for lateral load resistance that creates a soft-story condition. DBI determined 1204 Mason (Consorcia) and 1525-1529 Grant Avenue (Tower) as Tier 4 priorities in the MSSP. Tier 4 priorities are required to submit the building's permit application for the seismic retrofit work by September 15, 2018, with the work completed by September 15, 2020—now extended to October and November 2023 for Consorcia and Tower. Furthermore, both buildings must comply with Ordinance No. 51-16, requiring buildings with ground floor commercial to have primary entrances accessible for people with disabilities. The Ordinance is implemented through DBI's Accessible Business Entrance Program. Neither building has sufficient reserves to fund the seismic retrofit or the accessible entryway work that is required.

In March 2018, Chinatown CDC proposed to MOHCD the syndication of three properties in their portfolio (Bayside, Consorcia, and Tower) as one scattered site development project called the

<sup>\*\*</sup>Total Recast Debt at 3/15/2022 Closing

Throughline Apartments. Geographically, the properties create a line that runs from North Beach, through Chinatown, and into Nob Hill, with a quarter mile between each.

The scattered site acquisition rehabilitation project will achieve:

- some economies of scale by bundling three project rehabilitations into one project-- saving in administrative, financing, and legal costs;
- o the payoff of the remaining HUD 202 mortgage (with an 8.375% interest rate) at Bayside;
- the leveraging of the significant cash flow at Bayside to refinance and replace the 202 mortgage with a PASS loan (blended interest rate of 2.742%); and
- the financing to perform the required soft story and accessible entryway work, in addition to the much-needed in-unit and common area rehabilitation scope for the three buildings.

Property Name	Property Description	Property Needs
777 Broadway Bayside Elderly Housing	31-unit senior HUD 202 building (studios) built in 1990 by Chinatown CDC, on the air rights above the surface parking lot for Ping Yuen North, a previously owned San Francisco Housing Authority (SFHA) public housing building now owned and managed by Chinatown CDC through the Rental Assistance Demonstration Program (RAD).	\$7MM rehab •Accessibility improvements •Energy Efficiency Upgrades
1204 Mason Consorcia Apartments	24-unit (studios and 1BR units) building with three ground floor commercial spaces and a partial basement that was built in 1909. A substantial rehabilitation was completed in 1982 after Chinatown CDC acquired the property.	\$8.7MM rehab • Seismic retrofit • Accessibility improvements • Fire & life safety code upgrades
1525-1529 Grant Avenue Tower Hotel	33-unit SRO building with communal bathrooms and kitchens, a ground floor commercial space, and a partial basement that was built in 1911. The last major rehab was completed in 1985 after Chinatown CDC acquired the property.	\$6.6MM rehab •Seismic retrofit •Accessibility improvements •Fire & life safety code upgrades

Chinatown CDC has spent over \$125K in Project Reserves prior to December 31, 2019 on predevelopment costs, which serves as a source to the Project. The following milestones have been met from March 2018 to September 2021:

- September 2018 Submitted Consorcia and Tower soft-story drawings to DBI by the September 15, 2018 deadline.
- April 2019 Engaged California Housing Partnership (CHPC) for financial consulting.
- July 2019 Selected Saida + Sullivan Design Partners (SSDP) as Project Architect, EDesignC as Project mechanical, electrical and plumbing (MEP) Engineer & Steelhead as Project Waterproofing consultant.
- August 2019 Engaged Klein & Hornig as legal counsel based in Washington DC to help with HUD Section 202 prepayment.
- September 2019 Selected Peralta Energy as the Energy consultant.
- October 2019 SSDP completed 100% Schematic Drawing (SD) set.
- November 2019 Selected BBI Construction as General Contractor.
- December 2019 BBI Construction provided preliminary pricing on SD set & selected James G Palmer Appraisals to conduct appraisal reports.
- January 2020 Selected Rincon Consultants to conduct Phase I for Bayside.
- February 2020 Secured HUD approval on prepayment of the existing Section 202 mortgage;
   James G Palmer prepared draft appraisal report; and Steelhead provided Leakage study report for Consorcia & Tower.
- March 2020 Rincon provided draft Phase II report for Bayside, performed radon testing and provided soil vapor test results for Bayside, per HUD requirement. Selected ACC Environmental to draft Phase I report for Consorcia & Tower.

- April 2020 BBI Construction provided revised preliminary pricing on SD set.
- May 2020
  - o Procured permit expeditor, Jules Mancilla;
  - Engaged Gubb & Barshay as legal counsel for Throughline syndication, including HUD and SFHA related matters;
  - Selected Newport Realty Advisors to prepare Market Study;
  - Selected Simpson Gumpertz & Heger to perform PML analysis; and
  - o ACCE provided Phase I reports for Consorcia & Tower.
- September-December 2020- Applied to CDLAC-TCAC with an unsuccessful application.
- January-February 2021- Per the new CDLAC/TCAC regulations, Throughline only qualifies under the "Other Affordable Pool" and CDLAC has only allocated \$21M for the entire pool for 2021. There is not enough Private Activity Bond volume cap for Throughline to re-apply to CDLAC (Project needs more than \$28M of tax-exempt bonds).
- March-June 2021 Applied and awarded for \$2.5MM in federal appropriation funds.
- July-September 2021- Since Throughline is no longer viable as a LIHTC project, the Sponsor looked at other financing scenarios along with five other properties in CCDC's portfolio that require extensive rehab (Golden Gate Apartments, Larkin Pine, Notre Dame, Swiss American, and Namiki) (the "8 Priority Projects") with their financial consultant, CHPC, for potential financial restructuring. Chinatown CDC's Deputy Director of Portfolio, Housing Development and Asset Management staff have been meeting on a monthly basis to strategize financing to rehab the 8 Priority Projects. The Sponsor met with MOHCD to review the portfolio wide rehabilitation plan and identified a finance structure for Throughline using CDBG funds for an April 2021 construction start date.

This request to Loan Committee is for the following approvals:

- Up to \$2,398,821 in existing MOHCD debt forgiveness;
- \$14,840,000 in MOHCD gap funding for acquisition; and
- Up to \$8,499,000 in PASS mortgage financing, which will be drawn down the start of construction.

MOHCD's existing debt on the Throughline Apartments will not be repaid at construction closing (total outstanding principal balance and accrued interest to close), but will be consolidated into a single subordinate loan, which will include the new \$14.84MM gap loan and \$8.5MM PASS mortgage contemplated in this request. CCDC Throughline LLC will be assigned MOHCD's existing debt, along with the \$800K predevelopment loan to Throughline, L.P., with the final MOHCD loan to be restructured and conformed to an extended loan term of 55 years. See Section 6.4 Permanent Financing for more information.

1.2. <u>Applicable NOFA/RFQ/RFP.</u> (See Attachment E for Threshold Eligibility Requirements and Ranking Criteria)

Housing Opportunity/Emergency Preservation.

- 1.3. <u>Borrower/Grantee Profile.</u> (See Attachment B for Borrower Org Chart; See Attachment C for Developer Resume and Attachment D for Asset Management Analysis)
  - 1.3.1. <u>Borrower.</u>

CCDC Throughline LLC (the "LLC") will be the ultimate borrower for the predevelopment loan, MOHCD CDBG-HTF loan, and PASS loan. The sole managing member of CCDC Throughline LLC is Chinatown Community Development Center, Inc. a California nonprofit public benefit corporation. Throughline L.P. is the borrower of the MOHCD predevelopment loan, which will be assigned to CCDC Throughline LLC at loan closing.

The LLC will purchase the three Throughline Projects: Bayside, Consorcia, Tower, from Bayside Elderly Housing Corporation and Chinatown CDC. See Section 4.1 Site Control for more information.

### 1.3.2. <u>Demographics of Board of Directors, Staff and People Served.</u>

Chinatown CDC's Board of Directors consists of 23 individuals with a breadth of experience including affordable housing development, supportive housing, real estate, law, and accounting. The Sponsor's Board of Directors is over 80% people of color with a close 50/50 split between male and female representation. Further, the Housing Development Division is a racially diverse team with over 70% people of color, including the Director of Housing Development.

### 1.3.3. Racial Equity Vision.

Chinatown CDC is a BIPOC-led organization with a 44-year history of advocacy on behalf of low-income residents in Chinatown. Understanding all organizations have room to grow in addressing institutionalized racism, Chinatown CDC has approached this with intention, by modifying organizational policies and procedures to lower barriers of entry to housing, becoming trauma-informed in its services provision, being intentional about hiring bilingual staff that reflects the communities they serve, providing opportunities for BIPOC residents to engage with the neighborhood planning process, and working to heal historic divides between Asian Americans and other BIPOC and White communities.

At the building level, Chinatown CDC's racial equity strategy promotes access to quality and stable housing, social and economic mobility, education, health, and housing assistance to support intergenerational wealth building in BIPOC communities. Chinatown CDC uses a Community Building and Engagement (CB&E) model of resident service provision, which posits that being socially connected and active in one's community not only enhances one's quality of life but is a housing retention strategy, as it reduces feelings like isolation that can lead to behavioral issues. The CB&E model prioritizes residents' experiences, ideas, and skills in the creation of programming.

### 1.3.4. Relevant Experience.

Chinatown CDC began developing affordable housing over four decades ago and has built and rehabilitated 36 properties across San Francisco. Totaling 3,194 units, this portfolio includes 874 units for seniors and 314 units are designated as supportive housing. Another 576 are former public housing units with deeply supportive service provision. About half of Chinatown CDC's buildings are Type I construction, and an additional five buildings are either Type III/I or Type V/I.

The Sponsor has extensive experience in substantial rehabs. Starting in 2015, the Sponsor took over ownership of all 526 public housing units in Chinatown (including 92 apartments for seniors) through the HUD RAD program and completed \$150MM in renovations. In 2017, Chinatown CDC launched its Small Sites and SRO Programs to acquire and complete critical life-safety repairs in Chinatown buildings with vulnerable residents at risk of eviction. The Sponsor has since preserved 130 units, primarily serving seniors, as permanent affordable housing.

### 1.3.5. Project Management Capacity.

Bo Han, Project Manager at Chinatown CDC, is managing Throughline Apartments at 45% of her time. Bo is supported by Christina Mirani, recently promoted to Project Manager, spending 40% of her time towards the project.

### 1.3.6. Past Performance.

### 1.3.6.1. City audits/performance plans.

Chinatown CDC holds at least 15 contracts/grants with the City-- from tenant counseling (eviction prevention counseling), rental housing counseling (BMR rental housing counseling), and case management for SRO families to CCDC Youth Leadership, Campaign Academy, and Service connections for the API community. The organization has performed exceptionally well programmatically in MOHCD contract/grants.

In FY 19-20, Chinatown CDC received a waiver to submit an audit report, since there were no previous findings and were fiscally healthy in Fiscal Year 18-19 and 17-18. The organization was not chosen for discretionary fiscal monitoring this past year.

### 1.3.6.2. <u>Marketing/lease-up/operations.</u>

Chinatown CDC's approach to leasing their own buildings focuses on outreach to Black and Latin-X community members-- including partnering with Cathy Davis, San Francisco's expert in outreach to Certificate of Preference (COP) holders, and helping tenants secure rental subsidies to meet income requirements. The results of the Sponsor's latest lease-ups prove the success of these strategies: at 1296 Shotwell, over 60% of tenants selected via lottery were priority populations: 3 COP holders, 14 displaced tenants, and 28 neighborhood residents. The Sponsor attracts more COP holders at buildings in preferred neighborhoods, including 8 at Mary Helen Rogers Senior Community in the Western Addition. MOHCD marketing staff reported that in recent lease ups, the Sponsor 's lease up performance has improved due to stable property management staffing.

As a loan condition, Sponsor must provide initial draft marketing plan within 8 months of anticipated TCO, outlining the affirmative steps they will take to market the project to the City's preference program participants, including COP Holders, Displaced Tenants, and Neighborhood Residents, as well as how the marketing is consistent with the Mayor's Racial Equity statement and promotion of positive outcomes for African American San Franciscans. See Section 4.1.1 Marketing/lease-up/operations for more information.

Out of all the units Chinatown CDC manages in the Real Estate Owned (REO) schedule, the breakdown by race includes: 61% Asian, 12% White, 10.5% Black, 9% other, 6% declined to report, 1% Native American, and 0.5% Pacific Islander. There has been only one recorded eviction in the year 2021 to date.

### **2. SITE** (See Attachment E for Site map with amenities)

Site Description		
Zoning:	1204 Mason - RC-3 – Residential-Commercial, Medium Density 777 Broadway – RM-4 – Residential-Mixed, High Density 1525-1529 Grant Ave – NCD-North Beach Neighborhood Commercial	
Maximum units allowed by current zoning (N/A if rehab):	N/A	
Number of units added or removed (rehab only, if applicable):	0	
Seismic (if applicable):	Seismic Zone 4; Probably Maximum Losses (PML) analysis for Consorcia & Tower conducted in May 2020. Scenario Expected Loss (SEL) of 15% for Consorcia, and 11% for Tower.	
Soil type:	Soil type D (Clay loam, silty clay loam, sandy clay, silty clay or clay) for Consorcia; Soil type B/C (silty loam/sandy clay loam) for Tower.	
Environmental Review:	Rincon Consultants ("Rincon") completed a Phase I report for Bayside on February 7, 2020, following with a draft Phase II report on March 5, 2020. The report indicates that one Potential Recognized Environmental Condition (REC) is the historical use of adjacent and nearby properties as laundromats/cleaners. Rincon recommended a subsurface soil vapor assessment at Bayside and collected samples from three borings 5-feet below ground surface. Results showed no detection of volatile organic compounds (VOCs), so Rincon recommended no additional assessment is required at Bayside.	

	A Phase I report for Consorcia and Tower was completed by ACC Environment in May 2020, recommending a Phase II study due to the presence of previous cleaners on/nearby the sites. Phase II report was completed in September 2020, followed by Air Sampling
	report two weeks later per recommendation. ACCE report showed no harmful detection of
	VOCs, and no additional assessment is required at Consorcia or Tower.
Adjacent uses (North):	Bank, Retail
Adjacent uses (South):	Grocery market, Residential, Retail
Adjacent uses (East):	Restaurant, Residential, Retail
Adjacent uses (West):	Affordable housing, Museum, Retail
Neighborhood	Chinese Hospital- 845 Jackson St,
Amenities within 0.5	Presbyterian Church-Chinatown – 925 Stockton St
miles:	Saint Peter and Paul Church- 666 Filbert St
	Trader Joe's – 401 Bay St
	Long Hua's Grocery Store – 906 Stockton St
	Mel's Groceries Inc. – 1037 Stockton St
	Chinatown Branch Library- 1135 Powell St
	North Beach Branch Library – 850 Columbus Ave
	City College of San Francisco, Chinatown/North Beach Branch - 808 Kearny St
	Garfield Elementary School-420 Filbert St
	Jean Parker Elementary School- 840 Broadway
	Francisco Middle School – 2190 Powell St
	Jamie Food Co- 1135 Stockton St, #2
	Man Sung Co – 1116 Grant Ave
	Kin Tat Co- 1248 Stockton St
	Charming Sun Market Inc. – 49 Walter U Lum Pl.
	C&Z Grocery- 1002A Jackson St
	Kiki Supermarket- 1165 Powell St
	May Sun Market- 1101 Grant Ave
	Wing Sun Co- 1201 Stockton St
	Lien Hing Supermarket- 1121 Stockton St
	Sun Kau Shing Co- 1352 Stockton St
	J &L Vegi Supermarket- 1221 Stockton St
	Powell Grocery- 1301 Powell St
	Golden Mountain Market- 844 Jackson St
	Pang Kee Bargain Market- 1308 Stockton St
	S&S Grocery- 1461 Grant Ave
	Grant & Green Market- 1401 Grant Ave
	ABC Supermarket Inc. – 641 Broadway
	V J Grocery – 1199 Clay St
	Safeway- 350 Bay St
	Sheng Hing Market Inc. – 1107 Stockton St
	J&W Market- 723 Pine St
	Old Saint Mary's Cathedral – 660 California St
	Chinese United Methodist Church- 920 Washington St
	Buddha's Universal Church- 720 Washington St
	Chinese Independent Baptist Church – 981 Washington St
	Hop Hing Market -1211 Stockton St
	Tian Market Inc1117 Stockton St

Public Transportation	Cable Car lines: Powell/Hyde & Powell/Mason (Stops on Washington/Mason,
within 0.5 miles:	Jackson/Mason). Public transportation routes around Throughline Apartments: 12, 10, 1, 8,
	30, 45, 41, 8AX, 8BX (map below)
	Beach Beach Beach Beach Beach Beach Beach Both Pier 27-29  James R. Herman Cruse Terminal Cruse
Article 34:	The Project is existing affordable housing and obtained Article 34 approval in July 2020.
Article 38:	The three properties are within the Article 38 Air Pollution Exposure Zone. However, each property is less than 25,000 sf and is not required to apply for Article 38 exemption.
Accessibility:	Bayside is the only building with an elevator and best to accommodate adaptable/accessible features where possible. There will be 6 mobility and 3 communication units at Bayside. Due to physical and cost constraints, there will not be any accessibility improvements at Consorcia and Tower because the residential areas are accessed through the second floor via stairs only.
Green Building:	All three buildings will meet GreenPoint Rating.
Recycled Water:	Exempt
Storm Water	Not applicable - the Project scope of work does not include any landscaping.
Management:	

#### 2.1. Description.

Throughline Apartments are existing occupied affordable housing with a total of 4 commercial spaces.

#### 2.2. Zoning.

All three buildings are in medium to high density residential-commercial zoning districts, with no proposed change in use.

#### 2.3. Probable Maximum Loss (PML).

Simpson Gumpertz & Heger conducted a PML study in May 2020 for Consorcia and Tower only. Bayside will not have any seismic improvements. The study assessed the buildings' seismic risk of 15% SEL for Consorcia and 11% for Tower.

Consorcia will require the installation of grade beams, bracing, and shear walls in the commercial ground floor. Relocation of commercial residents is required. Tower will require three shear walls to be installed in the basement, involving a complete reconfiguration of Chinatown CDC's Main Office space and temporary relocation of the organization's headquarters. See Section 4.2 Proposed Rehab Scope for more information.

#### 2.4. Local/Federal Environmental Review.

All three buildings are categorized as Historic Resources, with no preservation designation under the Planning Department's Preservation Bulletin No. 16, which outlines the CEQA review process for Historic Resources. Bulletin No. 16 limits the Planning Department's review of the Project to the exterior façade—particularly window replacement standards at Bayside and Tower. Since Bayside is an affordable housing project and was built in 1990, the Planning Department approves the installation of vinyl windows instead of the required historic window specifications. However, to match the historic

design of Tower Hotel that was built in 1911, wood-framed windows will be installed in front of the building, while wood-clad windows are acceptable at the rear of the building at Tower Hotel.

In preparation for federal funding to finance the Project (CDBG & Federal Appropriations Grant), the Sponsor has prepared an Environmental Review for Tower Hotel and Consorcia with MOHCD Environmental Compliance Manager for NEPA clearance. HUD's approval on the NEPA clearance are expected to be complete by January 2022. As part of environmental assessment, lead & asbestos survey was conducted at Tower Hotel and noted no asbestos was detected, except traces of lead paint detected in various walls and surfaces on the building.

Based off Chapter 15 of HUD's Section 8 Renewal Policy Guide, Chinatown CDC verified Bayside is categorically excluded from NEPA review for these reasons: Bayside's unit density has not changed more than 20%; Bayside does not involve land use from residential to non-residential; and the estimated cost of the rehab is less than 75% of the total estimated cost of replacement after rehabilitation. Nonetheless, a Phase I, Phase II, and radon report were completed for Bayside as part of HUD's Section 202 prepayment approval/review. HUD deemed the findings of these reports acceptable, allowing Chinatown CDC to pay off the existing HUD mortgage as part of the Project refinancing.

#### 2.5. Environmental Issues.

#### • Phase I/II Site Assessment Status and Results.

A Phase I report and Phase II report were completed by Rincon for Bayside in February and March 2020. A soil vapor assessment was conducted and determined there were no VOCs on site. Rincon states that no additional assessment is recommended for the property.

Phase I reports were completed for Consorcia and Tower in May 2020. Due to the previous presence of a laundromat, cleaners and garage near the properties, Phase II reports and air samplings were also completed for Consorcia and Tower in September 2020.

#### Potential/Known Hazards.

Bayside Radon test results stated that all lab results were below the United States Environmental Protective Agency (EPA) "action level" for radon of 4.0 pico Curies per liter (pCi/L).

In regard to asbestos, the federal government banned most spray-applied asbestos product in 1973, following a full ban in 1989. Lead-containing paints were also banned a few years later in 1978. Since Consorcia and Tower were built in 1909 and 1911, respectively, Chinatown CDC expects to find both asbestos and lead on the buildings. ACC Environmental Consultants conducted asbestos & lead surveys at all three properties and found no asbestos at Tower and waiting for results for Consorcia. Individual units and allowances for abatement will be incorporated into the final GMP contract.

#### 2.6. Adjacent uses and neighborhood amenities.

Many residents living in the Throughline Apartments are primarily monolingual (Cantonese speaking), first generation immigrant seniors, individuals, and families. The three buildings are located in densely built out neighborhoods, which are amongst the most service-rich and transit-accessible in San Francisco, providing both access to job and recreation opportunities to English and Cantonese speakers.

#### 2.7. Green Building.

The Project aims to improve overall energy efficiency by 20% and all three buildings will obtain GreenPoint Rating. Green features in the rehab project scope are as follows:

#### Bayside

- Installing Solar Thermal hot water system or Photo Voltaic system
- Replacing existing lights with LED lights in common areas, units and exterior security lights
- Installing smart temperature controller for hot water tanks
- Replacing existing windows with efficient dual pane vinyl windows

#### Consorcia

- o Installing Solar Thermal hot water system
- o Replacing existing lights with LED lights in common areas and in units
- o Installing smart temperature controller for hot water tanks

#### <u>Tower</u>

- Replacing existing windows with efficient dual pane windows
- Replacing existing lights with LED lights in common areas and in units
- o Replacing a water heater with a new high efficiency condensing type

Green features will offer residents a healthy living environment, extend the useful life of building systems, and promote sustainable operations.

#### 3. COMMUNITY SUPPORT

#### 3.1. Prior Outreach.

Throughout 2019, Chinatown CDC informed residents at the three buildings of the rehab project:

- Bayside residents have met multiple times with on-site Property Management staff to provide feedback on the scope of work and discuss overall Project updates.
- Consorcia and Tower residents expressed concerns around relocating off-site during the renovation. Chinatown CDC informed residents that relocation costs would be covered by the Project budget and their living units and the overall building will substantially improve. With this information, residents are generally in support of the Project.

#### 3.2. Future Outreach.

Chinatown CDC's Property Management and Resident Services teams will conduct monthly outreach meetings to both residential, commercial tenants, and key neighborhood stakeholders starting this December, leading up to construction in April 2022. Future community outreach will include:

- Conducting at least three resident meetings throughout the predevelopment and construction period (November 2021 to July 2023) to provide information and solicit feedback on the upcoming renovations and relocation plans;
- o Creating and distributing bilingual Chinese and English informational materials and surveys; and
- Establishing a community contact at each building for neighborhood input regarding the proposed rehab work and schedule.

As a loan condition, MOHCD staff will require Chinatown CDC to prepare a community outreach plan covering the start of the Project through construction completion. The plan should describe the team's overall community and resident relocation outreach strategy, identify key community stakeholders, and include an overall outreach timeline.

#### 3.3. Proposition I.

Neighborhood notification under Prop I is not required.

#### 4. DEVELOPMENT PLAN

#### 4.1. Site Control.

Chinatown CDC owns the land and improvements at Consorcia and Tower. Chinatown CDC's subsidiary company-- Bayside Elderly Housing Corporation, a California nonprofit public benefit corporation, is the owner entity of the Bayside improvements, and an air rights parcel. SFHA owns the Ping Yuen North (PYN) ground floor parking lot located at 777 Broadway, where Chinatown CDC is also the owner and manager of the PYN affordable housing complex. In 1988, Bayside Elderly Housing Corporation entered into a 75-year air rights lease with SFHA, for an annual rent equal to 1.4% of the effective gross income from Bayside so long as the percentage increase in rent does not exceed 4% annually. Moreover, a non-exclusive easement agreement was recorded against the land between SFHA and Bayside Elderly Housing Corporation, allowing Chinatown CDC to access the structural supports of the PYN parking lot for long-term structural maintenance of the Bayside improvements. Since the easement

runs with the land and is binding on all successors and assigns, no consent or limitations on transfers of the easement to the LLC are needed.

#### Acquisition

Chinatown CDC created the entity CCDC Throughline LLC (the "LLC") for the ownership of the Throughline Apartments. Prior to loan closing, the LLC can apply to become a "title holding company" under California R&T 23701(h) to avoid CA LLC tax and LLC fees.

The flow chart below describes the real estate transaction to finance the rehab Project:

- 1) MOHCD will loan CDBG-HTF funds to the LLC (the Buyer) to purchase the land and improvements at Consorcia and Tower from Chinatown CDC and the improvements from Bayside Elderly Housing Corporation (Sellers).
- 2) The Sellers will receive Buyer proceeds and with those proceeds, fund two grant agreements with the LLC to finance Project repairs.



As a loan condition, MOHCD will review and approve each grant disbursement request made by Chinatown CDC and Bayside Elderly Housing Corporation to the LLC for the Project. This requirement should be outlined in the grant agreements to the LLC. MOHCD will require any excess funds from the Project to repay MOHCD's loan.

The sales price is based off a brief update from a September 2020 appraisal. The Sponsor will obtain an updated appraisal prior to the acquisition.

\$13,500,000	Improvement Value - Bayside
\$2,000,000	Improvement Value - Consorcia
\$2,500,000	Improvement Value - Tower
\$18,000,000	Appraised Improvements
\$0	Land Value - Bayside
\$34,400	Land Value - Consorcia
\$61,200	Land Value - Tower
\$95,600	Appraised Land Value
\$2,723,968	Existing Bayside Project Reserves
\$20,819,568	Total Appraised Value

Before the acquisition, MOHCD will forgive \$2,398,821.37 (as part of this request) in accrued interest on MOHCD's 1989 Bayside loan in order to reduce the sales price; and allow MOHCD's CDBG-HTF acquisition loan to provide at least \$13,519,791 in seller proceeds to finance the rehab.

An estimated seller-buyer settlement statement is below. Should the final appraised value come in lower than stated above, MOHCD will require the Sponsor to forgive a portion of the existing \$309,523 Chinatown CDC 1985 Tower loan to ensure there are sufficient seller grant funds for the rehab. Furthermore, the Sponsor's attorney is evaluating if the estimated \$333K in transfer tax is applicable to the Project-given the transfer of ownership is between two non-profit entities. If the transfer tax is deemed not applicable to the acquisition, the Sponsor will allocate the \$333K to increase the Project's 11.3% hard cost contingency to be closer to MOHCD's 15% standard for rehabs.

**Buyer - CCDC Throughline, LLC** 

	Debits	Credits
Sales Price	\$20,819,568	
Existing Project		
Reserves		\$2,723,968
Existing Debt Assigned (MOHCD)		\$2,946,077
Existing Debt Assigned (CCDC)		\$309,523
MOHCD-CDBG-HTF		
Loan		\$14,840,000
Total	\$20,819,568	\$20,819,568

Seller - Bay	vside &	Chinatown	CDC
--------------	---------	-----------	-----

	Debits	Credits
Sales Price		\$20,819,568
Repay HUD 202 Loan	\$987,209	
Transfer tax	\$333,000	
Existing Project Reserves (Bayside)	\$2,723,968	
Debt Assigned to Buyer (MOHCD)	\$2,946,077	
Debt Assigned to Buyer (CCDC)	\$309,523	
Due to Seller	\$13,519,791	
Total	\$20,819,568	\$20,819,568

#### **HUD & SFHA Approvals**

Prior to closing, the following SFHA and HUD approvals are required.

- SFHA's approval to assign the leasehold interest in the air rights lease from Bayside Elderly Housing Corporation to the LLC.
- SFHA's approval of the assignment of an amendment to the air rights lease to the LLC, for an
  estimated annual residual rent of \$13,543 (with a 2% annual escalation). This will be negotiated
  through the Option to Lease and Purchase Agreement.
- SFHA's approval of updated financing plan/ to replace the initial anticipated LIHTC financing with the MOHCD CDBG-HTF Loan (seller grant to Bayside) and assign the Bayside Option to Lease and Purchase Agreement to the LLC. The Sponsor has already submitted this request. The Option to Lease will need to be approved by the SFHA Commission.
- HUD's approval on the Mark-up to Market contract renewal as part of the HAP Contract Assignment and Assumption approval process as it will need to be included in the application to HUD as a supporting exhibit and occur prior to the transfer of Bayside to the LLC.
- HUD's approval to transfer the existing HAP contract from Bayside Elderly Housing Corporation to the LLC, which will occur when Bayside is transferred to the LLC.
- HUD's approval of the LLC's purchase and sales agreement of Bayside, which will occur after the Mark-up to Market contract renewal approval.
- o SFHA's approval of the relocation plan, which will need to be approved by the SFHA Commission.
- HUD's approval to reconvey the recorded deed of trust on HUD 202 mortgage at Bayside as part of the acquisition.

The various HUD and SFHA approvals represent a layer of complexity to the Project's real estate transaction. As a condition of the loan, the Sponsor will allow MOHCD the opportunity to comment on the Project's HUD and SFHA documents prior to execution. These documents include, but are not limited to the Purchase Agreement, air rights lease amendment, and assignment of the air rights lease amendment. Staff will also require the Sponsor to provide bi-weekly progress updates on HUD and SFHA approvals leading up to closing.

Once the Project converts to permanent financing, MOHCD will be in first-lien position with a 40-year PASS mortgage that requires permanent affordability, and second lien with its gap loan secured on all three properties for an additional 55 years, to preserve long-term affordability.

#### 4.1.1. Proposed Property Ownership Structure.

After the acquisition, CCDC Throughline LLC will be the ultimate owner of the Bayside improvements and land and improvements at Consorcia and Tower. The sole managing member of CCDC Throughline LLC is Chinatown Community Development Center, Inc. a California nonprofit public benefit corporation.

#### 4.2 Proposed Rehab Scope.

The scope of the rehab project will address the major needs listed in the Project's Need Assessments (PNAs), which include improvements to the buildings' structural integrity, accessibility, energy efficiencies, fire and life safety, and common areas. Unit improvements will also enhance the living conditions for Throughline residents, who are among the most vulnerable populations in San Francisco. The scope of work below remains the same to when the Project assumed LIHTC financing; with the caveat there's sufficient funds in the construction budget to cover the entire scope. When the rehab is complete in August 2023, the Sponsor will conduct PNAs for all three properties. From there, Chinatown CDC will know when the Project needs to be recapitalized for the next rehab project.

#### Bayside

- Accessibility Upgrades: to leasing office, mailboxes, the elevator, and laundry room, and directional signage to include braille
- Green features: installation of LED lights, solar thermal hot water system, or photo voltaic system, and smart controls on existing boilers
- Exterior Repairs: repair stucco, stair handrails and fencing, replace vinyl windows, replace damaged louver and downspouts, and structural support for solar thermal system
- Building Systems: fire and life safety upgrades, replacement of trash chute, installation of bathroom exhaust fans, and potentially installation of City Fiber
- Common Area & Office: replace community room cabinets, counters, door hardware, appliances, and fixtures to be ADA compliant, and trash room improvements
- Unit Improvements: fresh paint, replacement of flooring, kitchen cabinets, countertops, refrigerators, ADA-compliant ranges, bathroom sinks, vanities, and plumbing fixtures with low flow fixtures, refurbishment or replacement of bathtubs, and bathroom reconfiguration per Mayor's Office of Disability (MOD) requirements including grab bars in bathrooms for senior residents
- Pest control, lead and asbestos abatement if required

#### Consorcia

- o Accessibility Upgrades: to commercial business entrance
- Seismic retrofit
- Green features: installation of solar thermal, LED lights, water meter/submeter in commercial café, smart temperature controller for hot water tanks
- Exterior Repairs: of roof, structural support for solar thermal system
- Building Systems: fire and life safety upgrades, replacement of bathroom exhaust fans, corroded plumbing pipes, and potentially installation of City Fiber
- Common Area Repairs: replace flooring, paint ceilings and walls, and trash room improvements
- Unit repairs: fresh paint, ceiling fans, replacement of plumbing, sinks, bathtubs, fridges, kitchen counters and cabinets
- Lead and asbestos abatement if required

#### Tower

- o Accessibility Upgrades: to commercial business entrance
- Seismic retrofit
- Green features: installation LED lights, replacement of one boiler with new high efficiency condensing boiler.

- Exterior Upgrades: replacement of wood windows on upper levels with dual paned windows and waterproofing of basement
- o Building Systems: fire and life safety upgrades
- Communal kitchens, bathroom, and common area repairs: replacement of faucet and kitchen fixtures, bathroom exhaust fans, plumbing, door, and handrails.
- SRO Unit repairs: fresh paint, replacement of flooring, sinks, and plumbing
- Lead and asbestos abatement if required

MOHCD staff will monitor construction costs closely as existing conditions are further discovered throughout the predevelopment period. As a condition of the loan, Chinatown CDC will continue to work with the MOHCD Construction Representative in order to value engineer items, reduce allowances, resolve outstanding design elements as they relate to MOD/accessibility, allowances, exclusions, construction contingencies, cost breakdown/back-up, and financing assumptions to establish the Project's final Guaranteed Maximum Price (GMP).

Below is the percentage breakdown by building of the total hard cost in the development budget:

	Total	\$22,470,940
Tower	29%	\$6,651,398
Consorcia	39%	\$8,763,667
Bayside	31%	\$7,055,875

The Project's general contractor, BBI Construction, is carrying a 5% contingency and Chinatown CDC is carrying an 11.3% hard cost contingency—not MOHCD's 15% standard for rehabs. The Project is also not carrying a bid contingency and is scheduled to go out to bid this October 2021. Staff is concerned the Sponsor may encounter unforeseen conditions during exploratory demo/construction and will not have sufficient funds to make repairs. As a loan condition, the Sponsor must submit the final GMP contract prior to execution for MOHCD's review and approval. If the budgeted \$333K transfer tax is deemed not applicable to the acquisition, the Sponsor must reallocate those funds to increase the Project's 11.3% hard cost contingency to be closer to MOHCD's 15% standard for rehabs.

#### 4.3 Construction Supervisor/Construction Representative's Evaluation.

In June 2020, Chinatown CDC had revised the narrative scope of work for the three buildings and had confirmed at that time that the preliminary construction cost estimate provided by the General Contractor, BBI Construction, reflected those scope changes. Unfortunately, material and labor costs have escalated over the past fifteen months and BBI Construction will need to update their construction cost estimates. The Project will go out to bid with its permit set in October 2021, with bids due by the end of the year, and a GMP contract negotiated and signed by March 2022. If the updated construction costs are substantially higher, further review/value-engineering will be needed. The Project will have a 17-month construction period of April 2022 to August 2023.

Tower's ground floor and basement is occupied by Chinatown CDC's offices with residents at the upper stories. Consorcia has ground floor commercial tenants and upper floor residents. Chinatown CDC will sequence the scattered site renovation by starting work at Consorcia from April to August 2022, Tower from September 2022 to January 2023, and then Bayside from February to July 2023.

Once the construction cost estimates have been updated, MOHCD's construction representative will conduct a job site walk-through to verify the appropriateness of the revised scope of work for each building and whether other required work will be needed.

For the City's Mandatory Soft Story Program, both the Tower and the Consorcia had submitted building permit applications on September 14, 2018 and these seismic-related-only permits were approved and issued by DBI. Prior to the COVID-19 pandemic, DBI had previously established soft-story construction completion deadlines for all Tier IV buildings, like the Tower Hotel and Consorcia, of September 15, 2021. The issued DBI permits allow for a completion date of October 25, 2023 for the Tower Hotel and November 8, 2023 for Consorcia.

The Throughline buildings also submitted separate DBI renovation building permits in late September and October 2020 to renovate kitchens, bathrooms and upgrades to the exterior as well as building systems. DBI approved and issued a building permit for Bayside on August 17, 2021. Consorcia's renovation permit was issued on September 28, 2021. The Tower Hotel's renovation permit has a few outstanding plan-check comments/stations, with final review expected by mid-October.

#### 4.4 Commercial Space.

#### Space Description.

Throughline Apartments has four commercial spaces and a cellphone tower lease generating commercial income to the Project:

Location	Commercial Space	sf	sf Lease term		Monthly Rent / \$ sf
1204 Mason Consorcia Apartments	Gallery Café	1,335 sf	Lease expired 4/2020 – in negotiation due to the pandemic & pending rehab.	Gross Lease	\$3,000 / \$2.25sf
	Fashion Launderette (Laundromat)	760 sf	Month-to-month	Gross Lease	\$2,060 / \$2.71 sf
	Nicos Chinese Health Coalition (nonprofit office)	850 sf	Month-to-month	Gross Lease	\$1,300 / \$0.64 sf
	Cellphone Tower Lease	N/A	5-yr lease to extend automatically in 2021 w/ 3% increase	3 more 5-yr extensions	\$1,236
1525-1529 Grant Avenue Tower Hotel	Chinatown CDC Main Office (3 offices)	5,260 sf	Month-to-month	NNN	\$7,255 / \$3.94 sf

The four commercial tenants will be required to relocate during the renovation and will not be required to pay rent during construction. Chinatown CDC is working directly with commercial tenants at Consorcia on a relocation plan. At Tower, Chinatown CDC's Main Office has plans to relocate to other CCDC owned properties during construction.

The Project is dependent on commercial revenue, comprising 14% of the annual Project income. Chinatown CDC is assessing the Consorcia commercial lease structures for the rehabilitation, which must comply with MOHCD Commercial Underwriting Guidelines and approved by MOHCD.

#### • Commercial Leasing Plan.

The Sponsor's plan for leasing the 4 commercial spaces at Throughline Apartments is to maintain all the current tenants.

- 1) **Gallery Café (Consorcia)**: The tenant requested to exercise their lease option for another five years, commencing in May 2020. Per the terms of their lease, fair market value is no greater than \$4,200 (\$3.14sf) with 3.5% annually thereafter. The tenant paid \$3,000/month starting in May 2020.
- 2) **Fashion Launderette (Consorcia)**: The tenant is currently on a Month-to-Month (MTM) paid in full and has confirmed with OPC, the Project's relocation consultant, the desire to return to the property after the construction is complete. The Sponsor and tenant will mutually agree on concessions for temporary closure of business before construction starts.
- 3) NICOS Chinese Health Ćoalition (Consorcia): The tenant is currently on a MTM, paid in full. NICOS toured another Chinatown CDC property at 945 Clay and is interested in it as a temporary business location initially and potentially permanently expanding and maintaining two office locations, one at 937 Clay and the one at Consorcia Apts.

4) Chinatown CDC (Tower): Chinatown CDC is the only tenant at 1525 Grant Avenue. The commercial space will be significantly altered by the retrofit and the associated accessibility upgrades, which will subsequently lose 500 sf on the ground floor. Rent reduction will not be applied to the commercial tenant, Chinatown CDC, who intends to return to Tower, as its proximity to Chinatown makes it an important location for the organization. Relocation of Chinatown CDC's main office is scheduled to start July 2022 and return April 2023.

Chinatown CDC is assessing the commercial lease structure for the rehab, which must be in compliance with MOHCD Commercial Underwriting Guidelines and approved by MOHCD. Their leasing strategy advances racial equity goals by supporting community-serving commercial spaces that serve the Chinatown and Nob Hill neighborhood. As a loan condition, MOHCD Asset Management must review the commercial space leases prior to execution.

#### Commercial Operating Pro Forma.

The Project is dependent on the commercial revenue, comprising 14% of the annual Project income. \$178,260 of commercial revenue is expected to be generated in 2023, of which approximately half is from Chinatown CDC's leased office space for its administrative staff. Since commercial revenue is more certain, the Sponsor reduced the vacancy loss to 20%. The Sponsor confirmed commercial tenants will not pay rent during construction, which will not affect the PASS debt service payment in Year 1 of operations.

Currently, none of the leases at Consorcia have provisions for charging the commercial tenants pass through expense such as property tax and insurance. Once the commercial spaces are back online and the economy has recovered to an extent, Chinatown CDC will update the lease to include these provisions. The Sponsor estimates charging \$4,026 for property tax based on non-exempt charges on Consorcia's tax bill and \$4,611 in property insurance (calculated by psf cost), totaling \$8,637.

#### • Tenant Improvement (TI) Build Out.

Per MOHCD's Commercial Space Underwriting Guidelines the eligible uses of MOHCD funds for Community Serving Commercial Uses would apply to the 5,260 sf of nonprofit office spaces at 1525 Grant Avenue, Tower Hotel and at one of the 3 commercial spaces at Consorcia, where a small nonprofit office space of 850 sf is located. Chinatown CDC's current assumption is based on a warm shell plus cold shell finishes for the office to return the space "as is". Costs for tenant improvements are not include in the development budget-- any work beyond the warm shell will be covered by each commercial tenants' reserves.

As a loan condition, the Sponsor must submit a commercial leasing plan describing the proposed legal structure of the Project's commercial component, the Project's desired use of commercial cash flow, and the Sponsor's plan to fill commercial vacancies and loss of commercial revenue.

#### 4.5 Service Space.

Well utilized common spaces at Bayside and Tower provide wellness and educational programs led by partnership organizations that are paid through the operation budget. Consorcia does not have a common space area, so instead, Chinatown CDC's Resident Services team organizes outdoor outing opportunities and informs residents of available service programs.

Chinatown CDC's Resident Services team coordinates activities and facilitates programs held by partner organizations. See Section 8 - Supportive Services for the list of residential activities held at the Throughline Apartments.

#### 4.6 Communications Wiring and Internet Access.

MOHCD Communications Wiring Standards is under internal review to be released soon. Costs permitting, the Project scope of work includes potentially installing City Fiber at Consorcia and Tower.

The Sponsor will work with the MOHCD Construction Representative to determine the appropriate communications wiring scope that meets MOHCD's standards.

#### 4.7 Marketing, Occupancy, and Lease-Up

Bayside Section 8 PBRA units will be leased through Bayside's current waiting list. Units not subsidized by PBRAs at Consorcia and Tower are not currently leased through MOHCD's DAHLIA system, but through a waiting list. There are no vacancies at Consorcia and the 9 vacant SRO units at Tower have been kept vacant to reduce crowding in the SRO building during COVID-19. After completion of the renovation in 2023, the Sponsor will bring back all relocated residents from the 3 buildings and proceed with leasing up the 9 vacant SRO units at Tower through MOHCD's DAHLIA system.

As a loan condition, MOHCD will require future vacancies to be marketed to the general public and offered to qualified households through MOHCD's DAHLIA lottery system using the following preferences:

- 1) Certificate of Preference (COP) holders;
- 2) Displaced Tenant Preference Certificate holders (DTHP); and
- 3) Those who live or work in San Francisco.

The Sponsor must provide initial draft marketing plan within 8 months of anticipated TCO, prior to lease-up of the 9 vacant SRO units. The plan should outline Chinatown CDC's plan to lease up vacant units at the maximum allowed rent; and the affirmative steps they will take to market the Project to the City's preference program participants, including COP Holders and Displaced Tenants, as well as how the marketing is consistent with the Mayor's Racial Equity statement and promotion of positive outcomes for African American San Franciscans.

#### 4.8 Relocation.

The Project is estimating a 17-month construction schedule, with three phases of relocation. Residents will be required to relocate off-site for at least 5 to 6 months.

Chinatown CDC plans to continue working with a relocation consultant Overland, Pacific & Culter, LLC (OPC) for commercial relocation, and seek additional support from their in-house relocation specialists for residential relocation, Commercial Property Management consultant (Ventura Partners), and on-site Property Management staff that will comprise the Project's relocation team. Starting in October 2021 up till April 2022, the team will conduct resident interviews, assist residents in transferring their utility accounts, facilitate reasonable accommodations, and finalize the relocation plan, budget, and schedule, to ensure compliance with the Uniform Relocation Act (URA). Prior to closing, SFHA will need to approve the federally approved relocation plan.

There is \$1.93MM in the development budget for relocation, which includes \$1.28MM for residential relocation, \$457K for commercial relocation, and \$195K of relocation consultant fees. The preliminary relocation budget is based off Chinatown CDC's recent project requiring off-site relocation at the Hamlin Hotel. The budget considers the cost for security deposits, family and friend stipends, reasonable accommodation for grab bars (specifically for seniors at Bayside), and leasing market rate and vacant units within the Sponsor's portfolio.

#### Residential Relocation

Chinatown CDC will sequence the scattered site renovation by starting work and relocation at Consorcia from April to September 2022, then Tower from October 2022 to February 2023, and lastly Bayside from March to July 2023. The Sponsor's in house relocation team will begin interviews with residents on their relocation needs from October 2021 to April 2022. It is the Sponsor's intention to use the same 24 market-rate units (with a one-year lease) to relocate residents from all three buildings. Twenty four Consorcia residents will first be relocated, then the 24 Tower residents (since there are 9 vacancies at Tower), and last, the 31 Bayside seniors. For the additional 7 relocation units needed for Bayside seniors, the Sponsor will sign month-to-month leases.

#### Commercial Relocation

Relocation concessions and moving expenses are included in the development budget for all three

commercial tenants at Consorcia, along with temporary relocation for Chinatown CDC's main office at Tower. In the next few months, the Sponsor will negotiate with the three Consorcia commercial tenants on their expected return date (estimated early 2023) after the seismic renovation is complete. Ultimately, the commercials tenants will have two options for relocation – either temporary closure of their business or temporary off-site relocation. It is highly likely that the businesses will choose to temporarily close, and in that case, the Sponsor will negotiate and pay the business owner a payment that may address several components of a temporary closure such as business interruption or lost revenues, moving and storage expenditures, and reestablishment expense. The tenants will not owe rent during the period of temporary closure, which is assumed in the commercial proforma.

Although the Sponsor's plan is to have the commercial tenants continue to stay after the renovation, per the Uniform Relocation Assistance and Real Property Acquisition Act ("URA") and California Relocation Assistance Law and Guidelines, the tenants will be provided with a 90-day notice prior to relocation and will be provided with the options of Temporary Closure, Temporary Relocation, and Permanent Relocation with the advisory assistance.

As a loan condition, the Sponsor will provide a relocation plan, detailed budget, and schedule to MOHCD for review and approval. Chinatown CDC will also need to provide bi-weekly progress updates on SFHA's approval of the relocation plan.

#### 5. DEVELOPMENT TEAM

Development Team						
Consultant Type	e Name		Outstanding Procurement Issues			
Architect	Saida + Sullivan Design Partners	Y	N			
General Contractor	BBI Construction	N	N			
Owner's Rep/Construction Manager	TBD	TBD	TBD			
Financial Consultant	California Housing Partnership Corporation	N	N			
Energy Consultant	Peralta Energy	N	N			
MEP Consultant	EDesignC	N	N			
Waterproofing/Leak Study	Steelhead Engineers, Inc.	Υ	N			
Environmental (Bayside)	Rincon Consultants, Inc.	N	N			
Environmental (Consorcia & Tower)	ACC Environmental Consultants, Inc.	N	N			
Structural Engineer	SMW & Associates, Inc.	Y (needs recertification)	N			
PML Analysis Engineer	Simpson Gumpertz & Heger	N	N			
Permit Expediting	Jules Mancilla, Inc.	N	N			
Legal	Gubb & Barshay, LLP	N	N			
HUD Legal	Klein & Hornig, LLP	N	N			
ALTA Survey	Luk & Associates	Y	Υ			

#### 5.1. Procurement Plan.

As a City requirement, Chinatown CDC engaged Contract Management Division (CMD) in the Project's consultant procurement process. In June 2020, CMD established a 20% Local Business Enterprise (LBE) goal for the Project's design and engineering portion.

SSDP as the architect, is the main consultant with the SBE/LBE status, and their contract comprises over 20% of the overall design/engineering fee. SMW & Associates is certified as a Minority-Owned SF

LBE, but the certification has expired. As of September 2021, SMW & Associates is still awaiting a response from CMD on the firm's recertification.

Due to challenges with the Project's Construction Manager this past year, the Sponsor terminated the Construction Manager contract. In September 2021, Chinatown CDC received CMD approval to hire a new Construction Manager without issuing a Request for Qualifications, in preparation for the Sponsor's GMP negotiations and construction start next year.

**6. FINANCING PLAN** (See Attachment F for Cost Comparison of City Investment in Other Housing Developments; See Attachment G and H for Sources and Uses)

#### 6.1. Prior MOHCD/OCII Funding:

Since 1981, the City and County of San Francisco (CCSF) provided various loans and grants to the Throughline Apartments.

Consorcia (1981) was Chinatown Community Housing Corporation's (CCHC) (now known as Chinatown CDC) first affordable housing acquisition in March 1981. To finance the building's rehabilitation, the City loaned \$206,790 in funds to CCHC, at 6.0% simple interest for a 30-year term, and deferred repayment. This loan later was subordinated to the California Department of Housing & Community Development (HCD)'s Deferred Rehabilitation Program Loan (DRPL) of \$100,000 in July 1982 and the property's first mortgage lender. In April 1999, the City's loan was amended to include \$124,108 in accrued interest, totaling the outstanding principal loan balance to \$330,898. The loan matured on 11/17/2011, so no interest has accrued beyond this date.

Five years later in December 2004, CCSF made a second loan to Chinatown CDC in the amount of **\$101,423** in at 3.0% simple interest for a 55-year term, and residual receipts repayment. Chinatown CDC paid off HCD's \$100,000 DRPL loan in May 2018, moving the City's 1981 loan of \$330,898 and 2004 loan of \$101,423 to first and second-lien position. As of October 2021, the outstanding principal balance of the 2004 CDBG loan is \$10,625 with \$579 of accrued interest.

**Tower (1983)** was acquired by CCHC in August 1983. Through the San Francisco Community Housing Rehabilitation Program (CHRP), the City loaned \$340,000 in funds to finance the rehabilitation of the property in August 1983 at 6.0% simple interest for a 30-year term, and deferred repayment. The City loaned another \$22,709 in March 1984 and \$40,477 in March 1985, increasing the principal balance of the City's loan to \$403,186. To complete the rehab project in 1985, CCHC made a \$309,523 loan to the property and sits in second-lien position.

In April 1999, the original 1983 loan agreement and promissory note was amended to reflect the principal balance of \$403,186 and consolidated accrued interest of \$242,100, totaling the principal balance of CCSF's loan to **\$645,286**. The loan matured on 3/15/2005, so no interest has accrued beyond this date.

**Bayside (1989)** In September 1989, the City loaned **\$829,387** to Chinatown CDC to develop and construct Bayside at 10% simple interest for a 50-year term, and deferred repayment.

#### **Existing HUD Financing:**

In 1989, HUD loaned \$1,644,800 at 8.375% interest rate for a 40-year term and monthly mortgage payment of \$12,046 to Bayside Elderly Housing Corporation. The principal balance of \$987,209 will be paid off at construction closing through the LLC's purchase of the Project. HUD's deed of trust on the 202 mortgage will be reconveyed at closing.

**Throughline (2020)** In September 2020, MOHCD loaned \$800,000 (in Housing Trust Funds) at 3% interest rate for a 57-year term to the Sponsor as predevelopment loan funds. There is \$14,548.25 of accrued interest as of 10/15/21. The principal and accrued interest will be assigned from Throughline, L.P. to CCDC Throughline, LLC and rolled into MOHCD's final gap loan to the Project.

#### MOHCD's existing debt as of October 15, 2021, to the Project are as follows:

Property	Loan Type / Program	Loan Date	Loan Amount	Interest Rate	Maturity Date	Repayment Terms	Outstanding Principal Balance (A)	Accrued Interest as of 10/15/21 (B)	(Total of A+B)
Consorcia	CDBG*	11/16/1981	\$330,898	6.00%	11/17/2011	Deferred payment	\$330,898.00	\$402,978.61	\$733,876.61
Tower	CDBG- CHRP*	8/15/1983	\$645,286	6.00%	3/15/2005	Deferred payment	\$645,286.00	\$392,871.63	\$1,038,157.63
Bayside	CDBG Acquisition	9/25/1989	\$829,387	10.00%	9/25/1939	Deferred payment	\$829,387.00	\$2,697,350.83	\$3,526,737.83
Consorcia	CDBG	12/9/2004	\$101,423	3.00%	12/9/2054	Residual Receipts	\$10,625.33	\$579.08	\$11,204.41
Throughline	HTF	9/11/2020	\$800,000	3.00%	9/11/2077	Residual Receipts	\$800,000.00	\$14,548.25	\$814,548.25
Total			\$2,706,994				\$2,616,196.33	\$3,508,328.40	\$6,124,524.73

<sup>\*</sup>The 1981 CDBG loan for Consorcia and the 1983 CDBG loan for Tower have matured. No interest accrued beyond the maturity dates.

Before the acquisition, MOHCD will forgive \$2,398,821.37 (as part of this request) in accrued interest on MOHCD's 1989 Bayside loan in order to reduce the sales price; and allow MOHCD's acquisition loan to provide at least \$13,519,791 in seller proceeds to finance the rehab.

MOHCD's total existing debt (total outstanding principal balance and accrued interest to close) will not be repaid at construction closing and will be consolidated into a single subordinate loan, including the new \$14.84MM gap loan and PASS loan contemplated in this request. MOHCD's loan will be restructured and conform to an extended loan term of 55 years. See Section 6.4.1. Permanent Sources Evaluation Narrative for more details.

#### 6.2. <u>Disbursement Status.</u>

In June 2020, Loan Committee approved the \$800,000 predevelopment loan to Throughline, L.P. Loan Committee approved the Project to incur costs dating back to January 1, 2019, so long as these costs are deemed acceptable and correspond to predevelopment budget. As of Draw #6 (approved August 2021), \$643,568 has been drawn with \$156,432 remaining.

As part of the acquisition, MOHCD's \$800K predevelopment loan will be assigned to the ultimate borrower of this loan request – CCDC Throughline, LLC, and included in the final MOHCD gap loan amount.

6.3. <u>Fulfillment of Loan Conditions.</u> Below is the status of Loan Conditions since this Project was last at Loan Committee on June 19, 2020 for the Project's preliminary gap and PASS financing:

#### By September 15, 2020:

- Sponsor will assess ways to improve the Project's CDLAC self-score to ensure a competitive application.
  - Status: Complete.
- Sponsor to provide an alternative funding schedule, in the event the Project does not receive a CDLAC/TCAC award in December 2020.
  - Status: Complete. Sponsor applied for federal appropriation funds.
- Sponsor will secure an extension from DBI on performing the seismic retrofit at Consorcia Apartments and Tower Hotel.
  - Status: Complete.
- Sponsor to provide a community outreach plan for the period of January 2019 through construction completion. The plan should outline COVID-19 related health measures to conduct community outreach, identify key community stakeholders, description of the relocation team's community and resident relocation outreach strategy, and overall outreach timeline.
  - <u>Status</u>: **In Process.** This will be a condition upon MOHCD's execution of the loan documents. See Section 9.2 Recommended Loan Conditions.

#### Prior to Gap Loan Request:

- Sponsor will work with MOHCD construction team to refine rehabilitation scope as the predevelopment period progresses.
  - <u>Status</u>: **In process**. This will be a condition upon MOHCD's execution of the loan documents. See Section 9.2 Recommended Loan Conditions.
- Sponsor to submit a relocation plan including COVID-19 related measures, schedule and budget for MOHCD review and approval.
  - <u>Status</u>: **In Process.** This will be a condition upon MOHCD's execution of the loan documents. See Section 9.2 Recommended Loan Conditions.
- Sponsor to submit a commercial leasing plan describing the proposed legal structure of the Project's commercial component, the Project's desired use of commercial cash flow, and the Sponsor's plan to fill commercial vacancies and loss of commercial revenue due to the COVID-19 small business impacts.
  - <u>Status</u>: **In Process.** This will be a condition upon MOHCD's execution of the loan documents. See Section 9.2 Recommended Loan Conditions.
- Sponsor must provide MOHCD financial analysis with more conservative underwriting assumptions, without increasing MOHCD's maximum gap commitment.
  - <u>Status</u>: **N/A.** The Project is not pursuing tax-credit and bond financing, so tax-credit underwriting standards are not applicable to the Project.
- Sponsor must provide the equity investor Request for Proposal (RFP) for MOHCD review and approval before finalizing and releasing the RFP.
  - Status: N/A. The Project is not pursuing tax-credit and bond financing.
- Sponsor must provide all lender and investor RFP responses prior to selections for MOHCD review and approval.
  - Status: N/A. The Project is not pursuing tax-credit and bond financing.
- Sponsor must notify MOHCD of the developer's lender and investor selection for MOHCD review and approval.
  - Status: **N/A.** The Project is not pursuing tax-credit and bond financing.
- Sponsor must provide true debt test.
  - Status: **N/A.** The Project is not pursuing tax-credit and bond financing.
- Sponsor must provide raw financial data from the developer or financial consultant prior to the selected lender and investors for MOHCD review and approval.
  - Status: N/A. The Project is not pursuing tax-credit and bond financing.

#### Prior to Closing:

- Sponsor must provide MOHCD the opportunity to comment on HUD and SFHA documents.
  - <u>Status</u>: In Process. Option to Lease Agreement with SFHA is in place, but this condition will be remain. See Section 9.2 Recommended Loan Conditions.
- Sponsor must provide MOHCD the opportunity to comment on the final commercial leases with the LLC.
  - <u>Status</u>: In Process. This will be a condition upon MOHCD's execution of the loan documents. See Section 9.2 Recommended Loan Conditions.
- Sponsor must obtain a TCAC waiver to reduce the 10% mobility requirement to 5% per building.
  - Status: N/A. The Project is not pursuing tax-credit and bond financing.
- Sponsor must apply to AHP in March 2021 and again in March 2022 if initial application is unsuccessful.
  - <u>Status</u>: **In Process.** This will be a condition upon MOHCD's execution of the loan documents. See Section 9.2 Recommended Loan Conditions.

#### Post-closing:

- Sponsor to provide marketing plan and budget to MOHCD 6 months prior to lease-up of newly vacant units.
  - Status: In Process. This will stay as a post-closing condition. See Section 9.2

Recommended Loan Conditions.

- Sponsor must continue to apply tiered rent increases to the Project without harming over-burdened tenants.
  - <u>Status</u>: **In Process.** This will stay as a post-closing condition. See Section 9.2 Recommended Loan Conditions.

#### 6.4. Permanent Financing

#### **HUD's Debt Service Requirement**

In November 2019 the Sponsor requested HUD's pre-approval to pay off the HUD 202 mortgage and the scattered site financing structure. Bayside's annual debt service at the time was \$144,552 (\$4,663/unit). As a condition to the new mortgage under Throughline Apartments, HUD required the Sponsor to reduce per unit debt service below the current \$4,663/unit. The \$8.49MM PASS mortgage contemplated in this request reflects an annual per unit debt service of \$3,658-- \$1,005 less than \$4,663. This requirement consequently reduces the permanent mortgage the Sponsor can borrow by approximately \$450K.

#### 6.4.1. Permanent Sources Evaluation Narrative:

The Borrower proposes to use the following sources to permanently finance the Project.

1) MOHCD - PASS Permanent Loan (\$8,031,555) – The Project estimates a permanent mortgage of \$8,499,000 or \$96,580/unit, at a blended interest rate of 2.742%, for a 40-year term. The source is MOHCD's Preservation and Seismic Safety Loan Program ("PASS"), a taxable general obligation bond funded program that provides senior loans for the acquisition, improvement, and rehabilitation of at-risk multifamily buildings. The Project's PASS loan (2020 Series C) will be fully secured by a first-lien position against the fee interest on all three properties and any improvements financed with PASS Loan proceeds. Below is the breakdown of the PASS loan amount.

Description	Amount	Term
PASS - Market Rate Loan	\$5,175,891	40 yrs. @ 3.87289%%
PASS - Below Market Rate Loan	\$2,855,664	40 yrs. @ 0.95763%
PASS - Deferred Loan	\$467,445	40 yrs. @ 0.95763%
Total	\$8,499,000	40 years @ 2.742% blended

The principal and interest on the PASS loan will be charged at closing and funds will be drawn down during construction. Operating income from the Project's cash flow during construction will repay both principal and interest during construction – therefore the Project's permanent sources and uses does not include cost for construction loan interest.

- 2) PASS Deferred Loan (\$467,445) The \$467,445 PASS Deferred Loan will require a balloon payment at the 40-year maturity date and serves as a source to the Project.
- 3) <u>Accrued Deferred Interest on PASS Deferred Loan (\$317)</u> Of the \$467,445 PASS Deferred Loan, \$318 of deferred interest accrued and serves as a source and a use to the Project.
- 4) MOHCD-CDBG-HTF Gap Loan (\$13,519,791) MOHCD will loan \$14,840,000 to the LLC to acquire the Throughline Apartments to pay off Bayside's HUD 202 mortgage of \$987,209 and \$333,000 in transfer taxes. The remaining difference of \$13,519,791 will be seller grant funds to the LLC to finance the rehab.

MOHCD's \$14.84MM gap loan contemplated in this request will be a 3.0% interest rate with a 55-year term, with residual receipts repayment. Included in this amount is MOHCD's \$800K predevelopment funds loaned to the Project, with \$21,524 of accrued

interest (to close on 3/15/22) that will be restructured as part of MOHCD's final gap loan.

In effort to reduce MOHCD's gap loan, Chinatown CDC will apply for the Federal Home Loan Bank of San Francisco (FHLB-SF) Affordable Housing Program (AHP) for \$880,000 in March 2022. The Sponsor did not apply for AHP in 2021 because the Project was still determining a finance plan without tax-credits and bonds. Awarded projects in the 2020 AHP round, received a minimum score of 72.68 points. The Project may be competitive with a self-score of 76.65 points. This is based on the deep affordability and timing to submit the application to maximize project readiness points. As a loan condition, Chinatown CDC will apply for AHP financing in 2022 and if not awarded, will apply again during construction in 2023.

# 5) MOHCD-CHRP Loan/MOHCD-CDBG Loan/MOHCD-Site Acquisition Loan (\$2,946,077) – Before the acquisition, MOHCD will forgive \$2,398,821.37 (as part of this request) in accrued interest on MOHCD's 1989 Bayside loan in order to reduce the sales price; and allow MOHCD's acquisition loan to provide at least \$13,519,791 in seller proceeds to finance the rehab.

See table below for the amount of MOHCD's existing loans that will be forgiven prior to acquisition and the remaining debt to be consolidated into one loan (along with the new gap financing) for a 55-year term. The interest rate will be lowered to the applicable federal rate (AFR) of currently 1.73%.

Property	Loan Type / Program	Original Loan Amount	Outstanding Principal Balance (A)	Interest Rate	Repayment Terms	Accrued Interest to Close 3/15/22 (B)	Debt Forgiveness Prior to Acquisition (C)	Total of A+B+C
Consorcia	1981 CDBG*	\$330,898.00	\$330,898.00	6.00%	Deferred payment	\$402,978.61	\$0.00	\$733,876.61
Tower	1983 CDBG CHRP*	\$645,286.00	\$645,286.00	6.00%	Deferred payment	\$392,871.63	\$0.00	\$1,038,157.63
Bayside	1989 CDBG Acquisition	\$829,387.00	\$829,387.00	10.00%	Deferred payment	\$2,732,139.01	\$2,398,821.37	\$1,162,704.64
Consorcia	2004 CDBG	\$101,423.00	\$10,625.33	6.00%	Residual Receipts	\$712.78	\$0.00	\$11,338.12
Total		\$1,906,994.00	\$1,816,196.33			\$3,528,702.03	\$2,398,821.37	\$2,946,077.00

<sup>\*</sup>The 1981 CDBG loan for Consorcia and the 1983 CDBG loan for Tower have matured. No interest accrued beyond the maturity dates.

MOHCD's total loan to the Project at closing will be broken down by the following:

Amount	Source	Term
\$5,175,891	PASS - Market Rate Loan	40 yrs. @ 3.87289%%
\$2,855,664	PASS - Below Market Rate Loan	40 yrs. @ 0.95763%
\$467,445	PASS - Deferred Loan	40 yrs. @ 0.95763%
	MOHCD CDBG-HTF Acquisition	
\$14,840,000	Loan	55 yrs. @ 3% / Res Rec
\$733,876	1981 CDBG	55 yrs. @ AFR / Res Rec
\$1,038,157	1983 CDBG CHRP	55 yrs. @ AFR / Res Rec
\$1,162,704	1989 CDBG Acquisition	55 yrs. @ AFR / Res Rec
\$11,338	2004 CDBG	55 yrs. @ AFR / Res Rec
	Total Amount in MOHCD Loan	
\$26,285,077	Agreement	

- 6) Chinatown CDC 1985 Tower Loan (\$309,523) Chinatown CDC's 1985 loan to Tower of \$309,523 will serve as a source and use to the Project. At construction closing, the loan will be extended another 55 years at AFR (currently 1.73%).
- 7) Federal Appropriations Grant (\$2,500,000) In January 2022 federal appropriation funds are expected to be available to Chinatown CDC to rehab the Tower Hotel through Nancy Pelosi's Office <a href="https://pelosi.house.gov/community-projects-funding">https://pelosi.house.gov/community-projects-funding</a>. The funds, when approved, will be come as a HUD-Economic Development Initiative Grant directly to Chinatown CDC; and drawn down by the end of December 2022 as a grant.
- 8) GP Capital Bayside Project Reserves (\$2,723,968) The Project's existing reserves will serve as a source to the Project. In March 2020, HUD approved Chinatown CDC to use Bayside's replacement reserves and residual receipts reserve, totaling approximately \$2.7MM to pay solely for the rehab work at Bayside.
- 9) GP Capital Hamlin Hotel Funds (\$600,000) In 2019, there were \$600,000 in excess rent proceeds from the new Section 8 subsidies the Sponsor received from the transfer of the Hamlin Hotel to the RAD program (RAD 2.0). MOHCD will require the Sponsor to use these funds as a source to the Project.
- 10) GP Capital Project Reserves for Predev Expenses prior to 12/31/2019 (\$125,391) Before January 1, 2020, the Sponsor used existing replacement reserves to pay for early predevelopment costs like architectural design fees for the seismic retrofit and taxcredit and HUD counsel for feasibility analysis.

Chinatown CDC will draw down funds in the following order:

- 1) MOHCD's CDBG-HTF Loan for acquisition
- 2) Chinatown CDC and Bayside Grants to the LLC (seller grant)
- 3) Federal Appropriations Grant Tower Hotel
- 4) MOHCD PASS Loan
- 5) GP Capital Bayside Project Reserves
- 6) GP Capital Hamlin Hotel Funds

# 6.4.2. <u>CDLAC Tax-Exempt Bond Application:</u> N/A.

#### 6.4.3. Commercial Space Sources and Uses Narrative

The Sponsor is unable to provide a separate commercial space sources and uses because the renovation cost for the commercial space overlaps with the soft story retrofit. The development budget includes repairs for a warm shell plus cold shell finishes for the office; any work beyond that would be covered by each organization's reserves. Tenant improvement costs are not included in the development budget.

#### 6.4.4. Permanent Uses Evaluation:

Development Budget				
Underwriting Standard	Meets Standard? (Y/N)	Notes		
Hard Cost per unit is within standards	Y	\$352,063/unit		
Construction Hard Cost Contingency is at least 5% (new construction) or 15% (rehab)	N	Hard Cost Contingency is 11.3%, lower than MOHCD's 15% standard for rehabs.		

		The Sponsor is requesting a waiver on the Project's hard cost contingency; and will submit the final GMP contract prior to execution for MOHCD's review. If the \$333K in transfer tax is deemed not applicable to the acquisition, the Sponsor must reallocate those funds to hard cost contingency to cover any cost overruns.
Architecture and Engineering Fees are within standards	Y	Total Architectural & Design fees is \$895,000, which is within underwriting guidelines
Construction Management Fees are within standards	Y	\$90,000 total for a 12-month predevelopment and 17-month construction period.
Developer Fee is within standards, see also disbursement chart below	N	Total Dev Fee is \$500,000. See Section 6.4.5 below for waiver request.
Consultant and legal fees are reasonable	Y	\$105,000 for consultants and \$65,000 for legal fees is reasonable.
Entitlement fees are accurately estimated	Y	\$220,000 for entitlement / permit fees is accurate for this size project.
Construction Loan interest is appropriately sized	Y	\$0 in construction loan interest, as net operating income from cash flow during construction will pay the principal and interest for the PASS loan.
Soft Cost Contingency is 10% per standards	N	Soft Cost Contingency is 2.2%. Relocation line item includes its own contingency.
		Chinatown CDC is requesting a waiver on its soft cost contingency; and will apply for AHP financing in 2022 and if not awarded, will apply again during construction in 2023 to reduce MOHCD's gap loan and cover any cost overruns.
Capitalized Operating Reserves are a minimum of 3 months	Y	Capitalized Operating Reserve is \$299,950 equals to 3 months.
Capitalized Replacement Reserves are a minimum of \$1,000 per unit (Rehab only)	Y	\$88,000 or \$1,000/unit for 88 units.

### 6.4.5. <u>Developer Fee Evaluation</u>:

Per MOHCD's Policy on Development Fees For Non-Tax Credit Projects, the maximum allowable developer fee (the "Maximum Fee") for projects in which all units are newly affordable units shall not exceed the lesser of one-half of the maximum developer fee that would be allowed by the California Tax Credit Allocation Committee (CTCAC) for the project if it were financed with 9% Low Income Housing Tax Credits as may be modified by the CTCAC (max. \$2.2MM cash-out) or 7.5% of the total development costs (approx. 2MM), regardless of the source of the fee. Maximum Fee is \$1.1MM.

The maximum allowable developer fee for re-capitalizing existing affordable housing projects shall not exceed 25% of the Maximum fee (\$275k), with no at-risk fee allowed unless newly affordable units are being added to the existing affordable building. Since the Throughline Apartments is technically three rehab projects under one financing structure, MOHCD staff recommends waiving this policy and allow the Sponsor to collect \$500K in developer fee.

Total Developer Fee:	\$500,000	
Project Management Fee Paid to Date:	\$75,000	
Amount of Remaining Project Management Fee:	\$425,000	
Amount of Fee at Risk (the "At Risk Fee"):	\$0	
Amount of Commercial Space Developer Fee (the "Commercial Fee"):	\$0	
Amount of Fee Deferred (the "Deferred Fee"):	\$0	
Amount of General Partner Equity Contribution (the "GP Equity"):	\$0	
Milestones for Disbursement of that portion of Developer Fee remaining and payable for Project Management	Amount Paid at Milestone	Percentage Project Management Fee
Predevelopment Loan Closing (Paid)	\$75,000	15%
Construction close	\$0	0%
Permanent Conversion	\$0	0%
Milestones for Disbursement of that portion of Developer Fee defined as At Risk Fee		Percentage At Risk Fee
100% lease up and draft cost certification	\$0	0%
Permanent conversion	\$425,000	85%
Project close-out	\$0	0%
Milestones for Disbursement of that portion of Developer Fee defined as Commercial Fee	\$0	0%

#### 7. PROJECT OPERATIONS (See Attachment I and J for Operating Budget and Proforma)

#### 7.1 Annual Operating Budget.

Chinatown CDC's operating budget is based off 2021 actuals and mostly compliant with MOHCD policies, except for the Project's vacancy assumptions. The current operating expense ("OpEx") breakdown shows the Project's OpEx per unit per annum ("PUPA"), ranging from \$8K-\$10K – significantly lower than comparable projects with escalated OpEx PUPA for year 2023, which range from \$12.5K - \$14.5K. The Sponsor is seeking a waiver on the Project's PUPA in order to leverage as much debt permitted by HUD to finance Project repairs.

Building	Percentage Breakdown	Total OpEx	PUPA
Bayside	38.00%	\$309,952	\$9,998
Consorcia	29%	\$236,542	\$9,856
Tower	33.00%	\$269,168	\$8,157
	Total Operating Expenses	\$815,662	

#### **Residential & Commercial Vacancy Assumptions**

Both Bayside & Consorcia have been fully occupied and rarely see any vacancies, unless when someone passes away. For Tower, the Sponsor has kept the 9 out of 33 units vacant in preparation for the major rehab and to prevent crowding during the COVID-19 pandemic in 2020 and 2021. After

completion of renovation in 2023, the Sponsor will lease the 9 vacant units through MOHCD's DAHLIA system.

The commercial operating proforma assumes the blended 20% vacancy rate in lieu of the industry standard of 50% vacancy rate. Since Chinatown CDC's Main Office is the major source of commercial revenue to the Project, the Sponsor is confident in the steady income source.

#### 7.2 Annual Operating Expenses Evaluation.

Operating Proforma				
Underwriting Standard	Meets Standard? (Y/N)	Notes		
Debt Service Coverage Ratio is minimum 1.1:1 in Year 1 and stays above 1:1 through Year 17	Y	DSCR is 1.272 at Year 1 and 1.144 at Year 17.		
Vacancy meets TCAC Standards	Υ	Vacancy is 5%		
Annual Income Growth is increased at 2.5% per year or 1% for LOSP tenant rents	N	Income escalation factor is 2.0%. Escalation assumptions are consistent with Project's CHPC proforma.		
Annual Operating Expenses are increased at 3.5% per year	N	Expenses escalation factor is 3.0% Escalation assumptions are consistent with Project's CHPC proforma.		
Base year operating expenses per unit are reasonable per comparables	N	Total Operating Expenses are \$9,269 PUPA, including services and replacement reserve payments. See previous Section 7.1.		
Property Management Fee is at allowable HUD Maximum	Υ	Total Property Management Fee is \$72,405 (or \$832 PUPA) + \$7,446 Commercial Management fee, totals \$79,851 (or \$918 PUPA).		
Property Management staffing level is reasonable per comparables	Υ	See above staffing chart, which includes a total of 3.0 FTE staff.		
Asset Management (AM) and Partnership Management (PM) Fees meet standards	Υ	Reflects a 2023 operating start with an annual AM Fee of \$22,670/yr. and no PM Fee collected since the Project is a non-tax credit project.		
Replacement Reserve Deposits meet or exceed TCAC minimum standards	Υ	Replacement Reserves are \$52,600 or \$600 PUPA for 88 units.		
Limited Partnership Asset Management Fee (LP AMF) meets standards	N/A	Project is a non-tax credit project.		

#### 7.3 Staffing Summary.

The operating budget for all 3 sites includes a staffing plan as follows:

Title	FTE allocated to Project	Exp allocated to Project
Office Salaries		
Assistant Property Manager	1.0	\$42,715
Subtotal	1.0	\$42,715
Manager Salaries		
Property Manager	1.0	\$61,250
Subtotal	1.0	\$61,250
Maintenance		
Technician	1.0	\$65,000
Subtotal	1.0	\$65,000
Total FTEs and Expenses	3.0	\$168,965

#### 7.4 Capital Needs Assessment & Replacement Reserve Analysis.

The development budget includes \$299,933 in capitalized operating reserves for 3 months and \$88,000 (\$1,000/unit) in capitalized replacement reserves—both of which meet MOHCD's Underwriting Guidelines. An annual replacement reserve deposit of \$52,800 or \$600 PUPA is included in the operating budget.

#### 7.5 Income Restrictions for All Sources.

#### **Current Income Restrictions**

The Project serves 88 households including three unrestricted manager units. Tower Hotel includes a mix of SROs restricted to 80% to 140% AMI (per the low- and moderate-income definitions under the CDBG program¹). Consorcia Apartments is comprised of studios and one-bedrooms to accommodate individuals, couples, and families, restricted at 80% HUD AMI. Bayside Elderly Housing has 30 studios restricted to 50% HUD AMI for seniors receiving Project Based Rental Assistance with Section 8. Existing MOHCD-CDBG loans on the Projects reflect the maximum income restrictions in the table.

Property	Unit Type	Current Number of Units	Avg Sq. Ft	Avg Current Rent	Max. % AMI	Rent or Operating Subsidies
Tower	SRO	32	115	\$398	80% to 140%	
Bayside	studio	30	375	\$891	80%	PBRA
Consorcia	studio	17	375	\$428	80%	
Consorcia	1BR	6	500	\$553	80%	
Bayside	Studio	1	500	\$0	Manager's Unit	
Consorcia	1BR	1	500	\$0	Manager's Unit	
	Total Units	87				

¹https://www.hud.gov/program\_offices/comm\_planning/communitydevelopment/rulesandregs/memoranda/lmidef84

#### **Consorcia Income Restrictions**

In the 2018 Annual Monitoring Report (AMR), the Sponsor stated there is now a large discrepancy between current rents and maximum allowed rents. Rents had been set at the State of California, Housing & Community Development's (HCD) required limit of 40% TCAC AMI. Chinatown CDC paid off the HCD loan in 2018 and the rent restrictions sunset. The maximum rent now goes to the next most restricted level as required by the MOHCD regulatory agreement which sets rents at 30% of 80% AMI. The average rent is at 23% AMI.

Chinatown CDC plans to increase revenue at the Consorcia by charging the maximum allowed rents to incoming tenants. However, there is very little turnover at the Consorcia. The last time a unit was vacated was in 2015 and currently, there are no vacancies. Chinatown CDC will use tiered rent increases to move the building toward the correct levels without harming already over-burdened tenants.

#### **Tower Income Restrictions**

Similar to Consorcia, there is a large discrepancy between charged rents and maximum allowed rents at Tower. The current average rent at Tower is at 13% AMI. The 1983 CHRP-CDBG loan to Tower, Section 8.15 states, "51% of the units [are] to be restricted to HUD low-income (18 units at 80% AMI) and the remaining units [are] to be moderate-income (15 units up to 140% AMI)." This is per the low-and moderate-income definitions under the CDBG program.<sup>2</sup>

As a loan condition, Chinatown CDC will continue to apply tiered rent increases to the Project without harming existing over-burdened tenants and will require a marketing plan outlining the Sponsor's plan to lease up vacant units at the maximum allowed rents.

#### **Bayside Section 8 PBRA Contract Rents**

Bayside's Section 8 PBRA contract is directly with HUD and administered through the California Affordable Housing Initiatives, Inc. (CAHI). In order to increase contract rents, the Sponsor needs HUD's approval of a Rent Comparability Study (RCS) as part of their renewal of HUD's Mark-up-to-Market Program HAP under Option 1B for at least a 20-year term. In November 2020, HUD issued a third party RCS, which showed Bayside's HUD Section 8 subsidies \$500/unit/month less than the \$2,731/unit/month contract rent in June 2020 at \$2,231/unit/month. The Sponsor submitted a "directive waiver" request per HUD Section 8 renewal guide to postpone the use of new RCS for 3 years until the local economy is able to recover from the effects of the COVID-19 pandemic. HUD denied the request in February 2021. After further discussions with HUD's regional office and headquarters, HUD allowed the Sponsor to request a new RCS within the 5-year period, when the market is expected to improve. Chinatown CDC will need to submit a new RCS prior to closing or do the Operating Cost Adjustment Factor (OCAF) 120 days prior to the Housing Assistance Payments (HAP) contract date of 12/6/2021.

The Sponsor has consulted with an appraiser regarding the current market rent to submit an updated RSC to HUD before closing. The proforma assumes HUD will approve higher contract rents from \$2,231/unit/month to \$2,400/unit/month from an updated RCS. There is significant financial risk to the Project's financing should HUD deny the Sponsor's RCS before closing. This will consequently force the Sponsor to use lower contract rents (from November 2020) to leverage a smaller mortgage-creating a larger financing gap in the Project.

#### Required HUD Approvals

- Approval of the repayment of the existing HUD 202 loan (approved on 3/5/20)
- New Use Agreement as condition of prepaying the HUD 202 (approved on 3/5/20)
- o Renewal of Mark-up-to-Market Program HAP under Option 1B for at least a 20-year term
- o Approval of the Rent Comparability Study required for the Market-up to Market renewal application
- Approval to assign the HAP contract to the LLC
- Approval of the LLC executing the Purchase Agreement to acquire the Throughline Apartments

 Approval of the LLC to enter into the 20-year Housing Assistance Payments Contract (HAP contract). For HUD to approve the renewal and assign the HAP contract to the LLC, Chinatown CDC will need to submit a rent comparability study to HUD.

As a loan condition, Chinatown CDC will provide MOHCD the opportunity to review all HUD documents prior to execution.

#### 7.6 MOHCD Restrictions.

#### **Proposed MOHCD Income Restrictions**

MOHCD staff propose updating the income restrictions as reflected in MOHCD's September 2020 predevelopment loan and approved by MOHCD asset management.

Unit Number	No. of Units	Unit Size	Maximum Income Level
Bayside 102, 103, 104, 105, 106, 107, 108, 109, 110, 201, 202, 203, 204, 205, 206, 207, 208, 209, 210, 211, 301, 302, 303, 304, 305, 306, 307, 308, 309, 310	30	Studio	30% of Median Income
Tower 2, 3, 5, 6, 7, 8, 9, 10, 11, 12, 14, 15, 16, 17, 18, 19, 20, 21, 22, 23, 24, 25, 26, 27, 28, 29, 30, 31, 32, 33, 34, 35	32	SRO	50% of Median Income
Consorcia 1, 3, 4, 5, 6, 9, 11, 12, 14, 15, 16, 18, 19, 21, 22, 24, 25	17	Studio	60% of Median Income
Consorcia 2, 8, 10, 17, 20, 26	6	1BR	60% of Median Income
Bayside - Manager's Unit	1	Studio	N/A
Consorcia – Manager's Unit	1	1BR	N/A
Tower – Manager's Unit	1	SRO	N/A
	88		

Property	No. of Units	Maximum Income Level
Bayside	30	30% of Median Income
Tower	32	50% of Median Income
Consorcia	23	60% of Median Income
Manager's Units	3	N/A
	88	

#### 8. SUPPORT SERVICES

#### 8.1. Services Plan.

Chinatown CDC has developed its resident services program specifically to address resident health and wellness and the needs of immigrants, such as translation and interpretation. This includes assisting residents navigate paperwork and access to public benefits, and providing information on and referrals to local resources. In addition, the team works to build resident leadership by providing opportunities for residents to plan and implement community programs for residents and participate in advocacy efforts, including the ability preserve affordable housing.

Chinatown CDC's Resident Services team spends 25 hours a week (0.60 FTE) coordinating and facilitating the residential programs and activities at the Throughline Apartments. Services may include:

- Social activities: bingo, arts and crafts, annual summer field trips, cultural, and holiday celebrations.
- Education activities: residents' rights and responsibilities, independent living, home safety, disaster preparedness, financial management, health and wellness, greening (recycling, composting, water conservation, and energy conservation), voter education, resident relationships, cultural

competency, stress talk, and on-going inter-generational programming with Chinatown youth through Adopt A Senior Building program. Case management, information and referrals, benefits assistance and advocacy, money management, financial literacy and counseling.

- Resident meetings with site staff to share/discuss concerns and receive updates on management operations.
- Health and wellness activities: annual health fairs, health workshops, home delivery groceries, and the food bank.

Staff assigned to Throughline residents coordinate with various partner organizations like the Chinatown YMCA, San Francisco State University's School of Nursing, San Francisco Friends Who Care, Self-Help for the Elderly, On Lok Lifeways, San Francisco Marin Food Bank, and Glide to provide services listed above.

#### 8.2. Services Budget.

The Project's operating budget includes a total \$38,000 for supportive services-- \$30,000 of which is for staff time (0.60 FTE) and \$8,000 for residential activities. Chinatown CDC services staff is able to provide more services to residents beyond what is paid through the operating budget with the help and collaboration of partner organizations.

#### 9. STAFF RECOMMENDATIONS

#### 9.1. Proposed Loan/Grant Terms

Financial Description of Proposed Gap Loan (CDBG-HTF Acquisition)		
Loan Amount:	\$14,840,000	
Loan Term:	Up to 55 years	
Loan Maturity Date:	2077	
Loan Repayment Type:	Residual Receipts	
Loan Interest Rate:	3%	
Date Loan Committee approves prior expenses can be paid:	January 1, 2019	

Financial Description of Preservation and Seismic Safety (PASS) Loan				
Loan Amount:	\$8,499,000			
Loan Term:	40 years			
Loan Maturity Date:	2062			
Loan Repayment Type:	Monthly payments on the Market Rate and Below Market Rate portions of the PASS loan. Payment on portion of Deferred Loan due at maturity.			
Loan Interest Rate:	2.742% blended, compounding monthly			
Date Loan Committee approves prior expenses can be paid:	October 15, 2021			

#### 9.2. Recommended Loan Conditions

Prior to Closing:

 Sponsor will work with MOHCD construction team to refine rehabilitation scope prior to executing the GMP.

- Sponsor to submit the final GMP contract prior to execution for MOHCD's review and approval.
- Sponsor must provide an updated appraisal prior to closing.
- Sponsor must forgive a portion of the existing \$309,523 CCDC loan at Tower Hotel should the final appraisal sales price decrease to ensure sufficient seller grant funds for the Project.
- Sponsor must allow MOHCD's review and approval of each grant disbursement request made by Chinatown CDC and Bayside Elderly Housing Corporation to the LLC for the Project.
- Sponsor to provide a community outreach plan for the period of January 2019 through construction completion. The plan should identify key community stakeholders, description of the relocation team's community and resident relocation outreach strategy, and overall outreach timeline.
- Sponsor to submit a relocation plan, schedule, and budget for MOHCD review and approval.
- Sponsor must provide MOHCD the opportunity to comment on HUD and SFHA documents.
- Sponsor must provide bi-weekly progress updates to MOHCD on HUD and SFHA approvals.
- Sponsor to submit a commercial leasing plan describing the proposed legal structure of the Project's commercial component, the Project's desired use of commercial cash flow, and the Sponsor's plan to fill commercial vacancies and loss of commercial revenue due to the COVID-19 small business impacts.
- Sponsor must provide MOHCD Asset Management the opportunity to comment on the final commercial leases with the LLC.
- Sponsor must apply to AHP in March 2022 and again in March 2023 if initial application is unsuccessful.

#### Post-closing:

- Sponsor must provide initial draft marketing plan within 8 months of anticipated TCO, prior to lease-up of the 9 vacant units. The plan should outline Chinatown CDC's plan to lease up vacant units at the maximum allowed rent; and the affirmative steps they will take to market the project to the City's preference program participants, including COP Holders and Displaced Tenants, as well as how the marketing is consistent with the Mayor's Racial Equity statement and promotion of positive outcomes for African American San Franciscans.
- Sponsor must continue to apply tiered rent increases to the Project without harming over-burdened tenants within 8 months of anticipated TCO.
- Sponsor must repay MOHCD's loan should there be excess proceeds after the rehabilitation.

#### 10. LOAN COMMITTEE MODIFICATIONS

L. 20-year Operating Pro Forma

M. 20-year Commercial Operating Pro Forma

#### LOAN COMMITTEE RECOMMENDATION

Approval	indicates app	oroval w	rith modifications, w	/hen	so a	letermined by the Committee.
[ ] AF	PPROVE.	[ ]	DISAPPROVE.	[	]	TAKE NO ACTION.
				_		Date:
	naw, Director Office of Hous			_		
[ ] AF	PPROVE.	[ ]	DISAPPROVE.	[	]	TAKE NO ACTION.
				_		Date:
	Minibar, Dire ent of Homele		Housing and Supportive Ho	ousin	g	
[ ] AF	PPROVE.	[ ]	DISAPPROVE.	[	]	TAKE NO ACTION.
				_		Date:
	th, Interim Ex Community Ir		Director ent and Infrastructu	re		
[ ] AF	PPROVE.	[ ]	DISAPPROVE.	[	]	TAKE NO ACTION.
						Date:
	Degna, Dire		nance	_		
Attachme	B. Borro C. Deve D. Asse E. Thre F. Site I G. Elev H. Com I. N/A J. Deve	ower Or eloper R et Mana shold E Map wit ations a parison	lesumes gement Analysis of ligibility Requireme h amenities and Floor Plans, if a	nts a vaila	nd F ble	

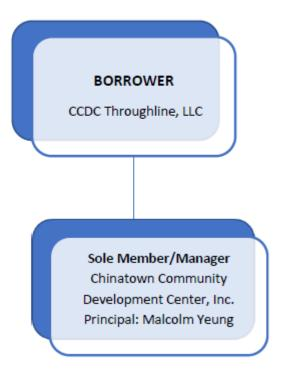
# **Attachment A: Project Milestones and Schedule**

No.	Performance Milestone	Estimated or Actual Date	Contractual Deadline
A.	Prop I Noticing (if applicable)	<u>N/A</u>	
1	Acquisition/Predev Financing Commitment	<u>6/19/2020</u>	
2.	Site Acquisition	11/01/2021	
3.	Development Team Selection		
a.	Architect	8/1/2019	
b.	General Contractor	11/1/2019	
C.	Owner's Representative	10/1/2021	
d.	Property Manager	<u>N/A</u>	
e.	Service Provider	<u>N/A</u>	
4.	Design		
a.	Submittal of Schematic Design & Cost Estimate	10/30/2019	
b.	Submittal of Design Development & Cost Estimate	7/02/2020	
C.	Submittal of 50% CD Set & Cost Estimate	9/22/2020	
d.	Submittal of Pre-Bid Set & Cost Estimate (75%-80% CDs)	10/04/2021	
5.	Environ Review/Land-Use Entitlements		
a.	CEQA Environ Review Submission	<u>N/A</u>	
b.	NEPA Environ Review Submission	1/31/2022	
C.	CUP/PUD/Variances Submission	<u>N/A</u>	
6.	Permits		
a.1.	Bayside Building / Site Permit Application Submitted	10/1/2020	
a.2.	Consorcia Building / Site Permit Application Submitted	10/28/2020	
a.3.	Tower Building / Site Permit Application Submitted	10/21/2020	
b.	Addendum #1 Submitted	<u>N/A</u>	
C.	Addendum #2 Submitted	<u>N/A</u>	
7.	Request for Bids Issued	10/2021	
8.	Service Plan Submission	<u>N/A</u>	
a.	Preliminary	<u>N/A</u>	
b.	Interim	<u>N/A</u>	
C.	Update	<u>N/A</u>	
9.	Additional City Financing		
a.	Predevelopment Financing Application #2	N/A	
b.	Gap Financing Application	10/15/2021	

10.	Other Financing		
a.	Construction Financing RFP	<u>N/A</u>	
b.	HUD 202 or 811 Application	<u>N/A</u>	
C.	Other Financing Application	<u>N/A</u>	
11.	Closing		
a.	Construction Closing	3/15/2022	
b.		<u>3/15/2022</u>	
	Permanent Financing Closing	PASS loan will close at construction closing.	
12.	Construction		
a.	Notice to Proceed	4/1/2022	
b.	Temporary Certificate of Occupancy/Cert of Substantial Completion	6/1/2023	
13.	Marketing/Rent-up		
a.	Marketing Plan Submission	<u>1/2023</u>	
b.	Commence Marketing	<u>4/2023</u>	
C.	95% Occupancy	9/1/2023	
14.	Cost Certification/8609	<u>N/A</u>	
15.	Close Out MOH/OCII Loan(s)	<u>N/A</u>	

#### **Attachment B: Borrower Org Chart**

#### THROUGHLINE APARTMENTS – BORROWER ORGANIZATIONAL CHART



CCDC Throughline, LLC will be the ultimate borrower of the MOHCD Gap Loan. The LLC will purchase the 3 Throughline projects: Bayside, Consorcia and Tower, from Bayside Elderly Housing Corporation and Chinatown CDC. Chinatown Community Development Center, Inc. a 501(c)(3) tax-exempt California nonprofit public benefit corporation, is the sole member/manager of CCDC Throughline LLC.

#### **Attachment C: Development Staff Resumes**

Chinatown CDC has developed over 2,730 units of affordable housing over the course of its 40-year history and has another 765 units in the development pipeline (see below). In addition, San Francisco will release approximately 4 projects under RFPs every year; we plan to submit proposals for many if not all. We are also actively seeking small sites (5- to 25-unit buildings) currently housing low-income residents at risk of displacement to acquire, rehabilitate and maintain as affordable housing to help stabilize households and neighborhoods facing evictions and gentrification.

#### Development Pipeline:

- Swiss American 534 Broadway; soft-story only (\$6.2MM rehab); in process of securing funding
- Notre Dame 1590 Broadway; (\$27.8MM rehab); in process of securing funding
- Hamlin 385 Eddy St (\$13.6MM rehab); construction started beginning of 2020
- Larkin Pine (estimated \$11.1MM refinancing/rehab)
- Golden Gate Apartments (estimated \$22MM refinancing/rehab)
- Small Sites (4 buildings rehab projects)
   1535 Jackson \$4M rehab, in construction; 99% complete
   1201 Powell/900 Jackson \$2M rehab, in construction; 64% complete.
   289 9th/800-810 Clement, \$1M rehab, in construction; 28% complete.
- 937 Clay \$1.5M rehab, in construction; 44% complete
- 1005 Powell \$7.2M rehab, in pre-acquisition with acquisition target date of Nov 30, 2021 & construction to start Jan. 2021.
- 1590 Broadway under renovation
- Maceo May; construction loan closed April 2020
- Throughline (777 Broadway, 1204 Mason, 1525-1529 Grant Ave.) major rehab permitting completed for 777 Broadway & 1204 Mason, and waiting on 1525 Grant Avenue.
- 730 Stanyan; predevelopment
- Transbay Block 2 Senior; predevelopment

#### **Attachment D: Asset Management Evaluation of Project Sponsor**

- # of projects and avg. # of units/project currently in sponsor's asset management portfolio
   33 Projects, 84 average units per project
- Sponsor's current asset management staffing job titles, FTEs, org chart and status of each The Asset Management Department (AM) is comprised of 4.625 FTE:
  - Director of Asset Management
  - Senior Asset Manager
  - Asset Manager
  - Asset Management Coordinator
  - Asset Management Assistant (25 hours per week)

Their duties are outlined in the job descriptions included at the end of the document. All positions are filled.

- Description of scope and range of duties of sponsor's asset management team
  - AM monitors the financial and physical health of the portfolio. They produce financial projections for each building in order to monitor the long-term viability of the property. They commission capital needs analyses for each building every five years and monitor the process of getting all called for repairs and replacements done. They collaborate with the Housing Development Department to develop work-out plans for troubled properties. With the Property Management Department, they set rents at each building according to the various programs and funding sources in place. They are the main point of contact between CCDC and the lenders, partners, and regulators of the portfolio. This includes all periodic reporting.
- Description of sponsor's coordination between asset management and other functional teams, including property management, accounting, compliance, facilities management, etc.
   AM meets twice-monthly with the Housing Development, Property Management, and Fiscal departments to discuss cross-department topics and coordinate the organization's approach to property and portfolio issues. The Director of Property Management, Compliance Managers, and Property Supervisors, and Fiscal Department are located in the same building as AM, which allows for easy communication and an awareness of each other's roles and challenges.
- Sponsor's budget for asset management team shown as cost center for projects in SF
   CCDC does not maintain a separate budget for the Asset Management team since it is part of their Fiscal Department.
- # of projects expected to be in sponsor's AM portfolio in 5 years and, if applicable, plans to augment staffing to manage growing portfolio

With respect to the number of projects the Sponsor expects to have in its asset management portfolio in the coming five years, CCDC has provided its Real Estate Owned schedule ("REO schedule." In the next five years, CCDC will add the following projects to the portfolio:

- 2060 Folsom (127 units)
- 1150 3rd Street a.k.a. Mission Bay Block 3E (101 units)
- Treasure Island, with Sword to Plowshares (100 units)
- 730 Stanyan with TNDC (150+units to be determined)

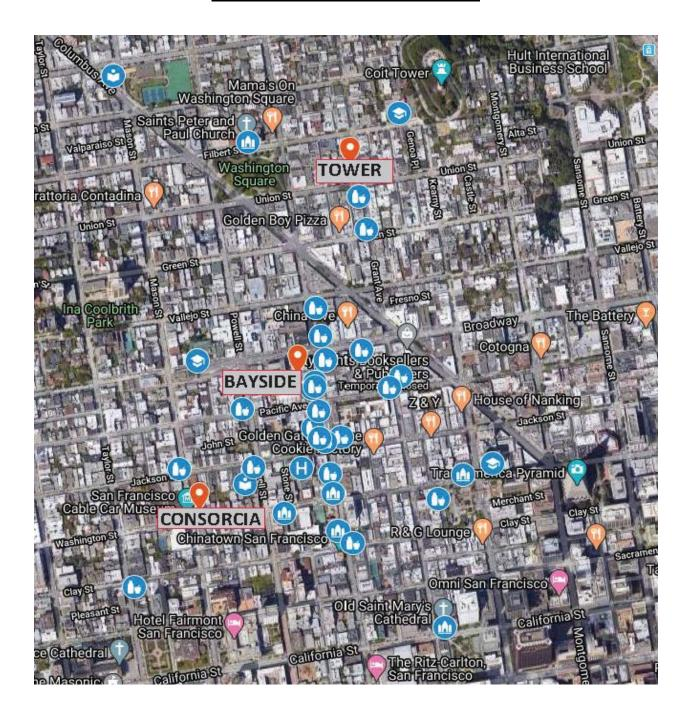
A number of other projects are under consideration and may be added to the portfolio. In addition, through the Small Sites program we expect to add 15 to 20 new properties totaling between 60 and 400 units.

AM is a relatively new department and has spent considerable time in the past two years developing and implementing policies and procedures that are improving the quality and efficiency of our work. We expect to be able to add these projects without increasing staffing. The asset management activity that creates spikes in our regular work flow is refinancing. If these should prove too great a strain on staffing, we have relationships with very competent consultants who can perform the work for us and charge their time to the project.

# Attachment E: Threshold Eligibility Requirements and Ranking Criteria

N/A.

#### **Attachment F: Site Map with amenities**



# **Attachment G: Elevations and Floor Plans**

N/A.

## **Attachment H: Comparison of City Investment in Other Housing Developments**

See attached.

#### REHABILITATION COST COMPARISON (25 Units and Larger or Scattered) Updated 10/8/2021 **DEVELOPMENT COSTS** PROJECTS COMPLETED Square Footage Acq. Cost<sup>3</sup> Soft Cost5 # of Units # of BR1 Constr. Cost4 Local Subsidy 6 Total Dev. Cost Comments Project Name Population Type 87,384,794 RAD Phase I - significant rehab Robert B Pitts 1150 Scott Street Dec-17 543 36,224,828 42,170,436 8,989,530 203 136 17,457,234 95,908,887 RAD Phase II - significant rehab 2501 Sutter Street Dec-18 Family 224 26,920,000 51,531,653 10,189,576 \$ Westside Courts 213 133,885,035 RAD Phase I - significant rehab 152,406,563 RAD Phase II - significant rehab Hunters Point East and West 1068 Palou Jun-18 Family 532 258,406 47,300,000 64,008,965 \$ 22,576,070 845,790 \$ 223 42,570,000 \$ 102,555,121 \$ 7,281,442 16,705,632 \$ Jul-19 Family 656 40 Harbor Road Westbrook Apartments 172,918,795 RAD Phase II - significant rehab 145,633,388 RAD Phase II - significant rehab 655. 711. 895 Pacific 234 539 238,081 67,240,000 \$ 70,327,265 \$ 35,351,530 5,787,522 \$ Mar-19 Family Ping Yuen 25,518,895 Nov-19 Family 150 340 51,008,000 \$ 69,106,493 \$ 3,828,778 \$ 951 Ellsworth 6,226,216 \$ Completed Projects: 193 175,806 \$ 45,210,471 \$ 66,616,655 \$ 19,529,117 \$ 131,356,244 472 **DEVELOPMENT COSTS** PROJECTS UNDER CONSTRUCTION Square Footage Address Compl. Date Population Type # of Units Total Acq. Cost<sup>3</sup> Constr. Cost4 Soft Cost5 Total Dev. Cost Comments Project Name # of BR1 Local Subsidy<sup>6</sup> 160 110 84 Bernal Dwellings Hayes Valley South 3138 Kamille Court Oct-21 50,124,996 21,330,20 113,384,384 RAD Phase IV - significant rehab large site, 2 story townhomes 41,929,181 100,011,415 RAD Phase IV - significant rehab large site, 2 story townhomes 92,153,374 RAD Phase IV - significant rehab large site, 3 story tnhms (predev LE 4/20) Family 401 Rose Dec-21 236 35,344,03 19,355,350 7,207,832 \$ 45,312,032 30,387,921 19,517,405 Hayes Valley North Gran Oriente Jul-22 Dec-21 211 8,854,288 42,248,048 Family 106 South Park Story over basement, SRO major rehab & seismic Senior 56,903,247 4 Story partial basement, SRO modest rehab & seismic 3 Story over basement, SRO modest rehab & seismic Park View 102 South Park Jan-22 Senior 32,049 21,050,000 \$ 22,906,291 \$ 12,946,956 \$ 10,300,000 \$ 22 South Park Hotel Madrid Dec-21 Senior 44 **Under Construction:** 32,177,784 40,147,842 18,287,480 8,787,373 60,408,737 Average: 77 108,841 PROJECTS IN PREDEVELOPMENT **DEVELOPMENT COSTS** Square Footage Project Name **Address** Start Date (anticipated) Population Type # of Units # of BR1 Acq. Cost<sup>3</sup> Constr. Cost<sup>4</sup> Soft Cost5 Local Subsidy<sup>6</sup> Total Dev. Cost Comments San Cristina 17.400.000 \$ 18.862.448 2,566,506 52,508,176 4 story, type III UMB (TCAC App 5/20/21) 1000 Market Street Jan-22 34,500 16,918,502 Senior 5.619,999 \$ 480 Eddy Street - Yosemite Nov-21 Mixed 20,178 15,166,293 \$ 9,429,056 \$ 1,800,000 \$ 30,215,348 6 story masonry and steel blgd., significant rehab with seismic 32 32 8,875,320 3 Buildings, 3-4 stories plus 59 pkg Community Rm Playground Mariposa Gardens 8,875,320 Family 56,163 2425 Mariposa 63 1,848,641 3 story wood framed wood siding + comml. GMP pricing 9/8/21 2800 Bryant Street 2800 Bryant Street Sep-21 Family 7,350 1,848,641 3,212,038 3 story wood framed mixed siding 3019 23rd Street 3019 23rd Street Family 4,780 3,212,038 3434 18th Street 3434 18th Street Family 11 11 4,202 3,639,756 3,639,756 3 story wood framed. 8 Units + 3 ADU 1,669,405 4 story wood framed 49 units + 22 parking Dunleavy Plaza 36 Hoff St Family 49 81 29,000 1,669,405 3092 16th Street 17,857 3,420,592 3,420,592 4 story wood framed Maria Alicia Apts Family 20 157 78,202,855 | 5 Scattered Sites various ages, types and size properties 200 Randolph St.,2006 Great Highway SFHA Scatterred Sites Jan-22 Family 68,915 17,592,500 \$ 43,470,283 \$ 17,140,072 \$ 75 Dore - Folsom Dore Apts 75 Dore Ambassador / Ritz 55 Mason & 216 Eddy Streets Jan-22 Sr. Disabled 186 30,841,633 41,100,938 24,215,585 96,158,156 2 bldgs 4-6 story SRO significant rehab (MOHCD app 5/26/20) 33,310,566 8 story Type I SRO constructed 1994 (May 21 Eval data) The Knox 241 6th Street SRO 140 54,450 11,550,000 12,375,137 \$ 9,385,429 \$ 8,072,019 \$ Jul-22 140 7,545,830 \$ 15,806,518 \$ 9,048,174 \$ 13,790,628 \$ 28,460,078 Average: 35 65 36,319 \$ ALL PROJECTS \$ 28,311,362 \$ 40,185,042 \$ Average: 102 232 106,988 Bayside: 3+ 1- pkg; Consorcia: 4+ prtl. bsmt; Tower: 3+ 777 Bdwy, 1204 Mason, 1525 Apr-22 SUBJECT PROPERTY Mixed 49,870 \$ 22,753,459 \$ 8,470,608 | \$ 13,519,791 | \$ 31,224,067 Grant prtl. bsmt (9/28/21)

PROJECTS (	COMPLETED	Cons	uction Costs			Tota	al De	ev Costs by Unit / B	ed /	/ SF	Subsidy	
Project Name	Contract Date	Const/unit		Const/Bedroom	Cor	nst / SF	Gross TDC / unit		TDC/Bedroom		Gross TDC/sq.ft <sup>7</sup>	Subsidy / unit
Robert B Pitts	Dec-17	\$ 207,736	\$	77,662	\$	525	\$ 430,467	\$	160,930	\$	1,089	\$ -
Westside Courts	Dec-18	\$ 378,909	\$	230,052	\$	482	\$ 705,212	\$	428,165	\$	897	\$ 74,923
Hunters Point East and West	Jun-18	\$ 300,512	\$	120,318	\$	248	\$ 628,568	\$	251,664	\$	518	\$ 3,971
Westbrook Apartments	Jul-19	\$ 459,888	\$	156,334	\$	439	\$ 683,438	\$	232,327	\$	653	\$ 74,913
Ping Yuen	Mar-19	\$ 300,544	\$	130,477	\$	295	\$ 738,969	\$	320,814	\$	726	\$ 24,733
Alemany Apartments	Nov-19	\$ 460,710	\$	203,254	\$	502	\$ 970,889	\$	428,333	\$	1,058	\$ 25,525
Completed Projects:	Average:	\$ 351,383	\$	153,016	\$	415	\$ 692,924	\$	303,705	\$	823	\$ 34,011

PROJECTS UND	ER CONSTRUCTION	Cons	stru	uction Costs			Tota	al De	ev Costs by Unit / Be	ed /	/SF	Subsidy
Project Name	Contract Date	Const/unit		Const/Bedroom	Co	nst / SF	Gross TDC / unit		TDC/Bedroom		Gross TDC/sq.ft <sup>7</sup>	Subsidy / unit
Bernal Dwellings	Oct-21	\$ 313,281	\$	128,197	\$	294	\$ 708,652	\$	289,986	\$	666	-
Hayes Valley South	Dec-21	\$ 411,928	\$	192,000	\$	342	\$ 909,195	\$	423,777	\$	754	\$ 65,526
Hayes Valley North	Jul-22	\$ 502,953	\$	200,228	\$	421	\$ 1,097,064	\$	436,746	\$	918	\$ 105,408
Gran Oriente												
Park View		\$ 954,429	\$	954,429	\$	715	\$ 2,370,969	\$	2,370,969	\$	1,776	\$ 429,167
Hotel Madrid												
Under Construction:	Average:	\$ 545,648	\$	368,713	\$	443	\$ 1,271,470	\$	880,369	\$	1,028	\$ 200,034

PROJECTS IN PI	REDEVELOPMENT	Cons	stru	ection Costs			Tota	al De	ev Costs by Unit / Bo	ed /	/ SF	Subsid	ly
Project Name	Start Date (anticipated)	Const/unit		Const/Bedroom	Cons	st/SF	Gross TDC / unit		TDC/Bedroom		Gross TDC/sq.ft <sup>7</sup>	Subsidy /	/unit
San Cristina	Jan-22	\$ 291,698	\$	291,698	\$	490	\$ 905,313	\$	905,313	\$	1,522	\$	44,250
480 Eddy Street- Yoseomite	Apr-21	\$ 473,947	\$	473,947	\$	752	\$ 944,230	\$	944,230	\$	1,497	\$	56,250
Mariposa Gardens		\$ 140,878	\$	59,169	\$	158	\$ 140,878	\$	59,169	\$	158	\$	-
2800 Bryant Street		\$ 264,092	\$	115,540	\$	252	\$ 264,092	\$	115,540	\$	252	\$	-
3019 23rd Street		\$ 535,340	\$	321,204	\$	672	\$ 535,340	\$	321,204	\$	672	\$	-
3434 18th Street		\$ 330,887	\$	330,887	\$	866	\$ 330,887	\$	330,887	\$	866	\$	-
Dunleavy Pl. 36 Hoff Street		\$ 34,069	\$	20,610	\$	58	\$ 34,069	\$	20,610	\$	58	\$	-
Maria Alicia Apts 3092 16th St.		\$ 171,030	\$	21,787	\$	192	\$ 171,030	\$	21,787	\$	192	\$	-
SFHA Scatterred Sites	Jan-22	\$ 621,004	\$	648,810	\$	631	\$ 1,117,184	\$	1,167,207	\$	1,135	\$	448,255
75 Dore - Folsom Dore													
Ambassador / Ritz	Jan-22	\$ 220,973	\$	220,973	\$	403	\$ 516,979	\$	516,979	\$	942	\$	7,659
The Knox	Jul-22	\$ 88,394	\$	88,394	\$	227	\$ 237,933	\$	237,933	\$	612	\$	57,657
In Predevelopment	Average:	\$ 288,392	\$	235,729	\$	427	\$ 472,539	\$	421,896	\$	719	\$	55,825

All Projects:	AVERAGE	\$ 395,141	\$ 252,486	\$ 4	28	\$ 812,311	\$ 535,324	\$ 857	\$ 96,623
Throughline (Grant, Mason,	Apr-22	\$ 258,562.03	\$ 258,562	\$ 4	<b>156</b>	\$ 354,819	\$ 354,818.94	\$ 626	\$ 153,634

<sup>&</sup>quot; items highlighted in yellow represent gaps in information

<sup>&</sup>lt;sup>1</sup> includes studios as 1BRs <sup>2</sup> Residential sq. ft. includes circulation, recreation, parking, office space and common areas; excludes day care centers, and commercial (non-res.)

<sup>&</sup>lt;sup>3</sup> Acquisition includes cost of buying land/building including costs if City buys site; excludes demotion of existing building <sup>4</sup> Construction includes unit construction, site preparation/demolition (if applicable), site improvements, environmental remediation and hard cost contingency for Predev & During Construction. Completed projects include used Contingency and are escalated per ENR CCI data

<sup>&</sup>lt;sup>5</sup> Soft Cost = TDC less Acquisition and Hard Costs <sup>6</sup> All non-amortized local funds

<sup>&</sup>lt;sup>7</sup> Total square footage

<sup>&</sup>lt;sup>8</sup> Leveraging = subsidy/unit as % of TDC/uni Cost cert values

## **Attachment I: Predevelopment Budget**

N/A.

## **Attachment J: Development Budget**

# Units:

**Application Date:** 

9/28/21

N/A

Construction Loan Interest Rate (as %):

**Project Name:** Throughline Apartments # Bedrooms: **Project Address:** 777, 1204, 1525 Broadway, Mason, Grant St, St, Av# Beds: **Project Sponsor:** Chinatown Community Development Center **Total Sources** Comments 13,519,791 8,031,555 467,445 2,500,000 3,255,600 3,323,968 125,391 31,224,067 **SOURCES** 317 Existing Consorcia, Bayside + Tower CDBG debts & Predev Exp GP Capital from RR up to PASS Deferred | Accrued Def Accrued Def Community Name of Sources: MOHCD/OCII PASS Loan Interest - PASS | Project Fund Proj Reserves | 12/31/2019 Interests <u>USES</u> **ACQUISITION** Acquisition cost or value Legal / Closing costs / Broker's Fee Holding Costs Transfer Tax TOTAL ACQUISITION **CONSTRUCTION (HARD COSTS)** 11,369,884 6,559,784 2,500,000 20,429,668 Include FF&E \* Unit Construction/Rehab Commercial Shell Construction \* Demolition Environmental Remediation Onsight Improvements/Landscaping Construction Offsite Improvements line item costs Infrastructure Improvements 0 HOPE SF/OCII costs for streets etc. as a % of hard costs GC Bond Premium/GC Insurance/GC Taxes 0.0% GC Overhead & Profit 0.0% CG General Conditions 0.0% 20,429,668 6,559,784 2,500,000 Sub-total Construction Costs 11,369,884 0 5% up to \$30MM HC, 4% \$30-\$45MM, 3% \$45MM+ Design Contingency (remove at DD) 0 5% up to \$30MM HC, 4% \$30-\$45MM, 3% \$45MM+ 0.0% Bid Contingency (remove at bid) 0 4% up to \$30MM HC, 3% \$30-\$45MM, 2% \$45MM+ Plan Check Contingency (remove/reduce during Plan Review) 0.0% Hard Cost Construction Contingency 569,501 1,471,771 2,323,791 5% new construction / 15% rehab 11.4% 282,519 569,501 2,323,791 Sub-total Construction Contingencies 1,471,771 282,519 TOTAL CONSTRUCTION COSTS 11,939,385 8,031,555 2,500,000 282,519 22,753,459 SOFT COSTS **Architecture & Design** See MOHCD A&E Fee Guidelines: 400,000 http://sfmohcd.org/documents-reports-and-forms Architect design fees 400,000 Design Subconsultants to the Architect (incl. Fees) 300,000 Architect Construction Admin 300,000 Reimbursables Additional Services Sub-total Architect Contract 400,000 300,000 700,000 Other Third Party design consultants (not included under Architect contract) Consultants not covered under architect contract; 195,000 195,000 name consultant type and contract amount **Total Architecture & Design** 195,000 400,000 300,000 895,000 **Engineering & Environmental Studies** 2,555 7,445 10,000 Geotechnical studies 20,000 20,000 Phase I & II Reports 60,000 60,000 CEQA / Environmental Review consultants NEPA / 106 Review CNA/PNA (rehab only) Other environmental consultants 15,000 15,000 Name consultants & contract amounts **Total Engineering & Environmental Studies** 37,555 67,445 105,000 **Financing Costs Construction Financing Costs** Construction Loan Origination Fee Construction Loan Interest Title & Recording 40,000 CDLAC & CDIAC fees Bond Issuer Fees Other Bond Cost of Issuance Construction/Perm Closing, Construction/Perm Lender Ex 47,513 71,750 24,237 Sub-total Const. Financing Costs 47,513 64,237 111,750 **Permanent Financing Costs** Permanent Loan Origination Fee 106,238 106,238 Credit Enhance. & Appl. Fee Title & Recording Sub-total Perm. Financing Costs 106,238 106,238 **Total Financing Costs** 153,751 64,237 217,988 **Legal Costs** Borrower Legal fees Land Use / CEQA Attorney fees Tax Credit Counsel **Bond Counsel** Construction Lender Counsel 50,000 50,000 Permanent Lender Counsel 15,000 15,000 \* Other Legal (specify) **Total Legal Costs** 50,000 15,000 65,000 Other Development Costs Appraisal 30,000 30,000 Market Study \* Insurance 300,000 300,000 Property Taxes Accounting / Audit 10,000 10,000 \* Organizational Costs Entitlement / Permit Fees 83,785 136,215 220,000 Marketing / Rent-up 50,000 50,000 \$2,000/unit; See MOHCD U/W Guidelines on: \* Furnishings 76,800 76,800 http://sfmohcd.org/documents-reports-and-forms PGE / Utility Fees TCAC App / Alloc / Monitor Fees \* Financial Consultant fees 50,000 50,000 Construction Management fees / Owner's Rep 90,000 90,000 Security during Construction 1,927,997 1,927,997 Relocation 317 Other - Accrued Interest - PASS Deferred Loan 317 Other - Existing Consorcia, Bayside + Tower + CCDC Debts 3,255,600 3,255,600 Total Soft Cost Other - Predev Expenses from RR prior to 12/31/2019 125,391 125,391 Contingency **Total Other Development Costs** 680,585 317 3,255,600 2,074,212 125,391 6,136,105 as % of Total **Soft Cost Contingency** Soft Costs Contingency (Arch, Eng, Fin, Legal & Other Dev) 163,565 Should be either 10% or 5% of total soft costs. 163,565 2.2% TOTAL SOFT COSTS 1,280,456 467,445 317 3,255,600 2,453,449 125,391 7,582,658 **RESERVES** \* Operating Reserves 299,950 299,950 Replacement Reserves 88,000 88,000 \* Tenant Improvements Reserves \* Other (specify) \* Other (specify) \* Other (specify) TOTAL RESERVES 299,950 88,000 387,950 **DEVELOPER COSTS** Developer Fee - Cash-out Paid at Milestones 500,000 500,000 Developer Fee - Cash-out At Risk Commercial Developer Fee Developer Fee - GP Equity (also show as source) Developer Fee - Deferred (also show as source) Need MOHCD approval for this cost, N/A for most Development Consultant Fees Other (specify) TOTAL DEVELOPER COSTS 500,000 500,000 13,519,791 8,031,555 3,255,600 3,323,968 125,391 31,224,067 TOTAL DEVELOPMENT COST 467,445 317 2,500,000 1,425 354,819 Development Cost/Unit by Source 153,634 91,268 5,312 28,409 36,995 37,772 Development Cost/Unit as % of TDC by Source 43.3% 25.7% 1.5% 0.0% 8.0% 10.4% 10.6% 0.4% 0.0% 100.0% 0 0 ol Acquisition Cost/Unit by Source 0 0 135,675 91,268 Construction Cost (inc Const Contingency)/Unit By Source 28,409 3,210 258,562 161.05 50.13 456.26 Construction Cost (inc Const Contingency)/SF 239.41 0.00 0.00 0.00 5.67 0.00 0.00 \*Possible non-eligible GO Bond/COP Amount: 12,146,634 City Subsidy/Unit 153,634 Tax Credit Equity Pricing: N/A N/A Construction Bond Amount: N/A Construction Loan Term (in months):

## **Attachment K: 1st Year Operating Budget**

**Throughline Apartments** 

Total # Units: 88 **Project Address:** Ave. First Year of Operations (provide data assuming that Year 1 is a full year, i.e. 12 months of operations): 2023 **Project Sponsor: Chinatown Community Development Center** INCOME Comments Total 327,876 Links from 'Existing Proj - Rent Info' Worksheet Residential - Tenant Rents 866,988 Links from 'Existing Proj - Rent Info' Worksheet Residential - Tenant Assistance Payments (Non-LOSP) 163,428 from 'Commercial Op. Budget' Worksheet; Commercial to Residential allocation: 100% Commercial Space Residential Parking 0 Links from 'Utilities & Other Income' Worksheet Miscellaneous Rent Income 640 Links from 'Utilities & Other Income' Worksheet Supportive Services Income Interest Income - Project Operations 0 Links from 'Utilities & Other Income' Worksheet Laundry and Vending 1,500 Links from 'Utilities & Other Income' Worksheet Tenant Charges 0 Links from 'Utilities & Other Income' Worksheet 0 Links from 'Utilities & Other Income' Worksheet Miscellaneous Residential Income 14,832 from 'Commercial Op. Budget' Worksheet; Commercial to Residential allocation: 100% Other Commercial Income Withdrawal from Capitalized Reserve (deposit to operating account) **Gross Potential Income** 1,375,264 Vacancy Loss - Residential - Tenant Rents (16,394) Vacancy loss is 5% of Tenant Rents. (43,349) Vacancy loss is 5% of Tenant Assistance Payments. Vacancy Loss - Residential - Tenant Assistance Payments (32,686) from 'Commercial Op. Budget' Worksheet; Commercial to Residential allocation: 100% Vacancy Loss - Commercial **EFFECTIVE GROSS INCOME** 1,282,835 PUPA: 14,578 **OPERATING EXPENSES** Management Management Fee 72,405 1st Year to be set according to HUD schedule. Asset Management Fee 22,670 **Sub-total Management Expenses** 95,075 PUPA: 1,080 Salaries/Benefits Office Salaries 42,715 61,250 Manager's Salary 44,721 Health Insurance and Other Benefits 3,914 Other Salaries/Benefits Administrative Rent-Free Unit **Sub-total Salaries/Benefits** 152,600 PUPA: 1,734 Administration Advertising and Marketing 3,000 Office Expenses 29,626 Office supplies, Other Renting ex, Computer services, Telephone service Office Rent Legal Expense - Property 3,000 23,570 Audit Expense Bookkeeping/Accounting Services 10,032 8,393 Bad Debts 11,377 Miscellaneous **Sub-total Administration Expenses** 88,998 PUPA: 1,011 **Utilities** Electricity 35,166 27,523 Water 15,749 Gas 37,850 **Sub-total Utilities** 116,288 PUPA: 1,321 **Taxes and Licenses** 6,778 Real Estate Taxes 12,926 Payroll Taxes Miscellaneous Taxes, Licenses and Permits 5,149 Misc Taxes, Licenses, Permits & Insurance PUPA: 282 **Sub-total Taxes and Licenses** 24,853 Insurance Property and Liability Insurance 87,012 Fidelity Bond Insurance Worker's Compensation Director's & Officers' Liability Insurance 87,012 **Sub-total Insurance** PUPA: 989 Maintenance & Repair Payroll 65,000 Supplies 101,892 Janitor, Janitor Supplies, Elev Maint, Extermin, Deco, Repairs Contracts 38,498 Garbage and Trash Removal Security Payroll/Contract **HVAC** Repairs and Maintenance Vehicle and Maintenance Equipment Operation and Repairs Miscellaneous Operating and Maintenance Expenses 205,390 **Sub-total Maintenance & Repair Expenses** PUPA: 2,334 **Supportive Services** 38,000 Tenant Services & Activities **Commercial Expenses** 7,446 from 'Commercial Op. Budget' Worksheet; Commercial to Residential allocation: 100% 815,662 **TOTAL OPERATING EXPENSES** PUPA: 9,269 Reserves/Ground Lease Base Rent/Bond Fees 0 lease with SFHA paid w/ Ground Lease Base Rent See line 118 5,000 PASS LOAN FEE Bond Monitoring Fee 52,800 Replacement Reserve Deposit Operating Reserve Deposit Other Required Reserve 1 Deposit Other Required Reserve 2 Deposit Required Reserve Deposit/s, Commercial 0 from 'Commercial Op. Budget' Worksheet; Commercial to Residential allocation: 100% 57,800 PUPA: 657 Sub-total Reserves/Ground Lease Base Rent/Bond Fees Min DSCR: 1.2 Mortgage Rate: 5.00% TOTAL OPERATING EXPENSES (w/ Reserves/GL Base Rent/ Bond Fees) 873,462 *PUPA:* 9,926 Term (Years): 30 Supportable 1st Mortgage Pmt: 341,144 **NET OPERATING INCOME** (INCOME minus OP EXPENSES) 409,373 PUPA: 4,652 Supportable 1st Mortgage Amt: \$5,295,742 Proposed 1st Mortgage Amt: \$8,031,555 **DEBT SERVICE/MUST PAY PAYMENTS** ("hard debt"/amortized loans) 321,924 MOHCD PASS Loan Hard Debt - First Lender Provide additional comments here, if needed. Hard Debt - Second Lender (HCD Program 0.42% pymt, or other 2nd Len Provide additional comments here, if needed. Hard Debt - Third Lender (Other HCD Program, or other 3rd Lender) Provide additional comments here, if needed. Provide additional comments here, if needed. Hard Debt - Fourth Lender Commercial Hard Debt Service 0 from 'Commercial Op. Budget' Worksheet; Commercial to Residential allocation: 100% **TOTAL HARD DEBT SERVICE** 321,924 PUPA: 3,658 **CASH FLOW (NOI minus DEBT SERVICE)** 87,449 **USES OF CASH FLOW BELOW** (This row also shows DSCR.) 1.27 USES THAT PRECEDE MOHCD DEBT SERVICE IN WATERFALL "Below-the-line" Asset Mgt fee (uncommon in new projects, see policy) Partnership Management Fee (see policy for limits) Investor Service Fee (aka "LP Asset Mgt Fee") (see policy for limits) 15,750 SFHA Air Rights lease paid from residual cash (1.4% of effective gross income) Other Payments Provide additional comments here, if needed. Non-amortizing Loan Pmnt - Lender 1 (select lender in comments field) Non-amortizing Loan Pmnt - Lender 2 (select lender in comments field) Provide additional comments here, if needed. Deferred Developer Fee (Enter amt <= Max Fee from cell I130) Def. Develop. Fee split: 0% Provide additional comments here, if needed. **TOTAL PAYMENTS PRECEDING MOHCD** <u>15,750</u> PUPA: 179 **RESIDUAL RECEIPTS** (CASH FLOW minus PAYMENTS PRECEDING MOHCD) 71,699 Residual Receipts Calculation Does Project have a MOHCD Residual Receipt Obligation? Project has MOHCD ground lease? No Yes Will Project Defer Developer Fee? No Max **Deferred Developer Fee/Borrower** % of Residual Receipts in Yr 1: 33% % of Residual Receipts available for distribution to soft debt lenders in 67% Distrib. of Soft **Debt Loans Soft Debt Lenders with Residual Receipts Obligations** (Select lender name/program from drop down) **Total Principal Amt** MOHCD/OCII - Soft Debt Loans All MOHCD/OCII Loans payable from res. rects \$13,839,707 100.00% MOHCD/OCII - Ground Lease Value or Land Acq Cost Ground Lease Value 0.00% HCD (soft debt loan) - Lender 3 0.00% Other Soft Debt Lender - Lender 4 0.00% 0.00% Other Soft Debt Lender - Lender 5 MOHCD RESIDUAL RECEIPTS DEBT SERVICE MOHCD Residual Receipts Amount Due 47,799 67% of residual receipts, multiplied by 100% -- MOHCD's pro rata share of all soft debt Proposed MOHCD Residual Receipts Amount to Loan Repayment 47,799 Enter/override amount of residual receipts proposed for loan repayment. Proposed MOHCD Residual Receipts Amount to Residual Ground Lease 0 If applicable, MOHCD residual receipts amt due LESS amt proposed for loan repymt. REMAINING BALANCE AFTER MOHCD RESIDUAL RECEIPTS **DEBT SERVICE** 23,900 NON-MOHCD RESIDUAL RECEIPTS DEBT SERVICE HCD Residual Receipts Amount Due 0 l Lender 4 Residual Receipts Due 0 Lender 5 Residual Receipts Due 0 **Total Non-MOHCD Residual Receipts Debt Service** REMAINDER (Should be zero unless there are distributions below) 23,900 Owner Distributions/Incentive Management Fee 23,900 100% of Borrower share of 33% of residual receipts Other Distributions/Uses Final Balance (should be zero)

**Application Date:** 

9/28/2021

**Project Name:** 

# Attachment L: 20-year Operating Proforma

Throughline Apartments  Total # Units:	88											
	00		Year 1	Year 2	Year 3	Year 4	Year 5	Year 6	Year 7	Year 8	Year 9	Year 10
	% annual	Comments	2023	2024	2025	2026	2027	2028	2029	2030	2031	2032
INCOME Residential - Tenant Rents	increase	(related to annual inc assumptions)	Total	Total	Total	Total	Total	Total	Total	Total	Total	Total
Residential - Tenant Rents  Residential - Tenant Assistance Payments (Non-LOSP)	2.0%	from 'Commercial Op. Budget' Worksheet;	327,876 866,988	334,434 884,328	341,122 902,014	347,945 920,055	354,904 938,456	362,002 957,225	369,242 976,369	376,626 995,897	384,159 1,015,815	391,842 1,036,131
Commercial Space Residential Parking	2.0%	Commercial to Residential allocation: 100%	163,428	163,428 -	163,428 -	166,697	170,030	173,431 -	176,900 -	180,438	184,046	187,727
Miscellaneous Rent Income Supportive Services Income	2.0% 2.0%		640	653 -	666	679 -	693 -	707 -	721 -	735 -	750 -	765 -
Interest Income - Project Operations Laundry and Vending	2.0%		- 1,500	- 1,530	- 1,561	- 1,592	- 1,624	- 1,656	- 1,689	- 1,723	- 1,757	1,793
Tenant Charges Miscellaneous Residential Income	2.0%		-	-	-	-	-	-	-	-	-	-
Other Commercial Income	3.0%	from 'Commercial Op. Budget' Worksheet; Commercial to Residential allocation: 100%	14,832	15,277	15,277	15,277	15,277	15,277	15,735	15,735	15,735	15,735
Withdrawal from Capitalized Reserve (deposit to operating account)	n/a	Link from Reserve Section below, as applicable	-									
Vacancy Loss - Residential - Tenant Rents	n/a	Enter formulas manually per relevant MOH	<b>1,375,264</b> (16,394)	1,399,649 (6,689)	1,424,068 (6,822)	1,4 <b>52,244</b> (6,959)	1,480,983 (7,098)	1,510,297 (7,240)	1,540,656 (7,385)	1,571,154 (7,533)	1,602,263 (7,683)	1,633,993 (7,837)
Vacancy Loss - Residential - Tenant Assistance Payments Vacancy Loss - Commercial	n/a n/a	policy; annual incrementing usually not appropriate	(43,349) (32,686)	(17,687) (81,714)	(18,040) (81,714)	(18,401) (83,348)	(18,769) (85,015)	(19,144) (86,716)	(19,527) (88,450)	(19,918) (90,219)	(20,316) (92,023)	(20,723) (93,864)
EFFECTIVE GROSS INCOME OPERATING EXPENSES			1,282,835	1,293,560	1,317,491	1,343,535	1,370,101	1,397,197	1,425,294	1,453,485	1,482,240	1,511,570
Management		1st Year to be set according to HUD						1	1	1		
Management Fee Asset Management Fee	3.0%	schedule. per MOHCD policy	72,405 22,670	74,577 23,350	76,814 24,051	79,119 24,772	81,492 25,515	83,937 26,281	86,455 27,069	89,049 27,881	91,720 28,718	94,472 29,579
Sub-total Management Expenses Salaries/Benefits		1 2 2 2 1 2 2	95,075	97,927	100,865	103,891	107,008	110,218	113,525	116,930	120,438	124,051
Office Salaries	3.0%		42,715	43,996	45,316	46,676	48,076	49,518	51,004	52,534	54,110	55,733
Manager's Salary Health Insurance and Other Benefits	3.0%		61,250 44,721	63,088 46,063	64,980 47,445	66,930 48,868	68,937 50,334	71,006 51,844	73,136 53,399	75,330 55,001	77,590 56,651	79,917 58,351
Other Salaries/Benefits Administrative Rent-Free Unit	3.0%		3,914	4,031 -	4,152 -	4,277	4,405 -	4,537 -	4,674	4,814 -	4,958 -	5,107
Sub-total Salaries/Benefits Administration			152,600	157,178	161,893	166,750	171,753	176,905	182,212	187,679	193,309	199,108
Advertising and Marketing Office Expenses	3.0%		3,000 29,626	3,090 30,515	3,183 31,430	3,278 32,373	3,377 33,344	3,478 34,345	3,582 35,375	3,690 36,436	3,800 37,529	3,914 38,655
Office Rent Legal Expense - Property	3.0%		3,000	3,090	- 3,183	3,278	3,377	- 3,478	- 3,582	- 3,690	3,800	- 3,914
Audit Expense Bookkeeping/Accounting Services	3.0% 3.0%		23,570 10,032	24,277 10,333	25,005 10,643	25,756 10,962	26,528 11,291	27,324 11,630	28,144 11,979	28,988 12,338	29,858 12,708	30,754 13,089
Bad Debts Miscellaneous	3.0%		8,393 11,377	8,645 11,718	8,904 12,070	9,171 12,432	9,446 12,805	9,730 13,189	10,022 13,585	10,322 13,992	10,632 14,412	10,951 14,844
Sub-total Administration Expenses Utilities			88,998	91,668	94,418	97,251	100,168	103,173	106,268	109,456	112,740	116,122
Electricity	3.0%		35,166	36,221	37,308	38,427	39,580	40,767	41,990	43,250	44,547	45,884
Water Gas Sawar	3.0%		27,523 15,749	28,349 16,221	29,199 16,708	30,075 17,209	30,977 17,726	31,907 18,257	32,864 18,805	33,850 19,369	34,865 19,950	35,911 20,549
Sewer Sub-total Utilities	3.0%		37,850 <b>116,288</b>	38,986 <b>119,777</b>	40,155 <b>123,370</b>	41,360 <b>127,071</b>	42,601 <b>130,883</b>	43,879 <b>134,810</b>	45,195 <b>138,854</b>	46,551 <b>143,020</b>	47,947 <b>147,310</b>	49,386 <b>151,729</b>
Taxes and Licenses  Real Estate Taxes	3.0%		6,778	6,981	7,191	7,407	7,629	7,858	8,093	8,336	8,586	8,844
Payroll Taxes Miscellaneous Taxes, Licenses and Permits	3.0% 3.0%		12,926 5,149	13,314 5,303	13,713 5,463	14,125 5,626	14,548 5,795	14,985 5,969	15,434 6,148	15,897 6,333	16,374 6,523	16,865 6,718
Sub-total Taxes and Licenses			24,853	25,599	26,367	27,158	27,972	28,811	29,676	30,566	31,483	32,428
Property and Liability Insurance Fidelity Bond Insurance	3.0%		87,012 -	89,622	92,311	95,080	97,933	100,871	103,897	107,014	110,224	113,531
Worker's Compensation Director's & Officers' Liability Insurance	3.0%		-	-	- -	-	-	-	-	-	-	-
Sub-total Insurance	3.0%		87,012	89,622	92,311	95,080	97,933	100,871	103,897	107,014	110,224	113,531
Maintenance & Repair Payroll	3.0%		65,000	66,950	68,959	71,027	73,158	75,353	77,613	79,942	82,340	84,810
Supplies Contracts	3.0%		- 101,892	- 104,949	- 108,097	- 111,340	- 114,680	- 118,121	- 121,664	- 125,314	- 129,074	- 132,946
Garbage and Trash Removal Security Payroll/Contract	3.0%		38,498	39,653 -	40,843 -	42,068	43,330 -	44,630 -	45,969 -	47,348 -	48,768	50,231 -
HVAC Repairs and Maintenance Vehicle and Maintenance Equipment Operation and Repairs	3.0% 3.0%		-	-	-	-	-	-	-	-	-	-
Miscellaneous Operating and Maintenance Expenses  Sub-total Maintenance & Repair Expenses	3.0%		205,390	- 211,552	- 217,898	- 224,435	- 231,168	- 238,103	- 245,246	- 252,604	- 260,182	- 267,987
Supportive Services	3.0%		38,000	39,140	40,314	41,524	42,769	44,052	45,374	46,735	48,137	49,581
Commercial Expenses		from 'Commercial Op. Budget' Worksheet; Commercial to Residential allocation: 100%	-	7,669	7,899	8,136	8,381	8,632	8,891	9,158	9,432	9,715
TOTAL OPERATING EXPENSES  PUPA (w/o Reserves/GL Base Rent/Bond Fees)			815,662 9,269	840,132	865,336	891,296	918,035	945,576	973,943	1,003,161	1,033,256	1,064,254
Reserves/Ground Lease Base Rent/Bond Fees Ground Lease Base Rent	1					etween total colu	mns. To update/d	delete values in y	vellow cells, man	_	rather than dragg	ging across mult
Bond Monitoring Fee			5,000	5,000	5,000	5,000	5,000	5,000	5,000	5,000	5,000	5,000
Replacement Reserve Deposit  Operating Reserve Deposit	-		52,800	52,800	52,800 -	52,800	52,800	52,800	52,800	52,800	52,800	52,800
Other Required Reserve 1 Deposit Other Required Reserve 2 Deposit	-		-	-	-	-	-	-	-	-	-	-
Required Reserve Deposit/s, Commercial Sub-total Reserves/Ground Lease Base Rent/Bond Fees		from 'Commercial Op. Budget' Worksheet; Commercial to Residential allocation: 100%	- 57,800	- 57,800	- 57,800	- 57,800	- 57,800	- 57,800	- 57,800	- 57,800	- 57,800	- 57,800
TOTAL OPERATING EXPENSES (w/ Reserves/GL Base Rent/ Bon			873,462	897,932	923,136	949,096	975,835	1,003,376	1,031,743	1,060,961	1,091,056	1,122,054
PUPA (w/ Reserves/GL Base Rent/Bond Fees) NET OPERATING INCOME (INCOME minus OP EXPENSES)			9,926 409,373	395,628	394.355	394.440	394.266	393,821	393,551	392,524	391,184	389,516
DEBT SERVICE/MUST PAY PAYMENTS ("hard debt"/amortized lo	ans)				olumns are in be	etween total colu	mns. To update/d	·	·		rather than dragg	
Hard Debt - First Lender Hard Debt - Second Lender (HCD Program 0.42% pymt, or other 2nd I	] _ender)	Enter comments re: annual increase, etc.  Enter comments re: annual increase, etc.	321,924	321,924	321,924	321,924	321,924	321,924 -	321,924	321,924 -	321,924	321,924
Hard Debt - Third Lender (Other HCD Program, or other 3rd Lender) Hard Debt - Fourth Lender		Enter comments re: annual increase, etc.  Enter comments re: annual increase, etc.	-	-	-	-	-	-	-	-	-	-
Commercial Hard Debt Service		from 'Commercial Op. Budget' Worksheet; Commercial to Residential allocation: 100%	-	-	-	-	-	-	-	-	-	-
TOTAL HARD DEBT SERVICE  CASH FLOW (NOI minus DEBT SERVICE)			321,924 87,449	321,924 73,704	321,924 72,431	321,924 72,516	321,924 72,342	321,924 71,897	321,924 71,627	321,924 70,600	321,924 69,260	321,924 67,592
USES OF CASH FLOW BELOW (This row also shows DSCR.)		DSCR:	1.272	1.229	1.225	1.225	1.225	1.223	1.222	1.219	1.215	1.21
USES THAT PRECEDE MOHCD DEBT SERVICE IN WATERFALL  "Below-the-line" Asset Mgt fee (uncommon in new projects, see policy)	3.5%	per MOHCD policy	_	Note: Hidden co	olumns are in be	etween total colu	mns. To update/o	delete values in y	vellow cells, man	ipulate each cell 28,800	rather than dragg	ging across mul
Partnership Management Fee (see policy for limits)  Investor Service Fee (aka "LP Asset Mgt Fee") (see policy for limits)	0.0%	per MOHCD policy per MOHCD policy per MOHCD policy no annual increase	- -	_0,100	_ 1,200	_0,100	_0,000	_0,000	_1,040	_0,000	_0,000	J0,UTU
Other Payments  Non-amortizing Loan Pmnt - Lender 1		2%  Enter comments re: annual increase, etc.	15,750									
Non-amortizing Loan Pmnt - Lender 2	1	Enter comments re: annual increase, etc.  Enter comments re: annual increase, etc.	-									
Deferred Developer Fee (Enter amt <= Max Fee from row 131)  TOTAL PAYMENTS PRECEDING MOHCD	J		- 15,750	23,460	24,280	25,130	26,000	26,900	27,840	28,800	29,800	30,840
RESIDUAL RECEIPTS (CASH FLOW minus PAYMENTS PRECEDI		<b>)</b> )	71,699	50,244	48,151	47,386	46,342	44,997	43,787	41,800	39,460	36,752
Does Project have a MOHCD Residual Receipt Obligation? Will Project Defer Developer Fee?	Yes No											
Residual Receipts split for all years Lender/Owner	67% / 33%											
	Dist. Soft	•	-	-	-	-	-	-	-	-	-	-
MOHCD RESIDUAL RECEIPTS DEBT SERVICE	Debt Loans		-		1		1	1		1	T	
MOHCD Residual Receipts Amount Due	100.00%	Allocation per pro rata share of all soft debt loans, and MOHCD residual receipts policy	47,799	33,496	32,101	31,590	30,895	29,998	29,191	27,866	26,306	24,501
Proposed MOHCD Residual Receipts Amount to Loan Repayment Proposed MOHCD Residual Receipts Amount to Residual Ground	1	Proposed Total MOHCD Amt Due less Loan	47,799	33,496	32,101	31,590	30,895	29,998	29,191	27,866	26,306	24,501
NON-MOHCD RESIDUAL RECEIPTS DEBT SERVICE	1	Repayment	-	-	-	-	-	-	-	-	-	-
HCD Residual Receipts Amount Due Lender 4 Residual Receipts Due	0.00% 0.00%	No HCD Financing	-	-	-	-	-	-	-	-	-	-
Lender 5 Residual Receipts Due  Total Non-MOHCD Residual Receipts Debt Service	0.00%		- -	- -	- -	-	-	-	-	-	- -	-
REMAINDER (Should be zero unless there are distributions			-	-	-	-	-	-	-	-	-	-
below) Owner Distributions/Incentive Management Fee	1		<b>23,900</b> 23,900	<b>16,748</b> 16,748	<b>16,050</b> 16,050	<b>15,795</b> 15,795	<b>15,447</b> 15,447	<b>14,999</b> 14,999	<b>14,596</b> 14,596	<b>13,933</b> 13,933	<b>13,153</b> 13,153	<b>12,251</b> 12,251
Other Distributions/Uses Final Balance (should be zero)	]		-	-,. 10 -	-	-,,,,,,,	-, : 11	-,550	-,550	-	-	_,
REPLACEMENT RESERVE - RUNNING BALANCE	1											
Replacement Reserve Starting Balance Replacement Reserve Deposits	1		- 52,800	52,800 52,800	105,600 52,800	158,400 52,800	211,200 52,800	264,000 52,800	316,800 52,800	369,600 52,800	422,400 52,800	475,200 52,800
Replacement Reserve Withdrawals (ideally tied to CNA) Replacement Reserve Interest	}		-	-	-	-	-	-	-	-	-	-
RR Running Balance		RR Balance/Unit	<b>52,800</b> \$600	<b>105,600</b> \$1,200	<b>158,400</b> \$1,800	<b>211,200</b> \$2,400	<b>264,000</b> \$3,000	<b>316,800</b> \$3,600	<b>369,600</b> \$ <i>4,200</i>	<b>422,400</b> \$4,800	<b>475,200</b> \$5,400	<b>528,000</b> \$6,000
OPERATING RESERVE - RUNNING BALANCE Operating Reserve Starting Balance	1		-	-	-	φ <u>ε</u> , 100			<b>-</b>	• · · · · ·	-	<b>-</b>
Operating Reserve Deposits Operating Reserve Withdrawals	]		-	-	-	-	-	-	-	-	- -	-
Operating Reserve Interest	]											
	OR Balance a	as a % of Prior Yr Op Exps + Debt Service	-	0.0%	0.0%	0.0%	0.0%	0.0%	0.0%	0.0%	0.0%	0.0%
OTHER REGULERO DESERVE 4 DUNINING BALANCE				_	_ [	_	-	-	-	-	-	-
Other Reserve 1 Deposits  Other Reserve 1 Deposits								i		i	†	
Other Reserve 1 Starting Balance Other Reserve 1 Deposits Other Reserve 1 Withdrawals			-	-	-	-	-	-	-	-	-	
Other Reserve 1 Starting Balance Other Reserve 1 Deposits			-			-	-	-	-	-	-	-
Other Reserve 1 Starting Balance Other Reserve 1 Deposits Other Reserve 1 Withdrawals Other Reserve 1 Interest  Other Required Reserve 1 Running Balance OTHER RESERVE 2 - RUNNING BALANCE	]		-		-	-	-	-	- -	-	-	-
Other Reserve 1 Starting Balance Other Reserve 1 Deposits Other Reserve 1 Withdrawals Other Reserve 1 Interest  Other Required Reserve 1 Running Balance			-	-		-		- - -	- -	- - -	- - -	-

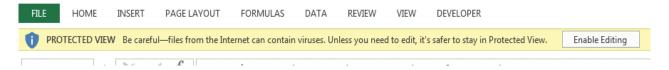
Total # Units:	22											
iotai ii ointo.	88		Year 11	Year 12	Year 13	Year 14	Year 15	Year 16	Year 17	Year 18	Year 19	Year 20
	% annual	Comments	2033	2034	2035	2036	2037	2038	2039	2040	2041	2042
INCOME  Decidential Tenent Bonto	increase	Comments (related to annual inc assumptions)	Total	Total	Total	Total	Total	Total	Total	Total	Total	Total
Residential - Tenant Rents Residential - Tenant Assistance Payments (Non-LOSP)	2.0%	from 'Commercial Op. Budget' Worksheet;	399,679 1,056,854	407,673 1,077,991	415,826 1,099,550	424,143 1,121,541	432,625 1,143,972	441,278 1,166,852	450,103 1,190,189	459,106 1,213,993	468,288 1,238,272	477,653 1,263,038
Commercial Space Residential Parking	2.0%	Commercial to Residential allocation: 100%	191,482 -	195,312 -	199,218	203,202	207,266	211,412 -	215,640 -	219,953 -	224,352	228,839
Miscellaneous Rent Income Supportive Services Income	2.0% 2.0%		780 -	796 -	812 -	828 -	844	861 -	879 -	896 -	914 -	932
Interest Income - Project Operations  Laundry and Vending	2.0%		- 1,828	- 1,865	- 1,902	- 1,940	- 1,979	- 2,019	- 2,059	- 2,100	- 2,142	- 2,185
Tenant Charges Miscellaneous Residential Income	2.0%		-	-	-	-	-	-	-	-	-	-
Other Commercial Income	3.0%	from 'Commercial Op. Budget' Worksheet; Commercial to Residential allocation: 100%	15,735	16,207	16,207	16,207	16,207	16,207	16,694	16,694	16,694	16,694
Withdrawal from Capitalized Reserve (deposit to operating account)  Gross Potential Income	n/a	Link from Reserve Section below, as applicable	1,666,358	1,699,843	1,733,516	1,767,862	1,802,895	1,838,629	1,875,563	1,912,741	1,950,662	1,989,341
Vacancy Loss - Residential - Tenant Rents Vacancy Loss - Residential - Tenant Assistance Payments	n/a n/a	Enter formulas manually per relevant MOH policy; annual incrementing usually not	(7,994)	(8,153)	(8,317)	(8,483)	(8,653)	(8,826)	(9,002)	(9,182)	(9,366)	(9,553)
Vacancy Loss - Residential - Terrant Assistance Payments Vacancy Loss - Commercial  EFFECTIVE GROSS INCOME	n/a	appropriate	(21,137) (95,741) 1,541,487	(21,560) (97,656) 1,572,474	(21,991) (99,609) 1,603,599	(22,431) (101,601) <b>1,635,347</b>	(22,879) (103,633) 1,667,730	(23,337) (105,706) <b>1,700,760</b>	(23,804) (107,820) <b>1,734,937</b>	(24,280) (109,976) 1,769,302	(24,765) (112,176) <b>1,804,355</b>	(25,261) (114,419) 1,840,108
OPERATING EXPENSES			1,011,101	.,0.2,	1,000,000	1,000,011	1,001,100	1,1 00,1 00	1,101,001	1,1 00,002	1,00 1,000	1,010,100
Management  Management Fee	3.0%	1st Year to be set according to HUD schedule.	97,306	100,225	103,232	106,329	109,519	112,805	116,189	119,674	123,265	126,963
Asset Management Fee  Sub-total Management Expenses	3.0%	per MOHCD policy	30,467 <b>127,773</b>	31,381 <b>131,606</b>	32,322 <b>135,554</b>	33,292 139,621	34,290 <b>143,809</b>	35,319 <b>148,124</b>	36,379 <b>152,567</b>	37,470 <b>157,144</b>	38,594 <b>161,859</b>	39,752 <b>166,715</b>
Salaries/Benefits  Office Salaries	3.0%		57,405	59,128	60,901	62,728	64,610	66,549	68,545	70,601	72,719	74,901
Manager's Salary Health Insurance and Other Benefits	3.0%		82,315 60,101	84,784 61,904	87,328 63,761	89,948 65,674	92,646 67,645	95,426 69,674	98,288 71,764	101,237 73,917	104,274 76,135	107,402 78,419
Other Salaries/Benefits Administrative Rent-Free Unit	3.0%		5,260	5,418	5,580	5,748	5,920	6,098	6,281	6,469	6,663	6,863
Sub-total Salaries/Benefits Administration			205,082	211,234	217,571	224,098	230,821	237,746	244,878	252,225	259,791	267,585
Advertising and Marketing	3.0%		4,032	4,153	4,277	4,406	4,538	4,674	4,814	4,959	5,107	5,261
Office Expenses Office Rent	3.0%		39,815	41,009	42,240	43,507	44,812	46,156	47,541	48,967	50,436	51,949
Legal Expense - Property Audit Expense	3.0%		4,032 31,676	4,153 32,626	4,277 33,605	4,406 34,613	4,538 35,652	4,674 36,721	4,814 37,823	4,959 38,958	5,107 40,126	5,261 41,330
Bookkeeping/Accounting Services Bad Debts	3.0%		13,482 11,279	13,887 11,618	14,303 11,966	14,732 12,325	15,174 12,695	15,630 13,076	16,098 13,468	16,581 13,872	17,079 14,289	17,591 14,717
Miscellaneous  Sub-total Administration Expenses	3.0%		15,290 <b>119,606</b>	15,748 <b>123,194</b>	16,221 <b>126,890</b>	16,708 <b>130,697</b>	17,209 <b>134,617</b>	17,725 <b>138,656</b>	18,257 <b>142,816</b>	18,804 <b>147,100</b>	19,369 <b>151,513</b>	19,950 <b>156,059</b>
Utilities Electricity	3.0%		47,260	48,678	50,138	51,642	53,192	54,787	56,431	58,124	59,868	61,664
Water Gas	3.0% 3.0%		36,989 21,165	38,098 21,800	39,241 22,454	40,418 23,128	41,631 23,822	42,880 24,536	44,166 25,273	45,491 26,031	46,856 26,812	48,262 27,616
Sewer Sub-total Utilities	3.0%		50,867 <b>156,281</b>	52,393 <b>160,970</b>	53,965 <b>165,799</b>	55,584 <b>170,773</b>	57,252 <b>175,896</b>	58,969 <b>181,173</b>	60,738 <b>186,608</b>	62,560 <b>192,206</b>	64,437 <b>197,973</b>	66,370 <b>203,912</b>
Taxes and Licenses Real Estate Taxes	3.0%		9,109	9,382	9,664	9,954	10,252	10,560	10,877	11,203	11,539	11,885
Payroll Taxes Miscellaneous Taxes, Licenses and Permits	3.0%		17,371 6,920	17,893 7,127	18,429 7,341	18,982 7,561	19,552 7,788	20,138	20,742	21,365 8,511	22,006 8,766	22,666 9,029
Sub-total Taxes and Licenses Insurance	J.U /0		33,400	34,402	35,434	36,497	37,592	38,720	39,882	41,078	42,311	43,580
Property and Liability Insurance	3.0%		116,937	120,445	124,058	127,780	131,613	135,562	139,629	143,818	148,132	152,576
Fidelity Bond Insurance Worker's Compensation  Director's & Officers' Liability Insurance	3.0%		-	-	-	-	-	-	-	-	-	-
Director's & Officers' Liability Insurance  Sub-total Insurance	3.0%		116,937	- 120,445	124,058	- 127,780	- 131,613	- 135,562	- 139,629	- 143,818	- 148,132	152,576
Maintenance & Repair Payroll	3.0%		87,355	89,975	92,674	95,455	98,318	101,268	104,306	107,435	110,658	113,978
Supplies Contracts	3.0% 3.0%		- 136,934	- 141,042	- 145,274	- 149,632	- 154,121	- 158,744	- 163,507	- 168,412	- 173,464	- 178,668
Garbage and Trash Removal Security Payroll/Contract	3.0% 3.0%		51,738	53,290	54,889 -	56,536 -	58,232	59,979 -	61,778	63,631	65,540 -	67,506
HVAC Repairs and Maintenance  Vehicle and Maintenance Equipment Operation and Repairs	3.0%		-	-	-	-	-	-	-	-	-	
Miscellaneous Operating and Maintenance Expenses  Sub-total Maintenance & Repair Expenses	3.0%		- 276,027	284,308	292,837	- 301,622	- 310,671	- 319,991	- 329,591	- 339,478	349,663	360,153
Supportive Services	3.0%		51,069	52,601	54,179	55,804	57,478	59,203	60,979	62,808	64,692	66,633
Commercial Expenses		from 'Commercial Op. Budget' Worksheet; Commercial to Residential allocation: 100%	10,007	10,307	10,616	10,935	11,263	11,601	11,949	12,307	12,676	13,057
TOTAL OPERATING EXPENSES  PURA (w/o Posonyos/GL Base Pont/Bond Foos)			1,096,182	1,129,067	1,162,939	1,197,827	1,233,762	1,270,775	1,308,898	1,348,165	1,388,610	1,430,268
PUPA (w/o Reserves/GL Base Rent/Bond Fees) Reserves/Ground Lease Base Rent/Bond Fees	1		iple cells.					1				
Ground Lease Base Rent  Bond Monitoring Fee			5,000	5,000	5,000	5,000	5,000	5,000	5,000	5,000	5,000	5,000
Replacement Reserve Deposit Operating Reserve Deposit			52,800	52,800	52,800	52,800	52,800	52,800 -	52,800	52,800	52,800	52,800
Other Required Reserve 1 Deposit Other Required Reserve 2 Deposit			-	-	-	-	-	-	-	-	-	-
Required Reserve Deposit/s, Commercial Sub-total Reserves/Ground Lease Base Rent/Bond Fees		from 'Commercial Op. Budget' Worksheet; Commercial to Residential allocation: 100%	57,800	- 57,800	- 57,800	- 57,800	- 57,800	- 57,800	- 57,800	- 57,800	- 57,800	- 57,800
TOTAL OPERATING EXPENSES (w/ Reserves/GL Base Rent/ Bon			1,153,982	1,186,867	1,220,739	1,255,627	1,291,562	1,328,575	1,366,698	1,405,965	1,446,410	1,488,068
PUPA (w/ Reserves/GL Base Rent/Bond Fees) NET OPERATING INCOME (INCOME minus OP EXPENSES)			387,505	385,607	382,860	379,720	376,168	372,185	368,239	363,337	357,945	352,039
DEBT SERVICE/MUST PAY PAYMENTS ("hard debt"/amortized loa	ana)			,	,	2.5,0						,
Hard Debt - First Lender	alis)		iple cells.					004 004	224 024			
Hard Debt - Second Lender (HCD Program 0.42% pymt, or other 2nd L	]	Enter comments re: annual increase, etc.  Enter comments re: annual increase, etc.	321,924 -	321,924	321,924	321,924	321,924	321,924	321,924 -	321,924 -	321,924	321,924
Hard Debt - Second Lender (HCD Program 0.42% pymt, or other 2nd L Hard Debt - Third Lender (Other HCD Program, or other 3rd Lender) Hard Debt - Fourth Lender	]	Enter comments re: annual increase, etc.  Enter comments re: annual increase, etc.  Enter comments re: annual increase, etc.	<u> </u>	321,924 - - -		321,924	321,924 - - -	321,924		321,924	321,924	321,924
Hard Debt - Third Lender (Other HCD Program, or other 3rd Lender) Hard Debt - Fourth Lender  Commercial Hard Debt Service	_ender)   	Enter comments re: annual increase, etc.  Enter comments re: annual increase, etc.	321,924	-	- - -	- - -	- - -	- - -	- - -	- - -	-	- - -
Hard Debt - Third Lender (Other HCD Program, or other 3rd Lender) Hard Debt - Fourth Lender  Commercial Hard Debt Service  TOTAL HARD DEBT SERVICE	_ender)   	Enter comments re: annual increase, etc.  Enter comments re: annual increase, etc.  Enter comments re: annual increase, etc.  from 'Commercial Op. Budget' Worksheet;	321,924 - - - - - 321,924	- - - - 321,924	- - - 321,924	- - - 321,924	- - - - 321,924	- - - 321,924	- - - - 321,924	- - - 321,924	- - - 321,924	- - - 321,924
Hard Debt - Third Lender (Other HCD Program, or other 3rd Lender) Hard Debt - Fourth Lender  Commercial Hard Debt Service	_ender)   	Enter comments re: annual increase, etc.  Enter comments re: annual increase, etc.  Enter comments re: annual increase, etc.  from 'Commercial Op. Budget' Worksheet;	321,924	-	- - -	- - -	- - -	- - -	- - -	- - -	-	- - - 321,924 30,115
Hard Debt - Third Lender (Other HCD Program, or other 3rd Lender) Hard Debt - Fourth Lender  Commercial Hard Debt Service  TOTAL HARD DEBT SERVICE  CASH FLOW (NOI minus DEBT SERVICE)	ender)	Enter comments re: annual increase, etc. Enter comments re: annual increase, etc. Enter comments re: annual increase, etc. from 'Commercial Op. Budget' Worksheet; Commercial to Residential allocation: 100%  DSCR:	321,924 - - - - 321,924 65,581	- - - 321,924 63,683	- - - 321,924 60,936	- - - 321,924 57,796	- - - 321,924 54,244	- - - 321,924 50,261	- - - 321,924 46,315	- - - 321,924 41,413	- - 321,924 36,021	- - - 321,924 30,115
Hard Debt - Third Lender (Other HCD Program, or other 3rd Lender) Hard Debt - Fourth Lender  Commercial Hard Debt Service  TOTAL HARD DEBT SERVICE  CASH FLOW (NOI minus DEBT SERVICE)  USES OF CASH FLOW BELOW (This row also shows DSCR.) USES THAT PRECEDE MOHCD DEBT SERVICE IN WATERFALL	ender)	Enter comments re: annual increase, etc.  Enter comments re: annual increase, etc.  Enter comments re: annual increase, etc.  from 'Commercial Op. Budget' Worksheet;  Commercial to Residential allocation: 100%  DSCR:	321,924 - - - - 321,924 65,581 1.204 iple cells.	321,924 63,683 1.198	321,924 60,936 1.189	- - - 321,924 57,796	321,924 54,244 1.168	321,924 50,261 1.156	321,924 46,315 1.144	321,924 41,413 1.129	321,924 36,021 1.112	321,924 30,115
Hard Debt - Third Lender (Other HCD Program, or other 3rd Lender) Hard Debt - Fourth Lender  Commercial Hard Debt Service  TOTAL HARD DEBT SERVICE  CASH FLOW (NOI minus DEBT SERVICE)  USES OF CASH FLOW BELOW (This row also shows DSCR.) USES THAT PRECEDE MOHCD DEBT SERVICE IN WATERFALL  "Below-the-line" Asset Mgt fee (uncommon in new projects, see policy) Partnership Management Fee (see policy for limits)	ender)	Enter comments re: annual increase, etc.  Enter comments re: annual increase, etc.  Enter comments re: annual increase, etc.  from 'Commercial Op. Budget' Worksheet;  Commercial to Residential allocation: 100%  DSCR:  per MOHCD policy  per MOHCD policy	321,924 - - - - 321,924 65,581 1.204 iple cells.	321,924 63,683 1.198	321,924 60,936 1.189	- - - 321,924 57,796	321,924 54,244 1.168	321,924 50,261 1.156	321,924 46,315 1.144	321,924 41,413 1.129	321,924 36,021 1.112	321,924 30,115
Hard Debt - Third Lender (Other HCD Program, or other 3rd Lender) Hard Debt - Fourth Lender  Commercial Hard Debt Service  TOTAL HARD DEBT SERVICE  CASH FLOW (NOI minus DEBT SERVICE)  USES OF CASH FLOW BELOW (This row also shows DSCR.) USES THAT PRECEDE MOHCD DEBT SERVICE IN WATERFALL  "Below-the-line" Asset Mgt fee (uncommon in new projects, see policy) Partnership Management Fee (see policy for limits) Investor Service Fee (aka "LP Asset Mgt Fee") (see policy for limits) Other Payments	ender)	Enter comments re: annual increase, etc.  Enter comments re: annual increase, etc.  Enter comments re: annual increase, etc.  from 'Commercial Op. Budget' Worksheet;  Commercial to Residential allocation: 100%   DSCR:  per MOHCD policy  per MOHCD policy  per MOHCD policy no annual increase  2%	321,924 - - - - 321,924 65,581 1.204 iple cells.	321,924 63,683 1.198	321,924 60,936 1.189	- - - 321,924 57,796	321,924 54,244 1.168	321,924 50,261 1.156	321,924 46,315 1.144	321,924 41,413 1.129	321,924 36,021 1.112	321,924 30,115
Hard Debt - Third Lender (Other HCD Program, or other 3rd Lender) Hard Debt - Fourth Lender  Commercial Hard Debt Service  TOTAL HARD DEBT SERVICE  CASH FLOW (NOI minus DEBT SERVICE)  USES OF CASH FLOW BELOW (This row also shows DSCR.) USES THAT PRECEDE MOHCD DEBT SERVICE IN WATERFALL  "Below-the-line" Asset Mgt fee (uncommon in new projects, see policy) Partnership Management Fee (see policy for limits) Investor Service Fee (aka "LP Asset Mgt Fee") (see policy for limits) Other Payments Non-amortizing Loan Pmnt - Lender 1 Non-amortizing Loan Pmnt - Lender 2 Deferred Developer Fee (Enter amt <= Max Fee from row 131)  TOTAL PAYMENTS PRECEDING MOHCD	3.5% 0.0%	Enter comments re: annual increase, etc.  Enter comments re: annual increase, etc.  Enter comments re: annual increase, etc.  from 'Commercial Op. Budget' Worksheet; Commercial to Residential allocation: 100%   DSCR:  per MOHCD policy per MOHCD policy per MOHCD policy no annual increase  2%  Enter comments re: annual increase, etc.  Enter comments re: annual increase, etc.	321,924  321,924 65,581 1.204 iple cells. 31,900	- - - 321,924 63,683 1.198 33,000	- - - 321,924 60,936 1.189 34,150	- - - 321,924 57,796 1.18 35,340	- - - 321,924 54,244 1.168 36,570	- - - 321,924 50,261 1.156 37,850	321,924 46,315 1.144 39,170	- - - 321,924 41,413 1.129 40,540	- - - 321,924 36,021 1.112 41,950	321,924 30,115 1.094 43,410
Hard Debt - Third Lender (Other HCD Program, or other 3rd Lender) Hard Debt - Fourth Lender  Commercial Hard Debt Service  TOTAL HARD DEBT SERVICE  CASH FLOW (NOI minus DEBT SERVICE)  USES OF CASH FLOW BELOW (This row also shows DSCR.) USES THAT PRECEDE MOHCD DEBT SERVICE IN WATERFALL  "Below-the-line" Asset Mgt fee (uncommon in new projects, see policy) Partnership Management Fee (see policy for limits) Investor Service Fee (aka "LP Asset Mgt Fee") (see policy for limits) Other Payments Non-amortizing Loan Pmnt - Lender 1 Non-amortizing Loan Pmnt - Lender 2 Deferred Developer Fee (Enter amt <= Max Fee from row 131)  TOTAL PAYMENTS PRECEDING MOHCD RESIDUAL RECEIPTS (CASH FLOW minus PAYMENTS PRECEDING	3.5% 0.0%	Enter comments re: annual increase, etc.  Enter comments re: annual increase, etc.  Enter comments re: annual increase, etc.  from 'Commercial Op. Budget' Worksheet;  Commercial to Residential allocation: 100%   DSCR:  per MOHCD policy  per MOHCD policy  per MOHCD policy no annual increase  2%  Enter comments re: annual increase, etc.  Enter comments re: annual increase, etc.	321,924 - - - - 321,924 65,581 1.204 iple cells.	- - - 321,924 63,683 1.198	- - - 321,924 60,936 1.189 34,150	- - - 321,924 57,796 1.18	- - - 321,924 54,244 1.168	- - - 321,924 50,261 1.156	- - - 321,924 46,315 1.144 39,170	- - - 321,924 41,413 1.129 40,540	- - 321,924 36,021 1.112 41,950	- - - 321,924 30,115 1.094 43,410
Hard Debt - Third Lender (Other HCD Program, or other 3rd Lender) Hard Debt - Fourth Lender  Commercial Hard Debt Service  TOTAL HARD DEBT SERVICE  CASH FLOW (NOI minus DEBT SERVICE)  USES OF CASH FLOW BELOW (This row also shows DSCR.) USES THAT PRECEDE MOHCD DEBT SERVICE IN WATERFALL  "Below-the-line" Asset Mgt fee (uncommon in new projects, see policy) Partnership Management Fee (see policy for limits) Investor Service Fee (aka "LP Asset Mgt Fee") (see policy for limits) Other Payments Non-amortizing Loan Pmnt - Lender 1 Non-amortizing Loan Pmnt - Lender 2 Deferred Developer Fee (Enter amt <= Max Fee from row 131)  TOTAL PAYMENTS PRECEDING MOHCD RESIDUAL RECEIPTS (CASH FLOW minus PAYMENTS PRECEDII Does Project have a MOHCD Residual Receipt Obligation? Will Project Defer Developer Fee?	3.5% 0.0%	Enter comments re: annual increase, etc.  Enter comments re: annual increase, etc.  Enter comments re: annual increase, etc.  from 'Commercial Op. Budget' Worksheet;  Commercial to Residential allocation: 100%   DSCR:  per MOHCD policy per MOHCD policy per MOHCD policy no annual increase  Enter comments re: annual increase, etc.  Enter comments re: annual increase, etc.	321,924  321,924 65,581 1.204 iple cells. 31,900	- - - 321,924 63,683 1.198 33,000	- - - 321,924 60,936 1.189 34,150	- - - 321,924 57,796 1.18 35,340	- - - 321,924 54,244 1.168 36,570	- - - 321,924 50,261 1.156 37,850	321,924 46,315 1.144 39,170	- - - 321,924 41,413 1.129 40,540	- - - 321,924 36,021 1.112 41,950	- - - 321,924 30,115 1.094 43,410
Hard Debt - Third Lender (Other HCD Program, or other 3rd Lender) Hard Debt - Fourth Lender  Commercial Hard Debt Service  TOTAL HARD DEBT SERVICE  CASH FLOW (NOI minus DEBT SERVICE)  USES OF CASH FLOW BELOW (This row also shows DSCR.) USES THAT PRECEDE MOHCD DEBT SERVICE IN WATERFALL  "Below-the-line" Asset Mgt fee (uncommon in new projects, see policy) Partnership Management Fee (see policy for limits) Investor Service Fee (aka "LP Asset Mgt Fee") (see policy for limits) Other Payments Non-amortizing Loan Pmnt - Lender 1 Non-amortizing Loan Pmnt - Lender 2 Deferred Developer Fee (Enter amt <= Max Fee from row 131)  TOTAL PAYMENTS PRECEDING MOHCD RESIDUAL RECEIPTS (CASH FLOW minus PAYMENTS PRECEDING Does Project have a MOHCD Residual Receipt Obligation?	3.5% 0.0%	Enter comments re: annual increase, etc.  Enter comments re: annual increase, etc.  Enter comments re: annual increase, etc.  from 'Commercial Op. Budget' Worksheet;  Commercial to Residential allocation: 100%   DSCR:  per MOHCD policy per MOHCD policy per MOHCD policy no annual increase  Enter comments re: annual increase, etc.  Enter comments re: annual increase, etc.	321,924  321,924 65,581 1.204 iple cells. 31,900	- - - 321,924 63,683 1.198 33,000	- - - 321,924 60,936 1.189 34,150	- - - 321,924 57,796 1.18 35,340	- - - 321,924 54,244 1.168 36,570	- - - 321,924 50,261 1.156 37,850	321,924 46,315 1.144 39,170	- - - 321,924 41,413 1.129 40,540	- - - 321,924 36,021 1.112 41,950	- - - 321,924 30,115 1.094 43,410
Hard Debt - Third Lender (Other HCD Program, or other 3rd Lender) Hard Debt - Fourth Lender  Commercial Hard Debt Service  TOTAL HARD DEBT SERVICE  CASH FLOW (NOI minus DEBT SERVICE)  USES OF CASH FLOW BELOW (This row also shows DSCR.) USES THAT PRECEDE MOHCD DEBT SERVICE IN WATERFALL  "Below-the-line" Asset Mgt fee (uncommon in new projects, see policy) Partnership Management Fee (see policy for limits) Investor Service Fee (aka "LP Asset Mgt Fee") (see policy for limits) Other Payments Non-amortizing Loan Pmnt - Lender 1 Non-amortizing Loan Pmnt - Lender 2 Deferred Developer Fee (Enter amt <= Max Fee from row 131)  TOTAL PAYMENTS PRECEDING MOHCD RESIDUAL RECEIPTS (CASH FLOW minus PAYMENTS PRECEDII Does Project have a MOHCD Residual Receipt Obligation? Will Project Defer Developer Fee? Residual Receipts split for all years Lender/Owner	3.5% 0.0% NG MOHCE Yes No 67% / 33%	Enter comments re: annual increase, etc.  Enter comments re: annual increase, etc.  Enter comments re: annual increase, etc.  from 'Commercial Op. Budget' Worksheet; Commercial to Residential allocation: 100%   DSCR:  per MOHCD policy per MOHCD policy per MOHCD policy no annual increase  Enter comments re: annual increase, etc.  Enter comments re: annual increase, etc.	321,924  321,924 65,581 1.204 iple cells. 31,900	- - - 321,924 63,683 1.198 33,000	- - - 321,924 60,936 1.189 34,150	- - - 321,924 57,796 1.18 35,340	- - - 321,924 54,244 1.168 36,570	- - - 321,924 50,261 1.156 37,850	321,924 46,315 1.144 39,170	- - - 321,924 41,413 1.129 40,540	- - - 321,924 36,021 1.112 41,950	- - - 321,924 30,115 1.094 43,410
Hard Debt - Third Lender (Other HCD Program, or other 3rd Lender) Hard Debt - Fourth Lender  Commercial Hard Debt Service  TOTAL HARD DEBT SERVICE  CASH FLOW (NOI minus DEBT SERVICE)  USES OF CASH FLOW BELOW (This row also shows DSCR.) USES THAT PRECEDE MOHCD DEBT SERVICE IN WATERFALL  "Below-the-line" Asset Mgt fee (uncommon in new projects, see policy) Partnership Management Fee (see policy for limits) Investor Service Fee (aka "LP Asset Mgt Fee") (see policy for limits) Other Payments Non-amortizing Loan Pmnt - Lender 1 Non-amortizing Loan Pmnt - Lender 2 Deferred Developer Fee (Enter amt <= Max Fee from row 131)  TOTAL PAYMENTS PRECEDING MOHCD RESIDUAL RECEIPTS (CASH FLOW minus PAYMENTS PRECEDII Does Project have a MOHCD Residual Receipt Obligation? Will Project Defer Developer Fee? Residual Receipts split for all years Lender/Owner	3.5% 0.0% NG MOHCE Yes No 67% / 33%	Enter comments re: annual increase, etc.  Enter comments re: annual increase, etc.  Enter comments re: annual increase, etc.  from 'Commercial Op. Budget' Worksheet;  Commercial to Residential allocation: 100%   DSCR:  per MOHCD policy per MOHCD policy per MOHCD policy no annual increase  Enter comments re: annual increase, etc.  Enter comments re: annual increase, etc.	321,924  321,924 65,581 1.204 iple cells. 31,900	321,924 63,683 1.198 33,000 33,000 30,683	- - - 321,924 60,936 1.189 34,150 26,786	- - - 321,924 57,796 1.18 35,340 35,340 22,456	- - - 321,924 54,244 1.168 36,570	- - - 321,924 50,261 1.156 37,850	321,924 46,315 1.144 39,170	- - - 321,924 41,413 1.129 40,540	- - - 321,924 36,021 1.112 41,950	- - - 321,924 30,115 1.094 43,410
Hard Debt - Third Lender (Other HCD Program, or other 3rd Lender) Hard Debt - Fourth Lender  Commercial Hard Debt Service  TOTAL HARD DEBT SERVICE  CASH FLOW (NOI minus DEBT SERVICE)  USES OF CASH FLOW BELOW (This row also shows DSCR.) USES THAT PRECEDE MOHCD DEBT SERVICE IN WATERFALL  "Below-the-line" Asset Mgt fee (uncommon in new projects, see policy) Partnership Management Fee (see policy for limits) Investor Service Fee (aka "LP Asset Mgt Fee") (see policy for limits) Other Payments Non-amortizing Loan Pmnt - Lender 1 Non-amortizing Loan Pmnt - Lender 2 Deferred Developer Fee (Enter amt <= Max Fee from row 131)  TOTAL PAYMENTS PRECEDING MOHCD RESIDUAL RECEIPTS (CASH FLOW minus PAYMENTS PRECEDII Does Project have a MOHCD Residual Receipt Obligation? Will Project Defer Developer Fee? Residual Receipts split for all years Lender/Owner	3.5% 0.0% NG MOHCE Yes No 67% / 33%	Enter comments re: annual increase, etc.  Enter comments re: annual increase, etc.  Enter comments re: annual increase, etc.  from 'Commercial Op. Budget' Worksheet; Commercial to Residential allocation: 100%   DSCR:  per MOHCD policy per MOHCD policy per MOHCD policy no annual increase  Enter comments re: annual increase, etc.  Enter comments re: annual increase, etc.	321,924  321,924 65,581 1.204 iple cells. 31,900	321,924 63,683 1.198 33,000 33,000 30,683	- - - 321,924 60,936 1.189 34,150 26,786	- - - 321,924 57,796 1.18 35,340 35,340 22,456	- - - 321,924 54,244 1.168 36,570	- - - 321,924 50,261 1.156 37,850	321,924 46,315 1.144 39,170	- - - 321,924 41,413 1.129 40,540	- - - 321,924 36,021 1.112 41,950	- - - 321,924 30,115 1.094 43,410
Hard Debt - Third Lender (Other HCD Program, or other 3rd Lender) Hard Debt - Fourth Lender  Commercial Hard Debt Service  TOTAL HARD DEBT SERVICE  CASH FLOW (NOI minus DEBT SERVICE)  USES OF CASH FLOW BELOW (This row also shows DSCR.) USES THAT PRECEDE MOHCD DEBT SERVICE IN WATERFALL  "Below-the-line" Asset Mgt fee (uncommon in new projects, see policy) Partnership Management Fee (see policy for limits) Investor Service Fee (aka "LP Asset Mgt Fee") (see policy for limits) Other Payments Non-amortizing Loan Pmnt - Lender 1 Non-amortizing Loan Pmnt - Lender 2 Deferred Developer Fee (Enter amt <= Max Fee from row 131)  TOTAL PAYMENTS PRECEDING MOHCD RESIDUAL RECEIPTS (CASH FLOW minus PAYMENTS PRECEDING Does Project have a MOHCD Residual Receipt Obligation? Will Project Defer Developer Fee? Residual Receipts split for all years Lender/Owner	3.5% 0.0% NG MOHCE Yes No 67% / 33%	Enter comments re: annual increase, etc.  Enter comments re: annual increase, etc.  Enter comments re: annual increase, etc.  from 'Commercial Op. Budget' Worksheet;  Commercial to Residential allocation: 100%   DSCR:  per MOHCD policy per MOHCD policy per MOHCD policy no annual increase  Enter comments re: annual increase, etc.  Enter comments re: annual increase, etc.	321,924	321,924 63,683 1.198 33,000 30,683	- - - 321,924 60,936 1.189 34,150 26,786			- - - 321,924 50,261 1.156 37,850 12,411	- - 321,924 46,315 1.144 39,170 39,170 7,145		- - - 321,924 36,021 1.112 41,950	- - - 321,924 30,115 1.094 43,410
Hard Debt - Third Lender (Other HCD Program, or other 3rd Lender) Hard Debt - Fourth Lender  Commercial Hard Debt Service  TOTAL HARD DEBT SERVICE  CASH FLOW (NOI minus DEBT SERVICE)  USES OF CASH FLOW BELOW (This row also shows DSCR.) USES THAT PRECEDE MOHCD DEBT SERVICE IN WATERFALL "Below-the-line" Asset Mgt fee (uncommon in new projects, see policy) Partnership Management Fee (see policy for limits) Investor Service Fee (aka "LP Asset Mgt Fee") (see policy for limits) Other Payments Non-amortizing Loan Pmnt - Lender 1 Non-amortizing Loan Pmnt - Lender 2 Deferred Developer Fee (Enter amt <= Max Fee from row 131)  TOTAL PAYMENTS PRECEDING MOHCD RESIDUAL RECEIPTS (CASH FLOW minus PAYMENTS PRECEDII Does Project have a MOHCD Residual Receipt Obligation? Will Project Defer Developer Fee? Residual Receipts split for all years Lender/Owner  MOHCD RESIDUAL RECEIPTS DEBT SERVICE  MOHCD Residual Receipts Amount Due Proposed MOHCD Residual Receipts Amount to Residual Ground Lease  NON-MOHCD RESIDUAL RECEIPTS DEBT SERVICE	3.5% 0.0% NG MOHCE Yes No 67% / 33% Dist. Soft Debt Loans	Enter comments re: annual increase, etc. Enter comments re: annual increase, etc. Enter comments re: annual increase, etc. from 'Commercial Op. Budget' Worksheet; Commercial to Residential allocation: 100%   DSCR:  per MOHCD policy per MOHCD policy per MOHCD policy no annual increase  2% Enter comments re: annual increase, etc. Enter comments re: annual increase, etc.  SALIocation per pro rata share of all soft debt loans, and MOHCD residual receipts policy  Proposed Total MOHCD Amt Due less Loan Repayment	321,924  321,924 65,581 1.204 iple cells. 31,900 33,681	321,924 63,683 1.198 33,000 30,683	- - - 321,924 60,936 1.189 34,150 26,786			321,924 50,261 1.156 37,850 37,850 12,411	321,924 46,315 1.144 39,170 39,170 7,145		321,924 36,021 1.112 41,950 (5,929)	
Hard Debt - Third Lender (Other HCD Program, or other 3rd Lender) Hard Debt - Fourth Lender  Commercial Hard Debt Service  TOTAL HARD DEBT SERVICE  CASH FLOW (NOI minus DEBT SERVICE)  USES OF CASH FLOW BELOW (This row also shows DSCR.) USES THAT PRECEDE MOHCD DEBT SERVICE IN WATERFALL "Below-the-line" Asset Mgt fee (uncommon in new projects, see policy) Partnership Management Fee (see policy for limits) Investor Service Fee (aka "LP Asset Mgt Fee") (see policy for limits) Other Payments Non-amortizing Loan Pmnt - Lender 1 Non-amortizing Loan Pmnt - Lender 2 Deferred Developer Fee (Enter amt <= Max Fee from row 131)  TOTAL PAYMENTS PRECEDING MOHCD RESIDUAL RECEIPTS (CASH FLOW minus PAYMENTS PRECEDII Does Project have a MOHCD Residual Receipt Obligation? Will Project Defer Developer Fee? Residual Receipts split for all years Lender/Owner  MOHCD Residual Receipts Amount Due Proposed MOHCD Residual Receipts Amount to Loan Repayment Proposed MOHCD Residual Receipts Amount to Residual Ground Lease  NON-MOHCD RESIDUAL RECEIPTS DEBT SERVICE  HCD Residual Receipts Amount Due Lender 4 Residual Receipts Amount Due Lender 4 Residual Receipts Due	3.5% 0.0% NG MOHCE Yes No 67% / 33% Dist. Soft Debt Loans 100.00% 0.00%	Enter comments re: annual increase, etc. Enter comments re: annual increase, etc. Enter comments re: annual increase, etc. from 'Commercial Op. Budget' Worksheet; Commercial to Residential allocation: 100%   DSCR:  per MOHCD policy per MOHCD policy per MOHCD policy no annual increase  2% Enter comments re: annual increase, etc. Enter comments re: annual increase, etc.  Enter comments re: annual increase, etc.  Allocation per pro rata share of all soft debt loans, and MOHCD residual receipts policy  Proposed Total MOHCD Amt Due less Loan Repayment  No HCD Financing	321,924	321,924 63,683 1.198 33,000 30,683				- - - 321,924 50,261 1.156 37,850 12,411	- - - 321,924 46,315 1.144 39,170 7,145 4,764 4,764 - -		- - - 321,924 36,021 1.112 41,950	- - - 321,924 30,115 1.094 43,410
Hard Debt - Third Lender (Other HCD Program, or other 3rd Lender) Hard Debt - Fourth Lender  Commercial Hard Debt Service  TOTAL HARD DEBT SERVICE  CASH FLOW (NOI minus DEBT SERVICE)  USES OF CASH FLOW BELOW (This row also shows DSCR.) USES THAT PRECEDE MOHCD DEBT SERVICE IN WATERFALL "Below-the-line" Asset Mgt fee (uncommon in new projects, see policy) Partnership Management Fee (see policy for limits) Investor Service Fee (aka "LP Asset Mgt Fee") (see policy for limits) Other Payments Non-amortizing Loan Pmnt - Lender 1 Non-amortizing Loan Pmnt - Lender 2 Deferred Developer Fee (Enter amt <= Max Fee from row 131)  TOTAL PAYMENTS PRECEDING MOHCD RESIDUAL RECEIPTS (CASH FLOW minus PAYMENTS PRECEDII Does Project have a MOHCD Residual Receipt Obligation? Will Project Defer Developer Fee? Residual Receipts split for all years Lender/Owner  MOHCD RESIDUAL RECEIPTS DEBT SERVICE  MOHCD Residual Receipts Amount Due  Proposed MOHCD Residual Receipts Amount to Loan Repayment Proposed MOHCD Residual Receipts Amount to Residual Ground Lease  NON-MOHCD RESIDUAL RECEIPTS DEBT SERVICE  HCD Residual Receipts Amount Due	3.5% 0.0% 0.0% 0.00% 0.00% 0.00% 0.00%	Enter comments re: annual increase, etc. Enter comments re: annual increase, etc. Enter comments re: annual increase, etc. from 'Commercial Op. Budget' Worksheet; Commercial to Residential allocation: 100%   DSCR:  per MOHCD policy per MOHCD policy per MOHCD policy no annual increase  2% Enter comments re: annual increase, etc. Enter comments re: annual increase, etc.  Enter comments re: annual increase, etc.  Allocation per pro rata share of all soft debt loans, and MOHCD residual receipts policy  Proposed Total MOHCD Amt Due less Loan Repayment  No HCD Financing	321,924  321,924 65,581 1.204 iple cells. 31,900 33,681	321,924 63,683 1.198 33,000 30,683	- - - 321,924 60,936 1.189 34,150 26,786			321,924 50,261 1.156 37,850 37,850 12,411	321,924 46,315 1.144 39,170 39,170 7,145		321,924 36,021 1.112 41,950 (5,929)	
Hard Debt - Third Lender (Other HCD Program, or other 3rd Lender) Hard Debt - Fourth Lender  Commercial Hard Debt Service  TOTAL HARD DEBT SERVICE  USES OF CASH FLOW BELOW (This row also shows DSCR.) USES THAT PRECEDE MOHCD DEBT SERVICE IN WATERFALL  "Below-the-line" Asset Mgt fee (uncommon in new projects, see policy) Partnership Management Fee (see policy for limits) Investor Service Fee (aka "LP Asset Mgt Fee") (see policy for limits) Other Payments Non-amortizing Loan Pmnt - Lender 1 Non-amortizing Loan Pmnt - Lender 2 Deferred Developer Fee (Enter amt <= Max Fee from row 131)  TOTAL PAYMENTS PRECEDING MOHCD RESIDUAL RECEIPTS (CASH FLOW minus PAYMENTS PRECEDING MOHCD RESIDUAL RECEIPTS (CASH FLOW minus PAYMENTS PRECEDING MOHCD RESIDUAL RECEIPTS (Tash Flow minus PAYMENTS PRECEDING MOHCD RESIDUAL RECEIPTS DEBT SERVICE  MOHCD RESIDUAL RECEIPTS DEBT SERVICE  MOHCD Residual Receipts Amount Due Proposed MOHCD Residual Receipts Amount to Residual Ground Lease  NON-MOHCD RESIDUAL RECEIPTS DEBT SERVICE  HCD Residual Receipts Amount Due Lender 4 Residual Receipts Due Lender 5 Residual Receipts Due Lender 5 Residual Receipts Due  Total Non-MOHCD Residual Receipts Debt Service  REMAINDER (Should be zero unless there are distributions	3.5% 0.0% 0.0% 0.00% 0.00% 0.00% 0.00%	Enter comments re: annual increase, etc. Enter comments re: annual increase, etc. Enter comments re: annual increase, etc. from 'Commercial Op. Budget' Worksheet; Commercial to Residential allocation: 100%  DSCR:  per MOHCD policy per MOHCD policy per MOHCD policy no annual increase  2% Enter comments re: annual increase, etc. Enter comments re: annual increase, etc.  Enter comments re: annual increase, etc.  Allocation per pro rata share of all soft debt loans, and MOHCD residual receipts policy  Proposed Total MOHCD Amt Due less Loan Repayment  No HCD Financing	321,924  321,924 65,581 1.204 iple cells.  31,900 33,681  22,454 22,454	321,924 63,683 1.198 33,000 30,683				321,924 50,261 1.156 37,850 37,850 12,411	321,924 46,315 1.144 39,170 39,170 7,145		321,924 36,021 1.112 41,950 (5,929)	
Hard Debt - Third Lender (Other HCD Program, or other 3rd Lender) Hard Debt - Fourth Lender  Commercial Hard Debt Service  TOTAL HARD DEBT SERVICE  CASH FLOW (NOI minus DEBT SERVICE)  USES OF CASH FLOW BELOW (This row also shows DSCR.) USES THAT PRECEDE MOHCD DEBT SERVICE IN WATERFALL  "Below-the-line" Asset Mgt fee (uncommon in new projects, see policy) Partnership Management Fee (see policy for limits) Investor Service Fee (aka "LP Asset Mgt Fee") (see policy for limits) Other Payments  Non-amortizing Loan Pmnt - Lender 1 Non-amortizing Loan Pmnt - Lender 2 Deferred Developer Fee (Enter amt <= Max Fee from row 131)  TOTAL PAYMENTS PRECEDING MOHCD RESIDUAL RECEIPTS (CASH FLOW minus PAYMENTS PRECEDING Does Project have a MOHCD Residual Receipt Obligation? Will Project Defer Developer Fee? Residual Receipts split for all years Lender/Owner  MOHCD RESIDUAL RECEIPTS DEBT SERVICE  MOHCD Residual Receipts Amount Due  Proposed MOHCD Residual Receipts Amount to Residual Ground Lease  NON-MOHCD RESIDUAL RECEIPTS DEBT SERVICE  HCD Residual Receipts Amount Due Lender 4 Residual Receipts Due Lender 4 Residual Receipts Due Lender 5 Residual Receipts Due  Total Non-MOHCD Residual Receipts Debt Service  REMAINDER (Should be zero unless there are distributions below)  Owner Distributions/Incentive Management Fee	3.5% 0.0% 0.0% 0.00% 0.00% 0.00% 0.00%	Enter comments re: annual increase, etc. Enter comments re: annual increase, etc. Enter comments re: annual increase, etc. from 'Commercial Op. Budget' Worksheet; Commercial to Residential allocation: 100%  DSCR:  per MOHCD policy per MOHCD policy per MOHCD policy no annual increase  2% Enter comments re: annual increase, etc. Enter comments re: annual increase, etc.  Enter comments re: annual increase, etc.  Allocation per pro rata share of all soft debt loans, and MOHCD residual receipts policy  Proposed Total MOHCD Amt Due less Loan Repayment  No HCD Financing	321,924  321,924 65,581 1.204 iple cells. 31,900 33,681	321,924 63,683 1.198 33,000 30,683					- - - 321,924 46,315 1.144 39,170 7,145 4,764 4,764 - -		321,924 36,021 1.112 41,950 (5,929)	
Hard Debt - Third Lender (Other HCD Program, or other 3rd Lender) Hard Debt - Fourth Lender  Commercial Hard Debt Service  TOTAL HARD DEBT SERVICE  CASH FLOW (NOI minus DEBT SERVICE)  USES OF CASH FLOW BELOW (This row also shows DSCR.) USES THAT PRECEDE MOHCD DEBT SERVICE IN WATERFALL "Below-the-line" Asset Mgt fee (uncommon in new projects, see policy) Partnership Management Fee (see policy for limits) Investor Service Fee (aka "LP Asset Mgt Fee") (see policy for limits) Other Payments Non-amortizing Loan Pmnt - Lender 1 Non-amortizing Loan Pmnt - Lender 2 Deferred Developer Fee (Enter amt <= Max Fee from row 131)  TOTAL PAYMENTS PRECEDING MOHCD RESIDUAL RECEIPTS (CASH FLOW minus PAYMENTS PRECEDII Does Project have a MOHCD Residual Receipt Obligation? Will Project Defer Developer Fee? Residual Receipts split for all years Lender/Owner  MOHCD RESIDUAL RECEIPTS DEBT SERVICE  MOHCD Residual Receipts Amount Due  Proposed MOHCD Residual Receipts Amount to Residual Ground Lease  NON-MOHCD RESIDUAL RECEIPTS DEBT SERVICE  HCD Residual Receipts Amount Due Lender 4 Residual Receipts Due Lender 5 Residual Receipts Due  Total Non-MOHCD Residual Receipts Debt Service  REMAINDER (Should be zero unless there are distributions below)	3.5% 0.0% 0.0% 0.00% 0.00% 0.00% 0.00%	Enter comments re: annual increase, etc. Enter comments re: annual increase, etc. Enter comments re: annual increase, etc. from 'Commercial Op. Budget' Worksheet; Commercial to Residential allocation: 100%  DSCR:  per MOHCD policy per MOHCD policy per MOHCD policy no annual increase  2% Enter comments re: annual increase, etc. Enter comments re: annual increase, etc.  Enter comments re: annual increase, etc.  Allocation per pro rata share of all soft debt loans, and MOHCD residual receipts policy  Proposed Total MOHCD Amt Due less Loan Repayment  No HCD Financing	321,924						- - - 321,924 46,315 1.144 39,170 7,145 4,764 4,764 - - - - - - - 2,382			
Hard Debt - Third Lender (Other HCD Program, or other 3rd Lender) Hard Debt - Fourth Lender  Commercial Hard Debt Service  TOTAL HARD DEBT SERVICE  USES OF CASH FLOW BELOW (This row also shows DSCR.) USES THAT PRECEDE MOHCD DEBT SERVICE IN WATERFALL "Below-the-line" Asset Mgt fee (uncommon in new projects, see policy) Partnership Management Fee (see policy for limits) Investor Service Fee (aka "LP Asset Mgt Fee") (see policy for limits) Other Payments Non-amortizing Loan Pmnt - Lender 1 Non-amortizing Loan Pmnt - Lender 2 Deferred Developer Fee (Enter amt <= Max Fee from row 131)  TOTAL PAYMENTS PRECEDING MOHCD RESIDUAL RECEIPTS (CASH FLOW minus PAYMENTS PRECEDII Does Project have a MOHCD Residual Receipt Obligation? Will Project Defer Developer Fee? Residual Receipts split for all years Lender/Owner  MOHCD RESIDUAL RECEIPTS DEBT SERVICE  MOHCD Residual Receipts Amount Due Proposed MOHCD Residual Receipts Amount to Residual Ground Lease  NON-MOHCD RESIDUAL RECEIPTS DEBT SERVICE  HCD Residual Receipts Amount Due Lender 4 Residual Receipts Due Lender 4 Residual Receipts Due Lender 5 Residual Receipts Due Total Non-MOHCD Residual Receipts Debt Service  REMAINDER (Should be zero unless there are distributions below)  Owner Distributions/Incentive Management Fee Other Distributions/Uses Final Balance (should be zero)  REPLACEMENT RESERVE - RUNNING BALANCE	3.5% 0.0% 0.0% 0.00% 0.00% 0.00% 0.00%	Enter comments re: annual increase, etc. Enter comments re: annual increase, etc. Enter comments re: annual increase, etc. from 'Commercial Op. Budget' Worksheet; Commercial to Residential allocation: 100%  DSCR:  per MOHCD policy per MOHCD policy per MOHCD policy no annual increase  2% Enter comments re: annual increase, etc. Enter comments re: annual increase, etc.  Enter comments re: annual increase, etc.  Allocation per pro rata share of all soft debt loans, and MOHCD residual receipts policy  Proposed Total MOHCD Amt Due less Loan Repayment  No HCD Financing	321,924  321,924 65,581 1.204 iple cells. 31,900 33,681  22,454 22,454	321,924 63,683 1.198 33,000 30,683							- 321,924 36,021 1.112 41,950 (5,929)	
Hard Debt - Third Lender (Other HCD Program, or other 3rd Lender) Hard Debt - Fourth Lender  Commercial Hard Debt Service  TOTAL HARD DEBT SERVICE  USES OF CASH FLOW BELOW (This row also shows DSCR.) USES THAT PRECEDE MOHCD DEBT SERVICE IN WATERFALL  Below-the-line Asset Mgt fee (uncommon in new projects, see policy) Partnership Management Fee (see policy for limits) Investor Service Fee (aka LP Asset Mgt Fee) (see policy for limits) Other Payments Non-amortizing Loan Pmnt - Lender 1 Non-amortizing Loan Pmnt - Lender 2 Deferred Developer Fee (Enter amt <= Max Fee from row 131)  TOTAL PAYMENTS PRECEDING MOHCD RESIDUAL RECEIPTS (CASH FLOW minus PAYMENTS PRECEDING Does Project have a MOHCD Residual Receipt Obligation? Will Project Defer Developer Fee? Residual Receipts Split for all years Lender/Owner  MOHCD RESIDUAL RECEIPTS DEBT SERVICE  MOHCD Residual Receipts Amount Due Proposed MOHCD Residual Receipts Amount to Residual Ground Lease  NON-MOHCD RESIDUAL RECEIPTS DEBT SERVICE  HCD Residual Receipts Amount Due Lender 4 Residual Receipts Due Lender 4 Residual Receipts Due Total Non-MOHCD Residual Receipts Debt Service  REMAINDER (Should be zero unless there are distributions below)  Owner Distributions/Incentive Management Fee Other Distributions/Incentive Management Fee Other Distributions/Uses Final Balance (should be zero)  REPLACEMENT RESERVE - RUNNING BALANCE Replacement Reserve Starting Balance Replacement Reserve Deposits	3.5% 0.0% 0.0% 0.00% 0.00% 0.00% 0.00%	Enter comments re: annual increase, etc. Enter comments re: annual increase, etc. Enter comments re: annual increase, etc. from 'Commercial Op. Budget' Worksheet; Commercial to Residential allocation: 100%  DSCR:  per MOHCD policy per MOHCD policy per MOHCD policy no annual increase  2% Enter comments re: annual increase, etc. Enter comments re: annual increase, etc.  Enter comments re: annual increase, etc.  Allocation per pro rata share of all soft debt loans, and MOHCD residual receipts policy  Proposed Total MOHCD Amt Due less Loan Repayment  No HCD Financing	321,924						- - - 321,924 46,315 1.144 39,170 7,145 4,764 4,764 - - - - - - - 2,382			
Hard Debt - Third Lender (Other HCD Program, or other 3rd Lender) Hard Debt - Fourth Lender  Commercial Hard Debt Service  TOTAL HARD DEBT SERVICE  CASH FLOW (NOI minus DEBT SERVICE)  USES OF CASH FLOW BELOW (This row also shows DSCR.) USES THAT PRECEDE MOHCD DEBT SERVICE IN WATERFALL "Below-the-line" Asset Mgt fee (uncommon in new projects, see policy) Partnership Management Fee (see policy for limits) Investor Service Fee (aka "LP Asset Mgt Fee") (see policy for limits) Investor Service Fee (aka "LP Asset Mgt Fee") (see policy for limits) Other Payments Non-amortizing Loan Pmnt - Lender 1 Non-amortizing Loan Pmnt - Lender 2 Deferred Developer Fee (Enter amt <= Max Fee from row 131)  TOTAL PAYMENTS PRECEDING MOHCD RESIDUAL RECEIPTS (CASH FLOW minus PAYMENTS PRECEDING Does Project have a MOHCD Residual Receipt Obligation? Will Project Defer Developer Fee? Residual Receipts split for all years Lender/Owner  MOHCD RESIDUAL RECEIPTS DEBT SERVICE  MOHCD Residual Receipts Amount Due  Proposed MOHCD Residual Receipts Amount to Loan Repayment Proposed MOHCD Residual Receipts Amount to Residual Ground Lease  NON-MOHCD RESIDUAL RECEIPTS DEBT SERVICE  HCD Residual Receipts Due Lender 5 Residual Receipts Due Lender 5 Residual Receipts Due  Total Non-MOHCD Residual Receipts Debt Service  REMAINDER (Should be zero unless there are distributions below)  Owner Distributions/Incentive Management Fee Other Distributions/Incentive Management Fee Other Distributions/Uses Final Balance (should be zero)  REPLACEMENT RESERVE - RUNNING BALANCE Replacement Reserve Starting Balance Replacement Reserve Deposits Replacement Reserve Deposits Replacement Reserve Unitherawals (ideally tied to CNA) Replacement Reserve Interest	3.5% 0.0% NG MOHCE Yes No 67% / 33% Dist. Soft Debt Loans 100.00% 0.00% 0.00%	Enter comments re: annual increase, etc. Enter comments re: annual increase, etc. Enter comments re: annual increase, etc. from 'Commercial Op. Budget' Worksheet; Commercial to Residential allocation: 100%  DSCR:  per MOHCD policy per MOHCD policy per MOHCD policy no annual increase  2% Enter comments re: annual increase, etc. Enter comments re: annual increase, etc.  Enter comments re: annual increase, etc.  Allocation per pro rata share of all soft debt loans, and MOHCD residual receipts policy  Proposed Total MOHCD Amt Due less Loan Repayment  No HCD Financing	321,924  321,924 65,581 1.204 iple cells.  31,900 33,681  22,454 22,454	321,924 63,683 1.198 33,000 33,000 30,683  20,455 20,455 20,455             -								
Hard Debt - Third Lender (Other HCD Program, or other 3rd Lender) Hard Debt - Fourth Lender  Commercial Hard Debt Service  TOTAL HARD DEBT SERVICE  CASH FLOW (NOI minus DEBT SERVICE)  USES OF CASH FLOW BELOW (This row also shows DSCR.) USES THAT PRECEDE MOHCD DEBT SERVICE IN WATERFALL  "Below-the-line" Asset Mgt fee (uncommon in new projects, see policy) Partnership Management Fee (see policy for limits) Investor Service Fee (aka "LP Asset Mgt Fee") (see policy for limits) Investor Service Fee (aka "LP Asset Mgt Fee") (see policy for limits) Non-amortizing Loan Pmnt - Lender 1 Non-amortizing Loan Pmnt - Lender 2 Deferred Developer Fee (Enter amt <= Max Fee from row 131)  TOTAL PAYMENTS PRECEDING MOHCD RESIDUAL RECEIPTS (CASH FLOW minus PAYMENTS PRECEDII Does Project have a MOHCD Residual Receipt Obligation? Will Project Defer Developer Fee? Residual Receipts split for all years Lender/Owner  MOHCD RESIDUAL RECEIPTS DEBT SERVICE  MOHCD Residual Receipts Amount Due  Proposed MOHCD Residual Receipts Amount to Residual Ground Lease  NON-MOHCD RESIDUAL RECEIPTS DEBT SERVICE  HCD Residual Receipts Due Lender 4 Residual Receipts Due Lender 4 Residual Receipts Due Lender 5 Residual Receipts Due Lender 5 Residual Receipts Due Lender 5 Residual Receipts Due  Total Non-MOHCD Residual Receipts Debt Service  REMAINDER (Should be zero unless there are distributions below)  Owner Distributions/Incentive Management Fee Other Distributions/Uses Final Balance (should be zero)  REPLACEMENT RESERVE - RUNNING BALANCE Replacement Reserve Starting Balance Replacement Reserve Uniterest  RR Running Balance	3.5% 0.0% NG MOHCE Yes No 67% / 33% Dist. Soft Debt Loans 100.00% 0.00% 0.00%	Enter comments re: annual increase, etc. Enter comments re: annual increase, etc. Enter comments re: annual increase, etc. from 'Commercial Op. Budget' Worksheet; Commercial to Residential allocation: 100%  DSCR:  per MOHCD policy per MOHCD policy per MOHCD policy no annual increase  2% Enter comments re: annual increase, etc. Enter comments re: annual increase, etc.  Enter comments re: annual increase, etc.  Allocation per pro rata share of all soft debt loans, and MOHCD residual receipts policy  Proposed Total MOHCD Amt Due less Loan Repayment  No HCD Financing	321,924  321,924 65,581 1.204 iple cells.  31,900 33,681  22,454 22,454	321,924 63,683 1.198 33,000 33,000 30,683				321,924 50,261 1.156 37,850 37,850 12,411  8,274 8,274 8,274				
Hard Debt - Third Lender (Other HCD Program, or other 3rd Lender) Hard Debt - Fourth Lender Commercial Hard Debt Service  TOTAL HARD DEBT SERVICE  CASH FLOW (NOI minus DEBT SERVICE)  USES OF CASH FLOW BELOW (This row also shows DSCR.) USES THAT PRECEDE MOHCD DEBT SERVICE in WATERFALL "Below-the-line" Asset Mgt fee (uncommon in new projects, see policy) Partnership Management Fee (see policy for limits) Investor Service Fee (aka "LP Asset Mgt Fee") (see policy for limits) Other Payments Non-amortizing Loan Pmnt - Lender 1 Non-amortizing Loan Pmnt - Lender 2 Deferred Developer Fee (Enter amt <= Max Fee from row 131)  TOTAL PAYMENTS PRECEDING MOHCD RESIDUAL RECEIPTS (CASH FLOW minus PAYMENTS PRECEDING Does Project have a MOHCD Residual Receipt Obligation? Will Project Defer Developer Fee? Residual Receipts split for all years Lender/Owner  MOHCD RESIDUAL RECEIPTS DEBT SERVICE  MOHCD Residual Receipts Amount Due Proposed MOHCD Residual Receipts Amount to Residual Ground Lease  NON-MOHCD RESIDUAL RECEIPTS DEBT SERVICE  HCD Residual Receipts Due Lender 4 Residual Receipts Due Lender 5 Residual Receipts Due Lender 5 Residual Receipts Due Total Non-MOHCD Residual Receipts Debt Service  REMAINDER (Should be zero unless there are distributions below)  Owner Distributions/Uses Final Balance (should be zero)  REPLACEMENT RESERVE - RUNNING BALANCE Replacement Reserve Starting Balance Replacement Reserve Withdrawals (ideally tied to CNA) Replacement Reserve Interest  RR Running Balance  OPERATING RESERVE - RUNNING BALANCE	3.5% 0.0% NG MOHCE Yes No 67% / 33% Dist. Soft Debt Loans 100.00% 0.00% 0.00%	Enter comments re: annual increase, etc. Enter comments re: annual increase, etc. Enter comments re: annual increase, etc. from 'Commercial Op. Budget' Worksheet; Commercial to Residential allocation: 100%   DSCR:  per MOHCD policy per MOHCD policy per MOHCD policy no annual increase  2% Enter comments re: annual increase, etc. Enter comments re: annual increase, etc.  Enter comments re: annual increase, etc.  Allocation per pro rata share of all soft debt loans, and MOHCD residual receipts policy  Proposed Total MOHCD Amt Due less Loan Repayment  No HCD Financing	321,924									
Hard Debt - Third Lender (Other HCD Program, or other 3rd Lender) Hard Debt - Fourth Lender  Commercial Hard Debt Service  TOTAL HARD DEBT SERVICE  CASH FLOW (NOI minus DEBT SERVICE)  USES OF CASH FLOW BELOW (This row also shows DSCR.) USES OF CASH FLOW BELOW (This row also shows DSCR.) USES THAT PRECEDE MOHCD DEBT SERVICE IN WATERFALL  "Below-the-line" Asset Mgt fee (uncommon in new projects, see policy) Partnership Management Fee (see policy for limits) Investor Service Fee (aka "LP Asset Mgt Fee") (see policy for limits) Other Payments Non-amortizing Loan Prmnt - Lender 1 Non-amortizing Loan Prmnt - Lender 2 Deferred Developer Fee (Enter amt <= Max Fee from row 131)  TOTAL PAYMENTS PRECEDING MOHCD RESIDUAL RECEIPTS (CASH FLOW minus PAYMENTS PRECEDING Does Project have a MOHCD Residual Receipt Obligation? Will Project Defer Developer Fee? Residual Receipts Split for all years Lender/Owner  MOHCD RESIDUAL RECEIPTS DEBT SERVICE  MOHCD Residual Receipts Amount Due Proposed MOHCD Residual Receipts Amount to Loan Repayment Proposed MOHCD Residual Receipts Amount to Residual Ground Lease  NON-MOHCD RESIDUAL RECEIPTS DEBT SERVICE  HCD Residual Receipts Due Total Non-MOHCD Residual Receipts Debt Service  REMAINDER (Should be zero unless there are distributions below)  Owner Distributions/Incentive Management Fee Other Distributions/Uses Final Balance (should be zero)  REPLACEMENT RESERVE - RUNNING BALANCE Replacement Reserve Starting Balance Replacement Reserve Withdrawals (ideally tied to CNA) Replacement Reserve Interest  RR Running Balance  OPERATING RESERVE - RUNNING BALANCE Operating Reserve Deposits Operating Reserve Deposits Operating Reserve Deposits Operating Reserve Withdrawals	3.5% 0.0% NG MOHCE Yes No 67% / 33% Dist. Soft Debt Loans 100.00% 0.00% 0.00%	Enter comments re: annual increase, etc. Enter comments re: annual increase, etc. Enter comments re: annual increase, etc. from 'Commercial Op. Budget' Worksheet; Commercial to Residential allocation: 100%   DSCR:  per MOHCD policy per MOHCD policy per MOHCD policy no annual increase  2% Enter comments re: annual increase, etc. Enter comments re: annual increase, etc.  Enter comments re: annual increase, etc.  Allocation per pro rata share of all soft debt loans, and MOHCD residual receipts policy  Proposed Total MOHCD Amt Due less Loan Repayment  No HCD Financing	321,924									
Hard Debt - Third Lender (Other HCD Program, or other 3rd Lender) Hard Debt - Fourth Lender  Commercial Hard Debt Service  TOTAL HARD DEBT SERVICE  USES OF CASH FLOW MELOW (This row also shows DSCR.) USES OF CASH FLOW BELOW (This row also shows DSCR.) USES THAT PRECEDE MOHCD DEBT SERVICE IN WATERFALL  "Below-the-line" Asset Mgt fee (uncommon in new projects, see policy) Partnership Management Fee (see policy for limits) Investor Service Fee (aka "LP Asset Mgt Fee") (see policy for limits) Other Payments Non-amortizing Loan Pmnt - Lender 1 Non-amortizing Loan Pmnt - Lender 2 Deferred Developer Fee (Enter amt <= Max Fee from row 131)  TOTAL PAYMENTS PRECEDING MOHCD RESIDUAL RECEIPTS (CASH FLOW minus PAYMENTS PRECEDING Does Project have a MOHCD Residual Receipt Obligation? Will Project Defer Developer Fee? Residual Receipts split for all years Lender/Owner  MOHCD RESIDUAL RECEIPTS DEBT SERVICE  MOHCD Residual Receipts Amount Due Proposed MOHCD Residual Receipts Amount to Residual Ground Lease  NON-MOHCD RESIDUAL RECEIPTS DEBT SERVICE  HCD Residual Receipts Due Lender 4 Residual Receipts Due Lender 5 Residual Receipts Due Lender 5 Residual Receipts Due Lender 5 Residual Receipts Due  REMAINDER (Should be zero unless there are distributions below)  Owner Distributions/Incentive Management Fee Other Distributions/Uses Final Balance (should be zero)  REPLACEMENT RESERVE - RUNNING BALANCE Replacement Reserve Deposits Replacement Reserve Deposits Replacement Reserve Uithdrawals (ideally tied to CNA) Replacement Reserve Deposits Replacement Reserve Deposits Operating Reserve Deposits Operating Reserve Deposits Operating Reserve Deposits Operating Reserve Nithdrawals Operating Reserve Interest  OR Running Balance	3.5% 0.0% NG MOHCE Yes No 67% / 33% Dist. Soft Debt Loans 100.00% 0.00% 0.00%	Enter comments re: annual increase, etc. Enter comments re: annual increase, etc. Enter comments re: annual increase, etc. Ifrom 'Commercial Op. Budget' Worksheet; Commercial to Residential allocation: 100%   DSCR:  Per MOHCD policy per MOHCD policy per MOHCD policy no annual increase  2% Enter comments re: annual increase, etc. Enter comments re: annual increase, etc.  Inter comments re: annual increase, etc.  Allocation per pro rata share of all soft debt loans, and MOHCD residual receipts policy  Proposed Total MOHCD Amt Due less Loan Repayment  No HCD Financing  RR Balance/Unit	321,924									
Hard Debt - Third Lender (Other HCD Program, or other 3rd Lender) Hard Debt - Fourth Lender  Commercial Hard Debt Service  TOTAL HARD DEBT SERVICE  CASH FLOW (NOI minus DEBT SERVICE)  USES OF CASH FLOW BELOW (This row also shows DSCR.) USES THAT PRECEDE MOHCD DEBT SERVICE IN WATERFALL  "Below-the-line" Asset Mgt fee (uncommon in new projects, see policy) Partnership Management Fee (see policy for limits) Investor Service Fee (aka "LP Asset Mgt Fee") (see policy for limits) Other Payments Non-amortizing Loan Pmnt - Lender 1 Non-amortizing Loan Pmnt - Lender 2 Deferred Developer Fee (Enter amt <= Max Fee from row 131)  TOTAL PAYMENTS PRECEDING MOHCD  RESIDUAL RECEIPTS (CASH FLOW minus PAYMENTS PRECEDII Does Project have a MOHCD Residual Receipt Obligation? Will Project Defer Developer Fee? Residual Receipts applit for all years Lender/Owner  MOHCD RESIDUAL RECEIPTS DEBT SERVICE  MOHCD Residual Receipts Amount Due Proposed MOHCD Residual Receipts Amount to Loan Repayment Proposed MOHCD Residual Receipts Amount to Residual Ground Lease  NON-MOHCD RESIDUAL RECEIPTS DEBT SERVICE  HCD Residual Receipts Due Lender 4 Residual Receipts Due Lender 5 Residual Receipts Due Lender 5 Residual Receipts Due  Total Non-MOHCD Residual Receipts Debt Service  REMAINDER (Should be zero unless there are distributions below)  Owner Distributions/Incentive Management Fee Other Distributions/Uses Final Balance (should be zero)  REPLACEMENT RESERVE - RUNNING BALANCE  Replacement Reserve Starting Balance Replacement Reserve Interest  RR Running Balance  OPERATING RESERVE - RUNNING BALANCE  Operating Reserve Starting Balance  OPERATING RESERVE - RUNNING BALANCE  Operating Reserve Uniterest  OTHER REQUIRED RESERVE 1 - RUNNING BALANCE	3.5% 0.0% NG MOHCE Yes No 67% / 33% Dist. Soft Debt Loans 100.00% 0.00% 0.00%	Enter comments re: annual increase, etc. Enter comments re: annual increase, etc. Enter comments re: annual increase, etc. from 'Commercial Op. Budget' Worksheet; Commercial to Residential allocation: 100%   DSCR:  per MOHCD policy per MOHCD policy per MOHCD policy no annual increase  2% Enter comments re: annual increase, etc. Enter comments re: annual increase, etc.  Enter comments re: annual increase, etc.  Allocation per pro rata share of all soft debt loans, and MOHCD residual receipts policy  Proposed Total MOHCD Amt Due less Loan Repayment  No HCD Financing	321,924  321,924 65,581  1.204 iple cells.  31,900 33,681  22,454 22,454									
Hard Debt - Third Lender (Other HCD Program, or other 3rd Lender) Hard Debt - Fourth Lender  Commercial Hard Debt Service  TOTAL HARD DEBT SERVICE  CASH FLOW (NOI minus DEBT SERVICE)  USES OF CASH FLOW BELOW (This row also shows DSCR.) USES THAT PRECEDE MOHCD DEBT SERVICE IN WATERFALL  "Below-the-line" Asset Mgt fee (uncommon in new projects, see policy) Partnership Management Fee (see policy for limits) Investor Service Fee (aka "LP Asset Mgt Fee") (see policy for limits) Other Payments Non-amortizing Loan Pmnt - Lender 1 Non-amortizing Loan Pmnt - Lender 2 Deferred Developer Fee (Enter amt <= Max Fee from row 131)  TOTAL PAYMENTS PRECEDING MOHCD RESIDUAL RECEIPTS (CASH FLOW minus PAYMENTS PRECEDING Does Project have a MOHCD Residual Receipt Obligation? Will Project Defer Developer Fee? Residual Receipts split for all years Lender/Owner  MOHCD RESIDUAL RECEIPTS DEBT SERVICE  MOHCD Residual Receipts Amount Due Proposed MOHCD Residual Receipts Amount to Loan Repayment Proposed MOHCD Residual Receipts Amount to Residual Ground Lease  NON-MOHCD RESIDUAL RECEIPTS DEBT SERVICE  HCD Residual Receipts Due  Total Non-MOHCD Residual Receipts Debt Service  REMAINDER (Should be zero unless there are distributions below) Owner Distributions/Uses Final Balance (should be zero)  REPLACEMENT RESERVE - RUNNING BALANCE Replacement Reserve Starting Balance Replacement Reserve Interest  RR Running Balance  OPERATING RESERVE - RUNNING BALANCE Operating Reserve Interest  OR Running Balance  OPERATING RESERVE - RUNNING BALANCE Operating Reserve Uithdrawals Operating Reserve Interest  OR Running Balance  OTHER REQUIRED RESERVE 1 - RUNNING BALANCE Other Reserve 1 Starting Balance OTHER Reserve 1 Starting Balance OTHER Reserve 1 Deposits  OTHER REQUIRED RESERVE 1 - RUNNING BALANCE Other Reserve 1 Deposits	3.5% 0.0% NG MOHCE Yes No 67% / 33% Dist. Soft Debt Loans 100.00% 0.00% 0.00%	Enter comments re: annual increase, etc. Enter comments re: annual increase, etc. Enter comments re: annual increase, etc. Ifrom 'Commercial Op. Budget' Worksheet; Commercial to Residential allocation: 100%   DSCR:  Per MOHCD policy per MOHCD policy per MOHCD policy no annual increase  2% Enter comments re: annual increase, etc. Enter comments re: annual increase, etc.  Inter comments re: annual increase, etc.  Allocation per pro rata share of all soft debt loans, and MOHCD residual receipts policy  Proposed Total MOHCD Amt Due less Loan Repayment  No HCD Financing  RR Balance/Unit	321,924									
Hard Debt - Third Lender (Other HCD Program, or other 3rd Lender) Hard Debt - Fourth Lender  Commercial Hard Debt Service  TOTAL HARD DEBT SERVICE  CASH FLOW (NOI minus DEBT SERVICE)  USES OF CASH FLOW BELOW (This row also shows DSCR.) USES THAT PRECEDE MOHCD DEBT SERVICE IN WATERFALL  "Below-the-line" Asset Mgt fee (uncommon in new projects, see policy) Partnership Management Fee (see policy for limits) Investor Service Fee (aka "LP Asset Mgt Fee") (see policy for limits) Other Payments Non-amortizing Loan Pmnt - Lender 1 Non-amortizing Loan Pmnt - Lender 2 Deferred Developer Fee (Enter amt <= Max Fee from row 131)  TOTAL PAYMENTS PRECEDING MOHCD  RESIDUAL RECEIPTS (CASH FLOW minus PAYMENTS PRECEDING Does Project have a MOHCD Residual Receipt Obligation? Will Project Defer Developer Fee? Residual Receipts split for all years Lender/Owner  MOHCD RESIDUAL RECEIPTS DEBT SERVICE  MOHCD Residual Receipts Amount to Loan Repayment Proposed MOHCD Residual Receipts Amount to Residual Ground Lease  NON-MOHCD RESIDUAL RECEIPTS DEBT SERVICE  HCD Residual Receipts Due Lender 4 Residual Receipts Due Lender 5 Residual Receipts Due Total Non-MOHCD Residual Receipts Debt Service  REMAINDER (Should be zero unless there are distributions below)  Owner Distributions/Uses  Final Balance (should be zero)  REPLACEMENT RESERVE - RUNNING BALANCE  Replacement Reserve Starting Balance  OPERATING RESERVE - RUNNING BALANCE  OPERATING RESERVE Interest  OR Running Balance  OPERATING RESERVE Interest  OTHER REQUIRED RESERVE - RUNNING BALANCE  OTHER REQUIRED RESERVE - RUNNING BALANCE	3.5% 0.0% NG MOHCE Yes No 67% / 33% Dist. Soft Debt Loans 100.00% 0.00% 0.00%	Enter comments re: annual increase, etc. Enter comments re: annual increase, etc. Enter comments re: annual increase, etc. Ifrom 'Commercial Op. Budget' Worksheet; Commercial to Residential allocation: 100%   DSCR:  Per MOHCD policy per MOHCD policy per MOHCD policy no annual increase  2% Enter comments re: annual increase, etc. Enter comments re: annual increase, etc.  Inter comments re: annual increase, etc.  Allocation per pro rata share of all soft debt loans, and MOHCD residual receipts policy  Proposed Total MOHCD Amt Due less Loan Repayment  No HCD Financing  RR Balance/Unit	321,924									
Hard Debt - Third Lender (Other HCD Program, or other 3rd Lender) Hard Debt - Fourth Lender  Commercial Hard Debt Service  TOTAL HARD DEBT SERVICE  CASH FLOW (NOI minus DEBT SERVICE)  USES OF CASH FLOW BELOW (This row also shows DSCR.) USES THAT PRECEDE MOHCD DEBT SERVICE IN WATERFALL "Below-the-line" Asset Mgt fee (uncommon in new projects, see policy) Partnership Management Fee (see policy for limits) Investor Service Fee (aka "LP Asset Mgt Fee") (see policy for limits) Other Payments Non-amortizing Loan Pmnt - Lender 1 Non-amortizing Loan Pmnt - Lender 2 Deferred Developer Fee (Enter amt <= Max Fee from row 131)  TOTAL PAYMENTS PRECEDING MOHCD RESIDUAL RECEIPTS (CASH FLOW minus PAYMENTS PRECEDING Does Project have a MOHCD Residual Receipt Obligation? Will Project Defer Developer Fee? Residual Receipts split for all years Lender/Owner  MOHCD RESIDUAL RECEIPTS DEBT SERVICE  MOHCD Residual Receipts Amount Due Proposed MOHCD Residual Receipts Amount to Residual Ground Lease  NON-MOHCD RESIDUAL RECEIPTS DEBT SERVICE  HCD Residual Receipts Amount Due Lender 4 Residual Receipts Due Lender 5 Residual Receipts Due Lender 5 Residual Receipts Due Total Non-MOHCD Residual Receipts Debt Service  REMAINDER (Should be zero unless there are distributions below) Owner Distributions/Uses Final Balance (should be zero unless there are distributions below) Owner Distributions/Uses Final Balance (should be zero)  REPLACEMENT RESERVE - RUNNING BALANCE Replacement Reserve Starting Balance OPERATING RESERVE In Sunning Balance OPERATING RESERVE - RUNNING BALANCE Operating Reserve Interest  ORR Running Balance  OPERATING RESERVE Interest  OTHER REQUIRED RESERVE 1 - RUNNING BALANCE Other Reserve I Starting Balance Other Reserve 1 Starting Balance Other Reserve 1 Starting Balance Other Reserve 1 Interest	3.5% 0.0% NG MOHCE Yes No 67% / 33% Dist. Soft Debt Loans 100.00% 0.00% 0.00%	Enter comments re: annual increase, etc. Enter comments re: annual increase, etc. Enter comments re: annual increase, etc. Ifrom 'Commercial Op. Budget' Worksheet; Commercial to Residential allocation: 100%   DSCR:  Per MOHCD policy per MOHCD policy per MOHCD policy no annual increase  2% Enter comments re: annual increase, etc. Enter comments re: annual increase, etc.  Inter comments re: annual increase, etc.  Allocation per pro rata share of all soft debt loans, and MOHCD residual receipts policy  Proposed Total MOHCD Amt Due less Loan Repayment  No HCD Financing  RR Balance/Unit	321,924									
Hard Debt - Third Lender (Other HCD Program, or other 3rd Lender) Hard Debt - Fourth Lender  Commercial Hard Debt Service  TOTAL HARD DEBT SERVICE  USES OF CASH FLOW BELOW (This row also shows DSCR.) USES OF CASH FLOW BELOW (This row also shows DSCR.) USES THAT PRECEDE MOHCD DEBT SERVICE IN WATERFALL "Below-the-line" Asset Mgt fee (uncommon in new projects, see policy) Partnership Management Fee (see policy for limits) Investor Service Fee (aka "LP Asset Mgt Fee") (see policy for limits) Other Payments Non-amortizing Loan Pmnt - Lender 1 Non-amortizing Loan Pmnt - Lender 2 Deferred Developer Fee (Enter amt <= Max Fee from row 131)  TOTAL PAYMENTS PRECEDING MOHCD RESIDUAL RECEIPTS (CASH FLOW minus PAYMENTS PRECEDING Does Project have a MOHCD Residual Receipt Obligation? Will Project Defer Developer Fee? Residual Receipts split for all years Lender/Owner  MOHCD RESIDUAL RECEIPTS DEBT SERVICE  MOHCD Residual Receipts Amount Due  Proposed MOHCD Residual Receipts Amount to Residual Ground Lease  NON-MOHCD RESIDUAL RECEIPTS DEBT SERVICE HCD Residual Receipts Due  Lender 4 Residual Receipts Due  Total Non-MOHCD Residual Receipts Debt Service  REMAINDER (Should be zero unless there are distributions below) Owner Distributions/Uses Final Balance (should be zero)  REPLACEMENT RESERVE - RUNNING BALANCE Replacement Reserve Starting Balance Replacement Reserve Starting Balance OPERATING RESERVE - RUNNING BALANCE Operating Reserve Starting Balance OPERATING RESERVE - RUNNING BALANCE Operating Reserve Uniterest  OR Running Balance  OTHER RESERVE 1 Starting Balance Other Reserve 1 Starting Balance Other Reserve 1 Interest  Other Reserve 2 Starting Balance Other Reserve 1 Interest  Other Reserve 2 Starting Balance Other Reserve 1 Interest  Other Reserve 2 Starting Balance Other Reserve 1 Interest  Other Reserve 2 Starting Balance	3.5% 0.0% NG MOHCE Yes No 67% / 33% Dist. Soft Debt Loans 100.00% 0.00% 0.00%	Enter comments re: annual increase, etc. Enter comments re: annual increase, etc. Enter comments re: annual increase, etc. Ifrom 'Commercial Op. Budget' Worksheet; Commercial to Residential allocation: 100%   DSCR:  Per MOHCD policy per MOHCD policy per MOHCD policy no annual increase  2% Enter comments re: annual increase, etc. Enter comments re: annual increase, etc.  Inter comments re: annual increase, etc.  Allocation per pro rata share of all soft debt loans, and MOHCD residual receipts policy  Proposed Total MOHCD Amt Due less Loan Repayment  No HCD Financing  RR Balance/Unit	321,924									
Hard Debt - Third Lender (Other HCD Program, or other 3rd Lender) Hard Debt - Fourth Lender  Commercial Hard Debt Service  TOTAL HARD DEBT SERVICE  CASH FLOW (NOI minus DEBT SERVICE)  USES OF CASH FLOW BELOW (This row also shows DSCR.) USES THAT PRECEDE MOHCD DEBT SERVICE IN WATERFALL "Below-the-line" Asset Mgt fee (uncommon in new projects, see policy) Partnership Management Fee (see policy for limits) Investor Service Fee (aka "LP Asset Mgt Fee") (see policy for limits) Investor Service Fee (aka "LP Asset Mgt Fee") (see policy for limits) Other Payments Non-amortizing Loan Pmnt - Lender 1 Non-amortizing Loan Pmnt - Lender 2 Deferred Developer Fee (Enter amt <= Max Fee from row 131)  TOTAL PAYMENTS PRECEDING MOHCD RESIDUAL RECEIPTS (CASH FLOW minus PAYMENTS PRECEDING Does Project have a MOHCD Residual Receipt Obligation? Will Project Defer Developer Fee? Residual Receipts split for all years Lender/Owner  MOHCD RESIDUAL RECEIPTS DEBT SERVICE  MOHCD Residual Receipts Amount Due Proposed MOHCD Residual Receipts Amount to Loan Repayment Proposed MOHCD Residual Receipts Amount to Residual Ground Lease  MON-MOHCD RESIDUAL RECEIPTS DEBT SERVICE  HCD Residual Receipts Due Lender 4 Residual Receipts Due Lender 5 Residual Receipts Due Total Non-MOHCD Residual Receipts Debt Service  REMAINDER (Should be zero unless there are distributions below)  Owner Distributions/Incentive Management Fee Other Distributions/Uses Final Balance (should be zero)  REPLACEMENT RESERVE - RUNNING BALANCE  Replacement Reserve Starting Balance  OPERATING RESERVE - RUNNING BALANCE  Other Reserve I Starting Balance  OPERATING RESERVE - RUNNING BALANCE  Other Reserve 1 Starting Balance  OTHER RESERVE 1 - RUNNING BALANCE  OTHER RESERVE 1 - RUNNING BALANCE  OTHER RESERVE 1 - RUNNING BALANCE	3.5% 0.0% NG MOHCE Yes No 67% / 33% Dist. Soft Debt Loans 100.00% 0.00% 0.00%	Enter comments re: annual increase, etc. Enter comments re: annual increase, etc. Enter comments re: annual increase, etc. Ifrom 'Commercial Op. Budget' Worksheet; Commercial to Residential allocation: 100%   DSCR:  Per MOHCD policy per MOHCD policy per MOHCD policy no annual increase  2% Enter comments re: annual increase, etc. Enter comments re: annual increase, etc.  Inter comments re: annual increase, etc.  Allocation per pro rata share of all soft debt loans, and MOHCD residual receipts policy  Proposed Total MOHCD Amt Due less Loan Repayment  No HCD Financing  RR Balance/Unit	321,924									

# **Attachment M: 20-year Commercial Operating Proforma**

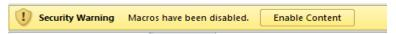
contributed to the Residential Operating Budget. (100% is default, select another choice only if allowed by MOHCD policy.)	100%	_	Voor 4	Voor 0	Voor 2	V00" 4	Voor E	Voca	Voor 7	Voor O	Voor	Year 10	Voor 44	V00" 40	Voor 42	Voca 4.4	Year 15	V00" 40	V00" 47	Voor 40	Year 19	Year 20
Total # Units:	88	_ Business Year	Year 1 2023	Year 2 2024	Year 3 2025	Year 4 2026	Year 5 2027	Year 6 2028	Year 7 2029	Year 8 2030	Year 9 2031	2032	2033	Year 12 2034	2035	Year 14 2036	2037	2038	Year 17 2039	Year 18 2040	2041	2042
Γ	% annual	Business rear	2023	2024	2023	2020	2021	2020	2023	2030	2031	2032	2033	2034	2033	2030	2031	2030	2033	2040	2041	2042
COMMERCIAL INCOME  Commercial Space 1	increase	Comments Tower Office (3)	87.060	87,060	87,060	88,801	90,577	92,389	94,237	96,121	98,044	100,005	102,005	104,045	106,126	108,248	110,413	112,621	114,874	117,171	119,515	121,9
Commercial Space 1  Commercial Space 2	2.0%	Consorcia - Gallery Café	36,000	36,000	36,000	36,720	37,454	38,203	38,968	39,747	40,542	41,353	42,180	43,023	43,884	44,761	45,657	46,570	47,501	48,451	49,420	50,40
Commercial Space 3	2.0%	Consorcia - Dewey Xu (Laundromat)	24,720	24,720	24,720	25,214	25,719	26,233	26,758	27,293	27,839	28,396	28,963	29,543	30,134	30,736	31,351	31,978	32,618	33,270	33,935	34,6
Commercial Space 4 Commercial Space 5	2.0%	Consorcia - NICOS (nonprofit office)	15,648	15,648	15,648	15,961	16,280	16,606	16,938	17,277	17,622	17,975	18,334	18,701	19,075	19,456	19,845	20,242	20,647	21,060	21,481	21,9
Other Commercial Income	3.0%	Cellphone Tower Lease	14,832	15,277	15,277	15,277	15,277	15,277	15,735	15,735	15,735	15,735	15,735	16,207	16,207	16,207	16,207	16,207	16,694	16,694	16,694	16,69
Gross Potential Income			178,260	178,705	178,705	181,974	185,307	188,708	192,635	196,173	199,782	203,463	207,217	211,519	215,425	219,410	223,474	227,619	232,333	236,646	241,045	245,53
		Rent/SF/Month:	\$1.66	\$1.66	\$1.66	\$1.69	\$1.73	\$1.76	\$1.80	\$1.83	\$1.87	\$1.91	\$1.94	\$1.98	\$2.02	\$2.06	\$2.11	\$2.15	\$2.19	\$2.23	\$2.28	\$2.3
		Ta																				
		First Year assumes 20%; enter negative # if need to override. For out years, manually enter per																				
		MOHCD policy; annual incrementing usually not																				
Vacancy Loss - Commercial	n/a	appropriate. Indicate if market study or other source if using "actual projected vacancy."	(32.686)	(81,714)	(81.714)	(83,348)	(85 015)	(86.716)	(88.450)	(90,219)	(92,023)	(93,864)	(95,741)	(97.656)	(99,609)	(101,601)	(103,633)	(105,706)	(107,820)	(109,976)	(112,176)	(114,41
EFFECTIVE GROSS INCOME	TI/U		145,574	96,991	96,991	98,625	100,292	101,993	104,185	105,954	107,759	109,599	111,476	113,863	115,816	117,808	119,840	121,913	124,513	126,670	128,869	131,11
COMMERCIAL OPERATING EXPENSES																						
Management																						
Commercial Management Fee	3.0%	per agreement with Ventura Partners	7,446	7,669	7,899	8,136	8,381	8,632	8,891	9,158	9,432	9,715	10,007	10,307	10,616	10,935	11,263	11,601	11,949	12,307	12,676	
Sub-total Management Expenses Utilities			7,446	7,669	7,899	8,136	8,381	8,632	8,891	9,158	9,432	9,715	10,007	10,307	10,616	10,935	11,263	11,601	11,949	12,307	12,676	13,05
Electricity	3.0%			-	-	-	-	-	-	-	-	-	-	-	-	-	-	-	-	-	-	-
Water	3.0%			-	-	-	-	-	-	-	-	-	-	-	-	-	-	-	-	-	-	-
Gas Sewer	3.0%			-	-	-	-	-	-	-	-	-	-	-	-	-	-	-	-	-	-	-
Sub-total Utilities	2.370		-	-	-	-	-	-	-	-	-	-	-	-	-	-	-	-	-	-	-	-
Taxes and Licenses Real Estate Taxes	3.0%			-	_ [			- 1	_ [	- 1	-	- 1	_ [	_ [	Г	- 1	_ [	_	_		_	
Payroll Taxes	3.0%			-	-	<u>-</u>	-	-	-	-	-	-	-	-	-	-	-	-	-	<u>-</u>	-	-
Miscellaneous Taxes, Licenses and Permits	3.0%			-	-	-	-	-	-	-	-	-	-	-	-	-	-	-	-	-	-	-
Sub-total Taxes and Licenses Insurance			-	-	-	-	-	-	-	-	-	-	-	-	-	-	-	-	-	-	-	-
Property and Liability Insurance	3.0%			-	-	-	-	-	-	-	-	-	-	-	-	-	-	-	-	-	-	-
Fidelity Bond Insurance	3.0%			-	-	-	-	-	-	-	-	-	-	-	-	-	-	-	-	-	-	-
Worker's Compensation Director's & Officers' Liability Insurance	3.0%			-		-	-	-	-	-	-	-	-	-	-	-	-	-	-	-	-	-
Sub-total Insurance			-	-	- '	-	-	-	-	-	-	-	-	-	- '	-	-	-	-	-	-	-
Maintenance & Repair Payroll	3.0%			_				- 1			-	_	_ 1		_		_ [	_	_		_	Ι _
Supplies	3.0%			-	-	-	-	-	-	-	-	-	-	-	-	-	-	-	-	-	-	-
Contracts	3.0%			-	-	-	-	-	-	-	-	-	-	-	-	-	-	-	-	-	-	-
Garbage and Trash Removal Security Payroll/Contract	3.0%			-		-	-	-	-	-	-	-	-	-	-	-	-	-	-	-	-	-
HVAC Repairs and Maintenance	3.0%			-	-	-	-	-	-	-	-	-	-	-	-	-	-	-	-	-	-	-
Vehicle and Maintenance Equipment Operation and Repairs  Miscellaneous Operating and Maintenance Expenses	3.0%			-		-	-	-	-	-	-	-	-	-	-	-	-	<u>-</u>	-	-	<u>-</u>	-
Sub-total Maintenance & Repair Expenses	0.070		-	-	-	-	-	-	-	-	-	-	-	-	-	-	-	-	-	-	-	-
Reserves/Ground Lease Base Rent/Bond Fees																						
Replacement Reserve Deposit																						
Operating Reserve Deposit																						
Other Required Reserve 1 Deposit Other Required Reserve 2 Deposit																						
Sub-total Reserves/Ground Lease Base Rent/Bond Fees			-	-	-	-	-	-	-	-	-	-	-	-	-	-	-	-	-	-	-	-
TOTAL COMMERCIAL OPERATING EXPENSES			7,446	7,669	7,899	8,136	8,381	8,632	8,891	9,158	9,432	9,715	10,007	10,307	10,616	10,935	11,263	11,601	11,949	12,307	12,676	13,05
NET OPERATING INCOME (INCOME minus OP EXPENSES)			138,128	89,322	89,091	90,489	91,912	93,361	95,294	96,796	98,326	99,884	101,469	103,556	105,200	106,874	108,578	110,312	112,565	114,363	116,193	118,05
DEBT SERVICE/MUST PAY PAYMENTS ("hard debt"/amortized loans)																						
Hard Debt - First Lender																						
Hard Debt - Second Lender Hard Debt - Third Lender																						
Hard Debt - Fourth Lender																						
TOTAL HARD DEBT SERVICE			-	-	-	-	-	-	-	-	-	-	-	-	-	-	-	-	-	-	-	-
CASH FLOW (NOI minus DEBT SERVICE)											00 000	99,884	404 400	400 550	40E 200		108,578	110,312	112,565	114,363	116,193	118,05
			138,128	89,322	89,091	90,489	91,912	93,361	95,294	96,796	98,326	33,004	101,469	103,556	105,200	106,874	100,570	,	•			
,			138,128	89,322	89,091	90,489	91,912	93,361	95,294	96,796	98,326	33,004	101,469	103,556	105,200	106,874	100,376	,	·			
REPLACEMENT RESERVE - RUNNING BALANCE			138,128	89,322	89,091		, 		95,294		98,326	-	101,469	103,556	105,200	106,874	100,376		- 1		_	1 -
REPLACEMENT RESERVE - RUNNING BALANCE Replacement Reserve Starting Balance Replacement Reserve Deposits			138,128	· -	·	90,489	91,912	93,361		96,796	· · · · · · · · · · · · · · · · · · ·	, 	,		·	· · · · · · · · · · · · · · · · · · ·	· · · · · · · · · · · · · · · · · · ·	,		- -	- -	-
REPLACEMENT RESERVE - RUNNING BALANCE Replacement Reserve Starting Balance Replacement Reserve Deposits Replacement Reserve Withdrawals (ideally tied to CNA)				-	-	-	-	-	-	- 1	-	-	-	-	·	· · · · · · · · · · · · · · · · · · ·	-	-	-			
REPLACEMENT RESERVE - RUNNING BALANCE Replacement Reserve Starting Balance Replacement Reserve Deposits Replacement Reserve Withdrawals (ideally tied to CNA)				-	-	-	-	-	-	- 1	-	-	-	-	·	· · · · · · · · · · · · · · · · · · ·	-	-	-			
REPLACEMENT RESERVE - RUNNING BALANCE Replacement Reserve Starting Balance Replacement Reserve Deposits Replacement Reserve Withdrawals (ideally tied to CNA) Replacement Reserve Interest  RR Running Balance OPERATING RESERVE - RUNNING BALANCE			-	-	-	- - -				-					-	-	-	-		-	-	-
REPLACEMENT RESERVE - RUNNING BALANCE Replacement Reserve Starting Balance Replacement Reserve Deposits Replacement Reserve Withdrawals (ideally tied to CNA) Replacement Reserve Interest  RR Running Balance OPERATING RESERVE - RUNNING BALANCE Operating Reserve Starting Balance			-	-	-	-	-	-	-		-	- -		-	-	· · · · · · · · · · · · · · · · · · ·	-	- -	-	-	-	-
REPLACEMENT RESERVE - RUNNING BALANCE Replacement Reserve Starting Balance Replacement Reserve Deposits Replacement Reserve Withdrawals (ideally tied to CNA) Replacement Reserve Interest  RR Running Balance OPERATING RESERVE - RUNNING BALANCE Operating Reserve Starting Balance Operating Reserve Deposits Operating Reserve Withdrawals			-	-	- - -	- - -	-			- - -	-	- - - -	- - -	-	-	- - -	-	- - -	-	-	-	-
REPLACEMENT RESERVE - RUNNING BALANCE Replacement Reserve Starting Balance Replacement Reserve Deposits Replacement Reserve Withdrawals (ideally tied to CNA) Replacement Reserve Interest  RR Running Balance OPERATING RESERVE - RUNNING BALANCE Operating Reserve Starting Balance Operating Reserve Deposits Operating Reserve Withdrawals Operating Reserve Withdrawals Operating Reserve Interest			-	-	- - - -	- - -	-			- - -	-	- - - -	- - - -	-	-	- - -	-	- - -	-		-	-
REPLACEMENT RESERVE - RUNNING BALANCE Replacement Reserve Starting Balance Replacement Reserve Deposits Replacement Reserve Withdrawals (ideally tied to CNA) Replacement Reserve Interest  RR Running Balance OPERATING RESERVE - RUNNING BALANCE Operating Reserve Starting Balance Operating Reserve Deposits Operating Reserve Withdrawals			-	-	- - -	- - -	-			- - -	-	- - - -	- - -	-	-	- - -	-	- - -	-	-	-	-
REPLACEMENT RESERVE - RUNNING BALANCE Replacement Reserve Starting Balance Replacement Reserve Deposits Replacement Reserve Withdrawals (ideally tied to CNA) Replacement Reserve Interest  RR Running Balance OPERATING RESERVE - RUNNING BALANCE Operating Reserve Starting Balance Operating Reserve Deposits Operating Reserve Withdrawals Operating Reserve Withdrawals Operating Reserve Interest  OR Running Balance OTHER REQUIRED RESERVE 1 - RUNNING BALANCE			-	-	- - - -	- - -	-			- - -	-	- - - -	- - - -	-	-	- - -	-	- - -	-		-	-
REPLACEMENT RESERVE - RUNNING BALANCE Replacement Reserve Starting Balance Replacement Reserve Deposits Replacement Reserve Withdrawals (ideally tied to CNA) Replacement Reserve Interest  RR Running Balance  OPERATING RESERVE - RUNNING BALANCE  Operating Reserve Starting Balance  Operating Reserve Deposits  Operating Reserve Withdrawals  Operating Reserve Withdrawals  Operating Reserve Interest  OR Running Balance  OTHER REQUIRED RESERVE 1 - RUNNING BALANCE  Other Reserve 1 Starting Balance			-	- - - - -	- - - -	- - - - -	- - - - - -	- - - - -	- - - - -	- - - - -	- - - - -	- - - - -	- - - - -	- - - - -	-	- - - - -	- - - - -	- - - - - -	- - - - -	- - - -		-
REPLACEMENT RESERVE - RUNNING BALANCE Replacement Reserve Starting Balance Replacement Reserve Deposits Replacement Reserve Withdrawals (ideally tied to CNA) Replacement Reserve Interest  RR Running Balance  OPERATING RESERVE - RUNNING BALANCE  Operating Reserve Starting Balance  Operating Reserve Deposits  Operating Reserve Withdrawals  Operating Reserve Withdrawals  Operating Reserve Interest  OR Running Balance  OTHER REQUIRED RESERVE 1 - RUNNING BALANCE  Other Reserve 1 Starting Balance  Other Reserve 1 Deposits			-	-	- - - - -	- - - - -	-	- - - -	- - - -	-		- - - - -	- - - -		-	-	- - - -	- - - -	-			-
REPLACEMENT RESERVE - RUNNING BALANCE Replacement Reserve Starting Balance Replacement Reserve Deposits Replacement Reserve Withdrawals (ideally tied to CNA) Replacement Reserve Interest  RR Running Balance  PERATING RESERVE - RUNNING BALANCE  Deparating Reserve Starting Balance  Deparating Reserve Deposits  Deparating Reserve Withdrawals  Deparating Reserve Withdrawals  Deparating Reserve Interest  OR Running Balance  OTHER REQUIRED RESERVE 1 - RUNNING BALANCE  Other Reserve 1 Starting Balance  Other Reserve 1 Deposits  Other Reserve 1 Withdrawals  Other Reserve 1 Withdrawals  Other Reserve 1 Interest			-	- - - - - -	- - - - - -	- - - - - - - -	- - - - - - - -	- - - - -	- - - - -	- - - - - -	- - - - -	- - - - - -	- - - - - -	-	-	- - - - -	- - - - - -	- - - - - - -	- - - - -		- - - - -	-
REPLACEMENT RESERVE - RUNNING BALANCE Replacement Reserve Starting Balance Replacement Reserve Deposits Replacement Reserve Withdrawals (ideally tied to CNA) Replacement Reserve Interest  RR Running Balance  OPERATING RESERVE - RUNNING BALANCE  Operating Reserve Starting Balance  Operating Reserve Deposits  Operating Reserve Withdrawals  Operating Reserve Withdrawals  OPERATING RESERVE - RUNNING BALANCE  OTHER REQUIRED RESERVE 1 - RUNNING BALANCE  Other Reserve 1 Starting Balance  Other Reserve 1 Deposits  Other Reserve 1 Withdrawals			-	- - - - -	- - - - -	- - - - -	- - - - - -	- - - - -	- - - - -	- - - - -	- - - - -	- - - - -	- - - - -	- - - -	-	- - - - -	- - - - -	- - - - -	- - - - -	- - - -		-
REPLACEMENT RESERVE - RUNNING BALANCE Replacement Reserve Starting Balance Replacement Reserve Deposits Replacement Reserve Withdrawals (ideally tied to CNA) Replacement Reserve Interest  RR Running Balance OPERATING RESERVE - RUNNING BALANCE Operating Reserve Starting Balance Operating Reserve Deposits Operating Reserve Withdrawals Operating Reserve Interest  OR Running Balance OTHER REQUIRED RESERVE 1 - RUNNING BALANCE Other Reserve 1 Starting Balance Other Reserve 1 Deposits Other Reserve 1 Withdrawals Other Reserve 1 Interest  Other Reserve 1 Interest  OTHER RESERVE 2 - RUNNING BALANCE			-	- - - - - -	- - - - - -	- - - - - - - -	- - - - - - - -	- - - - -	- - - - -	- - - - - -	- - - - -	- - - - - -	- - - - - -	-	-	- - - - -	- - - - - -	- - - - - - -	- - - - -		- - - - -	-
REPLACEMENT RESERVE - RUNNING BALANCE Replacement Reserve Starting Balance Replacement Reserve Deposits Replacement Reserve Withdrawals (ideally tied to CNA) Replacement Reserve Interest  RR Running Balance OPERATING RESERVE - RUNNING BALANCE Operating Reserve Starting Balance Operating Reserve Deposits Operating Reserve Withdrawals Operating Reserve Withdrawals Operating Reserve Interest  OR Running Balance OTHER REQUIRED RESERVE 1 - RUNNING BALANCE Other Reserve 1 Starting Balance Other Reserve 1 Deposits Other Reserve 1 Withdrawals Other Reserve 1 Interest  Other Reserve 1 Interest  Other Reserve 1 Running Balance OTHER RESERVE 2 - RUNNING BALANCE Other Reserve 2 Starting Balance			-	- - - - - - -	- - - - - -	- - - - - - - -	- - - - - - -	- - - - - - -	- - - - -	- - - - - - - -	- - - - - -	- - - - - -	- - - - - -	-	-	- - - - -	- - - - - - -	- - - - - - - -	- - - - - - -	- - - - - -	- - - - - -	-
REPLACEMENT RESERVE - RUNNING BALANCE  Replacement Reserve Starting Balance Replacement Reserve Deposits Replacement Reserve Withdrawals (ideally tied to CNA) Replacement Reserve Interest  RR Running Balance  OPERATING RESERVE - RUNNING BALANCE  Operating Reserve Starting Balance  Operating Reserve Deposits  Operating Reserve Withdrawals  Operating Reserve Withdrawals  Operating Reserve Interest  OR Running Balance  OTHER REQUIRED RESERVE 1 - RUNNING BALANCE  Other Reserve 1 Starting Balance  Other Reserve 1 Deposits  Other Reserve 1 Withdrawals  Other Reserve 1 Withdrawals  Other Reserve 1 Interest			-	-	- - - - -	- - - - - - -	- - - - - - -	- - - - -	- - - - -	- - - - - -	- - - - -	- - - - - -		-	-	- - - - - -	- - - - - - -	- - - - - - -	- - - - -	- - - - -	-	-
REPLACEMENT RESERVE - RUNNING BALANCE  Replacement Reserve Starting Balance Replacement Reserve Deposits Replacement Reserve Withdrawals (ideally tied to CNA) Replacement Reserve Interest  RR Running Balance  OPERATING RESERVE - RUNNING BALANCE  Operating Reserve Starting Balance  Operating Reserve Deposits Operating Reserve Withdrawals Operating Reserve Interest  OR Running Balance  OTHER REQUIRED RESERVE 1 - RUNNING BALANCE  Other Reserve 1 Starting Balance  Other Reserve 1 Deposits Other Reserve 1 Withdrawals Other Reserve 1 Interest  Other Reserve 1 Interest  Other Reserve 2 Starting Balance  Other Reserve 2 Starting Balance Other Reserve 2 Deposits			-	- - - - - - -	- - - - -	- - - - - - - -	- - - - - - -	- - - - - - -	- - - - -	- - - - - - - -	- - - - - -	- - - - - -		-	-	- - - - - -	- - - - - - -	- - - - - - - -	- - - - - - -	- - - - - -	- - - - - -	-

### **MOHCD - DEVELOPMENT & OPERATING BUDGET PROFORMA TEMPLATE -- INSTRUCTIONS**

This file may open in Protected view. If the warning message below appears, click "Enable Editing" in order to proceed.



This file contains macros. When first opening the file, the Security Warning below may first appear. Click "Enable Content" in order to use macros.



This workbook contains worksheets colored red (Instructions), blue (data entry), and green (output only - no data entry). Data entry is allowed only in the yello highlighted cells on the blue worksheets. Instructions are also provided in the data entry worksheets. Throughout the workbook, red error messages will appear data has not been correctly entered. Once corrected, red error messages will disappear.

### **DATA ENTRY WORKSHEETS**

### Worksheet: 1.GeneralProjectInfo

Begin here. Input to this worksheet will flow into the other worksheets in this file. Therefore, it is very important that this worksheet is completed with all erro fixed before moving onto the other blue worksheets. This worksheet collects general project information, information about target populations, rental subsidi as well as project financing information. If applicable, be sure to select the local funding program (Small Sites or LOSP) at the top of the page. This will ensure that the appropriate format of the following worksheets is displayed for data entry and printing.

Project Neighborhood, Supervisorial District, and Real Estate Districts should be identified using the San Francisco Property Information Map here: https://sfplanninggis.org/PIM/

#### Worksheet: 2.Utilities&OtherIncome

Next, enter assumptions about utilities and other project income here. Input to this worksheet will flow into the other worksheets in this file.

### Worksheets: 3a.NewProj-Rent&UnitMix/3b.ExistingProj-RentRoll

*Fill out only one worksheet, not both.* For new developments, provide rent and unit information on the worksheet "3a.New Proj-Rent&UnitMix". For existing developments, provide rent and unit information on the worksheet "3b.ExistingProj-RentRoll". Input to these worksheets will flow into the other worksheets in this file.

### Worksheets: 4a.PredevS&U/4b.PermanentS&U

Complete either "4a.PredevS&U" or "4b.PermanentS&U" depending on the funding requested. Insert the number of bedrooms on the top right of the "Source Uses" worksheet. Then, insert the names of any Other Sources of funding besides MOHCD, in the yellow highlighted cells, to the right of the "MOHCD" column. needed for a permanent financing request, insert additional columns for sources and uses.

Use the line items to describe all the uses of funds proposed to be paid by each identified Source. Use the "Comments" column to describe how the amounts at derived, i.e., whether the costs are estimated or bid and provide any other relevant information which justifies the budgeted expenses, such as cost per square foot, an applicable percentage of other costs (e.g. construction contingency as a percentage of construction costs), or an estimated number of work hours. Expl any costs that are not consistent with MOHCD underwriting guidelines.

### **Worksheet: 4c.Commercial Sources and Uses**

If the project does not have a commercial component, skip this worksheet. Insert the number of commercial spaces on the top right of the "Sources & Uses" worksheet. Then, insert the descriptions of each commercial space, the gross square footage, and the names of the commercial development srouces, in the yellow highlighted cells.

## Worksheet: 5.CommOp.Budget

If the project does not have a commercial component, skip this worksheet. If the project has a commercial component, enter a full year of budget data, annual increase assumptions, comments, and 20-year cashflow in the worksheet. Use the drop-down menu in cell C2 to control how much Net Commercial Revenue is contributed to the Residential Operating Budget. (100% is default, select another choice only if allowed by MOHCD policy.)

Worksheet: 6.1stYrOpBudget

Enter a full year of budget data, regardless of the projected start month. Data flows automatically from this worksheet into the "20Yr-Details" worksheet. Note that some data will be pulled from the worksheets 1, 2, 3, and 5, if applicable. Red error messages will appear if debt service comments have not been providec Once corrected, red error messages will disappear.

Supply comments explain how proposed costs were estimated or derived, what assumptions were made, what other projects were the costs based on. Please a provide comments to explain any formulas used.

For LOSP projects, if Shelter+Care (S+C) subsidy is anticipated, 100% of S+C Subsidy should be allocated to LOSP units, per LOSP program guidelines.

#### Worksheet: 7a.20YrDetails

Column F can be used to provide the rate of annual increase for bduget line items. Default rates have are autopopulated.

Reserves/Ground Lease Base Rent/Bond Fees and hard debt service autopopulate based on 1st Year data entry. Update as needed. Note: Hidden columns are in between total columns. To update/delete values in yellow cells, manipulate each cell rather than dragging across multiple cells.

Enter uses of cash flow that preceded MOHCD debt service in water fall for years 2-20.

Lastly, be sure to provide the starting balance, withdrawals, and interest earnings for the Replacement Reserve, Operating Reserve, and any other required reserves.

Supply comments explain how proposed costs were estimated or derived, what assumptions were made, what other projects were the costs based on. Please a provide comments to explain any formulas used.

#### Worksheet: 8.Developer Fee Calculation

This tab should be completed last. Input the developer fee amounts allowed under MOHCD's Developer Fee Policy in rows 1 through 7. If the project does not have a commercial component, clear contents in Cell D9 and rows 29-32.

In Cell D44, input the tax credit rate assumed in the proforma. Identify if the project is in a QCT/DDA in cell C45.

#### Small Sites Program ONLY - Worksheet: CNA

The CNA worksheet is split into two main categories, "Common Area" and "Units." Input improvements in clearly delineated subcategories, e.g. Electrical, Structural, Plumbing, Exterior, Interior, Grounds and by individual unit numbers. These subcategories should be bolded and/or in CAPS to clarify the division between them. Use "Item" column to list proposed improvements. Use "Description" column to provide a more detailed description of items in the "Item" column, i.e. any details about the materials to be used, whether the item will be replaced or repaired, rationale for timing or treatment of individual scope item etc. Use the "Add Comment" button to leave a comment anywhere in the document. Include the report name and page # of each scope item in the "Report Section #" column for reference. The worksheet will tabulate the immediate needs scope and 10-year total which can be linked to tab 4b.PermanentS&U and each subsequent year which are automatically included in tab 7.20YrDetails as withdrawals from the project's replacement reserves.

### PASS Program ONLY - Worksheets: 9a.PASS/9d.Refi

Worksheet **9a.PASS** is used to size a PASS loan and the associated fees. The resulting outputs (e.g. Loan Amount, Annual Payment Amount, Origination Fee, Compliance Montoring Fees, Loan Servicing Fees, etc.) should be subsequently input in **1.GeneralProjectInfo**, **4bPermS&U**, and **6.1stYrOpBudget** as necessary.

Worksheet 9d.Refi is an analytical tool to evaluate a future refinancing and the capitalization of reserves over the next 20 years.

### **OUTPUT WORKSHEETS**

### Worksheet: 20YrSummary

Summarizes the worksheet "7.20YrDetails".

### LOSP Projects ONLY - Worksheet: ExhibitsA1&A2

LOSP Funding and Disbursement schedules.

### PASS Projects ONLY - Worksheets: 9b.MR\_Amort/9c.BMR\_Amort

PASS Market Rate Note and Below Market Rate Note amortization schedules.

### **OTHER NOTES**

**Protection**: All of the worksheets in this workbook are "protected"; most of the cells are locked. The protection prevents users from overriding formulas and ensure that all projects are analyzed uniformly.

**Printing**: The worksheets have been formatted for optimal printing on MOHCD printers. Some worksheets are setup to print on legal-size paper. Please do not chang the print settings without first conferring with the MOHCD staff with whom you are working. To avoid creating problems when MOHCD staff need to print, typically best approach is to change the print settings on a copy of the file.

MOHCD's Annual Monitoring Report ("AMR") has been designed in parallel with this Operating Budget Proforma. Please review the latest version of the AMR if you have any questions or concerns about how your project's Operating Budget Actuals will be analyzed in the future.

				GE	NERAL P	ROJECT INI	FORMATIC	ON			
Applicat	ion Date Operations			1/24/2022 2023					Current Al	/II/Rent Year:	2021
	th of Operat			4							
New	olication for Construction ing Developr		or (select only <u>or</u> Complete 'Exist Rent Roll' Shee	ting Proj -		Financing is  Acquisition Permanen	n/Predevelop	or: ment/Construction	Local Funding  Small Sites  LOSP Progra	<b>▼</b> P.	ASS Program
PROPOS	SED DEVELO	OPMENT									
Project N				Project Str		Project Stree		Project Street Suf	fix (St/Ave/etc.)	Project Zip C	
	<mark>ine Apartmer</mark> Veighborho		Supervisorial D	777, 1204, istrict	Real Estate	Broadway, Ma	Building Ty	St, St, Ave.	Gross SF	94133, 94108	# Floors
Chinatow		, u	Capor vicoriai B		8 - Northest			35', or 4-6 stories)	0.000 0.	49,870	
Total Un	its 88	# of Affordab		Occupancy SRO/MRO		Supportive H	ousing?	Transitional Hous	ing?	If Transition	al, # Beds 88
# Comm		Comm SF	Project Sponso				Ownership		Property Owne	er	00
4		8,205	Chinatown Com	munity Deve	lopment Cen	nter	Non Profit C	orporation	Throughline L.F	P.	
Property Bo Han	Owner Con	tact Name	Property Owner Project Manager		tle	Property Owr		Email	Property Owner 415-722-2947	er Contact Pl	hone
	SED UNIT DI	STRIBUTION	Froject Manager		TARGET PO	OPULATION	atowncuc.org		415-722-2947		
		I number of unit	•					sed to be served:	Narrative: Plea		
manager i	units, and unre	estricted units, i	f any.					arget population oopulation group.	target population Bayside has 3		
		Duanaa	- d # 11=:4=	0/ -6		e trie iridividual i	n each taiget p	55	Air Rights over		
Unit Typ	es	•	ed # Units /lgr's Unit(s)	% of Total Units	Families Persons with	h HIV/AIDS		55	structure owned	by SFHA. All	l units are for
SRO			33	38%	Homeless P	ersons			seniors plus 1 d unit. Consorcia		0
Studio 1 BR			48 7			Physically Disa ntally Disabled	bled		plus 6 one-bed		
2 BR				<u> </u>	Seniors	italiy Disabled		30	studio for mana	-	-
3 BR						h Substance Al			floor commerications		
4 BR 5 BR					Domestic Vi Veterans	iolence Survivo	ors		accommodate		
Total Un	its		88		Formerly Inc	carcerated			Hotel has 2 sto	ries of 33 SRC	) units
						ged Youth ("TA	\ <b>V</b> "\		including one for	or manager's ι	ınit over
					Translation,	igou rouiir ( 17	\ i )		around and nor	tial basamant	aammariaal
	T FINANCIN								laround and nor	listed in line	commercial
In the tabl	e below, pleas	se provide infor			posed project	t financing, inclu	ding all hard ar	nd soft debt lenders. L			<u>commerical</u>
In the tabl order with	e below, pleas the most sen	se provide informior lender in the	first lien position a	nd the most j	pposed project unior lender ir	t financing, includent the last lien pos	ding all hard ar sition. Enter inf	nd soft debt lenders. L formation for all colum Financing Table is r	ns. If not applicab not completed.		eemmerieel
In the tabl order with	e below, pleas the most sen	se provide informior lender in the	first lien position a	nd the most j	pposed project unior lender ir	t financing, includent the last lien pos	ding all hard ar sition. Enter inf	formation for all colum Financing Table is r	ns. If not applicab not completed. Annual	le, enter "N/A."	<u>commorical</u>
In the tabl order with	e below, pleas the most sen	se provide informior lender in the	first lien position a	nd the most j	pposed project unior lender ir	t financing, includent the last lien pos	ding all hard ar sition. Enter inf	formation for all colum	ns. If not applicab not completed.		any
In the tabl order with Data entr	e below, pleas the most sen y below is red Lender (and	se provide informior lender in the quired! Drop de	first lien position a own menus in the Total Funding	nd the most j 1st Year Op Interest	pposed project unior lender ir erating Budg First Repymt	t financing, incluing the last lien poset will not work	ding all hard an sition. Enter inf if the Project  Hard Debt/Soft	Financing Table is r Repayment Terms (select from drop	ns. If not applicab not completed.  Annual Payment Amount (or N/A, if not	Notes (please note anticipate cha	anges to
In the tabl order with Data entr Lien Order	e below, pleas the most sen y below is red Lender (and Program if a	se provide inforrior lender in the quired! Drop do d Funding applicable)	first lien position a own menus in the Total Funding Amount	nd the most j 1st Year Op  Interest Rate	posed project unior lender ir erating Budg First Repymt Due Date	t financing, incluing the last lien poset will not work  Maturity Date	ding all hard an sition. Enter inf if the Project  Hard Debt/Soft Debt/Both	Financing Table is r Repayment Terms (select from drop down)	ns. If not applicab not completed.  Annual Payment Amount (or N/A, if not applicable)	Notes (please note	anges to
In the tabl order with Data entr Lien Order	e below, pleas the most sen y below is red Lender (and	se provide informior lender in the quired! Drop do	first lien position a own menus in the Total Funding	nd the most j 1st Year Op Interest	pposed project unior lender ir erating Budg First Repymt	t financing, includent the last lien poset will not work  Maturity Date 4/1/2062	ding all hard an sition. Enter inf if the Project  Hard Debt/Soft Debt/Both Hard	Financing Table is r Repayment Terms (select from drop	ns. If not applicab not completed.  Annual Payment Amount (or N/A, if not	Notes (please note anticipate cha	anges to
Lien Order  2 3	Lender (and Program if a MOHCD PA CDBG New PASS Defer	se provide information lender in the quired! Drop do	Total Funding Amount 8,031,555 13,519,791 467,445	Interest Rate 2.74% 3.00% 0.96%	posed project unior lender ir erating Budg  First Repymt Due Date 4/1/2022 4/1/2022	t financing, include the last lien poset will not work  Maturity Date 4/1/2062 4/1/2062	ding all hard are sition. Enter inf if the Project  Hard Debt/Soft Debt/Both Hard Soft Soft	Financing Table is r Repayment Terms (select from drop down) Periodic	ns. If not applicab not completed.  Annual Payment Amount (or N/A, if not applicable)	Notes (please note anticipate cha	anges to
Lien Order  1 2 3 4	Lender (and Program if a MOHCD PA CDBG New PASS Defer Community	se provide information lender in the quired! Drop do de de la función de	Total Funding Amount  8,031,555 13,519,791 467,445 2,500,000	Interest Rate 2.74% 3.00% 0.96% 0.00%	posed project unior lender ir erating Budg  First Repymt Due Date 4/1/2022 4/1/2022 4/1/2022	Maturity Date 4/1/2062 4/1/2077	Hard Debt/Soft Debt/Both Hard Soft Soft Soft	Repayment Terms (select from drop down) Periodic Forgivable Deferred	ns. If not applicab not completed.  Annual Payment Amount (or N/A, if not applicable)	Notes (please note anticipate cha	anges to
Lien Order  2 3	e below, pleas the most sen y below is res  Lender (and Program if a MOHCD PA CDBG New PASS Defer Community Consorcia 1	se provide information lender in the quired! Drop de de la Funding applicable) SS Loan - MOHCD red Loan Proj Fund 981 CDBG	Total Funding Amount 8,031,555 13,519,791 467,445	Interest Rate 2.74% 3.00% 0.96%	posed project unior lender ir erating Budg  First Repymt Due Date 4/1/2022 4/1/2022	t financing, include the last lien poset will not work  Maturity Date 4/1/2062 4/1/2062	ding all hard are sition. Enter inf if the Project  Hard Debt/Soft Debt/Both Hard Soft Soft	Repayment Terms (select from drop down) Periodic Forgivable Deferred	ns. If not applicab not completed.  Annual Payment Amount (or N/A, if not applicable)	Notes (please note anticipate cha	anges to
Lien Order  1 2 3 4 5 6 7	Lender (and Program if a MOHCD PA CDBG New PASS Defer Community Consorcia 1 Tower 1983 Bayside 198	se provide information lender in the quired! Drop de pupil de la Funding applicable) SS Loan - MOHCD -	Total Funding Amount  8,031,555 13,519,791 467,445 2,500,000 733,877 1,038,158 1,162,698	Interest Rate 2.74% 0.96% 0.00% 0.00% 0.00%	First Repymt Due Date 4/1/2022 4/1/2022 4/1/2022 4/1/2022 4/1/2022 4/1/2022 4/1/2022	Maturity Date 4/1/2062 4/1/2077 4/1/2077 4/1/2077	Hard Debt/Soft Debt/Both Soft Soft Soft Soft Soft Soft Soft	Repayment Terms (select from drop down) Periodic Forgivable Deferred	ns. If not applicab not completed.  Annual Payment Amount (or N/A, if not applicable)	Notes (please note anticipate cha	anges to
Lien Order  1 2 3 4 5 6 7 8	Lender (and Program if a MOHCD PA CDBG New PASS Defer Community Consorcia 1 Tower 1983 Bayside 198 Consorcia 2	se provide information lender in the quired! Drop do specificable) SS Loan - MOHCD - M	Total Funding Amount  8,031,555 13,519,791 467,445 2,500,000 733,877 1,038,158 1,162,698 11,344	Interest Rate 2.74% 0.96% 0.00% 0.00% 0.00% 0.00%	First Repymt Due Date 4/1/2022 4/1/2022 4/1/2022 4/1/2022 4/1/2022 4/1/2022	Maturity Date 4/1/2062 4/1/2077 4/1/2077	Hard Debt/Soft Debt/Both Soft Soft Soft Soft	Repayment Terms (select from drop down) Periodic Forgivable Deferred	ns. If not applicab not completed.  Annual Payment Amount (or N/A, if not applicable)	Notes (please note anticipate cha	anges to
Lien Order  1 2 3 4 5 6 7 8 9	Lender (and Program if a MOHCD PA CDBG New PASS Defer Community Consorcia 1 Tower 1983 Bayside 198	se provide information lender in the quired! Drop de pupilicable) SS Loan - MOHCD - MO	Total Funding Amount  8,031,555 13,519,791 467,445 2,500,000 733,877 1,038,158 1,162,698	Interest Rate 2.74% 0.96% 0.00% 0.00% 0.00%	First Repymt Due Date 4/1/2022 4/1/2022 4/1/2022 4/1/2022 4/1/2022 4/1/2022 4/1/2022	Maturity Date 4/1/2062 4/1/2077 4/1/2077 4/1/2077	Hard Debt/Soft Debt/Both Soft Soft Soft Soft Soft Soft Soft	Repayment Terms (select from drop down) Periodic Forgivable Deferred	ns. If not applicab not completed.  Annual Payment Amount (or N/A, if not applicable)	Notes (please note anticipate cha	anges to
Lien Order  1 2 3 4 5 6 7 8 9	Lender (and Program if a MOHCD PA CDBG New PASS Defer Community Consorcia 1 Tower 1983 Bayside 198 CCDC Spor GP Capital of the most sent and the most sent sent sent sent sent sent sent se	se provide information lender in the quired! Drop de pupilicable) SS Loan - MOHCD - MO	Total Funding Amount 8,031,555 13,519,791 467,445 2,500,000 733,877 1,038,158 1,162,698 11,344 309,523	Interest Rate 2.74% 0.96% 0.00% 0.00% 0.00% 0.00%	First Repymt Due Date 4/1/2022 4/1/2022 4/1/2022 4/1/2022 4/1/2022 4/1/2022 4/1/2022	Maturity Date 4/1/2062 4/1/2077 4/1/2077 4/1/2077	Hard Debt/Soft Debt/Both Soft Soft Soft Soft Soft Soft Soft	Repayment Terms (select from drop down) Periodic Forgivable Deferred	ns. If not applicab not completed.  Annual Payment Amount (or N/A, if not applicable)	Notes (please note anticipate cha	anges to
Lien Order  1 2 3 4 5 6 7 8 9	Lender (and Program if a MOHCD PA CDBG New PASS Defer Community Consorcia 1 Tower 1983 Bayside 198 CCDC Spor GP Capital of the most sent and the most sent sent sent sent sent sent sent se	d Funding applicable) SS Loan - MOHCD ared Loan Proj Fund 981 CDBG CDBG 004 CDBG sor Loan Contribution	Total Funding Amount 8,031,555 13,519,791 467,445 2,500,000 733,877 1,038,158 1,162,698 11,344 309,523 3,449,359	Interest Rate 2.74% 0.96% 0.00% 0.00% 0.00% 0.00%	First Repymt Due Date 4/1/2022 4/1/2022 4/1/2022 4/1/2022 4/1/2022 4/1/2022 4/1/2022	Maturity Date 4/1/2062 4/1/2077 4/1/2077 4/1/2077	Hard Debt/Soft Debt/Both Soft Soft Soft Soft Soft Soft Soft	Repayment Terms (select from drop down) Periodic Forgivable Deferred	ns. If not applicab not completed.  Annual Payment Amount (or N/A, if not applicable)	Notes (please note anticipate cha	anges to
Lien Order  1 2 3 4 5 6 7 8 9 10  Does th have/will	Lender (and Program if a MOHCD PA CDBG New PASS Defer Community Consorcia 1 Tower 1983 Bayside 198 CCDC Spor GP Capital of the most sent and the most sent sent sent sent sent sent sent se	d Funding applicable) SS Loan - MOHCD ared LOBG 09 CDBG 09 CDBG 004 CDBG 004 CDBG 005 CDBG 005 CDBG 005 CDBG 006 CDBG 007 CDBG 00	Total Funding Amount 8,031,555 13,519,791 467,445 2,500,000 733,877 1,038,158 1,162,698 11,344 309,523 3,449,359	Interest Rate 2.74% 3.00% 0.00% 0.00% 0.00% 0.00% Enter Int Rate! inus the pres	First Repymt Due Date 4/1/2022 4/1/2022 4/1/2022 4/1/2022 4/1/2022 4/1/2022 4/1/2022 Enter 1st Repymt Date! ent value of 5: ms the pro rata	Maturity Date 4/1/2077 4/1/2077 4/1/2077 4/1/2077 4/1/2077 4/1/2077 4/1/2077 4/1/2077 4/1/2077 5/1/2077 4/1/2077 4/1/2077 4/1/2077 4/1/2077 4/1/2077 4/1/2077 4/1/2077	Hard Debt/Soft Debt/Both Hard Soft Soft Soft Soft Soft Soft Soft Soft	Repayment Terms (select from drop down) Periodic Forgivable Deferred	ns. If not applicable to completed.  Annual Payment Amount (or N/A, if not applicable)  322,454	Notes (please note anticipate charepayment of	anges to
Lien Order  1 2 3 4 5 6 7 8 9 10  Does th have/will fina	Lender (and Program if a MOHCD PA CDBG New PASS Defer Community Consorcia 1 Tower 1983 Bayside 198 CCDC Spor GP Capital of Tower 1983 Consorcia 2 CCDC Spor GP Capital of Tower 1983 Consorcia 2 CCDC Spor GP Capital of Tower 1983 Consorcia 2 CCDC Spor GP Capital of Tower 1983 Consorcia 2 CCDC Spor GP Capital of Tower 1983 Consorcia 2 CCDC Spor GP Capital of Tower 1983 Consorcia 2 CCDC Spor GP Capital of Tower 1983 Consorcia 2 CCDC Spor GP Capital of Tower 1983 CONSTRUCTION OF The Project have HCD noting?	d Funding applicable) SS Loan - MOHCD ared LOBG 09 CDBG 09 CDBG 004 CDBG 004 CDBG 005 CDBG 005 CDBG 005 CDBG 006 CDBG 007 CDBG 00	Total Funding Amount 8,031,555 13,519,791 467,445 2,500,000 733,877 1,038,158 1,162,698 11,344 309,523 3,449,359 \$31,223,750  Acquisition cost m rent payments. (Ti see worksheet 6,	Interest Rate 2.74% 3.00% 0.00% 0.00% 0.00% 0.00% Enter Int Rate! inus the pres	First Repymt Due Date 4/1/2022 4/1/2022 4/1/2022 4/1/2022 4/1/2022 4/1/2022 4/1/2022 6/1/2022 4/1/2022 6/1/2022	Maturity Date  4/1/2077	Hard Debt/Soft Debt/Soft Soft Soft Soft Soft Soft Soft Soft	Repayment Terms (select from drop down) Periodic Forgivable Deferred	ns. If not applicable to completed.  Annual Payment Amount (or N/A, if not applicable)  322,454  Enter Annual Pymt Amt!  Does the proje	Notes (please note anticipate charepayment of	anges to oligations)
Lien Order  1 2 3 4 5 6 7 8 9 10  Does the have/will fina PROPOSE Enter # of u	Lender (and Program if a MOHCD PA CDBG New PASS Defer Community Consorcia 1 Tower 1983 Bayside 198 CONSORCIA TO	se provide information lender in the quired! Drop de pupilicable) SS Loan - MOHCD - MO	Total Funding Amount 8,031,555 13,519,791 467,445 2,500,000 733,877 1,038,158 1,162,698 11,344 309,523 3,449,359 \$31,223,750  Acquisition cost m rent payments. (Ti see worksheet 6,	Interest Rate 2.74% 3.00% 0.00% 0.00% 0.00% 0.00% 0.00% 0.00% 0.00% 1.00% 0.00% 0.00% 1.00	First Repymt Due Date 4/1/2022 4/1/2022 4/1/2022 4/1/2022 4/1/2022 4/1/2022 4/1/2022 4/1/2022 6/1/2022 4/1/2022 6/1/2022	Maturity Date  4/1/2077  4/1/2077  4/1/2077  4/1/2077  4/1/2077  4/1/2077  4/1/2077  4/1/2077  4/1/2077  4/1/2077  4/1/2077  REnter Maturity Date!  5 years of groun a split of residual down.)  RECEIPTS/GR	Hard Debt/Soft Debt/Both Hard Soft Soft Soft Soft Soft Soft Soft Soft	Repayment Terms (select from drop down) Periodic Forgivable Deferred  Enter Repymt Terms!	Enter Annual Pymt Amt!  Does the proje have Federa	Notes (please note anticipate charepayment observed)	Yes
Lien Order  1 2 3 4 5 6 7 8 9 10  Does the have/will fina PROPOSE Enter # of u LOSP	Lender (and Program if a MOHCD PA CDBG New PASS Defer Community Consorcia 1 Tower 1983 Bayside 198 CCDC Spor GP Capital of Tower PASS Defer Community Consorcia 2 CCDC Spor GP Capital of Tower PASS Defer Community Consorcia 2 CCDC Spor GP Capital of Tower PCD noting?	d Funding applicable) SS Loan - MOHCD ared Loan Proj Fund 981 CDBG CDBG SO CDBG SO CONTRIBUTION OF THE PROJECT	Total Funding Amount  8,031,555  13,519,791  467,445  2,500,000  733,877  1,038,158  1,162,698  11,344  309,523  3,449,359  \$31,223,750  Acquisition cost m rent payments. (Ti see worksheet 6, 1)	Interest Rate 2.74% 3.00% 0.00% 0.00% 0.00% 0.00% 0.00% 0.00% 1.00% 0.00% 0.00% 0.00% 0.00% 0.00% 0.00% 0.00% 0.00% 0.00% 0.00%	First Repymt Due Date 4/1/2022 4/1/2022 4/1/2022 4/1/2022 4/1/2022 4/1/2022 4/1/2022 4/1/2022 Enter 1st Repymt Date Repymt Date Repymt Date  Residuation Does/Will the	Maturity Date  4/1/2062 4/1/2077 4/1/20	Hard Debt/Soft Debt/Both Hard Soft Soft Soft Soft Soft Soft Soft Soft	Repayment Terms (select from drop down) Periodic Forgivable Deferred  Enter Repymt Terms!  SE INFORMATION CII Residual Receip	Enter Annual Pymt Amt!  Does the project to large the state of the sta	Notes (please note anticipate charepayment observed to be anticipate and the anticipate charepayment observed to be anticipate and the anticipate anticipate and the anticipate and the anticipate and the anticipate anticipate and the anticipate anticipate and the anticipate anticipate and the anticipate and the anticipate and the anticipate anticipate and the anticipate antic	Yes
Lien Order  1 2 3 4 5 6 7 8 9 10  Does the have/will fina  PROPOSE Enter # of u LOSP Project-B	Lender (and Program if a MOHCD PA CDBG New PASS Defer Community Consorcia 1 Tower 1983 Bayside 198 CCDC Spor GP Capital of Tower 1983 CCDC Spor GP Capital o	d Funding applicable) SS Loan - MOHCD ared Loan Proj Fund 981 CDBG CDBG SO CDBG SO CONTRIBUTION OF THE PROJECT	Total Funding Amount 8,031,555 13,519,791 467,445 2,500,000 733,877 1,038,158 1,162,698 11,344 309,523 3,449,359 \$31,223,750  Acquisition cost m rent payments. (Ti see worksheet 6, if each rental subsidy to	Interest Rate 2.74% 3.00% 0.00% 0.00% 0.00% 0.00% 0.00% 0.00% 1.00% 0.00% 0.00% 0.00% 0.00% 0.00% 0.00% 0.00% 0.00% 0.00% 0.00%	First Repymt Due Date 4/1/2022 4/1/2022 4/1/2022 4/1/2022 4/1/2022 4/1/2022 4/1/2022 4/1/2022 4/1/2022 Enter 1st Repymt Date  Repymt Date  ent value of 5- ms the pro rate detailed break  RESIDUAL Does/Will the Will the proj	Maturity Date  4/1/2062 4/1/2077 4/1/20	Hard Debt/Soft Debt/Both Hard Soft Soft Soft Soft Soft Soft Soft Soft	Repayment Terms (select from drop down) Periodic Forgivable Deferred  Enter Repymt Terms!	Enter Annual Pymt Amt!  Does the project the reference of	Notes (please note anticipate charepayment observed to be anticipate and the anticipate charepayment observed to be anticipate and the anticipate anticipate and the anticipate and the anticipate and the anticipate anticipate and the anticipate anticipate and the anticipate anticipate and the anticipate and the anticipate and the anticipate anticipate and the anticipate antic	Yes
Lien Order  1 2 3 4 5 6 7 8 9 10  Does the have/will fina PROPOSE Enter # of u LOSP Project-B HAP Co	Lender (and Program if a MOHCD PA CDBG New PASS Defer Community Consorcia 1 Tower 1983 Bayside 198 CODC Spor GP Capital of Tower 1983 CODC Spor GP Capital o	se provide information lender in the quired! Drop de pulpelicable.  SS Loan - MOHCD red Loan Proj Fund 981 CDBG CDBG SO CDBG SO CDBG SO LOAN CONTRIBUTION STATE IN THE PURPLE STATE IN THE	Total Funding Amount 8,031,555 13,519,791 467,445 2,500,000 733,877 1,038,158 1,162,698 11,344 309,523 3,449,359 \$31,223,750  Acquisition cost m rent payments. (Ti see worksheet 6, late of the control of the cost of the co	Interest Rate 2.74% 3.00% 0.00% 0.00% 0.00% 0.00% 0.00% 0.00% 1.00% 0.00% 0.00% 0.00% 0.00% 0.00% 0.00% 0.00% 0.00% 0.00% 0.00%	First Repymt Due Date 4/1/2022 4/1/2022 4/1/2022 4/1/2022 4/1/2022 4/1/2022 4/1/2022 4/1/2022 4/1/2022 4/1/2022 4/1/2022 4/1/2022 4/1/2021 Enter 1st Repymt Date! ent value of 5: ms the pro rate detailed break RESIDUAL Does/Will th Will the proj have two of Residual Residual Residual Residual Residual Residual	Maturity Date  4/1/2062 4/1/2077 4/1/20	Hard Debt/Soft Debt/Both Hard Soft Soft Soft Soft Soft Soft Soft Soft	Repayment Terms (select from drop down) Periodic Forgivable Deferred  Enter Repymt Terms!  Enter Repymt Terms!  Enter Repymt Terms!	Enter Annual Pymt Amt!  Does the proje have Federa  dt sloan repayment  dt therefore per Fee Policy.)	Notes (please note anticipate charepayment observed to be anticipate and the anticipate charepayment observed to be anticipate and the anticipate anticipate and the anticipate and the anticipate and the anticipate anticipate and the anticipate anticipate and the anticipate anticipate and the anticipate and the anticipate and the anticipate anticipate and the anticipate antic	Yes  Yes  No
Lien Order  1 2 3 4 5 6 7 8 9 10  Does the have/will fina PROPOSE Enter # of u LOSP Project-B HAP Co	Lender (and Program if a MOHCD PA CDBG New PASS Defer Community Consorcia 1 Tower 1983 Bayside 198 CODC Spor GP Capital of Tower 1983 CODC Spor GP Capital o	se provide information lender in the quired! Drop de pulpelicable.  SS Loan - MOHCD red Loan - MOHCD red Loan - Proj Fund - 981 CDBG	Total Funding Amount 8,031,555 13,519,791 467,445 2,500,000 733,877 1,038,158 1,162,698 11,344 309,523 3,449,359 \$31,223,750  Acquisition cost m rent payments. (Ti see worksheet 6, late of the control of the cost of the co	Interest Rate 2.74% 3.00% 0.00% 0.00% 0.00% 0.00% 0.00% 0.00% 1.00% 0.00% 0.00% 0.00% 0.00% 0.00% 0.00% 0.00% 0.00% 0.00% 0.00%	First Repymt Due Date 4/1/2022	Maturity Date  4/1/2062 4/1/2077 4/1/20	Hard Debt/Soft Debt/Both Hard Soft Soft Soft Soft Soft Soft Soft Soft	Repayment Terms (select from drop down) Periodic Forgivable Deferred  Enter Repymt Terms!  SE INFORMATION CII Residual Receip	Enter Annual Pymt Amt!  Does the project have Federa  ts loan repayment therefore per Fee Policy.)  debt lenders:	Notes (please note anticipate charepayment observed to be anticipate and the anticipate charepayment observed to be anticipate and the anticipate anticipate and the anticipate and the anticipate and the anticipate anticipate and the anticipate anticipate and the anticipate anticipate and the anticipate and the anticipate and the anticipate anticipate and the anticipate antic	Yes  Yes

PRAC - 2	02	Ī						
PRAC - 8	11							
S+C								
VASH								
HOME T	BA .							
Other:								
		Does/Will th	e project have	a MOHCD/C	CII ground lease?			No
		Does/Will th	e project have	a non-MOH0	CD/OCII ground lease	e?		Yes
		If yes, e	nter Lessor nar	ne:	Air Rights lease wit	h SFHA paid w/	residual cash	. See Tab 6 Li
				r		1		1
		Must Pay		Residual				
		Base Rent		Rent		Annual Rent		
		Amount:		Amount:		Amount:	0	

#### **UTILITIES AND OTHER PROJECT INCOME**

### **Throughline Apartments**

UTILITY ALLOWANCE Application Date: 1/24/2022

For each utility type below, select either "Tenant" or "Owner" and the type of utility source, as applicable. The selections will automatically calculate the total utility allowance by unit type, and will be used in the calculation of "Max Tenant Paid Rent" in the "New Devt - Rent & Unit Mix" and "Existing Devt - Rent Roll" worksheets.

If using a engineer calculated utility allowance, select "Owner" for all utility types, and enter in calculated utility allowance directly in the row "Other".

Utility		Who Pays?	Туре							
Allowance Year:	2021	(select from dro	p down menu)	SRO	Studio	1BR	2BR	3BR	4BR	5BR
Heating*		Owner	Natural Gas	0	0	0	0	0	0	0
Cooking*		Tenant	Electric	0	11	13	23	30	37	44
Other Electric*		Tenant		0	41	48	68	91	115	138
Water Heating*		Owner	Natural Gas	0	0	0	0	0	0	0
Other: (please describe)										
Total Utility Allowance				0	52	61	91	121	152	182

Utility Allowances approved for the San Francisco Housing Authority, effective 10/23/2020:

#### OTHER PROJECT INCOME

Please use the tables below to provide detailed information about other projected monthly residential and commercial income. The information provided below will link to income line items in the 1st year Operating Budget worksheet.

#### Residential Parking

No. of Tenant Rental Spaces	
Monthly Income Per Space	
Monthly Residential Parking Income	0
Annual Residential Parking Income	0

#### Miscellaneous Rent Income

In the table below, enter each type of anticipated rent-related income

Miscellaneous Rent Income Source	Amount
Tenant charges	13
Cleaning & Damages	40
Monthly Miscellaneous Rent Income	53
Annual Miscellaneous Rent Income	640

## Laundry

No. of Units Using Central Laundry	31
Weekly Assumed Income Per Unit	0.93
Annual Total Laundry Income	1,500

nterest Incom	e - Pro	iect O	perations
---------------	---------	--------	-----------

Interest Income Source	Amount
Monthly Interest Income	0
Annual Interest Income - Project Operations	0

#### **Tenant Charges**

Tenant Charges Source	Amount
Monthly Tenant Charges	0
Annual Tenant Charges Income	0

### Miscellaneous Residential Income

In the table below, itemize other revenue proposed to be generated by the project and not already included in other income line items. Do not include misc. rent-related income below; enter those under Miscellaneous Rent Income.

Miscellaneous Residential Income Source	Amount
Monthly Misc Residential Income	0
Annual Misc Residential Income	0

### Other Commercial Income

In the table below, enter each type of anticipated Other Monthly

Other Commercial Income Source	Amount
celltower lease	1236
Monthly Other Commercial Income	1,236
Annual Commercial income	14,832

Throughline Apartments

Skip this worksheet!
Application Date: 1/24/2022
Current AMI/Rent Year: 2021
Utility Allowance Year: 2021

### RESTRICTED UNITS - NO RENTAL SUBSIDY

4BR 5BR

In the four tables below, enter information for restricted units that will not receive any rental subsidy. Use one table for each AMI/rent limit level proposed for the project. First select the applicable income limit and corresponding regulatory agency that sets the Applicable Rent Limit. Enter the number of units at the selected AMI level. The table will automatically populate with the current Maximum Gross Rent and Utility Allowance. After reviewing the Maximum Gross Rent, then enter the Proposed Tenant Paid Rents based on the most restrictive funder that are at or below the MOHCD Maximum Tenant Paid Pent.

Maximum Gross Ren Tenant Paid Rent.	it, then enter th	ne Proposed Te	nant Paid Ren	its based on th	ne most restric	tive funder that	are at or below	the MOHCD I	Maximum	
Note that TCAC is an	availahle Anr	dicable Rent Lin	oit for analytic	al nurnoses or	oly. The final v	ersion of the pr	oforma must be	hased on MO	HCD AMI/rent	
evels.	Applicable	nicable Rent Lin	iit ior analytica	ai purposes or	ily. The illiai vi	ersion of the pr	Proposed Tenant Paid	Monthly Income at	Monthly Income at	
Income Limit (% AMI) (select from drop down)	Rent Limit (select from drop down)	Unit Type	No. of Units	Max Gross Rent	Less Utility Allowance	Max Tenant Paid Rent	Rent (most restrictive)	Proposed Tenant Paid Rents	Maximum Tenant Paid Rents	Name of Most Restrictive Funder
select from drop down)	arop down)	SRO	NO. OI OIIIIS	Kent	Allowalice	raiu Keiit	restrictive)	Reits	Reills	runder
		Studio								
		1BR 2BR								
		3BR								
		4BR								
ubtotal:		5BR	0					0	0	
									•	l
Income Limit (% AMI) (select from drop down)	Applicable Rent Limit (select from drop down)	Unit Type	No. of Units	Max Gross Rent	Less Utility Allowance	Max Tenant Paid Rent	Proposed Tenant Paid Rent (most restrictive)	Monthly Income at Proposed Tenant Paid Rents	Monthly Income at Maximum Tenant Paid Rents	Name of Most Restrictive Funder
		SRO								
		Studio 1BR								
		2BR								
		3BR 4BR								
		5BR								
ubtotal:			0					0	0	
Income Limit	Applicable Rent Limit						Proposed Tenant Paid Rent	Monthly Income at Proposed	Monthly Income at Maximum	
(% AMI) select from drop down)	(select from drop down)	Unit Type SRO Studio	No. of Units	Max Gross Rent	Less Utility Allowance	Max Tenant Paid Rent	(most restrictive)	Tenant Paid Rents	Tenant Paid Rents	Name of Most Restrictive Funder
		1BR								
		2BR 3BR								
		4BR								
		5BR								
ubtotal:			0					0	0	
Income Limit (% AMI) select from drop down)	Applicable Rent Limit (select from drop down)	Unit Type	No. of Units	Max Gross Rent	Less Utility Allowance	Max Tenant Paid Rent	Proposed Tenant Paid Rent (most restrictive)	Monthly Income at Proposed Tenant Paid Rents	Monthly Income at Maximum Tenant Paid Rents	Name of Most Restrictive Funder
		SRO Studio								
		1BR								
		2BR								
		3BR 4BR								
		5BR								
ubtotal:			0					0	0	
Income Limit (% AMI) select from drop down)	Applicable Rent Limit (select from drop down)	Unit Type	No. of Units	Max Gross Rent	Less Utility Allowance	Max Tenant Paid Rent	Proposed Tenant Paid Rent (most restrictive)	Monthly Income at Proposed Tenant Paid Rents	Monthly Income at Maximum Tenant Paid Rents	Name of Most Restrictive Funder
		SRO								
		Studio 1BR								
		2BR								
		3BR 4BR								
		5BR								
ıbtotal:			0					0	0	
Income Limit (% AMI) select from drop down)	Applicable Rent Limit (select from drop down)	Unit Type SRO	No. of Units	Max Gross Rent	Less Utility Allowance	Max Tenant Paid Rent	Proposed Tenant Paid Rent (most restrictive)	Monthly Income at Proposed Tenant Paid Rents	Monthly Income at Maximum Tenant Paid Rents	Name of Most Restrictive Funder
		Studio								
		1BR								
		2BR 3BR								
		4BR								

Throughline Apartments Skip this workshee

 Skip this worksheet!

 Application Date:
 1/24/2022

 Current AMI/Rent Year:
 2021

 Utility Allowance Year:
 2021

Total Restricted Non-Subsidy Units:

Total Restricted Non-Subsidy Units:

Total Restricted Non-Subsidy Units:

Total Restricted Non-Subsidy Units:

Total Monthly Tenant Paid Rent from Non
Rental Subsidy Units:

Total Monthly Tenant Paid Rent from Non
Rental Subsidy Units:

Total Monthly Tenant Paid Rent from Non
Rental Subsidy Units:

Total Monthly Tenant Paid Rent from Non
Rental Subsidy Units:

Total Monthly Tenant Paid Rent from Non
Rental Subsidy Units:

Total Monthly Tenant Paid Rent from Non
Rental Subsidy Units:

Total Monthly Tenant Paid Rent from Non
Rental Subsidy Units:

Total Rental Subsidy U

Throughline Apartments

Skip this worksheet! Application Date: Current AMI/Rent Year: Utility Allowance Year: 1/24/2022 2021

### RESTRICTED UNITS - WITH RENTAL SUBSIDY

In the four tables below, only enter information for restricted units that will receive rental subsidy. Use one table for each AMI/rent limit level with subsidized units. First select the applicable income limit and Subsidy Program. Enter the Monthly Contract Rent set by the subsidy program selected. Then, enter the Estimated Tenant Paid Rent for the applicable unit size. Tenant Assistance Payment will automatically calculate as Monthly Contract Rent minus Estimated Tenant Paid Rent. Enter the number of units at the selected AMI level and subsidy program. Please also provide any notes to describe the calculation of the Tenant Assistance Payments.

Subtotal   Section drop down   Subtotal   Section   Se	1st Year and 20-Yea			iter Estimated	renant Palu P	Rent and Numb	er or offics. The	amount of LO	SP subsidy is ca	alculated on the
2083	(% AMI) (select from drop down)	SRO Studio	Contract Rent	Tenant Paid Rent Excluding Utility	Assistance Payment (per unit)  0	No. of Units	Income at Estimated Tenant Paid	Income from Tenant Assistance Payments 0	Income from	Tenant Assistance Payment Notes
Substate										
Substitute    Selection   Sele	,,,,,,,,,,,,,,,,,,,,,,,,,,,,,,,,,,,,,,,									
Substidity		4BR			0			0		
Estimated Transit Contract Excitoring Applicable (South of the region		5BR			0					
Income Limit (Come Climit (Come	Subtotal					0	0	0	0	
Income Limit (Come Climit (Come				1				1		
Substitute   Sub	(% AMI)		Contract Rent	Tenant Paid Rent Excluding Utility	Assistance Payment (per unit)	No. of Units	Income at Estimated Tenant Paid	Income from Tenant Assistance Payments	Income from	Tenant Assistance Payment Notes
Subsidy Program:										
Substotal	Subsidy Program:									
Substotal					0					
Selection   Sele					0			0		
Contract										
Corporation   Compared from drag decorpt   SRC		5BR			0					
Tenant   Contract	Subtotal					0	0	0	0	
Income Limit (% AMI)   Applicable (select from drop down)   Rent Limit (select from	(% AMI) (select from drop down)  Subsidy Program:	SRO Studio 1BR 2BR 3BR 4BR	Monthly Contract Rent	Tenant Paid Rent Excluding Utility	Assistance Payment (per unit)  0  0  0  0  0  0  0  0		Income at Estimated Tenant Paid Rents	Income from Tenant Assistance Payments 0 0 0 0 0	Income from Contract	Tenant Assistance Payment Notes
Income Limit (% AMI) Applicable (select from drop down)  Subsidy Program:  [select from drop down)  Subsidy Pro	(% AMI) (select from drop down)  Subsidy Program: (select from drop down)	SRO Studio 1BR 2BR 3BR 4BR	Contract Rent	Tenant Paid Rent Excluding Utility	Assistance Payment (per unit)  0 0 0 0 0 0 0 0 0		Income at Estimated Tenant Paid Rents	Income from Tenant Assistance Payments 0 0 0 0 0	Income from Contract	
Income Limit (% AMI) Select from drop down)  Subsidy Program: (select from drop down)  Subsidy Program: (select from drop down)  Saba										
(select from drop down) 2BR 0 0 0 0 0 0 0 0 0 0 0 0 0 0 0 0 0 0 0	(% AMI) (select from drop down)	SRO Studio	Contract Rent	Tenant Paid Rent Excluding Utility	Assistance Payment (per unit) 0	No. of Units	Income at Estimated Tenant Paid	Income from Tenant Assistance Payments 0	Income from	Tenant Assistance Payment Notes
3BR 0 0 0 0 4BR 0 0 0 5BR 0 0 0 0 0 0 0 0 0 0 0 0 0 0 0 0 0 0 0	Subsidy Program:							0		
4BR 0 0 0 0 5BR 0 0 0 0 0 0 0 0 0 0 0 0 0 0 0 0 0 0 0	(select from drop down)									
5BR 0 0 0							-			
		ופט			U			U		

Throughline Apartments

Skip this worksheet!

Application Date: 1/24/2022

Current AMI/Rent Year: 2021

Utility Allowance Year: 2021

							Othity Ai	lowance rear.	2021	
	Applicable	Half Torre	Monthly Contract Rent	Estimated Tenant Paid Rent Excluding Utility	Tenant Assistance Payment	Nfll-it-	Tenant Paid		Monthly Income from	
(select from drop down)	Rent Limit	Unit Type	(per unit)	Allowance	(per unit)	No. of Units	Rents	Payments	Contract	Tenant Assistance Payment Notes
		SRO			0			0		
		Studio			0			0		
Subsidy Program:		1BR			0			0		
(select from drop down)		2BR			0			0		
		3BR			0			0		
		4BR			0			0		
		5BR			0			0		
Subtotal	•		•	•		0	0	0	0	

Total Restricted Units with Rent Subsidy:

Total Monthly Income From Rent-Subsidized Units:								
Tenant Paid	Tenant Asst.							
Rent	Payments							
0	0							

AVG Tenant Paid Rent expressed as MOHCD AMI equivalent

Throughline Apartments

Skip this worksheet!

Application Date: 1/24/2022
Current AMI/Rent Year: 2021
Utility Allowance Year: 2021

					Office real. 2021	
UNRESTRICTED UNITS					RENTAL INCOME SUMMARY	
In the table below, enter in inform					Monthly Tenant Paid Rental Income - Restricted Units	
flow into the calculation of total Te	enant Rents in the	1st Year Ope	erating Budget		Tenant Paid Rent from Restricted Non-Subsidy Units	0
				Monthly	Tenant Paid Rent from Restricted Subsidized Units	0
				Income at	Subtotal Monthly Tenant Paid Rent - Restricted Units	0
			Proposed	Proposed	Monthly Tenant Paid Rental Income - Unrestricted Units	
Unrestricted Units			Tenant	Tenant	Tenant Paid Rent from Unrestricted Units	0
(indicate if Mgr's unit)	Unit Size	No. of Units	Paid Rent	Paid Rents	Total Monthly Tenant Paid Rental Income - Restricted and Unrestricted Units	0
Manager Unit				0	Total Annual Tenant Paid Rental Income - Restricted and Unrestricted Units (O138 x 12)	0
Manager Unit				0	Annual Tenant Paid Rent - Rent Adjustments:	
Manager Unit				0	Rent adjustments are not typically applicable. If rent adjustment is entered, please provide	
Non-Mgr Unit	SRO			0	description of rent adjustment here.	
Non-Mgr Unit	Studio			0		
Non-Mgr Unit	1BR			0	Total Residential Tenant Paid Rents (Annual Rental Income + Rent Adjustments):	0
Non-Mgr Unit	2BR			0	(Number above will link to 1st Year Op. Budget, o	ell F9)
Non-Mgr Unit	3BR			0	Income from Tenant Assistance Payments	
Non-Mgr Unit	4BR			0	Monthly Income from Tenant Assistance Payments	0
Non-Mgr Unit	5BR			0	Annual Income from Tenant Assistance Payments (O147 x 12)	0
Total for Uni	estricted Units:	0		0	(Number above will link to 1st Year Op. Budget, cel	II F10)
Non-Mgr Unit	5BR	0		0	Annual Income from Tenant Assistance Payments (O147 x 12)	ll F

SUMMARY OF PROPOSED U	INIT TYPES BY INCOME CATEG	DRIES		
match the total numbers provid	led in the Proposed Unit Distribution	rmation is entered above. No data entry is needed in tr n table above, red error messages will appear. When u for an error message, please check with MOHCD asse	nit information above has been corrected, red	
	Res	ricted Units - No Subsidy		
	Total Restricted Units - No			
Unit Types	Subsidy			
SRO	0			
Studio	0			
1BR	0			
2BR	0			
3BR	0			
4BR	0			
5BR	0			
Total Units	0			
	·	estricted Units - With Rental Subsidy		

Rent Roll [	Date:	Throughline Apart	ments							
Total Units	3:								Current AMI/Rent Year:	2021
		Summary of Current	and Propos	ed Affordabili	ty Limits				Rent Roll Date:	12/31/2020
Row Num	Unit No.									
			Total # Units		Total			Total		
			(inc. Mgr's	Unrestricted/	Restricted		Unrestricted/	Restricted	MOHCD	
		Unit Types	Unit)	Manager Units	Units	Other 0%	Manager Units		80%	
1	Bayside 101	SRO	33	1	0		1	32	32	
2	Bayside 102	Studio	48	1	30	30	1	47	47	
3	Bayside 103	1BR	7	1	0		1	6	6	
	Bayside 104		0	0	0		0	0		
5	Bayside 105	3BR	0	0	0		0	0		
	Bayside 106		0	0	0		0	0		
7	Bayside 107	5BR	0	0	0		0	0		
8	Bayside 108	Total Units	88	3	30	30	3	85	85	
9	Bayside 109									
10	Bayside 110	Calculated Unadjuste	d MOHCD	AMI per Curre	nt Gross Re	nts: 18.1%				
11	Bayside 201	Calculated Unadjuste	d MOHCD	AMI per Propo	sed Gross F	Rents: 16.2%				

#### RENT AND UNIT MIX INFORMATION - EXISTING PROJECTS ONLY

Throughline Apartments Application Date: Complete this worksheet!

1/24/2022 Current AMI/Rent Year: 2021 2021 Utility Allowance Year: Rent Roll Date:

Average Household AMI: 18% Monthly Rental Assistance: \$72,249 Annual Rental Assistance: \$866,988

Rent Roll D Total Units		12/31/2020 88						Annual Rental Assistance (Number above links to 1st Year Op. B		
Row Num	Unit No.	Current Unit Restriction (select below)	Unit Type (select below)	Date Of Most Recent Income Recertification	Household Annual Income as of Most Recent Recertification	Household Size as of Most Recent Recertification (select below)	Household Income AMI	Rental Assistance Type (select below)	Amount of Monthly Rental Assistance	Utility Allowance
1	Bayside 101		1BR	74/0000	040.004		470/	Overflow O. Devlant Devent	04.007	\$6
3	Bayside 102 Bayside 103	Restricted Restricted	Studio Studio	7/1/2020 12/1/2020	\$43,824 \$19,470	2	47% 18%	Section 8 - Project-Based Section 8 - Project-Based	\$1,667 \$2,276	\$5: \$5:
4	Bayside 104		Studio	1/1/2020	\$11,351	1	12%	Section 8 - Project-Based	\$2,479	\$5:
5		Restricted	Studio	1/1/2020	\$19,288	2	18%	Section 8 - Project-Based	\$2,281	\$5:
6	Bayside 106 Bayside 107		Studio Studio	12/1/2020 11/1/2020	\$18,960 \$11,316	2	18% 12%	Section 8 - Project-Based Section 8 - Project-Based	\$2,289 \$2,480	\$5: \$5:
8		Restricted	Studio	1/1/2020	\$11,964	2	11%	Section 8 - Project-Based	\$2,464	\$5. \$5.
9	Bayside 109	Restricted	Studio	7/1/2020	\$613	1	1%	Section 8 - Project-Based	\$2,728	\$5:
10	Bayside 110	Restricted	Studio	2/1/2020	\$11,566	1	12%	Section 8 - Project-Based	\$2,474	\$52
11 12	Bayside 201 Bayside 202	Restricted Restricted	Studio Studio	10/1/2020 4/1/2020	\$8,964 \$11,325	1	10% 12%	Section 8 - Project-Based Section 8 - Project-Based	\$2,539 \$2,480	\$5: \$5:
13		Restricted	Studio	2/1/2020	\$17,559	2	16%	Section 8 - Project-Based	\$2,324	\$5.
14	Bayside 204	Restricted	Studio	5/1/2020	\$11,325	1	12%	Section 8 - Project-Based	\$2,480	\$52
15	Bayside 205	Restricted	Studio	11/1/2020	\$11,316	1	12%	Section 8 - Project-Based	\$2,480	\$52
16 17	Bayside 206 Bayside 207	Restricted Restricted	Studio Studio	12/1/2020 3/1/2020	\$11,316 \$11,172	1	12% 12%	Section 8 - Project-Based Section 8 - Project-Based	\$2,480 \$2,480	\$52 \$52
	Bayside 207	Restricted	Studio	12/1/2020	\$11,317	1	12%	Section 8 - Project-Based	\$2,480	\$5.
19	Bayside 209	Restricted	Studio	11/1/2020	\$11,316	1	12%	Section 8 - Project-Based	\$2,480	\$52
20	Bayside 210		Studio	12/5/2020 12/1/2020	\$11,557	1 2	12% 18%	Section 8 - Project-Based Section 8 - Project-Based	\$2,474 \$2,289	\$52 \$52
21	Bayside 211 Bayside 301	Restricted Restricted	Studio Studio	12/1/2020	\$18,960 \$18,960	2	18%	Section 8 - Project-Based	\$2,289	\$52 \$52
23	Bayside 302	Restricted	Studio	9/1/2020	\$11,556	1	12%	Section 8 - Project-Based	\$2,474	\$52
24	Bayside 303	Restricted	Studio	10/1/2020	\$11,532	1	12%	Section 8 - Project-Based	\$2,475	\$52
25	Bayside 304	Restricted	Studio	4/4/2020	\$11,326	1 2	12%	Section 8 - Project-Based	\$2,480	\$5: \$5:
26 27	Bayside 305 Bayside 306	Restricted Restricted	Studio Studio	8/1/2020 2/1/2020	\$18,960 \$20,534	2	18%	Section 8 - Project-Based Section 8 - Project-Based	\$2,289 \$2,345	\$5. \$5.
28	Bayside 307	Restricted	Studio	12/1/2020	\$11,556	1	12%	Section 8 - Project-Based	\$2,474	\$5
29	Bayside 308	Restricted	Studio	8/1/2020	\$11,316	1	12%	Section 8 - Project-Based	\$2,480	\$52
30	Bayside 309	Restricted	Studio	6/1/2020	\$16,704	2	16%	Section 8 - Project-Based	\$2,345	\$52
31 32	Bayside 310 Tower 1	Restricted Manager	Studio	7/1/2020	\$11,556	1	12%	Section 8 - Project-Based	\$2,474	\$52 \$0
33	Tower 2	Restricted	SRO	11/1/2020	\$11,325	1	12%	none		\$0
34	Tower 3	Restricted	SRO			vacant		none		\$(
35 36	Tower 5 Tower 6	Restricted Restricted	SRO SRO	1/1/2020	\$18,986 \$9,758	2	18% 10%	none none		\$( \$(
37	Tower 7	Restricted	SRO	2/1/2020	\$9,493	1	10%	none		\$1
38	Tower 8	Restricted	SRO			vacant		none		\$1
39	Tower 9	Restricted	SRO	01110000		vacant	100/	none		\$1
40 41	Tower 10 Tower 11	Restricted Restricted	SRO SRO	9/1/2020 4/1/2020	\$11,325 \$10,192	1	12% 11%	none none		\$( \$(
42	Tower 12	Restricted	SRO	3/1/2020	\$12,204	1	13%	none		\$1
43	Twoer 14	Restricted	SRO			vacant		none		\$0
44	Tower 15	Restricted	SRO	8/1/2020	\$24,367	2	23%	none		\$0
45 46	Tower 16 Tower 17	Restricted Restricted	SRO SRO	1/1/2020 6/1/2020	\$20,521 \$11,325	1	12%	none none		\$
47	Tower 18	Restricted	SRO	2/1/2020	\$10,432	1	11%	none		\$1
48	Tower 19	Restricted	SRO	8/1/2020	\$15,120	1	16%	none		\$1
49 50	Tower 20 Tower 21	Restricted Restricted	SRO SRO	10/1/2020	\$23,684	1 vacant	25%	none none		\$
51	Tower 21	Restricted	SRO	5/1/2020	\$11,569	vacant 1	12%	none		\$
52	Tower 23	Restricted	SRO			vacant		none		\$
53	Tower 24	Restricted	SRO	2/1/2020	\$13,104	1	14%	none		\$
54 55	Tower 25 Tower 26	Restricted Restricted	SRO SRO	3/1/2020	\$11,575	1 vacant	12%	none none		\$
56	Tower 27	Restricted	SRO	9/1/2020	\$11,567	vacant 1	12%	none		\$
57	Tower 28	Restricted	SRO	7/1/2020	\$13,918	1	15%	none		\$
58	Tower 29	Restricted	SRO	12/1/2020	\$11,325	1	12% 5%	none		\$
59 60	Tower 30 Tower 31	Restricted Restricted	SRO SRO	7/1/2020 12/1/2020	\$4,880 \$50,884	1	5% 55%	none none		\$
61	Tower 32	Restricted	SRO	12/1/2020	\$7,848	1	8%	none		\$1
62	Tower 33	Restricted	SRO			vacant		none		\$
63		Restricted	SRO	3/1/2020	\$12,331	1	13%	none		\$
64 65	Tower 35 Consor 1	Restricted Restricted	SRO Studio	8/1/2019	\$47,092	vacant 1	51%	none none		\$ \$5
66	Consor 1	Restricted	1BR	7/1/2020	\$47,092	1	36%	none		\$5 \$6
67	Consor 3	Restricted	Studio	2/1/2020	\$19,070	2	18%	none		\$5
68	Consor 4	Restricted	Studio	11/1/2020	\$19,236	2	18%	none		\$5
69 70	Consor 6	Restricted	Studio	12/1/2020 7/1/2020	\$49,200	2	53% 18%	none		\$52 \$52
71	Consor 6 Consor 7	Restricted Manager	Studio Studio	77172020	\$18,986	2	1070	none		\$52 \$52
72		Restricted	1BR	12/1/2020	\$12,252	4	13%	none		\$6

Throughline Apartments Application Date: Current AMI/Rent Year: 1/24/2022 Throughline Apartmer 1/24/2022 Application Date: 2021 Application Date: Current AMI/Rent Year: 2021 UA Year: 2021 Current AMI/Rent Year: 12/31/2020 Utility Allowance Year: 2021 Monthly Proposed Max Tenant Rent: Monthly Proposed Tenant Rent: \$27,323 Rent Roll Date: 12/31/2020 Utility Allowance Year: Rent Roll Date: Annual Proposed Max Tenant Rent: \$1,708,788 Annual Proposed Tenant Rent: \$327,876 Total Units: 88 Rent Roll Date: Total Units: 88 (# above links to 1stYearOpBudget, cell F9)

Total Units								l otal Units:		88						(# above links to 1stYea	irOpBuaget, cell r-9)			
Total Office	). 			Cı	urrent Tenant P	aid Rent and A	ffordability Re	estrictions						Pro	posed Tenant Paid Rent and	Affordability Restri	ctions			
Row Num	Unit No.	Current Tenant Rent (monthly)	Current Tenant Gross Rent (Tenant Paid Rent + Utility Allowance)	Calculated Unadjusted MOHCD AMI (Current Tenant Gross Rent expressed as % of rent based on 100% AMI.)	Current Income Limit (% MOHCD AMI) Leave blank for unrestricted units	Maximum Tenant Gross Rent	Applicable Rent Limit (Select if not MOHCD, otherwise leave blank)	Income Limit (Select below if cell is highlighted yellow.)	Max Gross Rent (Enter if cell is highlighted yellow.)	Current Max Tenant Rent (Max Gross Rent per Income Limit - Utility Allowance)	Proposed Unit Restriction (select below) If no change from current, press button below to copy Col C.	Proposed Income Limit (% MOHCD AMI) If no change from current, press button below to copy Col O.	Proposed Max Gross Rent	Proposed Max Tenant Rent (Max Gross Rent per Income Limit - Utility Allowance)	Proposed Rent Type (Select from below) Proposed Rent Types selected below will determine the amount of Tenant Rent in the 1st yr. Operating Budget.	Other Tenant Rent Amount (Enter only if proposing tenant rent different from Current Tenant Paid Rent, Current Max Tenant Rent, or Proposed Max Tenant Rent)	Proposed Tenant Rent Amount	% Change (Proposed Tenant Rent vs. Current Tenant Rent)	Calculated Unadjusted MOHCD AMI (Proposed Tenant Gross Rent expressed as % of rent based on 100% AMI.)	Rent Burden @ Proposed Tenant Gross Rent
2	Bayside 101 Bayside 102	\$1,064	\$1,116		5		Other		\$2,400	\$2,348	Restricted	80%	\$1,865	\$1,813	Current Tenant Rent	\$913	\$1,064	0.0%	47.9%	30.6%
3	Bayside 103	\$455	\$507				Other Other		\$2,400		Restricted Restricted	80%	\$1,865		Current Tenant Rent	\$913	\$455			31.2%
5	Bayside 104 Bayside 105	\$252 \$450	\$304 \$502				Other		\$2,400 \$2,400		Restricted	80% 80%	\$1,865 \$1,865		Current Tenant Rent Current Tenant Rent	\$913 \$913	\$252 \$450			32.1% 31.2%
6	Bayside 106	\$442	\$494	4 21.2%	·		Other		\$2,400	\$2,348	Restricted	80%	\$1,865	\$1,813	Current Tenant Rent	\$913	\$442	0.0%	21.2%	31.3%
8	Bayside 107 Bayside 108	\$251 \$267	\$303 \$319				Other Other		\$2,400 \$2,400		Restricted Restricted	80% 80%	\$1,865 \$1,865		Current Tenant Rent Current Tenant Rent	\$913 \$913	\$251 \$267			32.1% 32.0%
9	Bayside 109	\$3	\$55	5 2.4%			Other		\$2,400	\$2,348	Restricted	80%	\$1,865	\$1,813	Current Tenant Rent	\$913	\$3	0.0%	2.4%	107.7%
10 11	Bayside 110 Bayside 201	\$257 \$192	\$309 \$244				Other Other		\$2,400 \$2,400		Restricted Restricted	80% 80%	\$1,865 \$1,865		Current Tenant Rent Current Tenant Rent	\$913 \$913	\$257 \$192			32.1% 32.7%
12	Bayside 202	\$251	\$303	3 13.0%	5		Other		\$2,400	\$2,348	Restricted	80%	\$1,865	\$1,813	Current Tenant Rent	\$913	\$251	0.0%	13.0%	32.1%
13 14	Bayside 203 Bayside 204	\$407 \$251	\$459 \$303				Other Other		\$2,400 \$2,400		Restricted Restricted	80%	\$1,865 \$1.865	\$1,813 \$1,813	Current Tenant Rent Current Tenant Rent	\$913 \$913	\$407 \$251			31.4% 32.1%
15	Bayside 205	\$251	\$303	3 13.0%			Other		\$2,400	\$2,348	Restricted	80%	\$1,865	\$1,813	Current Tenant Rent	\$913	\$251	0.0%	13.0%	32.1%
16 17	Bayside 206 Bayside 207	\$251 \$251	\$303 \$303				Other Other		\$2,400 \$2,400	\$2,348	Restricted Restricted	80% 80%	\$1,865 \$1,865	\$1,813 \$1,813	Current Tenant Rent Current Tenant Rent	\$913 \$913	\$251 \$251			32.1% 32.5%
18	Bayside 208	\$251	\$303	3 13.0%			Other		\$2,400	\$2,348	Restricted	80%	\$1,865	\$1,813	Current Tenant Rent	\$913	\$251	0.0%	13.0%	32.1%
19 20	Bayside 209 Bayside 210	\$251 \$257	\$303 \$309				Other Other		\$2,400 \$2,400		Restricted Restricted	80% 80%	\$1,865 \$1,865		Current Tenant Rent Current Tenant Rent	\$913 \$913	\$251 \$257			32.1% 32.1%
21	Bayside 211	\$442	\$494	4 21.2%	5		Other		\$2,400	\$2,348	Restricted	80%	\$1,865	\$1,813	Current Tenant Rent	\$913	\$442	0.0%	21.2%	31.3%
22	Bayside 301 Bayside 302	\$442 \$257	\$494 \$309				Other Other		\$2,400 \$2,400		Restricted Restricted	80% 80%	\$1,865 \$1,865		Current Tenant Rent Current Tenant Rent	\$913 \$913	\$442 \$257			31.3% 32.1%
24	Bayside 303	\$256	\$308	3 13.2%	5		Other		\$2,400	\$2,348	Restricted	80%	\$1,865	\$1,813	Current Tenant Rent	\$913	\$256	0.0%	13.2%	32.0%
25 26	Bayside 304 Bayside 305	\$251 \$442	\$303 \$494				Other Other		\$2,400 \$2,400		Restricted Restricted	80% 80%	\$1,865 \$1,865		Current Tenant Rent Current Tenant Rent	\$913 \$913	\$251 \$442			32.1% 31.3%
27	Bayside 305	\$386	\$438				Other		\$2,400		Restricted	80%	\$1,865		Current Tenant Rent	\$913	\$386			25.6%
28	Bayside 307	\$257 \$251	\$309				Other Other		\$2,400 \$2,400	\$2,348	Restricted	80% 80%	\$1,865		Current Tenant Rent	\$913	\$257 \$251			32.1%
29 30	Bayside 308 Bayside 309	\$386	\$303 \$438				Other		\$2,400		Restricted Restricted	80%	\$1,865 \$1,865		Current Tenant Rent Current Tenant Rent	\$913 \$913	\$386			32.1% 31.5%
31	Bayside 310	\$257	\$309				Other		\$2,400	\$2,348	Restricted	80%	\$1,865	\$1,813	Current Tenant Rent	\$913	\$257		13.3%	32.1%
32	Tower 1 Tower 2	\$252 \$281	\$252 \$287								Manager Restricted	80%	\$1,399	\$1,399	Current Tenant Rent	\$474	\$281	0.0%	16.1%	29.8%
34 35	Tower 3 Tower 5	\$0 \$324	\$0 \$32	18.5%							Restricted Restricted	80% 80%	\$1,399 \$1,399	\$1,399	Current Tenant Rent Current Tenant Rent	\$474 \$474	\$0 \$324		0.0% 18.5%	20.5%
36	Tower 6	\$324 \$439									Restricted	80%	\$1,399		Current Tenant Rent	\$474 \$474	\$324 \$439			20.5% 54.0%
37	Tower 7	\$331	\$331								Restricted	80%	\$1,399	\$1,399	Current Tenant Rent	\$474	\$331	0.0%		41.8%
38 39	Tower 8 Tower 9	\$0 \$0	\$0	)							Restricted Restricted	80% 80%	\$1,399 \$1,399		Current Tenant Rent Current Tenant Rent	\$474 \$474	\$0 \$0		0.0%	
40	Tower 10	\$295	\$295	5 16.9%							Restricted	80%	\$1,399	\$1,399	Current Tenant Rent	\$474	\$295		16.9%	
41	Tower 11 Tower 12	\$192 \$248									Restricted Restricted	80% 80%	\$1,399 \$1,399		Current Tenant Rent Current Tenant Rent	\$474 \$474	\$192 \$248	0.0%		22.6% 24.4%
43	Twoer 14	\$0	\$0	ו							Restricted	80%	\$1,399		Current Tenant Rent	\$474	\$0		0.0%	
44 45	Tower 15 Tower 16	\$265 \$257	\$265 \$257								Restricted Restricted	80% 80%	\$1,399 \$1,399		Current Tenant Rent Current Tenant Rent	\$474 \$474	\$265 \$257			13.1% 15.0%
46	Tower 17	\$265	\$265	5 15.2%							Restricted	80%	\$1,399	\$1,399	Current Tenant Rent	\$474	\$265	0.0%	15.2%	28.1%
47	Tower 18 Tower 19	\$258 \$426	\$258 \$426								Restricted Restricted	80% 80%	\$1,399 \$1,399		Current Tenant Rent	\$474 \$474	\$258 \$426		14.8% 24.4%	29.7% 33.8%
49	Tower 20	\$232	\$232	2 13.3%							Restricted	80%	\$1,399		Current Tenant Rent	\$474	\$232	0.0%		11.8%
50 51	Tower 21 Tower 22	\$0 \$307									Restricted Restricted	80% 80%	\$1,399 \$1,399		Current Tenant Rent Current Tenant Rent	\$474 \$645	\$0 \$307		0.0% 17.6%	31.8%
52	Tower 23	\$0	\$0	)							Restricted	80%	\$1,399	\$1,399	Current Tenant Rent	\$645	\$0		0.0%	
53 54	Tower 24 Tower 25	\$302 \$331	\$302 \$33								Restricted Restricted	80% 80%	\$1,399 \$1,399		Current Tenant Rent Current Tenant Rent	\$645 \$645	\$302 \$331	0.0%	17.3% 18.9%	27.7% 34.3%
55	Tower 26	\$0	\$0	ו							Restricted	80%	\$1,399	\$1,399	Current Tenant Rent	\$645	\$0		0.0%	
56 57	Tower 27 Tower 28	\$448 \$270	\$448 \$270								Restricted Restricted	80% 80%	\$1,399 \$1,399		Current Tenant Rent Current Tenant Rent	\$645 \$645	\$448 \$270			46.5% 23.3%
58	Tower 29	\$427	\$427	7 24.4%	5						Restricted	80%	\$1,399	\$1,399	Current Tenant Rent	\$645	\$427	0.0%	24.4%	45.2%
59 60	Tower 30 Tower 31	\$237 \$435	\$237 \$435								Restricted Restricted	80% 80%	\$1,399 \$1,399		Current Tenant Rent Current Tenant Rent	\$645 \$645	\$237 \$435			58.3% 10.3%
61	Tower 32	\$274	\$274	15.7%							Restricted	80%	\$1,399	\$1,399	Current Tenant Rent	\$645	\$274	0.0%	15.7%	41.9%
62 63	Tower 33 Tower 34	\$0 \$338	\$0 \$338								Restricted Restricted	80% 80%	\$1,399 \$1,399		Current Tenant Rent Current Tenant Rent	\$645 \$645	\$0 \$338		0.0% 19.3%	32.9%
64	Tower 35	\$0	\$0	0							Restricted	80%	\$1,399	\$1,399	Current Tenant Rent	\$645	\$0		0.0%	
65 66	Consor 1 Consor 2	\$273 \$583	\$325 \$644								Restricted Restricted	80% 80%	\$1,865 \$2,131		Current Tenant Rent Current Tenant Rent	\$484 \$630	\$273 \$583		13.9% 24.2%	8.3% 23.1%
67	Consor 2 Consor 3	\$446	\$498	3 21.4%							Restricted	80%	\$1,865	\$1,813	Current Tenant Rent	\$484	\$446	0.0%	21.4%	31.3%
68 69	Consor 4 Consor 5	\$446 \$448	\$498 \$500								Restricted Restricted	80% 80%	\$1,865 \$1,865		Current Tenant Rent Current Tenant Rent	\$484 \$484	\$446 \$448			31.1% 12.2%
70	Consor 6	\$448 \$446	\$498	3 21.4%							Restricted	80%	\$1,865 \$1,865		Current Tenant Rent Current Tenant Rent	\$484 \$484	\$448 \$446			31.5%
71	Consor 7	\$573	\$52 \$634								Manager	80%	\$2.131		Current Tenant Rent	\$630	\$573	0.0%	23.8%	62.1%
72	Consor 8	\$5/3	\$63 <sup>2</sup>	+ 23.8%	,				1	1	Restricted	00%	\$Z,131	\$2,070	Current Terrant Rent	\$03U	\$5/3	0.0%	23.8%	02.1%

14	73	Consor 9	Restricted	Studio	9/1/2020	\$43,482	2	41%	none	\$52
175   Connect 1 Restricted   Society   17 (2000)   11 (10 to 1)   10 to 1 (10 to 1)   17 (2000)   17		Consor 10	Restricted			\$19.241	2			\$61
The   Comman   The   Received   Should   Should   Should   The   Should   Should   Should   The   Should   Should   Should   Should   The   Should   Shoul	75	Consor 11	Restricted	Studio	3/1/2020	\$16,666	1	18%		\$52
The   Concest   Restricted   Studies   Am   Topics   Studies   S	76	Consor 12	Restricted	Studio	6/1/2020	\$34,213	1	37%		\$52
The   Concest   Restricted   Studies   Studi	77	Consor 14	Restricted	Studio	8/1/2020	\$18,985	2	18%	none	\$52
79   Consult   Recipied   Study   1   10   10   10   10   10   10   10	78	Consor 15	Restricted	Studio	3/1/2020	\$9,516	1	10%		\$52
Common   Personne   Personne   Section   Common   Personne   Section   Sec	79	Consor 16	Restricted	Studio	8/1/2020	\$17,208		18%	none	\$52
Second Description	80	Consor 17	Restricted		3/1/2020	\$58,661			none	\$61
Second Description	81	Consor 18	Restricted	Studio	12/1/2020	\$14,861	2	14%	none	\$52
Columb 27   Residenced   Studio   77,70200   \$11,054   \$2   10%   rose   \$30,055   \$	82	Consor 19	Restricted	1BR	4/1/2020	\$19,235	2	18%	none	\$61
88   Concest 29   Residencial   Suitable   Significant   S	83	Consor 20	Restricted	Studio	9/1/2020	\$11,324		12%	none	\$52
85   Sedecicid   19R   81/000   50.055   2   69h   norse   555   6							1		none	\$52
85   Sedecicid   19R   81/000   50.055   2   69h   norse   555   6	85	Consor 22	Restricted	Studio	6/23/2020	\$11,024	2	10%	none	\$52
Section   Sect	86	Consor 24	Restricted	Studio	10/1/2020	\$7,124	1	8%	none	\$52
B				Studio						
Section   Sect		Consor 26	Restricted	1BR	8/1/2020	\$50,655	2	48%	none	
0	89									\$0
99	90									\$0
93   96   97   98   99   99   99   99   99   99	91									
55										\$0
55	93									\$0
Section   Sect	94									\$0
98	95									\$0
98	96									\$0
99										\$U
100	90									\$0
102	100									\$U
102										\$0 \$0
103										90
105										\$0
105	104									\$0
106	105									\$0
107										\$0
100	107									\$0
100	108									\$0
110	109									\$0
111	110									\$0
113	111									\$0
1114	112									\$0
1114										\$0
116	114									\$0
117	115									\$0
118										\$0
120										\$0
120	118									\$0
121	119									\$0
124	120									\$0
124	121									\$0
124										\$0
126	123									\$0
127 128 129 130 131 131 131 131 141 153 132 133 134 155 136 137 137 138 139 140 141 141 141 151 162 174 174 174 175 188 188 188 188 188 188 188 188 188 18										90
127 128 129 130 131 131 131 131 141 153 132 133 134 155 136 137 137 138 139 140 141 141 141 151 162 174 174 174 175 188 188 188 188 188 188 188 188 188 18										\$0
128	127									\$0
131	128									\$0
131										\$0
131	130									\$0
132	131									\$0
135     90       137     90       138     90       139     90       140     90       141     90       142     90       143     90       144     90       145     90       146     90       147     90       148     90       150     90       151     90       152     90       153     90       154     90       155     90       156     90       157     90       158     90       159     90       160     90       161     90       162     90       161     90       162     90	132									\$0
135     90       137     90       138     90       139     90       140     90       141     90       142     90       143     90       144     90       145     90       146     90       147     90       148     90       150     90       151     90       152     90       153     90       154     90       155     90       156     90       157     90       158     90       159     90       160     90       161     90       162     90       161     90       162     90										\$0
135     90       137     90       138     90       139     90       140     90       141     90       142     90       143     90       144     90       145     90       146     90       147     90       148     90       150     90       151     90       152     90       153     90       154     90       155     90       156     90       157     90       158     90       159     90       160     90       161     90       162     90       161     90       162     90	134									\$0
137         \$0           138         \$0           139         \$0           140         \$0           141         \$0           142         \$0           143         \$0           144         \$0           146         \$0           147         \$0           148         \$0           149         \$0           150         \$0           151         \$0           152         \$0           153         \$0           154         \$0           156         \$0           157         \$0           158         \$0           160         \$0           161         \$0           161         \$0           161         \$0	135									\$0
139     \$0       140     \$0       141     \$0       142     \$0       143     \$0       144     \$0       145     \$0       146     \$0       147     \$0       148     \$0       149     \$0       150     \$0       151     \$0       152     \$0       153     \$0       154     \$0       155     \$0       156     \$0       157     \$0       158     \$0       159     \$0       160     \$0       161     \$0       162     \$0	136									\$0
139     \$0       140     \$0       141     \$0       142     \$0       143     \$0       144     \$0       145     \$0       146     \$0       147     \$0       148     \$0       149     \$0       150     \$0       151     \$0       152     \$0       153     \$0       154     \$0       155     \$0       156     \$0       157     \$0       158     \$0       159     \$0       160     \$0       161     \$0       162     \$0										\$0
140     90       141     90       142     90       143     90       144     90       145     90       147     90       148     90       149     90       150     90       151     90       152     90       153     90       154     90       155     90       156     90       157     90       158     90       158     90       159     90       160     90       161     90       162     90       163     90       164     90       165     90       166     90       161     90	138									\$0
141         \$0         \$0           142         \$0         \$0           143         \$0         \$0           144         \$0         \$0           145         \$0         \$0           146         \$0         \$0           147         \$0         \$0           148         \$0         \$0           149         \$0         \$0           150         \$0         \$0           151         \$0         \$0           152         \$0         \$0           153         \$0         \$0           154         \$0         \$0           155         \$0         \$0           156         \$0         \$0           157         \$0         \$0           158         \$0         \$0           159         \$0         \$0           160         \$0         \$0           161         \$0         \$0           162         \$0         \$0	139									\$0
143     \$0       144     \$9       146     \$0       147     \$9       148     \$9       150     \$0       151     \$0       152     \$0       153     \$9       154     \$9       155     \$9       154     \$9       155     \$9       156     \$9       157     \$9       158     \$9       159     \$9       160     \$9       161     \$9       162     \$9	140									\$0
143     \$0       144     \$9       146     \$0       147     \$9       148     \$9       150     \$0       151     \$0       152     \$0       153     \$9       154     \$9       155     \$9       154     \$9       155     \$9       156     \$9       157     \$9       158     \$9       159     \$9       160     \$9       161     \$9       162     \$9										\$0
144     \$0       145     \$0       146     \$0       147     \$0       148     \$0       150     \$0       151     \$0       152     \$0       153     \$0       154     \$0       155     \$0       156     \$0       157     \$0       157     \$0       158     \$0       157     \$0       158     \$0       159     \$0       160     \$0       161     \$0       162     \$0										\$0
145         \$0           146         \$0           147         \$0           148         \$0           149         \$0           150         \$0           151         \$0           152         \$0           153         \$0           154         \$0           155         \$0           156         \$0           156         \$0           157         \$0           158         \$0           159         \$0           160         \$0           161         \$0           162         \$0	143									\$0 \$0
146     \$0       147     \$0       148     \$0       149     \$0       150     \$0       151     \$0       152     \$0       153     \$0       154     \$0       155     \$0       156     \$0       157     \$0       158     \$0       159     \$0       160     \$0       161     \$0       162     \$0	145									90
148     9       149     50       150     90       151     90       152     90       153     90       154     90       155     90       156     90       157     90       158     90       159     90       160     90       161     90       162     90       162     90										90
148     9       149     50       150     90       151     90       152     90       153     90       154     90       155     90       156     90       157     90       158     90       159     90       160     90       161     90       162     90       162     90	147									\$0 \$0
149     \$0       150     \$0       151     \$0       152     \$0       153     \$0       154     \$0       155     \$0       156     \$0       157     \$0       158     \$0       159     \$0       160     \$0       161     \$0       162     \$0	148									\$0
150	149									\$0
151     \$0       152     \$0       153     \$0       154     \$0       155     \$0       156     \$0       157     \$0       158     \$0       159     \$0       160     \$0       161     \$0       162     \$0										\$0
152	151									\$0
153     \$0       154     \$0       155     \$0       156     \$0       157     \$0       158     \$0       159     \$0       160     \$0       161     \$0       162     \$0	152									\$0
155	153									\$0
155										\$0
156         \$0           157         \$0           158         \$0           159         \$0           160         \$0           161         \$0           162         \$0	155									\$0
157         \$0           158         \$0           159         \$0           160         \$0           161         \$0           162         \$0	156									\$0
159 \$9 \$9 \$9 \$9 \$9 \$160 \$9 \$9 \$161 \$9 \$9 \$9 \$162 \$9 \$9 \$162 \$9 \$9 \$162 \$9 \$9 \$162 \$9 \$9 \$162 \$9 \$9 \$162 \$9 \$16	157									\$0
159 \$9 \$9 \$9 \$9 \$9 \$160 \$9 \$9 \$161 \$9 \$9 \$9 \$162 \$9 \$9 \$162 \$9 \$9 \$162 \$9 \$9 \$162 \$9 \$9 \$162 \$9 \$9 \$162 \$9 \$16										\$0
161 S0 162 S0	159									\$0
161   S0   S0   162   S1   S1   S1   S2   S2   S2   S3   S3   S4   S4   S4   S5   S5   S5   S5   S5	160									\$0
162 \$0 163 \$0										\$0
163 \$0										\$0
	163							ļ		\$0

73	Consor 9	\$446	\$498	21.4%				Restricted	80%	\$1,865	\$1,813	Current Tenant Rent	\$484	\$446	0.0%	21.4%	13.7%
74	Consor 10	\$460	\$521	19.6%				Restricted	80%	\$2,131	\$2,070	Current Tenant Rent	\$630	\$460	0.0%	19.6%	32.5%
75 76	Consor 11 Consor 12	\$446 \$397	\$498 \$449	21.4%				Restricted Restricted	80% 80%	\$1,865 \$1.865	\$1,813 \$1,813	Current Tenant Rent Current Tenant Rent	\$484 \$484	\$446 \$397	0.0%	21.4% 19.3%	35.9% 15.7%
77	Consor 14	\$412	\$464					Restricted	80%	\$1,865		Current Tenant Rent	\$484	\$412	0.0%	19.9%	29.3%
78	Consor 15	\$433	\$485	20.8%				Restricted	80%	\$1,865	\$1.813	Current Tenant Rent	\$484	\$433	0.0%	20.8%	61.2%
79 80	Consor 16 Consor 17	\$446 \$590	\$498 \$651	21.4% 24.4%				Restricted Restricted	80% 80%	\$1,865 \$2,131	\$1,813 \$2,070	Current Tenant Rent Current Tenant Rent	\$484 \$630	\$446 \$590	0.0%	21.4% 24.4%	34.7% 13.3%
81	Consor 18	\$446	\$498	21.4%				Restricted	80%	\$1,865	\$1,813	Current Tenant Rent	\$484	\$446	0.0%	21.4%	40.2%
82	Consor 19	\$611	\$672	25.2%				Restricted	80% 80%	\$2,131	\$2,070	Current Tenant Rent	\$630	\$611	0.0%	25.2%	41.9%
83 84	Consor 20 Consor 21	\$446 \$380	\$498 \$432	21.4% 18.5%				Restricted Restricted	80%	\$1,865 \$1,865		Current Tenant Rent Current Tenant Rent	\$484 \$484	\$446 \$380	0.0%	21.4% 18.5%	52.8% 27.4%
85	Consor 22	\$446						Restricted	80%	\$1,865		Current Tenant Rent	\$484	\$446			54.2%
86	Consor 24	\$380	\$432	18.5%				Restricted	80%	\$1,865	\$1,813	Current Tenant Rent	\$484	\$380	0.0%	18.5%	72.8%
87 88	Consor 25 Consor 26	\$446 \$460	\$498 \$521	21.4% 19.6%				Restricted Restricted	80% 80%	\$1,865 \$2,131	\$1,813	Current Tenant Rent Current Tenant Rent	\$484 \$630	\$446 \$460	0.0% 0.0%	21.4% 19.6%	11.4% 12.3%
89	CONSOI 20	φ400						Restricted	80 /8	φ2,131	\$2,070	Current renant Kent	\$030	\$400	0.076	19.076	12.370
90			\$0 \$0														
91 92			\$0														
93			\$0 \$0														
94			\$0														
95 96			\$0														
96			\$0 \$0														
98			\$0 \$0 \$0														
99			\$0														
100			\$0 \$0											1	<del>                                     </del>		
102			\$0														
103			\$0 \$0			<b> </b>								1	1		
104 105			\$0 \$0											+	<del>                                     </del>		
106			\$0														
107			\$0 \$0											1			
108 109			\$0 \$0							-							
110			\$0														
111			\$0														
112 113			\$0														
114			\$0 \$0														
115			\$0														
116 117			\$0 \$0														
118																	
119			\$0 \$0														
120 121			\$0 \$0														
122			\$0														
123			\$0	1													
124 125			\$0 \$0							-							
126			\$0														
127			\$0														
128 129			\$0 \$0														
130			\$0	)													
131			\$0														
132 133			\$0 \$0 \$0														
134			\$0	)													
135 136			\$0 \$0											+ -	l		
136			\$0 \$0											1	<del>                                     </del>		
138			\$0	)													
139 140			\$0 \$0				1							+	1		
141			\$0 \$0											+	<u> </u>		
142			\$0	il I													
143 144			\$0 \$0 \$0											1	-		
144			\$0 \$0											+	<u> </u>		
146			\$0														
147 148			\$0 \$0				1							+	1		
148			\$0 \$0											+	<del> </del>		
150			\$0 \$0														
			\$0 \$0				1							+	1		
151			. 50											+			
152			\$0														
152 153 154			\$0 \$0														
152 153 154 155			\$0 \$0 \$0														
152 153 154			\$0 \$0 \$0 \$0														
152 153 154 155 156 157 158			\$0 \$0 \$0 \$0 \$0														
152 153 154 155 156 157 158 159			\$0 \$0 \$0 \$0 \$0 \$0														
152 153 154 155 156 157 158 159			\$0 \$0 \$0 \$0 \$0 \$0														
152 153 154 155 156 157 158 159			\$0 \$0 \$0 \$0 \$0														

164						60
104						\$0
164 165 166 167						\$90 \$90 \$90 \$90 \$90 \$90 \$90 \$90 \$90 \$90
100						\$0
168						\$0
100						\$0
109						\$0
169 170 171						\$U
177						\$U
172 173 174						\$0
173						\$0
174						\$0
175						\$0
176 177 178 179						\$U
177						\$0
170						\$0
179						\$0
180						\$0
180 181 182						\$0
182						\$0
183						\$0
183 184 185						\$0
185						\$0
186						\$0
187						\$0
186 187 188 189						\$0
189					ļ	\$0
190						\$0
190 191 192						\$0
192						\$0
193					-	\$0
194 195						\$0
106						\$0
196 197						\$0
100						\$0
100						\$0
200						\$0
200						\$0
201						\$0
202						\$0
203						\$0
204						\$0
200						\$U
207						20
208						20
200						\$0 60
210						\$U
198 199 200 201 201 202 203 204 205 206 207 208 209 210 211 212 213 214 215 216 217 218 219 220 221 222 223 224 225 226 227 228 229 230 231 232 234 235 236 237 232 234 235 236 237 239 2401						\$0
211						\$U
212						\$0
214						\$0
215						\$0
216						\$0
217						\$0
218						en.
219						\$0 \$0
220						\$0
221						\$0 \$0
222						\$0
223						90
224						\$0
225						\$0 \$0
226						\$0
227						\$0
228						\$0
229						\$0
230						\$0
231						\$0
232						\$0
233						\$0
234						90
235						\$0
236						\$0
237						\$0
238						\$0
239						\$0
240						\$0
241						\$0
242						\$0
243						90
244						\$0
245						\$0
246						\$0
247						\$0
248						¢n
249						\$0
250						\$0
244 245 246 247 248 249 250 251 252 253 254						\$0 \$0
252						\$0
253						\$0
254						\$0

							1				1	
164		\$6 \$6 \$6 \$6 \$6 \$6 \$6 \$6 \$6 \$6 \$6 \$6 \$6 \$	)									
165		\$0	)									
166 167		\$0	)									
167		\$0	)									
168		\$0	)									
169		\$0	)									
170		\$0	)									
171		\$0	)									
172		\$0	)									
173		\$C	)									
173 174		\$0	)									
175		\$0	)									
176		90	1									_
177		90	)									
178		90	1									_
179		90	,									_
		\$(.	,									
180		\$0	)									
181		\$0	2									
182		\$(	)									
183 184		\$0	)									
184		\$0	)									
185		\$0	)									
186		\$0	)									
187		\$0	)									
188		\$0										
189		\$0 \$0 \$0 \$0 \$0 \$0 \$0 \$0			l -							
190		9.7	n I									
191		\$0	)		l -							
192		\$0	)									
193		\$0	ol .								İ	
194		\$1										_
194 195		\$0 \$0 \$0 \$0 \$0	i									1 1
196		61	)									+
196 197		90						<del>                                     </del>			<del>                                     </del>	$\vdash$
100		\$0 \$0 \$0 \$0 \$0 \$0 \$0 \$0 \$0 \$0 \$0 \$0 \$0 \$										+
198 199		\$L er	i e									+ 1
200		90	,									_
200		\$(.	,									
201 202 203		\$0	)									
202		\$0	)									
203		\$(	)									
204		\$0	)									
204 205		\$0	)									
206		\$0	)									
207		\$0	)									
208		\$0	)									
209		\$0	)									
209 210		\$0 \$0	)									
211		\$0 \$0 \$0	0									
211		\$0 \$0 \$0	)									
211 212 213		\$0 \$0 \$0 \$0 \$0	) ) )									
211 212 213 214		\$0 \$0 \$0 \$0 \$0 \$0 \$0 \$0 \$0 \$0 \$0 \$0 \$0 \$										
211 212 213 214		\$0 \$0 \$0 \$0 \$0 \$0 \$0										
211 212 213 214 215 216		\$0 \$0 \$0 \$0 \$0 \$0 \$0 \$0 \$0 \$0 \$0 \$0 \$0 \$										
211 212 213 214 215 216		\$0 \$0 \$0 \$0 \$0 \$0 \$0 \$0 \$0 \$0 \$0 \$0 \$0 \$										
211 212 213 214 215 216 217 218		\$0 \$0 \$0 \$0 \$0 \$0 \$0 \$0 \$0 \$0 \$0 \$0 \$0 \$										
211 212 213 214 215 216 217 218		\$0 \$0 \$0 \$0 \$0 \$0 \$0 \$0 \$0 \$0 \$0 \$0 \$0 \$										
211 212 213 214 215 216 217 218		\$0 \$0 \$0 \$0 \$0 \$0 \$0 \$0 \$0 \$0 \$0 \$0 \$0 \$										
211 212 213 214 215 216 217 218 219 220		\$0 \$0 \$0 \$0 \$0 \$0 \$0 \$0 \$0 \$0 \$0 \$0 \$0 \$										
211 212 213 214 215 216 217 218 219 220		\$0 \$0 \$0 \$0 \$0 \$0 \$0 \$0 \$0 \$0 \$0 \$0 \$0 \$										
211 212 213 214 215 216 217 218 219 220		\$0 \$0 \$0 \$0 \$0 \$0 \$0 \$0 \$0 \$0 \$0 \$0 \$0 \$										
211 212 213 214 215 216 217 218 219 220		\$0 \$0 \$0 \$0 \$0 \$0 \$0 \$0 \$0 \$0 \$0 \$0 \$0 \$										
211 212 213 214 215 216 217 218 219 220 221 221 222 223 224		\$0 \$0 \$0 \$0 \$0 \$0 \$0 \$0 \$0 \$0 \$0 \$0 \$0 \$										
211 212 213 214 215 216 217 218 219 220 221 221 222 223 224		\$6 \$6 \$6 \$6 \$6 \$6 \$6 \$6 \$6 \$6 \$6 \$6 \$6 \$										
211 212 213 214 215 216 217 218 219 220 221 221 222 223 224		\$6 \$6 \$6 \$6 \$6 \$6 \$6 \$6 \$6 \$6 \$6 \$6 \$6 \$										
211 212 213 214 215 216 217 218 219 220 221 221 222 223 224		\$6 \$6 \$6 \$6 \$6 \$6 \$6 \$6 \$6 \$6 \$6 \$6 \$6 \$										
211 212 213 214 215 216 217 218 219 220 221 222 223 224 225 226 227		\$6 \$6 \$6 \$6 \$6 \$6 \$6 \$6 \$6 \$6 \$6 \$6 \$6 \$										
211 212 213 214 215 216 217 218 219 220 221 222 223 224 225 226 227		\$6 \$6 \$6 \$6 \$6 \$6 \$6 \$6 \$6 \$6 \$6 \$6 \$6 \$										
211 212 213 214 215 216 217 218 219 220 221 222 223 224 225 226 227		\$6 \$6 \$6 \$6 \$6 \$6 \$6 \$6 \$6 \$6 \$6 \$6 \$6 \$										
211 212 213 214 215 216 217 218 219 220 221 222 223 224 225 226 227		\$6 \$6 \$6 \$6 \$6 \$6 \$6 \$6 \$6 \$6 \$6 \$6 \$6 \$										
211 212 213 214 215 216 217 218 219 220 221 222 223 224 225 226 227		\$6 \$6 \$6 \$6 \$6 \$6 \$6 \$6 \$6 \$6 \$6 \$6 \$6 \$										
211 212 213 214 215 216 217 218 219 220 221 222 223 224 225 226 227		\$6 \$6 \$6 \$6 \$6 \$6 \$6 \$6 \$6 \$6 \$6 \$6 \$6 \$										
211 212 213 214 215 216 217 218 219 220 221 222 223 224 225 226 227		\$6 \$6 \$6 \$6 \$6 \$6 \$6 \$6 \$6 \$6 \$6 \$6 \$6 \$										
211 212 213 214 215 216 217 218 219 220 221 222 223 224 225 226 227		\$6 \$6 \$6 \$6 \$6 \$6 \$6 \$6 \$6 \$6 \$6 \$6 \$6 \$										
211 212 213 214 215 216 217 218 219 220 221 222 223 224 225 226 227		\$6 \$6 \$6 \$6 \$6 \$6 \$6 \$6 \$6 \$6 \$6 \$6 \$6 \$										
211 212 213 214 215 216 217 218 219 220 221 222 223 224 225 226 227		\$6 \$6 \$6 \$6 \$6 \$6 \$6 \$6 \$6 \$6 \$6 \$6 \$6 \$										
211 212 213 214 215 216 217 218 219 220 221 222 223 224 225 226 229 230 231 232 233 234 235 236 237 238		\$6 \$6 \$6 \$6 \$6 \$6 \$6 \$6 \$6 \$6 \$6 \$6 \$6 \$										
211 212 213 214 215 216 217 218 219 220 221 222 223 224 225 226 229 230 231 232 233 234 235 236 237 238		\$6 \$6 \$6 \$6 \$6 \$6 \$6 \$6 \$6 \$6 \$6 \$6 \$6 \$										
211 212 213 214 215 216 216 217 218 219 220 221 222 222 224 225 226 227 228 229 230 231 232 233 234 235 236 237 238 239 239 230		\$6 \$6 \$6 \$6 \$6 \$6 \$6 \$6 \$6 \$6 \$6 \$6 \$6 \$										
211 212 213 214 215 216 216 217 218 219 220 221 222 222 224 225 226 227 228 229 230 231 232 233 234 235 236 237 238 239 239 230		\$6 \$6 \$6 \$6 \$6 \$6 \$6 \$6 \$6 \$6 \$6 \$6 \$6 \$										
211 212 213 214 215 216 216 217 218 219 220 221 222 222 224 224 225 226 227 228 229 230 231 232 233 240 231 232 233 234 235 236 237 238 239 240 241		\$60 \$60 \$60 \$60 \$60 \$60 \$60 \$60 \$60 \$60										
211 212 213 214 215 216 216 217 218 219 220 221 222 222 224 224 225 226 227 228 229 230 231 232 233 240 231 232 233 234 235 236 237 238 239 240 241		\$60 \$60 \$60 \$60 \$60 \$60 \$60 \$60 \$60 \$60										
211 212 213 214 215 216 216 217 218 219 220 221 222 222 224 224 225 226 227 228 229 230 231 232 233 240 231 232 233 234 235 236 237 238 239 240 241		\$6.50 \$6.50										
211 212 213 214 215 216 217 218 219 220 221 222 223 224 225 226 227 228 229 230 231 232 233 244 235 239 240 237 288 239 240 247 242 243 244 244		\$6.50 \$6.50										
211 212 213 214 215 216 217 218 219 220 221 222 223 224 225 226 227 228 229 230 231 232 233 244 235 239 240 237 288 239 240 247 242 243 244 244		\$6.50 \$6.50										
211 212 213 214 215 216 217 218 219 220 221 222 223 224 225 226 227 228 229 230 231 241 242 233 244 245 244 245 244		\$6.50 \$6.50										
211 212 213 214 215 216 217 218 219 220 221 222 223 224 225 226 227 228 229 230 231 241 242 233 244 245 244 245 244		\$6.50 \$6.50										
211 212 213 214 215 216 217 218 219 220 221 222 222 224 225 226 227 228 229 230 231 241 245 246 247 248		\$6.50 \$6.50										
211 212 213 214 215 216 217 218 229 227 228 229 230 231 232 234 235 236 237 237 244 245 246 247 247 248 249 249 249		\$60 \$60 \$60 \$60 \$60 \$60 \$60 \$60 \$60 \$60										
211 212 213 214 215 216 217 218 229 227 228 229 230 231 232 234 235 236 237 237 244 245 246 247 247 248 249 249 249		\$60 \$60 \$60 \$60 \$60 \$60 \$60 \$60 \$60 \$60										
211 212 213 214 215 216 217 218 229 227 228 229 230 231 232 234 235 236 237 237 244 245 246 247 247 248 249 249 249		\$60 \$60 \$60 \$60 \$60 \$60 \$60 \$60 \$60 \$60										
211 212 213 214 215 216 216 217 218 219 220 221 222 223 224 225 226 227 228 229 230 231 232 233 244 245 245 246 247 248 249 250 266 277 288 299 200 231 232 233 244 255 266 267 27 288 299 200 201 201 202 203 203 203 203 203 203 203 203 203		\$60 \$60 \$60 \$60 \$60 \$60 \$60 \$60 \$60 \$60										
211 212 213 214 215 216 217 218 219 220 221 222 222 224 225 226 227 228 229 230 231 241 245 246 247 248		\$6.50 \$6.50										

255   256   257   257   258   259   259   259   259   259   260   261   261   262   263   264   265   265   266   265   266   266   267	99 99 99 99 99 99 99 99 99 99 99 99 99
260	59 59 59 59 59 59 59 59 59 59 59 59 59 5
260	\$ 9 9 9 9 9 9 9 9 9 9 9 9 9 9 9 9 9 9 9
260	5 5 5 5 5 5 5 5 5 5 5 5 5 5 5 5 5 5 5
260	9 9 9 9 9 9 9 9 9 9 9 9 9 9 9 9 9 9 9
263	\$ \$ \$ \$ \$ \$ \$ \$ \$ \$ \$ \$ \$ \$ \$ \$ \$ \$ \$
263	9 9 9 9 9 9 9 9 9 9 9 9 9 9 9 9 9 9 9
263	5 5 5 5 5 5 5 5 5 5 5 5 5 5 5 5 5 5 5
266 269 270 270 270 270 270 270 270 270 270 270	59 59 59 59 59 59 59 59 59 59 59 59 59 5
266 269 270 270 270 270 270 270 270 270 270 270	59 59 59 59 59 59 59 59 59 59 59 59 59 5
266 269 270 270 270 270 270 270 270 270 270 270	5 5 5 5 5 5 5 5 5 5 5 5 5 5 5 5 5 5 5
266 269 270 270 270 270 270 270 270 270 270 270	\$ 9 \$ 9 \$ 9 \$ 9 \$ 9 \$ 9 \$ 9 \$ 9 \$ 9 \$ 9
268	9 9 9 9 9 9 9 9 9 9
269	\$ \$ \$ \$ \$ \$ \$ \$ \$ \$ \$ \$ \$ \$ \$ \$ \$ \$ \$
270	\$1 \$1 \$1 \$2 \$2 \$3 \$3 \$3 \$3 \$3 \$3 \$4 \$5 \$4 \$5 \$5 \$5 \$5 \$5 \$5 \$5 \$5 \$5 \$5 \$5 \$5 \$5
271	\$1 \$ \$ \$ \$ \$ \$ \$
272	\$ \$ \$ \$ \$ \$ \$
273	\$ \$ \$ \$ \$ \$
274	\$ \$ \$ \$ \$ \$ \$ \$ \$ \$ \$ \$ \$ \$ \$ \$ \$ \$ \$
275	\$1 \$1
276	\$1
277	\$1
278 279 280 281	
279 280 281 281 281 281 281 281 281 281 281 281	\$1
280	\$1
281	\$1
	\$
282	\$1
283	\$1
284	\$1
285	\$1
286	\$1
287	\$1
288	\$
289	\$
289	\$1
291	\$1
292	\$1
293	\$1
294	\$
295	\$1
296	\$
295	\$
298	\$
299	\$1
300	\$1
299 300 301 302 302 302 302 303 304 305 305 305 305 305 305 305 305 305 305	\$1
302	\$1
303 304 305 306 306 307 308 309 309 310 311 311 312 312 312 312 312 313 314 315 312 315 316 317 317 317 317 317 317 317 317 317 317	\$
304	\$1
305	31
300	3
307	3
300	9
309	9
310	9
311	9
313	9
313 314 315 316 316 316 316 316 317 317 318 318 318 318 318 318 318 318 318 318	9
315	Si Si
316	Si
317	Si
318	Si
319	Š
200	Si Si
320	\$
320 321	ė.
320 321 322	
320 321 322 322 323	\$
321 322 323 324 324 325 324 325 324 325 324 325 324 325 325 325 325 325 325 325 325 325 325	\$1
320 321 322 322 323 324 324	\$ \$ \$ \$ \$ \$ \$
320 321 322 323 324 324 325	\$ \$ \$ \$ \$ \$ \$ \$ \$ \$ \$ \$ \$ \$ \$ \$ \$ \$ \$
320 321 322 323 323 324 325 326 327	\$ \$ \$ \$ \$ \$
320 321 322 322 323 324 324 325 326 327	\$ \$ \$ \$ \$ \$ \$ \$ \$ \$ \$ \$ \$ \$ \$ \$ \$ \$ \$
320 321 322 323 323 324 325 326 327 327	3    5    5    5    5    5
317 318 319 319 319 320 321 321 322 322 323 324 324 325 326 326 327 327 328 328 329 330 330	99 95 95 95 95 95 95 95
320	9 9 9 9 9 9 9 9 9 9 9 9 9
320	99 99 99 99 99 99 99 99
331 332 333	99 99 99 99 99 99 99 99 99 99 99
331 332 333 334	99 99 99 99 99 99 99 99 99 99
331 332 333 334	99 99 99 99 99 99 99 99 99 99 99 99 99
331 332 333 334	99 99 99 99 99 99 99 99 99 99 99 99
331 332 333 334	99 99 99 99 99 99 99 99 99 99 99 99 99
331 332 333 334	99 99 99 99 99 99 99 99 99 99 99 99 99
331 332 333 333 334 335 336 336 337 338 339 339 340 341 341 341 341	99 99 99 99 99 99 99 99 99 99 99 99 99
331   332   333   334   345   345   346   347   341   341   341   342   342   345   346   347	99 99 99 99 99 99 99 99 99 99 99 99 99
331 332 333 334	\$ 9 9 9 9 9 9 9 9 9 9 9 9 9 9 9 9 9 9 9

Column   C						1		1				
1	200		3	50								
1	250		- 3	20								
1	257	-	3	30								
	250	-	4	30								
	209	-	4	30								
	261		4	00								
	201	-	4	30								
Section   Sect	202	-										
Section   Sect	203	-	3	20								
Section   Sect	204		3	20								
	203		4	20								
Section   Sect	200			30								
1	267		3	30								
1	268		3	50								
1	269		3	50								
20	270		3	50								
10	2/1		3	50								
10	2/2		3	50								
Column   C	2/3		\$	50								
10	274		\$	50								
Column   C	275		9	50								
100	276		9	60								
Section   Sect	277		\$	60								
Section   Sect	278		\$	50	ļ					1		
Section   Sect	279		\$	50								
1.00	280		\$	50								$\perp$
100   100	281		\$	50								
10	282			50								
280	283		\$	50								$\perp$
Section   Sect	284		\$	60								
Section   Sect	285			60								
100   100	286		\$	50								
100   100	287		\$	60								
100   100	288			60								
200	289			60								
200	290		\$	60								
200	291		\$	60								
200	292		\$	60								
200	293		\$	60								
280	294		\$	60								
288	295		\$	60								
280	296		\$	50								
100   100	297		\$	60								
100   100	298		\$	60								
Section   Sect	299		\$	50								
Sign	300		\$	50								
900	301		\$	60								
300	302		9	60								
300	303		3	50								
300	304		3	50								
100   100	303			00								
100   100	300			20								
310	307			60								
310	300		9	50								
313	309		9	50								
313			\$	50 50 50								
313	310		\$	50 50 50								
316	310 311		\$	50 50 50								
316	310 311 312		\$ \$ \$ \$ \$	50 50 50 50 50 50 50 50								
316	310 311 312 313		\$ \$ \$ \$ \$	50 50 50 50 50 50 50 50								
317	310 311 312 313 314		\$ \$ \$ \$ \$ \$ \$ \$ \$ \$ \$ \$ \$ \$ \$ \$ \$ \$ \$	50 50 50 50 50 50 50 50 50 50 50 50 50 5								
319	313 314 315		\$ \$ \$ \$ \$ \$ \$ \$ \$ \$ \$ \$ \$ \$ \$ \$ \$ \$ \$	50 50 50 50 50 50 50 50 50 50 50 50 50 5								
319	313 314 315 316		\$ \$ \$ \$ \$ \$ \$ \$ \$ \$ \$ \$ \$ \$ \$ \$ \$ \$ \$	50 50 50 50 50 50 50 50 50 50 50 50 50 5								
321	313 314 315 316		\$ \$ \$ \$ \$ \$ \$ \$ \$ \$ \$ \$ \$ \$ \$ \$ \$ \$ \$	50 50 50 50 50 50 50 50 50 50 50 50 50 5								
321	313 314 315 316 317 318		9 9 9 9 9 9 9 9 9 9 9 9 9 9 9 9 9 9 9	50 50 50 50 50 50 50 50 50 50 50 50 50 5								
328	313 314 315 316 317 318		9 9 9 9 9 9 9 9 9 9 9 9 9 9 9 9 9 9 9	50 50 50 50 50 50 50 50 50 50 50 50 50 5								
328	313 314 315 316 317 318		9 9 9 9 9 9 9 9 9 9 9 9 9 9 9 9 9 9 9	50 50 50 50 50 50 50 50 50 50 50 50 50 5								
328	313 314 315 316 317 318		9 9 9 9 9 9 9 9 9 9 9 9 9 9 9 9 9 9 9	50 50 50 50 50 50 50 50 50 50 50 50 50 5								
328	313 314 315 316 317 318		\$ 9 9 9 9 9 9 9 9 9 9 9 9 9 9 9 9 9 9 9	50 50 50 50 50 50 50 50 50 50 50 50 50 5								
328	313 314 315 316 317 318		\$ 9 9 9 9 9 9 9 9 9 9 9 9 9 9 9 9 9 9 9	50 50 50 50 50 50 50 50 50 50 50 50 50 5								
328	313 314 315 316 317 318		\$ 9 9 9 9 9 9 9 9 9 9 9 9 9 9 9 9 9 9 9	50 50 50 50 50 50 50 50 50 50 50 50 50 5								
328	313 314 315 316 317 318		\$ 9 9 9 9 9 9 9 9 9 9 9 9 9 9 9 9 9 9 9	50 50 50 50 50 50 50 50 50 50 50 50 50 5								
330	313 314 315 316 317 318		\$ 9 9 9 9 9 9 9 9 9 9 9 9 9 9 9 9 9 9 9	50 50 50 50 50 50 50 50 50 50 50 50 50 5								
330	313 314 315 316 317 318 319 320 321 322 323 324 325 326 327		\$ \$ \$ \$ \$ \$ \$ \$ \$ \$ \$ \$ \$ \$ \$ \$ \$ \$ \$	50 50 50 50 50 50 50 50 50 50 50 50 50 5								
334 \$0 \$0 \$0 \$0 \$0 \$0 \$0 \$0 \$0 \$0 \$0 \$0 \$0	313 314 315 316 317 318 319 320 321 322 323 324 325 326 327		\$ \$ \$ \$ \$ \$ \$ \$ \$ \$ \$ \$ \$ \$ \$ \$ \$ \$ \$	50 50 50 50 50 50 50 50 50 50 50 50 50 5								
334 \$0 \$0 \$0 \$0 \$0 \$0 \$0 \$0 \$0 \$0 \$0 \$0 \$0	313 314 315 316 317 318 319 320 321 322 323 324 325 326 327 328		\$ 9 9 9 9 9 9 9 9 9 9 9 9 9 9 9 9 9 9 9	50 50 50 50 50 50 50 50 50 50 50 50 50 5								
334 \$0 \$0 \$0 \$0 \$0 \$0 \$0 \$0 \$0 \$0 \$0 \$0 \$0	313 314 315 316 317 318 319 320 321 322 323 324 325 326 327 328		\$ 9 9 9 9 9 9 9 9 9 9 9 9 9 9 9 9 9 9 9	50								
334 \$0 \$0 \$0 \$0 \$0 \$0 \$0 \$0 \$0 \$0 \$0 \$0 \$0	313 314 315 316 317 318 319 320 321 322 323 324 325 326 327 328		\$ 9 9 9 9 9 9 9 9 9 9 9 9 9 9 9 9 9 9 9	50								
337 \$0 338 \$0 3 339 \$0 3 339 \$0 3 340 \$0 50 5 5 5 5 5 5 5 5 5 5 5 5 5 5 5 5	313 314 315 316 317 318 319 320 321 322 323 324 325 326 327 328		\$ 9 9 9 9 9 9 9 9 9 9 9 9 9 9 9 9 9 9 9	50								
337 \$0 338 \$0 3 339 \$0 3 339 \$0 3 340 \$0 50 5 5 5 5 5 5 5 5 5 5 5 5 5 5 5 5	313 314 315 316 317 318 319 320 321 322 323 324 325 326 327 328 329 330 331 332 331 332		\$ 9 9 9 9 9 9 9 9 9 9 9 9 9 9 9 9 9 9 9	50 50 50 50 50 50 50 50 50 50 50 50 50 5								
337 \$0 338 \$0 3 339 \$0 3 339 \$0 3 340 \$0 50 5 5 5 5 5 5 5 5 5 5 5 5 5 5 5 5	313 314 315 316 317 318 319 320 321 322 323 324 325 326 327 328 329 330 331 332 331 332		\$ 9 9 9 9 9 9 9 9 9 9 9 9 9 9 9 9 9 9 9	50 50 50 50 50 50 50 50 50 50 50 50 50 5								
338	313 314 315 316 317 318 319 320 321 322 323 324 325 326 327 328 329 330 331 332 331 332		\$ \$ \$ \$ \$ \$ \$ \$ \$ \$ \$ \$ \$ \$ \$ \$ \$ \$ \$	50								
341 \$0	313 314 315 316 317 318 319 320 321 322 323 324 325 326 327 328 329 330 331 331 332 333 334 335 336		\$ 9 9 9 9 9 9 9 9 9 9 9 9 9 9 9 9 9 9 9	50								
341 \$0	313 314 315 316 317 318 319 320 321 322 323 324 325 326 327 328 329 330 331 332 332 333 334 335 336 337		\$ 9 9 9 9 9 9 9 9 9 9 9 9 9 9 9 9 9 9 9	50								
341 \$0 341 \$0 342 \$0 343 \$0 344 \$0 34	313 314 315 316 317 318 319 320 321 322 323 324 325 326 327 328 329 330 331 332 332 333 334 335 336 337		\$ \$ \$ \$ \$ \$ \$ \$ \$ \$ \$ \$ \$ \$ \$ \$ \$ \$ \$	50								
342 \$0 \$0 \$0 \$0 \$0 \$0 \$0 \$0 \$0 \$0 \$0 \$0 \$0	313 314 315 316 317 318 319 320 321 322 323 324 325 326 327 328 329 330 331 332 332 333 334 335 336 337		\$ \$ \$ \$ \$ \$ \$ \$ \$ \$ \$ \$ \$ \$ \$ \$ \$ \$ \$	50								
342   30   343   30   344   50   345   50   345   50   50   50   50   50   50   50	313 314 315 316 317 318 319 320 321 322 323 324 325 326 327 328 329 330 331 331 332 333 334 335 336 337 338 338 339 340		\$ 9 9 9 9 9 9 9 9 9 9 9 9 9 9 9 9 9 9 9	50								
344	313 314 315 316 317 318 319 320 321 322 323 324 325 326 327 328 329 330 331 332 333 334 335 336 337 338 339 340 341		\$ 9 9 9 9 9 9 9 9 9 9 9 9 9 9 9 9 9 9 9	50								
345 S0	313 314 315 316 317 318 319 320 321 322 323 324 325 326 327 328 329 330 331 332 333 334 335 336 337 338 339 340 341		\$ 9 9 9 9 9 9 9 9 9 9 9 9 9 9 9 9 9 9 9	50								
343   04   04   04   04   04   04   04	313 314 315 316 317 318 319 320 321 322 323 324 325 326 327 328 329 330 331 332 333 334 335 336 337 338 339 340 341		\$ 9 9 9 9 9 9 9 9 9 9 9 9 9 9 9 9 9 9 9	50								
	313 314 315 316 317 318 319 320 321 322 323 324 325 326 327 328 329 330 331 332 332 333 334 335 336 337 338 339 339 340 341 341 342 343 344 344 344			50								

346						
347	346					\$0
348	347					\$0
349	348					\$0
350	349					\$0
351	350					\$0
352	351					\$0
353	352					\$0
3954	353					\$0
355   S   S   S   S   S   S   S   S   S	354					\$0
356   S   S   S   S   S   S   S   S   S	355					\$0
357   S	356					\$0
358	357					\$0
359	358					\$0
360	359					\$0
361	360					\$0
362	361					\$0
363 364 365 366 367 368 369 369 370 371 371 371 373 373 373 373 374 375 376 377 378 378 379 379 379 379 379 379 379 379 379 379	362					\$0
364	363					\$0
366	364					\$0
366	365					\$0
367	366					\$0
368         550           369         550           370         550           371         550           372         550           373         550           374         550           375         550           376         550           377         550           379         550           380         550           381         550           382         550           383         550           384         550           385         550           386         550           387         550           388         550           390         550           391         550           389         550           391         550           389         550           390         550           391         550           392         550           393         550           394         550           395         550           396         550           397         550           398	367					\$0
369 370 371 371 372 373 374 375 376 377 377 377 378 380 381 381 382 381 382 383 384 385 386 387 388 388 388 388 388 388 388 388 388	368					\$0
370 371 372 373 374 375 376 377 378 378 379 380 380 381 381 382 381 382 381 382 383 381 383 381 383 381 383 381 383 381 383 383	369					\$0
371 372 373 374 375 376 377 377 378 378 379 389 380 381 381 382 383 384 385 386 387 388 388 389 389 389 389 389 389 389 389	370					\$0
372 373 374 375 376 376 377 378 379 380 380 380 381 382 383 381 382 383 381 382 383 384 385 387 388 389 389 390 391 392 393 393 394 396 397 398 399 399	3/1					\$0
373 374 375 376 377 377 378 389 389 381 382 382 383 384 385 388 388 388 388 388 388 388 388 388	3/2					\$0
374   SU   SU   SU   SU   SU   SU   SU   S	3/3					\$0
375 376 377 378 380 380 380 380 381 382 383 384 385 386 386 388 388 388 388 388 388 388 388	3/4					\$0
376						\$0
377 378 380 380 381 381 382 383 381 382 383 384 385 386 387 388 388 388 388 388 388 388 388 388	3/6					\$0
376	270					\$0
380	370					90
382 383 384 385 385 385 385 386 388 388 388 388 388 388 388 388 388						\$0
382	300					\$0
383	202					90
384	302					90
385	303					\$0
386	385					\$0
387 388 389 390 390 391 392 393 393 393 394 394 395 396 397 398 398 399 399						\$0
388	387					\$0
389	388					\$0
390	389					\$0
391	390					\$0
392	391					\$0
393	392					\$0
394	393					\$0
395	394					\$0
396         \$50           397         \$60           398         \$60           399         \$60           400         \$60	395					\$0
397	396					\$0
398 \$0 \$0 \$0 \$0 \$0 \$0 \$0 \$0 \$0 \$0 \$0 \$0 \$0	397					\$0
399 400 \$0	398					\$0
400 \$0	399					\$0
	400					\$0

0.10								I			
346	\$0										
347	\$0										
348	\$0										
349	\$0										
350	\$0										
351	\$0										
352	\$0 \$0										
353	\$0										
354	\$0										-
355	\$0										
356	\$0										
330	\$0										
357	\$0										
358	\$0										
359	\$0										
360	\$0										
361	\$0										
362	\$0										
363	\$0										
364	\$0										
365	\$0								<b> </b>		
366	\$0 \$0										-
367	\$0										-
368	\$0										
369	\$0										
370	\$0										
371	\$0										
372	\$0										
373	\$0 \$0										
374	\$0										
375	\$0										
376	\$0 \$0										
377	\$0										
378	\$0										
379	\$0										-
380	\$0										
381	\$0										
301	\$U										
382	\$0										
383	\$0										
384	\$0										$\vdash$
385	\$0										
386	\$0										
387	\$0										
388	\$0						·				1 -
389	\$0										
390	\$0										
391	\$0										
392	\$0										
393	\$0		<del>                                     </del>						<del> </del>		
393	\$U										
394	\$0		<b>—</b>	-					<del>                                     </del>		
395	\$0										
396	\$0										
397	\$0										
398	\$0										
399	\$0										
400	\$0										

Application Date:	1/24/22			# Units:	88	_			
Project Name: Project Address: Project Sponsor:		rtments Broadway, Masc munity Developm			88		88		
				T			Total Sources		•
SOURCES	800,000	Predev Exp from RR up to	-	•	-	-	925,391		1
USES Name of Sources:	MOHCD/OCII	12/31/2019					_		
ACQUISITION Acquisition cost or value								0	
Legal / Closing costs / Broker's Fee Holding Costs Transfer Tax								0 0 0	-
TOTAL ACQUISITION	i 0	0	0	0	0	(		0	Ī
CONSTRUCTION (HARD COSTS)  Unit Construction/Rehab								0 Include FF&E	1
Commercial Shell Construction  Demolition  Environmental Remediation							-	0	
Onsight Improvements/Landscaping Offsite Improvements							(	0	Construction line item costs
Infrastructure Improvements Parking GC Bond Premium/GC Insurance/GC Taxes							(	0 HOPE SF/OCII costs for streets etc.	as a % of hard costs
GC Overhead & Profit CG General Conditions Sub-total Construction Costs	0	0	0	0	0	0	(	0	
Design Contingency (remove at DD) Bid Contingency (remove at bid)		0	0	0	0	U		0 5% up to \$30MM HC, 4% \$30-\$45MM, 3% \$45MM+ 0 5% up to \$30MM HC, 4% \$30-\$45MM, 3% \$45MM+	
Plan Check Contingency (remove/reduce during Plan Revie Hard Cost Construction Contingency							(	0 4% up to \$30MM HC, 3% \$30-\$45MM, 2% \$45MM+ 0 5% new construction / 15% rehab	
Sub-total Construction Contingencies TOTAL CONSTRUCTION COSTS	0 5 <b>0</b>	0	0	0	0	0		0	Ī
SOFT COSTS Architecture & Design					T	ı	1	See MOHCD A&E Fee Guidelines:	7
Architect design fees Design Subconsultants to the Architect (incl. Fees)	300,000	115,141						1 http://sfmohcd.org/documents-reports-and-forms	-
Architect Construction Admin Reimbursables							(	0	
Additional Services  Sub-total Architect Contract  Other Third Party design consultants (not included under	300,000	115,141	0	0	0	0			
Architect contract)  Total Architecture & Design	300,000	115,141	0	0	0			Consultants not covered under architect contract; nam consultant type and contract amount	9
Engineering & Environmental Studies Survey	19,500	115,141	· ·	· ·	0		19,50		
Geotechnical studies Phase I & II Reports CEQA / Environmental Review consultants	65,000 10,000						65,00 10,00		
NEPA / 106 Review CNA/PNA (rehab only)	10,000						(	0	
Other environmental consultants  Total Engineering & Environmental Studie Financing Costs	s 94,500	0	0	0	0	(		Name consultants & contract amounts  0	J
Construction Financing Costs Construction Loan Origination Fee								0	
Construction Loan Interest Title & Recording CDLAC & CDIAC fees							(	0 0 0	-
Bond Issuer Fees Other Bond Cost of Issuance Other Lender Costs (specify)							(	0	
Sub-total Const. Financing Costs Permanent Financing Costs	0	0	0	0	0	0			_
Permanent Loan Origination Fee Credit Enhance. & Appl. Fee Title & Recording							(	0 0 0	
Sub-total Perm. Financing Costs Total Financing Costs	o <b>0</b>	0 <b>0</b>	0 <b>0</b>	0 <b>0</b>	0 <b>0</b>		) (	0	u
Legal Costs  Borrower Legal fees  Land Use / CEQA Attorney fees	10,000							0	-
Tax Credit Counsel Bond Counsel Construction Lender Counsel	15,000 20,000	5,000					20,00		
Permanent Lender Counsel  Other Legal (HUD Loan)  Total Legal Costs	4,750	5,250	0				10,00	0	
Other Development Costs Appraisal	20,000	10,250	U	0	0	(	20,00		1
Market Study Insurance Property Taxes	19,500							0 0	
Accounting / Audit Organizational Costs	5,000						5,00	0 0	
Entitlement / Permit Fees  Marketing / Rent-up	20,000						20,00	\$2,000/unit; See MOHCD U/W Guidelines:	-
* Furnishings PGE / Utility Fees TCAC App / Alloc / Monitor Fees	54,581						54,58	0 http://sfmohcd.org/documents-reports-and-forms 0 1	
* Financial Consultant fees Construction Management fees / Owner's Rep	25,000 40,000						25,00 40,00	0 0	
Security during Construction  * Relocation  Other (Special Inspection / Testing)	71,669 20,000						71,66 20,00		
Other (specify) Other (specify) Total Other Development Costs		0	0	0	0			0	Total Soft Cost Contingency
Soft Cost Contingency  Contingency (Arch, Eng, Fin, Legal & Other Dev)	80,000	0	0	0	0	(	80,00	0 Should be either 10% or 5% of total soft costs.	as % of Total Soft Costs 9.5%
TOTAL SOFT COSTS	800,000	125,391	0	0	0	(	925,39	í	ı
* Operating Reserves Replacement Reserves							(	0	
* Tenant Improvements Reserves Other (specify) Other (specify)							(	D D	-
Other (specify)  TOTAL RESERVES	S 0	0	0	0	0		1	0	
DEVELOPER COSTS  Developer Fee - Cash-out Paid at Milestones								0	1
Developer Fee - Cash-out At Risk Commercial Developer Fee								0	
Developer Fee - GP Equity (also show as source)  Developer Fee - Deferred (also show as source)							-	0 Need MOHCD approval for this cost, N/A for most	
Development Consultant Fees Other (specify) TOTAL DEVELOPER COSTS		0	0	0	0		(	0 projects 0	
TOTAL DEVELOPMENT COST	800,000	125,391	0	0	0		925,39		]
Development Cost/Unit by Source Development Cost/Unit as % of TDC by Source	9,091 86.4%	1,425 13.6%		0.0%					
Acquisition Cost/Unit by Source	0					•	•	0	
Construction Cost (inc Const Contingency)/Unit By Source Construction Cost (inc Const Contingency)/SF	0.00			0.00				0	
*Possible non-eligible GO Bond/COP Amount: City Subsidy/Unit	101,669 9,091								
Tax Credit Equity Pricing: Construction Bond Amount:	N/A N/A								
Construction Bond Amount:  Construction Loan Term (in months):  Construction Loan Interest Rate (as %):	N/A N/A N/A								

 
 1/24/22
 # Units:
 88

 Throughline Apartments
 # Bedrooms:
 88

 777, 1204, 1525 Broadway, Mason, Grant St, St, # Beds:
 Chinatown Community Development Center
 Application Date: Project Name: Project Address: Project Sponsor: 487,448 2,500,000 733,877 1,038,158 1,162,698 11,244 309,523 2,723,968 600,000 125,391 31,223,750 CCDC COmmunity 1816 COBG collection of the Collection of t - 8,031,555 13,519,791 46

- 8,031,555 13,519,791 46

- CDBG - New PASS
- Deferred
- MOHCD/OCII SOURCES ACQUISITION
Acquisition cost or value
Legal / Closing costs / Broker's Fee
Holding Costs
Transfer Tax
TOTAL ACQUISITION CONSTRUCTION (HARD COSTS) Unit Construction/Rehab
Commercial Shell Construction
Demolition Commercial Shell Construction
Demoillion
Environmental Remediation
Christip Improvemental Audicapaina
Christip Improvemental Audicapaina
Christip Improvemental Audicapaina
Infrastructura Improvementa
Infrastructura Improvementa
Prating
GC Bond Premium/CC Insurance/GC Taxes
GC Overhead & Protis
CG Covernal A Protis
CG Covernal A Protis
CG Covernal Conditions
Sub-deal/ Construction Costs
Bid Contingency (emove at Dis)
Bid Contingency (emove at Dis)
Plan Check Contingency (emovehouse during Plan Revie
Hard Cost Construction Contingency
TOTAL CONSTRUCTION COSTS 0 HOPE SF/OCII costs for streets et 4,185,909 20,429,66 400,000 P 0 300,000 Architect design fees
Design Subconsultants to the Architect (incl. Fees) 300,000 Architect Construction Admin
Reimbursables
Additional Services
Sub-total Architect Contract
Other Third Party design consultants (not included under
Architect contract) 700,000 700,000 195,000 **895,000** 195,000 Total Architecture & Design
Engineering & Environmental Studies
Survey
Geodecinical studies
Survey
Geodecinical studies
Geodecinical studies
Geodecinical studies
Geodecinical studies
Geodecinical studies
GEOA, Ferricomental Review consultants
NEPA 1 (30 Review Geodecinical Studies)
CEOA, Ferricomental Studies
CEOA, Ferricomental Studies
COMPAR (crisis only)
COMPAR (crisis only)
COMPAR (crisis only)
COMPAR (crisis only)
CONSTRUCTION (CRISIS ONLY)
CONSTRUCTION Internation GOAS
CONSTRUCTION CONSTRUCTION CONSTRUCTION
CONSTRUCTION CONSTRUCTION CONSTRUCTION
CONSTRUCTION CONSTRUCTION
CONSTRUCTION CONSTRUCTION
CONSTRUCTION CONSTRUCTION
CONSTRUCTION
CONSTRUCTION
CONSTRUCTION
CONSTRUCTION
CONSTRUCTION
CONSTRUCTION
CONSTRUCTION
CONSTRUCTION
CONSTRUCTION
CONSTRUCTION
CONSTRUCTION
CONSTRUCTION
CONSTRUCTION
CONSTRUCTION
CONSTRUCTION
CONSTRUCTION
CONSTRUCTION
CONSTRUCTION
CONSTRUCTION
CONSTRUCTION
CONSTRUCTION
CONSTRUCTION
CONSTRUCTION
CONSTRUCTION
CONSTRUCTION
CONSTRUCTION
CONSTRUCTION
CONSTRUCTION
CONSTRUCTION
CONSTRUCTION
CONSTRUCTION
CONSTRUCTION
CONSTRUCTION
CONSTRUCTION
CONSTRUCTION
CONSTRUCTION
CONSTRUCTION
CONSTRUCTION
CONSTRUCTION
CONSTRUCTION
CONSTRUCTION
CONSTRUCTION
CONSTRUCTION
CONSTRUCTION
CONSTRUCTION
CONSTRUCTION
CONSTRUCTION
CONSTRUCTION
CONSTRUCTION
CONSTRUCTION
CONSTRUCTION
CONSTRUCTION
CONSTRUCTION
CONSTRUCTION
CONSTRUCTION
CONSTRUCTION
CONSTRUCTION
CONSTRUCTION
CONSTRUCTION
CONSTRUCTION
CONSTRUCTION
CONSTRUCTION
CONSTRUCTION
CONSTRUCTION
CONSTRUCTION
CONSTRUCTION
CONSTRUCTION
CONSTRUCTION
CONSTRUCTION
CONSTRUCTION
CONSTRUCTION
CONSTRUCTION
CONSTRUCTION
CONSTRUCTION
CONSTRUCTION
CONSTRUCTION
CONSTRUCTION
CONSTRUCTION
CONSTRUCTION
CONSTRUCTION
CONSTRUCTION
CONSTRUCTION
CONSTRUCTION
CONSTRUCTION
CONSTRUCTION
CONSTRUCTION
CONSTRUCTION
CONSTRUCTION
CONSTRUCTION
CONSTRUCTION
CONSTRUCTION
CONSTRUCTION
CONSTRUCTION
CONSTRUCTION
CONSTRUCTION
CONSTRUCTION
CONSTRUCTION
CONSTRUCTION
CONSTRUCTION
CON 10,000 20,000 60,000 0 10,000 20,000 60,000 15,000 15,000 105,000 40,000 40,000 0 96,750 136,750 96,750 136,750 106,23 106,23 0 106,238 242,988 40.000 Total
ther Development Costs
Appraisal
Market Study 30,000 30,000 200,000 300,000 Insurance
Property Taxes
Accounting / Audit
Organizational Costs
Entitlement / Permit Fees
Marketing / Rent-up 10,000 220,000 50,000 50,000 Furnishings
PGE / Utility Fees
TGAC App / Alloc / Monitor Fees
Financial Consideratifies
Construction Management fees / Owner's Rep
Security during Construction
Refocation 76,80 76,800 50,000 90,000 1,240,000 220,55 1,927,997 Relocation

Existing CDBG debts

CCDC Sponsor Loan

Total Other Development Cost Cost Contingency as % of Total Soft Costs 163,565 SI 7,456,949 ERVES

Operating Reserves
Replacement Reserves
Fraunt Improvements Reserves
Proder Loss interest Fees

Other (specify)

TOTAL RESERVES 299,950 88,000 88,000 0 125,391 0 0 513,341 DEVELOPER COSTS

Developer Fee - Cash-out Paid at Milestones

Developer Fee - Cash-out At Risk Developer Fee - GP Equity (also show as source)

Developer Fee - Deferred (also show as source) Development Consultant Fees
Other (specify)
TOTAL DEVELOPER COSTS
0 0 
 TOTAL DEVELOPMENT COST
 0
 8,031,558
 13,519,791
 467,448
 2,590,000
 733,877
 1,038,188
 1,162,698
 11,344
 309,522
 2,723,968
 600,000

 Development CostUnit by Source
 0
 91,208
 153,534
 5,312
 28,009
 8,340
 11,797
 13,212
 129
 3,517
 3,051
 6,818

 Development CostUnit bit of Sw OT CostUnit as Sw OT CostUnit as Sw OT Cost Unit 125,391 31,223,750 1,425 354,815 0.4% 100.0% | 1.5 | 1.5 | 1.5 | 1.5 | 1.5 | 1.5 | 1.5 | 1.5 | 1.5 | 1.5 | 1.5 | 1.5 | 1.5 | 1.5 | 1.5 | 1.5 | 1.5 | 1.5 | 1.5 | 1.5 | 1.5 | 1.5 | 1.5 | 1.5 | 1.5 | 1.5 | 1.5 | 1.5 | 1.5 | 1.5 | 1.5 | 1.5 | 1.5 | 1.5 | 1.5 | 1.5 | 1.5 | 1.5 | 1.5 | 1.5 | 1.5 | 1.5 | 1.5 | 1.5 | 1.5 | 1.5 | 1.5 | 1.5 | 1.5 | 1.5 | 1.5 | 1.5 | 1.5 | 1.5 | 1.5 | 1.5 | 1.5 | 1.5 | 1.5 | 1.5 | 1.5 | 1.5 | 1.5 | 1.5 | 1.5 | 1.5 | 1.5 | 1.5 | 1.5 | 1.5 | 1.5 | 1.5 | 1.5 | 1.5 | 1.5 | 1.5 | 1.5 | 1.5 | 1.5 | 1.5 | 1.5 | 1.5 | 1.5 | 1.5 | 1.5 | 1.5 | 1.5 | 1.5 | 1.5 | 1.5 | 1.5 | 1.5 | 1.5 | 1.5 | 1.5 | 1.5 | 1.5 | 1.5 | 1.5 | 1.5 | 1.5 | 1.5 | 1.5 | 1.5 | 1.5 | 1.5 | 1.5 | 1.5 | 1.5 | 1.5 | 1.5 | 1.5 | 1.5 | 1.5 | 1.5 | 1.5 | 1.5 | 1.5 | 1.5 | 1.5 | 1.5 | 1.5 | 1.5 | 1.5 | 1.5 | 1.5 | 1.5 | 1.5 | 1.5 | 1.5 | 1.5 | 1.5 | 1.5 | 1.5 | 1.5 | 1.5 | 1.5 | 1.5 | 1.5 | 1.5 | 1.5 | 1.5 | 1.5 | 1.5 | 1.5 | 1.5 | 1.5 | 1.5 | 1.5 | 1.5 | 1.5 | 1.5 | 1.5 | 1.5 | 1.5 | 1.5 | 1.5 | 1.5 | 1.5 | 1.5 | 1.5 | 1.5 | 1.5 | 1.5 | 1.5 | 1.5 | 1.5 | 1.5 | 1.5 | 1.5 | 1.5 | 1.5 | 1.5 | 1.5 | 1.5 | 1.5 | 1.5 | 1.5 | 1.5 | 1.5 | 1.5 | 1.5 | 1.5 | 1.5 | 1.5 | 1.5 | 1.5 | 1.5 | 1.5 | 1.5 | 1.5 | 1.5 | 1.5 | 1.5 | 1.5 | 1.5 | 1.5 | 1.5 | 1.5 | 1.5 | 1.5 | 1.5 | 1.5 | 1.5 | 1.5 | 1.5 | 1.5 | 1.5 | 1.5 | 1.5 | 1.5 | 1.5 | 1.5 | 1.5 | 1.5 | 1.5 | 1.5 | 1.5 | 1.5 | 1.5 | 1.5 | 1.5 | 1.5 | 1.5 | 1.5 | 1.5 | 1.5 | 1.5 | 1.5 | 1.5 | 1.5 | 1.5 | 1.5 | 1.5 | 1.5 | 1.5 | 1.5 | 1.5 | 1.5 | 1.5 | 1.5 | 1.5 | 1.5 | 1.5 | 1.5 | 1.5 | 1.5 | 1.5 | 1.5 | 1.5 | 1.5 | 1.5 | 1.5 | 1.5 | 1.5 | 1.5 | 1.5 | 1.5 | 1.5 | 1.5 | 1.5 | 1.5 | 1.5 | 1.5 | 1.5 | 1.5 | 1.5 | 1.5 | 1.5 | 1.5 | 1.5 | 1.5 | 1.5 | 1.5 | 1.5 | 1.5 | 1.5 | 1.5 | 1.5 | 1.5 | 1.5 | 1.5 | 1.5 | 1.5 | 1.5 | 1.5 | 1.5 | 1.5 | 1.5 | 1.5 | 1.5 | 1.5 | 1.5 | 1.5 | 1.5 | 1.5 | 1.5 | 1.5 | 1.5 | 1.5 | 1.5 | 1.5 | 1.5 | 1.5 | 1.5 | 1.5 | 1.5 | 1.5 | 1.5 | 1.5 | 1.5 | 1.5 | 1.5 | 1.5 | 1.5 | 1.5 | 1.5 | 1.5 | 1.5 | 1.5 | 1.5 | 1.5 | 1.5 | 1.5 | 1.5 | 1.5 | 1.5 | 1.5 | 1.5 | 1.5 | 1.5 | 1.5 | 1.5 | 1.5 | 1.5 | 1.5 | 1.5 | 1.5 | 1.5 | 1.5 | 1.5 0.00 0.00

	1/24/22 Throughline Apa			ercial Spaces:				
Project Address: Project Sponsor:	777, 1204, 1525 Chinatown Com			Ave.				
COMMERCIAL SPACE	Space 1	Don't forget to Space 2	fill in D138:D14 Space 3	10! Space 4	Space 5			
Commercial Use - Description Gross SF					-,	-	%age Total Building Costs in Commercial Budget Total Commercial SF	
GIUSS ST							<b>-</b>	
SOURCES	-	-	-	-	-	Total Sources	Comments	
USES Name of Sources:						1		
ACQUISITION								
Acquisition cost or value Legal / Closing costs / Broker's Fee						(		
Holding Costs Transfer Tax						(		
TOTAL ACQUISITION	0	0	0	0	0	(		
CONSTRUCTION (HARD COSTS)								
Unit Construction/Rehab						(	See MOHCD Commercial Underwriting Guidelines:	
Commercial Warm Shell Construction Commercial Cold Shell Construction						(	http://sfmohcd.org/documents-reports-and-forms	
Demolition Environmental Remediation						(		
Onsight Improvements/Landscaping Offsite Improvements						(		Construction
Infrastructure Improvements Parking						(		line item costs as a % of hard costs
GC Bond Premium/GC Insurance/GC Taxes GC Overhead & Profit						(		
CG General Conditions Sub-total Construction Costs	0	0	0	0	0	(		
Design Contingency (remove at DD)  Bid Contingency (remove at bid)	Ů	Ü	Ů	Ů	Ů	(		
Plan Check Contingency (remove/reduce during Plan Review) Hard Cost Construction Contingency						(		
Sub-total Construction Contingency  Sub-total Construction Contingencies  TOTAL CONSTRUCTION COSTS	0	0	0	0	0	0		
	U	U	U	U	U			
SOFT COSTS Architecture & Design						ı	lo - NOUGO AGE E	r
Architect design fees	0			0		(	See MOHCD A&E Fee Guidelines: http://sfmohcd.org/documents-reports-and-forms	
Architecture design fees for Schematic Drawings for tenant-paid tenant improvements						(		
Design Subconsultants to the Architect (incl. Fees) Architect Construction Admin						(		
Reimbursables Additional Services						(	)	
Sub-total Architect Contract Other Third Party design consultants (not included under Architect	0	0	0	0	0	C		
contract) Total Architecture & Design	0	0	0	0	0	(		
Engineering & Environmental Studies Survey						(		Ī
Geotechnical studies Phase I & II Reports						(		
CEQA / Environmental Review consultants NEPA / 106 Review						(		
CNA/PNA (rehab only) Other environmental consultants						(		
Total Engineering & Environmental Studies	0	0	0	0	0			!
Financing Costs Construction Financing Costs								r
Construction Loan Origination Fee Construction Loan Interest						(		
Title & Recording CDLAC & CDIAC fees						(		
Bond Issuer Fees Other Bond Cost of Issuance						(	)	
Other Lender Costs (specify)  Sub-total Const. Financing Costs	0	0	0	0	0	0		ļ
Permanent Financing Costs Permanent Loan Origination Fee						(		
Credit Enhance. & Appl. Fee Title & Recording						(		
Commercial Loan Origination Fee Sub-total Perm. Financing Costs	0	0	0	0	0	(		
Total Financing Costs Legal Costs	0	0	0	0	0	(		
Borrower Legal fees Land Use / CEQA Attorney fees						(		
Tax Credit Counsel Bond Counsel						(		
Construction Lender Counsel Permanent Lender Counsel						(		
Other Legal (specify)  Total Legal Costs	0	0	0	0	0	(		
Other Development Costs Appraisal						(		Ī
Market Study Insurance						(		
Property Taxes Accounting / Audit						(		
Organizational Costs Entitlement / Permit Fees						(		
Marketing / Lease-up Furnishings						(		
PGE / Utility Fees TCAC App / Alloc / Monitor Fees						(		
Financial Consultant fees Construction Management fees / Owner's Rep						(		
Security during Construction Relocation						(		
Other (specify)						(		
Other (specify) Other (specify)				0		(		Total Soft Cost
Total Other Development Costs Soft Cost Contingency	0	0	0	U	0	(	'	Contingency as % of Total Soft Costs
Contingency (Arch, Eng, Fin, Legal & Other Dev)  TOTAL SOFT COSTS	0	0	0	0	0		5%	0011 00015
RESERVES		•	•	•		•		
Operating Reserves Replacement Reserves						(		
Tenant Improvements Reserves						(		
Commercial Lease-Up Reserves Other (specify)						(		
TOTAL RESERVES	0	0	0	0	0	(		
DEVELOPER COSTS  Commercial Developer Fee - Cash-out Paid at Milestones						(		
Other (specify) Other (specify)						(		
TOTAL DEVELOPER COSTS	0	0	0	0	0			
TOTAL DEVELOPMENT COST  Development Cost/SF by Source	0	0	0	0	0	(		
Development Cost/Unit as % of TDC by Source								l
Acquisition Cost/SF by Source								[
Construction Cost (inc Const Contingency)/SF By Source Construction Cost (inc Const Contingency)/SF						0.00		
Constitution Cost (no Const Contingency)/OF	<u> </u>	<u>I</u>	<u>I</u>	<u>I</u>	<u>I</u>	0.00		L
Commercial Loan Amount:		Fill in with valu	ue or 'N/A' if no	t applicable.				
Commercial Loan Term (in years): Commercial Interest Rate (as %):			ue or 'N/A' if no ue or 'N/A' if no					

Throughline Apartments		<del>-</del>																				
Drop down menu to the right controls how much Net Commerical Revenue is contributed to the Residential Operating Budget. (100% is default, select	100%																					
another choice only if allowed by MOHCD policy.	100%	Γ	Year 1	Year 2	Year 3	Year 4	Year 5	Year 6	Year 7	Year 8	Year 9	Year 10	Year 11	Year 12	Year 13	Year 14	Year 15	Year 16	Year 17	Year 18	Year 19	Year 20
Total # Units	88	Business Year		2024	2025	2026	2027	2028	2029	2030	2031	2032	2033	2034	2035	2036	2037	2038	2039	2040	2041	2042
	% annual																		2000			
COMMERCIAL INCOME	increase 2.0%	Comments	87 060	87 060	87.060	88 801	90.577	92.389	94.237	96.121	98 044	100.005	102.005	104.045	106.126	108.248	110 413	112.621	114 874	117,171	119 515	101.005
Commercial Space 1 Commercial Space 2	2.0%	Tower Office (3) Consorcia - Gallery Café	36,000	36,000	36,000	36,720		92,389 38,203	94,237 38,968	39,747	40,542	100,005 41,353	42,180	43,023	43,884	108,248 44,761	45,657	112,621 46,570	47,501	48,451	119,515 49,420	121,905 50,409
Commercial Space 2	2.0%	Consorcia - Dewey Xu (Laundromat)	24 720	24 720	24 720	25.214	25 719	26,233	26 758	27.293	27 839	28 396	28 963	29.543	30 134	30 736	31 351	31 978	32 618	33 270	33 935	34 614
Commercial Space 4	2.0%	Consorcia - NICOS (nonprofit office)	15,648	15,648	15,648	15,961		16,606	16,938	17,277	17,622	17,975	18,334	18,701	19,075	19,456	19,845	20,242	20,647	21,060	21,481	21,911
Commercial Space 5	2.0%																					
Other Commercial Income  Gross Potential Income	3.0%	Cellphone Tower Lease	14,832 178,260	15,277 178,705	15,277 178,705	15,277 181,974	15,277 185,307	15,277 188,708	15,735 192,635	15,735 196,173	15,735 199,782	15,735 203,463	15,735 207,217	16,207 211,519	16,207 215,425	16,207 219,410	16,207 223,474	16,207 227,619	16,694 232,333	16,694 236,646	16,694 241,045	16,694 245,532
Gross Potential Income	,	ļ	170,200	170,705	170,700	101,574	105,307	100,700	192,033	190,173	199,702	203,463	207,217	211,515	215,425	219,410	223,474	221,019	232,333	230,040	241,045	240,002
		Rent/SF/Month:	\$1.66	\$1.66	\$1.66	\$1.69	\$1.73	\$1.76	\$1.80	\$1.83	\$1.87	\$1.91	\$1.94	\$1.98	\$2.02	\$2.06	\$2.11	\$2.15	\$2.19	\$2.23	\$2.28	\$2.32
		First Year assumes 20%; enter negative # if need																				
		to override. For out years, manually enter per																				
		MOHCD policy; annual incrementing usually not																				
Vacancy Loss - Commercial	n/a	appropriate. Indicate if market study or other source if using "actual projected vacancy."	(32 686)	(81 714)	(81 714)	(83.348)	(85.015)	(86,716)	(88,450)	(90,219)	(92,023)	(93,864)	(95,741)	(97 656)	(99,609)	(101 601)	(103,633)	(105,706)	(107 820)	(109,976)	(112 176)	(114,419)
EFFECTIVE GROSS INCOME			145,574	96,991	96,991	98,625		101,993	104,185	105,954	107,759	109,599	111,476	113,863	115,816		119,840	121,913		126,670		131,113
COMMERCIAL OPERATING EXPENSES																						
Management Commercial Management Fee	3.0%	per agreement with Ventura Partners	7.446	7.669	7.899	8,136	9 391	8.632	8.891	9.158	9.432	9,715	10,007	10.307	10,616	10.935	11 263	11,601	11,949	12 307	12,676	13.057
Sub-total Management Expenses	3.070	per agreement wan vertala i aratere	7,446	7,669	7,899	8,136	8,381 8,381	8,632	8,891	9,158	9,432	9,715	10,007	10,307	10,616	10,935	11,263 11,263	11,601	11,949	12,307 12,307	12,676	13,057 13,057
Utilities					****	.,	.,		.,	., .,	-, -=	-, -		.,		.,		****		****		.,
Electricity	3.0%																					
Water Gas	3.0%													-								-
Sewer	3.0%				-			-	-	-	-	-			-	-		-		-		
Sub-total Utilities	1		-	-	-	-	-	- '	-	-	-	-	-	-	-	-	-	-	-	-	-	-
Taxes and Licenses Real Estate Taxes	3.0%			,			, ,					-		-								
Payroll Taxes	3.0%						1 -		-			-	-	-				-				<del></del>
Miscellaneous Taxes, Licenses and Permits	3.0%																					
Sub-total Taxes and Licenses	3		-	-	-	-	-	-	-	-	-	-	-	-	-	-	-	-	-	-	-	-
Insurance Property and Liability Insurance	3.0%						1 - 1						_ 1	_ 1			_ 1					
Property and Liability Insurance Fidelity Bond Insurance	3.0%			-	-			-		-	-	-		-	-	-	-	-	-	-	-	
Worker's Compensation	3.0%			-	-		-	-	-	-	-	-	-	-	-	-	-	-	-	-	-	
Director's & Officers' Liability Insurance	3.0%			-	-	-	-	-	-	-	-	-	-	-	-	-	-	-	-	-	-	-
Sub-total Insurance Maintenance & Repair	)		-	-	-	-	-		-	-	-	-	-	-	-	-	-	-	-	-	-	-
Payroll	3.0%			-	-	-	- 1	-	- 1	- 1	-	-	-	- 1	-	- 1	- 1	-	-	-	-	
Supplies	3.0%			-	-	-	-	-	-	-	-	-		-	-	-	-		ı	-	ı	-
Contracts	3.0%			-	-	-	-	-	-	-	-	-	-	-	-	-	-	-	-	-	-	-
Garbage and Trash Removal Security Payroll/Contract	3.0%			-	-		-	-	-	-	-	-	-	-	-	-	-	_	-	-	-	<del></del>
HVAC Repairs and Maintenance	3.0%			-						-		-				-	-		-		-	<u>:</u>
Vehicle and Maintenance Equipment Operation and Repairs	3.0%			-	-		-	-	-	-	-	-	-	-	-	-	-	-	-	-	-	-
								-	-	-	-	-	-	-	-	_				_	_	-
Miscellaneous Operating and Maintenance Expenses	3.0%			-												1		-				
Miscellaneous Operating and Maintenance Expenses  Sub-total Maintenance & Repair Expenses	3.0%		-	-	•	•		-	-	-	-	-	-	-	- '	-	-	-	-	•	-	-
Miscellaneous Operating and Maintenance Expenses  Sub-total Maintenance & Repair Expenses  Reserves/Ground Lease Base Rent/Bond Fees	3.0%		-	-	-	-	-	-	-	-	-	-	-	•	-	-	-	-	-	-	-	-
Miscellaneous Operating and Maintenance Expenses Sub-total Maintenance & Repair Expenses Reserves/Ground Lease Base Rent/Bond Fees Replacement Reserve Deposit	3.0%		-	-	-	:	-	-	-	-	-	-	•	-	-	-	-	:	-	-	-	-
Miscellaneous Operating and Maintenance Expenses Sub-total Maintenance & Repair Expenser Reserves/Ground Lease Base Rent/Bond Fees Replacement Reserve Deposit Operating Reserve Deposit	3.0%		-	-	-		-	-	-	•	-	-	-	-	-	:	-	-	-	-	-	-
Miscellaneous Operating and Maintenance Expenses Sub-total Maintenance & Repair Expenses Reserves/Ground Lease Base Rent/Bond Fees Replacement Reserve Deposit Operating Reserve Deposit Other Required Reserve 1 Deposit	3.0%		-	-	-		-	-	-	-	-	-	-	-	-	-	-	-	-	-	-	-
Miscellaneous Operating and Maintenance Expenses Sub-total Maintenance & Repair Expenses Reserves/Ground Lease Base Rent/Bond Fees Replacement Reserve Deposit Operating Reserve Deposit Other Required Reserve 1 Deposit	3.0%		-	-	-		-	-	-	-	-	-	-	-	-	-	-	-	-		-	-
Miscellaneous Operating and Maintenance Expenses Sub-total Maintenance & Repair Expenses Reserves/Ground Lease Base Rent/Bond Fees Replacement Reserve Deposit Operating Reserve Deposit Other Required Reserve 1 Deposit Other Required Reserve 2 Deposit	3.0%		- 7,446	7,669	7,899	- 8,136	8,381	- 8,632	- 8,891	9,158	- 9,432	9,715	10,007	- 10,307	10,616	10,935	11,263	- 11,601	11,949	12,307	12,676	13,057
Miscellaneous Operating and Maintenance Expenses Sub-total Maintenance & Repair Expenses Reserves/Ground Lease Base Rent/Bond Fees Replacement Reserve Deposit Operating Reserve Deposit Other Required Reserve 1 Deposit Other Required Reserve 2 Deposit Other Required Reserve 2 Deposit Sub-total Reserves/Ground Lease Base Rent/Bond Fee TOTAL COMMERCIAL OPERATING EXPENSES	3.0%																					
Miscellaneous Operating and Maintenance Expenses  Miscellaneous Operating and Maintenance & Repair Expenser  Reserves/Ground Lease Base Rent/Bond Fees Replacement Reserve Deposit Operating Reserve Deposit Other Required Reserve 1 Deposit Other Required Reserve 1 Deposit Sub-total Reserves/Ground Lease Base Rent/Bond Fee TOTAL COMMERCIAL OPERATING EXPENSES NET OPERATING INCOME (INCOME minus OP EXPENSES)	3.0%		- 7,446 138,128	- 7,669 89,322	- 7,899 89,091	8,136 90,489		- 8,632 93,361	- 8,891 95,294	9,158 96,796	9,432	9,715 99,884	- 10,007 101,469	10,307	10,616	10,935	- 11,263 108,578	- 11,601 110,312	11,949	12,307	12,676	13,057
Miscellaneous Operating and Maintenance Expenses  Sub-total Maintenance & Repair Expenses  Reserves/Ground Lease Base Rent/Bond Fees  Replacement Reserve Deposit  Operating Reserve Deposit  Other Required Reserve 1 Deposit  Other Required Reserve 2 Deposit  Sub-total Reserves/Ground Lease Base Rent/Bond Fee  TOTAL COMMERCIAL, OPERATING EXPENSES  NET OPERATING INCOME (INCOME minus OP EXPENSES)  DEBT SERVICE/MUST PAY PAYMENTS (*Pard debt*/amortized loans)	3.0%																					
Miscellaneous Operating and Maintenance Expenses  Sub-total Maintenance & Repair Expenses  Reserves/Ground Lease Base Rent/Bond Fees  Replacement Reserve Deposit  Operating Reserve Deposit  Other Required Reserve 1 Deposit  Other Required Reserve 1 Deposit  Other Required Reserve 2 Deposit  Sub-total Reserves/Ground Lease Base Rent/Bond Fee  TOTAL COMMERCIAL OPERATING EXPENSES  NET OPERATING INCOME (INCOME Initius OP EXPENSES)  DEBT SERVICE/MUST PAY PAYMENTS ("hard debt"/amortized loans)  Hard Debt - First Lender	3.0%																					
Miscellaneous Operating and Maintenance Expenses  Sub-total Maintenance & Repair Expenses  Reserves/Ground Lease Base Rent/Bond Fees Replacement Reserve Deposit Operating Reserve Deposit Other Required Reserve 1 Deposit Other Required Reserve 2 Deposit Sub-total Reserves/Ground Lease Base Rent/Bond Fee  TOTAL COMMERCIAL OPERATING EXPENSES NET OPERATING INCOME (INCOME minus OP EXPENSES) DEBT SERVICE/MUST PAY PAYMENTS ("hard debt"/amortized loans) Hard Debt Fiest Lender Hard Debt Second Lender Hard Debt Second Lender	3.0%																					
Miscellaneous Operating and Maintenance Expenses  Sub-total Maintenance & Repair Expenses  Reserves/Ground Lease Base Rent/Bond Fees  Replacement Reserve Deposit  Operating Reserve Deposit  Other Required Reserve 1 Deposit  Other Required Reserve 1 Deposit  Sub-total Reserves/Ground Lease Base Rent/Bond Fee  TOTAL COMMERCIAL OPERATING EXPENSES  NET OPERATING INCOME (INCOME minus OP EXPENSES)  DEBT SERVICE/MUST PAY PAYMENTS ("hard debt"/amortized loans) Hard Debt - First Lender Hard Debt - Third Lender  Hard Debt - Third Lender  Hard Debt - Third Lender	3.0%																					
Miscellaneous Operating and Maintenance Expenses  Reserves/Ground Lease Base Rent/Bond Fees Replacement Reserve Deposit Operating Reserve Deposit Other Required Reserve 1 Deposit Other Required Reserve 2 Deposit Sub-total Reserves/Ground Lease Base Rent/Bond Fee TOTAL COMMERCIAL OPERATING EXPENSES NET OPERATING INCOME (INCOME minus OP EXPENSES) DEBT SERVICE/MUST PAY PAYMENTS ("hard debt"/amortized loans) Hard Debt - Second Lender Hard Debt - Total Lender Hard Debt - Fourth Lender Hard Debt - Fourth Lender Hard Debt - Fourth Lender TOTAL HARD DEBT SERVICE	3.0%		138,128	89,322	89,091	90,489	91,912	93,361	95,294	96,796	98,326	99,884	101,469	103,556	105,200	106,874	108,578	110,312	112,565	114,363	116,193	118,056
Miscellaneous Operating and Maintenance Expenses  Sub-total Maintenance & Repair Expenses  Reserves/Ground Lease Base Rent/Bond Fees  Replacement Reserve Deposit  Operating Reserve Deposit  Other Required Reserve 1 Deposit  Other Required Reserve 2 Deposit  Sub-total Reserves/Ground Lease Base Rent/Bond Fee  TOTAL COMMERCIAL OPERATING EXPENSES  NET OPERATING INCOME (INCOME Ininus OP EXPENSES)  DEBT SERVICE/MUST PAY PAYMENTS ("hard debt"/amortized loans) Hard Debt. First Lender Hard Debt. Third Lender Hard Debt. Third Lender Hard Debt. Third Lender	3.0%						91,912												112,565			
Miscellaneous Operating and Maintenance Expenses Sub-total Maintenance & Repair Expenses Reserves/Ground Lease Base Rent/Bond Fees Replacement Reserve Deposit Operating Reserve Deposit Other Required Reserve 1 Deposit Other Required Reserve 2 Deposit Sub-total Reserves/Ground Lease Base Rent/Bond Fee TOTAL COMMERCIAL OPERATING EXPENSES NET OPERATING INCOME (INCOME minus OP EXPENSES) DEBT SERVICE/MUST PAY PAYMENTS ("hard debt"/amortized loans) Hard Debt. Second Lender Hard Debt. Tottl Lender Hard Debt. Fourth Lender TOTAL HARD DEBT SERVICE TOTAL HARD DEBT SERVICE	3.0%		138,128	89,322	89,091	90,489	91,912	93,361	95,294	96,796	98,326	99,884	101,469	103,556	105,200	106,874	108,578	110,312	112,565	114,363	116,193	118,056
Miscellaneous Operating and Maintenance Expenses  Sub-total Maintenance & Repair Expenses  Reserves/Ground Lease Base Rent/Bond Fees  Replacement Reserve Deposit Operating Reserve Deposit Other Required Reserve 1 Deposit Other Required Reserve 1 Deposit Other Required Reserve 2 Deposit  Sub-total Reserves/Ground Lease Base Rent/Bond Fee  TOTAL COMMERCIAL OPERATING EXPENSES  NET OPERATING INCOME (INCOME minus OP EXPENSES) DEBT SERVICE/MUST PAY PAYMENTS ("hard debt"/amortized loans) Hard Debt - First Lender Hard Debt - Fourth Lender Hard Debt - Fourth Lender  TOTAL HARD DEBT SERVICE CASH FLOW (NOI minus DEBT SERVICE)  REPLACEMENT RESERVE - RUNNING BALANCE  Replacement Reserve Starting Balance	3.0%		138,128	89,322	89,091	90,489	91,912	93,361	95,294	96,796	98,326	99,884	101,469	103,556	105,200	106,874	108,578	110,312	112,565	114,363	116,193	118,056
Miscellaneous Operating and Maintenance Expenses  Sub-total Maintenance & Repair Expenses  Reserves/Ground Lease Base Rent/Bond Fees  Replacement Reserve Deposit  Operating Reserve Deposit  Other Required Reserve 1 Deposit  Other Required Reserve 1 Deposit  Other Required Reserve 2 Deposit  Sub-total Reserves/Ground Lease Base Rent/Bond Fee  TOTAL COMMERCIAL OPERATING EXPENSES  NET OPERATING INCOME (INCOME minus OP EXPENSES)  DEBT SERVICE/INUST PAY PAYMENTS ("hard debt"/amortized loans)  Hard Debt - Second Lender  Hard Debt - Second Lender  Hard Debt - Fourth Lender  TOTAL HARD DEBT SERVICE  CASH FLOW (NOI minus DEBT SERVICE)  REPLACEMENT RESERVE - RUNNING BALANCE  Replacement Reserve Starling Balance  Replacement Reserve Deposits	3.0%		138,128	89,322	89,091	90,489	91,912	93,361	95,294	96,796	98,326	99,884	101,469	103,556	105,200	106,874	108,578	110,312	112,565	114,363	116,193	118,056
Miscellaneous Operating and Maintenance Expenses  Sub-total Maintenance & Repair Expenses  Reserves/Ground Lease Base Rent/Bond Fees  Replacement Reserve Deposit  Other Required Reserve 1 Deposit  Other Required Reserve 1 Deposit  Other Required Reserve 1 Deposit  Sub-total Reserves/Ground Lease Base Rent/Bond Fee  TOTAL COMMERCIAL OPERATING EXPENSES  NET OPERATING INCOME (INCOME minus OP EXPENSES)  DEBT SERVICE/MUST PAY PAYMENTS ("hard debt"/amortized loans) Hard Debt - First Lender Hard Debt - Found Lender Hard Debt - Found Lender Hard Debt - Third Lender  TOTAL HARD DEBT SERVICE  CASH FLOW (NOI minus DEBT SERVICE)  REPLACEMENT RESERVE - RUNNING BALANCE  Replacement Reserve Starting Balance  Replacement Reserve Visiaring Balance  Replacement Reserve Withdrawsis (ideally tied to CNA)	3.0%		138,128	89,322	89,091	90,489	91,912	93,361	95,294	96,796	98,326	99,884	101,469	103,556	105,200	106,874	108,578	110,312	112,565	114,363	116,193	118,056
Miscellaneous Operating and Maintenance Expenses  Sub-total Maintenance & Repair Expenses  Reserves/Ground Lease Base Rent/Bond Fees  Replacement Reserve Deposit  Other Required Reserve 1 Deposit  Other Required Reserve 1 Deposit  Other Required Reserve 1 Deposit  Sub-total Reserves/Ground Lease Base Rent/Bond Fee  TOTAL COMMERCIAL OPERATING EXPENSES  NET OPERATING INCOME (INCOME minus OP EXPENSES)  DEBT SERVICE/MUST PAY PAYMENTS ("hard debt"/amortized loans) Hard Debt - First Lender Hard Debt - Found Lender Hard Debt - Found Lender Hard Debt - Third Lender  TOTAL HARD DEBT SERVICE  CASH FLOW (NOI minus DEBT SERVICE)  REPLACEMENT RESERVE - RUNNING BALANCE  Replacement Reserve Starting Balance  Replacement Reserve Visiaring Balance  Replacement Reserve Withdrawsis (ideally tied to CNA)	3.0%		138,128	89,322	89,091	90,489	91,912	93,361	95,294	96,796	98,326	99,884	101,469	103,556	105,200	106,874	108,578	110,312	112,565	114,363	116,193	118,056
Miscellaneous Operating and Maintenance Expenses  Sub-total Maintenance & Repair Expenses  Reserves/Ground Lease Base Rent/Bond Fees Replacement Reserve Deposit Operating Reserve Deposit Other Required Reserve 1 Deposit Other Required Reserve 1 Deposit Other Required Reserve 2 Deposit Sub-total Reserves/Ground Lease Base Rent/Bond Fee TOTAL COMMERCIAL OPERATING EXPENSES NET OPERATING INCOME (INCOME minus OP EXPENSES) DEBT SERVICE/MUST PAY PAY/MENTS ("hard debt"/amortized loans) Hard Debt - Second Lender Hard Debt - Second Lender Hard Debt - Fourth Lender TOTAL HARD DEBT SERVICE CASH FLOW (NOI minus DEBT SERVICE)  REPLACEMENT RESERVE - RUNNING BALANCE Replacement Reserve Deposits Replacement Reserve Deposits Replacement Reserve Uniforawals (ideally tied to CNA) Replacement Reserve Windrawals (ideally tied to CNA) Replacement Reserve Interest RR Running Balance OPERATING RESERVE - RUNNING BALANCE	3.0%		138,128	89,322	89,091	90,489	91,912	93,361	95,294	96,796	98,326	99,884	101,469	103,556	105,200	106,874	108,578	110,312	112,565	114,363	116,193	118,056
Miscellaneous Operating and Maintenance Expenses  Sub-total Maintenance & Repair Expenses  Reserves/Ground Lease Base Rent/Bond Fees  Replacement Reserve Deposit  Operating Reserve Deposit  Other Required Reserve 1 Deposit  Other Required Reserve 1 Deposit  Other Required Reserve 2 Deposit  Sub-total Reserves/Ground Lease Base Rent/Bond Fee  TOTAL COMMERCIAL OPERATING EXPENSES  NET OPERATING INCOME (INCOME MINUS OP EXPENSES)  DEBT SERVICE/MUST PAY PAYMENTS ("hard debt"/amortized loans)  Hard Debt - First Lender  Hard Debt - First Lender  Hard Debt - Found Lender  TOTAL HARD DEBT SERVICE  CASH FLOW (NOI minus DEBT SERVICE)  REPLACEMENT RESERVE - RUNNING BALANCE  Replacement Reserve Starting Balance  Replacement Reserve Withdrawals (ideally tied to CNA)  Replacement Reserve Starting Balance	3.0%		138,128	89,322	89,091	90,489	91,912	93,361	95,294	96,796	98,326	99,884	101,469	103,556	105,200	106,874	108,578	110,312	112,565	114,363	116,193	118,056
Miscellaneous Operating and Maintenance Expenses  Sub-total Maintenance & Repair Expenses  Reserves/Ground Lease Base Rent/Bond Fees Replacement Reserve Deposit Operating Reserve Deposit Other Required Reserve 1 Deposit Other Required Reserve 2 Deposit Sub-total Reserves/Ground Lease Base Rent/Bond Fee TOTAL COMMERCIAL OPERATING EXPENSES NET OPERATING INCOME (INCOME minus OP EXPENSES) DEBT SERVICE/MUST PAY PAYMENTS ("hard debt"/amortized loans) Hard Debt - Second Lender Hard Debt - Second Lender Hard Debt - Fourth Lender TOTAL HARD DEBT SERVICE CASH FLOW (NOI minus DEBT SERVICE)  REPLACEMENT RESERVE - RUNNING BALANCE Replacement Reserve Bigging Replacement Reserve Bigging Replacement Reserve Interest Replacement Reserve Interest RR Running Balance OPERATING RESERVE - RUNNING BALANCE	3.0%		138,128	89,322	89,091	90,489	91,912	93,361	95,294	96,796	98,326	99,884	101,469	103,556	105,200	106,874	108,578	110,312	112,565	114,363	116,193	118,056
Miscellaneous Operating and Maintenance Expenses  Sub-total Maintenance & Repair Expenses  Reserves/Ground Lease Base Rent/Bond Fees Replacement Reserve Deposit Operating Reserve Deposit Other Required Reserve 1 Deposit Other Required Reserve 2 Deposit Other Required Reserve 2 Deposit Sub-total Reserves/Ground Lease Base Rent/Bond Fee TOTAL COMMERCIAL OPERATING EXPENSES NET OPERATING INCOME (INCOME minus OP EXPENSES) DEBT SERVICE/MUST PAY PAYMENTS ("hard debt"/amortized loans) Hard Debt - Second Lender Hard Debt - Second Lender Hard Debt - Fourth Lender TOTAL HARD DEBT SERVICE CASH FLOW (NOI minus DEBT SERVICE)  REPLACEMENT RESERVE - RUNNING BALANCE Replacement Reserve Deposits Replacement Reserve Deposits Replacement Reserve Interest RR Running Balance OPERATING RESERVE - RUNNING BALANCE	3.0%		138,128	89,322	89,091	90,489	91,912	93,361	95,294	96,796	98,326	99,884	101,469	103,556	105,200	106,874	108,578	110,312	112,565	114,363	116,193	118,056
Miscellaneous Operating and Maintenance Expenses  Reserves/Ground Lease Base Rent/Bond Fees Replacement Reserve Deposit Operating Reserve Deposit Other Required Reserve 1 Deposit Other Required Reserve 1 Deposit Other Required Reserve 2 Deposit Other Required Reserve 2 Deposit Sub-total Reserves/Ground Lease Base Rent/Bond Fee TOTAL COMMERCIAL OPERATING EXPENSES  NET OPERATING INCOME (INCOME minus OP EXPENSES) DEBT SERVICE/MUST PAY PAYMENTS ("hard debt"/amortized loans) Hard Debt - First Lender Hard Debt - First Lender Hard Debt - Third Lender Hard Debt - Third Lender Hard Debt - Third Lender CASH FLOW (NOI minus DEBT SERVICE) Replacement Reserve Starting Balance Replacement Reserve Starting Balance Replacement Reserve Withdrawals (ideally tied to CNA) Replacement Reserve Withdrawals (ideally tied to CNA) Represerve Withdrawals (ideally tied to CNA) Represerve Starting Balance Operating Reserve Deposits Operating Reserve Deposits Operating Reserve Starting Balance Operating Reserve Deposits	3.0%		138,128	89,322	89,091	90,489	91,912	93,361	95,294	96,796	98,326	99,884	101,469	103,556	105,200	106,874	108,578	110,312	112,565	114,363	116,193	118,056
Miscellaneous Operating and Maintenance Expenses  Sub-total Maintenance & Repair Expenses  Reserves/Ground Lease Base Rent/Bond Fees Replacement Reserve Deposit Operating Reserve Deposit Other Required Reserve 1 Deposit Other Required Reserve 2 Deposit Other Required Reserve 2 Deposit Sub-total Reserves/Ground Lease Base Rent/Bond Fee TOTAL COMMERCIAL OPERATING EXPENSES NET OPERATING INCOME (INCOME minus OP EXPENSES) DEBT SERVICE/MUST PAY PAYMENTS ("hard debt"/amortized loans) Hard Debt - Second Lender Hard Debt - Second Lender Hard Debt - Fourth Lender TOTAL HARD DEBT SERVICE CASH FLOW (NOI minus DEBT SERVICE)  REPLACEMENT RESERVE - RUNNING BALANCE Replacement Reserve Deposits Replacement Reserve Deposits Replacement Reserve Interest  OPERATING RESERVE - RUNNING BALANCE OPER	3.0%		138,128	89,322	89,091	90,489	91,912	93,361	95,294	96,796	98,326	99,884	101,469	103,556	105,200	106,874	108,578	110,312	112,565	114,363	116,193	118,056
Miscellaneous Operating and Maintenance Expenses Sub-total Maintenance & Repair Expenses Reserves/Ground Lease Base Rent/Bond Fees Replacement Reserve Deposit Other Required Reserve 1 Deposit Other Required Reserve 2 Deposit Other Required Reserve 2 Deposit Sub-total Reserves/Ground Lease Base Rent/Bond Fee TOTAL COMMERCIAL OPERATING EXPENSES NET OPERATING INCOME (INCOME minus OP EXPENSES) DEBT SERVICE/MUST PAY PAYMENTS ("hard debt"/amortized loans) Hard Debt - Tital Lender Hard Debt - Tital Lender Hard Debt - Tital Lender Hard Debt - Touth Lender CASH FLOW (NOI minus DEBT SERVICE) REPLACEMENT RESERVE - RUNNING BALANCE Replacement Reserve Starting Balance Replacement Reserve Windrawals (deally Bed to CNA) Replacement Reserve Windrawals OPERATING RESERVE - RUNNING BALANCE	3.0%		138,128	89,322	89,091	90,489	91,912	93,361	95,294	96,796	98,326	99,884	101,469	103,556	105,200	106,874	108,578	110,312	112,565	114,363	116,193	118,056
Miscellaneous Operating and Maintenance Expenses Sub-total Maintenance & Repair Expenses Reserves/Ground Lease Base Rent/Bond Fees Replacement Reserve Deposit Operating Reserve Deposit Other Required Reserve 1 Deposit Other Required Reserve 2 Deposit Sub-total Reserves/Ground Lease Base Rent/Bond Fee TOTAL COMMERCIAL OPERATING EXPENSES NET OPERATING INCOME (INCOME minus OP EXPENSES) DEBT SERVICE/MUST PAY PAYMENTS ("hard debt"/amortized loans) Hard Debt - Second Lender Hard Debt - Test Lender Hard Debt - Fourth Lender TOTAL HARD DEBT SERVICE CASH FLOW (NOI minus DEBT SERVICE) REPLACEMENT RESERVE - RUNNING BALANCE Replacement Reserve Starting Balance Replacement Reserve Usposits Replacement Reserve Interest OPERATING RESERVE - RUNNING BALANCE Operating Reserve Starting Balance Operating Reserve Reserve Interest OPERATING RESERVE - RUNNING BALANCE Operating Reserve Reserve Interest OPERATING RESERVE - Starting Balance Operating Reserve - SUNNING BALANCE Other Reserve 1 Starting Balance OTHER REQUIRED RESERVE 1 - RUNNING BALANCE	3.0%		138,128	89,322	89,091	90,489	91,912	93,361	95,294	96,796	98,326	99,884	101,469	103,556	105,200	106,874	108,578	110,312	112,565	114,363	116,193	118,056
Miscellaneous Operating and Maintenance Expenses  Sub-total Maintenance & Repair Expenses  Reserves/Ground Lease Base Rent/Bond Fees Replacement Reserve Deposit Operating Reserve Deposit Other Required Reserve 1 Deposit Other Required Reserve 2 Deposit Sub-total Reserves/Ground Lease Base Rent/Bond Fee TOTAL COMMERCIAL OPERATING EXPENSES NET OPERATING INCOME (INCOME minus OP EXPENSES) DEBT SERVICE/MUST PAY PAYMENTS ("hard debt"/amortized loans) Hard Debt - Second Lender Hard Debt - Second Lender Hard Debt - Fourth Lender TOTAL HARD DEBT SERVICE CASH FLOW (NOI minus DEBT SERVICE)  REPLACEMENT RESERVE - RUNNING BALANCE Replacement Reserve Bigging Balance Replacement Reserve Interest Replacement Reserve Interest Replacement Reserve Interest OPERATING RESERVE - RUNNING BALANCE Operating Reserve Withdrawals Operating Reserve Veloposits Operating Reserve Villendrawals Operating Reserve Veloposits OPERATING RESERVE - RUNNING BALANCE OPERATING RESERVE - RUNNI	3.0%		138,128	89,322	89,091	90,489	91,912	93,361	95,294	96,796	98,326	99,884	101,469	103,556	105,200	106,874	108,578	110,312	112,565	114,363	116,193	118,056
Miscellaneous Operating and Maintenance Expenses Sub-total Maintenance & Repair Expenses Reserves/Ground Lease Base Rent/Bond Fees Replacement Reserve Deposit Operating Reserve Deposit Other Required Reserve 1 Deposit Other Required Reserve 2 Deposit Sub-total Reserves/Ground Lease Base Rent/Bond Fee TOTAL COMMERCIAL OPERATING EXPENSES NET OPERATING INCOME (INCOME minus OP EXPENSES) DEBT SERVICE/MUST PAY PAYMENTS ("hard debt"/amortized loans) Hard Debt - Title Lender Hard Debt - Second Lender Hard Debt - Fourth Lender TOTAL HARD DEBT SERVICE CASH FLOW (NOI minus DEBT SERVICE)  REPLACEMENT RESERVE - RUNNING BALANCE Replacement Reserve Deposits Replacement Reserve Bindrical Withdrawals OPERATING RESERVE - RUNNING BALANCE OPERATING RESERVE - SUNNING BALANCE OTHER SERVE - SUNNING BALANCE OTHER RESERVE - SUNNING BALANCE OTHER SUNDING SUNDING BALANCE	3.0%		138,128	89,322	89,091	90,489	91,912	93,361	95,294	96,796	98,326	99,884	101,469	103,556	105,200	106,874	108,578	110,312	112,565	114,363	116,193	118,056
Miscellaneous Operating and Maintenance Expenses  Sub-total Maintenance & Repair Expenses  Reserves/Ground Lease Base Rent/Bond Fees Replacement Reserve Deposit Operating Reserve Deposit Other Required Reserve 1 Deposit Other Required Reserve 2 Deposit Other Required Reserve 2 Deposit Sub-total Reserves/Ground Lease Base Rent/Bond Fee TOTAL COMMERCIAL OPERATING EXPENSES) NET OPERATING INCOME (INCOME minus OP EXPENSES) DEBT SERVICE/MUST PAY PAYMENTS ("hard debt"/amortized loans) Hard Debt - Second Lender Hard Debt - Second Lender Hard Debt - Fourth Lender TOTAL HARD DEBT SERVICE CASH FLOW (NOI minus DEBT SERVICE)  REPLACEMENT RESERVE - RUNNING BALANCE Replacement Reserve Deposits Replacement Reserve Deposits Replacement Reserve Interest Replacement Reserve Interest OPERATING RESERVE - RUNNING BALANCE Operating Reserve Withdrawals Operating Reserve Withdrawals Operating Reserve Withdrawals Operating Reserve Withdrawals OPERATING RESERVE - RUNNING BALANCE OTHER RESERVE 1 Starting Balance OPERATING RESERVE - RUNNING BALANCE OTHER RESERVE 1 Starting Balance OPERATING RESERVE 1 - RUNNING BALANCE OTHER RESERVE 1 Starting Balance OPERATING RESERVE 1 - RUNNING BALANCE OTHER RESERVE 1 Starting Balance	3.0%		138,128	89,322	89,091	90,489	91,912	93,361	95,294	96,796	98,326	99,884	101,469	103,556	105,200	106,874	108,578	110,312	112,565	114,363	116,193	118,056
Miscellaneous Operating and Maintenance Expenses  Sub-total Maintenance & Repair Expenses  Reserves/Ground Lease Base Rent/Bond Fees Replacement Reserve Deposit Operating Reserve Deposit Other Required Reserve 1 Deposit Other Required Reserve 2 Deposit Other Required Reserve 2 Deposit Sub-total Reserves/Ground Lease Base Rent/Bond Fee TOTAL COMMERCIAL OPERATING EXPENSES NET OPERATING INCOME (INCOME minus OP EXPENSES) DEBT SERVICE/MUST PAY PAYMENTS ("hard debt"/amortized loans) Hard Debt - Second Lender Hard Debt - Second Lender Hard Debt - Fourth Lender TOTAL HARD DEBT SERVICE ALT DEBT SERVICE/MUST PAY PAYMENTS ("hard debt"/amortized loans) Hard Debt - Fourth Lender TOTAL HARD DEBT SERVICE REPLACEMENT RESERVE - RUNNING BALANCE Replacement Reserve Boposits Replacement Reserve Deposits Replacement Reserve Interest Replacement Reserve Interest Replacement Reserve Interest OPERATING RESERVE - RUNNING BALANCE Operating Reserve Withdrawals Operating Reserve Withdrawals Operating Reserve Withdrawals Operating Reserve I Starting Balance OPERATING RESERVE - RUNNING BALANCE OTHER REQUIRED RESERVE 1 - RUNNING BALANCE OTHER Reserve 1 Starting Balance OTHER RESERVE 1 - RUNNING BALANCE	3.0%		138,128	89,322	89,091	90,489	91,912	93,361	95,294	96,796	98,326	99,884	101,469	103,556	105,200	106,874	108,578	110,312	112,565	114,363	116,193	118,056
Miscellaneous Operating and Maintenance Expenses  Sub-total Maintenance & Repair Expenses  Reserves/Ground Lease Base Rent/Bond Fees Replacement Reserve Deposit Operating Reserve Deposit Other Required Reserve 1 Deposit Other Required Reserve 2 Deposit Sub-total Reserves/Ground Lease Base Rent/Bond Fee TOTAL COMMERCIAL OPERATING EXPENSES NET OPERATING INCOME (INCOME minus OP EXPENSES) DEBT SERVICE/MUST PAY PAYMENTS ("hard debt"/amortized loans) Hard Debt - Second Lender Hard Debt - Second Lender Hard Debt - Fourth Lender  TOTAL HARD DEBT SERVICE CASH FLOW (NOI minus DEBT SERVICE)  REPLACEMENT RESERVE - RUNNING BALANCE Replacement Reserve Starting Balance Replacement Reserve Interest Replacement Reserve Interest OPERATING RESERVE - RUNNING BALANCE Operating Reserve Deposits Operating Reserve Deposits Operating Reserve Perser Interest OTHER REQUIRED RESERVE 1 - RUNNING BALANCE Other Reserve Vibratowals Operating Reserve Perser Interest OTHER REQUIRED RESERVE 1 - RUNNING BALANCE Other Reserve Interest OTHER RESERVE 1 - RUNNING BALANCE Other Reserve 1 Deposits Other Reserve 2 Starting Balance OTHER RESERVE 2 - RUNNING BALANCE Other Reserve 2 Starting Balance Other Reserve 2 Starting Balance	3.0%		138,128	89,322	89,091	90,489	91,912	93,361	95,294	96,796	98,326	99,884	101,469	103,556	105,200	106,874	108,578	110,312	112,565	114,363	116,193	118,056
Miscellaneous Operating and Maintenance Expenses  Reserves/Ground Lease Base Rent/Bond Fees Replacement Reserve Deposit Operating Reserve Deposit Other Required Reserve 1 Deposit Other Required Reserve 1 Deposit Other Required Reserve 2 Deposit Sub-total Reserves/Ground Lease Base Rent/Bond Fee TOTAL COMMERCIAL OPERATING EXPENSES NET OPERATING INCOME (INCOME minus OP EXPENSES) DEBT SERVICE/MUST PAY PAY/MENTS ("hard debt"/amortized loans) Hard Debt. Second Lender Hard Debt. Second Lender Hard Debt. Fourth Lender TOTAL HARD DEBT SERVICE REPLACEMENT TESERVE - RUNNING BALANCE Replacement Reserve Starting Balance Replacement Reserve Deposits Replacement Reserve Interest Replacement Reserve Deposits OPERATING RESERVE - RUNNING BALANCE OTHER RESERVE - RUNNING BALANCE	3.0%		138,128	89,322	89,091	90,489	91,912	93,361	95,294	96,796	98,326	99,884	101,469	103,556	105,200	106,874	108,578	110,312	112,565	114,363	116,193	118,056
Miscellaneous Operating and Maintenance Expenses Sub-total Maintenance & Repair Expenses Reserves/Ground Lease Base Rent/Bond Fees Replacement Reserve Deposit Operating Reserve Deposit Other Required Reserve 1 Deposit Other Required Reserve 1 Deposit Other Required Reserve 2 Deposit Sub-total Reserves/Ground Lease Base Rent/Bond Fee TOTAL COMMERCIAL OPERATING EXPENSES NET OPERATING INCOME (INCOME minus OP EXPENSES) DEBT SERVICE/MUST PAY PAYMENTS ("hard debt"/amortized loans) Hard Debt. Second Lender Hard Debt. Second Lender Hard Debt. Fourth Lender TOTAL HARD DEBT SERVICE CASH FLOW (NOI minus DEBT SERVICE) REPLACEMENT RESERVE - RUNNING BALANCE Replacement Reserve Sparing Balance Replacement Reserve Interest Replacement Reserve Interest RR Running Balance OPERATING RESERVE - RUNNING BALANCE Operating Reserve Deposits Operating Reserve Deposits Operating Reserve Hinterest OTHER REQUIRED RESERVE 1 - RUNNING BALANCE Other Reserve 1 Deposits Other Reserve 1 Hinterst Other Reserve 1 Deposits Other Reserve 1 Deposits Other Reserve 1 Deposits Other Reserve 2 Starting Balance OTHER RESERVE - 1 Deposits Other Reserve 1 Deposits Other Reserve 1 Deposits Other Reserve 2 Starting Balance OTHER RESERVE - 1 Deposits Other Reserve 2 Starting Balance OTHER RESERVE - 1 Deposits Other Reserve 2 Starting Balance OTHER RESERVE - 2 RUNNING BALANCE Other Reserve 2 Starting Balance OTHER RESERVE - 2 RUNNING BALANCE Other Reserve 2 Starting Balance OTHER RESERVE - 2 RUNNING BALANCE Other Reserve 2 Starting Balance OTHER RESERVE - 2 RUNNING BALANCE Other Reserve 2 Starting Balance OTHER RESERVE - 2 RUNNING BALANCE Other Reserve 2 Starting Balance OTHER RESERVE - 2 RUNNING BALANCE	3.0%		138,128	89,322	89,091	90,489	91,912	93,361	95,294	96,796	98,326	99,884	101,469	103,556	105,200	106,874	108,578	110,312	112,565	114,363	116,193	118,056
Miscellaneous Operating and Maintenance Expenses Sub-total Maintenance & Repair Expenses Reserves/Ground Lease Base Rent/Bond Fees Replacement Reserve Deposit Other Required Reserve 1 Deposit Other Required Reserve 1 Deposit Other Required Reserve 1 Deposit Sub-total Reserves/Ground Lease Base Rent/Bond Fee TOTAL COMMERCIAL OPERATING EXPENSES NET OPERATING INCOME (INCOME minus OP EXPENSES) DEBT SERVICE/MUST PAY PAYMENTS ("hard debt"/amortized loans) Hard Debt - Second Lender Hard Debt - Second Lender Hard Debt - Fourth Lender TOTAL HARD DEBT SERVICE REPLACEMENT RESERVE - RUNNING BALANCE Replacement Reserve Starting Balance Replacement Reserve Deposits Replacement Reserve Deposits Replacement Reserve Deposits Operating Reserve Poposits Operating Reserve Poposits Operating Reserve Poposits Operating Reserve Poposits Operating Reserve Interest OR Running Balance Operating Reserve Interest OR Running Balance OPERATING RESERVE 1 - RUNNING BALANCE Other Reserve 1 Starting Balance Other Reserve 1 Starting Balance Other Reserve 1 Interest Other Reserve 1 Starting Balance Other Reserve 1 Starting Balance Other Reserve 2 Starting Balance Other Reserve 2 Deposits Other Reserve 2 Deposits Other Reserve 1 Starting Balance Other Reserve 2 Deposits	3.0%		138,128	89,322	89,091	90,489	91,912	93,361	95,294	96,796	98,326	99,884	101,469	103,556	105,200	106,874	108,578	110,312	112,565	114,363	116,193	118,056

Throughline Apartments

Application Date: 1/24/2022 Total # Units: 88 First Year of Operations (provide data assuming that Year 1 is a full year, i.e. 12 months of operations): 2023		Project Name: Project Address: Project Sponsor:	Throughline Apartments _ Ave. Chinatown Community Development Center
INCOME	Total		Correct errors noted in Col N! Comments
Residential - Tenant Rents Residential - Tenant Assistance Payments (Non-LOSP)		Links from 'Existing Proj - Rent Links from 'Existing Proj - Rent	
Commercial Space Residential Parking	163,428 0	from 'Commercial Op. Budget'	Worksheet; Commercial to Residential allocation: 100%
Miscellaneous Rent Income Supportive Services Income	640	Links from 'Utilities & Other Inc	
Interest Income - Project Operations		Links from 'Utilities & Other Inc Links from 'Utilities & Other Inc	
Laundry and Vending Tenant Charges	0	Links from 'Utilities & Other Inc	ome' Worksheet
Miscellaneous Residential Income Other Commercial Income	0 14,832		ome' Worksheet Worksheet; Commercial to Residential allocation: 100%
Withdrawal from Capitalized Reserve (deposit to operating account)  Gross Potential Income	1,375,264		
Vacancy Loss - Residential - Tenant Rents Vacancy Loss - Residential - Tenant Assistance Payments		Vacancy loss is 5% of Tenant I Vacancy loss is 5% of Tenant I	
Vacancy Loss - Commercial EFFECTIVE GROSS INCOME			Worksheet; Commercial to Residential allocation: 100%
OPERATING EXPENSES Management			
Management Fee Asset Management Fee	72,405	1st Year to be set according to	HUD schedule.
Sub-total Management Expenses Salaries/Benefits	72,405	PUPA:	823
Office Salaries	42,715		
Manager's Salary Health Insurance and Other Benefits	61,250 44,721		
Other Salaries/Benefits Administrative Rent-Free Unit	3,914		
Sub-total Salaries/Benefits Administration	152,600	PUPA:	1,734
Advertising and Marketing Office Expenses	3,000 29,626	Office cumplies Other Renting	ay Computer canings Talanhona caning
Office Rent		Office supplies, Other Kertung	ex, Computer services, Telephone service
Legal Expense - Property Audit Expense	3,000 23,570		
Bookkeeping/Accounting Services Bad Debts	10,032 8,393		
Miscellaneous  Sub-total Administration Expenses	6,377 83,998	PUPA:	955
Utilities		FUPA:	
Electricity Water	35,166 27,523		
Gas Sewer	15,749 37,850		
Sub-total Utilities Taxes and Licenses	116,288	PUPA:	1,321
Real Estate Taxes	6,778		
Payroll Taxes Miscellaneous Taxes, Licenses and Permits	12,926 10,149	Misc Taxes, Licenses, Permits	& Insurance; PASS Fee
Sub-total Taxes and Licenses	29,853	PUPA:	
Insurance Property and Liability Insurance	87,012		
Fidelity Bond Insurance Worker's Compensation			
Director's & Officers' Liability Insurance  Sub-total Insurance	87,012	PUPA:	989
Maintenance & Repair Payroll	65,000		
Supplies			
Contracts Garbage and Trash Removal	101,892 38,498	Janitor, Janitor Supplies, Elev I	Maint, Extermin, Deco, Repairs
Security Payroll/Contract HVAC Repairs and Maintenance			
Vehicle and Maintenance Equipment Operation and Repairs Miscellaneous Operating and Maintenance Expenses			
Sub-total Maintenance & Repair Expenses	205,390	PUPA:	2,334
Supportive Services	38,000	Tenant Services & Activities	W. I. I. I. O. I.
Commercial Expenses	7,446	from 'Commercial Op. Budget'	Worksheet; Commercial to Residential allocation: 100%
Commercial Expenses  TOTAL OPERATING EXPENSES	38,000 7,446 <b>792,992</b>	Tenant Services & Activities from 'Commercial Op. Budget' '	
Commercial Expenses	7,446 <b>792,992</b>	from 'Commercial Op. Budget' PUPA:	
Commercial Expenses  TOTAL OPERATING EXPENSES  Reserves/Ground Lease Base Rent/Bond Fees Ground Lease Base Rent Bond Monitoring Fee	7,446 <b>792,992</b> 0	from 'Commercial Op. Budget' PUPA:	9,011
Commercial Expenses  TOTAL OPERATING EXPENSES  Reserves/Ground Lease Base Rent/Bond Fees Ground Lease Base Rent Bond Monitoring Fee Replacement Reserve Deposit Operating Reserve Deposit	7,446 <b>792,992</b>	from 'Commercial Op. Budget' PUPA:	9,011
Commercial Expenses  TOTAL OPERATING EXPENSES  Reserves/Ground Lease Base Rent/Bond Fees Ground Lease Base Rent Bond Monitoring Fee Replacement Reserve Deposit Operating Reserve Deposit Other Required Reserve 1 Deposit Other Required Reserve 1 Deposit	7,446 <b>792,992</b> 0 52,800	from 'Commercial Op. Budget'  PUPA: lease with SFHA paid w/	9,011  See line 118
Commercial Expenses  TOTAL OPERATING EXPENSES  Reserves/Ground Lease Base Rent/Bond Fees Ground Lease Base Rent Bond Monitoring Fee Replacement Reserve Deposit Operating Reserve Deposit Other Required Reserve 1 Deposit	7,446 792,992 0 52,800	from 'Commercial Op. Budget'  PUPA: lease with SFHA paid w/	9,011    See line 118    Worksheet; Commercial to Residential allocation: 100%   Min DSCR: 1.00
Commercial Expenses  TOTAL OPERATING EXPENSES  Reserves/Ground Lease Base Rent/Bond Fees Ground Lease Base Rent Bond Monitoring Fee Replacement Reserve Deposit Operating Reserve Deposit Other Required Reserve 1 Deposit Other Required Reserve 1 Deposit Required Reserve 2 Deposit Required Reserve 2 Deposit Required Reserve 2 Deposit Sub-total Reserves/Ground Lease Base Rent/Bond Fees  TOTAL OPERATING EXPENSES (w/ Reserves/GL Base Rent/ Bond	7,446 792,992 0 52,800	from 'Commercial Op. Budget'  PUPA: lease with SFHA paid w  from 'Commercial Op. Budget'  PUPA: 600	9,011
Commercial Expenses  TOTAL OPERATING EXPENSES  Reserves/Ground Lease Base Rent/Bond Fees Ground Lease Base Rent Bond Monitoring Fee Replacement Reserve Deposit Operating Reserve Deposit Other Required Reserve 1 Deposit Other Required Reserve 1 Deposit Required Reserve 2 Deposit Required Reserve 2 Deposit Sub-total Reserves/Ground Lease Base Rent/Bond Fees  TOTAL OPERATING EXPENSES (w/ Reserves/GL Base Rent/ Bond Fees)	7,446 792,992 0 52,800 0 52,800 845,792	from 'Commercial Op. Budget'  PUPA: lease with SFHA paid w  from 'Commercial Op. Budget'  PUPA: 600  PUPA: 9,611	9,011    See line 118
Commercial Expenses  TOTAL OPERATING EXPENSES  Reserves/Ground Lease Base Rent/Bond Fees Ground Lease Base Rent Bond Monitoring Fee Replacement Reserve Deposit Operating Reserve Deposit Other Required Reserve 1 Deposit Other Required Reserve 1 Deposit Other Required Reserve 2 Deposit Required Reserve 2 Deposit Sub-total Reserves/Ground Lease Base Rent/Bond Fees  TOTAL OPERATING EXPENSES (w/ Reserves/GL Base Rent/ Bond Fees)  NET OPERATING INCOME (INCOME minus OP EXPENSES)	7,446 792,992 0 52,800 0 52,800 845,792	from 'Commercial Op. Budget'  PUPA: lease with SFHA paid w  from 'Commercial Op. Budget'  PUPA: 600	9,011  See line 118  Worksheet; Commercial to Residential allocation: 100%  Min DSCR: 1.00  Mortgage Rate: 5.00%  Term (Years): 30
Commercial Expenses  TOTAL OPERATING EXPENSES  Reserves/Ground Lease Base Rent/Bond Fees Ground Lease Base Rent Bond Monitoring Fee Replacement Reserve Deposit Operating Reserve Deposit Other Required Reserve 1 Deposit Other Required Reserve 1 Deposit Other Required Reserve 2 Deposit Required Reserve Deposit Other Required Reserve 2 Deposit Sub-total Reserves/Ground Lease Base Rent/Bond Fees  TOTAL OPERATING EXPENSES (w/ Reserves/GL Base Rent/ Bond Fees) NET OPERATING INCOME (INCOME minus OP EXPENSES)  DEBT SERVICE/MUST PAY PAYMENTS (*hard debt*/amortized loans) Hard Debt - First Lender	7,446 792,992 0 52,800 52,800 845,792 437,043	from 'Commercial Op. Budget'  PUPA: lease with SFHA paid w  from 'Commercial Op. Budget'  PUPA: 600  PUPA: 9,611	9,011    See line 118
Commercial Expenses  TOTAL OPERATING EXPENSES  Reserves/Ground Lease Base Rent/Bond Fees Ground Lease Base Rent Bond Menitoring Fee Replacement Reserve Deposit Operating Reserve Deposit Other Required Reserve 1 Deposit Other Required Reserve 1 Deposit Required Reserve 2 Deposit Required Reserve 3 Deposit Required Reserve 3 Deposit Required Reserve 3 Deposit Required Reserve 3 Deposit Required Reserve 4 Deposit Reserves/Ground Lease Base Rent/Bond Fees  TOTAL OPERATING EXPENSES (w/ Reserves/Gl. Base Rent/ Bond Fees)  NET OPERATING INCOME (INCOME minus OP EXPENSES)  DEBT SERVICE/MUST PAY PAYMENTS ("hard debt"/amortized loans)	7,446 792,992 0 52,800 52,800 845,792 437,043	from 'Commercial Op. Budget'  PUPA: lease with SFHA paid w  from 'Commercial Op. Budget'  PUPA: 600  PUPA: 4,966	9,011    Worksheet: Commercial to Residential allocation: 100%   Min DSCR
Commercial Expenses  TOTAL OPERATING EXPENSES  Reserves/Ground Lease Base Rent/Bond Fees Ground Lease Base Rent Bond Monitoring Fee Replacement Reserve Deposit Operating Reserve Deposit Other Required Reserve 1 Deposit Other Required Reserve 1 Deposit Other Required Reserve 2 Deposit Required Reserve Beposit Required Reserve Beposit Required Reserve Beposit Sub-total Reserves/Ground Lease Base Rent/Bond Fees  TOTAL OPERATING EXPENSES (w/ Reserves/GL Base Rent/ Bond Fees)  NET OPERATING INCOME (INCOME minus OP EXPENSES)  DEBT SERVICE/MUST PAY PAYMENTS ("hard debt"/amortized loans). Hard Debt. Third Lender (Other HCD Program, or other 3rd Lender) Hard Debt. Third Lender (Other HCD Program, or other 3rd Lender) Hard Debt. Third Lender (Other HCD Program, or other 3rd Lender)	7,446 792,992 0 52,800 52,800 845,792 437,043 322,454 0 0 0	from 'Commercial Op. Budget'  PUPA: lease with SFHA paid w  from 'Commercial Op. Budget'  PUPA: 600  PUPA: 9,611  PUPA: 4,966  MOHCD PASS Loan	9,011  See line 118  Worksheet; Commercial to Residential allocation: 100% Min DSCR: 1.08 Mortgage Rate: 5.00% Term (Years): 30 Supportable 1st Mortgage Ami: 40,0957 Supportable 1st Mortgage Ami: 56,224,243 Proposed 1st Mortgage Ami: 96,234,243 Proposed 1st Mortgage Ami: 96,031,555  Provide additional comments here, if needed. Provide additional comments here, if needed. Provide additional comments here, if needed.
Commercial Expenses  TOTAL OPERATING EXPENSES  Reserves/Ground Lease Base Rent/Bond Fees Ground Lease Base Rent Bond Monitoring Fee Replacement Reserve Deposit Other Required Reserve 1 Deposit Other Required Reserve 1 Deposit Other Required Reserve 1 Deposit Other Required Reserve 2 Deposit Other Required Reserve 2 Deposit Sub-total Reserves/Ground Lease Base Rent/Bond Fees  TOTAL OPERATING EXPENSES (w/ Reserves/GL Base Rent/ Bond Fees) NET OPERATING INCOME (INCOME minus OP EXPENSES)  DEBT SERVICE/MUST PAY PAYMENTS ("hard debt"/amortized loans) Hard Debt - Second Lender (HCD Program 0.42% pymt, or other 2nd Len Hard Debt - Second Lender (HCD Program, or other 3rd Lender) Hard Debt - Fourth Lender Commercial Hard Debt Service  TOTAL HARD DEBT SERVICE  TOTAL HARD DEBT SERVICE	7,446 792,992 0 52,800 52,800 845,792 437,043 0 0 0 322,454	from 'Commercial Op. Budget'  PUPA: lease with SFHA paid w  from 'Commercial Op. Budget'  PUPA: 600  PUPA: 9,611  PUPA: 4,966  MOHCD PASS Loan	9,011  See line 118  Worksheet; Commercial to Residential allocation: 100% Min DSCR. Mortgage Ratie: 5.00% Term (Years): 30 Supportable 1st Mortgage Amt: 40.987 Supportable 1st Mortgage Amt: \$8.224.243 Proposed 1st Mortgage Amt: \$8.224.243 Provide additional comments here, if needed.
Commercial Expenses  TOTAL OPERATING EXPENSES  Reserves/Ground Lease Base Rent/Bond Fees Ground Lease Base Rent Bond Monitoring Fee Replacement Reserve Deposit Operating Reserve Deposit Other Required Reserve 1 Deposit Other Required Reserve 1 Deposit Other Required Reserve 2 Deposit Other Required Reserve 2 Deposit Required Reserve 2 Deposit Sub-total Reserves/Ground Lease Base Rent/Bond Fees  TOTAL OPERATING EXPENSES (w/ Reserves/GL Base Rent/ Bond Fees)  NET OPERATING INCOME (INCOME minus OP EXPENSES) DEBT SERVICEMUST PAY PAYMENTS ("hard debt"/amortized loans) Hard Debt - First Lender Hard Debt - Forcond Lender (HCD Program 0.42% pymt, or other 2nd Len Hard Debt - Third Lender (Other HCD Program, or other 3rd Lender) Hard Debt - Tomut Lender Commercial Hard Debt Service  TOTAL HARD DEBT SERVICE  CASH FLOW (NOI minus DEBT SERVICE)	7,446 792,992 0 52,800 0 52,800 845,792 437,043 0 0 0 322,454 114,589	from 'Commercial Op. Budget'  PUPA: lease with SFHA paid w/  from 'Commercial Op. Budget'  PUPA: 600  PUPA: 4,966  MOHCD PASS Loan  from 'Commercial Op. Budget'	9,011  See line 118  Worksheet; Commercial to Residential allocation: 100% Min DSCR. Mortgage Ratie: 5.00% Term (Years): 30 Supportable 1st Mortgage Amt: 40.987 Supportable 1st Mortgage Amt: \$8.224.243 Proposed 1st Mortgage Amt: \$8.224.243 Provide additional comments here, if needed.
Commercial Expenses  TOTAL OPERATING EXPENSES  Reserves/Ground Lease Base Rent/Bond Fees Ground Lease Base Rent Bond Monitoring Fee Replacement Reserve Deposit Operating Reserve Deposit Other Required Reserve 1 Deposit Other Required Reserve 1 Deposit Other Required Reserve 2 Deposit Other Required Reserve 2 Deposit Required Reserve 2 Deposit Sub-total Reserves/Ground Lease Base Rent/Bond Fees  TOTAL OPERATING EXPENSES (w/ Reserves/GL Base Rent/ Bond Fees) NET OPERATING INCOME (INCOME minus OP EXPENSES) DEBT SERVICE/MUST PAY PAYMENTS ("hard debt"/amortized loans) Hard Debt - First Lender Hard Debt - Second Lender (HCD Program 0.42% pymt, or other 2nd Lentard Debt - Third Lender (Other HCD Program, or other 3rd Lender) Hard Debt - Third Lender (Other HCD Program, or other 3rd Lender) Hard Debt - Third Lender (Other HCD Program, or other 3rd Lender) Hard Debt - Third Lender (Other HCD Program, or other 3rd Lender) Hard Debt - Third Lender (Other HCD Program, or other 3rd Lender) Hard Debt - Third Lender (Debt - Third Lender) Hard Debt - Third Lender (Debt Service  TOTAL HARD DEBT SERVICE  USES OF CASH FLOW BELOW (This row also shows DSCR.) USES THAT PRECEDE MONDED DEST SERVICE IN WATERFALL	7,446 792,992 0 52,800 0 52,800 845,792 437,043 0 0 0 322,454 114,589 1.36	from 'Commercial Op. Budget'  PUPA: lease with SFHA paid w/  from 'Commercial Op. Budget'  PUPA: 600  PUPA: 4,966  MOHCD PASS Loan  from 'Commercial Op. Budget'	9,011  See line 118  Worksheet; Commercial to Residential allocation: 100% Min DSCR. Mortgage Ratie: 5.00% Term (Years): 30 Supportable 1st Mortgage Amt: 40.987 Supportable 1st Mortgage Amt: \$8.224.243 Proposed 1st Mortgage Amt: \$8.224.243 Provide additional comments here, if needed.
Commercial Expenses  TOTAL OPERATING EXPENSES  Reserves/Ground Lease Base Rent/Bond Fees Ground Lease Base Rent Bond Monitoring Fee Replacement Reserve Deposit Operating Reserve Deposit Other Required Reserve 1 Deposit Other Required Reserve 1 Deposit Other Required Reserve 1 Deposit Other Required Reserve 2 Deposit Required Reserve Peposit, Commercial Sub-total Reserves/Ground Lease Base Rent/Bond Fees  TOTAL OPERATING EXPENSES (w/ Reserves/GL Base Rent/ Bond Fees) NET OPERATING INCOME (INCOME minus OP EXPENSES)  DEBT SERVICE/MUST PAY PAYMENTS ("hard debt"/amortized loans) Hard Debt. First Lender Hard Debt. Second Lender (HCD Program, or other 2nd Lender) Hard Debt. Third Lender (Other HCD Program, or other 3rd Lender) Hard Debt. Fourth Lender Commercial Hard Debt Service  TOTAL HARD DEBT SERVICE USES OF CASH FLOW (NOI minus DEBT SERVICE) USES OF CASH FLOW BELOW (This row also shows DSCR.) USES THAT PRECEDE MOHCD DEBT SERVICE IN WATERFALL  "Below-the-line" Asset Mgr fee (uncommon in new projects, see policy) Partnership Management Fee (see policy for firmit)  Partnership Management Fee (see policy for firmit)	7,446 792,992 0 52,800 0 52,800 845,792 437,043 0 0 0 322,454 114,589	from 'Commercial Op. Budget'  PUPA: lease with SFHA paid w/  from 'Commercial Op. Budget'  PUPA: 600  PUPA: 4,966  MOHCD PASS Loan  from 'Commercial Op. Budget'	9,011  See line 118  Worksheet; Commercial to Residential allocation: 100% Min DSCR. Mortgage Ratie: 5.00% Term (Years): 30 Supportable 1st Mortgage Amt: 40.987 Supportable 1st Mortgage Amt: \$8.224.243 Proposed 1st Mortgage Amt: \$8.224.243 Provide additional comments here, if needed.
Commercial Expenses  TOTAL OPERATING EXPENSES  Reserves/Ground Lease Base Rent/Bond Fees  Ground Lease Base Rent  Bond Monitoring Fee Replacement Reserve Deposit Other Required Reserve 1 Deposit Other Required Reserve 2 Deposit Required Reserve begooit Sub-total Reserves/Ground Lease Base Rent/Bond Fees  TOTAL OPERATING EXPENSES (w/ Reserves/GL Base Rent/ Bond Fees)  NET OPERATING INCOME (INCOME minus OP EXPENSES)  DEBT SERVICEMUST PAY PAYMENTS ("hard debt"/amortized loans) Hard Debt. First Lender Hard Debt. First Lender Hard Debt. Fourth Lender Commercial Hard Debt Service  TOTAL HARD DEBT SERVICE  USES OF CASH FLOW BELDW (This row also shows DSCR.) USES THAT PRECEDE MOHCD DEBT SERVICE IN WATERFALL  TEGON-WHITE THE TERMON THE	7,446 792,992 0 52,800 52,800 845,792 437,043 0 0 0 322,454 114,589 1,168	from 'Commercial Op. Budget'  PUPA: lease with SFHA paid w/  from 'Commercial Op. Budget'  PUPA: 600  PUPA: 4,966  MOHCD PASS Loan  from 'Commercial Op. Budget'  PUPA:	9,011  See line 118  Worksheet; Commercial to Residential allocation: 100% Min DSCR. Mortgage Ratie: 5.00% Term (Years): 30 Supportable 1st Mortgage Amt: 40.987 Supportable 1st Mortgage Amt: \$8.224.243 Proposed 1st Mortgage Amt: \$8.224.243 Provide additional comments here, if needed.
Commercial Expenses  TOTAL OPERATING EXPENSES  Reserves/Ground Lease Base Rent/Bond Fees  Ground Lease Base Rent  Bond Monitoring Fee  Replacement Reserve Deposit  Other Required Reserve 1 Deposit  Other Required Reserve 1 Deposit  Other Required Reserve 1 Deposit  Other Required Reserve 2 Deposit  Other Required Reserve 2 Deposit  Sub-total Reserves/Ground Lease Base Rent/Bond Fees  TOTAL OPERATING EXPENSES (w/ Reserves/Gl. Base Rent/ Bond Fees)  NET OPERATING INCOME (INCOME minus OP EXPENSES)  DEBT SERVICEMUST PAY PAYMENTS ("hard debt'amortized loans) Hard Debt. First Lender Hard Debt. First Lender Hard Debt. Fourth Lender (Debrecht Program 0.42% pymt, or other 2nd Lender Other Hold Dept. Fourth Lender Commercial Hard Debt Service  CASH FLOW (NOI minus DEBT SERVICE)  USES OF CASH FLOW BELOW (This row also shows DSCR.)  USES THAT PRECEDE MOHCD DEBT SERVICE IN WATERFALL Fellow-the-line's Asset Mgf Fee (no common projects, see policy) Partnership Management Fee (see policy for limits) Other Payments	7,446 792,992 0 52,800 52,800 845,792 437,043 0 0 0 322,454 114,589 1,168	from 'Commercial Op. Budget'  PUPA: lease with SFHA paid w/  from 'Commercial Op. Budget'  PUPA: 600  PUPA: 4,966  MOHCD PASS Loan  from 'Commercial Op. Budget'  PUPA:	9,011  See line 118  Worksheet; Commercial to Residential allocation: 100% Min DSCR: 1.00 Mortgage Rate: 5.00% Term (Years): 30 Supportable 1st Mortgage Amt: 400,957 Supportable 1st Mortgage Amt: 88,031,555 Provide additional comments here, if needed. Worksheet; Commercial to Residential allocation: 100% 3,664
Commercial Expenses  TOTAL OPERATING EXPENSES  Reserves/Ground Lease Base Rent/Bond Fees Ground Lease Base Rent Bond Monitoring Fee Replacement Reserve Deposit Operating Reserve Deposit Other Required Reserve 1 Deposit Other Required Reserve 1 Deposit Other Required Reserve 1 Deposit Other Required Reserve 2 Deposit Required Reserve Poposit, Commercial Sub-total Reserves/Ground Lease Base Rent/Bond Fees  TOTAL OPERATING EXPENSES (w/ Reserves/GL Base Rent/ Bond Fees) NET OPERATING INCOME (INCOME minus OP EXPENSES)  DEBT SERVICE/MUST PAY PAYMENTS (hard debt'/amortized loans) Hard Debt - First Lender Hard Debt - First Lender Hard Debt - Fourth Lender Commercial Hard Debt Service  TOTAL HARD DEBT SERVICE  USES OF CASH FLOW BELOW (This row also shows DSCR) USES OF CASH FLOW BELOW (This row also shows DSCR) USES THAT PRECEDE MOHOL DEBT SERVICE NATERFALL  Televine-line* Asset Mgf Fee (uncommon in new projects, see policy) Partnership Mare Service Fee (aka "L.P Asset Mgf Fee") (see policy for limits) Investor Service Fee (aka "L.P Asset Mgf Fee") (see policy for limits)	7,446 792,992 0 52,800 52,800 845,792 437,043 0 0 0 322,454 114,589 1,168	from 'Commercial Op. Budget'  PUPA: lease with SFHA paid w/  from 'Commercial Op. Budget'  PUPA: 600  PUPA: 4,966  MOHCD PASS Loan  from 'Commercial Op. Budget'  PUPA:	9,011  See line 118  Worksheet; Commercial to Residential allocation: 100% Min DSCR. 1.00 Mortgage Rate: 5.00% Term (Years): 30 Supportable 1st Mortgage Amt: 400,957 Supportable 1st Mortgage Amt: 58,021,525 Provide additional comments here, if needed. Provide additional comments here, if needed. Provide additional comments here, if needed. Worksheet; Commercial to Residential allocation: 100% 3,664  mresidual cash (1.4% of effective gross income) Provide additional comments here, if needed.
Commercial Expenses  TOTAL OPERATING EXPENSES  Reserves/Ground Lease Base Rent/Bond Fees Ground Lease Base Rent Bond Monitoring Fee Replacement Reserve Deposit Other Required Reserve 1 Deposit Other Required Reserve 2 Deposit Sub-total Reserves/Ground Lease Base Rent/Bond Fees  TOTAL OPERATING EXPENSES (w/ Reserves/GL Base Rent/ Bond Fees) NET OPERATING INCOME (INCOME minus OP EXPENSES)  DEBT SERVICE/MUST PAY PAYMENTS (hard debt'/amortized loans) Hard Debt - First Lender Hard Debt - Fourth Lender Commercial Hard Debt Service  TOTAL HARD DEBT SERVICE  USES OF CASH FLOW BELOW (This row also shows DSCR.) USES OF CASH FLOW BELOW (This row also shows DSCR.) USES THAT PRECEDE MOHCD DEBT SERVICE IN WATERFALL  Televine-line* Asset Mgif Ee (uncommon in mey projects, see policy) Partnership March Service Policy for Iminus Non-amortizing Loan Prmt - Lender 1 (select Lender in comments field) Non-amortizing Loan Prmt - Lender 1 (select Lender in comments field) Non-amortizing Loan Prmt - Lender 1 (select Lender in comments field)	7,446 792,992 0 52,800 52,800 845,792 437,043 0 0 0 322,454 114,589 1,168	from 'Commercial Op. Budget'  PUPA:  lease with SFHA paid w  from 'Commercial Op. Budget'  PUPA: 9,611  PUPA: 4,966  MOHCD PASS Loan  from 'Commercial Op. Budget'  PUPA:  SFHA Air Rights lease paid fro	9,011  See line 118  Worksheet; Commercial to Residential allocation: 100%  Min DSCR: 1.00 Mortgage Rate: 5.00%  Supportable 1st Mortgage Pmt: \$6,224.243 Proposed 1st Mortgage Pmt: \$8,224.243 Proposed 1st Mortgage Pmt: \$8,234.243 Provide additional comments here, if needed. Provide additional comments here, if needed. Provide additional comments here, if needed. Worksheet; Commercial to Residential allocation: 100% 3,664
Commercial Expenses  TOTAL OPERATING EXPENSES  Reserves/Ground Lease Base Rent/Bond Fees  Ground Lease Base Rent  Bond Monitoring Fee  Replacement Reserve Deposit  Other Required Reserve 1 Deposit  Other Required Reserve 2 Deposit  Sub-total Reserves/Ground Lease Base Rent/Bond Fees  TOTAL OPERATING EXPENSES (w/ Reserves/GL Base Rent/ Bond Fees)  NET OPERATING EXPENSES (w/ Reserves/GL Base Rent/ Bond Fees)  DEBT SERVICE/MUST PAY PAYMENTS (**) That debt'/amortized loans)  Hard Debt. First Lender  Hard Debt. First Lender  Hard Debt. First Lender  Hard Debt. Second Lender (HCD Program 0.42% pymt, or other 2nd Len Hard Debt. Fourth Lender  Commercial Hard Debt Service  TOTAL HARD DEBT SERVICE  USES OF CASH FLOW BELDOW (This row also shows DSCR.)  USE	7,446 792,992 0 52,800 0 52,800 845,792 437,043 0 0 0 322,454 114,589 1,389 22,670	from 'Commercial Op. Budget'  PUPA:  lease with SFHA paid w  from 'Commercial Op. Budget'  PUPA: 9,611  PUPA: 4,966  MOHCD PASS Loan  from 'Commercial Op. Budget'  PUPA:  SFHA Air Rights lease paid from 'Commercial Op. Budget'  PUPA:	9,011  See line 118  Worksheet; Commercial to Residential allocation: 100%  Min DSCR: 1.00 Mortgage Rate: 5.00%  Supportable 1st Mortgage Pmt: \$6,224.243 Proposed 1st Mortgage Pmt: \$8,224.243 Proposed 1st Mortgage Pmt: \$8,234.243 Provide additional comments here, if needed. Provide additional comments here, if needed. Provide additional comments here, if needed. Worksheet; Commercial to Residential allocation: 100% 3,664
Commercial Expenses  TOTAL OPERATING EXPENSES  Reserves/Ground Lease Base Rent/Bond Fees  Ground Lease Base Rent  Bond Monitoring Fee  Replacement Reserve Deposit  Other Required Reserve 1 Deposit  Other Required Reserve 2 Deposit  Required Reserve begooit  Required Reserve Begooit  Sub-total Reserves/Ground Lease Base Rent/Bond Fees  TOTAL OPERATING EXPENSES (w/ Reserves/GL Base Rent/ Bond Fees)  NET OPERATING INCOME (INCOME minus OP EXPENSES)  DEBT SERVICEMUST PAY PAYMENTS ("hard debt'/amortized loans) Hard Debt. First Lender Hard Debt. First Lender Hard Debt. Flourth Lender (Debrey Rent) Hard Debt. Fourth Lender (Comercial Hard Debt. Fourth Lender  Commercial Hard Debt Service  USES OF CASH FLOW (NOI minus DEBT SERVICE)  USES OF CASH FLOW BELOW (This row also shows DSCR.)  USES THAT PRECEDE MOHCD DEBT SERVICE IN WATERFALL Fellow-the-line's Asset Mgf Fee (Incommon in June Projects, see policy) Partnership Management Fee (see policy for limits) Other Payments Non-amortizing Loan Pmnt - Lender 1 (select lender in comments field) Non-amortizing Loan Pmnt - Lender 1 (select lender in comments field) Non-amortizing Loan Pmnt - Lender 1 (select lender in comments field) Non-amortizing Loan Pmnt - Lender 1 (select lender in comments field) Deferred Developer Fee (Ealter Lender 1 (select lender in comments field) Deferred Developer Fee (Ealter Lender 1 (select lender in comments field) PRESIDUAL RECEIPTS (CASH FLOW minus PAYMENTS PRECEDING MOHCD)  Residual Receipts Calculation	7,446 792,992 0 52,800 52,800 845,792 437,043 322,454 0 0 322,454 114,589 1,566 22,670 15,750	from 'Commercial Op. Budget'  PUPA: lease with SFHA paid w/  from 'Commercial Op. Budget'  PUPA: 4,966  MOHCD PASS Loan  MOHCD PASS Loan  SFHA Air Rights lease paid fro  Def. Develop. Fee split: 0%  PUPA:	9,011  See line 118  Worksheet: Commercial to Residential allocation: 100%  Min DSCR: 1.09  Mortgage Rate: 5.00%  Term (Years): 30  Supportable 1st Mortgage Amt: 400,957  Supportable 1st Mortgage Amt: \$8,031,555  Provide additional comments here, if needed.  Provide additional comments here, if needed.  Provide additional comments here, if needed.  Worksheet; Commercial to Residential allocation: 100%  3,664  mresidual cash (1.4% of effective gross income)  Provide additional comments here, if needed.  Provide additional comments here, if needed.
Commercial Expenses  TOTAL OPERATING EXPENSES  Reserves/Ground Lease Base Rent/Bond Fees  Ground Lease Base Rent  Bond Monitoring Fee  Replacement Reserve Deposit  Other Required Reserve 1 Deposit  Other Required Reserve 2 Deposit  Required Reserve begooit  Sub-total Reserves/Ground Lease Base Rent/Bond Fees  TOTAL OPERATING EXPENSES (w/ Reserves/GL Base Rent/ Bond Fees)  NET OPERATING INCOME (INCOME minus OP EXPENSES)  DEBT SERVICEMUST PAY PAYMENTS ("hard debt"/amortized loans)  Hard Debt. First Lender  Hard Debt. First Lender  Hard Debt. Flourth Lender (Debrey Rent)  Commercial Hard Debt Second Lender/ HCD Program 0.42% pymt, or other 2nd Lender (Hard Debt. Fourth Lender)  Commercial Hard Debt Service  TOTAL HARD DEBT SERVICE  USES OF CASH FLOW BELOW (This row also shows DSCR.)  USES THAT PRECEDE MOHCD DEBT SERVICE IN WATERFALL  Fellow-the-line's Asset Mgt Fee () see policy for limits)  Other Payments  Non-amortizing Loan Pmnt - Lender 2 (select lender in comments field)  Non-amortizing Loan Pmnt - Lender 1 (select lender in comments field)  Non-amortizing Loan Pmnt - Lender 1 (select lender in comments field)  Non-amortizing Loan Pmnt - Lender 1 (select lender in comments field)  Deferred Developer Fee (Eas T-P. Asset Mgt Fee') (see policy for limits)  Other Payments  Non-Amortizing Loan Pmnt - Lender 1 (select lender in comments field)  TOTAL PAYMENTS PRECEDING MOHCD  RESIDUAL RECEIPTS (CASH FLOW minus PAYMENTS  PRECEDING MOHCD  RESIDUAL RECEIPTS (CASH FLOW minus PAYMENTS  PRECEDING MOHCD  RESIDUAL RECEIPTS (CASH FLOW minus PAYMENTS	7,446 792,992 0 52,800 52,800 845,792 437,043 322,454 0 0 322,454 114,589 1,566 22,670 15,750 38,420 76,169	from 'Commercial Op. Budget'  PUPA:  lease with SFHA paid w  from 'Commercial Op. Budget'  PUPA: 9,611  PUPA: 4,966  MOHCD PASS Loan  from 'Commercial Op. Budget'  PUPA:  SFHA Air Rights lease paid from 'Commercial Op. Budget'  PUPA:	9,011  See line 118  Worksheet: Commercial to Residential allocation: 100%  Min DSCR: 1.09  Mortgage Rate: 5.00%  Term (Years): 30  Supportable 1st Mortgage Amt: 400,957  Supportable 1st Mortgage Amt: \$8,031,555  Provide additional comments here, if needed.  Provide additional comments here, if needed.  Provide additional comments here, if needed.  Worksheet; Commercial to Residential allocation: 100%  3,664  mresidual cash (1.4% of effective gross income)  Provide additional comments here, if needed.  Provide additional comments here, if needed.
Commercial Expenses  TOTAL OPERATING EXPENSES  Reserves/Ground Lease Base Rent/Bond Fees  Ground Lease Base Rent  Bond Monitoring Fee  Replacement Reserve Deposit  Other Required Reserve 1 Deposit  Other Required Reserve 2 Deposit  Other Required Reserve 2 Deposit  Sub-total Reserves/Ground Lease Base Rent/Bond Fees  TOTAL OPERATING EXPENSES (w Reserves/GL Base Rent/ Bond Fees)  NET OPERATING INCOME (INCOME minus OP EXPENSES)  DEBT SERVICE/MUST PAY PAYMENTS ("hard debt"/amortized loans)  Hard Debt - First Lender  Hard Debt - First Lender  Hard Debt - Fourth Lender  Commercial Hard Debt Service  TOTAL HARD DEBT SERVICE  USES OF CASH FLOW BELOW (This row also shows DSCR.)  USES THAT PRECEDE MOHCD DEBT SERVICE IN USES OF CASH FLOW (NOI minus DEBT SERVICE)  USES OF CASH FLOW BELOW (This row also shows DSCR.)  USES OF CASH FLOW BELOW (This row also shows DSCR.)  USES OF CASH FLOW BELOW (This row also shows DSCR.)  USES OF CASH FLOW BELOW (This row also shows DSCR.)  USES OF CASH FLOW BELOW (This row also shows DSCR.)  USES OF CASH FLOW BELOW (This row also shows DSCR.)  USES OF CASH FLOW BELOW (This row also shows DSCR.)  USES OF CASH FLOW BELOW (This row also shows DSCR.)  USES OF CASH FLOW BELOW (This row also shows DSCR.)  USES OF CASH FLOW BELOW (This row also shows DSCR.)  USES OF CASH FLOW BELOW (This row also shows DSCR.)  USES OF CASH FLOW BELOW (This row also shows DSCR.)  USES OF CASH FLOW BELOW (This row also shows DSCR.)  USES OF CASH FLOW BELOW (This row also shows DSCR.)  USES OF CASH FLOW BELOW (This row also shows DSCR.)  USES OF CASH FLOW BELOW (This row also shows DSCR.)  USES OF CASH FLOW BELOW (This row also shows DSCR.)  USES OF CASH FLOW BELOW (This row also shows DSCR.)  USES OF CASH FLOW BELOW (This row also shows DSCR.)  USES OF CASH FLOW (This row also shows DSCR.)  USES OF CASH FLOW (This row also shows DSCR.)  USES OF CASH FLOW (This row also shows DSCR.)  USES OF CASH FLOW (This row also	7,446 792,992 0 52,800 52,800 845,792 437,043 322,454 0 0 0 322,454 114,589 1.36 22,670 76,169 Yes No	from 'Commercial Op. Budget'  PUPA: lease with SFHA paid w/  from 'Commercial Op. Budget'  PUPA: 4,966  MOHCD PASS Loan  MOHCD PASS Loan  SFHA Air Rights lease paid fro  Def. Develop. Fee split: 0%  PUPA:	9,011  See line 118  Worksheet: Commercial to Residential allocation: 100%  Min DSCR: 1.09  Mortgage Rate: 5.00%  Term (Years): 30  Supportable 1st Mortgage Amt: 400,957  Supportable 1st Mortgage Amt: \$8,031,555  Provide additional comments here, if needed.  Provide additional comments here, if needed.  Provide additional comments here, if needed.  Worksheet; Commercial to Residential allocation: 100%  3,664  mresidual cash (1.4% of effective gross income)  Provide additional comments here, if needed.  Provide additional comments here, if needed.
Commercial Expenses  TOTAL OPERATING EXPENSES  Reserves/Ground Lease Base Rent/Bond Fees  Ground Lease Base Rent  Bond Monitoring Fee  Replacement Reserve Deposit  Other Required Reserve 1 Deposit  Other Required Reserve 2 Deposit  Other Required Reserve 2 Deposit  Sub-total Reserves/Ground Lease Base Rent/Bond Fees  TOTAL OPERATING EXPENSES (w Reserves/GL Base Rent/ Bond Fees)  NET OPERATING EXPENSES (w Reserves/GL Base Rent/ Bond Fees)  NET OPERATING INCOME (INCOME minus OP EXPENSES)  DEBT SERVICE/MUST PAY PAYMENTS (*hard debt'/amortized loans)  Hard Debt - First Lender  Hard Debt - First Lender  Hard Debt - Fourth Lender  Commercial Hard Debt Service  TOTAL HARD DEBT SERVICE  USES OF CASH FLOW BELOW (This row also shows DSCR.)  USES THAT PRECEDE MOHCD DEBT SERVICE IN WATERFALL  Fellow Helm's Asset Mig fee (uncommon in Jew projects, see policy)  Partnership Management Fee (see policy for limits)  Non-amortizing Loan Pmrt - Lender 2 (select tender in comments field)  Deferred Developer Fee (Enter ant <= Max Fee from cell 1130)  TOTAL PAYMENTS PRECEDING MOHCD  RESIDUAL RECEIPTS (CASH FLOW minus PAYMENTS  PRECEDING MOHCD)  Residual Receipt Calculation  Does Project have a MOHCD Residual Receipt Obligation?  Will Project Defer Developer Fee/Borrower % of Residual Receipts in Yf 1:	7,446 792,992 0 52,800 52,800 845,792 437,043 322,454 0 0 0 322,454 114,589 1.36 22,670 76,169 Yes No	from 'Commercial Op. Budget'  PUPA: lease with SFHA paid w/  from 'Commercial Op. Budget'  PUPA: 4,966  MOHCD PASS Loan  MOHCD PASS Loan  SFHA Air Rights lease paid fro  Def. Develop. Fee split: 0%  PUPA:	9,011  See line 118  Worksheet: Commercial to Residential allocation: 100%  Min DSCR: 1.09  Mortgage Rate: 5.00%  Term (Years): 30  Supportable 1st Mortgage Amt: 400,957  Supportable 1st Mortgage Amt: \$8,031,555  Provide additional comments here, if needed.  Provide additional comments here, if needed.  Provide additional comments here, if needed.  Worksheet; Commercial to Residential allocation: 100%  3,664  mresidual cash (1.4% of effective gross income)  Provide additional comments here, if needed.  Provide additional comments here, if needed.
Commercial Expenses  TOTAL OPERATING EXPENSES  Reserves/Ground Lease Base Rent/Bond Fees  Ground Lease Base Rent  Bond Monitoring Fee  Replacement Reserve Deposit  Other Required Reserve 1 Deposit  Other Required Reserve 1 Deposit  Other Required Reserve 1 Deposit  Other Required Reserve 2 Deposit  Required Reserve Deposit  Sub-total Reserves/Ground Lease Base Rent/Bond Fees  TOTAL OPERATING EXPENSES (w/ Reserves/GL Base Rent/ Bond Fees)  NET OPERATING INCOME (INCOME minus OP EXPENSES)  DEBT SERVICEMUST PAY PAYMENTS ("hard debt"/amortized loans). Hard Debt - First Lender  Hard Debt - First Lender  Hard Debt - First Lender  Hard Debt - Fourth Lender  Commercial Hard Debt Service  TOTAL HARD DEBT SERVICE  USES OF CASH FLOW BELOW (This row also shows DSCR.)  USES THAT PRECEDE MOHED DEBT SERVICE ("See policy for limits) investor Service Fee (also "L' Passet Mgf Fee") (see policy for limits) investor Service Fee (also "L' Passet Mgf Fee") (see policy for limits) Other Payments  Non-amortizing Loan Print - Lender 1 (select lender in commerts field)  Non-amortizing Loan Print - Lender 1 (select lender in commerts field)  Non-amortizing Loan Print - Lender 1 (select lender in commerts field)  Non-amortizing Loan Print - Lender 1 (select lender in commerts field)  Non-amortizing Loan Print - Lender 1 (select lender in commerts field)  Non-amortizing Loan Print - Lender 1 (select lender in commerts field)  Non-amortizing Loan Print - Lender 1 (select lender in commerts field)  Non-amortizing Loan Print - Lender 1 (select lender in commerts field)  Non-amortizing Loan Print - Lender 2 (select lender in commerts field)  Non-amortizing Loan Print - Lender 2 (select lender in commerts field)  Non-amortizing Loan Print - Lender 2 (select lender in commerts field)  Non-amortizing Loan Print - Lender 2 (select lender in commerts field)  Non-amortizing Loan Print - Lender 2 (select lender in commerts field)  Non-amortizing Loan Print - Lender 2 (select lender in commerts field)  Non-amortizing Loan Print - Lender 2 (select lende	7,446 792,992 0 52,800 0 52,800 845,792 437,043 0 0 0 322,454 0 14,589 15,750 15,750 38,420 76,169 Yes No 33% 67%	from 'Commercial Op. Budget'  PUPA:  lease with SFHA paid w  lease with SFHA paid w  from 'Commercial Op. Budget'  PUPA: 4,966  MOHCD PASS Loan  from 'Commercial Op. Budget'  PUPA:  SFHA Air Rights lease paid from 'Commercial Op. Budget'  PUPA:  Project has MOHCD ground le	9,011  See line 118  Worksheet; Commercial to Residential allocation: 100%  Min DSCR: 1.00 Mortgage Rate: 5.00%  Term (Years): 30 Supportable 1st Mortgage Pmt: \$6,224,243 Proposed 1st Mortgage Pmt: \$8,231,555  Provide additional comments here, if needed. Provide additional comments here, if needed. Provide additional comments here, if needed. Worksheet; Commercial to Residential allocation: 100% 3,664  mresidual cash (1.4% of effective gross income) Provide additional comments here, if needed.
Commercial Expenses  TOTAL OPERATING EXPENSES  Reserves/Ground Lease Base Rent/Bond Fees  Ground Lease Base Rent  Bond Monitoring Fee  Replacement Reserve Deposit  Other Required Reserve 1 Deposit  Other Required Reserve 2 Deposit  Other Required Reserve 2 Deposit  Other Required Reserve 2 Deposit  Sub-total Reserves/Ground Lease Base Rent/Bond Fees  TOTAL OPERATING EXPENSES (w/ Reserves/GL Base Rent/ Bond Fees)  NET OPERATING EXPENSES (w/ Reserves/GL Base Rent/ Bond Fees)  NET OPERATING INCOME (INCOME minus OP EXPENSES)  DEBT SERVICE/MUST PAY PAYMENTS (*) That debt'/amortized loans) Hard Debt. First Lender Hard Debt. First Lender Hard Debt. First Lender Hard Debt. Fourth Lender Commercial Hard Debt Service  TOTAL HARD DEBT SERVICE  WESS OF CASH FLOW BELOW (This row also shows DSCR.)  USES OF CASH FLOW BELOW (This row a	7,446 792,992 0 52,800 0 52,800 845,792 437,043 0 0 0 322,454 0 14,589 15,750 15,750 38,420 76,169 Yes No 33% 67%	from 'Commercial Op. Budget'  PUPA:  lease with SFHA paid w  from 'Commercial Op. Budget'  PUPA: 9,611  PUPA: 4,966  MOHCD PASS Loan  from 'Commercial Op. Budget'  PUPA:  PUPA: 4,966  MOHCD PASS Loan  from 'Commercial Op. Budget'  PUPA:  PUPA:  PUPA:  PUPA:  Project has MOHCD ground le	9,011  See line 118  Worksheet; Commercial to Residential allocation: 100% Min DSCR. 1.00 Mortgage Rate: 5.00% Term (Years): 30 Supportable 1st Mortgage Amt: \$8,031,555  Provide additional comments here, if needed. Worksheet; Commercial to Residential allocation: 100% 3,664  mresidual cash (1.4% of effective gross income) Provide additional comments here, if needed.  Provide additional comments here, if needed.  Provide additional comments here, if needed.  Provide additional comments here, if needed.  Provide additional comments here, if needed.  Provide additional comments here, if needed.  Provide additional comments here, if needed.  Distrib. of Soft Debt Loans
Commercial Expenses  TOTAL OPERATING EXPENSES  Reserves/Ground Lease Base Rent/Bond Fees  Ground Lease Base Rent  Bond Monitoring Fee  Replacement Reserve Deposit  Other Required Reserve 1 Deposit  Other Required Reserve 2 Deposit  Other Required Reserve 1 Deposit  Other Required Reserve 2 Deposit  Sub-total Reserves/Ground Lease Base Rent/Bond Fees  TOTAL OPERATING EXPENSES (w/ Reserves/GL Base Rent/ Bond Fees)  NET OPERATING EXPENSES (w/ Reserves/GL Base Rent/ Bond Fees)  NET OPERATING INCOME (INCOME minus OP EXPENSES)  DEBT SERVICE/MUST PAY PAYMENTS (*) That debt'/amortized loans) Hard Debt. First Lender Hard Debt. First Lender Hard Debt. First Lender Hard Debt. Fourth Lender Commercial Hard Debt Service  TOTAL HARD DEBT SERVICE  CASH FLOW (NOI minus DEBT SERVICE)  USES OF CASH FLOW BELOW (This row also shows DSCR.)	7,446 792,992 0 52,800 52,800 845,792 437,043 0 0 0 322,454 114,589 1,36 22,670 15,750 76,169 Yes No 33% 67%	from 'Commercial Op. Budget'  PUPA:  lease with SFHA paid w  from 'Commercial Op. Budget'  PUPA: 9,611  PUPA: 4,966  MOHCD PASS Loan  from 'Commercial Op. Budget'  PUPA:  PUPA: 4,966  MOHCD PASS Loan  from 'Commercial Op. Budget'  PUPA:  PUPA:  PUPA:  PUPA:  Project has MOHCD ground le	9,011  See line 118  Worksheet; Commercial to Residential allocation: 100%  Min DSCR  Mortgage Rate: 5.00%  Supportable 1st Mortgage Part: 58,224,243  Provide additional comments here, if needed.
Commercial Expenses  TOTAL OPERATING EXPENSES  Reserves/Ground Lease Base Rent/Bond Fees  Ground Lease Base Rent  Bond Monitoring Fee  Replacement Reserve Deposit  Other Required Reserve 1 Deposit  Other Required Reserve 2 Deposit  Other Required Reserve 1 Deposit  Other Required Reserve 2 Deposit  Sub-total Reserves/Ground Lease Base Rent/Bond Fees  TOTAL OPERATING EXPENSES (w/ Reserves/GL Base Rent/ Bond Fees)  NET OPERATING EXPENSES (w/ Reserves/GL Base Rent/ Bond Fees)  NET OPERATING INCOME (INCOME minus OP EXPENSES)  DEBT SERVICEMUST PAY PAYMENTS ('hard debt'/amortized loans) Hard Debt. First Lender Hard Debt. First Lender Hard Debt. First Lender Hard Debt. Fourth Lender Commercial Hard Debt Service  TOTAL HARD DEBT SERVICE  CASH FLOW (NOI minus DEBT SERVICE)  USES OF CASH FLOW BELOW (This row also shows DSCR.)  US	7,446 792,992 0 52,800 52,800 845,792 437,043 0 0 0 322,454 114,589 1,36 22,670 15,750 76,169 Yes No 33% 67%	from 'Commercial Op. Budget'  PUPA:  lease with SFHA paid w  from 'Commercial Op. Budget'  PUPA: 9,611  PUPA: 4,966  MOHCD PASS Loan  from 'Commercial Op. Budget'  PUPA:  PUPA: 4,966  MOHCD PASS Loan  from 'Commercial Op. Budget'  PUPA:  PUPA:  PUPA:  PUPA:  Project has MOHCD ground le	9,011  See line 118  Worksheet; Commercial to Residential allocation: 100%  Min DSCR: 1.08  Mortgage Rate: 5.00%  Term (Years): 30  Supportable 1st Mortgage Am: 40,957  Supportable 1st Mortgage Am: 58,234,243  Proposed 1st Mortgage Am: 58,231,555  Provide additional comments here, if needed.  Provide additional comments here, if needed.  Provide additional comments here, if needed.  Worksheet; Commercial to Residential allocation: 100%  3,864  m residual cash (1.4% of effective gross income)  Provide additional comments here, if needed.
Commercial Expenses  TOTAL OPERATING EXPENSES  Reserves/Ground Lease Base Rent/Bond Fees  Ground Lease Base Rent  Bond Monitoring Fee  Replacement Reserve Deposit  Other Required Reserve 1 Deposit  Other Required Reserve 2 Deposit  Other Required Reserve 1 Deposit  Other Required Reserve 2 Deposit  Sub-total Reserves/Ground Lease Base Rent/Bond Fees  TOTAL OPERATING EXPENSES (w/ Reserves/GL Base Rent/ Bond Fees)  DEET SERVICEMUST PAY PAYMENTS (*) That debt'/amortized loans)  Hard Debt. First Lender  Hard Debt. First Lender  Hard Debt. First Lender  Hard Debt. Fourth Lender  Commercial Hard Debt Service  TOTAL HARD DEBT SERVICE  ASH FLOW (NOI minus DEBT SERVICE)  USES OF CASH FLOW BELOW (This row also shows DSCR.)  USES OF CASH FLOW BELOW (This row also shows DSCR.)  USES OF CASH FLOW BELOW (This row also shows DSCR.)  USES OF CASH FLOW BELOW (This row also shows DSCR.)  USES OF CASH FLOW BELOW (This row also shows DSCR.)  USES OF CASH FLOW BELOW (This row also shows DSCR.)  USES OF CASH FLOW BELOW (This row also shows DSCR.)  USES OF CASH FLOW BELOW (This row also shows DSCR.)  USES OF CASH FLOW BELOW (This row also shows DSCR.)  USES OF CASH FLOW BELOW (This row also shows DSCR.)  USES OF CASH FLOW BELOW (This row also shows DSCR.)  USES OF CASH FLOW BELOW (This row also shows DSCR.)  USES OF CASH FLOW BELOW (This row also shows DSCR.)  USES OF CASH FLOW BELOW (This row also shows DSCR.)  USES OF CASH FLOW BILD (This row also shows DSCR.)  USES OF CASH FLOW BILD (This row also shows DSCR.)  USES OF CASH FLOW BILD (This row also shows DSCR.)  USES OF CASH FLOW BILD (This row also shows DSCR.)  USES OF CASH FLOW BILD (This row also shows DSCR.)  USES OF CASH FLOW BILD (This row also shows DSCR.)  USES OF CASH FLOW BILD (This row also shows DSCR.)  USES OF CASH FLOW BILD (This row also shows DSCR.)  USES OF CASH FLOW BILD (This row also shows DSCR.)  USES OF CASH FLOW BILD (This row also shows DSCR.)  USES OF CAS	7,446 792,992 0 52,800 0 52,800 845,792 437,043 322,454 0 0 322,454 114,589 1,383 22,670 76,169 Yes NO 33% 67% (Select lender nas Al MOHCD/OCII Ground Lease V	Irom 'Commercial Op. Budget'  PUPA:  Iease with SFHA paid w  Irom 'Commercial Op. Budget'  PUPA: 4,966  MOHCD PASS Loan  Irom 'Commercial Op. Budget'  PUPA: 4,966  MOHCD PASS Loan  Irom 'Commercial Op. Budget'  PUPA:  PUPA:  PUPA:  Project has MOHCD ground le  me/program from drop down)  Loans payable from res. rects alue	9,011  See line 118  Worksheet; Commercial to Residential allocation: 100%  Min DSCR Mortgage Rate: 5.00%  Term (Years): 30  Supportable 1st Mortgage Pmit: \$6,224,243  Provide additional comments here, if needed.  Provide additional comments here, if n
Commercial Expenses  TOTAL OPERATING EXPENSES  Reserves/Ground Lease Base Rent/Bond Fees  Ground Lease Base Rent  Bond Monitoring Fee  Replacement Reserve Deposit  Other Required Reserve 1 Deposit  Other Required Reserve 2 Deposit  Required Reserve 1 Deposit  Other Required Reserve 2 Deposit  Required Reserve 1 Deposit  Other Required Reserve 2 Deposit  Neutrol Reserves/Ground Lease Base Rent/Bond Fees  TOTAL OPERATING EXPENSES (w/ Reserves/GL Base Rent/ Bond Fees)  DEBT SERVICEMUST PAY PAYMENTS (*) and debt'/amortized loans) Hard Debt. First Lender Hard Debt. First Lender Hard Debt. First Lender Hard Debt. Fourth Lender  Commercial Hard Debt Service  TOTAL HARD DEBT SERVICE  USES OF CASH FLOW BELOW (This row also shows DSCR.)  USES THAT PRECEDE MOHCD DEBT SERVICE IN WATERFALL  Eledow-the-line* Seast Mgt Fee (r) (see policy for limits)  Other Payments  Non-amortizing Loan Pmrt. Lender 1 (select Lender in comments field) Non-amortizing Loan Pmrt. Lender 1 (select Lender in comments field) Non-amortizing Loan Pmrt. Lender 1 (select Lender in comments field) Non-amortizing Loan Pmrt. Lender 1 (select Lender in comments field) Non-amortizing Loan Pmrt. Lender 1 (select Lender in comments field) Non-amortizing Loan Pmrt. Lender 1 (select Lender in comments field) Non-amortizing Loan Pmrt. Lender 1 (select Lender in comments field) Non-amortizing Loan Pmrt. Lender 1 (select Lender in comments field) Non-amortizing Loan Pmrt. Lender 2 (select Lender in comments field) Non-amortizing Loan Pmrt. Lender 1 (select Lender in comments field) Non-amortizing Loan Pmrt. Lender 1 (select Lender in comments field) Non-amortizing Loan Pmrt. Lender 2 (select Lender in comments field) Non-amortizing Loan Pmrt. Lender 2 (select Lender in comments field) Non-amortizing Loan Pmrt. Lender 3 (select Lender in comments field) Non-amortizing Loan Pmrt. Lender 5 (select Le	7,446 792,992 0 52,800 52,800 845,792 437,043 322,454 0 0 0 322,454 114,589 1.36 22,670 15,750  38,420 76,169 Yes No 33% 67% (Select lender nata All MOHCDIOCII Ground Lease V	from 'Commercial Op. Budget'  PUPA:  lease with SFHA paid w  from 'Commercial Op. Budget'  PUPA: 9,611  PUPA: 9,611  PUPA: 4,966  MOHCD PASS Loan  from 'Commercial Op. Budget'  PUPA:  SFHA Air Rights lease paid from 'Commercial Op. Budget'  PUPA:  Project has MOHCD ground le  me/program from drop down)  Loans payable from res, rects alue  67% of residual receipts, multip Enterfoverride amount of residuel  Enterfoverride amount of reside	9,011  See line 118  Worksheet; Commercial to Residential allocation: 100%  Min DSCR: 1.08  Mortgage Rate: 5.00%  Term (Years): 30  Supportable 1st Mortgage Am: 40,957* Supportable 1st Mortgage Am: 58,234,243  Proposed 1st Mortgage Am: 58,231,555  Provide additional comments here, if needed.
TOTAL OPERATING EXPENSES  Reserves/Ground Lease Base Rent/Bond Fees Ground Lease Base Rent Bond Monitoring Fee Replacement Reserve Deposit Operating Reserve Deposit Other Required Reserve 1 Deposit Other Required Reserve 2 Deposit Other Required Reserve 2 Deposit Sub-total Reserve3/Ground Lease Base Rent/Bond Fees  TOTAL OPERATING EXPENSES (w/ Reserves/GL Base Rent/ Bond Fees)  NET OPERATING INCOME (INCOME minus OP EXPENSES)  DEBT SERVICE/MUST PAY PAYMENTS ('hard debt'/amortized loans) Hard Debt - First Lender Hard Debt - First Lender Hard Debt - Second Lender (HCD Program 0 42% pymt, or other 2nd Len Hard Debt - Second Lender (HCD Program, or other 3rd Lender) Hard Debt - Fourth Lender Commercial Hard Debt Service  TOTAL HARD DEBT SERVICE  USES OF CASH FLOW BELOW (This row also shows DSCR) USES OF CASH FLOW BELOW (This row also shows DSCR) USES OF CASH FLOW BELOW (This row also shows DSCR) USES OF CASH FLOW RED (EVENT OF THE SERVICE IN WATERFALL  Tellow-heiline* Asset Mgif Tee (uncommon in new projects, see policy) Partnership Management Fee (see policy for limits) Investor Service Fee (fait "LP Asset Mgif Fee") (see policy for limits) Non-amortizing Loan Pmrt - Lender 2 (select lender in comments field) Deferred Developer Fee (Enter amt <= Max Fee from cell 1130)  **TOTAL PAYMENTS PRECEDING MOHCD  **Residual Receipts Galculation Dess Project Now HOP Dessidual Receipt Obligation?  **Will Project Defer Developer Fee?*  **Max Deferred Developer Fee?*  **Mohc Direction of Test Debt Lender 1 Lender 4  **Other Soft Debt Lender - Lender 4  **Other Soft Debt Lender - Lender 5  **MOHCD RESIDUAL RECEIPTS DEBT SERVICE*  **MOHCD RESIDUAL REC	7,446 792,992 0 52,800 0 52,800 845,792 437,043 322,454 0 0 0 332,454 114,589 15,750 15,750 38,420 76,169 Yes No 33% 67% (Select lender na All MCHCD/OCII Ground Lease V	from 'Commercial Op. Budget'  PUPA:  lease with SFHA paid w  from 'Commercial Op. Budget'  PUPA: 9,611  PUPA: 9,611  PUPA: 4,966  MOHCD PASS Loan  from 'Commercial Op. Budget'  PUPA:  SFHA Air Rights lease paid from 'Commercial Op. Budget'  PUPA:  Project has MOHCD ground le  me/program from drop down)  Loans payable from res, rects alue  67% of residual receipts, multip Enterfoverride amount of residuel  Enterfoverride amount of reside	9,011  See line 118  Worksheet; Commercial to Residential allocation: 100% Min DSCR: 1.08 Mortgage Rate: 5.00% Term (Years): 30 Supportable 1st Mortgage Am: 400,957 Supportable 1st Mortgage Am: 58,234,243 Proposed 1st Mortgage Am: 58,234,243 Proposed 1st Mortgage Am: 58,234,243 Provide additional comments here, if needed. Provide additional comments here, if needed. Provide additional comments here, if needed. Worksheet; Commercial to Residential allocation: 100% 3,664  m residual cash (1.4% of effective gross income) Provide additional comments here, if needed. Provide additional comments here, if
Commercial Expenses  TOTAL OPERATING EXPENSES  Reserves/Ground Lease Base Rent/Bond Fees  Ground Lease Base Rent  Bond Monitoring Fee  Replacement Reserve Deposit  Other Required Reserve 1 Deposit  Other Required Reserve 2 Deposit  Required Reserve Deposit  Other Required Reserve 2 Deposit  Sub-total Reserves/Ground Lease Base Rent/Bond Fees  TOTAL OPERATING EXPENSES (w/ Reserves/GL Base Rent/ Bond Fees)  NET OPERATING EXPENSES (w/ Reserves/GL Base Rent/ Bond Fees)  NET OPERATING INCOME (INCOME minus OP EXPENSES)  DEBT SERVICE/MUST PAY PAYMENTS ('hard debt'/amortized loans) Hard Debt - First Lender Hard Debt - First Lender Hard Debt - First Lender Hard Debt - Fourth Lender Commercial Hard Debt Service  TOTAL HARD DEBT SERVICE  USES OF CASH FLOW BELOW ('This row also shows DSCR.) USES THAT PRECEDE MOHCD DEBT SERVICE IN WATERFALL Fellow-Holler Asset Mgr fee (uncommon in new projects, see policy) Partnership Management Fee (see policy for limits) Investor Service Fee (Rad - LP Asset Mgr feer) (see policy for limits) Non-amortizing Loan Print - Lender 2 (select lender in comments field) Deferred Developer Fee (Enter ant < Max Fee from cell 1130)  TOTAL PAYMENTS PRECEDING MOHCD  RESIDUAL RECEIPTS (CASH FLOW minus PAYMENTS  PRECEDING MOHCD)  OES Project have a MOHCD Residual Receipt Obligation?  Will Project Defer Developer Fee?  MOHCD RESIDUAL RECeipts Available for distribution to soft debt lenders in MOHCD/OCII - Soft Debt Lender - Lender 4  Other Soft Debt Lender - Lender 5  MOHCD RESIDUAL RECEIPTS DEBT SERVICE	7,446 792,992 0 52,800 52,800 845,792 437,043 322,454 0 0 0 322,454 114,589 1.36 22,670 15,750  38,420 76,169 Yes No 33% 67% (Select lender nata All MOHCDIOCII Ground Lease V	from 'Commercial Op. Budget'  PUPA:  lease with SFHA paid w  from 'Commercial Op. Budget'  PUPA: 9,611  PUPA: 9,611  PUPA: 4,966  MOHCD PASS Loan  from 'Commercial Op. Budget'  PUPA:  SFHA Air Rights lease paid from 'Commercial Op. Budget'  PUPA:  Project has MOHCD ground le  me/program from drop down)  Loans payable from res, rects alue  67% of residual receipts, multip Enterfoverride amount of residuel  Enterfoverride amount of reside	9,011  See line 118  Worksheet; Commercial to Residential allocation: 100% Min DSCR: 1.08 Mortgage Rate: 5.00% Term (Years): 30 Supportable 1st Mortgage Am: 400,957 Supportable 1st Mortgage Am: 58,234,243 Proposed 1st Mortgage Am: 58,234,243 Proposed 1st Mortgage Am: 58,234,243 Provide additional comments here, if needed. Provide additional comments here, if needed. Provide additional comments here, if needed. Worksheet; Commercial to Residential allocation: 100% 3,664  m residual cash (1.4% of effective gross income) Provide additional comments here, if needed. Provide additional comments here, if
Commercial Expenses  TOTAL OPERATING EXPENSES  Reserves/Ground Lease Base Rent/Bond Fees  Ground Lease Base Rent  Bond Monitoring Fee  Replacement Reserve Deposit  Other Required Reserve 1 Deposit  Other Required Reserve 2 Deposit  Other Required Reserve 1 Deposit  Other Required Reserve 1 Deposit  Other Required Reserve 2 Deposit  Required Reserve Deposit  Other Required Reserve 2 Deposit  Sub-total Reserves/Ground Lease Base Rent/Bond Fees  TOTAL OPERATING EXPENSES (w/ Reserves/GL Base Rent/ Bond Fees)  NET OPERATING EXPENSES (w/ Reserves/GL Base Rent/ Bond Fees)  NET OPERATING INCOME (INCOME minus OP EXPENSES)  DEBT SERVICE/MUST PAY PAYMENTS (*hard debt'/amortized loans)  Hard Debt - First Lender  Hard Debt - First Lender  Hard Debt - Fourth Lender  Commercial Hard Debt Service  TOTAL HARD DEBT SERVICE  USES OF CASH FLOW BELDOW (This row also shows DSCR.)  USES THAT PRECEDE MOHCD DEBT SERVICE IN WATERFALL  Fellow-the-line* Asset Mg/ fee (uncommon in new projects, see policy)  Partnership Management Fee (see policy for limits)  Investor Service Fee (kad - LP Asset Mg/ fee () leee policy for limits)  Investor Service Fee (kad - LP Asset Mg/ fee () leee policy for limits)  Non-amortizing Loan Print - Lender 2 (select lender in comments field)  Deferred Developer Fee (Enter ant <a href="MayMents PayMents">MayMents PayMents Payments  Non-amortizing Loan Print - Lender 2 (select lender in comments field)  Deferred Developer Fee/ Enter ant <a href="MayMents PayMents">May PayMents Payments Fee/ (See policy for limits)  TOTAL PAYMENTS  PRECEDING MOHCD)  Residual Receipts Calculation  Does Project have a MOHCD Residual Receipt Obligations  MOHCD/OCII - Soft Debt Lender - Lender 4  Other Soft Debt Lender - Lender 4  Other Soft Debt Lender - Lender 5  MOHCD RESIDUAL RECEIPTS DEBT SERVICE  MOHCD Residual Receipts Amount Due  Proposed MOHCD Residual Receipts Amount to Lean Repayment - Proposed MOHCD Residual Receipts Amou</a></a>	7,446 792,992 0 52,800 0 52,800 845,792 437,043 322,454 0 0 0 322,454 114,589 15,750 15,750 76,169 Yes No 33% 67% (Select lender nar All MCHCD/OCII Ground Lease V	Irom 'Commercial Op. Budget'  PUPA:  Ilease with SFHA paid w  Irom 'Commercial Op. Budget'  PUPA: 600  PUPA: 9,611  PUPA: 4,966  MOHCD PASS Loan  Irom 'Commercial Op. Budget'  PUPA:  PUPA:  SFHA Air Rights lease paid fro  PUPA:  PUPA:  Project has MOHCD ground le  me/program from drop down)  Loans payable from res. rects alue  [67% of residual receipts, multip  Enter/override amount of residi  Ir applicable, MOHCD residual	9,011  See line 118  Worksheet; Commercial to Residential allocation: 100% Min DSCR: 1.08 Mortgage Rate: 5.00% Term (Years): 30 Supportable 1st Mortgage Am: 400,957 Supportable 1st Mortgage Am: 58,234,243 Proposed 1st Mortgage Am: 58,234,243 Proposed 1st Mortgage Am: 58,234,243 Provide additional comments here, if needed. Provide additional comments here, if needed. Provide additional comments here, if needed. Worksheet; Commercial to Residential allocation: 100% 3,664  m residual cash (1.4% of effective gross income) Provide additional comments here, if needed. Provide additional comments here, if
Commercial Expenses  TOTAL OPERATING EXPENSES  Reserves/Ground Lease Base Rent/Bond Fees  Ground Lease Base Rent  Bond Monitoring Fee  Replacement Reserve Deposit  Other Required Reserve 1 Deposit  Other Required Reserve 2 Deposit  Required Reserve Deposit  Other Required Reserve 2 Deposit  Sub-total Reserves/Ground Lease Base Rent/Bond Fees  TOTAL OPERATING EXPENSES (w/ Reserves/GL Base Rent/ Bond Fees)  NET OPERATING EXPENSES (w/ Reserves/GL Base Rent/ Bond Fees)  NET OPERATING INCOME (INCOME minus OP EXPENSES)  DEBT SERVICE/MUST PAY PAYMENTS ('hard debt'/amortized loans)  Hard Debt - First Lender  Hard Debt - First Lender  Hard Debt - First Lender  Commercial Hard Debt Service  TOTAL HARD DEBT SERVICE  USES OF CASH FLOW BELOW (This row also shows DSCR.)  USES THAT PRECEDE MOHCD DEBT SERVICE IN WATERFALL  Teldow-the-line* Asset Mgr fee (uncommon in new projects, see policy)  Partnership Management Fee (see policy for limits)  Investor Service Fee (Rad - LP Asset Mgr feer) (see policy for limits)  Investor Service Fee (Rad - LP Asset Mgr feer) (see policy for limits)  Non-amortizing Loan Print - Lender 2 (select lender in comments field)  Deferred Developer Fee (Enter ant <a href="May Feer">May Feer Developer Feer</a> Non-amortizing Loan Print - Lender 2 (select lender in comments field)  Deferred Developer Fee (Butter ant <a href="May Feer">May Feer Developer Feer</a> Non-amortizing Loan Print - Lender 2 (select lender in comments field)  Deferred Developer Feer (Berlbornower % of Residual Receipts MOHCD)  RESIDUAL RECEIPTS (CASH LOW)  ROH-CD/ROGIL - Soft Debt Loans  MOHCD/OCIL - Soft Debt Loans - Loander 4  Other Soft Debt Lender - Lender 5  MOHCD RESIDUAL RECEIPTS DEBT SERVICE  MOHCD RESIDUAL RECEIPTS DEBT SERVICE  M	7,446 792,992 0 52,800 0 52,800 845,792 437,043 322,454 0 0 0 322,454 114,589 115,750 76,169 Yes No 33% 67% (Select lender nar All MOHCD/OCII Ground Lease V	Irom 'Commercial Op. Budget'  PUPA:  Iease with SFHA paid w  Irom 'Commercial Op. Budget'  PUPA: 600  PUPA: 4,966  MOHCD PASS Loan  Ifrom 'Commercial Op. Budget'  PUPA: 4,966  MOHCD PASS Loan  SFHA Air Rights lease paid fro  Def. Develop. Fee split: 0%  PUPA:  Project has MOHCD ground le  PUPA:  Interfoverinde amount of residuler applicable, MOHCD residual in applicable, MOHCD residual in applicable, MOHCD residual in applicable, MOHCD residual	9,011  See line 118  Worksheet; Commercial to Residential allocation: 100% Min DSCR: 1.08 Mortgage Rate: 5.00% Term (Years): 30 Supportable 1st Mortgage Am: 400,957 Supportable 1st Mortgage Am: 58,234,243 Proposed 1st Mortgage Am: 58,234,243 Proposed 1st Mortgage Am: 58,234,243 Provide additional comments here, if needed. Provide additional comments here, if needed. Provide additional comments here, if needed. Worksheet; Commercial to Residential allocation: 100% 3,664  m residual cash (1.4% of effective gross income) Provide additional comments here, if needed. Provide additional comments here, if
Commercial Expenses  TOTAL OPERATING EXPENSES  Reserves/Ground Lease Base Rent/Bond Fees  Ground Lease Base Rent  Bond Monitoring Fee  Replacement Reserve Deposit  Other Required Reserve 1 Deposit  Other Required Reserve 2 Deposit  Other Required Reserve 1 Deposit  Other Required Reserve 1 Deposit  Other Required Reserve 2 Deposit  Required Reserve Deposit  Sub-total Reserves/Ground Lease Base Rent/Bond Fees  TOTAL OPERATING EXPENSES (w/ Reserves/GL Base Rent/ Bond Fees)  NET OPERATING EXPENSES (w/ Reserves/GL Base Rent/ Bond Fees)  NET OPERATING INCOME (INCOME minus OP EXPENSES)  DEBT SERVICE/MUST PAY PAYMENTS ('hard debt'/amortized loans) Hard Debt - First Lender Hard Debt - First Lender Hard Debt - First Lender Hard Debt - Fourth Lender Commercial Hard Debt Service  TOTAL HARD DEBT SERVICE  USES OF CASH FLOW BELOW (This row also shows DSCR.) USES THAT PRECEDE MOHCD DEBT SERVICE IN WATERFALL Effects the Limit - Sast Mig/ Fee (Incommon in June Projects, see policy) Partnership Management Fee (see policy for limits) Investor Service Fee (aka *1-P Asset Mg/ Fee (") (see policy for limits) Investor Service Fee (aka *1-P Asset Mg/ Fee (") (see policy for limits) Investor Service Fee (aka *1-P Asset Mg/ Fee (") (see policy for limits) Ober Payments Non-amortizing Loan Pmrt - Lender 2 (select lender in comments field) Deferred Developer Fee?  RESIDUAL RECEIPTS (CASH FLOW minus PAYMENTS PRECEDING MOHCD)  RESIDUAL RECEIPTS (CASH FLOW minus PAYMENTS PRECEDING MOHCD)  Residual Receipts Saleular Receipts Obligations MOHCD/OCII - Soft Debt Lender - Lender 4 Other Soft Debt Lender - Lender 5  MOHCD RESIDUAL RECEIPTS DEBT SERVICE  HCD (soft debt loan) - Lender 3  MOHCD RESIDUAL RECEIPTS DEBT SERVICE  HCD Residual Receipts Amount Due Proposed MOHCD Residual Receipts Due Total Non-MOHCD Residual Receipts Due	7,446 792,992 0 52,800 0 52,800 845,792 437,043 322,454 0 0 322,454 114,589 1,566 22,670 15,750 38,420 76,169 Yes No 33% 676,169 Gound Lease V	Irom 'Commercial Op. Budget'  PUPA:  Iease with SFHA paid w  Irom 'Commercial Op. Budget'  PUPA: 600  PUPA: 4,966  MOHCD PASS Loan  Ifrom 'Commercial Op. Budget'  PUPA: 4,966  MOHCD PASS Loan  SFHA Air Rights lease paid fro  Def. Develop. Fee split: 0%  PUPA:  Project has MOHCD ground le  PUPA:  Interfoverinde amount of residuler applicable, MOHCD residual in applicable, MOHCD residual in applicable, MOHCD residual in applicable, MOHCD residual	9,011  See line 118  Worksheet; Commercial to Residential allocation: 100% Min DSCR: 1.08 Mortgage Rate: 5.00% Term (Years): 30 Supportable 1st Mortgage Am: 400,957 Supportable 1st Mortgage Am: 58,234,243 Proposed 1st Mortgage Am: 58,234,243 Proposed 1st Mortgage Am: 58,234,243 Provide additional comments here, if needed. Provide additional comments here, if needed. Provide additional comments here, if needed. Worksheet; Commercial to Residential allocation: 100% 3,664  m residual cash (1.4% of effective gross income) Provide additional comments here, if needed. Provide additional comments here, if
Commercial Expenses  TOTAL OPERATING EXPENSES  Reserves/Ground Lease Base Rent/Bond Fees  Ground Lease Base Rent  Bond Monitoring Fee  Replacement Reserve Deposit  Other Required Reserve 1 Deposit  Other Required Reserve 2 Deposit  Other Required Reserve 1 Deposit  Other Required Reserve 1 Deposit  Other Required Reserve 2 Deposit  Required Reserve Deposit  Sub-total Reserves/Ground Lease Base Rent/Bond Fees  TOTAL OPERATING EXPENSES (w/ Reserves/GL Base Rent/ Bond Fees)  NET OPERATING EXPENSES (w/ Reserves/GL Base Rent/ Bond Fees)  NET OPERATING INCOME (INCOME minus OP EXPENSES)  DEBT SERVICE/MUST PAY PAYMENTS ('hard debt'/amortized loans) Hard Debt - First Lender Hard Debt - First Lender Hard Debt - First Lender Hard Debt - Fourth Lender Commercial Hard Debt Service  TOTAL HARD DEBT SERVICE  USES OF CASH FLOW BELOW (This row also shows DSCR.) USES THAT PRECEDE MOHCD DEBT SERVICE IN WATERFALL Eldow the-line* Asset Mig fee (uncommon in empricets, see policy) Partnership Management Fee (see policy for limits) Investor Service Fee (aka "L- Asset Mig fee") (see policy for limits) Other Payments Non-amortizing Loan Pmrt - Lender 2 (select lender in comments field) Other Payments  Non-amortizing Loan Pmrt - Lender 2 (select lender in comments field) Deferred Developer Fee (Enter ant <= Mark Fee from cell 1130)  Residual Receipts Calculation  Does Project Java & MCHCD Residual Receipts Obligation?  Will Project Defer Developer Fee (Bollow) Will Project Defer Developer Fee (Bollow) MOHCD/DCIL - Soft Debt Lender - Lender 4 Other Soft Debt Lender - Lender 5  MOHCD RESIDUAL RECEIPTS DEBT SERVICE  HCD (soft debt lean) - Lender 1 Other Soft Debt Lender - Lender 4 Other Soft Debt Lender - Lender 4 Other Soft Debt Lender - Lender 5  MOHCD RESIDUAL RECEIPTS DEBT SERVICE  HCD Residual Receipts Amount Due Proposed MOHCD Residual Receipts Mount to Residual Count Lease  REMAINING BALANCE AFTER MOHCD RESIDUAL RECEIPTS  DEBT SERVIC	7,446 792,992 0 52,800 0 52,800 845,792 437,043 322,454 0 0 0 322,454 114,589 1.38 22,670 76,169 Yes No 33% 67% (Select lender nar Al MOHCD/OCII Ground Lease V 50,779 50,779 50,779 0 0 0 0 0 0 25,390	from 'Commercial Op. Budget'  PUPA:  lease with SFHA paid w/  from 'Commercial Op. Budget'  PUPA: 600  PUPA: 4,966  MOHCD PASS Loan  from 'Commercial Op. Budget'  PUPA:  SFHA Air Rights lease paid from 'Commercial Op. Budget'  PUPA:  PUPA:  SFHA Air Rights lease paid from 'Commercial Op. Budget'  PUPA:  BEHA Air Rights lease paid from 'Commercial Op. Budget'  PUPA:  SFHA Air Rights lease paid from 'Commercial Op. Budget'  PUPA:  BEHA Air Rights lease paid from 'PUPA:  BEHA AIR RIGHTS LEASE AIR RIG	9,011  See line 118  Worksheet; Commercial to Residential allocation: 100%  Min DSCR: 1.00  Mortgage Rate: 5.00%  Term (Years): 30  Supportable 1st Mortgage Pmt: \$8,224,243  Proposed 1st Mortgage Pmt: \$8,224,243  Provide additional comments here, if needed.  Worksheet; Commercial to Residential allocation: 100%  3,664  mresidual cash (1.4% of effective gross income)  Provide additional comments here, if needed.  Provide additional c
Commercial Expenses  TOTAL OPERATING EXPENSES  Reserves/Ground Lease Base Rent/Bond Fees  Ground Lease Base Rent  Bond Monitoring Fee  Replacement Reserve Deposit  Other Required Reserve 1 Deposit  Other Required Reserve 2 Deposit  Other Required Reserve 1 Deposit  Other Required Reserve 2 Deposit  Required Reserve Deposit  Other Required Reserve 2 Deposit  Sub-total Reserves/Ground Lease Base Rent/Bond Fees  TOTAL OPERATING EXPENSES (w/ Reserves/GL Base Rent/ Bond Fees)  NET OPERATING EXPENSES (w/ Reserves/GL Base Rent/ Bond Fees)  NET OPERATING INCOME (INCOME minus OP EXPENSES)  DEBT SERVICEMUST PAY PAYMENTS ('hard debt'/amortized loans)  Hard Debt. First Lender  Hard Debt. First Lender  Hard Debt. First Lender  Commercial Hard Debt Service  TOTAL HARD DEBT SERVICE  CASH FLOW (NOI minus DEBT SERVICE)  USES OF CASH FLOW BELOW (This row also shows DSCR.)  USES OF CASH FLO	7,446 792,992 0 52,800 0 52,800 845,792 437,043 322,454 0 0 0 322,454 114,589 1.38 22,670 76,169 Yes No 33% 67% (Select lender nar Al MOHCD/OCII Ground Lease V 50,779 50,779 0 25,390 0 0 0 0 25,390	Irom 'Commercial Op. Budget'  PUPA:  Iease with SFHA paid w  Irom 'Commercial Op. Budget'  PUPA: 600  PUPA: 4,966  MOHCD PASS Loan  Ifrom 'Commercial Op. Budget'  PUPA: 4,966  MOHCD PASS Loan  SFHA Air Rights lease paid fro  Def. Develop. Fee split: 0%  PUPA:  Project has MOHCD ground le  PUPA:  Interfoverinde amount of residuler applicable, MOHCD residual in applicable, MOHCD residual in applicable, MOHCD residual in applicable, MOHCD residual	9,011  See line 118  Worksheet; Commercial to Residential allocation: 100%  Min DSCR: 1.00  Mortgage Rate: 5.00%  Term (Years): 30  Supportable 1st Mortgage Pmt: \$8,224,243  Proposed 1st Mortgage Pmt: \$8,224,243  Provide additional comments here, if needed.  Worksheet; Commercial to Residential allocation: 100%  3,664  mresidual cash (1.4% of effective gross income)  Provide additional comments here, if needed.  Provide additional c
Commercial Expenses  TOTAL OPERATING EXPENSES  Reserves/Ground Lease Base Rent/Bond Fees  Ground Lease Base Rent  Bond Monitoring Fee  Replacement Reserve Deposit  Other Required Reserve 1 Deposit  Other Required Reserve 2 Deposit  Subtoal Reserves/Ground Lease Base Rent/Bond Fees  TOTAL OPERATING EXPENSES (w/ Reserves/GL Base Rent/ Bond Fees)  NET OPERATING INCOME (INCOME minus OP EXPENSES)  DEBT SERVICEMUST PAY PAYMENTS ("hard debt"/amortized loans) Hard Debt. First Lender Hard Debt. First Lender Hard Debt. First Lender Hard Debt. Second Lender (HCD Program 0.42% pymt., or other 2nd Lender Other HCD Program, or other 3rd Lender) Hard Debt. Fourth Lender Commercial Hard Debt Service  TOTAL HARD DEBT SERVICE  USES OF CASH FLOW BELOW (This row also shows DSCR.)  USES THAT PRECEDE MOHOD DEBT SERVICE IN WATERFALL Fellow-the-line* Saset Migf Fee; (see policy for limits) Universor Service Fee (alsa "L" Passet Migf Fee; (see policy for limits) Other Payments Non-amortizing Loan Print - Lender 1 (select lender in comments field) Non-amortizing Loan Print - Lender 1 (select lender in comments field) Non-amortizing Loan Print - Lender 1 (select lender in comments field) Non-amortizing Loan Print - Lender 1 (select lender in comments field) Non-amortizing Loan Print - Lender 1 (select lender in comments field) Non-amortizing Loan Print - Lender 1 (select lender in comments field) Non-amortizing Loan Print - Lender 1 (select lender in comments field) Non-amortizing Loan Print - Lender 2 (select lender in comments field) Non-amortizing Loan Print - Lender 1 (select lender in comments field) Non-amortizing Loan Print - Lender 2 (select lender in comments field) Non-amortizing Loan Print - Lender 2 (select lender in comments field) Non-amortizing Loan Print - Lender 2 (select lender in comments field) Deferred Developer Fee	7,446 792,992 0 52,800 0 52,800 845,792 437,043 322,454 0 0 322,454 114,589 1,566 15,750 38,420 76,169 Yes No 33% 676 670 670 670 670 670 670 670 670 670	from 'Commercial Op. Budget'  PUPA:  lease with SFHA paid w/  from 'Commercial Op. Budget'  PUPA: 600  PUPA: 4,966  MOHCD PASS Loan  from 'Commercial Op. Budget'  PUPA:  SFHA Air Rights lease paid from 'Commercial Op. Budget'  PUPA:  PUPA:  SFHA Air Rights lease paid from 'Commercial Op. Budget'  PUPA:  BEHA Air Rights lease paid from 'Commercial Op. Budget'  PUPA:  SFHA Air Rights lease paid from 'Commercial Op. Budget'  PUPA:  BEHA Air Rights lease paid from 'PUPA:  BEHA AIR RIGHTS LEASE AIR RIG	9,011  See line 118  Worksheet; Commercial to Residential allocation: 100%  Min DSCR: 1.00  Mortgage Rate: 5.00%  Term (Years): 30  Supportable 1st Mortgage Pmt: \$8,224,243  Proposed 1st Mortgage Pmt: \$8,224,243  Provide additional comments here, if needed.  Worksheet; Commercial to Residential allocation: 100%  3,664  mresidual cash (1.4% of effective gross income)  Provide additional comments here, if needed.  Provide additional c

Throughline Apartments												
Total # Units:	88		Year 1	Year 2	Year 3	Year 4	Year 5	Year 6	Year 7	Year 8	Year 9	Year 10
			2023	2024	2025	2026	2027	2028	2029	2030	2031	2032
INCOME	% annual increase	Comments (related to annual inc assumptions)	Total	Total	Total	Total	Total	Total	Total	Total	Total	Total
Residential - Tenant Rents Residential - Tenant Assistance Payments (Non-LOSP)	2.0%		327,876 866,988	334,434 884,328	341,122 902,014	347,945 920,055	354,904 938,456	362,002 957,225	369,242 976,369	376,626 995,897	384,159 1,015,815	391,842 1,036,131
Commercial Space	2.0%	from 'Commercial Op. Budget' Worksheet; Commercial to Residential allocation: 100%	163,428	163,428	163,428	166,697	170,030	173,431	176,900	180,438	184,046	187,727
Residential Parking Miscellaneous Rent Income	2.0%		- 640	653	- 666	679	693	707	- 721	- 735	750	- 765
Supportive Services Income Interest Income - Project Operations	2.0%		-	-	-	-	-	-	-	-	-	-
Laundry and Vending	2.0%		1,500	1,530	1,561	1,592	1,624	1,656	1,689	1,723	1,757	1,793
Tenant Charges Miscellaneous Residential Income	2.0%		-	-					-	-	-	-
Other Commercial Income	3.0%	from 'Commercial Op. Budget' Worksheet; Commercial to Residential allocation: 100% Link from Reserve Section below, as	14,832	15,277	15,277	15,277	15,277	15,277	15,735	15,735	15,735	15,735
Withdrawal from Capitalized Reserve (deposit to operating account)  Gross Potential Income	n/a	applicable	1,375,264	1,399,649	1,424,068	1,452,244	1,480,983	1,510,297	1,540,656	1,571,154	1,602,263	1,633,993
Vacancy Loss - Residential - Tenant Rents Vacancy Loss - Residential - Tenant Assistance Payments	n/a	Enter formulas manually per relevant MOH policy; annual incrementing usually not	(16,394)	(16,722)	(17,056)	(17,397)	(17,745)	(18,100)	(18,462)	(18,831)	(19,208)	(19,592)
Vacancy Loss - Residential - Fenant Assistance Payments  Vacancy Loss - Commercial  EFFECTIVE GROSS INCOME	n/a n/a	appropriate	(43,349) (32,686)	(44,216) (81,714)	(45,101) (81,714)	(46,003) (83,348)	(46,923) (85,015)	(47,861) (86,716)	(48,818) (88,450)	(49,795) (90,219)	(50,791) (92,023)	(51,807) (93,864)
OPERATING EXPENSES			1,282,835	1,256,997	1,280,197	1,305,495	1,331,300	1,357,620	1,384,925	1,412,309	1,440,241	1,468,731
Management		1st Year to be set according to HUD										
Management Fee Asset Management Fee	3.0%	schedule. per MOHCD policy	72,405	74,577	76,814	79,119	81,492	83,937	86,455	89,049	91,720	94,472
Sub-total Management Expenses Salaries/Benefits			72,405	74,577	76,814	79,119	81,492	83,937	86,455	89,049	91,720	94,472
Office Salaries Manager's Salary	3.0%		42,715 61,250	43,996 63,088	45,316 64,980	46,676 66,930	48,076 68,937	49,518 71,006	51,004 73,136	52,534 75,330	54,110 77,590	55,733 79,917
Health Insurance and Other Benefits	3.0%		44,721	46,063	47,445	48,868	50,334	51,844	53,399	55,001	56,651	58,351
Other Salaries/Benefits Administrative Rent-Free Unit	3.0%		3,914	4,031	4,152 -	4,277	4,405	4,537	4,674	4,814	4,958	5,107
Sub-total Salaries/Benefits  Administration			152,600	157,178	161,893	166,750	171,753	176,905	182,212	187,679	193,309	199,108
Advertising and Marketing Office Expenses	3.0%		3,000 29,626	3,090 30,515	3,183 31,430	3,278 32,373	3,377 33,344	3,478 34,345	3,582 35,375	3,690 36,436	3,800 37,529	3,914 38,655
Office Rent Legal Expense - Property	3.0%		3,000	3,090	3,183	3,278	3,377	3,478	3,582	3,690	3,800	3,914
Audit Expense	3.0%		23,570	24,277	25,005	25,756	26,528	27,324	28,144	28,988	29,858	30,754
Bookkeeping/Accounting Services Bad Debts	3.0%		10,032 8,393	10,333 8,645	10,643 8,904	10,962 9,171	11,291 9,446	11,630 9,730	11,979 10,022	12,338 10,322	12,708 10,632	13,089 10,951
Miscellaneous Sub-total Administration Expenses	3.0%		6,377 <b>83,998</b>	6,568 <b>86,518</b>	6,765 <b>89,113</b>	6,968 <b>91,787</b>	7,177 <b>94,540</b>	7,393 <b>97,377</b>	7,614 100,298	7,843 103,307	8,078 <b>106,406</b>	8,321 109,598
Utilities Electricity	3.0%		35,166	36,221	37,308	38,427	39,580	40,767	41,990	43,250	44,547	45,884
Water	3.0%		27,523	28,349	29,199	30,075	30,977	31,907	32,864	33,850	34,865	35,911
Gas Sewer	3.0%		15,749 37,850	16,221 38,986	16,708 40,155	17,209 41,360	17,726 42,601	18,257 43,879	18,805 45,195	19,369 46,551	19,950 47,947	20,549 49,386
Sub-total Utilities Taxes and Licenses			116,288	119,777	123,370	127,071	130,883	134,810	138,854	143,020	147,310	151,729
Real Estate Taxes Payroll Taxes	3.0%		6,778 12.926	6,981 13,314	7,191 13,713	7,407 14,125	7,629 14,548	7,858 14,985	8,093 15,434	8,336 15,897	8,586 16,374	8,844 16,865
Miscellaneous Taxes, Licenses and Permits	3.0%		10,149	10,453	10,767	11,090	11,423	11,765	12,118	12,482	12,856	13,242
Sub-total Taxes and Licenses			29,853	30,749	31,671	32,621	33,600	34,608	35,646	36,715	37,817	38,951
Property and Liability Insurance Fidelity Bond Insurance	3.0% 3.0%		87,012 -	89,622	92,311	95,080	97,933	100,871	103,897	107,014	110,224	113,531
Worker's Compensation Director's & Officers' Liability Insurance	3.0%		-	-		-	-	-	-	-	-	-
Sub-total Insurance	0.070		87,012	89,622	92,311	95,080	97,933	100,871	103,897	107,014	110,224	113,531
Maintenance & Repair Payroll	3.0%		65,000	66,950	68,959	71,027	73,158	75,353	77,613	79,942	82,340	84,810
Supplies Contracts	3.0%		101,892	104,949	108,097	111,340	114,680	118,121	121,664	125,314	129,074	132,946
Garbage and Trash Removal Security Payroll/Contract	3.0%		38,498	39,653	40,843	42,068	43,330	44,630	45,969	47,348	48,768	50,231
HVAC Repairs and Maintenance Vehicle and Maintenance Equipment Operation and Repairs	3.0%		-	-	-		-	-	-	-	-	-
Miscellaneous Operating and Maintenance Expenses	3.0%		-	-	-	-	-	-	-	-	-	-
Sub-total Maintenance & Repair Expenses	0.00/		205,390	211,552	217,898	224,435	231,168	238,103	245,246	252,604	260,182	267,987
Supportive Services	3.0%	from 'Commercial Op. Budget' Worksheet; Commercial to Residential allocation: 100%	38,000	39,140	40,314	41,524	42,769	44,052	45,374	46,735	48,137	49,581
Commercial Expenses		Commercial to Residential allocation: 100%	700.000	7,669	7,899	8,136	8,381	8,632	8,891	9,158	9,432	9,715
TOTAL OPERATING EXPENSES PUPA (w/o Reserves/GL Base Rent/Bond Fees)			792,992 9,011	816,782	841,285	866,524	892,519	919,295	946,874	975,280	1,004,539	1,034,675
Reserves/Ground Lease Base Rent/Bond Fees Ground Lease Base Rent	1		-	Note: Hidden co	olumns are in be	etween total colu	mns. To update/	delete values in y	vellow cells, man	ipulate each cell -	rather than drag	ging across mu
Bond Monitoring Fee Replacement Reserve Deposit			52,800	52,800	52,800	52,800	52,800	52,800	- 52,800	- 52,800	52,800	52,800
Operating Reserve Deposit			-	-	-	-	-	-	-	-	-	-
Other Required Reserve 1 Deposit Other Required Reserve 2 Deposit		to a Communication of the state	-	-	-	-	-	-	-	-	-	-
Required Reserve Deposit/s, Commercial Sub-total Reserves/Ground Lease Base Rent/Bond Fees		from 'Commercial Op. Budget' Worksheet; Commercial to Residential allocation: 100%	52,800	52,800	- 52,800	52.800	52,800	52,800	- 52,800	- 52,800	52,800	52,800
TOTAL OPERATING EXPENSES (w/ Reserves/GL Base Rent/ Bon	d Fees)		845,792	52,800 869.582	52,800 894.085	919,324	945,319	972.095	999,674	1,028,080	1,057,339	1,087,475
PUPA (w/ Reserves/GL Base Rent/Bond Fees)			9,611	,				,,,,,	,			
NET OPERATING INCOME (INCOME minus OP EXPENSES)  DEBT SERVICE/MUST PAY PAYMENTS ("hard debt"/amortized lo	ane)		437,043	387,415	386,112	386,172	385,980	385,525	385,252 rellow cells, man	384,229	382,902	381,256
Hard Debt - First Lender	1	Enter comments re: annual increase, etc.	322,454	322,454	322,454	322,454	322,454	322,454	322,454	322,454	322,454	322,454
Hard Debt - Second Lender (HCD Program 0.42% pymt, or other 2nd I Hard Debt - Third Lender (Other HCD Program, or other 3rd Lender)	_ender)	Enter comments re: annual increase, etc.  Enter comments re: annual increase, etc.	-	-	-	-	-	-	-	-		-
Hard Debt - Fourth Lender		Enter comments re: annual increase, etc. from 'Commercial Op. Budget' Worksheet;	-	-	-	-	-	-	-	-	-	-
Commercial Hard Debt Service TOTAL HARD DEBT SERVICE	]	Commercial to Residential allocation: 100%	322,454	322,454	322,454	322,454	322,454	322,454	322,454	322,454	322,454	322,454
CASH FLOW (NOI minus DEBT SERVICE)			114,589	64,961	63,658	63,718	63,526	63,071	62,798	61,775	60,448	58,802
USES OF CASH FLOW BELOW (This row also shows DSCR.)		DSCR:	1.355	1.201	1.197	1.198	1.197	1.196	1.195	1.192	1.187	1.182
"Below-the-line" Asset Mgt fee (uncommon in new projects, see policy)	3.5%	per MOHCD policy	22,670	Note: Hidden co 23,460	olumns are in be 24,280	etween total colu 25,130	mns. To update/ 26,000	delete values in y 26,900	vellow cells, man 27,840	ipulate each cell 28,800	rather than drag 29,800	ging across mu 30,840
Partnership Management Fee (see policy for limits) Investor Service Fee (aka "LP Asset Mgt Fee") (see policy for limits)	0.0%	per MOHCD policy per MOHCD policy no annual increase	-									
Other Payments Non-amortizing Loan Pmnt - Lender 1		2% Enter comments re: annual increase, etc.	15,750									
Non-amortizing Loan Pmnt - Lender 2		Enter comments re: annual increase, etc.  Enter comments re: annual increase, etc.										
Deferred Developer Fee (Enter amt <= Max Fee from row 131)  TOTAL PAYMENTS PRECEDING MOHCD	J		38,420	23,460	24,280	25,130	26,000	26,900	27,840	28,800	29,800	30,840
RESIDUAL RECEIPTS (CASH FLOW minus PAYMENTS PRECEDI	ис монс	)	76,169	41,501	39,378	38,588	37,526	36,171	34,958	32,975	30,648	27,962
Does Project have a MOHCD Residual Receipt Obligation? Will Project Defer Developer Fee?	Yes No											
Residual Receipts split for all years Lender/Owner	67% / 33%											
		1	J									
MOHCD RESIDUAL RECEIPTS DEBT SERVICE	Dist. Soft Debt Loans											
		Allocation per pro rata share of all soft debt										
MOHCD Residual Receipts Amount Due Proposed MOHCD Residual Receipts Amount to Loan Repayment	100.00%	loans, and MOHCD residual receipts policy	50,779 50,779	27,667 27,667	26,252 26,252	25,725 25,725	25,018 25,018	24,114 24,114	23,305 23,305	21,983 21,983	20,432	18,641 18,641
Proposed MOHCD Residual Receipts Amount to Residual Ground Lease		Proposed Total MOHCD Amt Due less Loan Repayment										
NON-MOHCD RESIDUAL RECEIPTS DEBT SERVICE			-	-	-				-	-	-	
HCD Residual Receipts Amount Due Lender 4 Residual Receipts Due	0.00% 0.00%	No HCD Financing	-	-	-	-	-	-	-	-	-	-
Lender 5 Residual Receipts Due	0.00%		-	-	-	-	-	-	-	-	-	-
Total Non-MOHCD Residual Receipts Debt Service REMAINDER (Should be zero unless there are distributions			•	-		-	•	•	-		•	•
below)	1		25,390	13,834	13,126	12,863	12,509	12,057	11,653	10,992	10,216	9,321
Owner Distributions/Incentive Management Fee Other Distributions/Uses			25,390	13,834	13,126	12,863	12,509	12,057	11,653	10,992	10,216	9,321
Final Balance (should be zero)			-	-		-	-	-	-	-	-	
REPLACEMENT RESERVE - RUNNING BALANCE Replacement Reserve Starting Balance				52,800	105,600	158,400	211,200	264,000	316,800	369,600	422,400	475,200
Replacement Reserve Deposits Replacement Reserve Withdrawals (ideally tied to CNA)			52,800	52,800	52,800	52,800	52,800	52,800	52,800	52,800	52,800	52,800
Replacement Reserve Interest			-	-	447		-	****	***	-		
RR Running Balance		RR Balance/Unit	<b>52,800</b> \$600	105,600 \$1,200	158,400 \$1,800	211,200 \$2,400	<b>264,000</b> \$3,000	<b>316,800</b> \$3,600	369,600 \$4,200	<b>422,400</b> \$4,800	<b>475,200</b> \$5,400	<b>528,000</b> \$6,000
OPERATING RESERVE - RUNNING BALANCE Operating Reserve Starting Balance	]					-	-		_ 1		_	-
			-	-		-	-	-	-	-		-
Operating Reserve Deposits												
Operating Reserve Withdrawals Operating Reserve Interest												
Operating Reserve Withdrawals Operating Reserve Interest  OR Running Balance	OR Balance a	s a % of Prior Yr Op Exps + Debt Service	-	- 0.0%	- 0.0%	- 0.0%	- 0.0%	- 0.0%	- 0.0%	- 0.0%	- 0.0%	- 0.0%
Operating Reserve Withdrawals Operating Reserve Interest OR Running Balance OTHER REQUIRED RESERVE 1 - RUNNING BALANCE	OR Balance a	s a % of Prior Yr Op Exps + Debt Service	-	- 0.0%	- 0.0%		0.0%	- 0.0%	- 0.0%	- 0.0%		- 0.0%
Operating Reserve Withdrawals Operating Reserve Interest  OR Running Balance OTHER REQUIRED RESERVE 1 - RUNNING BALANCE Other Reserve 1 Starting Balance Other Reserve 1 Deposits	OR Balance a	s a % of Prior Yr Op Exps + Debt Service	-	- 0.0% - -	- 0.0% - -		- 0.0% - -	- 0.0% - -	- 0.0% - -	- 0.0% - -		- 0.0% - -
Operating Reserve Withdrawals Operating Reserve Interest  OR Running Balance  OTHER REQUIRED RESERVE 1 - RUNNING BALANCE  Other Reserve 1 Starting Balance Other Reserve 1 Deposits Other Reserve 1 Deposits Other Reserve 1 Withdrawals Other Reserve 1 Interest	OR Balance ε	s a % of Prior Yr Op Exps + Debt Service	-	0.0%	- 0.0% - -		- 0.0% - -	- 0.0% - -	- 0.0% - -	- 0.0% - -		- 0.0% - -
Operating Reserve Withdrawals Operating Reserve Interest  OR Running Balance OTHER REQUIRED RESERVE 1 - RUNNING BALANCE Other Reserve 1 Starting Balance Other Reserve 1 Deposits Other Reserve 1 Deposits Other Reserve 1 Withdrawals Other Reserve 1 Interest  Other Reserve 1 Running Balance	OR Balance a	s a % of Prior Yr Op Exps + Debt Service	-	- 0.0%	- 0.0%		- 0.0%	- 0.0% - -	- 0.0%	- 0.0%		- 0.0%
Operating Reserve Withdrawals Operating Reserve Interest  OR Running Balance  OTHER REQUIRED RESERVE 1 - RUNNING BALANCE  Other Reserve 1 Starting Balance Other Reserve 1 Deposits Other Reserve 1 Deposits Other Reserve 1 Withdrawals Other Reserve 1 Interest	OR Balance a	s a % of Prior Yr Op Exps + Debt Service	-	- 0.0%			0.0%		- 0.0%	- 0.0%		- 0.0%

MOHCD Proforma - 20 Year Cash Flow

			Year 1	Year 2	Year 3	Year 4	Year 5	Year 6	Year 7	Year 8	Year 9	Year 10	
			2023	2024	2025	2026	2027	2028	2029	2030	2031	2032	
	% annual	Comments									1		
INCOME	increase	(related to annual inc assumptions)	Total										
Other Reserve 2 Interest													

Other Required Reserve 2 Running Balance

T-4-1#11-4-												
Total # Units:	88		Year 11	Year 12	Year 13	Year 14	Year 15	Year 16	Year 17	Year 18	Year 19	Year 20
	% annual	Comments	2033	2034	2035	2036	2037	2038	2039	2040	2041	2042
Residential - Tenant Rents Residential - Tenant Assistance Payments (Non-LOSP)	2.0% 2.0%	(related to annual inc assumptions)	Total 399,679 1,056,854	Total 407,673 1,077,991	Total 415,826 1,099,550	Total 424,143 1,121,541	Total 432,625 1,143,972	Total 441,278 1,166,852	Total 450,103 1,190,189	Total 459,106 1,213,993	Total 468,288 1,238,272	Total 477,653 1,263,038
Commercial Space Residential Parking	2.0%	from 'Commercial Op. Budget' Worksheet; Commercial to Residential allocation: 100%	191,482	195,312	199,218	203,202	207,266	211,412	215,640	219,953	224,352	228,839
Miscellaneous Rent Income Supportive Services Income	2.0%		780	796	812	828	844	861	879	896	914	932
Interest Income - Project Operations Laundry and Vending	2.0%		1,828	1,865	1,902	- 1,940	- 1,979	2,019	2,059	2,100	- 2,142	2,185
Tenant Charges Miscellaneous Residential Income	2.0%	from 'Commercial Op. Budget' Worksheet;	-	-	-	-	-	-	-	-	-	-
Other Commercial Income  Withdrawal from Capitalized Reserve (deposit to operating account)	3.0% n/a	Commercial to Residential allocation: 100% Link from Reserve Section below, as applicable	15,735	16,207	16,207	16,207	16,207	16,207	16,694	16,694	16,694	16,694
Gross Potential Income Vacancy Loss - Residential - Tenant Rents	n/a	Enter formulas manually per relevant MOH policy; annual incrementing usually not	1,666,358 (19,984)	1,699,843 (20,384)	1,733,516 (20,791)	1,767,862 (21,207)	1,802,895 (21,631)	1,838,629 (22,064)	1,875,563 (22,505)	1,912,741 (22,955)	1,950,662 (23,414)	1,989,341 (23,883)
Vacancy Loss - Residential - Tenant Assistance Payments Vacancy Loss - Commercial  EFFECTIVE GROSS INCOME	n/a n/a	appropriate	(52,843) (95,741) 1,497,791	(53,900) (97,656) 1,527,904	(54,978) (99,609) 1,558,138	(56,077) (101,601) 1,588,976	(57,199) (103,633) 1,620,432	(58,343) (105,706) 1,652,516	(59,509) (107,820) 1,685,729	(60,700) (109,976) 1,719,109	(61,914) (112,176) 1,753,158	(63,152) (114,419) 1,787,887
OPERATING EXPENSES Management												
Management Fee Asset Management Fee	3.0%	1st Year to be set according to HUD schedule.  per MOHCD policy	97,306	100,225	103,232	106,329	109,519	112,805	116,189	119,674	123,265	126,963
Sub-total Management Expenses Salaries/Benefits	i		97,306	100,225	103,232	106,329	109,519	112,805	116,189	119,674	123,265	126,963
Office Salaries Manager's Salary Health Insurance and Other Benefits	3.0% 3.0% 3.0%		57,405 82,315 60,101	59,128 84,784 61,904	60,901 87,328 63,761	62,728 89,948 65,674	64,610 92,646 67,645	66,549 95,426 69,674	68,545 98,288 71,764	70,601 101,237 73,917	72,719 104,274 76,135	74,901 107,402 78,419
Other Salaries/Benefits Administrative Rent-Free Unit	3.0%		5,260	5,418	5,580	5,748	5,920	6,098	6,281	6,469	6,663	6,863
Sub-total Salaries/Benefits Administration		T	205,082	211,234	217,571	224,098	230,821	237,746	244,878	252,225	259,791	267,585
Advertising and Marketing Office Expenses Office Rent	3.0% 3.0% 3.0%		4,032 39,815	4,153 41,009	4,277 42,240	4,406 43,507	4,538 44,812	4,674 46,156	4,814 47,541	4,959 48,967	5,107 50,436	5,261 51,949
Legal Expense - Property Audit Expense	3.0%		4,032 31,676	4,153 32,626	4,277 33,605	4,406 34,613	4,538 35,652	4,674 36,721	4,814 37,823	4,959 38,958	5,107 40,126	5,261 41,330
Bookkeeping/Accounting Services Bad Debts Miscellaneous	3.0% 3.0% 3.0%		13,482 11,279	13,887 11,618	14,303 11,966	14,732 12,325	15,174 12,695	15,630 13,076	16,098 13,468	16,581 13,872	17,079 14,289	17,591 14,717
Sub-total Administration Expenses Utilities			8,570 112,886	8,827 116,273	9,092 119,761	9,365 123,354	9,646 <b>127,055</b>	9,935 130,866	10,233 134,792	10,540 138,836	10,856 143,001	11,182 147,291
Electricity Water	3.0%		47,260 36,989	48,678 38,098	50,138 39,241	51,642 40,418	53,192 41,631	54,787 42,880	56,431 44,166	58,124 45,491	59,868 46,856	61,664 48,262
Gas Sewer Sub-total Utilities	3.0%		21,165 50,867 <b>156,281</b>	21,800 52,393 <b>160,970</b>	22,454 53,965 <b>165,799</b>	23,128 55,584 170,773	23,822 57,252 175,896	24,536 58,969 181,173	25,273 60,738 186,608	26,031 62,560 <b>192,206</b>	26,812 64,437 197,973	27,616 66,370 <b>203,912</b>
Taxes and Licenses Real Estate Taxes	3.0%		9,109	9,382	9,664	9,954	10,252	10,560	10,877	11,203	11,539	11,885
Payroll Taxes Miscellaneous Taxes, Licenses and Permits	3.0%		17,371 13,639	17,893 14,049	18,429 14,470	18,982 14,904	19,552 15,351	20,138 15,812	20,742 16,286	21,365 16,775	22,006 17,278	22,666 17,796
Sub-total Taxes and Licenses Insurance Property and Liability Insurance	3.0%		<b>40,120</b> 116,937	<b>41,324</b> 120,445	<b>42,563</b> 124,058	127,780	<b>45,155</b> 131,613	<b>46,510</b> 135,562	<b>47,905</b> 139,629	<b>49,342</b> 143,818	<b>50,823</b> 148,132	<b>52,347</b> 152,576
Fidelity Bond Insurance Worker's Compensation	3.0%		-	-	-	-	-	-		-	-	-
Director's & Officers' Liability Insurance  Sub-total Insurance  Maintenance & Repair	3.0%		116,937	120,445	124,058	127,780	131,613	135,562	139,629	143,818	148,132	152,576
Payroll Supplies	3.0%		87,355	89,975	92,674	95,455	98,318	101,268	104,306	107,435	110,658	113,978
Contracts Garbage and Trash Removal	3.0%		136,934 51,738	141,042 53,290	145,274 54,889	149,632 56,536	154,121 58,232	158,744 59,979	163,507 61,778	168,412 63,631	173,464 65,540	178,668 67,506
Security Payroll/Contract HVAC Repairs and Maintenance Vehicle and Maintenance Equipment Operation and Repairs	3.0% 3.0% 3.0%		-	-	-	-	-	-	-	-	-	
Miscellaneous Operating and Maintenance Expenses Sub-total Maintenance & Repair Expenses	3.0%		276,027	284,308	292,837	301,622	- 310,671	- 319,991	329,591	339,478	349,663	360,153
Supportive Services	3.0%	from 'Commercial Op. Budget' Worksheet; Commercial to Residential allocation: 100%	51,069	52,601	54,179	55,804	57,478	59,203	60,979	62,808	64,692	66,633
Commercial Expenses TOTAL OPERATING EXPENSES		Commercial to Residential allocation: 100%	10,007 1,065,715	10,307 1,097,686	10,616 1,130,617	10,935	11,263 1,199,472	11,601 1,235,456	11,949	12,307 1,310,695	12,676 1,350,016	13,057 1,390,516
PUPA (w/o Reserves/GL Base Rent/Bond Fees) Reserves/Ground Lease Base Rent/Bond Fees	)		iple cells.									
Ground Lease Base Rent Bond Monitoring Fee Replacement Reserve Deposit			52,800	52,800	52,800	52,800	52,800	52,800	52,800	52,800	52,800	52,800
Operating Reserve Deposit Other Required Reserve 1 Deposit			-	-	-	-		-	-	-		-
Other Required Reserve 2 Deposit  Required Reserve Deposit/s, Commercial		from 'Commercial Op. Budget' Worksheet; Commercial to Residential allocation: 100%	-	-	-	-	-	-	-	-	-	-
Sub-total Reserves/Ground Lease Base Rent/Bond Fees TOTAL OPERATING EXPENSES (w/ Reserves/GL Base Rent/ Bor	nd Fees)		52,800 1,118,515	52,800 1,150,486	52,800 1,183,417	52,800 1,217,335	52,800 1,252,272	52,800 1,288,256	52,800 1,325,319	52,800 1,363,495	52,800 1,402,816	52,800 1,443,316
PUPA (w/ Reserves/GL Base Rent/Bond Fees NET OPERATING INCOME (INCOME minus OP EXPENSES)	)		379,276	377,418	374,721	371,641	368,160	364,261	360,409	355,614	350,342	344,571
DEBT SERVICE/MUST PAY PAYMENTS ("hard debt"/amortized to Hard Debt - First Lender		Enter comments re: annual increase, etc. Enter comments re: annual increase, etc.	322,454	322,454	322,454	322,454	322,454	322,454	322,454	322,454	322,454	322,454
Hard Debt - Second Lender (HCD Program 0.42% pymt, or other 2nd Hard Debt - Third Lender (Other HCD Program, or other 3rd Lender) Hard Debt - Fourth Lender	Lender)	Enter comments re: annual increase, etc.  Enter comments re: annual increase, etc.  Enter comments re: annual increase, etc.	-	-	-	-	-	-		-	-	
Commercial Hard Debt Service  TOTAL HARD DEBT SERVICE	]	from 'Commercial Op. Budget' Worksheet; Commercial to Residential allocation: 100%	322,454	322,454	322,454	322,454	322,454	322,454	322,454	322,454	322,454	322,454
CASH FLOW (NOI minus DEBT SERVICE)			56,822	54,964	52,267	49,187	45,706	41,807	37,955	33,160	27,888	22,117
USES OF CASH FLOW BELOW (This row also shows DSCR.) USES THAT PRECEDE MOHCD DEBT SERVICE IN WATERFALL	3.5%		1.176 iple cells.	1.17	1.162	1.153	1.142	1.13	1.118	1.103	1.086	1.069
"Below-the-line" Asset Mgt fee (uncommon in new projects, see policy) Partnership Management Fee (see policy for limits) Investor Service Fee (aka "LP Asset Mgt Fee") (see policy for limits)	0.0%	per MOHCD policy per MOHCD policy per MOHCD policy per MOHCD policy no annual increase	31,900	33,000	34,150	35,340	36,570	37,850	39,170	40,540	41,950	43,410
Other Payments Non-amortizing Loan Pmnt - Lender 1		2% Enter comments re: annual increase, etc.										
Non-amortizing Loan Pmnt - Lender 2 Deferred Developer Fee (Enter amt <= Max Fee from row 131)	1	Enter comments re: annual increase, etc.										
TOTAL PAYMENTS PRECEDING MOHCO RESIDUAL RECEIPTS (CASH FLOW minus PAYMENTS PRECEDI	NG MOHCE	)	<u>31,900</u> 24,922	<u>33,000</u> 21,964	<u>34,150</u> 18,117	35,340 13,847	<u>36,570</u> 9,136	<u>37,850</u> 3,957	39,170 (1,215)	<u>40,540</u> (7,380)	(14,062)	<u>43,410</u> (21,293
Does Project have a MOHCD Residual Receipt Obligation? Will Project Defer Developer Fee? Residual Receipts split for all years Lender/Owner	Yes No	1										
	67% / 33%											
	67% / 33%	1										
MOHCD RESIDUAL RECEIPTS DEBT SERVICE	Dist. Soft Debt Loans	1	-	-	-	-	-					
MOHCD Residual Receipts Amount Due	Dist. Soft	Allocation per pro rata share of all soft debt loams, and MOHCD residual receipts policy	16,615	14,642	12,078	9,231	6,091	2,638		-	-	
	Dist. Soft Debt Loans	Allocation per pro rata share of all soft debt loans, and MOHCD residual receipts policy Proposed Total MOHCD Amt Due less Loan	16,615 16,615	14,642 14,642	12,078 12,078	9,231 9,231	6,091 6,091	2,638 2,638				-
MOHCD Residual Receipts Amount Due Proposed MOHCD Residual Receipts Amount to Loan Repayment Proposed MOHCD Residual Receipts Amount to Residual Ground Lease NON-MOHCD RESIDUAL RECEIPTS DEBT SERVICE	Dist. Soft Debt Loans	Allocation per pro rata share of all soft debt toams, and MOHCD residual receipts policy Proposed Total MOHCD Amt Due less Loan Repayment								-		-
MOHCD Residual Receipts Amount Due Proposed MOHCD Residual Receipts Amount to Loan Repayment Proposed MOHCD Residual Receipts Amount to Residual Ground Lease NON-MOHCD RESIDUAL RECEIPTS DEBT SERVICE HCD Residual Receipts Amount Due Lender 4 Residual Receipts Due Lender 5 Residual Receipts Due	Dist. Soft Debt Loans 100.00% 0.00% 0.00%	Allocation per pro rata share of all soft debt loans, and MOHCD residual receipts policy Proposed Total MOHCD Amt Due less Loan							-	-	-	
MOHCD Residual Receipts Amount Due Proposed MOHCD Residual Receipts Amount to Loan Repayment Proposed MOHCD Residual Receipts Amount to Residual Ground Lease NON-MOHCD RESIDUAL RECEIPTS DEBT SERVICE HCD Residual Receipts Amount Due Lender 4 Residual Receipts Due Lender 4 Residual Receipts Due	Dist. Soft Debt Loans 100.00% 0.00% 0.00%	Allocation per pro rata share of all soft debt toams, and MOHCD residual receipts policy Proposed Total MOHCD Amt Due less Loan Repayment				9,231 - - - - -	6,091 - - - - -		-			-
MOHCD Residual Receipts Amount Due Proposed MOHCD Residual Receipts Amount to Loan Repayment Proposed MOHCD Residual Receipts Amount to Residual Ground Lease NON-MOHCD RESIDUAL RECEIPTS DEBT SERVICE HCD Residual Receipts Amount Due Lender a Residual Receipts Due Lender a Residual Receipts Due Lender S Residual Receipts Due Control Non-MOHCD Residual Receipts Debt Service REMAINDER (Should be zero unless there are distributions below) Owner Distributions/incentive Management Fee	Dist. Soft Debt Loans 100.00% 0.00% 0.00%	Allocation per pro rata share of all soft debt toams, and MOHCD residual receipts policy Proposed Total MOHCD Amt Due less Loan Repayment				9,231 - - -	6,091 - - -					-
MOHCD Residual Receipts Amount Due Proposed MOHCD Residual Receipts Amount to Loan Repayment Proposed MOHCD Residual Receipts Amount to Residual Ground Lease  NON-MOHCD RESIDUAL RECEIPTS DEBT SERVICE HCD Residual Receipts Amount Due Lender 4 Residual Receipts Due Lender 4 Residual Receipts Due Lender 5 Residual Receipts Due Total Non-MOHCD Residual Receipts Debt Service REMAINDER (Should be zero unless there are distributions below) Owner Distributions/Incentive Management Fee Other Distributions/Uses Final Balance (should be zero)	Dist. Soft Debt Loans 100.00% 0.00% 0.00%	Allocation per pro rata share of all soft debt toams, and MOHCD residual receipts policy Proposed Total MOHCD Amt Due less Loan Repayment		14,642 	- - - - - - - - - - - - -	9,231	- - - - - - - - - 3,045	2,638 - - - - - - - 1,319			- - - - - - - -	
MOHCD Residual Receipts Amount Due Proposed MOHCD Residual Receipts Amount to Loan Repayment Proposed MOHCD Residual Receipts Amount to Residual Ground Lease  NON-MOHCD RESIDUAL RECEIPTS DEBT SERVICE HCD Residual Receipts Amount Due Lender 4 Residual Receipts Due Lender 4 Residual Receipts Due Lender 5 Residual Receipts Due Total Non-MOHCD Residual Receipts Debt Service REMAINDER (Should be zero unless there are distributions below) Owner Distributions/Incentive Management Fee Other Distributions/Uses	Dist. Soft Debt Loans 100.00% 0.00% 0.00%	Allocation per pro rata share of all soft debt toams, and MOHCD residual receipts policy Proposed Total MOHCD Amt Due less Loan Repayment	16,615 - - - - - - - - 8,307 8,307	14,642 - - - - - - - 7,321 7,321	- - - - - - - - - - - - -	9,231 - - - - - - - - 4,616	6,091 - - - - - - - 3,045	2,638 - - - - - - - - 1,319		897,600		
MOHCD Residual Receipts Amount Due Proposed MOHCD Residual Receipts Amount to Loan Repayment Proposed MOHCD Residual Receipts Amount to Residual Ground Lease  NON-MOHCD RESIDUAL RECEIPTS DEBT SERVICE HCD Residual Receipts Amount Due Lender 4 Residual Receipts Due Lender 5 Residual Receipts Due Total Non-MOHCD Residual Receipts Debt Service REMAINDER (Should be zero unless there are distributions below) Owner Distributions/Incentive Management Fee Other Distributions/Uses Final Balance (should be zero)  REPLACEMENT RESERVE - RUNNING BALANCE Replacement Reserve Deposits Replacement Reserve Withdrawals Replacement Reserve Uthdrawals Replacement Reserve Hoposits Replacement Reserve Hoposits	Dist. Soft Debt Loans 100.00% 0.00% 0.00%	Allocation per pro rata share of all soft debt toams, and MOHCD residual receipts policy Proposed Total MOHCD Amt Due less Loan Repayment	16,615 	14,642 - - - - - - - - - - - - - - - - - - -	12,078 	9,231 - - - - - - - - - - - - - - - - - - -	6,091 - - - - - - 3,045 3,045 - - 739,200 52,800	2,638 	52,800	52,800	52,800	52,800
MOHCD Residual Receipts Amount Due Proposed MOHCD Residual Receipts Amount to Loan Repayment Proposed MOHCD Residual Receipts Amount to Residual Ground Lease  NON-MOHCD RESIDUAL RECEIPTS DEBT SERVICE HCD Residual Receipts Amount Due Lender 4 Residual Receipts Due Lender 4 Residual Receipts Due Total Non-MOHCD Residual Receipts Debt Service REMAINDER (Should be zero unless there are distributions below) Owner Distributions/Incentive Management Fee Other Distributions/Uses Final Balance (should be zero) REPLACEMENT RESERVE - RUNNING BALANCE Replacement Reserve Videnwals (deally tied to CNA)	Dist. Soft Debt Loans 100.00% 0.00% 0.00%	Allocation per pro rata share of all soft debt toams, and MOHCD residual receipts policy Proposed Total MOHCD Amt Due less Loan Repayment	16,615 - - - - - - - 8,307 8,307	14,642 - - - - - - 7,321 7,321 - - 580,800	12,078 - - - - - - - - - - - - - - - - - - -	9,231 - - - - - - 4,616 4,616	6,091 - - - - - 3,045 3,045	2,638 				1,056,000
MOHCD Residual Receipts Amount Due Proposed MOHCD Residual Receipts Amount to Loan Repayment Proposed MOHCD Residual Receipts Amount to Residual Ground Lease  NON-MOHCD RESIDUAL RECEIPTS DEBT SERVICE HCD Residual Receipts Amount Due Lender A Residual Receipts Due Lender A Residual Receipts Due Lender S Residual Receipts Due Lender S Residual Receipts Due Total Non-MOHCD Residual Receipts Debt Service REMAINDER (Should be zero unless there are distributions below) Owner Distributions/Incentive Management Fee Other Distributions/Incentive Management Fee Final Balance (should be zero) REPLACEMENT RESERVE - RUNNING BALANCE Replacement Reserve Deposits Replacement Reserve Withdrawals (ideally lied to CNA) Replacement Reserve Herest  RR Running Balance OPERATING RESERVE - RUNNING BALANCE Operating Reserve Starting Balance OPERATING RESERVE - RUNNING BALANCE Operating Reserve Starting Balance	Dist. Soft Debt Loans 100.00% 0.00% 0.00%	Allocation per pro rata share of all soft debt loans, and MOHCD residual receipts policy Proposed Total MOHCD Amt Due less Loan Repayment No HCD Financing	16,615 	14,642 	12,078 	9,231 - - - - - - - - - - - - - - - - - - -	6,091 	2,638 	52,800 - 897,600	52,800 - 950,400	52,800 - 1,003,200	1,056,000
MOHCD Residual Receipts Amount Due Proposed MOHCD Residual Receipts Amount to Loan Repayment Proposed MOHCD Residual Receipts Amount to Residual Ground Lease  NON-MOHCD RESIDUAL RECEIPTS DEBT SERVICE HCD Residual Receipts Amount Due Lender A Residual Receipts Due Lender A Residual Receipts Due Lender S Residual Receipts Due Total Non-MOHCD Residual Receipts Debt Service REMAINDER (Should be zero unless there are distributions below) Owner Distributions/Incentive Management Fee Other Distributions/Incentive Management Fee Final Balance (should be zero) REPLACEMENT RESERVE - RUNNING BALANCE Replacement Reserve Deposits Replacement Reserve Hindrawals (ideally lied to CNA) Replacement Reserve Interest  RR Running Balance OPERATING RESERVE - RUNNING BALANCE Operating Reserve Starting Balance OPERATING RESERVE - RUNNING BALANCE Operating Reserve Starting Balance OPERATING RESERVE - RUNNING BALANCE Operating Reserve Deposits Operating Reserve Deposits Operating Reserve Deposits Operating Reserve Interest	Dist. Soft Debt Loans 100.00% 0.00% 0.00%	Allocation per pro rata share of all soft debt loans, and MOHCD residual receipts policy Proposed Total MOHCD Amt Due less Loan Repayment No HCD Financing	16,615 	14,642 	12,078 	9,231 	6,091 - - - - - 3,045 3,045 - 739,200 52,800 792,000	2,638 	52,800 - 897,600 \$10,200	950,400 \$10,800	52,800 - 1,003,200	
MOHCD Residual Receipts Amount Due Proposed MOHCD Residual Receipts Amount to Loan Repayment Proposed MOHCD Residual Receipts Amount to Residual Ground Lease  NON-MOHCD RESIDUAL RECEIPTS DEBT SERVICE HCD Residual Receipts Amount Due Lender 4 Residual Receipts Due Lender 4 Residual Receipts Due Lender 5 Residual Receipts Due REMAINDER (\$hould be zero unless there are distributions below) Coher Distributions/Incentive Management Fee Other Distributions/Uses Final Balance (should be zero Other Distributions/Uses Final Balance (should be zero REPLACEMENT RESERVE - RUNNING BALANCE Replacement Reserve Vitaring Balance Replacement Reserve Withdrawals (ideally tied to CNA) Replacement Reserve Interest  RR Running Balance OPERATING RESERVE - RUNNING BALANCE Operating Reserve Starting Balance Operating Reserve Starting Balance Operating Reserve Withdrawals	Dist. Soft Debt Loans 100.00% 0.00% 0.00%	Allocation per pro rata share of all soft debt loans, and MOHCD residual receipts policy Proposed Total MOHCD Amt Due less Loan Repayment No HCD Financing	16,615 	14,642 	12,078 	9,231 	6,091 - - - - - 3,045 3,045 - 739,200 52,800 792,000	2,638 	52,800 - 897,600 \$10,200	950,400 \$10,800	52,800 - 1,003,200	52,800 - 1,056,000 \$12,000
MOHCD Residual Receipts Amount Due Proposed MOHCD Residual Receipts Amount to Loan Repayment Proposed MOHCD Residual Receipts Amount to Residual Ground Lease NON-MOHCD RESIDUAL RECEIPTS DEBT SERVICE HCD Residual Receipts Amount Due Lender 4 Residual Receipts Due Total Non-MOHCD Residual Receipts Debt Service REMAINDER (Should be zero unless there are distributions below) Owner Distributions/Incentive Management Fee Other Distributions/Incentive Management Fee Other Distributions/Incentive Management Reserve Replacement Reserve Starting Balance Replacement Reserve Starting Balance Replacement Reserve Unitersit Replacement Reserve Interest RR Running Balance OPERATING RESERVE - RUNNING BALANCE Operating Reserve Beposits Operating Reserve Starting Balance OPERATING RESERVE - RUNNING BALANCE Operating Reserve Starting Balance OPERATING RESERVE - RUNNING BALANCE Operating Reserve Peposits Operating Reserve Peposits Operating Reserve Peposits Operating Reserve Interest  OR Running Balance OTHER REQUIRED RESERVE 1 - RUNNING BALANCE Other Reserve 1 Starting Balance OTHER RESERVE 1 RESERVE 1 - RUNNING BALANCE Other Reserve 1 Deposits	Dist. Soft Debt Loans 100.00% 0.00% 0.00%	Allocation per pro rata share of all soft debt toans, and MOHCD residual receipts policy Proposed Total MOHCD Amt Due less Loan Repayment No HCD Financing  RR Balance/Unit	16,615 	14,642 	12,078 	9,231 	3,045 3,045 3,045 739,200 52,800 59,000	2,638 	52,800 - 897,600 \$10,200	52,800  950,400 \$10,800	52,800 - 1,003,200 \$11,400	52,800 - 1,056,000 \$12,000
MOHCD Residual Receipts Amount Due Proposed MOHCD Residual Receipts Amount to Loan Repayment Proposed MOHCD Residual Receipts Amount to Residual Ground Lease NON-MOHCD RESIDUAL RECEIPTS DEBT SERVICE HCD Residual Receipts Amount Due Lender A Residual Receipts Due Total Non-MOHCD Residual Receipts Debt Service REMAINDER (Should be zero unless there are distributions below) Owner Distributions/Incentive Management Fee Other Distributions/Incentive Management Fee Other Distributions/Incentive Management Fee Replacement (should be zero) REPLACEMENT RESERVE - RUNNING BALANCE Replacement Reserve Deposits Replacement Reserve Unithdrawals (deally tied to CNA) Replacement Reserve Leposits Replacement Reserve Leposits Replacement Reserve Deposits Operating Reserve Starting Balance Operating Reserve Deposits Operating Reserve Deposits Operating Reserve Deposits Operating Reserve Deposits Operating Reserve Interest OR Running Balance OTHER REQUIRED RESERVE 1 - RUNNING BALANCE	Dist. Soft Debt Loans 100.00% 0.00% 0.00%	Allocation per pro rata share of all soft debt toans, and MOHCD residual receipts policy Proposed Total MOHCD Amt Due less Loan Repayment No HCD Financing  RR Balance/Unit	16,615 	14,642 	12,078 	9,231 	3,045 3,045 3,045 3,045 52,800 52,800 52,800	2,638 	52,800 - 897,600 \$10,200	52,800  950,400 \$10,800	52,800 - 1,003,200 \$11,400	\$12,000
MOHCD Residual Receipts Amount Due Proposed MOHCD Residual Receipts Amount to Loan Repayment Proposed MOHCD Residual Receipts Amount to Residual Ground Lease  NON-MOHCD RESIDUAL RECEIPTS DEBT SERVICE HCD Residual Receipts Amount Due Lender 4 Residual Receipts Due Total Non-MOHCD Residual Receipts Debt Service REMAINDER (Should be zero unless there are distributions below) Owner Distributions/Incentive Management Fee Other Distributions/Incentive Management Fee Other Distributions/Incentive Management Fee Replacement Reserve Starting Balance Replacement Reserve Starting Balance Replacement Reserve Buterial Balance Replacement Reserve Withdrawals (ideally tied to CNA) Replacement Reserve Buterial Reserve Management Reserve Buterial Reserve Deposits Replacement Reserve Buterial Reserve Buterial Reserve Deposits Operating Reserve Buterial Reserve I Starting Balance OTHER RESERVE 1 RUNNING BALANCE Other Reserve 1 Deposits Other Reserve 1 Deposits Other Reserve 1 Deposits Other Reserve 1 Deposits Other Reserve 2 Starting Balance OTHER RESERVE 2 RUNNING BALANCE OTHER RESERVE 2 RUNNING BALANCE	Dist. Soft Debt Loans 100.00% 0.00% 0.00%	Allocation per pro rata share of all soft debt toans, and MOHCD residual receipts policy Proposed Total MOHCD Amt Due less Loan Repayment No HCD Financing  RR Balance/Unit	16,615	14,642 	12,078	9,231 	6,091	2,638 	52,800 - 897,600 \$10,200 - - - 0.0%	52,800 - 950,400 \$10,800	52,800 - 1,003,200 \$11,400 - - - 0.0%	\$2,800 - 1,056,000 \$12,000 - - - - - - - - - - - - - - - - - -
MOHCD Residual Receipts Amount Due Proposed MOHCD Residual Receipts Amount to Loan Repayment Proposed MOHCD Residual Receipts Amount to Residual Ground Lease NON-MOHCD RESIDUAL RECEIPTS DEBT SERVICE HCD Residual Receipts Amount Due Lender a Residual Receipts Due Lender a Residual Receipts Due Lender Sesidual Receipts Due Cower Distributions/Incentive Management Fee Other Distributions/Incentive Management Fee Other Distributions/Incentive Management Fee Other Distributions/Incentive Management Fee Other Distributions/Incentive Management Fee Replacement Reserve Starting Balance Replacement Reserve Withdrawals (deally tied to CNA) Replacement Reserve Hertest RR Running Balance OPERATING RESERVE - RUNNING BALANCE Operating Reserve Starting Balance Operating Reserve Deposits Operating Reserve Deposits Operating Reserve Deposits Operating Reserve Interest OR Running Balance OTHER REQUIRED RESERVE 1 - RUNNING BALANCE Other Reserve 1 Starting Balance Other Reserve 1 Starting Balance Other Reserve 1 Withdrawals Other Reserve 1 Withdrawals Other Reserve 1 Withdrawals Other Reserve 1 Withdrawals	Dist. Soft Debt Loans 100.00% 0.00% 0.00%	Allocation per pro rata share of all soft debt toans, and MOHCD residual receipts policy Proposed Total MOHCD Amt Due less Loan Repayment No HCD Financing  RR Balance/Unit	16,615	14,642 	12,078	9,231 - - - - - - - - - - - - - - - - - - -	6,091	2,638	52,800 897,600 \$10,200	52,800 - 950,400 \$10,800 - - 0.0%	52,800 - 1,003,200 \$11,400	\$2,800 - 1,056,000 \$12,000 - - - - - - - - - - - - - - - - - -

MOHCD Proforma - 20 Year Cash Flow

				Year 11	Year 12	Year 13	Year 14	Year 15	Year 16	Year 17	Year 18	Year 19	Year 20	
				2033	2034	2035	2036	2037	2038	2039	2040	2041	2042	
		% annual	Comments											
	INCOME	increase	(related to annual inc assumptions)	Total										
ſ	Other Reserve 2 Interest													

Other Required Reserve 2 Running Balance

Throughline Apartments																				
Throughline Apartments  Total # Units:	: 88	Year 1	Year 2	Year 3	Year 4	Year 5	Year 6	Year 7	Year 8	Year 9	Year 10	Year 11	Year 12	Year 13	Year 14	Year 15	Year 16	Year 17	Year 18	Year 19
		2023	2024	2025	2026	2027	2028	2029	2030	2031	2032	2033	2034	2035	2036	2037	2038	2039	2040	2041
INCOME	% annual increase	Total	Total	Total	Total	Total	Total	Total	Total	Total	Total	Total	Total	Total	Total	Total	Total	Total	Total	Total
Residential - Tenant Rents	2.0%	327,876	334,434	341,122	347,945	354,904	362,002 957,225	369,242	376,626	384,159 1,015,815	391,842	399,679	407,673 1,077,991	415,826	424,143 1 121 541	432,625	441,278	450,103	459,106 1 213 993	468,288
Residential - Tenant Assistance Payments (Non-LOSP Commercial Space	2.0%	866,988 163,428	884,328 163,428	902,014 163,428	920,055 166,697	938,456 170,030	173,431	976,369 176,900	995,897 180,438	184,046	1,036,131 187,727	1,056,854 191,482	195,312	1,099,550 199,218	203,202	1,143,972 207,266	1,166,852 211,412	1,190,189 215,640	219,953	1,238,272 224,352
Other Income  Gross Potential Income	•	1.375.264	1,399,649	1,424,068	1,452,244	1,480,983	1,510,297	1,540,656	1.571.154	1.602.263	1.633.993	1,666,358	1.699.843	1,733,516	1,767,862	1.802.895	1,838,629	1.875.563	1,912,741	1,950,662
Vacancy Loss - Residential - Tenant Rents	n/a	(16,394)	(16,722)	(17,056)	(17,397)	(17,745)	(18,100)	(18,462)	(18,831)	(19,208)	(19,592)	(19,984)	(20,384)	(20,791)	(21,207)	(21,631)	(22,064)	(22,505)	(22,955)	(23,414)
Vacancy Loss - Residential - Tenant Assistance Payments Vacancy Loss - Commercial	n/a n/a	(43,349)	(81,714)	(45,101) (81,714)	(83,348)	(85,015)	(47,861)	(48,818)	(49,795)	(92,023)	(51,807)	(52,843)	(53,900)	(54,978)	(56,077)	(57,199)	(58,343)	(59,509)	(60,700)	(61,914)
EFFECTIVE GROSS INCOME		1,282,835	1,256,997	1,280,197	1,305,495	1,331,300	1,357,620	1,384,925	1,412,309	1,440,241	1,468,731	1,497,791	1,527,904	1,558,138	1,588,976	1,620,432	1,652,516	1,685,729	1,719,109	1,753,158
OPERATING EXPENSES																				
Management	3.0%	72,405	74,577	76,814	79,119	81,492	83,937	86,455	89,049	91,720	94,472	97,306	100,225	103,232	106,329	109,519	112,805	116,189	119,674	123,265
Salaries/Benefits Administration	3.0%	152,600 83,998	157,178 86,518	161,893 89,113	166,750 91,787	171,753 94,540	176,905 97,377	182,212 100,298	187,679 103,307	193,309 106,406	199,108 109,598	205,082 112,886	211,234 116,273	217,571 119,761	224,098 123,354	230,821 127,055	237,746 130,866	244,878 134,792	252,225 138,836	259,791 143,001
Utilities	3.0%	116,288 29.853	119,777 30,749	123,370 31,671	127,071 32.621	130,883	134,810 34,608	138,854 35.646	143,020 36,715	147,310 37.817	151,729 38,951	156,281 40,120	160,970 41,324	165,799 42,563	170,773 43.840	175,896 45,155	181,173 46,510	186,608 47,905	192,206 49,342	197,973 50.823
Taxes and Licenses Insurance	3.0%	29,853 87,012	89,622	92,311	95,080	97,933	100,871	103,897	107,014	110,224	113,531	116,937	120,445	124,058	127,780	131,613	135,562	139,629	143,818	148,132
Maintenance & Repair Supportive Services	3.0%	205,390 38,000	211,552 39,140	217,898 40,314	224,435 41,524	231,168 42,769	238,103 44,052	245,246 45.374	252,604 46,735	260,182 48,137	267,987 49,581	276,027 51,069	284,308 52,601	292,837 54,179	301,622 55,804	310,671 57,478	319,991 59,203	329,591 60,979	339,478 62.808	349,663 64,692
Commercial Expenses	J.U76		7,669	7,899	8,136	42,769 8,381	8,632	45,374 8,891	9,158	9,432	9,715	10,007	10,307	10,616	10,935	11,263	11,601	11,949	12,307	12,676
TOTAL OPERATING EXPENSES  PUPA (w/o Reserves/GL Base Rent/Bond Fees		792,992 9.011	816,782	841,285	866,524	892,519	919,295	946,874	975,280	1,004,539	1,034,675	1,065,715	1,097,686	1,130,617	1,164,535	1,199,472	1,235,456	1,272,519	1,310,695	1,350,016
Reserves/Ground Lease Base Rent/Bond Fees	1	-,-,-											_	_	_			_	_	
Ground Lease Base Rent Bond Monitoring Fee		0	0	0	0	0	0	0	0	0	0	0	0	0	0	0	0	0	0	0
Replacement Reserve Deposit		52,800	52,800	52,800	52,800	52,800	52,800	52,800	52,800	52,800	52,800	52,800	52,800	52,800	52,800	52,800	52,800	52,800	52,800	52,800
Operating Reserve Deposit Other Required Reserve 1 Deposit	-	0	0	0	0	0	0	0	0	0	0	0	0	0	0	0	0	0	0	0
Other Required Reserve 2 Deposit		0	0	0	0	0	0	0	0	0	0	0	0	0	0	0	0	0	0	0
Required Reserve Deposit/s, Commercial Sub-total Reserves/Ground Lease Base Rent/Bond Fees		52,800	52,800	52,800	52,800	52,800	52,800	52,800	52,800	52,800	52,800	52,800	52,800	52,800	52,800	52,800	52,800	52,800	52,800	52,800
TOTAL OPERATING EXPENSES (w/ Reserves/GL Base Rent/ Bond Fees) PUPA (w/ Reserves/GL Base Rent/Bond Fees	2)	845,792 9,611	869,582	894,085	919,324	945,319	972,095	999,674	1,028,080	1,057,339	1,087,475	1,118,515	1,150,486	1,183,417	1,217,335	1,252,272	1,288,256	1,325,319	1,363,495	1,402,816
NET OPERATING INCOME (INCOME minus OP EXPENSES)	,	437,043	387,415	386,112	386,172	385,980	385,525	385,252	384,229	382,902	381,256	379,276	377,418	374,721	371,641	368,160	364,261	360,409	355,614	350,342
DEBT SERVICE/MUST PAY PAYMENTS ("hard debt"/amortized loans) Hard Debt - First Lender	٦.	322,454	322,454	322,454	322,454	322,454	322,454	322,454	322,454	322,454	322,454	322,454	322,454	322,454	322,454	322,454	322,454	322,454	322,454	322,454
Hard Debt - Second Lender (HCD Program 0.42% pymt, or other 2nd Lender)	1 :			- 022,404	-			- 022,404	-	-	-	- 022,404	-	-	-		-	-	- -	-
Hard Debt - Third Lender (Other HCD Program, or other 3rd Lender) Hard Debt - Fourth Lender									<del>- :</del>				<del>- :</del>		<del>- :</del>			<del>- :</del>		<del></del>
Commercial Hard Debt Service	] :																			
TOTAL HARD DEBT SERVICE CASH FLOW (NOI minus DEBT SERVICE)	•	322,454 114,589	322,454 64,961	322,454 63,658	322,454 63,718	322,454 63,526	322,454 63,071	322,454 62,798	322,454 61,775	322,454 60,448	322,454 58,802	322,454 56,822	322,454 54,964	322,454 52,267	322,454 49,187	322,454 45,706	322,454 41,807	322,454 37,955	322,454 33,160	322,454 27,888
USES OF CASH FLOW BELOW (This row also shows DSCR.) USES THAT PRECEDE MOHCD DEBT SERVICE IN WATERFALL	DSCR:	1.355	1.201	1.197	1.198	1.197	1.196	1.195	1.192	1.187	1.182	1.176	1.17	1.162	1.153	1.142	1.13	1.118	1.103	1.086
Deferred Developer Fee (Enter amt <= Max Fee from row 131) "Below-the-line" Asset Mgt fee (uncommon in new projects, see policy	3.5%	22,670	23,460	24,280	25,130	26,000	26,900	27,840	28,800	29,800	30,840	31,900	33,000	34,150	35,340	36,570	37,850	39,170	40,540	41,950
Partnership Management Fee (see policy for limits	0.0%	-		-		-	-		-		-		-			-	. ,	-		
Investor Service Fee (aka "LP Asset Mgt Fee") (see policy for limits Other Payments		15,750																		
Non-amortizing Loan Pmnt - Londor 1	] :	-	-	-	-	-	-	-		-	-	-		-			-	-	-	
Non-amortizing Loan Pmnt - Lender 2  TOTAL PAYMENTS PRECEDING MOHCD	, .	38,420	23,460	24,280	25,130	26,000	26,900	27,840	28,800	29,800	30,840	31,900	33,000	34,150	35,340	36,570	37,850	39,170	40,540	41,950
RESIDUAL RECEIPTS (CASH FLOW minus PAYMENTS PRECEDING MOHCD)		76,169	41,501	39,378	38,588	37,526	36,171	34,958	32,975	30,648	27,962	24,922	21,964	18,117	13,847	9,136	3,957	(1,215)	(7,380)	(14,062)
Does Project have a MOHCD Residual Receipt Obligation: Will Project Defer Developer Fee? Residual Receipts onlif for all vears. Lender/Owne	Yes No 37% / 33%																			
, , , , , , , , , , , , , , , , , , , ,	Dist. Soft																			
MOHCD RESIDUAL RECEIPTS DEBT SERVICE	Debt Loans	E0 770	27,667	26.252	25 725	25.040	24,114	23,305	24.002	20,432	18,641	16,615	14,642	12,078	9,231	6.004	2,638			
MOHCD Residual Receipts Amount Due Proposed MOHCD Residual Receipts Amount to Residual Ground Lease	100.00%	50,779		26,252	25,725	25,018	24,114	23,305	21,983	20,432	10,041	- 10,015	14,042	12,078	9,231	6,091	2,038	:		<del>-</del>
Proposed MOHCD Residual Receipts Amount to Replacement Reserve REMAINING BALANCE AFTER MOHCD RESIDUAL RECEIPTS DEBT SERVICE	4	25.390	13,834	13.126	12,863	12,509	12.057	11.653	10.992	10,216	9.321	8.307	7.321	6.039	4.616	3.045	1,319			-
NON-MOHCD RESIDUAL RECEIPTS DEBT SERVICE		25,390	13,034	13,120	12,003	12,509	12,057	11,000	10,332	10,216	9,321	8,307	7,321	0,039	4,010	3,045	1,319	•	-	•
HCD Residual Receipts Amount Due	0.00%	-		-	-	-	-	-	-	-	-	-	-	-	-	-	-	-	-	-
Lender 4 Residual Receipts Due Lender 5 Residual Receipts Due	0.00%				<u> </u>				<del>-</del>				- :		- :					<del>- :</del>
Total Non-MOHCD Residual Receipts Debt Service		-	-	-	-	-	-	-	-	-	-	-	-	-	-	-	-	-	-	-
REMAINDER (Should be zero unless there are distributions below	<b>-</b>	25,390	13,834	13,126	12,863	12,509	12,057	11,653	10,992	10,216	9,321	8,307	7,321	6,039	4,616	3,045	1,319			-
Owner Distributions/Incentive Management Fer Other Distributions/Uses	1 .	25,390	13,834	13,126	12,863	12,509	12,057	11,653	10,992	10,216	9,321	8,307	7,321	6,039	4,616	3,045	1,319			<del>-</del>
Final Balance (should be zero)		-	-	-	-	-	-	-	-	-	-	-	-	-	-	-	-	-	-	-
RR Running Balance		52,800	105,600	158,400	211,200	264,000	316,800	369,600	422,400	475,200	528,000	580,800	633,600	686,400	739,200	792,000	844,800	897,600	950,400	1,003,200
OR Running Balance Other Required Reserve 1 Running Balanc	e	-	-	-	-	-	-	-	-	-	-	-	-	-	-	-	-	-	-	-
Other Required Reserve 2 Running Balance			-		-			-	-	-		-	-	-	-	-	-	-	-	-

DEFERRED DEVELOPER FEE - RUNNING BALANCE
Developer Fee Starting Balance
Deferred Developer Fee Earned in Year

Developer Fee Remaining Balance

#### Throughline Apartments

Throughline Apartments		
Total # Units:	88	
		Year 20
		2042
	% annual	
INCOME Residential - Tenant Rents	increase 2.0%	Total 477,653
Residential - Tenant Rents Residential - Tenant Assistance Payments (Non-LOSP	2.0%	1,263,038
Commercial Space	2.0%	228,839
Other Income  Gross Potential Income		1,989,341
Vacancy Loss - Residential - Tenant Rents Vacancy Loss - Residential - Tenant Assistance Payments	n/a	(23,883)
Vacancy Loss - Residential - Tenant Assistance Payments Vacancy Loss - Commercial	n/a n/a	(63,152) (114,419)
EFFECTIVE GROSS INCOME	11/4	1,787,887
OPERATING EXPENSES Management	3.0%	126 963
Salaries/Benefits	3.0%	267,585 147,291
Administration	3.0%	
Utilities Taxes and Licenses	3.0%	203,912 52,347
Insurance	3.0%	152,576
Maintenance & Repair	3.0%	360,153
Supportive Services Commercial Expenses	3.0%	66,633 13,057
TOTAL OPERATING EXPENSES		1,390,516
PUPA (w/o Reserves/GL Base Rent/Bond Fees) Reserves/Ground Lease Base Rent/Bond Fees		
Ground Lease Base Rent		0
Bond Monitoring Fee		52,000
Replacement Reserve Deposit Operating Reserve Deposit		52,800 0
Other Required Reserve 1 Deposit Other Required Reserve 2 Deposit		0
Other Required Reserve 2 Deposit		0
Required Reserve Deposit/s, Commercial Sub-total Reserves/Ground Lease Base Rent/Bond Fees		52.800
		, , , , , , , , , , , , , , , , , , , ,
TOTAL OPERATING EXPENSES (w/ Reserves/GL Base Rent/ Bond Fees) PUPA (w/ Reserves/GL Base Rent/Bond Fees)		1,443,316
NET OPERATING INCOME (INCOME minus OP EXPENSES)		344,571
DEBT SERVICE/MUST PAY PAYMENTS ("hard debt"/amortized loans)		
Hard Debt - First Lender Hard Debt - Second Lender (HCD Program 0.42% pymt, or other 2nd Lender)		322,454
Hard Debt - Third Lender (Other HCD Program, or other 3rd Lender)	-	-
Hard Debt - Fourth Lender		-
Commercial Hard Debt Service TOTAL HARD DEBT SERVICE		322,454
CASH FLOW (NOI minus DEBT SERVICE)		22,117
		,
USES OF CASH FLOW BELOW (This row also shows DSCR.) USES THAT PRECEDE MOHOD DEBT SERVICE IN WATERFALL Deferred Developer Fee (Enter and <= Max Fee from row 131] "Below-the-line" Asset Mgf fee (uncommon in new projects, see policy	DSCR:	1.069
Deferred Developer Fee (Enter amt <= Max Fee from row 131)		-
"Below-the-line" Asset Mgt fee (uncommon in new projects, see policy	3.5%	43,410
Partnership Management Fee (see policy for limits Investor Service Fee (aka "LP Asset Mgt Fee") (see policy for limits	0.0%	
Other Payments		<u>:</u>
Non-amortizing Loan Pmnt - Lender 1		
Non-amortizing Loan Pmnt - Lender 2  TOTAL PAYMENTS PRECEDING MOHCD		42 440
TOTAL PAYMENTS PRECEDING MONCD		43,410
RESIDUAL RECEIPTS (CASH FLOW minus PAYMENTS PRECEDING MOHCD)		(21,293)
Does Project have a MOHCD Residual Receipt Obligation's	Yes	
Will Project Defer Developer Fee?	No	
Residual Receipts split for all years Lender/Owne	57% / 33% Dist. Soft	
MOHCD RESIDUAL RECEIPTS DEBT SERVICE	Debt Loans	
MOHCD Residual Receipts Amount Due	100.00%	
Proposed MOHCD Residual Receipts Amount to Residual Ground Lease Proposed MOHCD Residual Receipts Amount to Replacement Reserve	ŀ	
REMAINING BALANCE AFTER MOHCD RESIDUAL RECEIPTS DEBT SERVICE	İ	
NON-MOHCD RESIDUAL RECEIPTS DEBT SERVICE		
IHCD Residual Receipts Amount Due	0.00%	-
Il ender 4 Residual Receints Due	0.00%	
Lender 5 Residual Receipts Due Total Non-MOHCD Residual Receipts Debt Service	0.00%	-
Total Non-MONCO Residual Receipts Debt Service		•
REMAINDER (Should be zero unless there are distributions below		
Owner Distributions/Incentive Management Fee Other Distributions/Uses		
Other Distributions/Uses Final Balance (should be zero)	٠.	
, , , ,		
RR Running Balance		1,056,000
OR Running Balance Other Required Reserve 1 Running Balance		- :
Other Required Reserve 2 Running Balance		-
DEFERRED DEVELOPER FEE - RUNNING BALANCE Developer Fee Starting Balance		-
Deferred Developer Fee Earned in Year		
Developer Fee Remaining Balance		-

MOHCD Proforma - 20 Year Cash Flow Summary

TOAL DEVEL	OPER FEE BREAK	DOWN	
ESIDENTIAL DEVELOPER FEE	Fee Percentage	Amount	Comments
Project Management Fee available during predevelopment and construction:	0%	\$0	
Project Management Fee available at risk (the "At Risk Fee"):	0%	\$0	
Additional Project Management Fee that is available at risk (the "At Risk Fee") to large projects over 100 units:	0%	\$0	\$10K per unit over 100 units allowed. If taking + \$1.1MM at risk fee for large projects, Sponsor to provide analysis that additional fee does not increase MOHCD loan.
General Partner Equity	100%	\$2,723,968	Minimum \$500K. +\$500k encouraged.
Deferred Developer Fee	0%	\$0	Deferred fee allowed when distribution changed to 50% and taking higher fee doesn't increase MOHCD's loan (see analysis below.)
TOTAL RESIDENTIAL DEVELOPER FEE	100%	\$2,723,968	
TOTAL COMMERCIAL DEVELOPER FEE		\$0	
TOTAL DEVELOPER FEE IN DEVELOPMENT BUDGET		\$2,723,968	

DISBURSEMENT MILESTO	NES FOR CASH-O	UT DEVELOPER F	EE
Milestones for Disbursement for Residential Developer Fee payable for Project Management and At- Risk Fee	Fee Percentage	Amount Paid at Milestone	Comments
Project Management Fee: Acquisition/Predev	15%	\$0	Gray areas show the totals in the MOHCD Developer Fee Policy
Project Management Fee: Predev with no more than 35% of total Project Management Fee to be disbursed prior to construction closing (see breakdown below)	35%		Gray areas show the totals in the MOHCD Developer Fee Policy
Proj Mgt Fee portion 1 of 3: Predevelopment - Close of predevelopment financing	15%	\$0	This amount will be part of this predev request and in the Developer Fee Agreement.
Proj Mgt Fee portion 2 of 3:Predevelopment - Submission of HCD funding application	10%	\$0	This amount will be part of this predev request and in the Developer Fee Agreement.
Proj Mgt Fee portion 3 of 3: Predevelopment - Submission of joint CDLAC and TCAC application	10%	\$0	This amount will be part of this predev request and in the Developer Fee Agreement.
Project Management Fee: At Construction Closing	20%	\$0	These amounts are shown for possible disbursement of the overall project developer fee.
Project Management Fee: During Construction (disbursed upon request depending on % of construction completion) or Completion of Construction	20%	\$0	Same as above.
Project Management: Project Close-Out - Placed-In-Service application; 100% lease-up; City approval of sponsor's project completion report and documents; and City acceptance of final cost certification.	10%	\$0	Same as above.
TOTAL PROJECT MANAGEMENT FEE	100%	\$0	
At Risk Fee: 95% Leased Up and Draft Cost Certification	20%	\$0	
At Risk Fee: Permanent Loan Closing/Conversion (Final Cost Certification)	50%	\$0	These amounts are shown for possible disbursement of the overall project.
At Risk Fee: Project Close Out (See Project Management Project Close-Out milestone activities)	30%	\$0	
TOTAL AT-RISK FEE	100%	\$0	
Milestones for Disbursement Payable for Commercial Developer Fee	Fee Percentage	Amount Paid at Milestone	Comments
At completion of condominium subdivision mapping	25%	\$0	
Executed LOI with commercial tenant	25%	\$0	
Executed lease with commercial tenant	25%	\$0	Conditional and will not be paid no earlier than TCO.
Occupancy by commercial tenant provider  TOTAL COMMERCIAL DEVELOPER FEE	25%	\$0	
TOTAL COMMERCIAL DEVELOPER FEE	100%	\$0	See MOHCD Commercial Underwriting Guidelines for Total Allowed Commercial Developer Fee: http://sfmohcd.org/documents-reports-and-forms
TOTAL CASH-OUT DEVELOPER FEE		\$0	
ADDITIONAL DEVELOPER FE	E ANALYSIS ON MO	OHCD/OCII GAP LO	DAN
RESIDENTIAL DEVELOPER FEE		Amount	Comments
Additional Project Management Fee that is available at risk (the "At Risk Fee") to large projects over 100			

ESIDENTIAL DEVELOPER FEE		Amount	Comments
Additional Project Management Fee that is available at risk (the "At Risk Fee") to large projects over 100			
units:		\$0	
General Partner Equity		\$2,723,968	
Deferred Developer Fee		\$0	
		\$2,723,968	SUBTOTAL OF RESIDENTIAL DEVELOPER FEE
Credit Rate		4.00%	
Pay-In		N/A	
QCT/DDA		100%	
Tax Credit Equity		#VALUE!	
Tax Credit Delivery Years		10	
		#VALUE!	ADDITIONAL EQUITY GENERATED
ET PRESENT VALUE OF CASH FLOW LOSS		Amount	Comments
10 Year Surplus Cash (no developer fee)		\$313,370	
Developer fee Generated through Year 11		\$0	
Upon Full Payment of Deferred Developer Fee - Surplus Cash Flow Split	66%	\$206,824	
Deferred Developer Fee - Surplus Cash Flow Split	50%	\$156,685	
Loss of Residual Recelpts to MOHCD		\$50,139	
		\$50,119	NET PRESENT VALUE OF CASH FLOW LOSS
		•	
Additional Equity generated after paying for additional developer fee an		#VALUE!	

### PASS LOAN SCHEDULE & FEES

PROJECT INFO Project Name: Sponsor: Total # Units:	Throughline Apartments Chinatown Community Development Ce 88	nter		Firs	sing Date: t Payment Date: urity Date:	3/1/2022 4/1/2022 3/1/2062			
LOAN SIZING Net Operating Income (NOI) Total Development Cost (TDC) Appraised Value		437,043 31,223,750			Allocation %	Market Rate Note 60.90%	Below Market Rate Note 33.60%	Deferred Note 5.50%	PASS Loan 100.00%
Maximum Loan based on DSCF Minimum DSCR Maximum LTV Maximum LTC	1.100 90.00% 80.00%	9,912,000.00 - 24,979,000.00		<b>Loa</b> l Tern Amo Rate	n Amount n ort	- 40 40 3.87289%	- 40 40 0.95763%	- 40 40 0.95763%	-
	Maximum PASS Loan ASS Loan (\$1,000 denominations)	-		Ann Mon	ual Payment thly Payment ortized	- - -	- - -	- - -	- - -
CCSF TIC PASS Sizing TIC Loan Term (years) Loan Amortization (years)	2020 Series C	2.87289% 2.57661% 40.00 40.00		Ballo DSC per i	CR	-	-	-	-
LOAN FEES AND FEE ALLOC Upfront Fees (capitalize in 4b.					Allocation %	0.00%	100.00%	0.00%	100.00%
Origination City Attorney	a) 1.25% of PASS Loan b)	15,000.00 15,000.00	greater of a) or b)		7 1100011071		15,000.00 15,000.00		15,000.00 15,000.00
nitial Compliance Monitoring First Year Loan Servicing	a) 0.05% of PASS Loan b)	2,500.00 2,500.00	greater of a) or b)			<u> </u>	2,500.00 2,500.00 35,000.00	- - -	2,500.00 2,500.00 35,000.00
Ongoing Fees (include in 6.1s	tYrOpBudget)				Allocation %	0.00%	100.00%	0.00%	100.00%
Compliance Monitoring Loan Servicing		2,500.00 2,500.00	per annum per annum				2,500.00 2,500.00 5,000.00		2,500.00 2,500.00 5,000.00
NTERIM INTEREST DUE AT (	CLOSING								
Start Date End Date # Days Interest	3/1/2022 3/31/2022 30								
•	Note Amount	Rate		Pier Diem	# Days Interest	Amount Due	Interest (Cost of Funds)	Interest (Admin Fees)	Principal
larket Rate Note elow Market Rate Note referred Note	- - -	3.87289% 0.95763% 0.95763%		-	30 30 30	-	- - -	- - -	- - -
Fotals	<u> </u>	0.557 05 /0		-	30	<u> </u>	-	<u> </u>	<u> </u>

Project Name: Throughline Apartments

Sponsor: Chinatown Community Development Center

Loan Amount	-
Rate	3.87289%
Term	40
Amortization	40
Monthly Payment	-

1 41/12022	Period	Date	Beginning Balance	Monthly Payment	Interest (Cost of Funds)	Interest (Admin Fees)	Principal	Ending Balance
3 61/2022		4/1/2022	-	-	-	- '	-	-
4 7/1/2022 5 8 11/1/2022 7 10/1/2022 8 11/1/2022 9 12/1/2023 10 11/2023 11 2/1/2023 11 2/1/2023 11 3 4/1/2023 11 5 6/1/2023 11 6 6/1/2023 11 7 8/1/2023 11 7 8/1/2023 12 9 1/2023 13 14 1/2023 14 5 1/2023 15 6/1/2023 16 7/1/2023 17 8/1/2023 18 9/1/2023 19 10/1/2023 20 11/1/2023 21 12/1/2023 22 1/1/2024 23 2/1/2024 24 3/1/2024 25 4/1/2024 26 5/1/2024 27 6/1/2024 28 7/1/2024 29 8/1/2024 30 9/1/2024 31 10/1/2024 31 10/1/2025 33 12/1/2024 34 11/1/2025 35 2/1/2025 36 3/1/2026 37 4/1/2025 38 5/1/2025 39 6/1/2025 40 7/1/2025 41 8/1/2025 41 8/1/2025 42 9/1/2026 43 1/1/2026 44 1/1/2026 55 5/1/2026 56 5/1/2026 57 1/1/2026 57 1/1/2026 58 1/1/2026 59 5/1/2026	2	5/1/2022	-	-	-	-	-	-
5 81/2022	3		-	-	-	-	-	-
6 91/2022	4		-	-	-	-	-	-
7 101/12/022	5		-	-	-	-	-	-
8 111/1/2022	6		-	-	=	=	=	=
9			-	-	-	-	-	-
10			-	-	-	-	-	-
11	9		-	-	=	=	=	=
12 31/12/023		1/1/2023	-	-	-	-	-	-
13			-	-	-	-	-	-
14			-	-	-	-	-	-
15 61/12023			-	-	-	-	-	-
16			-	-	-	-	-	-
17 8/1/2023			-	-	-	-	-	-
18 9/1/2023			-	-	-	-	-	-
19 10/1/2023		8/1/2023	-	-	-	-	-	-
20			-	-	-	-	-	-
21 12/12/023			-	-	=	=	=	-
22			-	-	=	=	=	-
23			-	-	=	=	=	-
24		1/1/2024	-	-	=	=	=	-
25			=	-	-	-	-	-
26 5/1/2024			-	-	=	=	=	-
27 6/1/2024			-	-	=	=	=	-
28 7/1/2024	26	5/1/2024	-	-	-	-	-	-
29 8/1/2024		6/1/2024	=	-	-	-	-	-
30 9/1/2024			-	-	=	=	=	-
31			-	-	=	=	=	=
32	30		-	-	=	=	=	=
33			-	-	=	=	=	-
34			-	-	=	=	=	-
35	33	12/1/2024	=	-	-	-	-	-
36			-	-	=	=	=	-
37			-	-	=	=	=	=
38			-	-	-	-	-	-
39 6/1/2025			-	-	-	-	-	-
40       7/1/2025       -		5/1/2025	-	-	=	=	=	-
41 8/1/2025	39		-	-	=	=	=	-
42       9/1/2025       -       -       -       -       -         43       10/1/2025       -       -       -       -       -         44       11/1/2025       -       -       -       -       -       -         45       12/1/2025       -<	40	7/1/2025	=	-	-	-	-	-
43       10/1/2025       -	41	8/1/2025	=	-	-	-	-	-
44       11/1/2025       -		9/1/2025	-	-	=	=	=	-
45       12/1/2025       -	43	10/1/2025	=	-	-	-	-	-
46       1/1/2026       -		11/1/2025	=	-	-	-	-	-
47       2/1/2026       -	45	12/1/2025	-	-	-	-	-	-
48	46	1/1/2026	-	-	-	-	-	-
49       4/1/2026       -	47	2/1/2026	-	-	-	-	-	-
50       5/1/2026       -	48	3/1/2026	-	-	-	-	-	-
51       6/1/2026       -	49	4/1/2026	-	-	-	-	-	-
52       7/1/2026       -		5/1/2026	-	-	-	-	-	-
52       7/1/2026       -	51		-	-	-	-	-	-
53     8/1/2026     -     -     -     -     -     -       54     9/1/2026     -     -     -     -     -     -       55     10/1/2026     -     -     -     -     -     -       56     11/1/2026     -     -     -     -     -     -       57     12/1/2026     -     -     -     -     -     -	52		-	-	-	-	-	-
54     9/1/2026     -     -     -     -     -     -       55     10/1/2026     -     -     -     -     -     -       56     11/1/2026     -     -     -     -     -     -       57     12/1/2026     -     -     -     -     -     -			-	-	-	-	-	-
55 10/1/2026 56 11/1/2026			-	-	_	-	-	-
56			-	-	_	_	-	_
57 12/1/2026			_	_	_	_	_	_
			_	_	_	_	_	_
58 1/1/2027			_	_	_	_	_	_

5	<b>5</b> .	Beginning	Monthly	Interest	Interest	D.: : :	Ending
Period	Date	Balance	Payment	(Cost of Funds)	(Admin Fees)	Principal	Balance
59	2/1/2027	-	-	-	=	-	-
60	3/1/2027	-	-	-	-	-	-
61 62	4/1/2027 5/1/2027	-	-	-	-	-	-
63	6/1/2027	-	-	-	-	-	-
64	7/1/2027	-	<del>-</del>	<u>-</u>	<u>-</u>	-	-
65	8/1/2027	-	<del>-</del>	<u>-</u>	<u>-</u>	-	-
66	9/1/2027	-	-	<u>-</u>	<u>-</u>	-	-
67	10/1/2027	_	_	_	_	_	_
68	11/1/2027	_	_	_	_	_	_
69	12/1/2027	_	_	_	_	_	_
70	1/1/2028	-	_	_	_	_	_
71	2/1/2028	-	_	_	_	_	_
72	3/1/2028	_	_	_	-	_	_
73	4/1/2028	_	_	_	-	_	_
74	5/1/2028	_	_	_	-	_	_
75	6/1/2028	_	_	_	-	_	_
76	7/1/2028	-	-	-	-	-	-
77	8/1/2028	-	-	-	=	-	-
78	9/1/2028	-	-	-	-	-	-
79	10/1/2028	-	-	-	-	-	-
80	11/1/2028	-	-	-	-	-	-
81	12/1/2028	-	-	-	-	-	-
82	1/1/2029	-	-	-	-	-	-
83	2/1/2029	-	-	-	-	-	-
84	3/1/2029	-	-	-	-	-	-
85	4/1/2029	-	-	-	-	-	-
86	5/1/2029	-	-	-	-	-	-
87	6/1/2029	-	-	-	-	-	-
88	7/1/2029	-	-	-	-	-	-
89	8/1/2029	-	-	-	=	-	-
90	9/1/2029	-	-	-	-	-	-
91	10/1/2029	-	-	-	-	-	-
92	11/1/2029	-	-	-	-	-	-
93	12/1/2029	-	-	-	-	-	-
94	1/1/2030	-	-	-	-	-	-
95	2/1/2030	-	-	-	-	-	-
96	3/1/2030	-	-	-	-	-	-
97	4/1/2030	-	-	-	-	-	-
98	5/1/2030	-	-	-	-	-	-
99	6/1/2030	-	-	-	-	-	-
100 101	7/1/2030	-	-	-	-	-	-
102	8/1/2030 9/1/2030	-	-	-	-	-	-
103	10/1/2030	-	-	<u>-</u>	<u>-</u>	-	-
104	11/1/2030	-	_	_	-	_	_
105	12/1/2030	_	_	_	_	_	_
106	1/1/2031	_	_	_	_	_	_
107	2/1/2031	_	_	_	_	_	_
108	3/1/2031	_	_	_	_	_	_
109	4/1/2031	-	_	_	_	-	_
110	5/1/2031	-	_	_	_	-	_
111	6/1/2031	_	_	_	-	_	_
112	7/1/2031	-	_	_	_	-	_
113	8/1/2031	_	_	_	-	_	_
114	9/1/2031	_	_	_	-	_	_
115	10/1/2031	_	_	-	-	_	_
116	11/1/2031	-	-	-	-	-	_
117	12/1/2031	-	-	-	-	-	-
118	1/1/2032	-	-	-	-	-	-
119	2/1/2032	-	-	-	-	-	-
120	3/1/2032	-	-	-	-	-	_
121	4/1/2032	-	-	_	_	-	_
	5/1/2032	-	-	_	_	-	_
122							
122 123		-	-	-	-	-	-
122 123 124	6/1/2032 7/1/2032	-	-	-	-	- -	-

B : /	D. f	Beginning	Monthly	Interest	Interest	Dein ein 1	Ending
Period	Date	Balance	Payment	(Cost of Funds)	(Admin Fees)	Principal	Balance
126 127	9/1/2032	-	-	=	-	-	-
128	10/1/2032	-	-	-	-	-	-
128	11/1/2032	-	-	-	-	-	-
130	12/1/2032 1/1/2033	-	-	-	-	-	-
131	2/1/2033	-	-	-	-	-	-
132	3/1/2033	-	-	-	<u>-</u>	-	<u>-</u>
133	4/1/2033	-	-	-	<u>-</u>	-	-
134	5/1/2033	-	-	-	<u>-</u>	-	<u>-</u>
135	6/1/2033	-	-	-	<u>-</u>	-	<u>-</u>
136	7/1/2033	_	_	_	_	_	_
137	8/1/2033	_	_	_	_	_	_
138	9/1/2033	_	_	_	_	_	_
139	10/1/2033	_	_	_	_	_	_
140	11/1/2033	_	_	_	_	_	_
141	12/1/2033	_	_	_	_	_	_
142	1/1/2034	-	_	_	-	_	_
143	2/1/2034	_	_	-	-	_	_
144	3/1/2034	_	_	_	-	_	_
145	4/1/2034	_	_	-	-	_	_
146	5/1/2034	_	_	_	-	_	_
147	6/1/2034	_	_	-	-	_	_
148	7/1/2034	_	_	_	-	_	_
149	8/1/2034	_	_	_	-	_	_
150	9/1/2034	_	_	-	-	_	_
151	10/1/2034	_	_	_	-	_	_
152	11/1/2034	_	_	-	-	_	_
153	12/1/2034	_	_	_	-	-	_
154	1/1/2035	-	_	_	-	_	_
155	2/1/2035	_	_	_	-	-	_
156	3/1/2035	_	_	_	-	-	_
157	4/1/2035	_	_	_	-	-	_
158	5/1/2035	_	_	-	-	_	_
159	6/1/2035	_	_	_	-	-	_
160	7/1/2035	_	_	-	-	_	_
161	8/1/2035	_	_	_	-	_	_
162	9/1/2035	_	_	_	-	_	_
163	10/1/2035	_	_	-	-	_	_
164	11/1/2035	_	_	_	-	_	_
165	12/1/2035	_	_	_	-	_	_
166	1/1/2036	_	_	-	-	_	_
167	2/1/2036	_	_	-	-	_	_
168	3/1/2036	_	_	_	-	_	_
169	4/1/2036	_	_	_	-	_	_
170	5/1/2036	_	_	-	-	_	_
171	6/1/2036	_	_	-	-	_	_
172	7/1/2036	_	_	_	-	-	_
173	8/1/2036	_	_	_	-	_	_
174	9/1/2036	_	_	-	-	_	_
175	10/1/2036	_	_	_	-	-	_
176	11/1/2036	_	_	_	-	-	_
177	12/1/2036	_	_	_	-	-	_
178	1/1/2037	_	_	_	_	_	_
179	2/1/2037	_	_	_	_	_	_
180	3/1/2037	_	_	_	_	_	_
181	4/1/2037	_	_	_	_	_	_
182	5/1/2037	_	_	_	_	_	_
183	6/1/2037	-	_	_	_	_	_
184	7/1/2037	_	<u>-</u>	-	-	_	-
185	8/1/2037	_	_	-	-	_	_
186	9/1/2037	=	_	-	-	-	-
187	10/1/2037	<del>-</del>	-	-	-	<del>-</del>	-
188	11/1/2037	<del>-</del>	-	-	-	<del>-</del>	-
189	12/1/2037	-	-	-	-	-	-
190	1/1/2038	-	-	-	-	-	-
191	2/1/2038	-	-	-	-	-	-
		-	-	-	-	-	-
192	3/1/2038	-	-	=	-	-	-

Period	Date	Beginning Balance	Monthly Payment	Interest (Cost of Funds)	Interest (Admin Fees)	Principal	Ending Balance
193	4/1/2038	-	- ayıncın	-	-		- Balance
194	5/1/2038	_	_	_	_	_	_
195	6/1/2038	_	_	_	_	_	_
196	7/1/2038	=	_	_	-	-	_
197	8/1/2038	-	-	-	-	-	-
198	9/1/2038	-	-	-	-	-	-
199	10/1/2038	-	-	-	-	-	-
200	11/1/2038	-	-	-	-	-	-
201	12/1/2038	-	-	-	-	-	-
202	1/1/2039	-	-	-	-	-	-
203	2/1/2039	-	-	-	-	-	-
204	3/1/2039	=	-	-	-	-	-
205	4/1/2039	-	-	-	-	=	-
206	5/1/2039	-	-	-	-	-	-
207	6/1/2039	-	-	-	-	-	-
208	7/1/2039	-	-	-	-	-	-
209	8/1/2039	-	-	-	-	-	-
210	9/1/2039	-	-	-	-	-	-
211 212	10/1/2039	-	-	-	-	-	-
212	11/1/2039 12/1/2039	-	-	-	-	-	-
214	1/1/2040	-	-	-	-	-	-
215	2/1/2040	<del>-</del>	-	-	<del>-</del>	<del>-</del>	-
216	3/1/2040	<del>-</del>	-	-	<del>-</del>	<del>-</del>	-
217	4/1/2040	_	_	_		_	
218	5/1/2040	_	_	_	_	_	_
219	6/1/2040	_	_	_	_	_	_
220	7/1/2040	_	_	_	_	_	_
221	8/1/2040	<u>-</u>	_	_	_	_	_
222	9/1/2040	_	_	_	_	_	_
223	10/1/2040	=	_	_	-	-	_
224	11/1/2040	=	_	_	-	-	_
225	12/1/2040	-	-	-	-	-	-
226	1/1/2041	-	-	-	-	-	-
227	2/1/2041	-	-	-	-	-	-
228	3/1/2041	-	-	-	-	-	-
229	4/1/2041	-	-	-	-	-	-
230	5/1/2041	-	-	-	-	-	-
231	6/1/2041	-	-	-	-	-	-
232	7/1/2041	-	-	-	-	-	-
233	8/1/2041	=	-	-	-	-	-
234	9/1/2041	-	-	-	-	=	=
235	10/1/2041	-	-	-	-	-	-
236	11/1/2041	-	-	-	-	-	-
237	12/1/2041	-	-	-	-	-	-
238	1/1/2042	-	-	-	-	-	-
239	2/1/2042	-	-	-	-	-	-
240	3/1/2042	-	-	-	-	-	-
241	4/1/2042	-	-	-	-	-	-
242	5/1/2042	-	-	-	-	-	-
243 244	6/1/2042 7/1/2042	-	-	-	-	-	-
244 245	8/1/2042 8/1/2042	-	-	-	-	-	-
245 246	9/1/2042	-	-	-	-	-	-
247	10/1/2042	-	_	_		_	
248	11/1/2042	-	_	_	_	-	
249	12/1/2042	_	_	_	_	_	_
250	1/1/2043	<u>-</u>	_	_	_	_	_
251	2/1/2043	_	_	_	_	_	_
252	3/1/2043	-	_	_	-	_	-
253	4/1/2043	-	-	_	-	_	_
254	5/1/2043	-	-	_	-	_	_
255	6/1/2043	-	-	-	-	_	_
256	7/1/2043	-	-	_	-	_	_
257	8/1/2043	-	-	_	-	_	-
258	9/1/2043	-	-	-	-	-	-

Period	Date	Beginning Balance	Monthly Payment	Interest (Cost of Funds)	Interest (Admin Fees)	Principal	Ending Balance
260	11/1/2043	-		-	-	o.pai	-
261	12/1/2043	=	-	-	=	=	-
262	1/1/2044	-	_	-	-	=	-
263	2/1/2044	-	_	-	-	=	-
264	3/1/2044	-	-	-	-	-	-
265	4/1/2044	-	-	-	-	-	-
266	5/1/2044	-	-	-	-	-	-
267	6/1/2044	=	-	-	-	-	-
268	7/1/2044	=	-	-	-	-	-
269	8/1/2044	=	-	-	-	-	-
270	9/1/2044	-	-	-	-	-	-
271	10/1/2044	-	-	=	-	=	-
272	11/1/2044	-	-	=	-	=	=
273	12/1/2044	-	-	=	-	=	=
274	1/1/2045	-	-	=	-	=	=
275	2/1/2045	-	-	=	-	=	-
276	3/1/2045	-	-	=	-	=	-
277	4/1/2045	-	-	=	-	=	-
278	5/1/2045	=	-	-	-	-	-
279	6/1/2045	-	-	=	-	=	=
280	7/1/2045	=	-	-	-	-	-
281	8/1/2045	=	-	-	-	-	-
282	9/1/2045	=	-	-	-	-	-
283	10/1/2045	=	-	-	-	-	-
284	11/1/2045	-	-	-	-	-	_
285	12/1/2045	-	-	-	-	-	_
286	1/1/2046	-	-	-	-	-	-
287	2/1/2046	-	-	-	-	-	_
288	3/1/2046	-	-	-	-	-	-
289	4/1/2046	-	-	=	-	=	=
290	5/1/2046	-	-	=	-	=	-
291	6/1/2046	-	-	=	-	=	-
292	7/1/2046	-	-	=	-	=	-
293	8/1/2046	-	-	=	-	=	-
294	9/1/2046	-	-	=	-	=	-
295	10/1/2046	-	-	-	-	-	-
296	11/1/2046	-	-	=	-	=	-
297	12/1/2046	-	-	=	-	=	-
298	1/1/2047	-	-	-	-	-	-
299	2/1/2047	-	-	-	-	-	-
300	3/1/2047	-	-	-	-	-	-
301	4/1/2047	-	-	-	-	-	-
302	5/1/2047	-	-	-	-	-	-
303	6/1/2047	-	-	-	-	-	-
304	7/1/2047	-	-	=	-	=	=
305	8/1/2047	-	-	=	-	=	-
306	9/1/2047	-	-	-	-	-	-
307	10/1/2047	-	-	-	-	-	-
308	11/1/2047	-	-	-	-	-	-
309	12/1/2047	-	-	-	-	-	-
310	1/1/2048	-	-	-	-	-	-
311	2/1/2048	-	-	=	-	=	=
312	3/1/2048	-	-	=	-	=	=
313	4/1/2048	-	-	=	-	=	-
314	5/1/2048	-	-	-	-	-	-
315	6/1/2048	-	-	-	=	-	-
316	7/1/2048	-	-	=	-	=	-
317	8/1/2048	-	-	=	-	=	-
318	9/1/2048	-	-	-	-	-	-
319	10/1/2048	-	-	-	-	-	-
320	11/1/2048	-	-	-	-	-	-
321	12/1/2048	-	-	-	-	-	-
322	1/1/2049	-	-	-	-	-	-
323	2/1/2049	-	-	-	-	-	-
324	3/1/2049	-	-	-	-	-	-
325	4/1/2049	-	-	_	-	-	-
323							

<b>D</b> : :	Б.,	Beginning	Monthly	Interest	Interest	Dain 1	Ending
Period	Date	Balance	Payment	(Cost of Funds)	(Admin Fees)	Principal	Balance
327	6/1/2049	-	-	-	-	-	-
328	7/1/2049	-	-	-	-	-	-
329	8/1/2049	-	-	-	-	-	-
330	9/1/2049	-	-	-	-	-	-
331	10/1/2049	-	-	-	-	-	-
332	11/1/2049	-	-	-	-	-	-
333	12/1/2049	-	-	-	-	-	-
334	1/1/2050	-	-	-	-	-	-
335	2/1/2050	-	-	-	-	-	_
336	3/1/2050	-	-	-	-	-	_
337	4/1/2050	-	-	-	-	-	_
338	5/1/2050	-	_	_	_	_	_
339	6/1/2050	_	_	_	_	_	_
340	7/1/2050	-	_	_	-	-	_
341	8/1/2050	_	_	_	_	_	_
342	9/1/2050	_	_	_	_	_	_
343	10/1/2050	_			_		
344	11/1/2050	_	_	_	_	_	_
345		-	-	-	-	-	_
	12/1/2050	-	-	-	-	-	-
346	1/1/2051	-	-	-	-	-	-
347	2/1/2051	-	-	-	-	-	-
348	3/1/2051	-	-	=	=	=	-
349	4/1/2051	-	-	-	-	-	-
350	5/1/2051	-	-	-	-	-	-
351	6/1/2051	-	-	-	-	-	-
352	7/1/2051	-	-	-	=	-	_
353	8/1/2051	-	-	-	-	-	-
354	9/1/2051	-	-	-	-	-	-
355	10/1/2051	-	-	-	-	-	-
356	11/1/2051	-	-	-	-	-	-
357	12/1/2051	-	-	-	-	-	-
358	1/1/2052	-	-	-	-	-	_
359	2/1/2052	-	-	-	-	-	_
360	3/1/2052	-	-	-	-	-	_
361	4/1/2052	-	-	-	-	-	_
362	5/1/2052	_	_	_	_	_	_
363	6/1/2052	-	_	_	-	-	_
364	7/1/2052	_	_	_	_	_	_
365	8/1/2052	_	_	_	_	_	_
366	9/1/2052	_	_	_	_	_	_
367	10/1/2052	-	-	-	-	-	_
368		-	-	-	-	-	-
	11/1/2052	-	-	-	-	-	-
369	12/1/2052	-	-	-	-	-	-
370	1/1/2053	-	-	-	-	-	-
371	2/1/2053	-	-	=	=	=	-
372	3/1/2053	-	-	=	-	-	-
373	4/1/2053	-	-	-	-	-	-
374	5/1/2053	-	-	-	-	-	-
375	6/1/2053	-	-	-	-	-	-
376	7/1/2053	-	-	-	-	-	-
377	8/1/2053	-	-	-	-	-	-
378	9/1/2053	-	-	-	-	-	-
379	10/1/2053	-	-	-	-	-	-
380	11/1/2053	-	-	-	-	-	_
381	12/1/2053	-	-	-	-	-	_
382	1/1/2054	-	-	-	-	-	-
383	2/1/2054	_	_	_	_	_	_
384	3/1/2054	_	_	_	_	-	_
385	4/1/2054	_	_	_	_	_	_
386	5/1/2054	_	=	_	_	_	_
387	6/1/2054	<u>-</u>	-	-	-	<del>-</del>	-
388	7/1/2054	-	-	-	-	-	-
		-	-	-	-	-	-
389	8/1/2054	-	-	-	=	-	-
390	9/1/2054	-	-	-	-	-	-
391	10/1/2054	-	-	-	-	-	-
392	11/1/2054	-	-	-	-	-	-
393	12/1/2054	-	-	-	-	-	-

Б : :	5 1	Beginning	Monthly	Interest	Interest	Dain 1	Ending
Period	Date	Balance	Payment	(Cost of Funds)	(Admin Fees)	Principal	Balance
394	1/1/2055	-	-	-	-	-	-
395	2/1/2055	-	-	-	-	-	-
396	3/1/2055	-	=	-	-	-	-
397	4/1/2055	-	-	-	-	-	-
398	5/1/2055	-	-	-	-	-	-
399	6/1/2055	-	-	-	-	-	-
400	7/1/2055	-	-	-	-	-	-
401	8/1/2055	-	-	-	-	-	-
402	9/1/2055	-	-	-	-	-	-
403	10/1/2055	-	-	-	-	-	-
404	11/1/2055	-	-	-	-	-	-
405	12/1/2055	-	_	_	_	_	_
406	1/1/2056	_	_	_	_	_	_
407	2/1/2056	-	_	_	-	_	_
408	3/1/2056	_	_	_	_	_	_
409	4/1/2056	_	_	_	_	_	_
410	5/1/2056		_		_		_
411	6/1/2056	_	_	_	_	_	_
412		-	-	-	-	-	-
413	7/1/2056	-	-	-	-	-	-
	8/1/2056	-	-	-	-	-	-
414	9/1/2056	-	-	-	-	-	-
415	10/1/2056	=	=	=	=	-	=
416	11/1/2056	-	-	=	-	-	-
417	12/1/2056	-	-	-	-	-	-
418	1/1/2057	-	-	-	-	-	-
419	2/1/2057	-	-	-	=	-	-
420	3/1/2057	-	-	-	-	-	-
421	4/1/2057	-	-	-	-	-	-
422	5/1/2057	-	-	-	-	-	-
423	6/1/2057	-	-	-	-	-	-
424	7/1/2057	-	-	-	-	-	-
425	8/1/2057	-	-	-	-	-	-
426	9/1/2057	-	-	-	-	-	-
427	10/1/2057	-	-	-	-	-	-
428	11/1/2057	-	-	-	-	-	-
429	12/1/2057	_	_	_	_	_	_
430	1/1/2058	-	_	_	-	_	_
431	2/1/2058	_	_	_	_	_	_
432	3/1/2058	_	_	_	_	_	_
433	4/1/2058	_	_	_	_	_	_
434	5/1/2058	-	_	-	-	-	-
435	6/1/2058	-	-	-	-	-	-
		-	-	-	-	-	-
436	7/1/2058	-	-	-	-	-	-
437	8/1/2058	-	-	-	-	-	-
438	9/1/2058	=	=	=	=	-	=
439	10/1/2058	-	-	=	-	-	-
440	11/1/2058	-	-	-	-	-	-
441	12/1/2058	-	-	-	-	-	-
442	1/1/2059	-	-	-	-	-	-
443	2/1/2059	-	-	-	-	-	-
444	3/1/2059	-	-	-	-	-	-
445	4/1/2059	-	-	-	-	-	-
446	5/1/2059	-	-	-	-	-	-
447	6/1/2059	-	_	-	-	-	_
448	7/1/2059	-	_	-	-	-	_
449	8/1/2059	-	-	-	-	-	-
450	9/1/2059	_	_	_	_	_	_
451	10/1/2059	_	_	_	_	_	_
452	11/1/2059	_	-	_	_	-	_
453	12/1/2059	_		- -	-	-	
454 454		-	-	-	-	-	-
	1/1/2060	-	-	-	-	-	-
455	2/1/2060	-	-	-	-	-	-
456	3/1/2060	-	-	-	-	-	-
457	4/1/2060	-	-	-	-	-	-
458	5/1/2060	-	-	-	=	-	-
459 460	6/1/2060 7/1/2060	-	-	-	-	-	-

### **EXHIBIT A**

		Beginning	Monthly	Interest	Interest		Ending
Period	Date	Balance	Payment	(Cost of Funds)	(Admin Fees)	Principal	Balance
461	8/1/2060	-	-	-	-	-	_
462	9/1/2060	-	-	-	-	-	-
463	10/1/2060	-	-	-	-	-	-
464	11/1/2060	-	-	-	-	-	-
465	12/1/2060	-	-	-	-	-	-
466	1/1/2061	-	-	-	-	-	-
467	2/1/2061	-	-	-	-	-	-
468	3/1/2061	-	-	-	-	-	-
469	4/1/2061	-	-	-	-	-	-
470	5/1/2061	-	-	-	-	-	-
471	6/1/2061	-	-	-	-	-	-
472	7/1/2061	-	-	-	-	-	-
473	8/1/2061	-	-	-	-	-	-
474	9/1/2061	-	-	-	-	-	-
475	10/1/2061	-	-	-	-	-	-
476	11/1/2061	-	-	-	-	-	-
477	12/1/2061	-	-	-	-	-	-
478	1/1/2062	-	-	-	-	-	-
479	2/1/2062	-	-	-	-	-	-
480	3/1/2062	-	-	-	-	-	-

Project Name: Throughline Apartments

Sponsor: Chinatown Community Development Center

Loan Amount	-
Rate	0.95763%
Term	40
Amortization	40
Monthly Payment	-

		Beginning	Monthly			Ending
Period	Date	Balance	Payment	Interest	Principal	Balance
1	4/1/2022	-	-	-	-	-
2	5/1/2022	-	-	-	-	-
3	6/1/2022	-	-	-	-	-
4	7/1/2022	-	-	-	-	-
5	8/1/2022	-	-	-	-	-
6	9/1/2022	-	-	-	-	-
7	10/1/2022	-	-	-	-	-
8	11/1/2022	-	-	-	-	-
9	12/1/2022	-	-	-	-	-
10	1/1/2023	-	-	-	-	-
11	2/1/2023	-	-	-	-	-
12	3/1/2023	-	-	-	-	-
13	4/1/2023	-	-	-	-	-
14	5/1/2023	-	-	-	-	-
15	6/1/2023	-	-	-	-	-
16	7/1/2023	-	-	-	-	-
17	8/1/2023	_	_	-	_	_
18	9/1/2023	_	_	-	_	_
19	10/1/2023	_	_	_	_	_
20	11/1/2023	_	_	_	_	_
21	12/1/2023	_	_	_	_	_
22	1/1/2024	_	_	_	_	_
23	2/1/2024	_	_	_	_	_
24	3/1/2024	_	_	_	_	_
25	4/1/2024	_	_	_	_	_
26	5/1/2024	_	_	_	_	_
27	6/1/2024	_	_	_	_	_
28	7/1/2024	_	_		_	
29	8/1/2024	-	-	-	-	-
30	9/1/2024	-	-	-	-	-
31	10/1/2024	-	-	-	-	-
32	11/1/2024	-	-	-	-	-
33		-	-	-	-	-
33 34	12/1/2024	-	-	-	-	-
	1/1/2025	-	-	-	-	-
35	2/1/2025	-	-	-	-	-
36	3/1/2025	-	-	-	-	-
37	4/1/2025	-	-	-	-	-
38	5/1/2025	-	-	-	-	-
39	6/1/2025	-	-	-	-	-
40	7/1/2025	-	-	-	-	-
41	8/1/2025	-	-	-	-	-
42	9/1/2025	-	-	-	-	-
43	10/1/2025	-	-	-	-	-
44	11/1/2025	-	-	-	-	-
45	12/1/2025	-	-	-	-	-
46	1/1/2026	-	-	-	-	-
47	2/1/2026	-	-	-	-	-
48	3/1/2026	-	-	-	-	-
49	4/1/2026	-	-	-	-	-
50	5/1/2026	-	-	-	-	-
51	6/1/2026	-	-	-	-	-
52	7/1/2026	-	-	-	-	-
53	8/1/2026	-	-	-	-	-
54	9/1/2026	-	-	-	-	-
55	10/1/2026	-	-	-	-	-
56	11/1/2026	-	-	-	-	-

Period	Date	Beginning Balance	Monthly Payment	Interest	Principal	Ending Balance
<u>Period</u> 57	12/1/2026	Dalailte -	- rayınıenı	mieresi	- mincipai	Daidiice -
58	1/1/2027	_	_	_	_	_
59	2/1/2027	_	_	_	_	_
60	3/1/2027	_	_	_	_	_
61	4/1/2027	_	_	_	_	_
62	5/1/2027	_	_	_	_	_
63	6/1/2027	_	_	_	_	_
64	7/1/2027	_	_	_	_	_
65	8/1/2027	_	_	_	_	_
66	9/1/2027	_	_	_	_	_
67	10/1/2027	_	_	_	_	_
68	11/1/2027	_	_	_	_	_
69	12/1/2027	_	_	_	_	_
70	1/1/2028	_	_	_	_	_
71	2/1/2028	_	_	_	_	_
72	3/1/2028	_	_	_	_	_
73	4/1/2028	_	_	_	_	_
74	5/1/2028	_	_	_	_	_
75	6/1/2028	_	_	_	_	_
76	7/1/2028	_	_	_	_	_
77	8/1/2028	_	_	_	_	_
78	9/1/2028	_	_	_	_	_
79	10/1/2028	_	_	_	_	_
80	11/1/2028	_	_	_	_	_
81	12/1/2028	_	_	_	_	_
82	1/1/2029	_	_	_	_	_
83	2/1/2029	_	_	_	_	_
84	3/1/2029	_	_	_	_	_
85	4/1/2029	_	_	_	_	_
86	5/1/2029	_	_	_	_	_
87	6/1/2029	_	_	_	_	_
88	7/1/2029	_	_	_	_	_
89	8/1/2029	_	_	_	_	_
90	9/1/2029	_	_	_	_	_
91	10/1/2029	_	_	_	_	_
92	11/1/2029	_	_	_	_	_
93	12/1/2029	_	_	_	_	_
94	1/1/2030	_	_	_	_	_
95	2/1/2030	_	_	_	_	_
96	3/1/2030	_	_	_	_	_
97	4/1/2030	_	_	_	_	_
98	5/1/2030	_	_	_	_	_
99	6/1/2030	_	_	_	_	_
100	7/1/2030	_	_	_	_	_
101	8/1/2030	_	_	_	_	_
102	9/1/2030	-	-	-	-	_
103	10/1/2030	-	-	-	-	_
104	11/1/2030	_	_	_	_	_
105	12/1/2030	-	-	-	-	_
106	1/1/2031	_	_	_	_	_
107	2/1/2031	_	_	_	_	_
108	3/1/2031	_	_	_	_	_
109	4/1/2031	_	_	_	-	_
110	5/1/2031	_	_	_	_	_
111	6/1/2031	_	_	_	_	-
112	7/1/2031	_	_	_	_	_
113	8/1/2031	_	_	_	_	_
114	9/1/2031	-	-	-	-	-
115	10/1/2031	-	-	-	-	_
116	11/1/2031	-	-	-	-	-
	12/1/2031	<u>-</u>	<u>-</u>	<u>-</u> -	<u>-</u>	-
11/		-	-	-	-	-
117	1/1/2022			-	-	-
118	1/1/2032	-	_			
118 119	2/1/2032	-	-	-	-	-
118		- - -	- -	-	- -	-

Doriod	Data	Beginning Balance	Monthly Payment	Interest	Principal	Ending Balance
Period 122	Date 5/1/2032	Daiai ice	rayınıenı -	Interest -	Fillicipal -	Daidiice -
123	6/1/2032	_	_	_	-	_
124	7/1/2032	_	-	_	_	_
125	8/1/2032	_	_	_	_	_
126	9/1/2032	_	_	_	_	_
127	10/1/2032	_	_	_	_	_
128	11/1/2032	_	_	_	_	_
129	12/1/2032	_	_	_	_	_
130	1/1/2033	_	_	_	_	_
131	2/1/2033	_	_	_	_	_
132	3/1/2033	_	_	_	_	_
133	4/1/2033	_	_	_	_	_
134	5/1/2033	_	_	_	_	_
135	6/1/2033	_	_	_	_	_
136	7/1/2033	_	_	_	_	_
137	8/1/2033	_	_	_	_	_
138	9/1/2033	_	_	_	_	_
139	10/1/2033	_	_	_	_	_
140	11/1/2033	_	_	_	_	_
141	12/1/2033	_	_	_	_	_
142	1/1/2034	_		_	_	_
143	2/1/2034	_		_	_	_
144	3/1/2034	_	_	_	_	_
145	4/1/2034	_	_	_	_	_
146	5/1/2034	_	_	_	_	_
147	6/1/2034	_	_	_	_	_
148	7/1/2034	_	_	_	_	_
149	8/1/2034	_	_	_	_	_
150	9/1/2034	_	_	_	_	_
151	10/1/2034	_		_	_	_
152	11/1/2034	_	_	_	_	_
153	12/1/2034	_		_		
154	1/1/2035	_		_	_	_
155	2/1/2035	-	_	-	_	_
156	3/1/2035	_		_	_	_
157	4/1/2035	_		_	_	_
158	5/1/2035	_		_		_
159	6/1/2035	_	_	_	_	_
160	7/1/2035	_		_		_
161	8/1/2035	-	-	-	-	<u>-</u>
162	9/1/2035	_		_		_
163	10/1/2035	_	_	_	_	_
164	11/1/2035	-	-	-	-	_
165	12/1/2035	-	-	-	-	<u>-</u>
166	1/1/2036	-	-	-	-	_
167	2/1/2036	-	_	-	_	_
168	3/1/2036	-	_	_	_	_
169	4/1/2036	-	-	-	-	-
170	5/1/2036	-	-	-	-	-
170		-	-	-	-	-
171	6/1/2036 7/1/2036	-	-	-	-	-
172	8/1/2036	-	-	-	-	-
173	9/1/2036	-	-	-	-	-
		-	-	-	-	-
175	10/1/2036	-	-	-	-	-
176	11/1/2036	-	-	-	-	-
177	12/1/2036	-	-	-	-	-
178 179	1/1/2037	-	-	-	-	-
	2/1/2037	-	-	-	-	-
180	3/1/2037	-	-	-	-	-
181	4/1/2037	-	-	-	-	-
182	5/1/2037	-	-	-	-	-
183	6/1/2037	-	-	-	-	-
184	7/1/2037	-	-	-	-	-
185	8/1/2037	-	-	-	-	-
186	9/1/2037	-	-	-	-	-

Period	Date	Beginning Balance	Monthly Payment	Interest	Principal	Endino Balanco
Period 187	10/1/2037	Daiai ice	rayınıenı -	interest	Fillicipal -	Dalance -
188	11/1/2037	-	-	-	-	
189	12/1/2037	_	_	_	_	_
190	1/1/2038	_	-	_	_	-
191	2/1/2038	-	-	-	-	-
192	3/1/2038	-	-	-	-	-
193	4/1/2038	-	-	-	-	-
194	5/1/2038	-	-	-	-	-
195	6/1/2038	-	-	-	-	-
196	7/1/2038	-	-	-	-	-
197	8/1/2038	-	-	-	-	-
198	9/1/2038	-	-	-	-	-
199	10/1/2038	-	-	-	-	-
200	11/1/2038	-	-	-	-	-
201	12/1/2038	-	-	-	-	-
202	1/1/2039	-	-	-	-	-
203	2/1/2039	-	-	-	-	-
204	3/1/2039	-	-	-	-	-
205	4/1/2039	-	-	-	-	-
206	5/1/2039	-	-	-	-	-
207	6/1/2039	-	-	-	-	-
208	7/1/2039	-	-	-	-	-
209	8/1/2039	-	-	-	-	-
210	9/1/2039	-	-	-	-	-
211	10/1/2039	-	-	-	-	-
212	11/1/2039	-	-	-	-	-
213	12/1/2039	-	-	-	-	-
214	1/1/2040	-	-	-	-	-
215	2/1/2040	-	-	-	-	-
216	3/1/2040	-	-	-	-	-
217	4/1/2040	-	-	-	-	-
218 219	5/1/2040	-	-	-	-	-
220	6/1/2040 7/1/2040	-	-	-	-	-
221	8/1/2040	-	-	-	-	-
222	9/1/2040	-	-	-	-	-
223	10/1/2040	-	_	_	_	_
224	11/1/2040	_	_	_	_	_
225	12/1/2040	_	-	_	-	_
226	1/1/2041	_	_	_	_	_
227	2/1/2041	_	_	_	_	_
228	3/1/2041	_	_	_	_	_
229	4/1/2041	_	_	_	_	_
230	5/1/2041	_	_	_	_	_
231	6/1/2041	_	_	_	_	_
232	7/1/2041	_	_	_	_	_
233	8/1/2041	_	_	_	_	_
234	9/1/2041	_	_	_	_	_
235	10/1/2041	-	-	-	-	-
236	11/1/2041	-	-	-	-	-
237	12/1/2041	_	-	-	-	-
238	1/1/2042	-	-	-	-	-
239	2/1/2042	-	-	-	-	-
240	3/1/2042	-	-	-	-	-
241	4/1/2042	-	-	-	-	-
242	5/1/2042	-	-	-	-	-
243	6/1/2042	-	-	-	-	-
244	7/1/2042	-	-	-	-	-
245	8/1/2042	-	-	-	-	-
246	9/1/2042	-	-	-	-	-
247	10/1/2042	-	-	-	-	-
248	11/1/2042	-	-	-	-	-
249	12/1/2042	-	-	-	-	-
250	1/1/2043	_	-	-	-	_
250 251	2/1/2043					

Period	Date	Beginning Balance	Monthly Payment	Interest	Principal	Ending Balance
252	3/1/2043	-	-	-	-	-
253	4/1/2043	-	_	_	_	_
254	5/1/2043	-	-	-	-	_
255	6/1/2043	-	_	_	_	_
256	7/1/2043	-	_	_	_	_
257	8/1/2043	-	_	_	_	_
258	9/1/2043	_	_	_	_	_
259	10/1/2043	_	_	_	_	_
260	11/1/2043	_	_	_	_	_
261	12/1/2043	_	_	_	_	_
262	1/1/2044	_	_	_	_	_
263	2/1/2044	_	_	_	_	_
264	3/1/2044	_	_	_	_	_
265	4/1/2044	_	_	_	_	_
266	5/1/2044	_	_	_	_	_
267	6/1/2044	_	_	_	_	_
268	7/1/2044	_	_	_	_	_
269	8/1/2044			_		
270	9/1/2044	_	_	_	_	_
271	10/1/2044	-	-	-	-	-
272	11/1/2044	-	-	-	-	-
272	12/1/2044	-	-	-	-	-
		-	-	-	-	-
274	1/1/2045	-	-	-	-	-
275	2/1/2045	-	-	-	-	-
276	3/1/2045	-	-	-	-	-
277	4/1/2045	-	-	-	-	-
278	5/1/2045	-	-	-	-	-
279	6/1/2045	-	-	-	-	-
280	7/1/2045	-	-	-	-	-
281	8/1/2045	-	-	-	-	-
282	9/1/2045	-	-	-	-	-
283	10/1/2045	-	-	-	-	-
284	11/1/2045	-	-	-	-	-
285	12/1/2045	-	-	-	-	-
286	1/1/2046	-	-	-	-	-
287	2/1/2046	-	-	-	-	-
288	3/1/2046	-	-	-	-	-
289	4/1/2046	-	-	-	-	-
290	5/1/2046	-	-	-	-	-
291	6/1/2046	-	-	-	-	-
292	7/1/2046	-	-	-	-	-
293	8/1/2046	-	-	-	-	-
294	9/1/2046	-	-	-	-	-
295	10/1/2046	-	-	-	-	-
296	11/1/2046	-	-	-	-	-
297	12/1/2046	-	-	-	-	-
298	1/1/2047	-	-	-	-	-
299	2/1/2047	-	-	-	-	-
300	3/1/2047	-	-	-	-	-
301	4/1/2047	-	-	-	-	-
302	5/1/2047	-	-	-	-	-
303	6/1/2047	-	-	-	-	-
304	7/1/2047	-	-	-	-	-
305	8/1/2047	-	-	-	-	-
306	9/1/2047	-	-	-	-	-
307	10/1/2047	-	-	-	-	-
308	11/1/2047	-	-	-	-	-
309	12/1/2047	-	-	-	-	-
310	1/1/2048	-	-	_	_	_
311	2/1/2048	_	-	-	-	_
312	3/1/2048	_	_	_	-	_
313	4/1/2048	_	-	_	_	_
314	5/1/2048	_	_	_	_	_
315	6/1/2048	-	-	-	_	-
316	7/1/2048	<u>-</u>	<u>-</u> -		<u>-</u>	-

Dariad	Data	Beginning Balance	Monthly Payment	Interest	Principal	Endino Balance
Period 317	Date 8/1/2048	Balance	Payment	Interest	Principal	Balance
318	9/1/2048	-	-	-	-	-
319	10/1/2048	-	-	-	-	_
320	11/1/2048	_	_	_	_	_
321	12/1/2048	_	_	_	_	_
322	1/1/2049	_	_	_	_	_
323	2/1/2049	_	_	_	_	_
324	3/1/2049	_	_	_	_	_
325	4/1/2049	_	_	_	_	_
326	5/1/2049	_	_	_	_	_
327	6/1/2049	_	_	_	_	_
328	7/1/2049	_	_	_	_	_
329	8/1/2049	_	_	_	_	_
330	9/1/2049	_	_	_	_	_
331	10/1/2049	_	_	_	_	_
332	11/1/2049	_	_	_	_	_
333	12/1/2049	_	_	_	_	_
334	1/1/2050	_	_	_	_	_
335	2/1/2050	_	_	_	_	_
336	3/1/2050	_	_	_	_	_
337	4/1/2050	_	_	_	_	_
338	5/1/2050	_	_	_	_	_
339	6/1/2050	_	_	_	_	_
340	7/1/2050	_	_	_	_	_
341	8/1/2050	_	_	_	_	_
342	9/1/2050	_	_	_	_	_
343	10/1/2050	_	_	_	_	_
344	11/1/2050	_	_	_	_	_
345	12/1/2050	_	_	_	_	_
346	1/1/2051	_	_	_	_	_
347	2/1/2051	_	_	_	_	_
348	3/1/2051	_	_	_	_	_
349	4/1/2051	_	_	_	_	_
350	5/1/2051	_	_	_	_	
351	6/1/2051	_	_	_	_	_
352	7/1/2051	_	_	_	_	_
353	8/1/2051	_				_
354	9/1/2051	_	_	_	_	_
355	10/1/2051	_				_
356	11/1/2051	_	_	_	_	_
357	12/1/2051	_				_
358	1/1/2052	_	_	_	_	_
359	2/1/2052	-	-	-	-	_
360	3/1/2052	-	-	-	-	-
361	4/1/2052	-	-	-	-	_
362	5/1/2052	_	_	_	_	_
363	6/1/2052	-	-	-	-	-
364	7/1/2052	-	-	-	-	-
365	8/1/2052	-	-	-	-	-
366	9/1/2052	-	-	-	-	-
367	10/1/2052	-	-	-	-	-
368	11/1/2052	-	-	-	-	-
369	12/1/2052	-	-	-	-	-
370	1/1/2053	-	-	-	-	-
371	2/1/2053	-	-	-	-	_
371		-	-	-	-	-
373	3/1/2053 4/1/2053	-	-	-	-	-
373 374	5/1/2053 5/1/2053	<u>-</u> -	-	<b>-</b> -	<u>-</u>	-
		-	-	-	-	-
375 376	6/1/2053	-	-	-	-	-
376 377	7/1/2053	-	-	-	-	-
377	8/1/2053	-	-	-	-	-
378	9/1/2053	-	-	-	-	-
379	10/1/2053	-	-	-	-	-
	11/1/2053	-	-	-	-	-
380 381	12/1/2053					

Period	Date	Beginning Balance	Monthly Payment	Interest	Principal	Endino Balance
382	1/1/2054	- Dalailte	rayınıenı -	interest	- Fillicipal -	Dalance -
383	2/1/2054	-	-	-	-	_
384	3/1/2054	_	_	_	_	_
385	4/1/2054	_	_	_	_	_
386	5/1/2054	-	-	-	-	-
387	6/1/2054	-	-	-	-	-
388	7/1/2054	-	-	-	-	-
389	8/1/2054	-	-	-	-	-
390	9/1/2054	-	-	-	-	-
391	10/1/2054	-	-	-	-	-
392	11/1/2054	-	-	-	-	-
393	12/1/2054	-	-	-	-	-
394	1/1/2055	-	-	-	-	-
395	2/1/2055	-	-	-	-	-
396	3/1/2055	-	-	-	-	-
397	4/1/2055	-	-	-	-	-
398	5/1/2055	-	-	-	-	-
399	6/1/2055	-	-	-	-	-
400	7/1/2055	-	-	-	-	-
401	8/1/2055	-	-	-	-	-
402	9/1/2055	-	-	-	-	-
403	10/1/2055	-	-	-	-	-
404	11/1/2055	-	-	-	-	-
405	12/1/2055	-	-	-	-	-
406	1/1/2056	-	-	-	-	-
407	2/1/2056	-	-	-	-	-
408	3/1/2056	-	-	-	-	-
409	4/1/2056	-	-	-	-	-
410	5/1/2056	-	-	-	-	-
411	6/1/2056	-	-	-	-	-
412	7/1/2056	-	-	-	-	-
413 414	8/1/2056 9/1/2056	-	-	-	-	-
415	10/1/2056	-	-	-	-	-
416	11/1/2056	-	-	-	-	_
417	12/1/2056	_	_	_	_	_
418	1/1/2057	_	_	_	_	_
419	2/1/2057	_	_	_	_	_
420	3/1/2057	_	_	_	_	_
421	4/1/2057	_	_	_	_	_
422	5/1/2057	_	_	_	_	_
423	6/1/2057	_	-	_	_	_
424	7/1/2057	_	_	_	_	_
425	8/1/2057	_	_	_	_	_
426	9/1/2057	_	_	_	_	_
427	10/1/2057	_	_	_	_	_
428	11/1/2057	_	-	-	-	-
429	12/1/2057	-	-	-	-	_
430	1/1/2058	-	-	-	-	-
431	2/1/2058	-	-	-	-	-
432	3/1/2058	-	-	-	-	-
433	4/1/2058	-	-	-	-	-
434	5/1/2058	-	-	-	-	-
435	6/1/2058	-	-	-	-	-
436	7/1/2058	-	-	-	-	-
437	8/1/2058	-	-	-	-	-
438	9/1/2058	-	-	-	-	-
439	10/1/2058	-	-	-	-	-
440	11/1/2058	-	-	-	-	-
441	12/1/2058	-	-	-	-	-
442	1/1/2059	-	-	-	-	-
443	2/1/2059	-	-	-	-	-
111	3/1/2059	-	-	-	-	-
444						
444 445 446	4/1/2059 5/1/2059	-	-	-	-	-

### **EXHIBIT A**

		Beginning	Monthly			Ending
Period	Date	Balance	Payment	Interest	Principal	Balance
447	6/1/2059	-	-	-	-	-
448	7/1/2059	-	-	-	-	-
449	8/1/2059	-	-	-	-	-
450	9/1/2059	-	-	-	-	-
451	10/1/2059	-	-	-	-	-
452	11/1/2059	-	-	-	-	-
453	12/1/2059	-	-	-	-	-
454	1/1/2060	-	-	-	-	-
455	2/1/2060	-	-	-	-	-
456	3/1/2060	-	-	-	-	-
457	4/1/2060	-	-	-	-	-
458	5/1/2060	-	-	-	-	-
459	6/1/2060	-	-	-	-	-
460	7/1/2060	-	-	-	-	-
461	8/1/2060	-	-	-	-	-
462	9/1/2060	-	-	-	-	-
463	10/1/2060	-	-	-	-	-
464	11/1/2060	-	-	-	-	-
465	12/1/2060	-	-	-	-	-
466	1/1/2061	-	-	-	-	-
467	2/1/2061	-	-	-	-	-
468	3/1/2061	-	-	-	-	-
469	4/1/2061	-	-	-	-	-
470	5/1/2061	-	-	-	-	-
471	6/1/2061	-	-	-	-	-
472	7/1/2061	-	-	-	-	-
473	8/1/2061	-	-	-	-	-
474	9/1/2061	-	-	-	-	-
475	10/1/2061	-	-	-	-	-
476	11/1/2061	-	-	-	-	-
477	12/1/2061	-	-	-	-	-
478	1/1/2062	-	-	-	-	-
479	2/1/2062	-	-	-	-	-
480	3/1/2062	_	_	_	_	_

SS				

Payments and Equity Balance	<u>PAS</u>
	Market Rate Loar

PASS LOAN		Yr Prin Bal	
Market Rate Note	-	1	-
Below Market Rate Note	-	2	-
Deferred Note	-	3	-
Total PASS Loan	-	4	-
		5	-
Market Rate Interest Rate	3.87289%	6	-
Below Market Rate Interest Rate	0.95763%	7	-
Deferred Interest Rate	0.95763%	8	-
True Interest Cost		9	-
		10	-
Market Rate Note Payment	-	11	-
Below Market Rate Note Payment	-	12	-
Deferred Note Payment	-	13	-
Total PASS Annual Payment	-	14	-
•		15	-
REFI ASSUMPTIONS		16	-
Refi Year		17	-
Refi Debt Service	-	18	-
Refi Proceeds	-	19	-
		20	-
Replacement Reserve Starting Balance	-	21	-
10-year inflated CNA total	-	22	-
		23	-
SMALL SITES PROGRAM		24	_
SSP Loan	-	25	_
Total Subsidy Loans	-	26	_
•		27	_
		28	_
		29	_
		30	_
		31	-
		32	-
		33	-
		34	-
		0.5	

BMR Loan	Deferred Loan	Total PASS		Refi	Refi	Refi
Prin Bal	Prin Bal	Prin Bal	Equity	Rate	Term	DSCR
-	-	-	-	5.00000%	30.00	1.15
-	-	-	-	5.00000%		1.15
-	-	-	-	5.00000%		1.15
-	-	-	-	5.00000%		1.15
-	-	-	-	5.00000%		1.15
-	-	-	-	5.00000%		1.15
-	-	-	-	5.00000%		1.15
-	-	-	-	5.00000%		1.15
-	-	-	-	5.00000%	30.00	1.15
-	-	-	-	5.00000%	30.00	1.15
-	-	-	-	5.00000%	30.00	1.15
-	-	-	-	5.00000%	30.00	1.15
-	-	-	-	5.00000%	30.00	1.15
-	-	-	-	5.00000%	30.00	1.15
-	-	-	-	5.00000%	30.00	1.15
-	-	-	-	5.00000%	30.00	1.15
-	-	-	-	5.00000%	30.00	1.15
-	-	-	-	5.00000%	30.00	1.15
-	-	-	-	5.00000%	30.00	1.15
-	-	-	-	5.00000%	30.00	1.15
-	-	-	-			
-	-	-	-			
-	-	-	-			
_	-	-	_			
_	-	-	_			
_	-	-	_			
_	_	-	_			
_	-	-	_			
_	-	-	-			
_	-	-	-			
_	-	-	-			
_	-	-	-			
_	-	-	_			
-	-	_	_			
_	-	_	-			
_	-	_	_			
_	-	_	-			
_	-	_	-			
	-	<u>-</u>	-			
_	_	_	_			

Refi		Refi		Refi	RFR
Prin		Costs		Proceeds	Balance/Unit
	5,899,500		88,493	5,811,008	600
	5,229,588		78,444	5,151,144	1,200
	5,211,995		78,180	5,133,815	1,800
	5,212,803		78,192	5,134,611	2,400
	5,210,220		78,153	5,132,067	3,000
	5,204,076		78,061	5,126,015	3,600
	5,200,382		78,006	5,122,376	4,200
	5,186,581		77,799	5,108,782	4,800
	5,168,669		77,530	5,091,139	5,400
	5,146,450		77,197	5,069,253	6,000
	5,119,718		76,796	5,042,922	6,600
	5,094,634		76,420	5,018,214	7,200
	5,058,232		75,873	4,982,359	7,800
	5,016,658		75,250	4,941,408	8,400
	4,969,673		74,545	4,895,128	9,000
	4,917,033		73,755	4,843,277	9,600
	4,865,046		72,976	4,792,070	10,200
	4,800,321		72,005	4,728,317	10,800
	4,729,149		70,937	4,658,212	11,400
	4,651,246		69,769	4,581,477	12,000

### Sources & Uses Summa

from worksheet 4a col D source 2, col E source 3, col F source 4, col G source 4, col H source 5, col I col J

Predevelopment Sources
MOHCD/OCII
12/21/2010
0
0
0
0
Total

from worksheet 4b
col D
source 2, col E
source 3, col F
source 4, col G
source 4, col H
source 5, col I
col J

Permanent Sources	
MOHCD/OCII	
PASS Loan	
CDBG - New MOHCD	
PASS Deferred Loan	
Community Project Fund	
Fredev Exp Ironi KIX phor	
to 10/21/2010	
Total	

from worksheet 4b row 16 row 37 row 105 row 124

Permanent Uses	
Acquisition	
Hard Costs	
Soft Costs	
Developer Fee	
Total	

### **Square Footage Summa**

calculated: Building Total SF minus Commercial SF from worksheet 1, c19 from worksheet 1, j15 Residential SF:
Commercial SF:
Building Total SF:

**UNIT TYPES** 

Rows 39-45: data entry needed Col C if a Unit Type is shown in Col B

SRO:
Studio:
1BR:

Do all units meet

CTCAC minimum SF?

-Answer Yes in C46 if #s in D39-D45 are all >= #s in C39 C45, or answer No and describe waiver requested

## ry (page 3 of Eval)

Amount	Terms	Status
\$800,000	XX yrs/mth @ XX% Def	Committed/Not Com
\$125,391	XX yrs/mth @ XX% Def	Committed/Not Com
\$0	XX yrs/mth @ XX% Def	Committed/Not Com
\$0	XX yrs/mth @ XX% Def	Committed/Not Com
\$0	XX yrs/mth @ XX% Def	Committed/Not Com
\$0	XX yrs/mth @ XX% Def	Committed/Not Com
\$925,391		

these are ir
this data flo
delete any
if more colu
- insert one
- add form
- note: colı

Amount	Terms	Status
\$0	XX yrs @ XX% / Res Rec	Committed/Not Com
\$8,031,555	XX yrs @ XX% / Res Rec	Committed/Not Com
\$13,519,791	XX yrs @ XX% / Res Rec	Committed/Not Com
\$467,445	XX yrs @ XX% / Res Rec	Committed/Not Com
\$2,500,000	XX yrs @ XX% / Res Rec	Committed/Not Com
\$125,391	TC Equity: Price per credit	Committed/Not Com
\$31,223,750		

these are ir
this data flc
For row sho
delete any
if more colu
- insert one
- add form
- note: colı

Amount	Per Unit	Per SF
\$0	\$0	\$0.00
\$22,753,460	\$258,562	\$456.26
\$7,456,949	\$84,738	\$149.53
\$500,000	\$5,682	\$10.03
\$30,710,409	\$348,982	\$615.81

## ry (Section 4.2 of Eval)

41,665
8,205
49,870

Avg Unit SF - This Project	CTCAC-Required Minimum SF
	200
	200
	450
Y/N [If N, describe the wavier being requested of CTCAC.]	

CTCAC unit size minii https://www.treasurer.c

nstructions, do not print or copy
was from ws4a
rows that do not show a source name and an amount
umns were added to worksheet 4a
e row for each additional column/source
ulas to pull the data from ws4a
umns noted to the left of this chart may become inaccurate if any columns are added to ws4a

nstructions, do not print or copy
nws from ws4b
nwing TC Equity, Terms should = Price per credit
rows that do not show a source name and an amount
nms were added to worksheet 4b
row for each additional column/source
ulas to pull the data from ws4b
nms noted to the left of this chart may become inaccurate if any columns are added to ws4b

mums found here:

ca.gov/ctcac/programreg/regulations.asp



## **GENERAL PLAN REFERRAL**

February 10, 2022

**Case No.:** 2022-001186GPR

**Addresses:** 777 Broadway, 1525-1529 Grant Avenue & 1204 Mason Street

**Block/Lot Nos.:** 0160/031-032; 0103/004; 0190/016

**Project Sponsor:** Mayor's Office of Housing and Community Development (MOHCD)

**Applicant:** David Le 415-924--162

david.le@sfgov.org

City and County of San Francisco One South Van Ness Avenue, 5<sup>th</sup> Floor

San Francisco, CA 94103

**Staff Contact:** Mat Snyder – (628) 652-7460

Mathew.snyder@sfgov.org

**Recommended By:** 

AnMarie Rogers, Director of Citywide Policy, for Rich Hillis, Director of Planning

**Recommendation:** Finding the project, on balance, is **in conformity** with the General Plan

## **Project Description**

MOHCD is making a loan amount of up to \$26,286,000 for the acquisition and rehabilitation of three existing affordable multi-family buildings, known as the "Throughline Apartments", with 88 residential and four commercial units, located at 777 Broadway (Bayside), 1204 Mason Street (Consorcia) and 1525-1529 Grant Avenue (Tower). The cost rehabilitation project the three project sites is \$31,223,750 or \$354,815 per unit. The proposed \$26,286,000 loan agreement's primary sources of funds are the Community Development Block Grant and Preservation and Seismic Safety Program bond funds.

The Project responds to the San Francisco Consolidated Plan, which furthers the objectives of the Strategies for a Sustainable Chinatown, and achieves MOHCD's racial equity goals by advancing opportunities and improving programmatic outcomes for low-income residents while expanding development opportunity for Black, Brown, Indigenous and other people of color (BIPOC) led community based organizations like Chinatown CDC. Scope of

work includes mandatory seismic retrofits for Consorcia and Tower, exterior repairs, building system improvements to fire and life safety, building code, and energy efficiency upgrades, and overall common area and unit improvements.

### **Environmental Review**

The 777 Broadway project was determined to be categorically exempt under CEQA Guidelines Section 15301 on 10/27/2020 (Planning Case No. 2020-009365PRJ). The rehabilitation of 1204 Mason Street and 1527 Grant Avenue are not considered projects under CEQA Guidelines sections 15378 and 15060(c)(2) and is consistent with San Francisco Planning Department's September 18, 2013 "Not a Project" CEQA memo.

### **General Plan Compliance and Basis for Recommendation**

As described below, the proposed acquisition and rehabilitation of the affordable housing projects at 777 Broadway, 1525-1529 Grant Avenue and 1204 Mason Street for the preservation of affordable housing is consistent with the Eight Priority Policies of Planning Code Section 101.1 and is, on balance, in conformity with Objectives and Policies of the General Plan.

### 2014 Housing Element

### POLICY 1.10

Support new housing projects, especially affordable housing, where households can easily rely on public transportation, walking, and bicycling for the majority of daily trips.

The site acquisition and rehabilitation of the three properties will assure the continuity of permanently affordable housing adjacent to Muni routes, a neighborhood commercial corridor, and schools and other community facilities.

### **OBJECTIVE 3**

PROTECT THE AFFORDABILITY OF THE EXISTING HOUSING STOCK, ESPECIALLY RENTAL UNITS

### POLICY 3.1

Preserve rental units, especially rent controlled units, to meet the City's affordable housing needs.

### POLICY 4.5

Encourage sufficient and suitable rental housing opportunities, emphasizing permanently affordable rental units wherever possible

The project will ensure the affordability of existing housing stock is preserved and available for current and future tenants.

### **OBJECTIVE 7**

SECURE FUNDING AND RESOURCES FOR PERMANENTLY AFFORDABLE HOUSING, INCLUDING INNOVATIVE PROGRAMS THAT ARE NOT SOLELY RELIANT ON TRADITIONAL MECHANISMS OR CAPITAL



### POLICY 7.1

Expand the financial resources available for permanently affordable housing, especially permanent sources.

The three affordable buildings provide affordable multi-family housing, and the acquisitions and rehabilitations will bring the buildings up to code and improve the living environment for their inhabitants.

### **COMMERCE AND INDUSTRY ELEMENT**

### **OBJECTIVE 6**

MAINTAIN AND STRENGTHEN VIABLE NEIGHBORHOOD COMMERCIAL AREAS EASILY ACCESSIBLE TO CITY RESIDENTS.

### POLICY 6.3

Preserve and promote the mixed commercial-residential character in neighborhood commercial districts. Strike a balance between the preservation of existing affordable housing and needed expansion of commercial activity.

The project will ensure that the existing on-site non-residential spaces are preserved. All four current commercial tenants will be relocated and provided the opportunity to return, thereby assuring mixed commercial-residential character.

### **Planning Code Section 101 Findings**

Planning Code Section 101.1 establishes Eight Priority Policies and requires review of discretionary approvals and permits for consistency with said policies. The Project is found to be consistent with the Eight Priority Policies as set forth in Planning Code Section 101.1 for the following reasons:

- 1. That existing neighborhood-serving retail uses be preserved and enhanced and future opportunities for resident employment in and ownership of such businesses enhanced;
  - The Throughline Apartments have four commercial spaces, which generate commercial income to the Project. The four commercial tenants will be relocated during the rehab construction period. All four tenants have expressed desire to return to the buildings. Tenant improvement funds will be made available to two of the four commercial tenants, as they are non-profit uses.
- 2. That existing housing and neighborhood character be conserved and protected in order to preserve the cultural and economic diversity of our neighborhoods;
  - The subject project at the Throughline Apartments will renovate and preserve 88 residential units to be permanent affordability, will provide existing tenants secure housing, and will preserve the cultural and economic diversity of neighborhood and the City.
- 3. That the City's supply of affordable housing be preserved and enhanced;

The subject project at the Throughline Apartments will renovate and preserve 88 residential units as



permanently affordability ensuring these units remain affordable to 50% AMI and below residents in perpetuity.

4. That commuter traffic not impede MUNI transit service or overburden our streets or neighborhood parking;

The acquisition and rehabilitation of the Throughline Apartments will not have an adverse effect on MUNI transit service or overburden the streets or neighborhood. The rehabilitation activity will be relatively minor in scope and will not negatively impact the operation of the City streets.

5. That a diverse economic base be maintained by protecting our industrial and service sectors from displacement due to commercial office development, and that future opportunities for resident employment and ownership in these sectors be enhanced;

The subject project at the Throughline Apartments will include the renovation and preservation of four commercial spaces that include nonprofit and retail service uses, thereby helping to maintain and protect the City's service and retail sectors.

6. That the City achieve the greatest possible preparedness to protect against injury and loss of life in an earthquake;

The subject project at the Throughline Apartments include bringing two of the three properties up to seismic code thereby helping to protect against injury and loss of life in an earthquake. All construction activity will adhere to the City's building codes including those addressing seismic safety.

7. That the landmarks and historic buildings be preserved;

One of the three buildings, 1525 Grant Avenue is identified as an Historic Resource (rated "A") while the other two properties are identified as potential Historic Resources (rated "B"). Any exterior work on properties known to be Historic Resources will be reviewed to assure compliance with the Secretary of Interior's Standards for Rehabilitation. In all cases, the acquisition and rehabilitation will help assure the buildings' ongoing physical viability.

8. That our parks and open space and their access to sunlight and vistas be protected from development;

The site acquisition and rehabilitation of the three affordable building will not have a negative impact to sunlight and vistas.

Recommendation: Finding the project, on balance, is in conformity with the General Plan





### San Francisco Ethics Commission

25 Van Ness Avenue, Suite 220, San Francisco, CA 94102 Phone: 415.252.3100 . Fax: 415.252.3112 ethics.commission@sfgov.org . www.sfethics.org

Received On:

File #: 220094

Bid/RFP #:

## **Notification of Contract Approval**

SFEC Form 126(f)4
(S.F. Campaign and Governmental Conduct Code § 1.126(f)4)

A Public Document

Each City elective officer who approves a contract that has a total anticipated or actual value of \$100,000 or more must file this form with the Ethics Commission within five business days of approval by: (a) the City elective officer, (b) any board on which the City elective officer serves, or (c) the board of any state agency on which an appointee of the City elective officer serves. For more information, see: <a href="https://sfethics.org/compliance/city-officers/contract-approval-city-officers">https://sfethics.org/compliance/city-officers/contract-approval-city-officers</a>

<u> </u>	
1. FILING INFORMATION	
TYPE OF FILING	DATE OF ORIGINAL FILING (for amendment only)
	.0
Original	03.
AMENDMENT DESCRIPTION – Explain reason for amendment	***
	<b>1</b>
	X
	YA COMPANY

2. CITY ELECTIVE OFFICE OR BOARD	
OFFICE OR BOARD NAME OF CITY ELECTIVE OFFICER	
Board of Supervisors	Members

3. FILER'S CONTACT	
NAME OF FILER'S CONTACT	TELEPHONE NUMBER
Angela Calvillo	415-554-5184
FULL DEPARTMENT NAME	EMAIL
Office of the Clerk of the Board	Board.of.Supervisors@sfgov.org

4. CONTRACTING DEPARTMENT CONTACT			
NAME OF DEPARTMENTAL CONTACT		DEPARTMENT CONTACT TELEPHONE NUMBER	
David Le		415-294-0162	
FULL DEPARTMENT NAME		DEPARTMENT CONTACT EMAIL	
МОН	Mayor's Office Housing and Comm Develop	david.le@sfgov.org	

``^				
5. CONTRACTOR				
NAME OF CONTRACTOR		TELEPHONE NUMBER		
Chinatown Community Development Center		415.722.2947		
STREET ADDRESS (including City, State and Zip Code)		EMAIL		
1515 Vallejo Street, 4th Floor San Francisco, CA 94109				
6. CONTRACT				
DATE CONTRACT WAS APPROVED BY THE CITY ELECTIVE OFFICER(S)	ORIGINAL BID/F	RFP NUMBER	FILE NUMBER (If applicable) 220094	
DESCRIPTION OF AMOUNT OF CONTRACT	1			
\$26,686,000				
NATURE OF THE CONTRACT (Please describe)				
Resolution for loan agreement.	0			
Resolution for four agreements		DO KU		
	0%			
	YO			
		8		
		6		
		'Z'.		
		70	<b>&gt;</b>	
7. COMMENTS				
7. COMMENTS				
8. CONTRACT APPROVAL				
This contract was approved by:				
THE CITY ELECTIVE OFFICER(S) IDENTIFIED ON THIS FORM				
A DOADD ON WHICH THE CITY ELECTIVE OFFICED(C) CED (C)	A DOADD ON WHICH THE CITY ELECTIVE OFFICED (2) CODY			
A BOARD ON WHICH THE CITY ELECTIVE OFFICER(S) SERVES				
Board of Supervisors				
THE BOARD OF A STATE AGENCY ON WHICH AN APPOINTEE OF	THE CITY ELECTIV	E OFFICER(S) II	DENTIFIED ON THIS FORM SITS	

### 9. AFFILIATES AND SUBCONTRACTORS

List the names of (A) members of the contractor's board of directors; (B) the contractor's principal officers, including chief executive officer, chief financial officer, chief operating officer, or other persons with similar titles; (C) any individual or entity who has an ownership interest of 10 percent or more in the contractor; and (D) any subcontractor listed in the bid or contract.

#	LAST NAME/ENTITY/SUBCONTRACTOR	FIRST NAME	ТҮРЕ
1	Chin	Jane	Board of Directors
2	Zoubi	Fady	Board of Directors
3	Brookter	Dion-Jay	Board of Directors
4	Quock	Lindsey	Board of Directors
5	Nguyen	James	Board of Directors
6	Cheng	Claudine	Board of Directors
7	Cordero	Terence	Board of Directors
8	Craig	Cathy	Board of Directors
9	Fagler	Jim	Board of Directors
10	Hilton	Irene	Board of Directors
11	Yeung	Malcolm	CEO
12	Alvarez	Cynthia	Other Principal Officer
13	Castleberry	Jason	Other Principal Officer
14	Hung	Tammy	Other Principal Officer
15	Jones	Whitney	Other Principal Officer
16	Mormino	Matthias	Other Principal Officer
17	Louie	Cindy	CF0
18			
19			

### 9. AFFILIATES AND SUBCONTRACTORS

List the names of (A) members of the contractor's board of directors; (B) the contractor's principal officers, including chief executive officer, chief financial officer, chief operating officer, or other persons with similar titles; (C) any individual or entity who has an ownership interest of 10 percent or more in the contractor; and (D) any subcontractor listed in the bid or contract.

#	ract.  LAST NAME/ENTITY/SUBCONTRACTOR	FIRST NAME	ТУРЕ
20	ČO		_
21			
22		O .	
23		· · · · · · · · · · · · · · · · · · ·	
24		130	
25		v,	
26		9,	
27		9	Č,
28			740
29			
30			
31			
32			
33			
34			
35			
36			
37			
38			

# 9. AFFILIATES AND SUBCONTRACTORS List the names of (A) members of the contractor's board of directors; (B) the contractor's principal officers, including chief executive officer, chief financial officer, chief operating officer, or other persons with similar titles; (C) any individual or entity who has an ownership interest of 10 percent or more in the contractor; and (D) any subcontractor listed in the bid or contract. LAST NAME/ENTITY/SUBCONTRACTOR **FIRST NAME** TYPE 39 40 41 42 43 44 45 46 47 48 49 50 Check this box if you need to include additional names. Please submit a separate form with complete information. Select "Supplemental" for filing type.

10. VERIFICATION				
I have used all reasonable diligence in preparing this statement. I have reviewed this statement and to the best of my knowledge the information I have provided here is true and complete.				
I certify under penalty of perjury under the laws of the State of California that the foregoing is true and correct.				
SIGNATURE OF CITY ELECTIVE OFFICER OR BOARD SECRETARY OR CLERK	DATE SIGNED			
BOS Clerk of the Board				

From: <u>Conine-Nakano, Susanna (MYR)</u>

To: BOS Legislation, (BOS)

Cc: Paulino, Tom (MYR); Le, David (MYR); Nickolopoulos, Sheila (MYR)

Subject: Mayor -- Resolution - -Throughline Apartments

Date: Tuesday, January 25, 2022 4:02:17 PM

Attachments: Mayor -- Resolution - - Throughline Apartments.zip

### Hello Clerks,

Attached for introduction to the Board of Supervisors is a resolution approving and authorizing the execution of a Loan Agreement with CCDC Throughline L.L.C., a California limited liability corporation, in an aggregate total amount not to exceed \$26,286,000 for a minimum term of 55 years for a portion of the loan amount and maximum terms of 40 years for other portions of the loan amount based on the requirements of the funding sources, to finance the acquisition and rehabilitation of three existing 100% affordable multifamily rental housing projects for low income households, known as "Throughline Apartments" consisting of 88 rental units and four commercial spaces in three buildings located at 777 Broadway, 1525 Grant Avenue, and 1207 Mason Street; and adopting findings that the Loan Agreement is consistent with the General Plan, and the eight priority policies of Planning Code, Section 101.1.

Please let me know if you have any questions.

Sincerely, Susanna

Susanna Conine-Nakano
Office of Mayor London N. Breed
City & County of San Francisco
1 Dr. Carlton B. Goodlett Place, Room 200
San Francisco, CA 94102
415-554-6147