

Government Audit and Oversight CommitteeMarch 17, 2022







- 100% employee-owned resource recovery company
- San Francisco subsidiaries have served San Francisco for 100 years
- Provide collection of organics, recyclables, and trash to over 150,000 customers in San Francisco

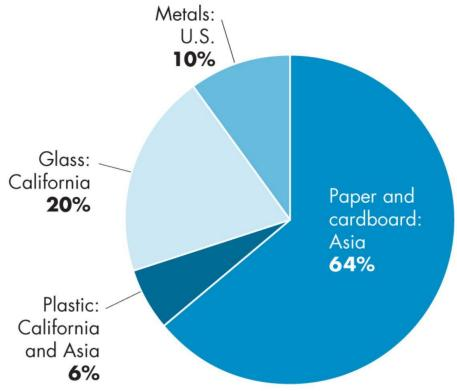




BETTER AT THE BIN



San Francisco recyclables commodities: May – November 2021





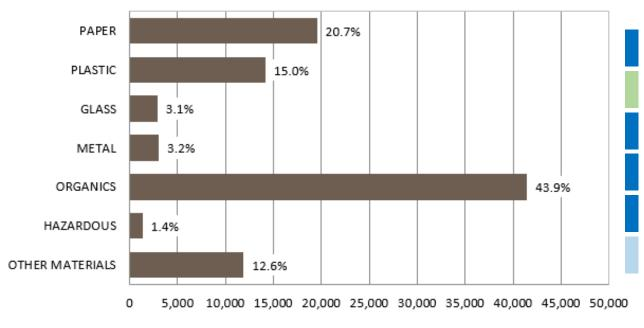
Source: San Francisco Department of the Environment



2020 MATERIAL CHARACTERIZATION STUDY

2020 Material Characterization Study conducted by Cascadia Consulting Group

Apartment, residential, commercial combined



Single use plastics placed in the grey bin and sorted as trash

Single use plastic cups	0.3%
Single use compostable plastic service ware	0.2%
Single use PET plastic service ware	0.2%
Single use HDPE plastic service ware	0.7%
Single use PP plastic service ware	0.0%
Single use #3, #4, #6, #7 plastic service ware	1.4%

Annual Tons

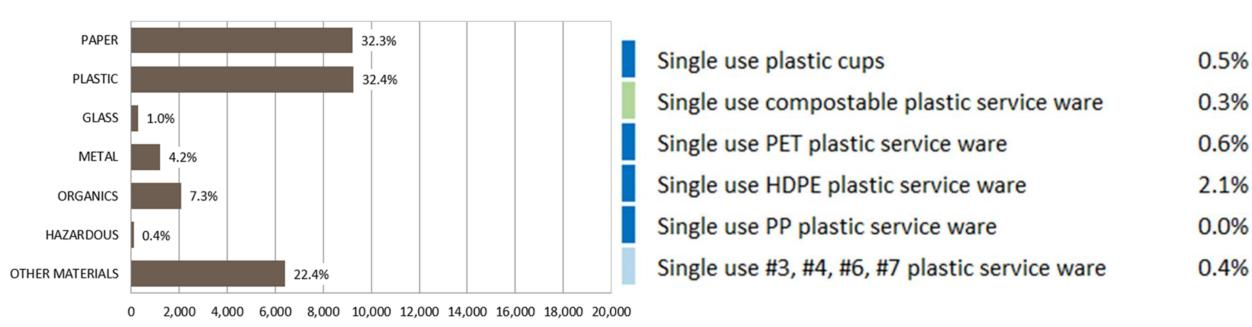


2020 MATERIAL CHARACTERIZATION STUDY

2020 Material Characterization Study conducted by Cascadia Consulting Group

Pier 96 residual in trash

Single Use plastic placed into the blue bins and sorted as trash



Annual Tons

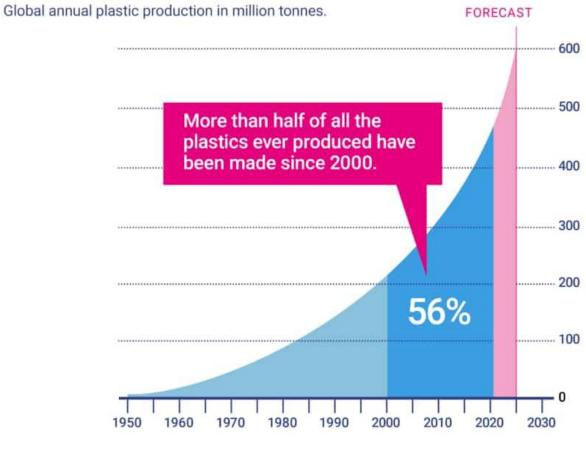


THE BIG PICTURE





PRODUCTION OF PLASTIC



Source: Plastic Soup Foundation