

# mid market community benefit district

2019

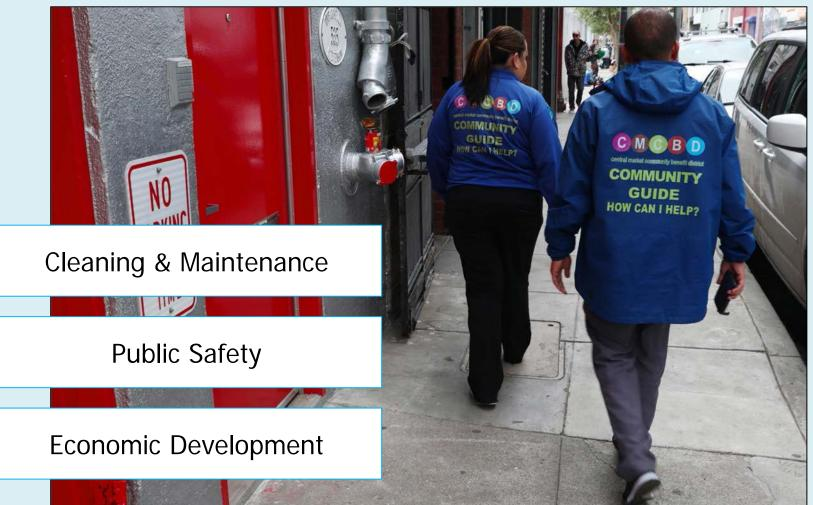


## 2019/20 District Map 996 parcels \$1.5M Annual Budget





# Service Hours 7am-7pm, 7 days / week








## DRUG DEALING



### OPEN AIR DRUG USE






## **ILLEGAL VENDING**

## ENCAMPMENTS









## **CLEANING & MAINTENANCE**














## Co-responder Safety Teams

Public Safety Cameras



## ECONOMIC DEVELOPMENT





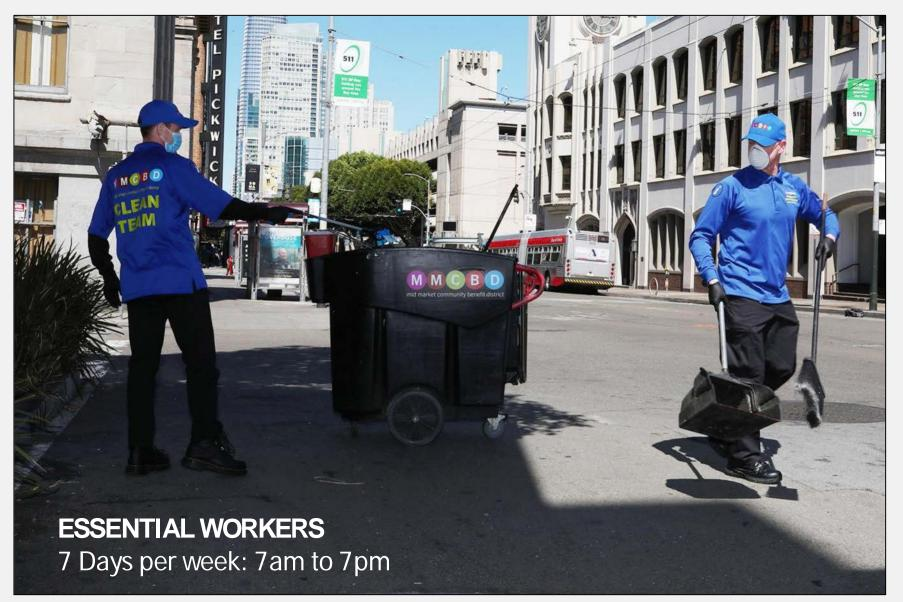














## SIGNIFICANT RISE IN ILLEGAL ACTIVITY



ENCAMPMENTS

**ILLEGAL VENDING** 



PUBLIC REALM MAINTENANCE





#### WORK ENVIORNMENT BECAME EVEN MORE CHALLENGING FOR MMCBD FIELD STAFF AND ALL FIRST RESPONDERS







## PUBLIC REALM MAINTENANCE









## PUBLIC REALM MAINTENANCE



MMCBD abated significantly more graffiti during Shelter in Place Ordinance



## INCREASED SIDEWALK ENCAMPMENTS















MMCBD Ambassadors called in more medical emergencies

MMCBD Ambassadors called in more instances of vandalism, break-ins and squatting










#### **Resource Guide** Downtown San Francisco




#### MMCBD-created Guide is also used by:

BART Police Businesses & HOAs DPH Homeless Outreach Team SF Public Library SF AIDS Foundation SFPD







## **BUILDING AND BUSINESS OPENINGS**















## **SMALL BUSINESS SUPPORT**

