**BOARD of SUPERVISORS** 



City Hall 1 Dr. Carlton B. Goodlett Place, Room 244 San Francisco 94102-4689 Tel. No. (415) 554-5184 Fax No. (415) 554-5163 TDD/TTY No. (415) 554-5227

### MEMORANDUM

### **RULES COMMITTEE**

### SAN FRANCISCO BOARD OF SUPERVISORS

- TO: Supervisor Aaron Peskin, Chair Rules Committee
- FROM: Victor Young, Assistant Clerk
- DATE: June 27, 2022
- SUBJECT: **COMMITTEE REPORT, BOARD MEETING** Tuesday, June 28, 2022

The following file should be presented as a **COMMITTEE REPORT** at the Board Meeting on Tuesday, June 28, 2022. This item was acted upon at the Rules Committee Meeting on Monday, June 27, 2022, at 10:30 a.m., by the votes indicated.

### Item No. 40 File No. 220664

[Presidential Appointment, Board of Appeals - Alex Lemberg]

Motion approving the President of the Board of Supervisors Shamann Walton's nomination for the appointment of Alex Lemberg to the Board of Appeals, for the unexpired portion of a four-year term ending July 1, 2024.

RECOMMENDED AS AMENDED AS A COMMITTEE REPORT

- Vote: Supervisor Connie Chan Aye Supervisor Rafael Mandelman - Aye Supervisor Aaron Peskin - Aye
- c: Board of Supervisors Angela Calvillo, Clerk of the Board Alisa Somera, Legislative Deputy Director Anne Pearson, Deputy City Attorney

File No. 220664
-----------------

Committee Item No. <u>1</u> Board Item No.

### **COMMITTEE/BOARD OF SUPERVISORS**

AGENDA PACKET CONTENTS LIST

Committee:	Rules Committee	

Date June 27, 2022

Board of	Supervisors	Meeting
----------	-------------	---------

Date
------

### **Cmte Board**

	Motion Resolution Ordinance Legislative Digest Budget and Legislative Analyst Report Youth Commission Report Introduction Form Department/Agency Cover Letter and/or Report Memorandum of Understanding (MOU) Grant Information Form Grant Budget Subcontract Budget Contract/Agreement Form 126 - Ethics Commission Award Letter Application Form 700 Information/Vacancies (Boards/Commissions) Public Correspondence
OTHER	(Use back side if additional space is needed)

Completed by:	Victor Young	Date	June 22, 2022
Completed by:	-	Date	

### AMENDED IN COMMITTEE 6/27/2022 MOTION NO.

FILE NO. 220664

1	[Presidential Appointment, Board of Appeals - Alex Lemberg]
2	
3	Motion approving the President of the Board of Supervisors Shamann Walton's
4	nomination for the appointment of Alex Lemberg to the Board of Appeals, for the
5	unexpired portion of a four-year term ending July 1, 2024.
6	
7	WHEREAS, Pursuant to Charter, Section 4.106, the President of the Board of
8	Supervisors Shamann Walton has submitted a letter notifying the Clerk of the Board of
9	Supervisors of the nomination of Alex Lemberg to the Board of Appeals, received by the Clerk
10	of the Board on May 27, 2022; and
11	WHEREAS, The Board of Supervisors, by Motion No. M02-80, established a process
12	to review the President's nomination to the Board of Appeals; now, therefore, be it
13	MOVED, That the Board of Supervisors hereby approves the President's
14	nomination for the appointment of Alex Lemberg, seat 1, to the Board of Appeals, for the
15	unexpired portion of a four-year term ending July 1, 2024.
16	
17	
18	
19	
20	
21	
22	
23	
24	
25	

President, Board of Supervisors District 10



City and County of San Francisco

### SHAMANN WALTON 華頌善

### MEMORANDUM

TO: Victor Young, Rules Committee Clerk

FROM: Percy Burch, Office of Supervisor Shamann Walton

DATE: May 27, 2022

SUBJECT: Board of Appeals Appointment by Supervisor Shamann Walton

Please be advised that Supervisor Walton has selected Alex Lemberg to be appointed to the Board of Appeals.

This appointment will fill seat #1.

Alex Lemberg's address:

Attachment: Application

For Clerk's office use only:

Seat No. \_\_\_\_\_ Term Expiration Date: \_\_\_\_\_ Seat Vacated: \_\_\_\_\_

**BOARD of SUPERVISORS** 



City Hall 1 Dr. Carlton B. Goodlett Place, Room 244 San Francisco 94102-4689 Tel. No. (415) 554-5184 Fax No. (415) 554-5163 TDD/TTY No. (415) 554-5227

### Application for Boards, Commissions, Committees, & Task Forces

	Board of Appeals		
Name of Board/Commission/Committee/Task Force:	Board of Appeals		
	ions):		
Full Name: Alex Berel Lemberg			
	Zip Code: 94114		
	Occupation: Attorney		
Work Phone: (415) 921-9300	Employer: Self-employed		
Work Phone:         (415)         921-9300           Business Address:         P.O. Box 14901	Zip Code: 94114		
Business Email: alex@alexlemberg.con	N Home Email:		
Pursuant to Charter, Section 4.101(a)(2), Boards and Commissions established by the Charter must consist of residents of the City and County of San Francisco who are 18 years of age or older (unless otherwise stated in the code authority). For certain appointments, the Board of Supervisors may waive the residency requirement. Resident of San Francisco: Yes I No I If No, place of residence:			
18 Years of Age or Older: Yes  ■ No □			
Pursuant to Mayoral Order, members of hoards/commissions are required to be Covid-19 vaccinated and attend in-			
Pursuant to Mayoral Order, members of boards/commissions are required to be Covid-19 vaccinated and attend in- person meetings.			
Covid-19 Vaccinated: Yes  ■ No □			
Pursuant to Charter, Section 4.101(a)(1), please state how your qualifications represent the communities of interest, neighborhoods, and the diversity in ethnicity, race, age, sex, sexual orientation, gender identity, types of disabilities, and any other relevant demographic qualities of the City and County of San Francisco:			
I have lived in the Castro since 2013 and identify as queer and nonbinary. I engage in significant activism in the LGBTQ community, particularly around trans rights. I am 34 years old (significantly younger than the average commission appointee) and live with a number of mental health disabilities, including Complex PTSD, anxiety disorder, and depression.			

### **Business and/or Professional Experience:**

Jul. 2021 - Present, Self-employed attorney in the Castro District Oct. 2018 - Jul. 2021, Senior Housing Attorney, Open Door Legal Mar. 2018 - Oct. 2018, Associate Attorney, Renne Public Law Group May 2016 - May 2017, Executive Comments and Outside Articles Editor, Golden Gate University Law Review Externships with U.S. Magistrate Judge Laurel Beeler, the Capital Central Staff of the California Supreme Court, and the Eviction Defense Collaborative

#### **Civic Activities:**

Jan. 2020 - Present, President, Eureka Valley Neighborhood Association Jan. 2018 - Jan. 2020, Board Member, Eureka Valley Neighborhood Association Nov. 2017 - Mar. 2019, Board Member, GLBT Historical Society Apr. 2015 - Apr. 2016, Board Member, Bay Area Lawyers for Individual Freedom Ongoing, Pro Bono Representation for all Californians seeking legal name and/or gender marker changes and for San Francisco residents under the age of 18 seeking restraining orders against bullies

Have you attended any meetings of the body to which you are applying? Yes ■ No □

An appearance before the Rules Committee may be required at a scheduled public hearing, prior to the Board of Supervisors considering the recommended appointment. Applications should be received ten (10) days prior to the scheduled public hearing.

Date: 05/09/2022 \_\_\_\_\_ Applicant's Signature (required):

Wex Lembers

(Manually sign or type your complete name. NOTE: By typing your complete name, you are hereby consenting to use of electronic signature.)

Please Note: Your application will be retained for one year. Once completed, this form, including all attachments, become public record.

FOR OFFICE USE ONLY:

Appointed to Seat #: Term Expires: Date Vacated:

#### **EXPERIENCE**

### Alex Lemberg, Esq. (Self-Employed)

Attorney at Law

- Community-focused attorney practicing in a wide variety of legal areas, including tenants' rights, estate planning, small business and nonprofit development and assistance, and general civil litigation.
- Providing pro bono representation in two broad categories: name and gender marker changes for all trans. nonbinary, and gender non-conforming California residents; and people under the age of 18 seeking restraining orders against bullies and teachers.
- Offering a wide variety of non-legal professional services, including legislation drafting assistance, notary public services, public records request assistance, registered agent of service of process, and referrals.

### **Open Door Legal**

Senior Housing Attorney Housing Legal Fellow

San Francisco, CA October 2018 – July 2021 September 2017 – March 2018

San Francisco, CA

July 2021 - Present

- Successfully litigated an unlawful detainer suit for a family of three severely disabled adults against their abusive landlord, which allowed them to remain in their long-term home for over three months after the suit was filed, while helping them retain their Section 8 voucher, find new housing, and connect with social services for the first time.
- Obtained a settlement of \$250,000 for a family of immigrants, including three minor children, who had suffered severe habitability problems and harassment from their landlord for many years, permitting them to purchase their own home.
- Personally, either represented or met with approximately 1% of all residents of the Bayview/Hunters Point neighborhood regarding their housing-related legal matters.
- Managed a caseload of up to 65, including the above, representing direct legal services clients pro bono in unlawful detainer litigation, writing demand and reasonable accommodation letters, negotiating on the client's behalf, and arguing at hearings at Superior Court, the San Francisco Housing Authority, and the San Francisco Rent Board.

#### **Renne Public Law Group**

Associate Attorney

- · Drafted demurrers, motions for summary judgment, discovery requests and responses, and other motions in a wide variety of labor, employment, and personal injury cases.
- Represented pro bono clients in probate, contracts, real estate, and housing matters.
- Conducted witness interviews and assisted with workplace investigations to avoid litigation on behalf of public agency clients.

### California Supreme Court, Capital Central Staff

Judicial Extern

- Researched and wrote internal memoranda to the Supreme Court Justices related to motions in pending death penalty automatic appeals and habeas corpus petitions.
- · Assisted staff attorneys with responding to novel legal arguments espoused in the parties' briefs and interpreting the California Rules of Court.
- · Conducted and compiled research regarding the impact of two California ballot propositions regarding the death penalty if they pass and presented the findings to the Chief Justice.

### United States District Court, Northern District of California

Judicial Extern to Magistrate Judge Laurel Beeler

- · Researched and wrote informational memoranda related to policy reform work on data privacy, policing, and alternative sentencing.
- Drafted orders in response to summary-judgment motions and motions to dismiss filed in relation to employment discrimination, Sec. 1983 excessive force, social security appeal, trademark / copyright infringement, and mortgage fraud cases.
- Managed dozens of cases, analyzed docket entries, and prepared the Honorable Judge Beeler for the

San Francisco, CA

March 2018 – October 2018

San Francisco, CA January 2016 - August 2016

San Francisco, CA August 2016 - November 2016 upcoming court calendar with case memoranda and impartial analysis.

• Starting in May: supervised five externs, edited their written work-product, and organized daily tasks.

### Bay Area Lawyers for Individual Freedom (BALIF)

Amicus Committee Member

Elected Student Member of the Board of Directors

San Francisco, CA April 2015 – May 2017 April 2015 – April 2016

- Edited and submitted comments for two *amicus curiae* briefs submitted to the U.S. Supreme Court (*Whole Woman's Health v. Hellerstedt* and *Gloucester County School Board v. G.G.*), two submitted to the Ninth Circuit Court of Appeals, and one submitted to the Fourth Circuit Court of Appeals.
- Planned and hosted events that enhanced law student activism, student connection to the LGBTQ legal community at-large, and professional career development.
- Expanded participation beyond the three San Francisco law schools to all law schools in Northern California.

### AFFILIATIONS & INTERESTS

- Current Board of Directors President: Eureka Valley Neighborhood Association (2020-Present)
- Notary Public, State of California, Commission expires December 17, 2025
- Legal and Nonprofit Memberships: Bar Association of San Francisco, BALIF, Federal Bar Association, National LGBT Bar Association, San Francisco History Association
- SF and Bay Area history, cartography, Victorian architecture, attending lucha libre matches in Mexico City, strategic board games, modern fiction (Murakami, Gaiman, Palahniuk, etc.).

### **EDUCATION**

Golden Gate University School of Law, San Francisco, CA. GPA: 3.476 Class Rank: 19 / 88 Doctor of Jurisprudence, May 2017

- Activities: Golden Gate University Law Review, Executive Comments Editor & Executive Outside Articles Editor (2016–2017); Staff Writer (2015–2016).
  - Teaching Assistant to Professor Mark Yates Torts & Civil Procedure (Fall 2016–Spring 2017)
  - Teaching Assistant to Professor Helen Chang Criminal Law (Fall 2015)
- Awards: Outstanding Achievement in Public Interest Law Award
  - Dean's Scholarship (Full Tuition), retained throughout law school
  - Zamperini / Burchell Scholarship Award for contributions to LGBTQ life at GGU (2016–2017)
  - Moot Court Board (2016–2017)
  - Dean's List (Fall 2014, Spring 2015, Summer 2015, Fall 2015, and Fall 2016)
  - Pro Bono Honors Society (2015, 2016, and 2017)

### University of California, Berkeley, Berkeley, CA

Bachelor of Arts in Geography, August 2011

### **PUBLICATIONS**

- Alex Lemberg, Hackers Made Me Lose My Job!: Health Data Privacy and Its Potentially Devastating Effect on the LGBTQ Population, 47 GOLDEN GATE U. L. REV. 175 (2017). Available at http://digitalcommons.law.ggu.edu/ggulrev/vol47/iss2/10/.
- Various articles on Medium. Available at <u>https://medium.com/@alexlemberg</u>.
- Cartographic Work in: Cresson, David V. *The Treasures of Half Moon Bay*, Half Moon Bay, CA: Half Moon Bay History Association, 2010.

#### **EXPERIENCE**

### Alex Lemberg, Esq. (Self-Employed)

Attorney at Law

- Community-focused attorney practicing in a wide variety of legal areas, including tenants' rights, estate planning, small business and nonprofit development and assistance, and general civil litigation.
- Providing pro bono representation in two broad categories: name and gender marker changes for all trans. nonbinary, and gender non-conforming California residents; and people under the age of 18 seeking restraining orders against bullies and teachers.
- Offering a wide variety of non-legal professional services, including legislation drafting assistance, notary public services, public records request assistance, registered agent of service of process, and referrals.

### **Open Door Legal**

Senior Housing Attorney Housing Legal Fellow

San Francisco, CA October 2018 – July 2021 September 2017 – March 2018

San Francisco, CA

July 2021 - Present

- Successfully litigated an unlawful detainer suit for a family of three severely disabled adults against their abusive landlord, which allowed them to remain in their long-term home for over three months after the suit was filed, while helping them retain their Section 8 voucher, find new housing, and connect with social services for the first time.
- Obtained a settlement of \$250,000 for a family of immigrants, including three minor children, who had suffered severe habitability problems and harassment from their landlord for many years, permitting them to purchase their own home.
- Personally, either represented or met with approximately 1% of all residents of the Bayview/Hunters Point neighborhood regarding their housing-related legal matters.
- Managed a caseload of up to 65, including the above, representing direct legal services clients pro bono in unlawful detainer litigation, writing demand and reasonable accommodation letters, negotiating on the client's behalf, and arguing at hearings at Superior Court, the San Francisco Housing Authority, and the San Francisco Rent Board.

#### **Renne Public Law Group**

Associate Attorney

- · Drafted demurrers, motions for summary judgment, discovery requests and responses, and other motions in a wide variety of labor, employment, and personal injury cases.
- Represented pro bono clients in probate, contracts, real estate, and housing matters.
- Conducted witness interviews and assisted with workplace investigations to avoid litigation on behalf of public agency clients.

### California Supreme Court, Capital Central Staff

Judicial Extern

- Researched and wrote internal memoranda to the Supreme Court Justices related to motions in pending death penalty automatic appeals and habeas corpus petitions.
- · Assisted staff attorneys with responding to novel legal arguments espoused in the parties' briefs and interpreting the California Rules of Court.
- · Conducted and compiled research regarding the impact of two California ballot propositions regarding the death penalty if they pass and presented the findings to the Chief Justice.

### United States District Court, Northern District of California

Judicial Extern to Magistrate Judge Laurel Beeler

- · Researched and wrote informational memoranda related to policy reform work on data privacy, policing, and alternative sentencing.
- Drafted orders in response to summary-judgment motions and motions to dismiss filed in relation to employment discrimination, Sec. 1983 excessive force, social security appeal, trademark / copyright infringement, and mortgage fraud cases.
- Managed dozens of cases, analyzed docket entries, and prepared the Honorable Judge Beeler for the

San Francisco, CA

March 2018 – October 2018

San Francisco, CA January 2016 - August 2016

San Francisco, CA August 2016 - November 2016 upcoming court calendar with case memoranda and impartial analysis.

• Starting in May: supervised five externs, edited their written work-product, and organized daily tasks.

### Bay Area Lawyers for Individual Freedom (BALIF)

Amicus Committee Member

Elected Student Member of the Board of Directors

San Francisco, CA April 2015 – May 2017 April 2015 – April 2016

- Edited and submitted comments for two *amicus curiae* briefs submitted to the U.S. Supreme Court (*Whole Woman's Health v. Hellerstedt* and *Gloucester County School Board v. G.G.*), two submitted to the Ninth Circuit Court of Appeals, and one submitted to the Fourth Circuit Court of Appeals.
- Planned and hosted events that enhanced law student activism, student connection to the LGBTQ legal community at-large, and professional career development.
- Expanded participation beyond the three San Francisco law schools to all law schools in Northern California.

### AFFILIATIONS & INTERESTS

- Current Board of Directors President: Eureka Valley Neighborhood Association (2020-Present)
- Notary Public, State of California, Commission expires December 17, 2025
- Legal and Nonprofit Memberships: Bar Association of San Francisco, BALIF, Federal Bar Association, National LGBT Bar Association, San Francisco History Association
- SF and Bay Area history, cartography, Victorian architecture, attending lucha libre matches in Mexico City, strategic board games, modern fiction (Murakami, Gaiman, Palahniuk, etc.).

### **EDUCATION**

Golden Gate University School of Law, San Francisco, CA. GPA: 3.476 Class Rank: 19 / 88 Doctor of Jurisprudence, May 2017

- Activities: Golden Gate University Law Review, Executive Comments Editor & Executive Outside Articles Editor (2016–2017); Staff Writer (2015–2016).
  - Teaching Assistant to Professor Mark Yates Torts & Civil Procedure (Fall 2016–Spring 2017)
  - Teaching Assistant to Professor Helen Chang Criminal Law (Fall 2015)
- Awards: Outstanding Achievement in Public Interest Law Award
  - Dean's Scholarship (Full Tuition), retained throughout law school
  - Zamperini / Burchell Scholarship Award for contributions to LGBTQ life at GGU (2016–2017)
  - Moot Court Board (2016–2017)
  - Dean's List (Fall 2014, Spring 2015, Summer 2015, Fall 2015, and Fall 2016)
  - Pro Bono Honors Society (2015, 2016, and 2017)

### University of California, Berkeley, Berkeley, CA

Bachelor of Arts in Geography, August 2011

### **PUBLICATIONS**

- Alex Lemberg, Hackers Made Me Lose My Job!: Health Data Privacy and Its Potentially Devastating Effect on the LGBTQ Population, 47 GOLDEN GATE U. L. REV. 175 (2017). Available at http://digitalcommons.law.ggu.edu/ggulrev/vol47/iss2/10/.
- Various articles on Medium. Available at <u>https://medium.com/@alexlemberg</u>.
- Cartographic Work in: Cresson, David V. *The Treasures of Half Moon Bay*, Half Moon Bay, CA: Half Moon Bay History Association, 2010.

### STATEMENT OF ECONOMIC INTERESTS COVER PAGE

A PUBLIC DOCUMENT

NAME OF FILER (LAST)       (FIRST)         Lemberg       Alex         1. Office, Agency, or Court       Agency Name (Do not use acronyms)         City and County of San Francisco       Division, Board, Department, District, if applicable         Board of Appeals       ► If filing for multiple positions, list below or on an attachn         Agency:	You	(MIDDLE) Berel	
<ul> <li>1. Office, Agency, or Court <ul> <li>Agency Name (Do not use acronyms)</li> <li>City and County of San Francisco</li> <li>Division, Board, Department, District, if applicable</li> <li>Board of Appeals <ul> <li>If filing for multiple positions, list below or on an attachn</li> <li>Agency:</li> </ul> </li> <li>2. Jurisdiction of Office (Check at least one box) <ul> <li>State</li> <li>Multi-County</li> <li>City of San Francisco</li> </ul> </li> <li>3. Type of Statement (Check at least one box) <ul> <li>City of Statement (Check at least one box)</li> <li>City of Statement (Check at least one box)</li> <li>City of Statement (Check at least one box)</li> <li>The period covered is January 1, 2021, throu December 31, 2021.</li> </ul> </li> </ul></li></ul>	You	Position	
Agency Name (Do not use acronyms) City and County of San Francisco Division, Board, Department, District, if applicable Board of Appeals If filing for multiple positions, list below or on an attachn Agency: 2. Jurisdiction of Office (Check at least one box) State Multi-County City of San Francisco 3. Type of Statement (Check at least one box) Annual: The period covered is January 1, 2021, throu December 31, 2021. -or- The period covered is//	Bo		
City and County of San Francisco Division, Board, Department, District, if applicable Board of Appeals  If filing for multiple positions, list below or on an attachn Agency: 2. Jurisdiction of Office (Check at least one box) State State Multi-County City of San Francisco 3. Type of Statement (Check at least one box) City of	Bo		
Division, Board, Department, District, if applicable         Board of Appeals         ► If filing for multiple positions, list below or on an attaching         Agency:         2. Jurisdiction of Office (Check at least one box)         □ State         □ Multi-County         ■ City of San Francisco         3. Type of Statement (Check at least one box)         □ Annual: The period covered is January 1, 2021, throu December 31, 2021.         -or-	Bo		
Board of Appeals         ▶ If filing for multiple positions, list below or on an attachin         Agency:         2. Jurisdiction of Office (Check at least one box)         □ State         □ Multi-County         ■ City of San Francisco         3. Type of Statement (Check at least one box)         □ Annual: The period covered is January 1, 2021, throw December 31, 2021.         -or-         The period covered is//	Bo		
<ul> <li>If filing for multiple positions, list below or on an attachn Agency:</li></ul>		ard Member	
Agency:  2. Jurisdiction of Office (Check at least one box)	nent (Do not use acronyme)		
2. Jurisdiction of Office (Check at least one box)  State  Multi-County  City of San Francisco  3. Type of Statement (Check at least one box)  Annual: The period covered is January 1, 2021, throu December 31, 2021.  -or- The period covered is//	nona. 100 not use acionymis)		
2. Jurisdiction of Office (Check at least one box)  State  Multi-County  City of San Francisco  3. Type of Statement (Check at least one box)  Annual: The period covered is January 1, 2021, throu December 31, 2021.  -or- The period covered is//	Pos	sition:	
<ul> <li>☐ State</li> <li>☐ Multi-County</li> <li>☐ City of <u>San Francisco</u></li> <li>3. Type of Statement (<i>Check at least one box</i>)</li> <li>☐ Annual: The period covered is January 1, 2021, throu December 31, 2021.</li> <li>-or-</li> <li>The period covered is//</li> </ul>			
<ul> <li>Multi-County</li> <li>City of San Francisco</li> <li><b>3. Type of Statement</b> (<i>Check at least one box</i>)</li> <li>Annual: The period covered is January 1, 2021, throu December 31, 2021.</li> <li>-or-</li> <li>The period covered is//</li> </ul>			
City of San Francisco  City of Statement (Check at least one box)  Annual: The period covered is January 1, 2021, throu December 31, 2021.  -or- The period covered is//		dge, Retired Judge, Pro Tem Jud atewide Jurisdiction)	lge, or Court Commissioner
<ul> <li><b>3. Type of Statement</b> (Check at least one box)</li> <li>Annual: The period covered is January 1, 2021, throu December 31, 2021.</li> <li>-or-</li> <li>The period covered is//</li></ul>	<b>—</b> Co	ounty of San Francisco	
<ul> <li>Annual: The period covered is January 1, 2021, throu December 31, 2021.</li> <li>-or-</li> <li>The period covered is///////</li></ul>	Ot	her	
<ul> <li>Annual: The period covered is January 1, 2021, throu December 31, 2021.</li> <li>-or-</li> <li>The period covered is///////</li></ul>			
-or- The period covered is//	ugh 🗌 L	eaving Office: Date Left (Check one	
	through	The period covered is January	,
	, unougn -0	leaving office.	
Assuming Office: Date assumed//		The period covered is/. the date of leaving office.	, through
Candidate: Date of Election a	and office sought, if different	than Part 1:	
4. Schedule Summary (must complete)	Total number of names	including this cover pag	۱۵ <i>۰</i>
Schedules attached	iotal number of pages	molading the oover pag	
Schedule A-1 - Investments – schedule attached	Schedule	<b>C</b> - Income, Loans, & Business	Positions – schedule attached
Schedule A-1 - Investments – schedule attached		<b>D</b> - <i>Income</i> – <i>Gifts</i> – schedule a	
Schedule B - Real Property – schedule attached	Schedule	E - Income – Gifts – Travel Pay	ments – schedule attached
-or- None - No reportable interests on any s	chedule		
5. Verification			
MAILING ADDRESS STREET (Business or Agency Address Recommended - Public Document)	CITY	STATE	ZIP CODE
P.O. Box 14901	San Francisco	CA	94114
DAYTIME TELEPHONE NUMBER	EMAIL ADDR	ESS	
I have used all reasonable diligence in preparing this statement. I have reviewed this statement and to the best of my knowledge the informative herein and in any attached schedules is true and complete. I acknowledge this is a public document.		wledge the information contained	
I certify under penalty of perjury under the laws of the	<b>.</b> .		
		alex Lemberg	
Date Signed May 9, 2022	Signature		
(month, day, year)			ment with your tiling official )
Print Clear		(File the originally signed paper state	nion muryour nillig oniolar.j

	SCHEDULE A-1 Investments CALIFORNIA FORM 70				
	Stocks, Bonds, and Other Interests (Ownership Interest is Less Than 10%)				
	Investments must be itemized. Alex Berel Lemberg				
_		ge or financial statements.			
	NAME OF BUSINESS ENTITY	NAME OF BUSINESS ENTITY			
		Netflix, Inc.			
	GENERAL DESCRIPTION OF THIS BUSINESS	GENERAL DESCRIPTION OF THIS BUSINESS			
	Online Marketplace	Streaming media platform			
	FAIR MARKET VALUE         \$2,000 - \$10,000         \$100,001 - \$1,000,000         Over \$1,000,000	FAIR MARKET VALUE         \$2,000 - \$10,000         \$10,001 - \$100,000         \$100,001 - \$1,000,000			
	NATURE OF INVESTMENT Stock Options (Describe)	NATURE OF INVESTMENT Stock Options (Describe)			
	Partnership Income Received of \$0 - \$499 Income Received of \$500 or More ( <i>Report on Schedule C</i> )	Partnership Income Received of \$0 - \$499 Income Received of \$500 or More ( <i>Report on Schedule C</i> )			
	IF APPLICABLE, LIST DATE:	IF APPLICABLE, LIST DATE:			
	//21//21 ACQUIRED DISPOSED	//21/_/21 ACQUIRED DISPOSED			
•	NAME OF BUSINESS ENTITY	► NAME OF BUSINESS ENTITY			
	GENERAL DESCRIPTION OF THIS BUSINESS	GENERAL DESCRIPTION OF THIS BUSINESS			
	FAIR MARKET VALUE         \$2,000 - \$10,000       \$10,001 - \$100,000         \$100,001 - \$1,000,000       Over \$1,000,000         NATURE OF INVESTMENT	FAIR MARKET VALUE         \$2,000 - \$10,000         \$100,001 - \$1,000,000         Over \$1,000,000         NATURE OF INVESTMENT         Stock       Other         (Describe)         Partnership       Income Received of \$0 - \$499         Income Received of \$500 or More (Report on Schedule C)			
	IF APPLICABLE, LIST DATE:	IF APPLICABLE, LIST DATE:			
	//21//21 ACQUIRED DISPOSED	//21//21 ACQUIRED DISPOSED			
•	NAME OF BUSINESS ENTITY	► NAME OF BUSINESS ENTITY			
	GENERAL DESCRIPTION OF THIS BUSINESS	GENERAL DESCRIPTION OF THIS BUSINESS			
	FAIR MARKET VALUE         \$2,000 - \$10,000       \$10,001 - \$100,000         \$100,001 - \$1,000,000       Over \$1,000,000         NATURE OF INVESTMENT       Stock         Stock       Other	FAIR MARKET VALUE         \$2,000 - \$10,000         \$100,001 - \$1,000,000         Over \$1,000,000         NATURE OF INVESTMENT         Stock         Other			
	(Describe) ☐ Partnership ☐ Income Received of \$0 - \$499 ☐ Income Received of \$500 or More ( <i>Report on Schedule C</i> )	(Describe) ☐ Partnership ☐ Income Received of \$0 - \$499 ☐ Income Received of \$500 or More ( <i>Report on Schedule C</i> )			
	IF APPLICABLE, LIST DATE:	IF APPLICABLE, LIST DATE:			
	// <b>21</b> // <b>21</b> ACQUIRED DISPOSED	//21/_/21 ACQUIRED DISPOSED			

Comments: \_

### SCHEDULE A-2 Investments, Income, and Assets of Business Entities/Trusts

(Ownership Interest is 10% or Greater)

CALIFORNIA FORM **/00** FAIR POLITICAL PRACTICES COMMISSION

Name

Alex Berel Lemberg

► 1. BUSINESS ENTITY OR TRUST	► 1. BUSINESS ENTITY OR TRUST
Alex Lemberg, Esq.	838 Cherry Hills, LLC
Name	Name
P.O. Box 14901, San Francisco, CA 94114	P.O. Box 14901, San Francisco, CA 94114
Address (Business Address Acceptable)	Address (Business Address Acceptable)
Check one	Check one
Trust, go to 2 Business Entity, complete the box, then go to 2	Trust, go to 2 Business Entity, complete the box, then go to 2
GENERAL DESCRIPTION OF THIS BUSINESS Self-employment as an attorney	GENERAL DESCRIPTION OF THIS BUSINESS Operator of a residential vacation rental in Arizona
	Operator of a residential vacation rental in Anzona
FAIR MARKET VALUE IF APPLICABLE, LIST DATE:	FAIR MARKET VALUE IF APPLICABLE, LIST DATE:
\$0 - \$1,999	<b>\$0 - \$1,999</b>
\$2,000 - \$10,000// <b>21</b> // <b>21</b> / <b>21</b> / <b>21</b> /21/	\$2,000 - \$10,000/ <b>/21</b> / <b>21</b> / <b>21</b> / <b>21</b> / <b>21</b> /21/21
\$100,001 - \$1,000,000 \$100,001 - \$1,000,000	\$10,001 - \$100000 \$100,001 - \$1,000,000
Over \$1,000,000	Over \$1,000,000
NATURE OF INVESTMENT	
Partnership Sole Proprietorship	Partnership Sole Proprietorship Other
VOLID RUSINESS DOSITION Owner/sole proprietor	Manager
	YOUR BUSINESS POSITION
► 2. IDENTIFY THE GROSS INCOME RECEIVED (INCLUDE YOUR PRO RATA	
SHARE OF THE GROSS INCOME <u>TO</u> THE ENTITY/TRUST)	SHARE OF THE GROSS INCOME <u>TO</u> THE ENTITY/TRUST)
\$0 - \$499 \$10,001 - \$100,000	\$0 - \$499 \$10,001 - \$100,000
S500 - \$1,000 OVER \$100,000	S500 - \$1,000 OVER \$100,000
\$1,001 - \$10,000	\$1,001 - \$10,000
3. LIST THE NAME OF EACH REPORTABLE SINGLE SOURCE OF INCOME OF \$10,000 OR MORE (Attach a separate sheet if necessary.)	► 3. LIST THE NAME OF EACH REPORTABLE SINGLE SOURCE OF INCOME OF \$10,000 OR MORE (Attach a separate sheet if necessary.)
None or Names listed below	None or Names listed below
▲ 4. INVESTMENTS AND INTERESTS IN REAL PROPERTY HELD OR LEASED <u>BY</u> THE BUSINESS ENTITY OR TRUST	<ul> <li>4. INVESTMENTS AND INTERESTS IN REAL PROPERTY HELD OR LEASED BY THE BUSINESS ENTITY OR TRUST</li> </ul>
Check one box:	Check one box:
INVESTMENT REAL PROPERTY	INVESTMENT REAL PROPERTY
Name of Business Entity, if Investment, or	Name of Business Entity, if Investment, <u>or</u>
Assessor's Parcel Number or Street Address of Real Property	Assessor's Parcel Number or Street Address of Real Property
Description of Business Activity or	Description of Business Activity or
City or Other Precise Location of Real Property	City or Other Precise Location of Real Property
FAIR MARKET VALUE IF APPLICABLE, LIST DATE:	FAIR MARKET VALUE IF APPLICABLE, LIST DATE:
\$2,000 - \$10,000	\$2,000 - \$10,000
$ [] $10,001 - $100,000 \\ //21 \\ //2$	\$10,001 - \$100,000/_/21/_21
\$100,001 - \$1,000,000         ACQUIRED         DISPOSED           Over \$1,000,000	\$100,001 - \$1,000,000 ACQUIRED DISPOSED
NATURE OF INTEREST  Property Ownership/Deed of Trust  Stock  Partnership	NATURE OF INTEREST
Leasehold Other	Leasehold Other
Check box if additional schedules reporting investments or real property	Check box if additional schedules reporting investments or real property
are attached	are attached
	11

### SCHEDULE B Interests in Real Property

(Including Rental Income)

CALIFORNIA FORM 700

Name

Alex Berel Lemberg

► ASSESSOR'S PARCEL NUMBER OR STREET ADDRESS	► ASSESSOR'S PARCEL NUMBER OR STREET ADDRESS
838 E. Cherry Hills Way	
CITY	CITY
Cottonwood, AZ 86326	
FAIR MARKET VALUE       IF APPLICABLE, LIST DATE:         \$2,000 - \$10,000	FAIR MARKET VALUE       IF APPLICABLE, LIST DATE:         \$\$2,000 - \$10,000
NATURE OF INTEREST	NATURE OF INTEREST
Ownership/Deed of Trust	Ownership/Deed of Trust
Leasehold Other	Leasehold Dther
IF RENTAL PROPERTY, GROSS INCOME RECEIVED	IF RENTAL PROPERTY, GROSS INCOME RECEIVED
<b>\$0 - \$499 \$500 - \$1,000 \$1,001 - \$10,000</b>	□ \$0 - \$499 □ \$500 - \$1,000 □ \$1,001 - \$10,000
S10,001 - \$100,000 OVER \$100,000	S10,001 - \$100,000 OVER \$100,000
SOURCES OF RENTAL INCOME: If you own a 10% or greater interest, list the name of each tenant that is a single source of income of \$10,000 or more.	SOURCES OF RENTAL INCOME: If you own a 10% or greater interest, list the name of each tenant that is a single source of income of \$10,000 or more.
	I lending institution made in the lender's regular course of without regard to your official status. Personal loans and

loans received not in a lender's regular course of business must be disclosed as follows: NAME OF LENDER\* NAME OF LENDER\* ADDRESS (Business Address Acceptable) ADDRESS (Business Address Acceptable) BUSINESS ACTIVITY, IF ANY, OF LENDER BUSINESS ACTIVITY, IF ANY, OF LENDER INTEREST RATE TERM (Months/Years) INTEREST RATE TERM (Months/Years) \_\_\_\_% None None \_\_\_\_% None HIGHEST BALANCE DURING REPORTING PERIOD HIGHEST BALANCE DURING REPORTING PERIOD \$500 - \$1,000 \$1,001 - \$10,000 \$1,001 - \$10,000 \$500 - \$1,000 \$10,001 - \$100,000 OVER \$100,000 \$10,001 - \$100,000 OVER \$100,000 Guarantor, if applicable Guarantor, if applicable

Comments:

### SCHEDULE C Income, Loans, & Business Positions

(Other than Gifts and Travel Payments)

CALIFORNIA FORM 700

FAIR POLITICAL PRACTICES COMMISSION

Name

Alex Berel Lemberg

► 1. INCOME RECEIVED	► 1. INCOME RECEIVED
NAME OF SOURCE OF INCOME	NAME OF SOURCE OF INCOME
Open Door Legal	Context Logic, Inc.
ADDRESS (Business Address Acceptable)	ADDRESS (Business Address Acceptable)
60 Ocean Ave., San Francisco, CA 94112	1 Sansome St., 33rd Floor, San Francisco, CA 94104
BUSINESS ACTIVITY, IF ANY, OF SOURCE	BUSINESS ACTIVITY, IF ANY, OF SOURCE
Pro Bono Legal Services	Online Marketplace
YOUR BUSINESS POSITION	YOUR BUSINESS POSITION
Senior Housing Attorney	Staff Site Reliability Engineer
GROSS INCOME RECEIVED       No Income - Business Position Only         \$500 - \$1,000       \$1,001 - \$10,000         \$10,001 - \$100,000       OVER \$100,000         CONSIDERATION FOR WHICH INCOME WAS RECEIVED         Salary       Spouse's or registered domestic partner's income (For self-employed use Schedule A-2.)         Partnership (Less than 10% ownership. For 10% or greater use Schedule A-2.)         Sale of	GROSS INCOME RECEIVED       No Income - Business Position Only         \$500 - \$1,000       \$1,001 - \$10,000         \$10,001 - \$100,000       OVER \$100,000         CONSIDERATION FOR WHICH INCOME WAS RECEIVED         Salary       Spouse's or registered domestic partner's income (For self-employed use Schedule A-2.)         Partnership (Less than 10% ownership. For 10% or greater use Schedule A-2.)         Sale of       (Real property, car, boat, etc.)         Loan repayment       Commission or
(Describe)	(Describe)

\* You are not required to report loans from a commercial lending institution, or any indebtedness created as part of a retail installment or credit card transaction, made in the lender's regular course of business on terms available to members of the public without regard to your official status. Personal loans and loans received not in a lender's regular course of business must be disclosed as follows:

NAME OF LENDER*	INTEREST RATE		TERM (Months/Years)
ADDRESS (Business Address Acceptable)	%	None	
BUSINESS ACTIVITY, IF ANY, OF LENDER	SECURITY FOR L	OAN	sidence
HIGHEST BALANCE DURING REPORTING PERIOD	Real Property _		Street address
□ \$500 - \$1,000 □ \$1,001 - \$10,000	-		City
\$10,001 - \$100,000 \$10,001 - \$100,000	Guarantor		
OVER \$100,000	Other	(	(Describe)

#### Comments:

### **BOARD OF APPEALS**

The below listed summary of seats, term expirations and membership information shall serve as notice of **vacancies**, **upcoming term expirations** and information on currently held seats, appointed by the Board of Supervisors. Appointments by other bodies are listed, if available. Seat numbers listed in **bold** are open for immediate appointment. However, you are able to submit applications for all seats and your application will be maintained for one year, in the event that an unexpected vacancy or opening occurs.

Seat #	Appointing Authority	Seat Holder	Term Ending	Qualification
1	BOS President	Vacant	7/1/24	Must be a nominee of the President of the Board of Supervisors and approved by the Board of Supervisors
2	BOS President	Tina Chang	7/1/22	Must be a nominee of the President of the Board of Supervisors and approved by the Board of Supervisors
3	Mayor	Jose Lopez	7/1/24	Must be a nominee of the Mayor and approved by the Board of Supervisors
4	Mayor	Ann Lazarus	7/1/22	Must be a nominee of the Mayor and approved by the Board of Supervisors
5	Mayor	Richard Swig	7/1/24	Must be a nominee of the Mayor and approved by the Board of Supervisors

### **Membership and Seat Qualifications**

### **BOARD OF SUPERVISORS (BOS) APPLICATION FORMS AVAILABLE HERE**

- <u>English https://sfbos.org/sites/default/files/vacancy\_application.pdf</u>
- <u>中文 https://sfbos.org/sites/default/files/vacancy\_application\_CHI.pdf</u>
- Español https://sfbos.org/sites/default/files/vacancy\_application\_SPA.pdf
- Filipino https://sfbos.org/sites/default/files/vacancy\_application\_FIL.pdf

(For seats appointed by other Authorities please contact the Board / Commission / Committee / Task Force (see below) or the appointing authority directly.) Pursuant to Board of Supervisors Rules of Order 2.19 (Motion No. 05-92) all applicants applying for this body must complete and submit, with their application, a copy (**not original**) of Form 700, Statement of Economic Interests. Applications will not be considered if a copy of Form 700 is not received.

### FORM 700 AVAILABLE HERE (Required)

https://www.fppc.ca.gov/Form700.html

Please Note: Depending upon the posting date, a vacancy may have already been filled. To determine if a vacancy for this Commission is still available, or if you require additional information, please call the Rules Committee Clerk at (415) 554-5184.

Applications and other documents may be submitted to BOS-Appointments@sfgov.org

**Next Steps:** Applicants who meet minimum qualifications will be considered for nomination by the President of the Board of Supervisors. The individual(s) nominated by the President of the Board of Supervisors will be sent to the Rules Committee for consideration and forwarded to the Board of Supervisors for final approval. During the Rules Committee hearing, the nominated individual(s) will be considered and nominee(s) may be asked to state their qualifications.

The Board of Appeals consists of five (5) members, two (2) nominated by the President of the Board of Supervisors, and three (3) members nominated by the Mayor. Each nomination of the Mayor and the President of the Board of Supervisors is subject to approval by the Board of Supervisors. If the Board fails to act on the nomination within 60 days from the date the nomination is transmitted to the Clerk of the Board of Supervisors, the nominee shall be deemed approved.

In order to stagger the terms, the Clerk of the Board of Supervisors shall determine by lot which two (2) of the three (3) Mayoral appointees shall serve an initial two-year term, and which one of the two (2) appointees of the President of the Board of Supervisors shall serve an initial-two year term. The remaining appointees shall serve four-year terms. All subsequent terms shall be four years.

The Board of Appeals, a quasi-judicial panel, decides appeals of permits, variances, zoning determinations and other department actions at public hearings.

Authority: Charter, Section 4.106 (Prop D. Election March 5, 2002); and Motion No. 02-80.

Sunset Date: None

Contact: Julie Rosenberg 49 South Van Ness Avenue, Suite 1475 San Francisco, CA 94103 (628) 652-1150 julie.rosenberg@sfgov.org

Updated: May 10, 2022

# GENDER ANALYSIS OF COMMISSIONS AND BOARDS





City and County of San Francisco London N. Breed Mayor

Department on the Status of Women Emily M. Murase, PhD Director



### Acknowledgements

The data collection and analysis for this report was conducted by Public Policy Fellow Diana McCaffrey with support from Policy and Projects Director Elizabeth Newman, Associate Director Carol Sacco, and Director Emily Murase, PhD, at the San Francisco Department on the Status of Women.

The San Francisco Department on the Status of Women would like to thank the various policy body members, Commission secretaries, and department staff who graciously assisted in collecting demographic data and providing information about their respective policy bodies.

San Francisco Commission on the Status of Women

President Debbie Mesloh Vice President Breanna Zwart Commissioner Shokooh Miry Commissioner Carrie Schwab-Pomerantz Commissioner Andrea Shorter Commissioner Julie D. Soo

Emily M. Murase, PhD, Director Department on the Status of Women

This report is available at the San Francisco Department on the Status of Women website, <u>https://sfgov.org/dosw/gender-analysis-reports</u>.

### Contents

Table of Figures
Executive Summary4
I. Introduction
II. Gender Analysis Findings
A. Gender
B. Race and Ethnicity11
C. Race and Ethnicity by Gender14
D. LGBTQ Identity16
E. Disability Status16
F. Veteran Status17
G. Policy Bodies by Budget18
H. Comparison of Advisory Body and Commission and Board Demographics
I. Demographics of Mayoral, Supervisorial, and Total Appointees
III. Conclusion
IV. Methodology and Limitations23
Appendix

### Table of Figures

Figure 1: Summary Data of Policy Body Demographics, 2019	8
Figure 2: 10-Year Comparison of Representation of Women on Policy Bodies	8
Figure 3: Commissions and Boards with Highest Percentages of Women, 2019 Compared to 2017, 2	
	9
Figure 4: Commissions and Boards with Lowest Percentage of Women, 2019 Compared to 2017, 20	015
	10
Figure 5: Advisory Bodies with the Highest and Lowest Percentage of Women, 2019	10
Figure 6: 10-Year Comparison of People of Color's Representation of Policy Bodies	11
Figure 7: Race and Ethnicity of Appointees Compared to San Francisco Population, 2019	12
Figure 8: Commissions and Boards with Highest Percentage of People of Color, 2019 Compared to	2017,
2015	12
Figure 9: Commissions and Boards with Lowest Percentage of People of Color, 2019 Compared to 2	2017,
2015	
Figure 10: Advisory Bodies with the Highest and Lowest Percentage of People of Color, 2019	14
Figure 11: 10-Year Comparison of Representation of Women of Color on Policy Bodies	14
Figure 12: Appointees by Race/Ethnicity and Gender, 2019	
Figure 13: San Francisco Population by Race/Ethnicity, 2019	15
Figure 14: LGBTQ Identity of Appointees, 2019	16
Figure 15: LGBTQ Population of Appointees, 2019	16
Figure 16: San Francisco Adult Population with a Disability by Gender, 2017	
Figure 17: Appointees with One or More Disabilities by Gender, 2019	
Figure 18: San Francisco Adult Population with Military Service by Gender, 2017	17
Figure 19: Appointees with Military Service, 2019	17
Figure 20: Percent of Women, Women of Color, and People of Color on Commissions and Boards v	vith
Largest and Smallest Budgets in Fiscal Year 2018-2019	18
Figure 21: Demographics of Commissions and Boards with Largest Budgets, 2019	
Figure 22: Demographics of Commissions and Boards with Smallest Budgets, 2019	19
Figure 23: Demographics of Appointees on Commission and Boards and Advisory Bodies, 2019	20
Figure 24: Demographics of Mayoral, Supervisorial, and Total Appointees, 2019	20
Figure 25: Policy Body Demographics, 2019	
Figure 26: San Francisco Population Estimates by Race/Ethnicity, 2017	26
Figure 27: San Francisco Population Estimates by Race/Ethnicity and Gender, 2017	

### **Executive Summary**

In 2008, San Francisco voters overwhelmingly approved a City Charter Amendment (section 4.101) establishing as City policy for the membership of Commissions and Boards to reflect the diversity of San Francisco's population, and that appointing officials be urged to support the nomination, appointment, and confirmation of these candidates. Additionally, it requires the San Francisco Department on the Status of Women to conduct and publish a gender analysis of Commissions and Boards every two years.

The 2019 Gender Analysis of Commissions and Boards includes more policy bodies such as task forces, committees, and advisory bodies, than previous analyses, which were limited to Commissions and Boards. Data was collected from 84 policy bodies and from a total of 741 members mostly appointed by the Mayor and Board of Supervisors. These policy bodies fall under two categories designated by the San Francisco Office of the City Attorney.<sup>1</sup> The first category, referred to as "Commissions and Boards," are policy bodies with decision-making authority and whose members are required to submit financial disclosures to the Ethics Commission. The second category, referred to as "Advisory Bodies," are policy bodies with advisory function whose members do *not* submit financial disclosures to the Ethics Commission. This report examines policy bodies and appointees both comprehensively as a whole and separately by the two categories.

The 2019 Gender Analysis evaluates the representation of women; people of color; lesbian, gay, bisexual, transgender, queer, and questioning (LGBTQ) individuals; people with disabilities; and veterans on San Francisco policy bodies.

### **Key Findings**

### Gender

- Women's representation on policy bodies is 51%, slightly above parity with the San Francisco female population of 49%.
- Since 2009, there has been a small but steady increase in the representation of women on San Francisco policy bodies.

### **10-Year Comparison of Representation of Women on Policy Bodies**



Source: SF DOSW Data Collection & Analysis.

<sup>&</sup>lt;sup>1</sup> "List of City Boards, Commissions, and Advisory Bodies Created by Charter, Ordinance, or Statute," Office of the City Attorney, https://www.sfcityattorney.org/wp-content/uploads/2016/01/Commission-List-08252017.pdf, (August 25, 2017).

#### **Race and Ethnicity**

- People of color are underrepresented on policy bodies compared to the population. Although people of color comprise 62% of San Francisco's population, just 50% of appointees identify as a race other than white.
- While the overall representation of people of color has increased between 1
   2009 and 2019, as the Department collected data on more appointees, the representation of people of color has decreased over the last few years. The percentage of appointees of color decreased from 53% in 2017 to 49% in 2019.

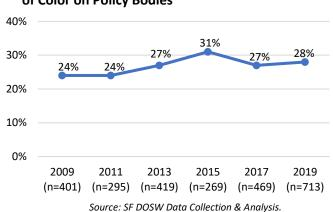
#### of People of Color on Policy Bodies 60% 57% 53% 50% 48% 50% 46% 45% 40% 30% 20% 10% 0% 2015 2009 2013 2017 2011 2019 (n=401) (n=295) (n=419) (n=269) (n=469) (n=713) Source: SF DOSW Data Collection & Analysis.

**10-Year Comparison of Representation** 

As found in previous reports, Latinx and Asian groups are underrepresented on San Francisco policy bodies compared to the population. Latinx individuals are 14% of the population but make up only 8% of appointees. Asian individuals are 31% of the population but make up only 18% of appointees.

#### Race and Ethnicity by Gender

- On the whole, women of color are 32% of the San Francisco population, and 28% of appointees. Although still below parity, 28% is a slight increase compared to 2017, which showed 27% women of color appointees.
- Meanwhile, men of color are underrepresented at 21% of appointees compared to 31% of the San Francisco population.



- Both White women and men are overrepresented on San Francisco policy bodies.
   White women are 23% of appointees compared to 17% of the San Francisco population.
   White men are 26% of appointees compared to 20% of the population.
- Black and African American women and men are well-represented on San Francisco policy bodies. Black women are 9% of appointees compared to 2.4% of the population, and Black men are 5% of appointees compared to 2.5% of the population.
- Latinx women are 7% of the San Francisco population but 3% of appointees, and Latinx men are 7% of the population but 5% of appointees.
- Asian women are 17% of the San Francisco population but 11% of appointees, and Asian men are 15% of the population but just 7% of appointees.

**10-Year Comparison of Representation of Women of Color on Policy Bodies** 

#### Additional Demographics

- Out of the 74% of appointees who responded to the survey question on LGBTQ identity, 19% identify as lesbian, gay, bisexual, transgender, nonbinary, queer, or questioning, and 81% of appointees identify as straight/heterosexual.
- Out of the 70% of appointees who responded to the question on disability, 11% identify as having one or more disabilities, which is just below the 12% of the adult population with a disability in San Francisco.
- Out of the 67% of appointees who responded to the question on veteran status, 7% have served in the military compared to 3% of the San Francisco population.

### Proxies for Influence: Budget & Authority

- Although women are half of all appointees, those Commissions and Boards with the largest budgets have fewer women and especially fewer women of color. Meanwhile, women exceed representation on Boards and Commissions with the smallest budgets and women of color reach parity with the population on the smallest budgeted Commissions and Boards.
- Although still underrepresented relative to the San Francisco population, there is a larger percentage of people of color on Commissions and Boards with both the largest and smallest budgets compared to overall appointees.
- The percentage of total women is greater on Advisory Bodies than Commissions and Boards. Women are 54% of appointees on Advisory Bodies and 48% of appointees on Commissions and Boards. However, the percentages of people of color and women of color on Commissions and Boards exceed the percentages of people of color and women of color on Advisory Bodies.

#### **Appointing Authorities**

Mayoral appointments include 55% women, 52% people of color, and 30% women of color, which is more diverse by gender and race compared to both Supervisorial appointments and total appointments.

	Women	People of Color	Women of Color	LGBTQ	Disability Status	Veteran Status
San Francisco Population	49%	62%	32%	6%-15%*	12%	3%
Total Appointees	51%	50%	28%	19%	11%	7%
10 Largest Budgeted Commissions & Boards	41%	55%	23%			
10 Smallest Budgeted Commissions & Boards	52%	54%	32%			
Commissions and Boards	48%	52%	30%			
Advisory Bodies	54%	49%	28%			

#### Demographics of Appointees Compared to the San Francisco Population

Sources: 2017 American Community Survey 5-Year Estimates, SF DOSW Data Collection & Analysis, 2019, \*Note: Estimates vary by source. See page 16 for a detailed breakdown.

### I. Introduction

Inspired by the 4th UN World Conference on Women in Beijing, San Francisco became the first city in the world to adopt a local ordinance reflecting the principles of the U.N. Convention on the Elimination of All Forms of Discrimination (CEDAW), an international bill of rights for women. The CEDAW Ordinance was passed unanimously by the San Francisco Board of Supervisors and signed into law by Mayor Willie L. Brown, Jr. on April 13, 1998.<sup>2</sup> In 2002, the CEDAW Ordinance was revised to address the intersection of race and gender and incorporate reference to the UN Convention on the Elimination of all Forms of Race Discrimination. The Ordinance requires City Government to take proactive steps to ensure gender equity and specifies "gender analysis" as a preventive tool to identify and address discrimination. Since 1998, the Department on the Status of Women has employed this tool to analyze the operations of 10 City Departments using a gender lens.

In 2007, the Department on the Status of Women conducted the first gender analysis to evaluate the number of women appointed to City Commissions and Boards. The findings of this analysis informed a City Charter Amendment developed by the Board of Supervisors for the June 2008 Election. This City Charter Amendment (Section 4.101) was overwhelmingly approved by voters and made it city policy that:

- The membership of Commissions and Boards are to reflect the diversity of San Francisco's population,
- Appointing officials are to be urged to support the nomination, appointment, and confirmation of these candidates, and
- The Department on the Status of Women is required to conduct and publish a gender analysis of Commissions and Boards every 2 years.

The 2019 Gender Analysis examines the representation of women; people of color; lesbian, gay, bisexual, transgender, queer, and questioning (LGBTQ) individuals; people with disabilities; and veterans on San Francisco policy bodies primarily appointed by the Mayor and the Board of Supervisors. This year's analysis included more outreach to policy bodies as compared to previous analyses that were limited to Commissions and Boards. As a result, more appointees were included in the data collection and analysis than even before. These policy bodies fall under two categories designated by the San Francisco Office of the City Attorney. The first category, referred to as "Commissions and Boards," are policy bodies with decision-making authority and whose members are required to submit financial disclosures to the Ethics Commission, and the second category, referred to as "Advisory Bodies," are policy bodies with advisory function whose members do not submit financial disclosures to the Ethics Commission of methodology and limitations can be found at the end of this report on page 23.

<sup>&</sup>lt;sup>2</sup> San Francisco Administrative Code Chapter 33.A.

http://library.amlegal.com/nxt/gateway.dll/California/administrative/chapter33alocalimplementationoftheunited? f=templates\$fn=default.htm\$3.0\$vid=amlegal:sanfrancisco\_ca\$anc=JD\_Chapter33A.

### II. Gender Analysis Findings

Many aspects of San Francisco's diversity are reflected in the overall population of appointees on San Francisco policy bodies. The analysis includes 84 policy bodies, of which 823 of the 887 seats are filled leaving 7% vacant. As outlined below in the summary chart, slightly more than half of appointees are women, half of appointees are people of color, 28% are women of color, 19% are LGBTQ, 11% have a disability, and 7% are veterans.

Appointee Demographics	Percentage of Appointees
Women (n=741)	51%
People of Color (n=706)	50%
Women of Color (n=706)	28%
LGBTQ Identified (n=548)	19%
People with Disabilities (n=516)	11%
Veteran Status (n=494)	7%

#### Figure 1: Summary Data of Policy Body Demographics, 2019

Source: SF DOSW Data Collection & Analysis.

However, further analysis reveals underrepresentation of particular groups. Subsequent sections present comprehensive data analysis providing comparison to previous years, detailing the variables of gender, race/ethnicity, LGBTQ identity, disability, veteran status, and policy body characteristics of budget size, decision-making authority, and appointment authority.

### A. Gender

On San Francisco policy bodies, 51% of appointees identify as women, which is slightly above parity compared to the San Francisco female population of 49%. The representation of women remained stable at 49% from 2013 until 2017. This year, the representation of women increased by 2 percentage points, which could be partly due to the larger sample size used in this year's analysis compared to previous years. A 10-year comparison shows that the representation of women appointees has gradually increased since 2009 by a total of six percentage points.





Source: SF DOSW Data Collection & Analysis.

Figures 3 and 4 analyze Commissions and Boards. Figure 3 showcases the five Commissions and Boards with the highest representation of women appointees as compared to 2015 and 2013. The Children and Families (First Five) Commission and the Commission on the Status of Women are currently comprised of all women appointees. This finding has been consistent for the Commission on the Status of Women in 2015 and 2017. While the Ethics Commission has 100% women appointees, much more than 2015 and 2017, its small size of five appointees means that minimal changes in its demographic composition greatly impacts percentages. This is also the case for other policy bodies with a small number of members. The Library Commission and the Commission on the Environment are fourth and fifth on the list at 71% and 67% women, respectively, with long standing female majorities on each.





Out of the Commissions and Boards in this section, 23 have 40% or less women. The five Commissions and Boards with the lowest representation of women are displayed in Figure 4. The lowest percentage is found on the Board of Examiners where currently *none* of the 13 appointees are women. Unfortunately, demographic data is unavailable for the Board of Examiners for 2017 and 2015. Next is the Building Inspection Commission at 14%, which is a decrease of female representation compared to 2017 and 2015. The Oversight Board of Community Investment and Infrastructure, Fire Commission, and Sunshine Ordinance Task Force also have some of the lowest percentages of women at 17%, 20%, and 27%, respectively. Unfortunately, the Sunshine Ordinance Task Force did not participate in previous

27%, respectively. Unfortunately, the Sunshine Ordinance Task Force did not par analyses and therefore demographics data is unavailable for 2017 and 2015.

# Figure 4: Commissions and Boards with Lowest Percentage of Women, 2019 Compared to 2017, 2015



Source: SF DOSW Data Collection & Analysis.

In addition to Commissions and Boards, Advisory Bodies were examined for the highest and lowest percentages of women. This is the first year such bodies have been included, thus comparison to previous years is unavailable. Figure 9 below displays the five Advisory Bodies with the highest and the five with the lowest representations of women. The Workforce Community Advisory Committees has the greatest representation of women at 100%, followed by the Office of Early Care and Education Citizen's Advisory Committee at 89%. The Advisory Bodies with the lowest percentage of women are the Urban Forestry Council at 8% of the 13-member body and the Abatement Appeals Board at 14% of the 7-member body.

### Figure 5: Advisory Bodies with the Highest and Lowest Percentage of Women, 2019



10

### B. Race and Ethnicity

Data on racial and ethnic identity was collected for 706, or 95%, of the 741 surveyed appointees. Although half of appointees identify as a race or ethnicity other than white or Caucasian, people of color are still underrepresented compared to the San Francisco population of 62%. The representation of people of color has increased since 2009 but has decreased following 2015. The number of appointees analyzed increased substantially in 2017 and 2019 compared to 2015, and these larger data samples have coincided with smaller percentages of people of color. The percentage decrease following 2017 could be partially due to the inclusion of more policy and advisory bodies, as the representation of people of color on Commissions and Boards dropped only slightly from 53% in 2017 to 52% in 2019.



Figure 6: 10-Year Comparison of Representation of People of Color on Policy Bodies

The racial and ethnic breakdown of policy body members compared to the San Francisco population is shown in Figure 7. This analysis reveals underrepresentation and overrepresentation in San Francisco policy bodies for certain racial and ethnic groups. Half of all appointees are white, an overrepresentation by more than 10 percentage points. The Black and African American community is well represented on appointed policy bodies at 14% compared to 5% of the population of San Francisco. Characterizing this as an overrepresentation is inaccurate given the representation of Black or African American people on policy bodies has been consistent over the years while the San Francisco population has declined over the same period.<sup>3</sup> Furthermore, the most recent nationwide estimate for the Black or African American population is 13%, which is nearly equal to the 14% of Black or African American appointees present on San Francisco policy bodies.<sup>4</sup>

Considerably underrepresented racial and ethnic groups on San Francisco policy bodies compared to the San Francisco population are individuals who identify as Asian or Latinx. While Asians are 31% of the San Francisco population, they only make up 18% of appointees. While the Latinx population of San Francisco is 14%, only 8% of appointees are Latinx. Although there is a small population of Native

<sup>&</sup>lt;sup>3</sup> Samir Gambhir and Stephen Menendian, "Racial Segregation in the Bay Area, Part 2," *Haas Institute for a Fair and Inclusive Society* (2018).

<sup>&</sup>lt;sup>4</sup> US Census Bureau, 2018, Retrieved from https://www.census.gov/quickfacts/fact/table/US/PST045218.

Americans and Alaska Natives in San Francisco of 0.4%, none of the surveyed appointees identified themselves as such.



Figure 7: Race and Ethnicity of Appointees Compared to San Francisco Population, 2019

The next two graphs illustrate Commissions and Boards, and Advisory Bodies with the highest and lowest percentages of people of color. As shown in Figure 8, the Commission on Community Investment and Infrastructure remained at 100% from 2017, while the Juvenile Probation Commission has returned to 100% this year after a dip in 2017. Next is the Health Commission, Immigrant Rights Commission, and Housing Authority Commission at 86%, 85%, and 83%, respectively. Percentages of people of color on both the Health Commission and the Housing Authority Commission increased following 2015, and have remained consistent since 2017.

# Figure 8: Commissions and Boards with Highest Percentage of People of Color, 2019 Compared to 2017, 2015



Source: SF DOSW Data Collection & Analysis.

Sources: 2017 American Community Survey 5-Year Estimates, SF DOSW Data Collection & Analysis.

There are 23 policy bodies that have 40% or less appointees who identified a racial and ethnic category other than white. Although the Public Utilities Commission has two vacancies, *none* of the current appointees identify as people of color. The Historic Preservation Commission and Building Inspection Commission are both at 14% representation for people of color. The Building Inspection Commission had a large drop from 43% in 2015, with the percentage of people of color decreasing to 14% in 2017 and remaining at this percent for 2019. Lastly, the War Memorial Board of Trustees and City Hall Preservation Advisory Commission have 18% and 20%, respectively.





Source: SF DOSW Data Collection & Analysis.

In addition to Commissions and Boards, Advisory Bodies were examined for the highest and lowest percentages of people of color. This is the first year such bodies have been included, thus comparison to previous years is unavailable. All members of the Workforce Community Advisory Committee are people of color. People of color comprise 80% of the Sugary Drinks Distributor Tax Advisory Committee, and 75% of appointees on the Children, Youth and Their Families Oversight and Advisory Committee, the Golden Gate Park Concourse Authority, and the Local Homeless Coordinating Board. Out of the five Advisory Bodies with the lowest representation of people of color, the Ballot Simplification Committee and the Mayor's Disability Council have 25% appointees of color, and the Abatement Appeals Board has 14% appointees of color. The Urban Forestry and the Pedestrian Safety Advisory Committee have no people of color currently serving.





Source: SF DOSW Data Collection & Analysis.

### C. Race and Ethnicity by Gender

White men and women are overrepresented on San Francisco policy bodies, while Asian and Latinx men and women are underrepresented. While women of color continue to be underrepresented at 28% compared to the San Francisco population of 32%, this is a slight increase from 2017 which showed 27% women of color. Meanwhile, men of color are 21% of appointees compared to 31% of the San Francisco population.

Figure 11: 10-Year Comparison of Representation of Women of Color on Policy Bodies



The following figures present the breakdown for appointees and the San Francisco population by race and ethnicity and gender. White men and women are overrepresented, holding 27% and 23% of appointments, respectively, compared to 20% and 17% of the population, respectively. Asian men and women are both greatly underrepresented with Asian women making up 11% of appointees compared to 17% of the population while Asian men comprise 7% of appointees and 15% of the population. Latinx men and women are also underrepresented, particularly Latinx women, who are 3% of appointees and 7% of the population, while Latinx men are 5% of appointees and 7% of the population. Black or African American men and women are well-represented with Black women comprising 9% of appointees and Black men comprising 5% of appointees. Pacific Islander men and women, and multiethnic women also exceed parity with the population. Although Native American men and women make up only 0.4% of San Francisco's population, none of the surveyed appointees identified themselves as such.









#### Figure 13: San Francisco Population by Race/Ethnicity, 2019

Source: 2017 American Community Survey 5-Year Estimates.

### D. LGBTQ Identity

Lesbian, gay, bisexual, transgender, queer, and questioning (LGBTQ) identity data was collected from 548, or 75%, of the 741 surveyed appointees, which is much more data on LGBTQ identity compared to previous reports. Due to limited and outdated information on the population of the LGBTQ community in San Francisco, it is difficult to adequately assess the representation of the LGBTQ community. However, compared to available San Francisco, larger Bay Area, and national data, the LGBTQ community is well represented on San Francisco policy bodies. Recent research estimates the national LGBT population is 4.5%.<sup>5</sup> The LGBT population of the San Francisco and greater Bay Area is estimated to rank the highest of U.S. cities at 6.2%,<sup>6</sup> while a 2006 survey found that 15.4% of adults in San Francisco identify as LGBT<sup>7</sup>.

Of the appointees who responded to this question, 19% identify as LGBTQ and 81% identify as straight or heterosexual. Of the LGBTQ appointees, 48% identify as gay, 23% as lesbian, 17% as bisexual, 7% as queer, 5% as transgender, and 1% as questioning. Data on LGBTQ identity by race was not captured. Efforts to capture data on LGBTQ identity by race for future reports would enable more intersectional analysis.



Figure 14: LGBTQ Identity of Appointees, 2019





### E. Disability Status

Overall, 12% of adults in San Francisco have one or more disabilities, and when broken down by gender, 6.2% are women and 5.7% are men. Disability data for transgender and gender non-conforming individuals in San Francisco is currently unavailable. Data on disability was obtained from 516, or 70%, of the 714 appointees who participated in the survey. Of the 516 appointees, 11.2% reported to have one

https://news.gallup.com/poll/234863/estimate-lgbt-population-rises.aspx.

percentage.aspx?utm\_source=Social%20Issues&utm\_medium=newsfeed&utm\_campaign=tiles.

<sup>&</sup>lt;sup>5</sup> Frank Newport, "In U.S., Estimate of LGBT Population Rises to 4.5%," GALLUP (May 22, 2018)

<sup>&</sup>lt;sup>6</sup> Gary J. Gates and Frank Newport, "San Francisco Metro Area Ranks Highest in LBGT Percentage," *GALLUP* (March 20, 2015) https://news.gallup.com/poll/182051/san-francisco-metro-area-ranks-highest-lgbt-

<sup>&</sup>lt;sup>7</sup> Gary J. Gates, "Same Sex Couples and the Gay, Lesbian, Bisexual Population: New Estimates from the American Community Survey," *The Williams Institute on Sexual Orientation Law and Public Policy, UCLA School of Law* (2006).

or more disabilities, which is near parity with the San Francisco population. Of the 11.2% appointees with one or more disabilities, 6.8% are women, 3.9% are men, 0.4% are trans women, and 0.2% are trans men.

## Figure 16: San Francisco Adult Population with a Disability by Gender, 2017



Source: 2017 American Community Survey 5-Year Estimates.

Figure 17: Appointees with One or More Disabilities by Gender, 2019



#### F. Veteran Status

Overall, 3.2% of the adult population in San Francisco has served in the military. There is a considerable difference by gender, as male veterans are 3% and female veterans are 0.2% of the population. Data on veteran status was obtained from 494, or 67%, of appointees who participated in the survey. Of the 494 appointees who responded to this question, 7.1% have served in the military. Like the San Francisco population, there is a large difference by gender, as men comprise 5.7% and women make up only 1.2% of the total number of veteran appointees. Of participating appointees, 0.2% of veterans are trans women. Veteran status data on transgender and gender non-conforming individuals in San Francisco is currently unavailable.







#### Figure 19: Appointees with Military Service, 2019



Source: SF DOSW Data Collection & Analysis.

### G. Policy Bodies by Budget

This report also examines whether policy bodies with the largest and smallest budget sizes and other characteristics are demographically representative of the San Francisco population. In this section, budget size is used as a proxy for influence. Although this report has expanded the scope of analysis to include more policy bodies compared to previous reports, this section of analysis was limited to Commissions and Boards with decision-making authority and whose members file financial disclosures with the Ethics Commission. The purpose of this analysis is to evaluate the demographics for the spectrum of budgetary influence of policy bodies with decision-making authority in San Francisco.

Overall, appointees from the 10 largest budgeted Commissions and Boards are 55% people of color, 41% women, and 23% women of color. Appointees from the 10 smallest budgeted Commissions and Boards are 54% people of color, 52% women, and 32% women of color. Although still below parity with the San Francisco population, the representation of people of color on both the largest and smallest budgeted policy bodies is greater than the percentage of people of color for all appointees combined (50%). For women and women of color, their representation meets or exceeds parity with the population on the 10 smallest budgeted bodies. However, it falls far below parity for the 10 largest budgeted bodies. The representation of total women and women of color is greater on smaller budgeted policy bodies by 27%, and 39%, respectively.



# Figure 20: Percent of Women, Women of Color, and People of Color on Commissions and Boards with Largest and Smallest Budgets in Fiscal Year 2018-2019

Source: SF DOSW Data Collection & Analysis.

Body	FY18-19 Budget	Total	Filled	Women	Women	People
Body	Filo-19 Budget	Seats	seats	women	of Color	of Color
Health Commission	\$2,200,000,000	7	7	29%	14%	86%
Public Utilities Commission	\$1,296,600,000	5	3	67%	0%	0%
MTA Board of Directors and Parking Authority Commission	\$1,200,000,000	7	7	57%	14%	43%
Airport Commission	\$1,000,000,000	5	5	40%	20%	40%
Commission on Community Investment and Infrastructure	\$745,000,000	5	5	60%	60%	100%
Police Commission	\$687,139,793	7	7	43%	43%	71%
Health Authority (Plan Governing Board)	\$666,000,000	19	15	33%	27%	47%
Human Services Commission	\$529,900,000	5	5	40%	0%	40%
Fire Commission	\$400,721,970	5	5	20%	20%	40%
Aging and Adult Services Commission	\$334,700,000	7	7	43%	14%	57%
Total	\$9,060,061,763	72	66	41%	23%	55%

### Figure 21: Demographics of Commissions and Boards with Largest Budgets, 2019

Source: SF DOSW Data Collection & Analysis.

### Figure 22: Demographics of Commissions and Boards with Smallest Budgets, 2019

Body	FY18-19 Budget	Total Seats	Filled Seats	Women	Women of color	People of Color
Rent Board Commission	\$8,543,912	10	9	44%	11%	33%
Commission on the Status of Women	\$8,048,712	7	7	100%	71%	71%
Ethics Commission	\$6,458,045	5	4	100%	50%	50%
Human Rights Commission	\$4,299,600	12	10	50%	50%	70%
Small Business Commission	\$2,242,007	7	7	43%	29%	43%
Civil Service Commission	\$1,262,072	5	4	50%	0%	25%
Board of Appeals	\$1,072,300	5	5	40%	20%	40%
Entertainment Commission	\$1,003,898	7	7	29%	14%	57%
Assessment Appeals Board No.1, 2, & 3	\$663 <i>,</i> 423	24	18	39%	22%	44%
Youth Commission	\$305,711	17	16	56%	44%	75%
Total	\$33,899,680	99	87	52%	32%	54%

Source: SF DOSW Data Collection & Analysis.

### H. Comparison of Advisory Body and Commission and Board Demographics

The comparison of the two policy body categories in this section provides another proxy for influence, as Commissions and Boards whose members file disclosures of economic interest have greater decisionmaking authority in San Francisco than Advisory Bodies whose members do not file economic interest disclosures. The percentages of total women, LGBTQ people, people with disabilities, and veterans are larger for total appointees on Advisory Bodies. However, the percentages of women of color and people of color on Commissions and Boards slightly exceeds the percentages of women of color and people of color on Advisory Bodies.

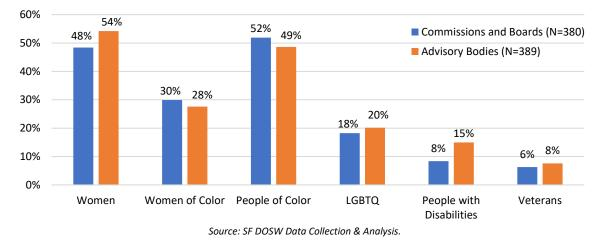


Figure 23: Demographics of Appointees on Commission and Boards and Advisory Bodies, 2019

### I. Demographics of Mayoral, Supervisorial, and Total Appointees

Figure 24 compares the representation of women, women of color, and people of color for appointments made by the Mayor, Board of Supervisors, and by the total of all approving authorities combined. Mayoral appointments are more diverse, and consist of more women, women of color, and people of color compared to Supervisorial appointments. Mayoral appointments include 55% women, 30% women of color, and 52% people of color, while Supervisorial appointments are 48% women, 24% women of color, and 48% people of color. The total of all approving authorities combined average out at 51% women, 28% women of color, and 50% people of color. This disparity in diversity between Mayoral and Supervisorial appointments may be due in part to the appointment section process for each authority. The 11-member Board of Supervisors only sees applicants for specific bodies through the 3-member Rules Committee or by designees, stipulated in legislation (e.g. "renter," "landlord," "consumer advocate"), whereas the Mayor typically has the ability to take total appointments into account during selections, and can therefore better address gaps in diversity.

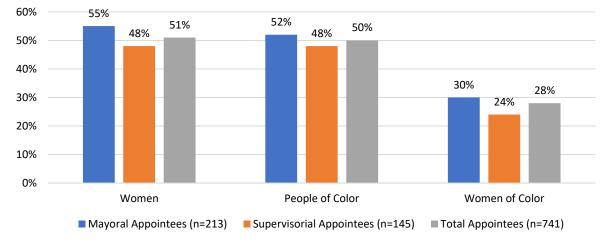


Figure 24: Demographics of Mayoral, Supervisorial, and Total Appointees, 2019

Source: SF DOSW Data Collection & Analysis.

### III. Conclusion

Since the first gender analysis of Commissions and Boards in 2007, the representation of women appointees on San Francisco policy bodies has gradually increased. The *2019 Gender Analysis* finds the percentage of women appointees is 51%, which slightly exceeds the population of women in San Francisco.

When appointee demographics are analyzed by gender and race, women of color continue to be underrepresented on San Francisco policy bodies compared to the San Francisco population. Most notably underrepresented are Asian women who make up 17% of the population but only 11% of appointees, and Latinx women who make up 7% of the population but only 3% of appointees. Additionally, men of color are underrepresented relative to their San Francisco population, primarily Asian and Latinx men.

Furthermore, when analyzing the demographic composition of larger and smaller budgeted Commissions and Boards, women are underrepresented on those with the largest budgets, and overrepresented or reach parity with the population on smaller budgeted Commissions and Boards. These two trends are amplified for women of color appointees. Women comprise 41% of total appointees on the largest budgeted policy bodies, which is 8 percentage points below the population, and women of color comprise 23% of total appointees on the largest budgeted policy bodies, 9 percentage points below their San Francisco population. Comparatively, women are 52% of total appointees on the smallest budgeted policy bodies, and women of color are 32% of appointees, which is equal to the San Francisco population. However, the issue of largest and smallest budgeted policy bodies does not seem to impact the representation of people of color. People of color make up 55% of appointees on the largest budgeted policy bodies and 54% of appointees on the smallest budgeted policy bodies compared to 50% of total appointees. Nonetheless, these percentages still fall below the San Francisco population of people of color at 62%.

In addition to using budget size as a proxy for influence, this report analyzed demographic characteristics of appointees on Commissions and Boards who file disclosures of economic interest and have decision-making authority, and appointees on Advisory Bodies who do not file economic interest disclosures. Over half (54%) of appointees on Advisory Bodies are women, while 48% of appointees on Commissions and Boards are women. Although 48% is only slightly below the San Francisco population of women, women comprise a decently higher percentage of appointees on Advisory Bodies compared to Commissions and Boards.

This year's report features more data on LGBTQ identity, veteran status, and disability than previous gender analyses. The *2019 Gender Analysis* found a relatively high representation of LGBTQ individuals on San Francisco policy bodies. For the appointees that provided LGBTQ identity information, 19% identify as LGBTQ with the largest subset being gay men at 48%. It is recommended for future gender analyses to collect LGBTQ data by race and gender to provide additional intersectional analysis. The representation of appointees with disabilities is 11%, just below the 12% population. Veterans are highly represented on San Francisco policy bodies at 7% compared to the veteran population of 3%.

Additionally, this report evaluates and compares the representation of women, women of color, and people of color appointees by the Mayor, Board of Supervisors, and by the total of all approving authorities combined. Mayoral appointees include 55% women, 30% women of color, and 52% people

of color, which overall is more diverse by gender and race compared to both Supervisorial appointees and total appointees.

This report is intended to advise the Mayor, Board of Supervisors, and other appointing authorities, as they select appointments for policy bodies of the City and County of San Francisco. In spirit of the 2008 City Charter Amendment that establishes this biennial Gender Analysis report requirement and the importance of diversity on San Francisco policy bodies, efforts to address gaps in diversity and inclusion should remain at the forefront when making appointments in order to accurately reflect the population of San Francisco.

### IV. Methodology and Limitations

This report focuses on City and County of San Francisco Commissions, Boards, Task Forces, Councils, and Committees that have the majority of members appointed by the Mayor and Board of Supervisors and that have jurisdiction limited to the City. The gender analysis reflects data from the policy bodies that provided information to the Department on the Status of Women through digital and paper survey.

Data was requested from 90 policy bodies and acquired from 84 different policy bodies and a total of 741 appointees. A Commissioner or Board member's gender identity, race/ethnicity, sexual orientation, disability status, and veteran status were among data elements collected on a voluntary basis. Data on lesbian, gay, bisexual, transgender, queer, or questioning (LGBTQ) identity, disability, and veteran status of appointees were incomplete or unavailable for some appointees but are included to the extent possible. As the fundamental objective of this report is to surface patterns of underrepresentation, every attempt has been made to reflect accurate and complete information in this report. Data for some policy bodies was incomplete, and all appointees who responded were included in the total demographic categories. Only policy bodies with full data on gender and race for all appointees were included in sections comparing demographics of individual bodies. It should be noted that for policy bodies with a small number of members, the change of a single individual greatly impacts the percentages of demographic categories. As such, these percentages should be interpreted with this in mind.

The surveyed policy bodies fall under two categories designated by the San Francisco Office of the City Attorney document entitled *List of City Boards, Commissions, and Advisory Bodies Created by Charter, Ordinance, or Statute.*<sup>8</sup> This document separates San Francisco policy bodies into two different categories. The first category includes Commissions and Boards with decision-making authority and whose members are required to submit financial disclosures with the Ethics Commission, and the second category encompasses Advisory Bodies whose members do not submit financial disclosures with the Ethics Commission. Depending on the analysis criteria in each section of this report, the surveyed policy bodies and appointees are either examined comprehensively as a whole or examined separately in the two categories designated by the Office of the City Attorney.

Data from the U.S. Census 2013-2017 American Community Survey 5-Year Estimates provides a comparison to the San Francisco population. Figures 26 and 27 in the Appendix display these population estimates by race/ethnicity and gender.

<sup>&</sup>lt;sup>8</sup> "List of City Boards, Commissions, and Advisory Bodies Created by Charter, Ordinance, or Statute," Office of the City Attorney, https://www.sfcityattorney.org/wp-content/uploads/2016/01/Commission-List-08252017.pdf, (August 25, 2017).

### Appendix

### Figure 25: Policy Body Demographics, 2019<sup>9</sup>

Figure 25: Policy Body Demographics, 2019	Total	Filled	EV40.40 Dudest	14/	Women	People
Policy Body	Seats	Seats	FY18-19 Budget	Women	of Color	of Color
Abatement Appeals Board	7	7	\$76,500,000	14%	0%	14%
Aging and Adult Services Commission	7	7	\$334,700,000	57%	33%	57%
Airport Commission	5	5	\$1,000,000,000	40%	50%	40%
Arts Commission	15	15	\$37,000,000	67%	50%	60%
Asian Art Commission	27	27	\$30,000,000	63%	71%	59%
Assessment Appeals Board No.1	8	5	\$663,423	20%	0%	20%
Assessment Appeals Board No.2	8	8	-	50%	75%	63%
Assessment Appeals Board No.3	8	4	-	50%	50%	50%
Ballot Simplification Committee	5	4	\$0	75%	33%	25%
Bayview Hunters Point Citizens Advisory Committee	12	9	\$0	33%	100%	67%
Board of Appeals	5	5	\$1,072,300	40%	50%	40%
Board of Examiners	13	13	\$0	0%	0%	46%
Building Inspection Commission	7	7	\$76,500,000	14%	0%	14%
Child Care Planning and Advisory Council	25	19	\$26,841	84%	50%	50%
Children and Families Commission (First 5)	9	8	\$28,002,978	100%	75%	75%
Children, Youth, and Their Families Oversight and Advisory Committee	11	10	\$155,224,346	50%	80%	75%
Citizen's Committee on Community Development	9	8	\$39,696,467	75%	67%	63%
City Hall Preservation Advisory Commission	5	5	\$0	60%	33%	20%
Civil Service Commission	5	4	\$1,262,072	50%	0%	25%
Commission on Community Investment	5	5	\$745,000,000	60%	100%	100%
and Infrastructure	22	45	ćo.	0.00/	220/	210/
Commission on the Aging Advisory Council	22	15	\$0	80%	33%	31%
Commission on the Environment	7	6	\$27,280,925	67%	50%	50%
Commission on the Status of Women	7	7	\$8,048,712	100%	71%	71%
Dignity Fund Oversight and Advisory Committee	11	11	\$3,000,000	82%	33%	45%
Eastern Neighborhoods Citizens Advisory Committee	19	13	\$0	38%	40%	44%
Elections Commission	7	7	\$15,238,360	57%	25%	29%
Entertainment Commission	7	7	\$1,003,898	29%	50%	57%
Ethics Commission	5	4	\$6,458,045	100%	50%	50%
Film Commission	11	11	\$0	55%	67%	50%
Fire Commission	5	5	\$400,721,970	20%	100%	40%
Golden Gate Park Concourse Authority	7	6	\$0	50%	67%	75%

<sup>&</sup>lt;sup>9</sup> Figure 25 only includes policy bodies with complete data on gender for all appointees. Some bodies had incomplete data on race/ethnicity of appointees. For these, percentages for people of color are calculated out of known race/ethnicity.

Policy Body	Total Seats	Filled Seats	FY18-19 Budget	Women	Women of Color	People of Color
Health Authority (Plan Governing Board)	19	15	\$666,000,000	33%	80%	50%
Health Commission	7	7	\$2,200,000,000	43%	50%	86%
Health Service Board	7	6	\$11,632,022	33%	0%	50%
Historic Preservation Commission	7	7	\$53,832,000	43%	33%	14%
Housing Authority Commission	7	6	\$60,894,150	50%	100%	83%
Human Rights Commission	12	10	\$4,299,600	60%	100%	70%
Human Services Commission	5	5	\$529,900,000	40%	0%	40%
Immigrant Rights Commission	15	13	\$0	54%	86%	85%
In-Home Supportive Services Public Authority	13	9	\$70,729,667	44%	50%	56%
Juvenile Probation Commission	7	6	\$48,824,199	33%	100%	100%
Library Commission	7	7	\$160,000,000	71%	40%	57%
Local Homeless Coordinating Board	9	9	\$40,000,000	56%	60%	75%
Mayor's Disability Council	11	8	\$0	75%	17%	25%
Mental Health Board	17	15	\$184,962	73%	64%	73%
MTA Board of Directors and Parking Authority	7	7	\$1,200,000,000	57%	25%	43%
Commission	-			0.001	500/	5.00/
Office of Early Care and Education Citizens' Advisory Committee	9	9	\$0	89%	50%	56%
Oversight Board (COII)	7	6	\$745,000,000	17%	100%	67%
Pedestrian Safety Advisory Committee	17	13	\$743,000,000	46%	100%	8%
Planning Commission	7	6	\$53,832,000	50%	67%	33%
Police Commission	7	7	\$687,139,793	43%	100%	71%
Port Commission	5	5	\$192,600,000	60%	67%	60%
Public Utilities Citizen's Advisory Committee	17	13	\$192,000,000	54%	14%	31%
Public Utilities Commission	5	3	\$1,296,600,000	67%	0%	0%
Public Utilities Rate Fairness Board	7	6	\$1,250,000,000	33%	100%	67%
Public Utilities Revenue Bond Oversight Committee	7	5	\$0	40%	50%	40%
Recreation and Park Commission	7	7	\$230,900,000	29%	50%	43%
Reentry Council	24	23	\$0	43%	70%	70%
Rent Board Commission	10	9	\$8,543,912	44%	25%	33%
Residential Users Appeal Board	3	2	\$0	0%	0%	50%
Retirement System Board	7	7	\$95,000,000	43%	67%	29%
Sentencing Commission	13	13	\$0	31%	25%	67%
Small Business Commission	7	7	\$2,242,007	43%	67%	43%
SRO Task Force	12	12	\$0	42%	25%	55%
Sugary Drinks Distributor Tax Advisory Committee	16	15	\$0	67%	70%	80%
Sunshine Ordinance Task Force	11	11	\$0	27%	67%	36%
Sweatfree Procurement Advisory Group	11	7	\$0	43%	67%	43%
Treasure Island Development Authority	7	6	\$18,484,130	50%	N/A	N/A

Policy Body	Total Seats	Filled Seats	FY18-19 Budget	Women	Women of Color	People of Color
Treasure Island/Yerba Buena Island Citizens Advisory	17	13	\$0	54%	N/A	N/A
Board						
Urban Forestry Council	15	13	\$153,626	8%	0%	0%
Veterans Affairs Commission	17	11	\$0	36%	50%	55%
War Memorial Board of Trustees	11	11	\$18,185,686	55%	33%	18%
Workforce Community Advisory Committee	8	4	\$0	100%	100%	100%
Youth Commission	17	16	\$305,711	56%	78%	75%

Source: SF DOSW Data Collection & Analysis, 2019.

### Figure 26: San Francisco Population Estimates by Race/Ethnicity, 2017

Race/Ethnicity	Total	
	Estimate	Percent
San Francisco County California	864,263	-
White, Not Hispanic or Latino	353,000	38%
Asian	295,347	31%
Hispanic or Latinx	131,949	14%
Some other Race	64,800	7%
Black or African American	45,654	5%
Two or More Races	43,664	5%
Native Hawaiian and Pacific Islander	3,226	0.3%
Native American and Alaska Native	3,306	0.4%

Source: 2017 American Community Survey 5-Year Estimates.

#### Figure 27: San Francisco Population Estimates by Race/Ethnicity and Gender, 2017

Race/Ethnicity	Total		Female		Male	
	Estimate	Percent	Estimate	Percent	Estimate	Percent
San Francisco County California	864,263	-	423,630	49%	440,633	51%
White, Not Hispanic or Latino	353,000	38%	161,381	17%	191,619	20%
Asian	295,347	31%	158,762	17%	136,585	15%
Hispanic or Latinx	131,949	14%	62,646	7%	69 <i>,</i> 303	7%
Some Other Race	64,800	7%	30,174	3%	34,626	4%
Black or African American	45,654	5%	22,311	2.4%	23,343	2.5%
Two or More Races	43,664	5%	21,110	2.2%	22,554	2.4%
Native Hawaiian and Pacific Islander	3,226	0.3%	1,576	0.2%	1,650	0.2%
Native American and Alaska Native	3,306	0.4%	1,589	0.2%	1,717	0.2%

Source: 2017 American Community Survey 5-Year Estimates.

City and County of San Francisco Department on the Status of Women 25 Van Ness Avenue, Suite 240 San Francisco, California 94102 sfgov.org/dosw dosw@sfgov.org 415.252.2570 Member, Board of Supervisors District 3



City and County of San Francisco

### AARON PESKIN 佩斯金 市參事

DATE:June 23, 2022TO:Angela Calvillo<br/>Clerk of the Board of SupervisorsFROM:Supervisor Aaron Peskin<br/>Chairperson, Rules Committee

RE: Rules Committee COMMITTEE REPORT

Pursuant to Board Rule 4.20, as Chair of the Rules Committee, I have deemed the following matter is of an urgent nature and request it be considered by the full Board on Tuesday, June 28, 2022, as a Committee Report:

220664	[Presidential Appointment, Board of Appeals - Alex Lemberg] Motion approving/rejecting the President of the Board of Supervisors Shamann Walton's nomination for the appointment of Alex Lemberg to the Board of Appeals, for a four-year term ending July 1, 2024. (Clerk of the Board)
220530	[Mayoral Appointment, Public Works Commission - Paul Woolford] Motion approving/rejecting the Mayor's nomination for the appointment of Paul Woolford to the Public Works Commission, for a term ending July 2, 2026. (Clerk of the Board)
220540	[Business and Tax Regulations Code - Disclosure of Vacancy Tax Information] Ordinance amending the Business and Tax Regulations Code to permit the Tax Collector to make public certain information regarding the Vacancy Tax.

These matters will be heard in the Rescheduled Rules Committee on Monday, June 27, 2022, at 10:30am.