File No. <u>23</u> 6	0173	Committee Item Board Item No.		
COMMITTEE/BOARD OF SUPERVISORS  AGENDA PACKET CONTENTS LIST				
Committee: Board of Super	Budget and Finance Com		e March 1, 20 e March 7, 20	
Re Or Le Bu Yo Int De Gra Gra Gra Aw Ap	otion esolution dinance egislative Digest udget and Legislative A outh Commission Report epartment/Agency Cove OU rant Information Form rant Budget ubcontract Budget ontract/Agreement orm 126 – Ethics Commiser ward Letter oplication ublic Correspondence	orter Letter and/or F	Report	
OTHER (Use back side if additional space is needed)				
$\bowtie$ $\bowtie$ $\bowtie$	raft Loan Agreement			

# AMENDED IN COMMITTEE 3/1/2023 RESOLUTION NO.

FILE NO. 230173

1	[Loan Documents - 629 Post Street - Small Sites Program, Academy of Art University Settlement Fund - Not to Exceed \$30,385,225]
2	
3	Resolution approving and authorizing the Director of the Mayor's Office of Housing and
4	Community Development to execute documents relating to a loan for the acquisition
5	and rehabilitation of 629 Post Street, pursuant to the Small Sites Program, utilizing the
6	Academy of Art University Settlement Fund for a total loan amount not to exceed
7	\$30,385,225; confirming the Planning Department's determination under the California
8	Environmental Quality Act; and finding that the Project loan is consistent with the
9	General Plan, and the eight priority policies of Planning Code, Section 101.1.
10	
11	WHEREAS, San Francisco ranked as the eighth most expensive city in the world to live
12	in 2022, according to the Economist Intelligence Unit's Worldwide Cost of Living Index; and
13	WHEREAS, High housing costs across the Bay Area have caused displacement, the
14	loss of cultural and ethnic diversity in some communities, transportation pressures, and
15	overall social and economic hardship; and
16	WHEREAS, It is estimated that there were 4,397 unsheltered individuals living in San
17	Francisco in 2022, and over one third of these individuals were long-term San Francisco
18	residents, having lived in the City for 10 or more years, according to the San Francisco
19	Department of Homelessness and Supportive Housing ("HSH"); and
20	WHEREAS, Nearly one in 10 unsheltered individuals living in San Francisco in 2022
21	were veterans, and veterans experiencing homelessness in San Francisco cited job loss and
22	eviction as the top two reasons for homelessness in 2022, according to HSH; and
23	WHEREAS, Swords to Plowshares Veterans Rights Organization ("Swords to
24	Plowshares") has been working to end veteran homelessness for nearly 50 years and
25	

1	currently operates veteran programming providing housing for 39 veterans in a leased
2	building on Eddy Street in San Francisco; and
3	WHEREAS, Swords to Plowshares seeks to acquire and rehabilitate 629 Post Street
4	(the "Project") to create 62 units of permanently affordable housing in order to permanently
5	relocate Swords to Plowshare's programming from the Eddy Street location, add additional
6	units to serve formerly homeless veterans, and prevent the displacement of formerly
7	homeless veterans in San Francisco; and
8	WHEREAS, The City and County of San Francisco, through the Mayor's Office of
9	Housing and Community Development ("MOHCD"), is a leader in the creation and
10	preservation of affordable housing, offering a variety of loan and grant programs to
11	individuals, community-based organizations, and housing developers to create and maintain
12	affordable housing and provide essential community and supportive services; and
13	WHEREAS, The funding for these loans and grants comes from a variety of sources,
14	all of which are restricted to affordable housing and are subject to various housing program
15	restrictions; and
16	WHEREAS, Among its programs, MOHCD administers the Small Sites Program (or
17	"SSP") for the purpose of preserving and stabilizing San Francisco's existing rental housing
18	stock of buildings, and converting properties to permanently affordable housing;
19	WHEREAS, The Citywide Affordable Housing Loan Committee approved revised SSP
20	Guidelines on September 9, 2022, which consider sites with over 40 residential units, subject
21	to achievement of minimum scoring criteria per the SSP Scoring Rubric;

WHEREAS, MOHCD administers the Academy of Art University Settlement Fund

("AAU Fund") with a first priority for uses related to the creation or preservation of single room

occupancy ("SRO") units; and

22

23

24

1	WHEREAS, MOHCD desires to loan an amount not to exceed \$30,385,225 from the
2	AAU Fund and pursuant to the SSP Program, to Swords to Plowshares in order to provide
3	Swords to Plowshares a two-year acquisition and rehabilitation loan for the Project, which will
4	permanently provide 62 SRO units of affordable housing for veterans; and
5	WHEREAS, The two-year acquisition and rehabilitation loan will not bear interest in
6	order for the Project to undergo significant seismic, structural, and building system upgrades
7	during the loan term. The Project is projected to be stabilized by the end of the two-year
8	acquisition and rehabilitation loan, and MOHCD plans to convert the loan to a permanent loan
9	that incorporates debt service at that time; and
10	WHEREAS, The form of loan documents (the "Loan Documents") evidencing and
11	securing the SSP Program loan for the Project are on file with the Clerk of the Board in File
12	No. 230173, and include: a Declaration of Restrictions restricting the Project to affordable
13	housing; a Loan Agreement; a Promissory Note; and a Deed of Trust; and
14	WHEREAS, A Declaration of Restrictions will restrict the Project as affordable housing
15	to low- and moderate-income households with annual maximum rent and income established
16	by MOHCD as long as all or any portion of the building remains on the property, but in no
17	event less than 99 years; and
18	WHEREAS, The Declaration of Restrictions for the Project will not be subordinated to
19	any third party financing instrument; and
20	WHEREAS, On November 4, 2022, the Citywide Affordable Housing Loan Committee,
21	consisting of representatives of MOHCD, the Department of Homelessness and Supportive
22	Housing, and the Office of Community Investment and Infrastructure, recommended approval
23	to the Mayor of a two-year acquisition and rehabilitation loan for the Project in an amount not

to exceed \$30,385,225; and

24

1	WHEREAS, The Planning Department, by letter dated December 23, 2022, determined
2	that the proposed Project is categorically exempt under the California Environmental Quality
3	Act ("CEQA", Pub. Resources Code, Section 21000 et seq.) pursuant to CEQA Guidelines,
4	Section 15301, and Chapter 31 of the City's Administrative Code, and is consistent, on
5	balance, with the General Plan, and the eight priority policies of Planning Code,
6	Section 101.1, which letter is on file with the Clerk of the Board of Supervisors in File
7	No. 230173, and incorporated herein by this reference; now, therefore, be it
8	RESOLVED, This Board affirms the Planning Department's determination under CEQA
9	and finds that the proposed Project loan is consistent, on balance, with the General Plan, and
0	the eight priority policies of Planning Code, Section 101.1, for the reasons set forth in the
1	Director of Planning's letter; and, be it
2	FURTHER RESOLVED, That the Board of Supervisors hereby approves the Loan
3	Documents, and authorizes the Mayor and the Director of MOHCD or the Director's designee
4	to negotiate and enter into agreements based upon and substantially in the form of the Loan

Documents, and authorizes the Mayor and the Director of MOHCD or the Director's designee to negotiate and enter into agreements based upon and substantially in the form of the Loan Documents for the Project (including, without limitation, modifications of the Loan Documents, and preparation and attachment of, or changes to, any of all of the exhibits and ancillary agreements) and any other documents or instruments necessary in connection therewith, that the Director determines, in consultation with the City Attorney, are in the best interest of the City, do not materially increase the obligations or liabilities for the City or materially diminish the benefits of the City, or are necessary or advisable to effectuate the purposes and intent of this Resolution and are in compliance with all applicable laws, including the City Charter; and, be it

FURTHER RESOLVED, That the Board of Supervisors hereby authorizes and delegates to the Director of MOHCD and/or the Director of Property, and their designees, the authority to undertake any actions necessary to protect the City's financial security in the

1	Project and enforce the affordable housing restrictions, which may include, without limitation,
2	acquisition of a Project site upon foreclosure and sale at a trustee sale, acceptance of a deed
3	in lieu of foreclosure, or curing the default under a senior loan; and, be it
4	FURTHER RESOLVED, That all actions authorized and directed by this Resolution and
5	heretofore taken are hereby ratified, approved and confirmed by this Board of Supervisors;
6	and be it
7	FURTHER RESOLVED, That within thirty (30) days of the Loan Documents being fully
8	executed by all parties, MOHCD shall provide the Loan Agreement to the Clerk of the Board
9	for inclusion into the official file; and be it
10	FURTHER RESOLVED, That it is the City's intent to record a City Option to Purchase
11	in a future loan agreement.
12	
13	
14	
15	
16	
17	
18	
19	
20	
21	
22	
23	
24	
25	

1	RECOMMENDED:
2	/s/
3	Eric D. Shaw
4	Director, Mayor's Office of Housing and Community Development
5	
6	
7	
8	
9	
10	
11	
12	
13	
14	
15	
16	
17	
18	
19	
20	
21	
22	
23	
24	

Item 8	Department:
File 23-0173	Mayor's Office of Housing and Community Development

#### **EXECUTIVE SUMMARY**

### **Legislative Objectives**

• The proposed resolution approves a loan between the City (MOHCD) and Swords to Plowshares or "629 Post, LLC" (the project sponsor) not to exceed \$30,385,225 for the acquisition and rehabilitation of 629 Post Street, pursuant to the Small Sites Program (SSP).

#### **Key Points**

- 629 Post Street is a six-story, 65-unit mixed-use building located between Taylor and Shannon Street in the Downtown/Civic Center neighborhood. It consists of 62 SRO units and three commercial units—one of which will be renovated into an ADA accessible entrance.
- The Small Sites Program targets funding to buildings with five to 40 units, but projects over 40 units may receive funding if they meet scoring criteria (70 out of 100 total points). This project scored 84 points.
- The building will be operated as affordable housing for unhoused and formerly unhoused veterans through Safe Haven housing; Continuum of Care permanent supportive housing; and federal Department of Housing and Urban Development - Veteran's Administration Support Housing (HUD-VASH) project-based vouchers.

### **Fiscal Impact**

- The \$30,385,225 loan will fund the acquisition of the site as well as seismic, structural, and building system upgrades for two years at zero percent interest; after which the loan will be fully repaid with permanent financing, including MOHCD gap financing estimated at \$18.5 million. The Academy of Art University Settlement Fund is the source of funding for the proposed loan.
- According to the Affordable Housing Loan Committee Evaluation report, the MOHCD subsidy per unit is \$489,650, which exceeds the Small Sites Program Guidelines of \$300,000 per unit. However, projects that exceed the maximum subsidy may be eligible for funding subject to meeting minimum scoring criteria or approval from the Director of MOHCD.

#### **Policy Considerations**

- MOHCD intends to record a City Option to Purchase 629 Post Street at permanent conversion, but the proposed loan agreement does not currently include such a provision.
- High interest rates are impacting SSP projects. The Housing Accelerator Fund typically funds bridge financing, but due to high interest rates the City is directly funding this loan. For permanent financing, MOHCD initially anticipated using the third tranche of PASS debt, but due to high interest rates MOHCD is reviewing options to lend hard debt more effectively.

#### Recommendations

• Amend the proposed resolution to state that it is the City's intent to record a City Option to Purchase in a future loan agreement and approve the proposed resolution, as amended.

#### **MANDATE STATEMENT**

City Charter Section 9.118(b) states that any contract entered into by a department, board or commission that (1) has a term of more than ten years, (2) requires expenditures of \$10 million or more, or (3) requires a modification of more than \$500,000 is subject to Board of Supervisors approval.

#### **BACKGROUND**

#### **Small Sites Program**

The Small Sites Program (SSP), administered by the Mayor's Office of Housing and Community Development (MOHCD), was created in 2014 to provide loans for acquiring and rehabilitating multi-family rental buildings of five to 25 units. The Program has issued two Notices of Funding Availability (NOFA), one in 2014 and an updated one in 2019. MOHCD issued updated guidelines in September 2022. The new guidelines prioritize sites that have between five and 40 units. The guidelines allow for sites that have more than 40 units or less than five units subject to the sites achieving a minimum score based on set criteria. The program aims to achieve an average of 80 percent Area Median Income (AMI) rents over time as a building experiences tenant turnover; however, MOHCD may make exceptions to the AMI requirement, and Single Room Occupancy (SRO) units are not subject to the 80 percent AMI rent average.

#### **Swords to Plowshares**

Swords to Plowshares: Veterans Rights Organization ("Swords to Plowshares" or "629 Post, LLC") is a nonprofit organization that works to end veteran homelessness in the Bay Area and is the sponsor of the 629 Post Street project. Swords to Plowshares operates permanent housing programs, including the Fairfax Hotel, which provides 19 transitional SRO units that are funded by the Veterans Administration and 20 permanent SRO units that are funded through the Continuum of Care program, providing permanent supportive housing for veterans experiencing homelessness.

Swords to Plowshares began looking for an alternative site to the Fairfax Hotel in 2021 because of construction taking place around the site and conditions in the neighborhood. Swords to Plowshares identified 629 Post Street as an alternative site to Fairfax.

#### **629 Post Street Project**

629 Post Street is a six-story, 65-unit mixed-use building located between Taylor Street and Shannon Street in the Downtown/Civic Center neighborhood. It was built in 1925 and consists of 62 SRO units with private bathrooms and three commercial units. There are 20 units that have the potential to be converted into studio units. As part of the rehabilitation, Swords to Plowshares plans to convert all 20 to studio units by adding kitchenettes to allow for the possibility of adding a total of 20 project-based U.S. Department of Housing and Urban Development-Veterans Administration Supportive Housing (HUD-VASH) vouchers to the project, though they are anticipating an initial allocation of 16 HUD-VASH vouchers.

In total the project will have 18,056 residential square feet and 897 commercial square feet. One of the three commercial spaces will be converted into an ADA-accessible entrance; the Veterans Administration will rent another one of the commercial units for case management and support of HUD-VASH units; and, the third commercial unit is currently occupied by a laundromat that will continue to rent the space. There are two non-residential units on the mezzanine level that will be converted into additional office space. There is also an elevator and a front desk.

The project will primarily serve unhoused and formerly unhoused veterans. The building will be renovated to operate four different types of affordable housing:

- (1) Safe Haven, which is transitional low-barrier housing. These are the 19 units that will relocate from Fairfax. The project also anticipates applying for at least two additional Safe Haven units in their upcoming application for funding in Spring 2023. If successful, this would result in 21 units funded through the Veterans Administration under the Safe Haven program.
- (2) Continuum of Care Permanent Supportive Housing: These are the 20 units that will relocate form Fairfax. The Continuum of Care program is an annual contract renewed through the Department of Homelessness and Supportive Housing, which receives funding from HUD.
- (3) HUD-VASH: The project anticipates initially applying for 16 new project-based vouchers for HUD-VASH units, which will support veterans. Swords to Plowshares has a soft commitment from the Veterans Administration regarding these units but they have not been secured. With the conversion of 20 units to studios, Swords to Plowshares can allocate up to 20 HUD-VASH units at the project.
- (4) Existing Tenant Housing: There are currently five tenants at 629 Post that will remain there. The rents for these tenants range from \$641/month to \$2,023/month.

Funding for the anticipated unit configuration is contingent on Swords to Plowshares receiving additional HUD and VA funding for the Safe Haven beds and the HUD-VASH project-based vouchers. If they are unsuccessful in receiving additional subsidies for the project, MOHCD's Affordable Housing Loan Committee Evaluation report states that Swords to Plowshares will move existing subsidies from their portfolio to the project.

#### **Project Selection**

Funding guidelines for the Small Sites Program allows for buildings of over 40 units so long as the project meets minimum scoring criteria. According to MOHCD, the project needed to score at least 70 out of 100 points in order to receive funding. The project received 84 out of 100 points, receiving 35 out of 35 points for Housing Affordability; 35 out of 35 points for Community Stabilization; and (3) 14 out of 30 points for Geographic Equity. Because the scoring process is relatively new, MOHCD reports that they conducted project scoring with Swords to Plowshares and a project consultant, Falcone Development Services, LLC. Going forward, MOHCD plans for

projects to self-score and then MOHCD staff will review and approve the score to ensure it's accurate.<sup>1</sup>

#### **DETAILS OF PROPOSED LEGISLATION**

The proposed resolution (1) approves and authorizes the Director of the Mayor's Office of Housing and Community Development to execute documents for a loan amount not to exceed \$30,385,225 for the acquisition and rehabilitation of 629 Post Street, pursuant to the Small Sites Program; (2) confirms the Planning Department's determination under the California Environmental Quality Act; and, (3) finds the project loan is consistent with the General Plan and the eight priority policies of the Planning Code, Section 101.1.

The documents approved as part of the resolution include the (1) Loan Agreement between the City and 629 Post, LLC (the borrower, Swords to Plowshares); (2) Secured Promissory Note; (3) Deed of Trust; and (4) Declaration of Restrictions.

#### **Acquisition and Rehabilitation Loan**

The proposed \$30,385,225 loan will be used pursuant to the Small Sites Program to fund Swords to Plowshares' acquisition and rehabilitation of 629 Post. This will be two-year, zero interest loan that will fund the acquisition of the site as well as seismic, structural, and building system upgrades. At the end of the two years, 629 Post LLC must fully repay the loan amount of \$30,385,225. MOHCD anticipates the loan will be repaid with permanent financing sources, including a long-term Small Sites Program loan as well as hard debt and a deferred developer fee. The Citywide Affordable Housing Loan Committee reviewed and recommended approval of funding for the project on November 8, 2022.

#### **Planning Commission Review and CEQA Determination**

The Planning Commission found the project is in conformity with the General Plan and submitted their referral on December 23, 2022. The Planning Commission also determined that the project is categorically exempt under CEQA Guidelines Section 15301, which exempts certain projects on existing sites.

#### **Required Rents**

Exhibit 1 presents the required rents as outlined in the Declaration of Restrictions for the five tenants who will remain in the building along with the housing units reserved for veterans who are or were formerly unhoused.

<sup>&</sup>lt;sup>1</sup> An MOHCD Director, MOHCD Project Manager, a Swords to Plowshares Deputy Director, and Falcone Development Services Principal completed the scoring for the project.

**Exhibit 1: 629 Post Required Rents** 

Unit Type	Source of Funding	Rent Amount	Number of Units
SRO + Bath	<b>Existing Tenants</b>	\$641-\$2,203	5
SRO + Bath	Safe Haven	\$2,800	21
SRO + Bath (Studio Conversion)	HUD-VASH	\$2,658	16
SRO + Bath	Continuum of Care	\$1,586	20
		Total	62

Source: Declaration of Restrictions and Affordable Loan Committee Evaluation

Notes: The Safe Haven and Continuum of Care rent amounts are based on actual voucher and rental payments at the Faifax Hotel. HUD-VASH amounts are based on the 2022 fair market rent, as determined by HUD, and escalated for a 2024 lease up.

#### **Project Timeline and Permanent Conversion**

According to MOHCD, Swords to Plowshares signed a Purchase Sale Agreement on June 9, 2022 to acquire 629 Post for \$13.6 million. Swords to Plowshares anticipates closing on 629 Post Street no later than April 7, 2023. Construction is anticipated to begin by June 2023 and to be completed by December 2024, and marketing and lease up will be completed by February 2025. MOHCD will close out on the rehabilitation and acquisition loan in March 2025, and the project will convert to permanent financing.

At permanent conversion, 629 Post LLC will pay down the City's two-year acquisition and rehabilitation loan with hard debt, along with traditional SSP permanent gap financing, estimated at \$18.5 million, subject to Board of Supervisor's approval.

#### **Sponsor Performance**

According to the MOHCD loan evaluation, this is Swords to Plowshares first solo acquisition, but they have previously partnered with Chinatown Community Development Center (CCDC) on the rehabilitation of Veteran Commons (150 Otis Street). They also have two new construction projects with CCDC — Maceo May Apartments and Edwin M. Lee Apartments. According to MOHCD, Swords to Plowshares has no outstanding performance issues.

#### **FISCAL IMPACT**

The City will provide \$30,385,225 to Swords to Plowshares (629 Post, LLC) for the acquisition and rehabilitation of 629 Post Street to serve as housing for 57 formerly unhoused veterans as well as for five tenants who will maintain their housing in the building. Exhibit 2 summarizes the sources and uses of funding for the two-year acquisition and rehabilitation of the project.

**Exhibit 1: Funding for Acquisition and Rehab of 629 Post** 

Sources	Amount
MOHCD	\$30,125,225
Swords to Plowshares Equity	60,000
SF Housing Accelerator Fund	200,000
Total Sources	\$30,385,225
Uses	Amount
Acquisition	\$14,022,000
Construction (Hard Costs)	12,056,735
Hard Cost Contingency (20%)	2,411,347
Soft Costs <sup>^</sup>	1,362,472
Soft Cost Contingency (10%)	136,247
Reserves	291,424
Developer Fee	105,000
Total Uses	\$30,385,225

<sup>^</sup>Soft Costs Include: Architecture & Design, Engineering & Environmental Studies, Financing Costs, Legal Costs, and Other Development Costs (appraisal, insurance, property taxes, etc.)

Source: Draft Loan Agreement

### **Funding Sources**

The proposed \$30,385,225 loan is funded through the Academy of Art University Settlement Fund (AAU Fund), which prioritizes using this funding for the creation or preservation of single room occupancy units.<sup>2</sup> Swords to Plowshares has put down \$60,000 for the initial deposit for the building, and the San Francisco Housing Accelerator Fund will provide \$200,000 to help fund the down payment upon acquisition of the building. Each of these sources of funding will be refunded by funds from the AAU settlement.

#### **Funding Uses**

#### Acquisition

Of the total loan amount, \$14,022,000 will be used for the acquisition of 629 Post Street; \$13,600,000 is the sale price for the building and an additional \$422,000 covers the legal closing costs and brokers fee, holding costs, and transfer tax. The appraisal provided for 629 Post (as-is market value with in-place rents) matches the sale price.

#### Rehabilitation

The hard construction costs for rehabilitation are \$10,438,731, with an additional \$1,618,003 for the general contractor overhead and profit, totaling \$12,056,735. Hard cost contingencies are

<sup>&</sup>lt;sup>2</sup> In January 2020, the Board of Supervisors approved a development agreement between the City and Stephens Institute, doing business as Academy of Art University, which included an "affordable housing payment" of \$37.6 million and a \$8.2 million payment to the City's Small Sites Fund (File 19-1125).

\$2,411,347 or 20 percent of total construction costs. This is higher than the 15 percent hard cost contingency standard for rehabilitation projects in MOHCD's Underwriting Guidelines. MOHCD reports this is because the contingency amount accounts for San Francisco's prevailing wage requirements. Rehabilitation costs were initially budgeted at \$3 million but upon completion of a physical needs assessment, there were additional seismic and structural needs and building system upgrades, including electrical upgrades. In addition, there will be updates to the HVAC system, plumbing improvements, roof repairs, new windows and doors, exterior masonry and dry rot repairs, interior drywall repairs, improvements to the utilities, fire and life safety repairs and upgrades, a basement buildout, conversion of 20 SROs to studios with kitchenettes, and ADA improvements.

#### **Permanent Conversion**

Swords to Plowshares will convert the Small Sites Program loan to permanent financing at the end of two years. Permanent financing of \$31,757,583 will repay the \$30,385,225 Small Sites Program loan and the balance (\$1,372,358) pays for financing and legal costs associated with permanent financing, funding reserves, and funding the developer fee.

Of the \$31,757,583 in permanent financing, MOHCD anticipates providing \$18,589,583 in permanent Small Sites Program funds, and \$13,168,000 from other MOCHD loan products, such as the Preservation and Seismic Safety program (PASS)<sup>3</sup> or another loan product, and from the deferred developer fee.

#### **City Subsidy**

According to the Affordable Housing Loan Committee Evaluation report, the MOHCD subsidy per unit is \$489,650.<sup>4,5</sup> The Small Sites Program Guidelines establish a maximum city subsidy (including acquisition, rehabilitation, and permanent financing) for an SRO with an in-unit bathroom of \$300,000 per unit. However, projects that exceed the maximum subsidy may be eligible for funding subject to meeting minimum scoring criteria or approval from the Director of MOHCD.

<sup>&</sup>lt;sup>3</sup> The Preservation and Seismic Safety (PASS) program was authorized by voters in 2016 and provides low-cost financing to fund the acquisition and preservation of affordable housing and seismic retrofits to existing buildings. The program is funded by \$260.7 million in general obligation bonds. Unlike other MOHCD permanent loans for affordable housing which are structured as soft debt and repaid through residual receipts, PASS program loans are structured as hard debt.

<sup>&</sup>lt;sup>4</sup> Permanent financing of \$31,757,583 includes \$18,589,583 in permanent Small Sites Program funding and \$12,748,000 in other MOHCD loans, totaling \$31,337,583, equivalent to \$489,650 for 64 units (62 residential and 2 commercial units). The balance of \$420,000 is provided by deferred developer fees.

<sup>&</sup>lt;sup>5</sup>MOHCD's SSP Guidelines state that income generating commercial units may be used for to determine the project's unit count. According to the Affordable Housing Loan Evaluation, one commercial unit is a laundromat that will rent the space for the foreseeable future (\$3,000/month) and the other will be rented by the VA to provide services (\$1/month or a negotiated rate).

#### **POLICY CONSIDERATION**

#### **Option to Purchase**

The loan agreement does not currently include a provision that provides the City the option to purchase 629 Post Street at a future date. MOHCD reports that MOHCD intends to record a City Option to Purchase at permanent conversion when the City provides gap financing for the project. The Budget and Legislative Analyst recommends amending the proposed resolution to state that this is the City's intent.

## Housing Accelerator Fund and PASS Programs Diminished by Rising Interest Rates

Most Small Sites Program projects obtain their acquisition and rehabilitation financing through private bridge loans from the San Francisco Housing Accelerator Fund to achieve time and costs savings. These bridge loans are then refinanced using permanent financing sources, including SSP Loans, as well as PASS loans for some projects. As discussed below, both the Housing Accelerator Fund and PASS programs have been impacted by rising interest rates, which may have implications for future Small Sites Projects.

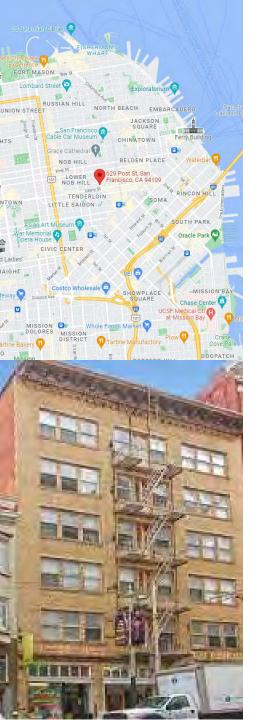
According to MOHCD, obtaining a bridge loan from the Housing Accelerator Fund for the proposed project would have resulted in interest costs of more than \$2.5 million, making the project financially infeasible. Due to the high interest costs, Swords to Plowshares requested that the City directly fund the acquisition and rehabilitation of the project.

MOHCD initially anticipated using PASS debt<sup>6</sup> for permanent financing of this project. However, the MOHCD Loan Evaluation notes that due to changes in the interest rate environment PASS debt may have too high of an interest rate (currently estimated to be around 6 percent for the third tranche) to be competitive for hard debt for MOHCD projects. MOHCD staff said that the Preservation Team will continue to review options and determine the most effective way to lend hard debt to new projects, likely either by: (a) by combining PASS debt with additional debt financing that has a lower interest rate; or (b) introducing a standalone product. The MOHCD permanent conversion proforma currently assumes a hard debt interest rate of 2.7 percent based on preliminary guidance from MOHCD staff on a new loan product.

#### **RECOMMENDATIONS**

- 1. Amend the proposed resolution to state that it is the City's intent to record a City Option to Purchase in a future loan agreement.
- 2. Approve the proposed resolution, as amended.

<sup>&</sup>lt;sup>6</sup> A new PASS loan would be funded by a new bond issuance. The Board of Supervisors has previously approved two sales of general obligation bonds to fund the PASS program: (1) \$260.7 million in February 2019 (File 18-1218) and (2) \$102.6 million in October 2020 (File 20-1093). The balance of unissued PASS Program bond authorization of \$85.7 million would be subject to future Board of Supervisors approval.



# **629 POST STREET**

Sponsor: Swords to Plowshares

# Project Description:

- Located in District 3, between Taylor and Shannon Streets
- Six-story, 65-unit building with 62 single room occupancy (SRO) units with in-unit bathrooms and three (3) commercial spaces
- Project will house homeless and formerly homeless veterans, utilizing HUD-VASH,
   Continuum of Care, and Safe Haven subsidies
- Rehabilitation scope includes structural seismic upgrades, electrical and plumbing upgrades, basement remodel, and the conversion of 20 SRO units to studios

# Financing and Schedule:

- Proposed resolution is for the approval of a two-year acquisition and rehabilitation loan of up to \$30,385,225
- Acquisition and rehabilitation loan total development cost: up to \$30,385,225 (\$474,769/unit)
- Loan will be repaid at the end of the two-year loan term, with a projected \$12.7M in senior debt and \$18.6M in SSP gap financing
- Rehabilitation projected to commence by 8/15/2023 and to be completed by 11/15/2024

# LOAN AGREEMENT (CITY AND COUNTY OF SAN FRANCISCO SMALL SITES PROGRAM)

By and Between

# THE CITY AND COUNTY OF SAN FRANCISCO,

a municipal corporation, represented by the Mayor, acting by and through the Mayor's Office of Housing and Community Development,

and

**629 POST, LLC**, a California limited liability company,

for

**629 Post Street** 

**SSP Loan: \$30,385,225** AAU: \$ 30,385,225

Dated as of [\_\_\_\_\_\_], 2023

# TABLE OF CONTENTS

		<u>Page</u>
ARTICLE 1	DEFINITIONS	2
1.1	Defined Terms	2
1.2	Interpretation	9
1.3	Websites for Statutory References	10
1.4	Contracting Manual	10
ARTICLE 2	FUNDING	11
2.1	Funding Amount	11
2.2	Use of Funds	11
2.3	Accounts; Interest	11
2.4	Records	11
2.5	Conditions to Additional Financing	11
ARTICLE 3	TERMS	11
3.1	Maturity Date	11
3.2	Compliance Term; Declaration of Restrictions	11
3.3	Interest	12
3.4	Default Interest Rate	12
3.5	Repayment of Principal and Interest	12
3.6	Changes In Funding Streams	12
3.7	Additional Borrower Covenants	12
3.8	Additional City Approvals	12
3.9	Nonrecourse Loan	13
ARTICLE 4	CLOSING; DISBURSEMENTS	13
4.1	Generally	13
4.2	Closing	13
4.3	Conditions Precedent to Closing	13
4.4	Disbursement of Funds	14
4.5	Disbursements	15
4.6	Loan In Balance	16
4.7	Retention	16

4.8	Limitations on Approved Expenditures	17
ARTICLE 5	DEMOLITION, REHABILITATION OR CONSTRUCTION	17
5.1	Selection Requirements	17
5.2	Plans and Specifications	17
5.3	Change Orders	17
5.4	Insurance, Bonds and Security	18
5.5	Notice to Proceed	18
5.6	Commencement and Completion of Project	18
5.7	Rehabilitation/Construction Standards	18
5.8	Construction Incentive Fee; Excess Proceeds	18
ARTICLE 6	MARKETING	18
6.1	Marketing and Tenant Selection Plan	18
6.2	Affirmative Marketing and Tenent Selection Plan Requirements	19
6.3	Marketing and Tenant Selection Plan; Tenant Screening Criteria Requirements	20
6.4	Marketing Records	20
6.5	Waiting List	20
ARTICLE 7	AFFORDABILITY AND OTHER LEASING RESTRICTIONS	20
7.1	Term of Leasing Restrictions	20
7.2	Borrower's Covenant	20
7.3	Rent Restrictions	21
7.4	Certification	23
7.5	Form of Lease	23
7.6	Nondiscrimination	23
7.7	Security Deposits	23
7.8	Commercial Space	24
ARTICLE 8	MAINTENANCE AND MANAGEMENT OF THE PROJECT	24
8.1	Borrower's Responsibilities	24
8.2	Contracting With Management Agent	24
8.3	Borrower Management	24
ARTICLE 9	GOVERNMENTAL REQUIREMENTS	25
9.1	Borrower Compliance	25
ARTICLE 10	PROJECT MONITORING, REPORTS, BOOKS AND RECORDS	25
10.1	Generally	25

10.2	Monthly Reporting	25
10.3	Annual Reporting	26
10.4	Capital Needs Assessment	26
10.5	Project Completion Report	26
10.6	Response to Inquiries	26
10.7	Delivery of Records	27
10.8	Access to the Project and Other Project Books and Records	27
10.9	Records Retention	27
ARTICLE 11	USE OF INCOME FROM OPERATIONS	27
11.1	Project Operating Account	27
ARTICLE 12	REQUIRED RESERVES	28
12.1	Reserved	28
12.2	Operating Reserve Account	28
ARTICLE 13	DISTRIBUTIONS	28
13.1	Definition	28
13.2	Conditions to Distributions	28
13.3	Prohibited Distributions	28
13.4	Reserved	28
ARTICLE 14	SYNDICATION PROCEEDS	28
14.1	Distribution and Use	28
ARTICLE 15	DEVELOPER FEES	28
15.1	Amount	29
ARTICLE 16	TRANSFERS	29
16.1	Permitted Transfers/Consent	29
ARTICLE 17	INSURANCE AND BONDS	29
17.1	Borrower's Insurance	29
ARTICLE 18	GOVERNMENTAL APPROVALS	29
18.1	Compliance	29
ARTICLE 19	DEFAULT	29
19.1	Event of Default	29
19.2	Remedies	31
19.3	Force Majeure	32
ARTICLE 20	REPRESENTATIONS AND WARRANTIES	33

20.1	Borrower Representations and Warranties	33
ARTICLE 21	NOTICES	33
21.1	Written Notice	33
21.2	Required Notices	34
ARTICLE 22	HAZARDOUS SUBSTANCES	34
22.1	Borrower's Representations	34
22.2	Covenant	34
ARTICLE 23	INDEMNITY	35
23.1	Borrower's Obligations	35
23.2	No Limitation	36
ARTICLE 24	GENERAL PROVISIONS	36
24.1	Subordination	36
24.2	No Third Party Beneficiaries	36
24.3	No Claims by Third Parties	36
24.4	Entire Agreement	36
24.5	City Obligations	36
24.6	Borrower Solely Responsible	36
24.7	No Inconsistent Agreements	37
24.8	Inconsistencies in City Documents	37
24.9	Governing Law	37
24.10	Joint and Several Liability	37
24.11	Successors	37
24.12	Attorneys' Fees	37
24.13	Severability	37
24.14	Time	38
24.15	Further Assurances	38
24.16	Binding Covenants	38
24.17	Consent	38
24.18	Counterparts	38
24.19	Borrower's Personnel	38
24.20	Borrower's Board of Directors	38
24.21	Exhibits	38

\* \* \* \* \* \*

# **EXHIBITS**

- A Schedules of Income and Rent Restrictions
   B-1 Table of Sources and Uses of Funds
   B-2 Annual Operating Budget
   B-3 20-Year Cash Flow Proforma
   C Form of Tenant Income Certification
- D Reserved
- E Governmental Requirements
- F Lobbying/Debarment Certification Form
- G Form of Annual Monitoring Report
- H Tenant Selection Plan Policy
- I MOHCD Tenant Screening Criteria Policy
- J Reserved K Reserved
- L Insurance Requirements
- M MOHCD Residual Receipts Policy

#### LOAN AGREEMENT

(City and County of San Francisco SSP Program) 629 Post Street

THIS LOAN AGREEMENT ("Agreement") is entered into as of [	_], by and
between the CITY AND COUNTY OF SAN FRANCISCO, a municipal corporation	ı (the
"City"), represented by the Mayor, acting by and through the Mayor's Office of Housi	ng and
Community Development ("MOHCD"), and 629 POST, LLC, a California limited lia	bility
company ("Borrower").	

#### **RECITALS**

- A. On July 18, 2014, the Citywide Affordable Housing Loan Committee authorized the Small Sites Acquisition and Rehabilitation Loan Program ("Small Sites Program") for the purpose of preserving and stabilizing San Francisco's existing rental housing stock of buildings that are five to forty units, or more subject to MOHCD approval, and occupied by low- to moderate-income tenants who are vulnerable to displacement due to market-driven increases in evictions. On September 9, 2022, the Citywide Affordable Housing Loan Committee approved updated Guidelines for the Small Sites Program. Through the Small Sites Program, MOHCD is authorized to provide loans to individual entities for acquisition and rehabilitation of specific existing residential buildings.
- B. On January 14, 2020, the Board of Supervisors approved Ordinance No. 5-20 ("the Ordinance"), approving a development agreement between the City and County of San Francisco and the Stephens Institute, dba Academy of Art University ("AAU"), and its affiliate entities, which provides for various public benefits, including an "affordable housing payment" of \$37,600,000 and a payment of approximately \$8,200,000 to the City's Small Sites Fund (collectively, the "AAU Funds"). AAU Funds have a first priority of uses related to the creation or preservation of single room occupancy ("SRO") units in supervisorial districts 2, 3, and 6, where the City alleged that AAU had unlawfully converted SRO buildings to student housing. The AAU Funds are referred to in this Agreement as the "Funds."
- C. Borrower will acquire a fee interest in certain real property located at 629 Post Street, San Francisco, California (the "Site"), which is currently developed as a 65-unit mixed-use property, including 62 units of residential single room occupancy rental housing, and 3 units of commercial space consisting of 664 square feet (collectively, the "Commercial Space"). Borrower desires to use the Funds to acquire the Site and rehabilitate the building located on the Site, in order to continue to preserve the Site as residential housing affordable to low- to moderate-income households (the "Project").
- D. The City has reviewed Borrower's application for Funds and, in reliance on the accuracy of the statements in that application, has agreed to make a loan of Funds to Borrower (the "Loan") in the amount of <u>Thirty Million Three Hundred Eighty-Five Thousand Two</u>

<u>Hundred Twenty-Five and No/100 Dollars</u> (\$30,385,225.00) (the "Loan Amount" and the "Funding Amount") under this Agreement to fund certain costs related to the Project.

#### **AGREEMENT**

NOW, THEREFORE, in consideration of the mutual promises and covenants set forth in this Agreement, the parties agree as follows:

# ARTICLE 1 <u>DEFINITIONS</u>.

- 1.1 <u>Defined Terms</u>. As used in this Agreement, the following words and phrases have the following meanings:
- "Accounts" means all depository accounts, including reserve and trust accounts, required or authorized under this Agreement or otherwise by the City in writing. All Accounts must be maintained in accordance with **Section 2.3**.
  - "Agreement" means this Loan Agreement.
  - "Agreement Date" means the date first written above.
  - "Annual Monitoring Report" has the meaning set forth in **Section 10.3**.
- "Annual Operating Budget" means an annual operating budget for the Project attached hereto as **Exhibit B-2**, which may not be adjusted without the City's prior written approval.
  - "Approved Plans" has the meaning set for in Section 5.2.
- "Approved Programming" means programming that City has approved for use at the Project.
  - "Approved Specifications" has the meaning set forth in Section 5.2.
- "Authorizing Resolutions" means: (a) in the case of a corporation, a certified copy of resolutions adopted by its board of directors; (b) in the case of a partnership (whether general or limited), a certificate signed by all of its general partners; and (c) in the case of a limited liability company, a certified copy of resolutions adopted by its board of directors or members, satisfactory to the City and evidencing Borrower's authority to execute, deliver and perform the obligations under the City Documents to which Borrower is a party or by which it is bound.
- "Borrower" means 629 POST, LLC, a California limited liability company whose sole member and manager is Swords to Plowshares Veterans Rights Organization, a California nonprofit public benefit corporation ("Manager"), and its authorized successors and assigns.
- "Certificate of Preference" means the form establishing a priority right for tenant selection, as further described in the Operational Rules.

"Certificate of Preference Holder" means a person or household that has been issued a Certificate of Preference.

"CFR" means the Code of Federal Regulations.

"Charter Documents" means: (a) in the case of a corporation, its articles of incorporation and bylaws; (b) in the case of a partnership, its partnership agreement and any certificate or statement of partnership; and (c) in the case of a limited liability company, its operating agreement and any LLC certificate or statement. The Charter Documents must be delivered to the City in their original form and as amended from time to time and be accompanied by a certificate of good standing for Borrower issued by the California Secretary of State and, if Borrower is organized under the laws of a state other than California, a certificate of good standing issued by the Secretary of State of the state of organization, issued no more than ninety (90) days before the Agreement Date.

"City" means the City and County of San Francisco, a municipal corporation, represented by the Mayor, acting by and through MOHCD. Whenever this Agreement provides for a submission to the City or an approval or action by the City, this Agreement refers to submission to or approval or action by MOHCD unless otherwise indicated.

"City Documents" means this Agreement, the Note, the Deed of Trust, the Declaration of Restrictions and any other documents executed or, delivered in connection with this Agreement.

"CNA" means a 20-year capital needs assessment or analysis of replacement reserve requirements.

"Commercial Income" means all receipts received by Borrower from the operation of the Commercial Space, including rents, fees, deposits (other than security deposits), any accrued interest disbursed from any reserve account authorized under this Agreement for a purpose other than that for which the reserve account was established, reimbursements, and other charges paid to Borrower in connection with the Commercial Space.

"Commercial Space" has the meaning set forth in **Recital C** As used in this Agreement, the term excludes common area space in the Project to be used primarily for the benefit of the Qualified Tenants.

"Completion Date" has the meaning set forth in **Section 5.6**.

"Compliance Term" means the period commencing on the date the Deed of Trust and is recorded in the Recorder's Office of San Francisco County and remaining for the time during which the Project, or any modification of the Project, remains in existence, but in any event no less than ninety nine (99) years, even if the Loan is repaid or otherwise satisfied or the Deed of Trust is reconveyed before that date.

"Construction Contract" has the meaning set forth in Section 5.2.

"Contracting Manual" means the Contracting Implementation Manual (CIM) issued by MOHCD and dated July 2013, as the same may be amended from time to time.

"Declaration of Restrictions" means a recorded declaration of restrictions in form and substance acceptable to the City that requires Borrower and the Project to comply with the use restrictions in this Agreement for the Compliance Term, even if the Loan is repaid or otherwise satisfied, this Agreement terminates or the Deed of Trust is reconveyed.

"Deed of Trust" means the deed of trust executed by Borrower granting the City a lien on the Site and the Project to secure Borrower's performance under this Agreement, the Declaration of Restrictions, and the Note, in form and substance acceptable to the City.

"Department of Building Inspection" has the meaning set forth in Section 5.2.

"Developer Fees" has the meaning set forth in **Section 15.1**.

"Disbursement" means the disbursement of all or a portion of the Funding Amount by the City as described in **Article 4**.

"Displaced Tenant Preference Certificate Holder" means a person or household that has been issued a certificate under the Displaced Tenant Preference Program, as further described in the Operational Rules.

"Distributions" has the meaning set forth in **Section 13.1**.

"Environmental Activity" means any actual, proposed or threatened spill, leak, pumping, discharge, leaching, storage, existence, release, generation, abatement, removal, disposal, handling or transportation of any Hazardous Substance from, under, into or on the Site.

"Environmental Laws" means all present and future federal, state, local and administrative laws, ordinances, statutes, rules and regulations, orders, judgments, decrees, agreements, authorizations, consents, licenses, permits and other governmental restrictions and requirements relating to health and safety, industrial hygiene or the environment or to any Hazardous Substance or Environmental Activity, including the Comprehensive Environmental Response, Compensation, and Liability Act of 1980 (commonly known as the "Superfund" law) (42 U.S.C. §§ 9601 *et seq.*), the Resource Conservation and Recovery Act of 1976, as amended by the Solid Waste and Disposal Act of 1984 (42 U.S.C. §§ 6901 *et seq.*); the National Environmental Policy Act of 1969 ("NEPA") (24 CFR §§ 92 and 24 CFR §§ 58); the California Hazardous Substance Account Act (also known as the "California Superfund" law) (Cal. Health & Safety Code §§ 25300 *et seq.*); and the Safe Drinking Water and Toxic Enforcement Act of 1986 (commonly known as "Proposition 65") (Cal. Health & Safety Code §§ 25249.2 *et seq.*); and Sections 25117 and 25140 of the California Health & Safety Code.

"Escrow Agent" has the meaning set forth in **Section 4.2**.

"Event of Default" has the meaning set forth in **Section 19.1**.

"Excess Proceeds" has the meaning set forth in Section 5.8.

"Existing Tenant" means a household occupying the Project on the Agreement Date that has entered into a lease with Borrower in a form approved by City.

"Expenditure Request" means a written request by Borrower for a Disbursement from the Funding Amount, which must certify that the Project costs covered by the Expenditure Request have been paid or incurred by Borrower.

"Funding Amount" has the meaning set forth in **Recital D**.

"Funds" has the meaning set forth in Recital B.

"GAAP" means generally accepted accounting principles in effect on the date of this Agreement and at the time of any required performance.

"Governmental Agency" means: (a) any government or municipality or political subdivision of any government or municipality; (b) any assessment, improvement, community facility or other special taxing district; (c) any governmental or quasi-governmental agency, authority, board, bureau, commission, corporation, department, instrumentality or public body; or (d) any court, administrative tribunal, arbitrator, public utility or regulatory body.

"Hazardous Substance" means any material that, because of its quantity, concentration or physical or chemical characteristics, is deemed by any Governmental Agency to pose a present or potential hazard to human health or safety or to the environment. Hazardous Substance includes any material or substance listed, defined or otherwise identified as a "hazardous substance," "hazardous waste," "hazardous material," "pollutant," "contaminant," "pesticide" or is listed as a chemical known to cause cancer or reproductive toxicity or is otherwise identified as "hazardous" or "toxic" under any Environmental Law, as well as any asbestos, radioactive materials, polychlorinated biphenyls and any materials containing any of them, and petroleum, including crude oil or any fraction, and natural gas or natural gas liquids. Materials of a type and quantity normally used in the rehabilitation, construction, operation or maintenance of developments similar to the Project will not be deemed "Hazardous Substances" for the purposes of this Agreement if used in compliance with applicable Environmental Laws.

"HUD" means the United States Department of Housing and Urban Development acting by and through the Secretary of Housing and Urban Development and any authorized agents.

"in balance" means that the sum of undisbursed Funds and any other sources of funds that Borrower has closed or for which Borrower has firm commitments will be sufficient to complete rehabilitation of the Project, as determined by the City in its sole discretion. "Income Restrictions" means the maximum household income limits for Qualified Tenants, as described in **Section 7**.

"Indemnify" means, whenever any provision of this Agreement requires a person or entity (the "Indemnitor") to Indemnify any other entity or person (the "Indemnitee"), that the Indemnitor will be obligated to defend, indemnify and protect and hold harmless the Indemnitee, its officers, employees, agents, constituent partners, and members of its boards and commissions from and against any and all Losses arising directly or indirectly, in whole or in part, out of the act, omission, event, occurrence or condition with respect to which the Indemnitor is required to Indemnify an Indemnitee, whether the act, omission, event, occurrence or condition is caused by the Indemnitor or its agents, employees or contractors, or by any third party or any natural cause, foreseen or unforeseen; *provided that* no Indemnitor will be obligated to Indemnify any Indemnitee against any Loss arising or resulting from the gross negligence or intentional wrongful acts or omissions of the Indemnitee or its agents, employees or contractors. If a Loss is attributable partially to the grossly negligent or intentionally wrongful acts or omissions of the Indemnitee for that part of the Loss not attributable to its own grossly negligent or intentionally wrongful acts or omissions or those of its agents, employees or contractors.

"Indemnitee" has the specific meaning set forth in **Section 23.1** and the general meaning set forth in the definition of "Indemnify."

"Indemnitor" has the meaning set forth in the definition of "Indemnify."

"Laws" means all statutes, laws, ordinances, regulations, orders, writs, judgments, injunctions, decrees or awards of the United States or any state, county, municipality or Governmental Agency.

"Loan" has the meaning set forth in **Recital D**.

"Loss" or "Losses" includes any loss, liability, damage, cost, expense or charge and reasonable attorneys' fees and costs, including those incurred in a proceeding in court or by mediation or arbitration, on appeal or in the enforcement of the City's rights or in defense of any action in a bankruptcy proceeding.

"Marketing and Tenant Selection Plan" has the meaning set forth in **Section 6.1**.

"Maturity Date" has the meaning set forth in **Section 3.1**.

"Median Income" means the Maximum Income by Household Size derived from the Unadjusted Area Median Income for HUD Metro Fair Market Rent Area that Contains San Francisco, as published annually by MOHCD, or a successor metric approved by MOHCD.

"Median Income Rent" means the Maximum Monthly Rent by Unit Type derived from the Unadjusted Area Median Income for HUD Metro Fair Market Rent Area that Contains San Francisco, as published annually by MOHCD, or a successor metric approved by MOHCD. "MOHCD" means the Mayor's Office of Housing and Community Development or its successor.

"MOHCD Monthly Project Update" has the meaning set forth in Section 10.2.

"Note" means a promissory note evidencing Borrower's obligation to repay the Loan, in form and substance acceptable to the City.

"Operating Reserve Account" has the meaning set forth in Section 12.2.

"Operational Rules" means MOHCD's Operational Rules for San Francisco Housing Lotteries and Rental Lease Up Activities dated August 1, 2015, as amended from time to time.

"Opinion" means an opinion of Borrower's California legal counsel, satisfactory to the City and its legal counsel, that Borrower is a duly formed, validly existing California limited liability company in good standing under the laws of the State of California, has the power and authority to enter into the City Documents and will be bound by their terms when executed and delivered, and that addresses any other legal matters the City reasonably requests.

"out of balance" means that the sum of undisbursed Funds and any other sources of funds that Borrower has closed or for which Borrower has firm commitments will not be sufficient to complete rehabilitation of the Project, as determined by the City in its sole discretion.

"Permitted Exceptions" means liens in favor of the City, real property taxes and assessments that are not delinquent, and any other liens and encumbrances the City expressly approves in writing in its escrow instructions.

"Preferences Ordinance" means Chapter 47 of the San Francisco Administrative Code, as amended from time to time.

"Project" means the development described in **Recital [D]**. If indicated by the context, "Project" means the Site and the improvements developed on the Site.

"Project Expenses" means the following costs, which may be paid from Project Income in the following order of priority to the extent of available Project Income: (a) all charges incurred in the operation of the Project for utilities, real estate taxes and assessments and premiums for insurance required under this Agreement or by other lenders providing secured financing for the Project; (b) salaries, wages and any other compensation due and payable to the employees or agents of Borrower employed in connection with the Project, including all related withholding taxes, insurance premiums, Social Security payments and other payroll taxes or payments; (c) required payments of interest and principal, if any, on any junior or senior financing secured by the Site and used to finance the Project that has been approved by the City; (d) all other expenses actually incurred to cover operating costs of the Project, including maintenance and repairs and the fee of any managing agent as indicated in the Annual Operating Budget; (e) required deposits

to the Replacement Reserve Account, Operating Reserve Account, Vacancy Reserve Account and any other reserve account required under this Agreement; and (f) any extraordinary expenses approved in advance by the City (other than expenses paid from any reserve account).

"Project Income" means all income and receipts in any form received by Borrower from the operation of the Project, including rents, fees, deposits (other than tenant security deposits), any accrued interest disbursed from any reserve account required under this Agreement for a purpose other than that for which the reserve account was established, reimbursements and other charges paid to Borrower in connection with the Project. Interest accruing on any portion of the Funding Amount is not Project Income, or Commercial Income.

"Project Operating Account" has the meaning set forth in **Section 11.1**.

"Public Benefit Purposes" means activities or programs that primarily benefit low-income persons, are implemented by one or more nonprofit 501(c)(3) public benefit organizations, or have been identified by a City agency or a community planning process as a priority need in the neighborhood in which the Project is located.

"Qualified Tenant" means a household occupying the Project that has been certified and approved as earning no more than the maximum permissible annual income level allowed by this Agreement and that has entered into a lease with Borrower in a form approved by City. As the context requires, "Qualified Tenant" also means Existing Tenants that have entered into a lease with Borrower in a form approved by City but have not been income certified. "Qualified Tenant" includes Veteran Tenants, except for those Veteran Tenants who occupy the Project as part of a transitional housing program approved by MOHCD.

"Rent" means the monthly sum charged to Qualified Tenants for rent in compliance with this Agreement.

"Replacement Reserve Account" has the meaning set forth in Section 12.1.

"Residual Receipts" means Project Income remaining after payment of Project Expenses. The amount of Residual Receipts must be based on figures contained in audited financial statements.

"Retention" has the meaning set forth in **Section 4.7**.

"SBE Manual" means that certain Small Business Enterprise Program manual dated July 1, 2015, as the same may be amended from time to time.

"Section 8" means rental assistance provided under Section 8(c)(2)(A) of the United States Housing Act of 1937 (42 U.S.C. § 1437f) or any successor or similar rent subsidy programs.

"Senior Lien" has the meaning set forth in **Section 24.1**.

"Severely Rent Burdened" means a Qualified Tenant household paying fifty percent (50%) or more of its gross monthly income (as shown on the Qualified Tenant's income certification required under **Section 7.4** below) on Rent.

"SFHA" means the San Francisco Housing Authority.

"Site" means the real property described in **Recital D** [E] of this Agreement.

"Surplus Cash" means Commercial Income remaining after payment of the sum of commercial debt service, operating expenses for the Commercial Space and reserve deposits for the Commercial Space but excludes depreciation, amortization, depletion, other non-cash expenses or expenditures from reserve accounts.

"Table" means: (a) the Table of Sources and Uses, (b) the Annual Operating Budget, and (c) the 20-Year Cash Flow Proforma.

"Table of Sources and Uses" means a table of sources and uses of funds attached hereto as **Exhibit B-1**, including a line item budget for the use of the Funding Amount, which table may not be adjusted without the City's prior written approval.

"Tenant Screening Criteria Policy" has the meaning set forth in Section 6.3.

"Title Policy" means an ALTA extended coverage lender's policy of title insurance in form and substance satisfactory to the City, issued by an insurer selected by Borrower and satisfactory to the City, together with any endorsements and policies of coinsurance and/or reinsurance required by the City, in a policy amount equal to the Funding Amount, insuring the Deed of Trust and indicating the Declaration of Restrictions as valid liens on the Site, each subject only to the Permitted Exceptions.

"20-Year Cash Flow Proforma" means the 20-year cash flow proforma for the Project attached as **Exhibit B-3**.

"Unit" means a residential rental unit within the Project.

"Vacancy Reserve Account" has the meaning set forth in Section 12.3.

"Veteran Tenant" means a veteran household occupying the Project that is eligible for Rent subsidies such as VASH, or otherwise pursuant to Borrower's Approved Programming.

"Waiting List" has the meaning set forth in Section 6.5.

- 1.2 <u>Interpretation</u>. The following rules of construction will apply to this Agreement and the other City Documents.
- (a) The masculine, feminine or neutral gender and the singular and plural forms include the others whenever the context requires. The word "include(s)" means

"include(s) without limitation" and "include(s) but not limited to," and the word "including" means "including without limitation" and "including but not limited to" as the case may be. No listing of specific instances, items or examples in any way limits the scope or generality of any language in this Agreement. References to days, months and years mean calendar days, months and years unless otherwise specified. References to a party mean the named party and its successors and assigns.

- (b) Headings are for convenience only and do not define or limit any terms. References to a specific City Document or other document or exhibit mean the document, together with all exhibits and schedules, as supplemented, modified, amended or extended from time to time in accordance with this Agreement. References to Articles, Sections and Exhibits refer to this Agreement unless otherwise stated.
- (c) Accounting terms and financial covenants will be determined, and financial information must be prepared, in compliance with GAAP as in effect on the date of performance. References to any Law, specifically or generally, will mean the Law as amended, supplemented or superseded from time to time.
- (d) The terms and conditions of this Agreement and the other City Documents are the result of arms-length negotiations between and among sophisticated parties who were represented by counsel, and the rule of construction to the effect that any ambiguities are to be resolved against the drafting party will not apply to the construction and interpretation of the City Documents. The language of this Agreement must be construed as a whole according to its fair meaning.
- 1.3 <u>Websites for Statutory References</u>. The statutory and regulatory materials listed below may be accessed through the following identified websites.
  - (a) CFR provisions: https://www.govinfo.gov/help/cfr
- (b) OMB circulars: https://www.whitehouse.gov/omb/information-foragencies/circulars/
- (c) S.F. Administrative Code: https://sfgov.org/civilservice/SAN-FRANCISCO-ADMINISTRATIVE-CODe
- 1.4 <u>Contracting Manual.</u> As applicable, Borrower shall use the Contracting Manual as a guide to Borrower's responsibilities under Laws and regulations regarding soliciting, awarding and administering contracts associated with projects assisted by federal funds. In the event of a conflict between the terms of the Contracting Manual and this Agreement, the terms of the Agreement shall prevail.

# ARTICLE 2 FUNDING.

- 2.1 <u>Funding Amount</u>. The City agrees to lend to Borrower a maximum principal amount equal to the Funding Amount in order to provide 24-month acquisition and rehabilitation financing for the Project to preserve affordability that might otherwise be lost to the market-rate real estate market. The Funding Amount will be disbursed according to the terms and subject to the conditions set forth in this Agreement.
- 2.2 <u>Use of Funds</u>. Borrower acknowledges that the City's agreement to make the Loan is based in part on Borrower's agreement to use the Funds solely for the purpose set forth in **Section 2.1** and agrees to use the Funds solely for that purpose in accordance with the approved Table of Sources and Uses. Notwithstanding anything to the contrary contained herein, City shall not approve expenditure of Funds for expenses incurred by Borrower prior to May 18, 2022.
- 2.3 <u>Accounts; Interest</u>. Each Account to be maintained by Borrower under this Agreement must be held in a bank or savings and loan institution acceptable to the City as a segregated account that is insured by the Federal Deposit Insurance Corporation or other comparable federal insurance program. With the exception of tenant security deposit trust accounts, any interest earned on funds in any Account must be used for the benefit of the Project.
- 2.4 Records. Borrower must maintain and provide to the City upon request records that accurately and fully show the date, amount, purpose and payee of all expenditures from each Account authorized under this Agreement or by the City in writing and keep all estimates, invoices, receipts and other documents related to expenditures from each Account. In addition Borrower must provide to the City promptly following Borrower's receipt, complete copies of all monthly bank statements, together with a reconciliation, for each Account until all funds (including accrued interest) in each Account have been disbursed for eligible uses.
- 2.5 <u>Conditions to Additional Financing</u>. The City may grant or deny any application by Borrower for additional financing for the Project in its sole discretion.
- ARTICLE 3 <u>TERMS</u>. Borrower's repayment obligations with respect to the Funding Amount will be evidenced and governed by the Note, which will govern in the event of any conflicting provision in this Agreement.
- 3.1 <u>Maturity Date</u>. Borrower must repay all amounts owing under the City Documents on the date that is the second (2<sup>nd</sup>) anniversary of the date that is the first day of the first full month following the date the Deed of Trust is recorded in the Recorder's Office of San Francisco County (the "Maturity Date").
- 3.2 <u>Compliance Term; Declaration of Restrictions</u>. Borrower must comply with all provisions of the City Documents relating to the use of the Site and the Project, as set forth in the Declaration of Restrictions to be recorded in the Official Records, for the Compliance Term.

- 3.3 <u>Interest</u>. The outstanding principal balance of the Loan will bear no interest, as provided in the Note, so long as there is no Event of Default.
- 3.4 <u>Default Interest Rate</u>. Upon the occurrence of an Event of Default under any City Document, the principal balance of the Loan will bear interest at the default interest rate set forth in the Note, with such default interest rate commencing as of the date specified in each Note and continuing until such Event of Default is fully cured. In addition, the default interest rate will apply to any amounts to be reimbursed to the City under any City Document if not paid when due or as otherwise provided in any City Document.
- 3.5 <u>Repayment of Principal and Interest</u>. The outstanding principal balance of the Loan, together with all accrued and unpaid interest will be due and payable on the Maturity Date according to the terms set forth in full in the Note.
- 3.6 <u>Changes In Funding Streams</u>. The City's agreement to make the Loan on the terms set forth in this Agreement and the Note is based in part on Borrower's projected sources and uses of all funds for the Project, as set forth in the Table of Sources and Uses. Borrower covenants to give written notice to the City within thirty (30) days of any significant changes in budgeted funding or income set forth in documents previously provided to the City. Examples of significant changes include material loss or adjustments (other than regular annual adjustments) in funding under Shelter + Care, Section 8 or similar programs. The City reserves the right to modify the terms of this Agreement based upon any new information so provided, in its reasonable discretion.
- 3.7 <u>Additional Borrower Covenants</u>. Borrower hereby covenants and agrees to perform the following additional obligations:
  - (a) Borrower shall accept rental assistance (such as Section 8 and VASH, or any successor or similar rent subsidy programs) to the extent that Rent charged for the Unit complies with such program regulations and a Qualified Tenant or Veteran Tenant who submits a voucher or other form of rental assistance has been selected through the marketing process described in **Article 6** and is otherwise qualified for the Unit.
  - (b) To the extent possible, as allowable by applicable law, and in compliance with MOHCD's marketing procedures outlined in Article 6 of this Agreement, Borrower will maximize the occupancy of the Units.
  - (c) Borrower and Manager will hold monthly construction update meetings with MOHCD regarding the progress of the rehabilitation of the Project.
- 3.8 <u>Additional City Approvals</u>. Borrower understands and agrees that City is entering into this Agreement in its proprietary capacity and not as a regulatory agency with certain police powers. Borrower understands and agrees that neither entry by City into this Agreement nor any approvals given by City under this Agreement shall be deemed to imply that Borrower will obtain any required approvals from City departments, boards or commissions

which have jurisdiction over the Property. By entering into this Agreement, City is in no way modifying or limiting the obligations of Borrower to develop the Property in accordance with all local laws. Borrower understands that any development of the Property shall require approvals, authorizations and permits from governmental agencies with jurisdiction over the Property, which may include, without limitation, the San Francisco City Planning Commission and the San Francisco Board of Supervisors. Notwithstanding anything to the contrary in this Agreement, no party is in any way limiting its discretion or the discretion of any department, board or commission with jurisdiction over the Project, including but not limited to a party hereto, from exercising any discretion available to such department, board or commission with respect thereto, including but not limited to the discretion to (i) make such modifications deemed necessary to mitigate significant environmental impacts, (ii) select other feasible alternatives to avoid such impacts, including the "No Project" alternative; (iii) balance the benefits against unavoidable significant impacts prior to taking final action if such significant impacts cannot otherwise be avoided, or (iv) determine not to proceed with the proposed Project.

3.9 <u>Nonrecourse Loan</u>. The City's recourse against Borrower following an Event of Default is limited as set forth in the Note.

## ARTICLE 4 CLOSING; DISBURSEMENTS.

- 4.1 <u>Generally</u>. Subject to the terms of this Agreement, the City will make Disbursements in an aggregate sum not to exceed the Funding Amount to or for the account of Borrower in accordance with this Agreement and the approved line item budget contained in the Table of Sources and Uses.
- 4.2 <u>Closing</u>. Unless otherwise agreed by the City and Borrower in writing, Borrower will establish an escrow account with the title company issuing the Title Policy, or any other escrow agent Borrower chooses, subject to the City's approval (the "Escrow Agent"). The parties will execute and deliver to the Escrow Agent written instructions consistent with the terms of this Agreement. In the event the escrow does not close on or before the expiration date of escrow instructions signed by the City, or any other mutually agreed date, the City may declare this Agreement to be null and void.
- 4.3 <u>Conditions Precedent to Closing</u>. The City will authorize the close of the Loan upon satisfaction of the conditions in this Section.
- (a) Borrower must have delivered to the City fully executed (and for documents to be recorded, acknowledged) originals of the following documents, in form and substance satisfactory to the City: (i) the Note; (ii) this Agreement (in triplicate); (iii) the Deed of Trust; (iv) the Declaration of Restrictions; (v) the Authorizing Resolutions; and (vi) any other City Documents reasonably requested by the City.
- (b) Borrower must have delivered to the City: (i) Borrower's Charter Documents, and an Opinion; (ii) a comprehensive maintenance and operating plan for the Project duly approved by Borrower's governing body that includes, but is not limited to, plans for emergencies and emergency maintenance, vacant unit turnover, preventive maintenance and

inspection schedule, and marketing and resident selection or the equivalent achieved through a contract with a 3<sup>rd</sup> party property manager; and (iii) a CNA that has been duly approved by the City.

- (c) Any lender with a security interest or other party with an interest in the Property must have agreed to subordinate its interest in the Site to the Declaration of Restrictions by instrument satisfactory in form and substance to the City.
- (d) Borrower must have delivered to the City insurance endorsements and, if requested by the City, copies of policies for all insurance required under <u>Exhibit L</u> of this Agreement.
- (e) Borrower must have delivered to the City a preliminary report on title for the Site dated no earlier than thirty (30) days before the Agreement Date.
- (f) Borrower must have submitted a "Phase I" environmental report for the Site, or any other report reasonably requested by the City, prepared by a professional hazardous materials consultant acceptable to the City.
- (g) The Declaration of Restrictions and Deed of Trust must have been recorded as valid liens in the Official Records, subject only to the Permitted Exceptions.
- (h) The Escrow Agent must have committed to provide to the City the Title Policy in form and substance satisfactory to the City.
- (i) Borrower must have delivered to the City satisfactory evidence that current tenants in Project are aware of the transfer of property, the change in regulation to rents, and any rent increases that will be implemented as a result of the Project.
- (j) Borrower must provide lease agreements for Existing Tenants by the Agreement Date.
- 4.4 <u>Disbursement of Funds</u>. Following satisfaction of the conditions in **Section 4.3**, the City will authorize the Escrow Agent to disburse Funds for the acquisition and rehabilitation of the Project, as provided in the City's escrow instructions.

- 4.5 <u>Disbursements</u>. The City's obligation to approve any expenditure of Funds after the Loan closing is subject to Borrower's satisfaction of the following conditions precedent.
- (a) Borrower must have delivered to the City an Expenditure Request in form and substance satisfactory to the City, together with: (i) copies of invoices, contracts or other documents covering all amounts requested; (ii) a line item breakdown of costs to be covered by the Expenditure Request; and (iii) copies of checks issued to pay expenses covered in the previous Expenditure Request. The City may grant or withhold its approval of any line item contained in the Expenditure Request that, if funded, would cause it to exceed the budgeted line item as previously approved by the City. Additionally, the City must approve all requested reallocations of Funds for line items previously approved by the City.
- (b) No Event of Default, or event that with notice or the passage of time or both could constitute an Event of Default, may have occurred that remains uncured as of the date of the Expenditure Request.
- (c) With respect to any Expenditure Request that covers rehabilitation or construction costs, Borrower will have certified to the City that the Project complies with the labor standards set forth in **Section 5.1**, if applicable.
- (d) With respect to any Expenditure Request that covers travel expenses, Borrower's travel expenses will be reasonable and will comply with the following:
- (i) Lodging, meals and incidental expenses will not exceed the then-current per diem rates set forth by the United States General Services Administration for the County of San Francisco found at: https://www.gsa.gov/portal/category/104711.
- (ii) Air transportation expenses will use fares for coach-class accommodations, provided that purchases for air travel will occur no less than one week before the travel day.
- (iii) If ground transportation is required, the City urges the use of public transit or courtesy shuttles if provided by a lodging. If courtesy transportation is not provided by a lodging, ground transportation expenses for travel to or from regional airports will not exceed Fifty Dollars (\$50.00) each way. Other ground transportation expenses will not exceed then-current San Francisco taxi rates found at: https://www.sfmta.com/getting-around/taxi/taxi-rates. Ground transportation will not include any expenses for luxury transportation services, such as a limousine, or any expenses related to travel to or from Project site meetings by Borrower's employees.
- (iv) Miscellaneous travel expenses will not exceed Fifty Dollars (\$50.00) without prior written approval of the City.
- (v) Any Expenditure Request for travel expenses will include supporting documentation, including, without limitation, original itemized receipts showing rates

and cost, air travel itinerary, proof of payment, and any written justification requested by the City.

For the purpose of this Section, the terms "lodging," "meals" and "incidental expenses" will have the same meanings defined in 41 CFR Part 300-3; the term "coach-class" will have the same meaning defined in 41 CFR Part 301-10.121(a); and the term "miscellaneous" means copying services, printing services, communication services, or other services reasonably related to travel for the Project and approved by the City.

#### (e) The Loan must be in balance.

- 4.6 <u>Loan In Balance</u>. The City may require Borrower to pay certain costs incurred in connection with the Project from sources of funds other than the Loan at any time the City reasonably determines that the Loan is out of balance. When the City is satisfied that the Loan is again in balance, the City will recommence making Disbursements for Expenditure Requests meeting the conditions set forth above.
- 4.7 Retention. In addition to the other conditions to Disbursements, Borrower acknowledges that the amount of hard costs or tenant improvements costs included in any Expenditure Request associated with rehabilitation or construction, when added to previously approved costs, may not exceed ninety percent (90%) of the approved budgeted costs on a line item basis. The remaining ten percent (10%) of approved budgeted hard costs or tenant improvement costs associated with rehabilitation or construction will be held by the City and/or other Project lenders (the "Retention") and may be released only upon satisfaction of all requirements listed in the Construction Manager's Checklist for Release of Retention as follows:
- (a) <u>Early Retention Release</u>. After fifty percent (50%) of the rehabilitation or construction of the Project is complete as determined by the City, Borrower may submit a written request to the City to release up to fifty percent (50%) of the Retention, provided that the following prerequisites have been met: (i) all work required to be performed by all parties for whom the City agrees to release the Retention (the "Early Retention Release Contractors") has been completed in conformance with the terms of the applicable contract documents, the plans and specifications approved by the City and all applicable Laws; (ii) the applicable Early Retention Release Contractors have filed unconditional lien waivers satisfactory to the City; (iii) no liens or stop notices have been filed against the Project and no claims are pending; (iv) the City determines that the contingency is in balance and adequate to complete the Project; (v) the Project is on schedule, and (vi) Expenditure Requests will not exceed 95% of the approved budgeted costs on a line item basis.
- (b) Retention Release After Project Completion. Borrower may request disbursement of the remaining percentage amount of the Retention only upon the satisfaction of each of the following conditions, unless otherwise approved in writing by the City:
  (i) completion of rehabilitation or construction of the Project in accordance with the plans and specifications approved by the City, as evidenced by a certificate of occupancy or equivalent certification provided by the City's Department of Building Inspection, and an architect's or

engineer's certificate of completion; (ii) timely recordation of a notice of completion; and (iii) either expiration of the lien period and the absence of any unreleased mechanics' liens or stop notices or recordation of the lien releases of all contractors, subcontractors and suppliers who provided labor or materials for the Project.

4.8 <u>Limitations on Approved Expenditures</u>. The City may refuse to approve any expenditure: (a) during any period in which an event that, with notice or the passage of time or both, would constitute an Event of Default remains uncured, or during the pendency of an uncured Event of Default; or (b) for disapproved, unauthorized or improperly documented expenses. The City is not obligated to approve expenditure of the full Funding Amount unless approved Expenditure Requests support disbursement of the full Funding Amount, and in no event may the aggregate amount of all Funds disbursed to Borrower under this Agreement exceed the Funding Amount.

#### ARTICLE 5 DEMOLITION, REHABILITATION OR CONSTRUCTION.

- 5.1 <u>Labor Requirements</u>. Borrower's procurement procedures, contracts, and subcontracts will comply, and where applicable, require its contractors and subcontractors to comply, with the applicable labor requirements under **Exhibit E** of this Agreement, including, but not limited to, the selection of all contractors and professional consultants for the Project and payment of prevailing wage.
- <u>Plans and Specifications</u>. Before starting any demolition, rehabilitation or 5.2 construction on the Site, Borrower will deliver to the City, and the City will have reviewed and approved, plans and specifications and the construction contract for the Project entered into between Borrower and Borrower's general contractor and approved by the City (the "Construction Contract"). The plans approved by the City will also be approved by the City and County of San Francisco's Department of Building Inspection (the "Department of Building Inspection") (collectively, the "Approved Plans") prior to the start of any demolition, rehabilitation or construction on the Site. The Approved Plans will be explicitly identified in the Construction Contract. The specifications approved by the City, including the funder requirements and the technical specifications (the "Approved Specifications") will also be explicitly identified in the Construction Contract. The Construction Contract may include funder requirements not otherwise addressed in the Approved Specifications. The Contracting Manual provides further guidance to Borrower regarding the City's policies for the review and approval of plans, specifications, and construction contracts. After completion of the Project, Borrower will retain the Approved Plans as well as "as-built" plans for the Project, the Approved Specifications and the Construction Contract, all of which Borrower will make available to the City upon request.
- 5.3 <u>Change Orders</u>. Borrower may not approve or permit any change orders to the plans and specifications approved by the City without the City's prior written consent. Borrower will provide adequate and complete justification for analysis of any change order request to the City. The City will provide any questions, comments or requests for additional information to Borrower within five (5) business days of receipt of a change order request. City will review and approve or disapprove of a change order request within ten (10) business days of a complete

submission by Borrower. In the event the City fails to approve or disapprove the change order request within such ten (10) business day period, the change order will be deemed approved. Borrower acknowledges that the City's approval of any change order will not constitute an agreement to amend the Table of Sources and Uses or to provide additional Funds for the Project, unless the City agrees in its sole discretion to amend the Table of Sources and Uses or provide additional Funds for that purpose.

- 5.4 <u>Insurance, Bonds and Security</u>. Before starting any demolition, rehabilitation or construction on the Site, Borrower will deliver to the City insurance endorsements and bonds as described in **Exhibit L**. At all times, Borrower will take prudent measures to ensure the security of the Site.
- 5.5 <u>Notice to Proceed</u>. No demolition, rehabilitation or construction may commence until Borrower has issued a written notice to proceed with the City's approval.
- 5.6 <u>Commencement and Completion of Project</u>. Unless otherwise extended in writing by the City, Borrower will: (a) commence rehabilitation by a date no later than August 15, 2023; (b) complete rehabilitation by a date no later than November 15, 2024, in accordance with the plans and specifications approved by the City, as evidenced by a certificate of occupancy or equivalent certification provided by the City's Department of Building Inspection, and an architect's or engineer's certificate of completion (the "Completion Date"); and (c) achieve occupancy of one hundred percent (100%) of the Units by a date no later than February 15, 2025.
- 5.7 <u>Rehabilitation/Construction Standards</u>. All rehabilitation or construction will be performed in a first class manner, substantially in accordance with final plans and specifications approved by the City and in accordance with all applicable codes.
- 5.8 <u>Construction Monitoring</u>. During the rehabilitation work on the Site, and in addition to the monitoring and reporting requirements described in Article 10 of this Agreement, Borrower must include the City's construction representative in any meetings between Borrower and Borrower's general contractor.
- 5.9 <u>Construction Update Meetings.</u> The Borrower will hold monthly construction meetings with the City's project manager and construction representative regarding the progress of the rehabilitation.

### ARTICLE 6 MARKETING.

So long as Borrower fills vacant Units with Veteran Tenants, the provisions of this Article 6 will not apply.

6.1 <u>Marketing and Tenant Selection Plan</u>. If at any time the Project is unable to fill its vacancies with subsidized Veteran Tenants, then no later than ten (10) days after the vacancy occurs Borrower must deliver to the City for the City's review and approval an affirmative plan for initial and ongoing marketing of the Units and a written tenant selection procedure for initial and ongoing renting of the Units based on MOHCD's then-current form of marketing and tenant

selection plan (the "Marketing and Tenant Selection Plan"), all in compliance with the restrictions set forth in **Exhibit A** and in form and substance acceptable to the City. Borrower must obtain the City's approval of reasonable alterations to the Marketing and Tenant Selection Plan. Borrower must market and rent the Units in the manner set forth in the Marketing and Tenant Selection Plan, as approved by the City. Before marketing any Units, Borrower must provide the City with updated implementation and contact information.

- 6.2 <u>Affirmative Marketing and Tenant Selection Plan Requirements</u>. Borrower's Marketing and Tenant Selection Plan must address how Borrower intends to market vacant Units and any opportunity for placement on the Waiting List, as defined in 6.5. The Marketing and Tenant Selection Plan shall include as many of the following elements as are appropriate to the Project, as determined by the City:
- (a) A reasonable accommodations policy that indicates how Borrower intends to market Units to disabled individuals, including an indication of the types of accessible Units in the Project, the procedure for applying, and a policy giving disabled individuals a priority in the occupancy of accessible Units.
- (b) A plan that will enable a first preference in occupying Units first with eligible veterans if legally permissible.
- (c) A plan that satisfies the requirement to give second preference in occupying Units in accordance with the Preferences and Lottery, and third to Certificate of Preference Holders in accordance with the Operational Rules and the Preferences Ordinance.
- (c) A plan that satisfies the requirement to give preference in occupying units fourth to Displaced Tenant Preference Certificate Holders in accordance with the Operational Rules and the Preferences Ordinance; provided, however, that depending on the requirements of non-City funding approved by the City for the Project, the preferences set forth in this paragraph may not apply.
- (d) A list of local neighborhood newspapers, community-oriented radio stations, on the internet and in other media that are likely to reach low-income households in which the apartments will be advertised. All advertising must display the Equal Housing Opportunity logo.
- (e) Copies of draft notices to be sent to neighborhood-based, nonprofit housing corporations and other low-income housing advocacy organizations that maintain waiting lists or make referrals for below-market-rate housing.
  - (f) Notices to SFHA.
  - (g) Notices to MOHCD.
- (h) To the extent practicable, Borrower must give preference to potential tenants who have been displaced from other units in the City by rehabilitation or construction

work financed in whole or part by the City. To implement this requirement, Borrower agrees to give preferential consideration to applications of displaced veterans provided to Borrower by the City.

- (i) To the extent practicable, without holding Units off the market, the community outreach efforts listed above must take place before advertising vacant Units or open spots on the Waiting List to the general public.
- (j) An acknowledgement that, with respect to vacant Units, the marketing elements listed above shall only be implemented if there are no qualified applicants interested or available from the Waiting List.

#### 6.3 Marketing and Tenant Selection Plan & Tenant Screening Criteria Requirements.

- (a) Borrower's Marketing and Tenant Selection Plan shall comply with the requirements of the Tenant Selection Plan Policy as set forth in the attached **Exhibit H**. The Marketing and Tenant Selection Plan must be kept on file at the Project at all times.
- (b) Borrower's tenant screening criteria must comply with the Tenant Screening Criteria Policy set forth in the attached **Exhibit I**.
- 6.4 <u>Marketing Records</u>. Borrower must keep records of: (a) activities implementing the Marketing and Tenant Selection Plan; (b) advertisements; and (c) other community outreach efforts.
- Maiting List. Borrower's Marketing and Tenant Selection Plan must contain, at a minimum, policies and criteria that provide for the selection of tenants from a written waiting list that complies with the Marketing and Tenant Selection Plan (the "Waiting List"). Each Waiting List shall be valid for a six (6) month period following the lottery date, at which time such Waiting List shall expire. The Marketing and Tenant Selection Plan may allow an applicant to refuse an available Unit for good cause without losing standing on the Waiting List but shall limit the number of refusals without cause as approved by the City. The Waiting List and the previous expired Waiting Lists must be kept on file at the Project for three (3) years after the expiration of such lists.

#### ARTICLE 7 AFFORDABILITY AND OTHER LEASING RESTRICTIONS.

7.1 <u>Term of Leasing Restrictions</u>. Borrower acknowledges and agrees that the covenants and other leasing restrictions set forth in this Article will remain in full force and effect for the Compliance Term, and survive the prior repayment or other satisfaction of the Loan, termination of this Agreement or reconveyance of the Deed of Trust; and (b) following the expiration of the Compliance Term with respect to any Unit then occupied by a Qualified Tenant, until the Qualified Tenant voluntarily vacates his/her Unit or is evicted lawfully for just cause.

#### 7.2 <u>Borrower's Covenant; Rent Restrictions.</u>

- (a) If the Project does not fill vacant Units with Veteran Tenants, Borrower covenants to rent all Units at all times to households certified as Qualified Tenants at initial occupancy and at the Rent described in this Agreement.
- (b) A Qualified Tenant at initial occupancy may not be required to vacate the Unit due to subsequent rises in household income. Qualified Tenants must pay at least 20% of their gross household income towards Rent unless otherwise approved by MOHCD, provided that in no event shall any Qualified Tenant be required to pay Rent in excess of the lesser of (i) Median Income Rent or (ii) 20% below the market rents of comparable units as approved by MOHCD, except as provided in **Section 7.3(d)**.
- (c) If the Units are not occupied by Veteran Tenants, Required Rents for the Units as of the Agreement Date will be as set forth in **Exhibit A**.
- (d) After the Agreement Date, the Rent for each Unit that becomes vacant and is not subsequently occupied by a Veteran Tenant shall be set at an amount no greater than the lesser of (i) Median Income Rent or (ii) 20% below the market rents of comparable units as approved by MOHCD.
- 7.3 Rent Adjustments and Restrictions. Rent for all Units shall be increased annually by the greater of: (x) the percentage change in annual operating expenses, up to a maximum of 3.5%, or (y) 2%, except as follows:

#### (a) Reserved.

- (b) Severely Rent Burdened Qualified Tenants. If the Rent increase described in this **Section 7** results in any Qualified Tenant household becoming Severely Rent Burdened, Borrower is not required to increase the Rent of the Severely Rent Burdened Qualified Tenant until such time as the Qualified Tenant is no longer Severely Rent Burdened, provided that: (i) Borrower first demonstrates to the satisfaction of MOHCD, in MOHCD's sole discretion, that the Project maintains short- and long-term financial sustainability in the form of positive cash flow, adequately funded reserves, and other indicators as MOHCD may reasonably request; (ii) at each annual income recertification, the ability of all households to pay required rent increases will be reassessed, as will the Borrower cash flow, to ensure short- and long-term financial sustainability if Borrower elects not to impose the required annual Rent increase for any Severely Rent Burdened Qualified Tenant; and (iii) all Regulatory Obligations continue to be met. Similarly, if the circumstances described in this subsection are met, a Unit becomes vacant and a Qualified Tenant demonstrates to Borrower that it is Severely Rent Burdened, Borrower may reduce such Qualified Tenant's Rent to a level no lower than 40% of that Qualified Tenant's gross monthly income, thus resulting in a higher Rent that will be required for the vacant Unit. If more than one Qualified Tenant is eligible for such a Rent reduction, the reduction shall be equally distributed among such eligible Qualified Tenants.
- (c) <u>Recovery of Project Expenses</u>. With the City's prior written approval, Rent increases for Units exceeding the amounts permitted by the first sentence of **Section 7.3** may be permitted once annually in order to recover increases in approved Project Expenses, provided

that: (i) in no event may single or aggregate Rent increases exceed ten percent (10%) per year unless such an increase is contemplated in a City-approved temporary relocation plan or is necessary due to the expiration of Section 8 or other rental subsidies; and (ii) Rents for each Unit may in no event exceed the lesser of (i) Median Income Rent or (ii) 20% below the market rents of comparable units as approved by MOHCD. The City's approval for such Rent increases under this subsection shall not be unreasonably withheld.

- (d) Rent Subsidy Programs. For those households that hold rent subsidy vouchers, such as Section 8 and VASH, on an annual basis Borrower shall request and use best efforts to receive an increase in contract rent equivalent to the percentage change in Fair Market Rent or equivalent payment standard, whichever is greater. For any Qualified Tenant participating in a rent or operating subsidy program where the rent charged is calculated as a percentage of household income, adjustments to Rent charged may be made according to the rules of the relevant subsidy program, and provided the Qualified Tenant paid portion of Rent does not exceed the lesser of (i) Median Income Rent or (ii) 20% below the market rents of comparable units as approved by MOHCD. For any Qualified Tenant that becomes ineligible to continue participating in a rent or operating subsidy program, there is no limit on the increase in Rent charged as long as it does not exceed the lesser of (i) Median Income Rent or (ii) 20% below the market rents of comparable units as approved by MOHCD.
- (e) <u>Recovery of Property Tax Increases</u>. In addition to the Rent increases contemplated in this **Section 7** and with the City's prior written approval, if a Qualified Tenant's household income exceeds eighty percent (80%) of California Median Income (as published by the California Department of Housing and Community Development) during occupancy of a Unit, Borrower may adjust the charges for Rent for such Qualified Tenant to absorb the amount of property taxes attributable to the Qualified Tenant's Unit as a result of the loss of the State of California's welfare exemption for low-income housing properties. The City may, in its sole discretion, require that Rent increases allowed under this subsection be implemented over a period of time in order to reduce the burden on an existing Qualified Tenant. Rents charged under this subsection may not exceed the lesser of (i) Median Income Rent, (ii) 20% below the market rents of comparable units as approved by MOHCD, or (iii) 20% of gross household income. The City's approval for such Rent increases shall not be unreasonably withheld. If such Qualified Tenant's household income subsequently decreases and the Unit becomes eligible for the California welfare property tax exemption, Borrower may reduce such Qualified Tenant's Rent by the amount of property tax savings attributable to the Qualified Tenant's Unit, as provided in Section 7.3(b).
- (f) Excess Rent. If Borrower increases Rents or offers a vacant Unit for rent at a rate that exceeds the rules described in this Agreement, the resulting excess cash flow will be paid by Borrower to the Qualified Tenants who were overcharged, and Borrower's actions will constitute an Event of Default pursuant to **Section 19**.

- 7.4 <u>Certification</u>. While Units are being occupied by Veteran Tenants, Borrower shall follow established referral and vetting processes, in accordance with program and subsidy regulations, to ensure that all tenants residing in those Units are of low income. For Units that are not being occupied by Veteran Tenants, the following shall apply:
- (a) As a condition to initial occupancy, each person who desires to be a Qualified Tenant in the Project must be required to sign and deliver to Borrower a certification in the form shown in **Exhibit C** in which the prospective Qualified Tenant certifies that he/she or his/her household qualifies as a Qualified Tenant, which certification is reviewed and approved by Borrower and the City. In addition, each person must provide any other information, documents or certifications deemed necessary by the City to substantiate the prospective Qualified Tenant's income. Certifications provided to and accepted by the SFHA will satisfy this requirement.
- (b) Each Qualified Tenant in the Project must recertify to Borrower on an annual basis his/her household income.
- (c) Income certifications with respect to each Qualified Tenant who resides in a Unit or resided therein during the immediately preceding calendar year must be maintained on file at Borrower's principal office, and Borrower must file or cause to be filed copies thereof with the City promptly upon request by the City.
- 7.5 <u>Form of Lease</u>. The form of lease for Qualified Tenants must provide for termination of the lease and consent to immediate eviction for failure to qualify as a Qualified Tenant if the Qualified Tenant has made any material misrepresentation in the initial income certification.
- 7.6 <u>Nondiscrimination</u>. Borrower agrees not to discriminate against or permit discrimination against any person or group of persons because of race, color, creed, national origin, ancestry, age, sex, sexual orientation, disability, gender identity, height, weight, source of income or acquired immune deficiency syndrome (AIDS) or AIDS related condition (ARC) in the operation and use of the Project except to the extent permitted by law or required by any other funding source for the Project. Borrower agrees not to discriminate against or permit discrimination against Qualified Tenants using Section 8 certificates or vouchers or assistance through other rental subsidy programs.
- 7.7 <u>Security Deposits</u>. Security deposits may be required of tenants only in accordance with applicable state law and this Agreement. Any security deposits collected must be segregated from all other funds of the Project in an Account held in trust for the benefit of the tenants and disbursed in accordance with California law. The balance in the trust account must at all times equal or exceed the aggregate of all security deposits collected plus accrued interest thereon, less any security deposits returned to tenants.

7.8 Commercial Space. All leases of Commercial Space must be to a bona fide third party tenant capable of performing its financial obligations under its lease, which must reflect arms'-length transactions at the then-current market rental rates for comparable space, *provided that*, leases for Public Benefit Purposes may be at below-market rates so long as the sum of Project Income and Commercial Income meets approved cash flow requirements for the Project. Allowed uses of Commercial Space must be consistent with all applicable development plans and local planning and building codes and be reasonably compatible with the design and purpose of the Project. If a lease of Commercial Space does not restrict its use to Public Benefit Purposes, all Surplus Cash generated from the lease shall (a) then be directed toward repayment of the Loan; or (b) be used for a Public Benefit Purpose. All Surplus Cash shall be subject to the MOHCD Policy on the Use of Residual Receipts.

#### ARTICLE 8 MAINTENANCE AND MANAGEMENT OF THE PROJECT.

#### 8.1 Borrower's Responsibilities.

(a) Subject to the rights set forth in **Section 8.2**, Borrower will be specifically and solely responsible for causing all maintenance, repair and management functions performed in connection with the Project, including selection of tenants, recertification of income and household size, evictions, collection of rents, routine and extraordinary repairs and replacement of capital items. Borrower must maintain or cause to be maintained the Project, including the Units and common areas, in a safe and sanitary manner in accordance with local health, building and housing codes, California Health and Safety Code 17920.10 and any applicable provisions of 24 CFR Part 35.

#### 8.2 <u>Contracting With Management Agent.</u>

- (a) Borrower may contract or permit contracting with a management agent for the performance of the services or duties required in **Section 8.1(a)**, subject to the City's prior written approval of both the management agent and, at the City's discretion, the management contract between Borrower and the management agent, *provided*, *however*, that the arrangement will not relieve Borrower of responsibility for performance of those duties. Any management contract must contain a provision allowing Borrower to terminate the contract without penalty upon no more than thirty (30) days' notice.
- (b) The City will provide written notice to Borrower of any determination that the contractor performing the functions required in **Section 8.1(a)** has failed to operate and manage the Project in accordance with this Agreement. If the contractor has not cured the failure within a reasonable time period, as determined by the City, Borrower must exercise its right of termination immediately and make immediate arrangements for continuous and continuing performance of the functions required in **Section 8.1(a)**, subject to the City's approval.
- 8.3 <u>Borrower Management</u>. Borrower may manage the Project itself only with the City's prior written approval. The City will provide written notice to Borrower of any determination that Borrower has failed to operate and manage the Project in accordance with this

Agreement, in which case, the City may require Borrower to contract or cause contracting with a management agent to operate the Project, or to make other arrangements the City deems necessary to ensure performance of the functions required in **Section 8.1(a)**.

#### ARTICLE 9 GOVERNMENTAL REQUIREMENTS.

9.1 <u>Borrower Compliance</u>. Borrower must comply, and where applicable, require its contractors to comply, with all applicable Laws governing the use of Funds for the construction, rehabilitation and/or operation of the Project, including those set forth in **Exhibit E**. Borrower acknowledges that its failure to comply with any of these requirements will constitute an Event of Default under this Agreement. Subject to **Section 23.1**, this Section does not prohibit Borrower from contesting any interpretation or application of Laws in good faith and by appropriate proceedings.

#### ARTICLE 10 PROJECT MONITORING, REPORTS, BOOKS AND RECORDS.

#### 10.1 Generally.

- (a) Borrower understands and agrees that it will be monitored by the City from time to time to assure compliance with all terms and conditions in this Agreement and all Laws. Borrower acknowledges that the City may also conduct periodic on-site inspections of the Project. Borrower must cooperate with the monitoring by the City and ensure full access to the Project and all information related to the Project as reasonably required by the City.
- (b) Borrower must keep and maintain books, records and other documents relating to the receipt and use of all Funds, including all documents evidencing any Project Income and Project Expenses. Borrower must maintain records of all income, expenditures, assets, liabilities, contracts, operations, tenant eligibility and condition of the Project. All financial reports must be prepared and maintained in accordance with GAAP as in effect at the time of performance.
- (c) Borrower must provide written notice of the replacement of its executive director, director of housing development, director of property management and/or any equivalent position within thirty (30) days after the effective date of such replacement.
- Monthly Project Update") describing progress toward developing the Project with respect to obtaining necessary approvals from other City departments, procuring architects, consultants and contractors, changes in scope, cost or schedule and significant milestones achieved in the previous month and expected to be achieved in the coming month. The MOHCD Monthly Project Update will be submitted by email in substantially the form requested by MOHCD until such time as the Project Completion Report is submitted to the City pursuant to **Section 10.5** below.

- 10.3 <u>Annual Reporting</u>. Borrower must file with the City annual report forms (the "Annual Monitoring Report") that include audited financial statements with an income and expense statement for the Project covering the applicable reporting period, a statement of balances, deposits and withdrawals from all Accounts, line item statements of Project Expenses, Project Income, Residual Receipts and any Distributions made, evidence of required insurance, a description of marketing activities and a rent roll, no later than one hundred fifty (150) days after the end of Borrower's fiscal year. The Annual Monitoring Report must be in substantially the form attached as **Exhibit G** or as later modified during the Compliance Term.
- 10.4 <u>Capital Needs Assessment</u>. Borrower must deliver to MOHCD an updated CNA every seven (7) years after the Completion Date for approval. The updated CNA must include an analysis of Borrower's actual expenditures for capital needs compared to the most recently approved CNA, Borrower's 20-Year Proforma and initial Annual Operating Budget and its thencurrent Annual Operating Budget.
- 10.5 <u>Project Completion Report</u>. Within the specific time periods set forth below after the completion of rehabilitation or construction, the lease-up and/or permanent financing of the Project, as applicable, Borrower must provide to the City the reports listed below certified by Borrower to be complete and accurate. Subsequent to the required submission of the reports listed below, Borrower shall provide to the City information or documents reasonably requested by the City to assist in the City's review and analysis of the submitted reports:
- (a) within one hundred-eighty (180) days after the Completion Date, a report on use of Small Disadvantaged Business Enterprises as defined in the SBE Manual, including the type of work and the dollar value of such work;
- (b) within ninety (90) days after the Completion Date, a report demonstrating compliance with all requirements regarding relocation, including the names of all individuals or businesses occupying the Site on the date of the submission of the application for Funds, those moving in after that date, and those occupying the Site upon completion of the Project.
- (c) within one hundred-eighty (180) days after the Completion Date, and if the Project has used federal funds, a report demonstrating compliance with all requirements regarding HUD Section 3 and MOHCD Section 3 hiring goals, including documentation of total labor hours worked on the Project, total Section 3 hours worked, total wages paid, total Section 3 wages paid, and the names of all individuals employed to comply with the Section 3 and Section 3 goals, including the total hours worked for each individual and total wages paid to each individual.
- 10.6 <u>Response to Inquiries</u>. At the request of the City, its agents, employees or attorneys, Borrower must respond promptly and specifically to questions relating to the income, expenditures, assets, liabilities, contracts, operations and condition of the Project, the status of any mortgage encumbering the Project and any other reasonably requested information with respect to Borrower or the Project.

- 10.7 <u>Delivery of Records</u>. At the request of the City, made through its agents, employees, officers or attorneys, Borrower must provide the City with copies of each of the following documents, certified in writing by Borrower to be complete and accurate:
- (a) all tax returns filed with the United States Internal Revenue Service, the California Franchise Tax Board and/or the California State Board of Equalization on behalf of Borrower and any general partner or manager of Borrower;
- (b) all certified financial statements of Borrower and, if applicable, its general partner or manager, the accuracy of which must be certified by an auditor satisfactory to the City; and
- (c) any other records related to Borrower's ownership structure and the use and occupancy of the Site.
- Borrower's obligations under Sections 2.4, 10.1, 10.3, 10.4, 10.6 and 10.7 and any other obligations to provide reports or maintain records in any City Document, Borrower agrees that duly authorized representatives of the City will have: (a) access to the Project during normal business hours throughout the Compliance Term to monitor the progress of work on the Project and compliance by Borrower with the terms of this Agreement; and (b) access to and the right to inspect, copy, audit and examine all books, records and other documents Borrower is required to keep during normal business hours, following reasonable notice, for the retention period required under Section 10.9
- 10.9 <u>Records Retention</u>. Borrower must retain all records required for the periods required under applicable Laws.

#### ARTICLE 11 USE OF INCOME FROM OPERATIONS.

#### 11.1 Project Operating Account.

- (a) Borrower must deposit all Project Income promptly after receipt into a segregated depository account (the "Project Operating Account") established exclusively for the Project. Withdrawals from the Project Operating Account may be made only in accordance with the provisions of this Agreement and the approved Annual Operating Budget, as it may be revised from time to time with the City's approval. Borrower may make withdrawals from the Project Operating Account solely for the payment of Project Expenses. Withdrawals from the Project Operating Account (including accrued interest) for other purposes may be made only with the City's express prior written approval.
- (b) Borrower must keep accurate records indicating the amount of Project Income deposited into and withdrawn from the Project Operating Account and the use of Project Income. Borrower must provide copies of the records to the City upon request.

#### ARTICLE 12 REQUIRED RESERVES.

- 12.1 Reserved.
- 12.2 Operating Reserve Account.
- (a) Commencing no later than sixty (60) days after the Agreement Date, or any other date the City designates in writing, Borrower must establish or cause to be established a segregated interest-bearing operating reserve depository account (the "Operating Reserve Account") by depositing funds in an amount equal to <a href="Two Hundred Ninety-One Thousand Four Hundred Twenty Four and No/100 Dollars">Two Hundred Ninety-One Thousand Four Hundred Twenty Four and No/100 Dollars</a> (\$291,424.00).
- (b) Borrower may withdraw funds from the Operating Reserve to pay for (i) preapproved items within the scope of the operating budget; or (ii) items approved by the MOHCD Director of Preservation on a case-by-case basis. Expenses paid from the Operating Reserve must be tracked, itemized, and available for MOHCD review. If any expenses paid from the Operating Reserve and are not (i) preapproved items within the scope of the operating budget, or (ii) items approved by the MOHCD Director of Preservation on a case-by-case basis, MOHCD may deduct non-approved expenses from the developer fee that may be allocated at permanent conversion following the 24-month acquisition and rehabilitation loan period.

#### ARTICLE 13 **DISTRIBUTIONS**.

- 13.1 <u>Definition</u>. "Distributions" refers to cash or other benefits received as Project Income from the operation of the Project and available to be distributed to Borrower or any party having a beneficial interest in the Project, but does not include reasonable payments for property management, asset management or other services performed in connection with the Project.
  - 13.2 Conditions to Distributions. [Reserved.]
- 13.3 <u>Prohibited Distributions</u>. No Distribution may be made during the term of this Agreement.
  - 13.4 [Reserved.]

#### ARTICLE 14 SYNDICATION PROCEEDS.

14.1 <u>Distribution and Use</u>. If Borrower is a limited partnership or limited liability company, and unless otherwise approved by the City in writing, Borrower must allocate, distribute and pay or cause to be allocated, distributed and paid all net syndication proceeds and all loan and grant funds as specified in the Table. Borrower must notify the City of the receipt and disposition of any net syndication proceeds received by Borrower during the term of this Agreement.

#### ARTICLE 15 DEVELOPER FEES.

15.1 <u>Amount</u>. Borrower is entitled to receive fees from the Loan in a total amount not to exceed <u>One Hundred Five Thousand and No/Dollars</u> (\$105,000.00) for developing the Project ("Developer Fees"), payable at Project acquisition. Additional developer fees in an amount not to exceed <u>Six Hundred Forty Thousand and No/Dollars</u> (\$640,000.000) may be available when the Project converts to permanent financing, in City's discretion.

#### ARTICLE 16 TRANSFERS.

16.1 Permitted Transfers/Consent. Borrower may not cause or permit any voluntary transfer, assignment or encumbrance of all or any portion of its interest in the Site or Project or of any ownership interests in Borrower, or lease or permit a sublease on all or any part of the Project, other than: (a) leases, subleases or occupancy agreements to occupants of Units; or (b) leases, subleases, or occupancy agreements for the Commercial Space with City's prior approval; (c) security interests for the benefit of lenders securing loans for the Project as approved by the City on terms and in amounts as approved by City in its reasonable discretion. Any other transfer, assignment, encumbrance or lease without the City's prior written consent will be voidable and, at the City's election, constitute an Event of Default under this Agreement. The City's consent to any specific assignment, encumbrance, lease or other transfer will not constitute its consent to any subsequent transfer or a waiver of any of the City's rights under this Agreement.

#### ARTICLE 17 INSURANCE AND BONDS.

17.1 <u>Borrower's Insurance</u>. Subject to approval by the City's Risk Manager of the insurers and policy forms, Borrower must obtain and maintain, or cause to be obtained and maintained, insurance and bonds as set forth in **Exhibit L** throughout the Compliance Term of this Agreement at no expense to the City.

#### ARTICLE 18 GOVERNMENTAL APPROVALS.

18.1 <u>Compliance</u>. Borrower covenants that it has obtained or will obtain in a timely manner and comply with all federal, state and local governmental approvals required by Law to be obtained for the Project. Subject to **Section 23.1**, this Section does not prohibit Borrower from contesting any interpretation or application of Laws in good faith and by appropriate proceedings.

#### ARTICLE 19 DEFAULT.

- 19.1 <u>Event of Default</u>. Any material breach by Borrower of any covenant, agreement, provision or warranty contained in this Agreement or in any of the City Documents that remains uncured upon the expiration of any applicable notice and cure periods contained in any City Document will constitute an "Event of Default," including the following:
- (a) Borrower fails to make any payment required under this Agreement within ten (10) days after the date when due; or

- (b) Any lien is recorded against all or any part of the Site or the Project without the City's prior written consent, whether prior or subordinate to the lien of the Deed of Trust or the Declaration of Restrictions, and the lien is not removed from title or otherwise remedied to the City's satisfaction within thirty (30) days after Borrower's receipt of written notice from the City to cure the default, or, if the default cannot be cured within a 30-day period, Borrower will have sixty (60) days to cure the default, or any longer period of time deemed necessary by the City, *provided that* Borrower commences to cure the default within the 30-day period and diligently pursues the cure to completion; or
- (c) Borrower fails to perform or observe any other term, covenant or agreement contained in any City Document, and the failure continues for thirty (30) days after Borrower's receipt of written notice from the City to cure the default, or, if the default cannot be cured within a 30-day period, Borrower will have sixty (60) days to cure the default, or any longer period of time deemed necessary by the City, *provided that* Borrower commences to cure the default within the 30-day period and diligently pursues the cure to completion; or
- (d) Any representation or warranty made by Borrower in any City Document proves to have been incorrect in any material respect when made; or
- (e) All or a substantial or material portion of the improvements on the Site is damaged or destroyed by fire or other casualty, and the City has determined upon restoration or repair that the security of the Deed of Trust has been impaired or that the repair, restoration or replacement of the improvements in accordance with the requirements of the Deed of Trust is not economically practicable or is not completed within two (2) years of the receipt of insurance proceeds; or all or a substantial or material portion of the improvements is condemned, seized or appropriated by any non-City Governmental Agency or subject to any action or other proceeding instituted by any non-City Governmental Agency for any purpose with the result that the improvements cannot be operated for their intended purpose; or
- (f) Borrower is dissolved or liquidated or merged with or into any other entity; or, if Borrower is a corporation, partnership, limited liability company or trust, Borrower ceases to exist in its present form and (where applicable) in good standing and duly qualified under the laws of the jurisdiction of formation and California for any period of more than ten (10) days; or, if Borrower is an individual, Borrower dies or becomes incapacitated; or all or substantially all of the assets of Borrower are sold or otherwise transferred except as permitted under **Section 16.1**; or
- (g) Without the City's prior written consent, Borrower assigns or attempts to assign any rights or interest under any City Document, whether voluntarily or involuntarily, except as permitted under **Section 16.1**; or
- (h) Without the City's prior written consent, Borrower voluntarily or involuntarily assigns or attempts to sell, lease, assign, encumber or otherwise transfer all or any portion of the ownership interests in Borrower or of its right, title or interest in the Project or the Site except as permitted under **Article 16**; or

- (i) Without the City's prior written consent, Borrower transfers, or authorizes the transfer of, funds in any Account required or authorized under this Agreement; or
- (j) The Deed of Trust or the Declaration of Restrictions ceases to constitute a valid and indefeasible perfected lien on the Site and improvements, subject only to Permitted Exceptions; or
- (k) Borrower is subject to an order for relief by the bankruptcy court, or is unable or admits in writing its inability to pay its debts as they mature or makes an assignment for the benefit of creditors; or Borrower applies for or consents to the appointment of any receiver, trustee or similar official for Borrower or for all or any part of its property (or an appointment is made without its consent and the appointment continues undischarged and unstayed for sixty (60) days); or Borrower institutes or consents to any bankruptcy, insolvency, reorganization, arrangement, readjustment of debt, dissolution, custodianship, conservatorship, liquidation, rehabilitation or similar proceeding relating to Borrower or to all or any part of its property under the laws of any jurisdiction (or a proceeding is instituted without its consent and continues undismissed and unstayed for more than sixty (60) days); or any judgment, writ, warrant of attachment or execution or similar process is issued or levied against the Site, the improvements or any other property of Borrower and is not released, vacated or fully bonded within sixty (60) days after its issue or levy; or
- (l) Any material adverse change occurs in the financial condition or operations of Borrower, such as a loss of services funding or rental subsidies, that has a material adverse impact on the Project; or
- (m) Borrower fails to make any payments or disbursements required to bring the Loan in balance after the City determines that the Loan is out of balance; or
- (n) Borrower ceases rehabilitation or construction of the Project for a period of fifteen (15) consecutive working days, and the cessation is not excused under **Section 19.3**; or
- (o) Borrower is in default of its obligations with respect to any funding obligation (other than the Loan) for the Project, and the default remains uncured following the expiration of any applicable cure periods; or
- (p) Borrower is in default of its obligations under any other agreement entered into with the City and County of San Francisco, and the default remains uncured following the expiration of any applicable cure periods.
- 19.2 <u>Remedies</u>. During the pendency of an uncured Event of Default, the City may exercise any right or remedy available under this Agreement or any other City Document or at law or in equity. All of the City's rights and remedies following an Event of Default are cumulative, including:

- (a) The City at its option may declare the unpaid principal balance of the Note, together with default interest as provided in the Note and any other charges due under the Note and the other City Documents, immediately due and payable without protest, presentment, notice of dishonor, demand or further notice of any kind, all of which Borrower expressly waives.
- (b) The City at its option may terminate all commitments to make Disbursements or to release the Site from the Deed of Trust or the Declaration of Restrictions, or, without waiving the Event of Default, the City may determine to make further Disbursements or to release all or any part of the Site from the Deed of or the Declaration of Restrictions upon terms and conditions satisfactory to the City in its sole discretion.
- (c) The City may perform any of Borrower's obligations in any manner, in the City's reasonable discretion.
- (d) The City, either directly or through an agent or court-appointed receiver, may take possession of the Project and enter into contracts and take any other action the City deems appropriate to complete or construct all or any part of the improvements, subject to modifications and changes in the Project the City deems appropriate.
- (e) The City may apply to any court of competent jurisdiction for specific performance, or an injunction against any violation, of this Agreement or for any other remedies or actions necessary or desirable to correct Borrower's noncompliance with this Agreement.
- (f) Upon the occurrence of an Event of Default described in **Section 19.1(k)**, the unpaid principal balance of the Note, together with default interest as provided in the Note and any other charges due under the Note and the other City Documents, will become due and payable automatically.
- (g) All costs, expenses, charges and advances of the City in exercising its remedies or to protect the Project will be deemed to constitute a portion of the principal balance of the Note, even if it causes the principal balance to exceed the face amount of the Note, unless Borrower reimburses the City within ten (10) days of the City's demand for reimbursement.
- 19.3 Force Majeure. The occurrence of any of the following events will excuse performance of any obligations of the City or Borrower rendered impossible to perform while the event continues: strikes; lockouts; labor disputes; acts of God; inability to obtain labor, materials or reasonable substitutes for either; governmental restrictions, regulations or controls; judicial orders; enemy or hostile governmental actions; civil commotion; fire or other casualty and other causes beyond the control of the party obligated to perform. The occurrence of a force majeure event will excuse Borrower's performance only in the event that Borrower has provided notice to the City within thirty (30) days after the occurrence or commencement of the event or events, and Borrower's performance will be excused for a period ending thirty (30) days after the termination of the event giving rise to the delay.

#### ARTICLE 20 REPRESENTATIONS AND WARRANTIES.

- 20.1 <u>Borrower Representations and Warranties</u>. As a further inducement for the City to enter into this Agreement, Borrower represents and warrants as follows:
- (a) The execution, delivery and performance of the City Documents will not contravene or constitute a default under or result in a lien upon assets of Borrower under any applicable Law, any Charter Document of Borrower or any instrument binding upon or affecting Borrower, or any contract, agreement, judgment, order, decree or other instrument binding upon or affecting Borrower.
- (b) When duly executed, the City Documents will constitute the legal, valid and binding obligations of Borrower. Borrower hereby waives any defense to the enforcement of the City Documents related to alleged invalidity of the City Documents.
- (c) No action, suit or proceeding is pending or threatened that might affect Borrower or the Project adversely in any material respect.
- (d) Borrower is not in default under any agreement to which it is a party, including any lease of real property.
- (e) None of Borrower, Borrower's principals or Borrower's general contractor has been suspended or debarred by the Department of Industrial Relations or any Governmental Agency, nor has Borrower, any of its principals or its general contractor been suspended, disciplined or prohibited from contracting with any Governmental Agency.
- (f) The Loan is in balance, and the Funding Amount, together with all other committed sources of financing for the Project, are sufficient to complete the Project in accordance with this Agreement.
- (g) All statements and representations made by Borrower in connection with the Loan remain true and correct as of the date of this Agreement.

### ARTICLE 21 NOTICES.

21.1 <u>Written Notice</u>. All notices required by this Agreement must be made in writing and may be communicated by personal delivery, by a nationally recognized courier that obtains receipts, facsimile (if followed within one (1) business day by first class mail) or by United States certified mail, postage prepaid, return receipt requested. Delivery will be deemed complete as of the earlier of actual receipt (or refusal to accept proper delivery) or five (5) days after mailing, *provided that* any notice that is received after 5 p.m. on any day or on any weekend or holiday will be deemed to have been received on the next succeeding business day. Notices must be addressed as follows:

To the City: Mayor's Office of Housing and Community Development

1 South Van Ness Avenue, 5<sup>th</sup> Floor

San Francisco, CA 94103

Attn: Director

To Borrower: 629 POST, LLC

401 Van Ness Avenue, Suite 313

San Francisco, CA 94102

or any other address a party designates from time to time by written notice sent to the other party in manner set forth in this Section.

21.2 <u>Required Notices</u>. Borrower agrees to provide notice to the City in accordance with **Section 21.1** of the occurrence of any change or circumstance that: (a) will have an adverse effect on the physical condition or intended use of the Project; (b) causes the Loan to be out of balance; or (c) will have a material adverse effect on Borrower's operation of the Property or ability to repay the Loan.

#### ARTICLE 22 HAZARDOUS SUBSTANCES.

- 22.1 Borrower's Representations. Borrower represents and warrants to the City that, to the best of Borrower's actual knowledge, without independent investigation or inquiry as of the Agreement Date, the following statements are true and correct except as disclosed in the Phase I Environmental Assessment Report, conducted by AEW Engineering, Inc., dated August 1, 2022, and the summary Report for Non-destructive Limited Hazardous Materials Survey, conducted by SCA Environmental Inc., dated July 15, 2022 or otherwise in writing: (a) the Site is not in violation of any Environmental Laws; (b) the Site is not now, nor has it been, used for the manufacture, use, storage, discharge, deposit, transportation or disposal of any Hazardous Substances, except in limited quantities customarily used in residences and offices and in compliance with Environmental Laws; (c) the Site does not consist of any landfill or contain any underground storage tanks; (d) the improvements on the Site do not consist of any asbestoscontaining materials or building materials that contain any other Hazardous Substances; (e) no release of any Hazardous Substances in the improvements on the Site has occurred or in, on, under or about the Site; and (f) the Site is not subject to any claim by any Governmental Agency or third party related to any Environmental Activity or any inquiry by any Governmental Agency (including the California Department of Toxic Substances Control and the Regional Water Quality Control Board) with respect to the presence of Hazardous Substances in the improvements on the Site or in, on, under or about the Site, or the migration of Hazardous Substances from or to other real property.
- 22.2 <u>Covenant</u>. Unless the City otherwise consents in writing, at all times from and after the date of this Agreement, at its sole expense, Borrower must: (a) remediate asbestos and lead containing materials or deliver an O&M Program for management of identified asbestos and lead containing materials to MOHCD within 60 days of construction completion; (b) comply with all applicable Environmental Laws relating to the Site and the Project, and not engage in or

otherwise permit the occurrence of any Environmental Activity in violation of any applicable Environmental Laws or that is not customary and incidental to the intended use of the Site, *provided that* nothing contained in this Section will prevent Borrower from contesting, in good faith and by appropriate proceedings, any interpretation or application of Environmental Laws; and (c) deliver to the City notice of the discovery by Borrower of any event rendering any representation contained in this Section incorrect in any respect promptly following Borrower's discovery.

#### ARTICLE 23 INDEMNITY.

23.1 Borrower's Obligations. Borrower must Indemnify the City and its respective officers, agents and employees (individually or collectively, an "Indemnitee") against any and all Losses arising out of: (a) any default by Borrower in the observance or performance of any of Borrower's obligations under the City Documents (including those covenants set forth in Article 22 above); (b) any failure of any representation by Borrower to be correct in all respects when made; (c) injury or death to persons or damage to property or other loss occurring on or in connection with the Site or the Project, whether caused by the negligence or any other act or omission of Borrower or any other person or by negligent, faulty, inadequate or defective design, building, construction, rehabilitation or maintenance or any other condition or otherwise; (d) any claim of any surety in connection with any bond relating to the construction or rehabilitation of any improvements or offsite improvements; (e) any claim, demand or cause of action, or any action or other proceeding, whether meritorious or not, brought or asserted against any Indemnitee that relates to or arises out of the City Documents, the Loan, the Site or the Project or any transaction contemplated by, or the relationship between Borrower and the City or any action or inaction by the City under, the City Documents; (f) the occurrence, before the expiration of the Compliance Term, of any Environmental Activity or any failure of Borrower or any other person to comply with all applicable Environmental Laws relating to the Project or the Site; (g) the occurrence, after the Compliance Term, of any Environmental Activity resulting directly or indirectly from any Environmental Activity occurring before the Compliance Term; (h) any liability of any nature arising from Borrower's contest of or relating to the application of any Law, including any contest permitted under Sections 9.1, 18.1 and 22.2; or (i) any claim, demand or cause of action, or any investigation, inquiry, order, hearing, action or other proceeding by or before any Governmental Agency, whether meritorious or not, that directly or indirectly relates to, arises from or is based on the occurrence or allegation of any of the matters described in clauses (a) through (h) above, provided that no Indemnitee will be entitled to indemnification under this Section for matters caused solely by its own gross negligence or willful misconduct. In the event any action or proceeding is brought against an Indemnitee by reason of a claim arising out of any Loss for which Borrower has indemnified the Indemnitees, upon written notice, Borrower must answer and otherwise defend the action or proceeding using counsel approved in writing by the Indemnitee at Borrower's sole expense. Each Indemnitee will have the right, exercised in its sole discretion, but without being required to do so, to defend, adjust, settle or compromise any claim, obligation, debt, demand, suit or judgment against the Indemnitee in connection with the matters covered by this Agreement. The provisions of this Section will survive the repayment of the Loan and/or termination of this Agreement.

23.2 <u>No Limitation</u>. Borrower's obligations under **Section 23.1** are not limited by the insurance requirements under this Agreement.

#### ARTICLE 24 GENERAL PROVISIONS.

- 24.1 <u>Subordination</u>. The Deed of Trust may be subordinated to other financing secured by and used for development of the Project (in each case, a "Senior Lien"), but only if MOHCD determines, in its sole discretion, that subordination is necessary to secure adequate acquisition, construction, rehabilitation and/or permanent financing to ensure the viability of the Project. Following review and approval by MOHCD and approval as to form by the City Attorney's Office, the Director of MOHCD or his/her successor or designee will be authorized to execute any approved subordination agreement without the necessity of any further action or approval.
- 24.2 <u>No Third Party Beneficiaries</u>. Nothing contained in this Agreement, nor any act of the City, may be interpreted or construed as creating the relationship of third party beneficiary, limited or general partnership, joint venture, employer and employee, or principal and agent between the City and Borrower or Borrower's agents, employees or contractors.
- 24.3 <u>No Claims by Third Parties</u>. Nothing contained in this Agreement creates or justifies any claim against the City by any person or entity with respect to the purchase of materials, supplies or equipment, or the furnishing or the performance of any work or services with respect to the Project. Borrower must include this requirement as a provision in any contracts for the development of the Project.
- 24.4 <u>Entire Agreement</u>. This Agreement and its Exhibits incorporate the terms of all agreements made by the City and Borrower with regard to the subject matter of this Agreement. No alteration or variation of the terms of this Agreement will be valid unless made in writing and signed by the parties hereto. No oral understandings or agreements not incorporated herein will be binding on the City or Borrower.
- 24.5 <u>City Obligations</u>. The City's sole obligation under this Agreement is limited to providing the Funds as described in this Agreement, up to the Funding Amount. Under no circumstances, including breach of this Agreement, will the City be liable to Borrower for any special or consequential damages arising out of actions or failure to act by the City in connection with any of the City Documents.
- 24.6 <u>Borrower Solely Responsible</u>. Borrower is an independent contractor with the right to exercise full control of employment, direction, compensation and discharge of all persons assisting in the performance contemplated under this Agreement. Borrower is solely responsible for: (a) its own acts and those of its agents, employees and contractors and all matters relating to their performance, including compliance with Social Security, withholding and all other Laws governing these matters and requiring that contractors include in each contract that they will be solely responsible for similar matters relating to their employees; (b) any losses or damages incurred by Borrower, any of its contractors or subcontractors and the City and its officers, representatives, agents and employees on account of any act, error or

omission of Borrower in the performance of this Agreement or any other City Document and the development and operation of the Project; and (c) all costs and expenses relating to Borrower's performance of obligations under the City Documents, the delivery to the City of documents, information or items under or in connection with any of the City Documents and taxes, fees, costs or other charges payable in connection with the execution, delivery, filing and/or recording of any City Document or document required under any City Document.

- 24.7 <u>No Inconsistent Agreements</u>. Borrower warrants that it has not executed and will not execute any other agreement(s) with provisions materially contradictory or in opposition to the provisions of this Agreement.
- 24.8 <u>Inconsistencies in City Documents</u>. In the event of any conflict between the terms of this Agreement and any other City Document, the terms of this Agreement control unless otherwise stated; *provided*, *however*, that any provision in this Agreement in conflict with any Law will be interpreted subject to that Law.
- 24.9 <u>Governing Law</u>. This Agreement is governed by California law without regard to its choice of law rules.
- 24.10 <u>Joint and Several Liability</u>. If Borrower consists of more than one person or entity, each is jointly and severally liable to the City for the faithful performance of this Agreement.
- 24.11 <u>Successors</u>. Except as otherwise limited herein, the provisions of this Agreement bind and inure to the benefit of the undersigned parties and their heirs, executors, administrators, legal representatives, successors and assigns. This provision does not relieve Borrower of its obligation under the City Documents to obtain the City's prior written consent to any assignment or other transfer of Borrower's interests in the Loan, the Site or the ownership interests in Borrower.
- 24.12 Attorneys' Fees. If any legal action is commenced to enforce any of the terms of this Agreement or rights arising from any party's actions in connection with this Agreement, the prevailing party will have the right to recover its reasonable attorneys' fees (including allocated fees of the City Attorney's Office) and costs of suit from the other party, whether incurred in a judicial, arbitration, mediation or bankruptcy proceeding or on appeal. For the purposes of this Agreement, reasonable fees of attorneys in the City Attorney's office will be based on the fees regularly charged by private attorneys with the equivalent number of years of experience in the subject matter of law for which the City Attorney's services were rendered, who practice in the City of San Francisco in law firms with approximately the same number of attorneys as employed by the City Attorney's Office. An award of attorneys' fees and costs will bear interest at the default rate under the Note from the date of the award until paid.
- 24.13 <u>Severability</u>. The invalidity or unenforceability of any one or more provisions of this Agreement will in no way affect any other provision.

- 24.14 <u>Time</u>. Time is of the essence in this Agreement. Whenever the date on which an action must be performed falls on a Saturday, Sunday or federal holiday, the date for performance will be deemed to be the next succeeding business day.
- 24.15 <u>Further Assurances</u>. Borrower agrees to: (a) pursue in an effective and continuous manner; (b) use best efforts to achieve; and (c) take all actions reasonably required by the City from time to time to confirm or otherwise carry out the purpose of this Agreement.
- 24.16 <u>Binding Covenants</u>. The provisions of the City Documents constitute covenants running with the land and will be binding upon Borrower and Borrower's successors and assigns, and all parties having or acquiring any right, title or interest in whatever form, including leasehold interests, in or to any part of the Property, except that the same will terminate and become void automatically at the expiration of the Compliance Term of this Agreement. Any attempt to transfer any right, title or interest in the Property in violation of these covenants will be void.
- 24.17 <u>Consent</u>. Except as expressly provided otherwise, whenever consent or approval of a party is required in any City Document, that party agrees not to withhold or delay its consent or approval unreasonably.
- 24.18 <u>Counterparts</u>. This Agreement may be executed in any number of counterparts, all of which will constitute but one agreement.
- 24.19 <u>Borrower's Personnel</u>. The Project shall be implemented only by competent personnel under the direction and supervision of Borrower.
- 24.20 <u>Borrower's Board of Directors</u>. Borrower shall at all times be governed by a legally constituted and fiscally responsible board of directors. Such board of directors shall meet regularly and maintain appropriate membership, as established in Borrower's bylaws and other governing documents, and shall adhere to applicable provisions of federal, state and local laws governing nonprofit corporations. Borrower's board of directors shall exercise such oversight responsibility with regard to this Agreement as is necessary to ensure full and prompt performance by Borrower of its obligations under this Agreement.
- 24.21 <u>Exhibits</u>. The following exhibits are attached to this Agreement and incorporated by reference:

#### **EXHIBITS**

- A Schedules of Income and Rent Restrictions
- B-1 Table of Sources and Uses of Funds
- B-2 Annual Operating Budget
- B-3 20-Year Cash Flow Proforma
- C Form of Tenant Income Certification
- D Reserved
- E Governmental Requirements

- F
- G
- Η
- Lobbying/Debarment Certification Form Form of Annual Monitoring Report Tenant Selection Plan Policy MOHCD Tenant Screening Criteria Policy I
- J Reserved
- K Reserved
- L
- Insurance Requirements MOHCD Residual Receipts Policy M

IN WITNESS WHEREOF, the parties hereto have executed this Agreement at San Francisco, California as of the date first written above.

THE CITY:	BORROWER:
CITY AND COUNTY OF SAN FRANCISCO, a municipal corporation	629 POST, LLC, a California limited liability corporation
By: London N. Breed Mayor	By: Swords to Plowshares Veterans Rights Organization, a California nonprofit public benefit corporation Its: Manager and Sole Member
By: Eric D. Shaw Director, Mayor's Office of Housing and Community Development	By: Name: Michael Blecker Title: Executive Director
APPROVED AS TO FORM:	
DAVID CHIU City Attorney	
By: Deputy City Attorney	

#### **EXHIBIT A**

#### Schedules of Income and Rent Restrictions

- 1. Income and Rent Restrictions
  - a. Required Rents for the Units occupied by Existing Tenants as of the Agreement Date are as follows:

Unit Number	Unit Size	Rent (monthly payments) as
		of the Agreement Date
305	SRO + in-unit	\$641
303	bathroom	ΨΟΨΙ
402	SRO + in-unit	\$727
402	bathroom	\$737
600	SRO + in-unit	\$2,203
000	bathroom	\$2,203
602	SRO + in-unit	\$727
602	bathroom	\$737
600	SRO + in-unit	¢1.850
608	bathroom	\$1,850

Subsidy Type	Unit Size	Rent (monthly payments) as of the no later than sixty (60) days after Construction Completion
Safe Haven	SRO + in-unit bathroom	\$2,800
HUD-VASH	SRO + in-unit bathroom	\$2,658
Contiuum of Care/ Shelter + Care UD- VASH	SRO + in-unit bathroom	\$1,586

b. After the Agreement Date, each Unit that becomes vacant (but not those Units that are re-occupied by Existing Tenants moving back in after their current Units are rehabilitated) shall not be required to be leased until sixty (60) days after Construction Completion. Sixty (60) days after Construction Completion, each Unit that is or becomes vacant shall be occupied by Veteran Tenants. If the Unit is not occupied by Veteran Tenants, Rent for each Unit that becomes vacant shall be set at an amount no greater than the lesser of (i) Median Income Rent or (ii) 20% below the market rents of comparable units as approved by MOHCD.

## 2. Reserved

# EXHIBIT B-1 Table of Sources and Uses of Funds

Attached.

MOHCD Proforma - Permanent Financing Sources Uses of Funds

Application Date: Project Name: Project Address:	629 Post		# Units: # Bedrooms: # Beds:	64	]	Small Sites Project						
Project Sponsor:		shares Veterans	Rights Organiza									
SOURCES	30,125,225				-	-	Total Sources 30,385,225					
USES Name of Sources: Perm loans total:		S2P Equity	SFHAF				]					
ACQUISITION	40.040.000	00.000	200,000			1	40.000.000	Perm loan amount is more than bridge loan(s) by: 30185224.82	2			
Acquisition cost or value Legal / Closing costs / Broker's Fee	13,340,000 300,000	60,000	200,000				300,000	\$13.6M acquisition cost				
Holding Costs Transfer Tax	20,000 102,000						20,000 102,000					
TOTAL ACQUISITION	13,762,000	60,000	200,000	0	0	0	14,022,000					
CONSTRUCTION (HARD COSTS)									-			
* Unit Construction/Rehab  * Commercial Shell Construction	10,438,731						0					
* Demolition Environmental Remediation							0					
* Onsight Improvements/Landscaping     * Offsite Improvements							0		Construction line item costs			
* Infrastructure Improvements Parking							0	HOPE SF/OCII costs for streets etc.	as a % of hard costs			
GC Bond Premium/GC Insurance/GC Taxes GC Overhead & Profit	1,618,003						1,618,003		0.0% 13.4%			
CG General Conditions Sub-total Construction Costs	12,056,735	0	0	0	0	0	12,056,735		0.0%			
Design Contingency (remove at DD) Bid Contingency (remove at bid)							0	5% up to \$30MM HC, 4% \$30-\$45MM, 3% \$45MM+	0.0%			
Plan Check Contingency (remove/reduce during Plan Re Hard Cost Construction Contingency	eview) 2,411,347						2 411 247	5% up to \$30MM HC, 4% \$30-\$45MM, 3% \$45MM+ 4% up to \$30MM HC, 3% \$30-\$45MM, 2% \$45MM+ 5% new construction / 15% rehab	0.0%			
Sub-total Construction Contingencies TOTAL CONSTRUCTION COSTS	2,411,347	0	0	0		0	2,411,347		20.0 /6			
SOFT COSTS	14,468,082	U	U		U	U	14,468,082					
Architecture & Design								O. MOUDDARF For Ordeline	-			
Architect design fees	129,000						129,000	See MOHCD A&E Fee Guidelines: http://sfmohcd.org/documents-reports-and-forms				
Design Subconsultants to the Architect (incl. Fees) Architect Construction Admin	133,500 72,000						133,500 72,000					
Reimbursables Additional Services	20,000 20,000						20,000 20,000					
Sub-total Architect Contract Other Third Party design consultants (not included	374,500	0	0	0	0	0		Consultants not covered under architect contract;				
under Architect contract)  Total Architecture & Design	374,500	0	0	0	0	0		name consultant type and contract amount				
Engineering & Environmental Studies Survey	5,000						5,000		1			
Geotechnical studies Phase I & II Reports	10,000 3,000						10,000	AEW Engineering (7/20/2022)				
CEQA / Environmental Review consultants NEPA / 106 Review	10,000 10,000						10,000 10,000					
CNA/PNA (rehab only) Other environmental consultants	5,000 6,492						5,000	Elizabeth MacLaughlin (8/19/2022) Hazmat Survey, SCA Environmental (8/19/2022)				
Total Engineering & Environmental Studies Financing Costs	49,492	0	0	0	0	0			-			
Construction Financing Costs Construction Loan Origination Fee	15,000						15,000		1			
Construction Loan Interest Title & Recording	14,500							Assume 7.5% interest				
CDLAC & CDIAC fees Bond Issuer Fees							0					
Other Bond Cost of Issuance Other Lender Costs (specify): Due Diligence	30,000						30,000					
Sub-total Const. Financing Costs		0	0	0	0	0						
Permanent Financing Costs Permanent Loan Origination Fee							0					
Credit Enhance. & Appl. Fee Title & Recording	50,000						50,000					
Sub-total Perm. Financing Costs Total Financing Costs		0 0	0 0	0		0 <b>0</b>						
Legal Costs  Borrower Legal fees	20,000						20,000					
Land Use / CEQA Attorney fees Tax Credit Counsel							0					
Bond Counsel Construction Lender Counsel							0					
Permanent Lender Counsel  * Other Legal (specify)	15,000						15,000 0					
Total Legal Costs Other Development Costs			0		0	0	35,000		-			
Appraisal Market Study	10,000						10,000					
* Insurance * Property Taxes	250,000 160,480						250,000 160,480					
Accounting / Audit  * Organizational Costs	15,000						15,000					
Entitlement / Permit Fees  * Marketing / Rent-up	35,000						35,000					
* Furnishings	120,000						120,000	\$2,000/unit; See MOHCD U/W Guidelines on: http://sfmohcd.org/documents-reports-and-forms				
PGE / Utility Fees TCAC App / Alloc / Monitor Fees	50,000 0						50,000 0					
* Financial Consultant fees Construction Management fees / Owner's Rep	35,000 51,000						35,000 51,000					
Security during Construction  * Relocation	67,500						67,500	Assume 5 tenants, \$150/day, 90 days				
PASS Monitoring & Servicing Fees 3% Simple Interest	0						0		Total Soft Cost			
Other (specify)  Total Other Development Costs	793,980		0	0	0	0	0		Contingency as % of Total			
Soft Cost Contingency Contingency (Arch, Eng, Fin, Legal & Other Dev)	136,247	0	0	0	0	0	136,247	Should be either 10% or 5% of total soft costs.	Soft Costs 10.0%			
TOTAL SOFT COSTS	1,498,719		0	0	0	0						
RESERVES  * Operating Reserves							0		1			
Replacement Reserves  * Tenant Improvements Reserves							0					
* Capitalized Operating Reserve	291,424						291,424	To cover operating defecit during acq/rehab period before lease up				
* Other (specify)  * Other (specify)	7.,.21						0					
TOTAL RESERVES	291,424	0	0	0	0	0			Ī			
DEVELOPER COSTS  Developer Fee - Cash-out Paid at Milestones	105,000						105,000		1			
	100,000						,500		-			

Developer Fee - Cash-out At Risk							0	
Commercial Developer Fee							0	
Developer Fee - GP Equity (also show as source)							0	
Developer Fee - Deferred (also show as source)							0	
								Need MOHCD approval for this cost, N/A for most
Development Consultant Fees							0	projects
Other (specify)							0	
TOTAL DEVELOPER COSTS	105,000	0	0	0	0	0	105,000	
TOTAL DEVELOPMENT COST	30,125,225	60,000	200,000	0	0	0	30,385,225	
Development Cost/Unit by Source	470,707	938	3,125	0	0	0	474,769	
Development Cost/Unit as % of TDC by Source	99.1%	0.2%	0.7%	0.0%	0.0%	0.0%	100.0%	
, , , , , , , , , , , , , , , , , , , ,								
Acquisition Cost/Unit by Source	208,438	938	3,125	0	0	0	212,500	
		777	*1*1	-	- 1	- 1	=:=,=,==	l .
Construction Cost (inc Const Contingency)/Unit By Source	226.064	0	0	0	0	0	226,064	
Construction Cost (inc Const Contingency)/SF	801.29	0.00	0.00	0.00	0.00	0.00	801.29	
Solida double Cook (inc. Containguncy), Ci	001.20	0.00	0.00	0.00	0.00	0.00	001.20	
*Possible non-eligible GO Bond/COP Amount:	11,398,135							
City Subsidy/Unit	470,707							
Sity Subsidy/Offit	470,707							
For Condit For the Bolisham	N/A							
ax Credit Equity Pricing: Construction Bond Amount:								
	N/A							
Construction Loan Term (in months):	N/A							
Construction Loan Interest Rate (as %):	N/A							
Small Sites								
Combined Loan to Value Ratio:							223%	
6 of Acquisition Cost by Source	98%	0%	1%	0%	0%	0%	100%	
Small Sites Maximum Developer Fee	720.000							

## EXHIBIT B-2

# Annual Operating Budget

Attached.

MOHCD Proforma - Year 1 Operating Budget

Application Date: 6/22/2022  'otal # Units: 64  irist Year of Operations (provide data assuming that ear 1 is a full year, i.e. 12 months of operations): 2025		Project Name: 629 Post Project Address: 629 Post Street Swords to Plowshares Veterans Rights Project Sponsor: Organization
mall Sites Project NCOME	Total	Comments
Residential - Tenant Rents	74,016	Links from 'Existing Proj - Rent Info' Worksheet
tesidential - Tenant Assistance Payments (Non-LOSP)	36.000	Links from 'Existing Proj - Rent Info' Worksheet from 'Commercial Op. Budget' Worksheet; Commercial to Residential allocation: 100°
esidential Parking	0	Links from 'Utilities & Other Income' Worksheet
liscellaneous Rent Income upportive Services Income	0	Links from 'Utilities & Other Income' Worksheet
terest Income - Project Operations	0	Links from 'Utilities & Other Income' Worksheet
aundry and Vending enant Charges		Links from 'Utilities & Other Income' Worksheet Links from 'Utilities & Other Income' Worksheet
liscellaneous Residential Income	0	Links from 'Utilities & Other Income' Worksheet
hther Commercial Income /ithdrawal from Capitalized Reserve (deposit to operating account)	142,746	from 'Commercial Op. Budget' Worksheet; Commercial to Residential allocation: 100
Gross Potential Income	252,762	Normalia de 100/ ef Tarant Danta
acancy Loss - Residential - Tenant Rents acancy Loss - Residential - Tenant Assistance Payments	0	Vacancy loss is 10% of Tenant Rents. #DIV/0!
acancy Loss - Commercial  EFFECTIVE GROSS INCOME PERATING EXPENSES	(9,000) 236,360	from 'Commercial Op. Budget' Worksheet; Commercial to Residential allocation: 100' PUPA: 3,693
lanagement lanagement Fee		1st Year to be set according to HUD schedule.
anagement ree sset Management Fee		
Sub-total Management Expenses alaries/Benefits	0	PUPA: 0
ffice Salaries		
anager's Salary	21,000	1/3 time manager
ealth Insurance and Other Benefits ther Salaries/Benefits	11,520 0	
dministrative Rent-Free Unit		DUDA: FOO
Sub-total Salaries/Benefits dministration	32,520	PUPA: 508
dvertising and Marketing		
ffice Expenses ffice Rent		
gal Expense - Property	3,000	
dit Expense ookkeeping/Accounting Services	3,000	
d Debts		
scellaneous Sub-total Administration Expenses	6,000	PUPA: 94
ilities		
ectricity ater	22,500 15,000	
as	7,500	
wer Sub-total Utilities	15,000 60,000	PUPA: 938
xes and Licenses		7 07 711 000
al Estate Taxes	80,240	
yroll Taxes		
scellaneous Taxes, Licenses and Permits Sub-total Taxes and Licenses	80,240	PUPA: 1,254
surance		·
operty and Liability Insurance delity Bond Insurance	57,600	
orker's Compensation		
rector's & Officers' Liability Insurance Sub-total Insurance	57,600	PUPA: 900
aintenance & Repair ayroll		
upplies		
ontracts arbage and Trash Removal		
ecurity Payroll/Contract		
VAC Repairs and Maintenance ehicle and Maintenance Equipment Operation and Repairs		
scellaneous Operating and Maintenance Expenses		
Sub-total Maintenance & Repair Expenses	0	PUPA: 0
upportive Services	0	
ommercial Expenses	0	from 'Commercial Op. Budget' Worksheet; Commercial to Residential allocation: 100
TAL OPERATING EXPENSES	236,360	PUPA: 3,693
eserves/Ground Lease Base Rent/Bond Fees		
ound Lease Base Rent	0	Provide additional comments here, if needed.
and Monitoring Fee eplacement Reserve Deposit		Annual PASS monitoring fee
perating Reserve Deposit		
her Required Reserve 1 Deposit her Required Reserve 2 Deposit		
quired Reserve Deposit/s, Commercial	0	from 'Commercial Op. Budget' Worksheet; Commercial to Residential allocation: 100' PUPA: Min DSCR-
Sub-total Reserves/Ground Lease Base Rent/Bond Fees	0	PUPA: Min DSCR: Mortgage Rate:
OTAL OPERATING EXPENSES (w/ Reserves/GL Base Rent/ Bond	236.360	
OTAL OPERATING EXPENSES (w/ Reserves/GL Base Rent/ Bondes)		PUPA: 3,693 Term (Years): Supportable 1st Mortgage Pmt:
OTAL OPERATING EXPENSES (w/ Reserves/GL Base Rent/ Bond es) ET OPERATING INCOME (INCOME minus OP EXPENSES)	0	PUPA: 3,693 Term (Years):
OTAL OPERATING EXPENSES (w/ Reserves/GL Base Rent/ Bond bes) ET OPERATING INCOME (INCOME minus OP EXPENSES) EBT SERVICE/MUST PAY PAYMENTS ("hard debt'/amortized loans	0	PUPA: 3,693  Term (Years): Supportable 1st Mortgage Amt: Proposed 1st Mortgage Amt: Proposed 1st Mortgage Amt: \$30,35
OTAL OPERATING EXPENSES (w/ Reserves/GL Base Rent/ Bond es)  ET OPERATING INCOME (INCOME minus OP EXPENSES)  EBT SERVICE/MUST PAY PAYMENTS ("hard debt"/amortized loans and Debt. First Lender  utd Debt. Second Lender (HCD Program 0.42% pwml. or other 2nd L	0   #N/A   #N/A	PUPA: 3,693  Supportable 1st Mortgage Pmt: PUPA: Supportable 1st Mortgage Amt: Proposed 1st Mortgage Amt: Proposed 1st Mortgage Amt: Supportable 1st Mortgage Amt: Provide additional comments here, if needed. Below Market Provide additional comments here, if needed.
OTAL OPERATING EXPENSES (w/ Reserves/GL Base Rent/ Bond es)  ET OPERATING INCOME (INCOME minus OP EXPENSES)  ET SERVICE/MUST PAY PAYMENTS ("hard debt"/amortized loans rid Debt. First Lender rid Debt. Second Lender (HCD Program 0.42% pyml, or other 2nd Lender) rid Debt. Third Lender (Other HCD Program or other 3nd Lender)	0 s) #N/A	PUPA: 3,693  Term (Years): Supportable 1st Mortgage Pmt: Supportable 1st Mortgage Amt: Proposed 1st Mortgage Amt: Proposed 1st Mortgage Amt: S30,38  Market Rate Provide additional comments here, if needed. Provide additional comments here, if needed.
OTAL OPERATING EXPENSES (w/ Reserves/GL Base Rent/ Bond es)  ET OPERATING INCOME (INCOME minus OP EXPENSES)  ET SERVICE/MUST PAY PAYMENTS ("hard debt"/amortized loans and Debt. First Lender  rd Debt. Second Lender (HCD Program 0.42% pyml, or other 2nd L rd Debt. Third Lender (Debt HCD Program, or other 3rd Lender)  rd Debt. Flourth Lender  rd Debt. Flourth Lender  rd Debt. Second Debt. Service Debt. Servi	0 s) #N/A d #N/A 0 0	PUPA: 3,693  Term (Years): Supportable 1st Mortgage Pmt: Supportable 1st Mortgage Amt: Proposed 1st Mortgage Amt: Proposed 1st Mortgage Amt: S30.36  Market Rate Provide additional comments here, if needed.
ATAL OPERATING EXPENSES (w/ Reserves/GL Base Rent/ Bond es)  ICT OPERATING INCOME (INCOME minus OP EXPENSES)  BIT SERVICE/MUST PAY PAYMENTS ("hard debt"/amortized loans red Debt. First Lender rid Debt. Second Lender (HCD Program 0.42% pymt, or other 2nd Lender of Debt. Third Lender (Other HCD Program, or other 3rd Lender) rid Debt. Third Lender (Other HCD Program, or other 3rd Lender) rid Debt. Fourth Lender (The Debt. Third Lender (The Debt. Third Lender) TOTAL HARD DEBT SERVICE	0 #N/A #N/A 0 0 0 #N/A	PUPA: 3,693  Supportable 1st Mortgage Pmt: Supportable 1st Mortgage Amt: Proposed 1st Mortgage Amt: Proposed 1st Mortgage Amt: Provide additional comments here, if needed.
ATAL OPERATING EXPENSES (w/ Reserves/GL Base Rent/ Bond es)  IT OPERATING INCOME (INCOME minus OP EXPENSES)  BY SERVICE/MUST PAY PAYMENTS ("hard debt"/amortized loans red Debt - First Lender red Debt - First Lender red Debt - Second Lender (HCD Program 0.42% pymt, or other 2nd Lender) red Debt - Third Lender (Other HCD Program, or other 3rd Lender) red Debt - Fourth Lender mmercial Hard Debt Service  TOTAL HARD DEBT SERVICE SSH FLOW (NOI minus DEBT SERVICE)	0 s) #N/A d #N/A 0 0	PUPA: 3,693  Term (Years): Supportable 1st Mortgage Pmt: Supportable 1st Mortgage Amt: Proposed 1st Mortgage Amt: Proposed 1st Mortgage Amt: S30.36  Market Rate Provide additional comments here, if needed.
OTAL OPERATING EXPENSES (w/ Reserves/GL Base Rent/ Bond es)  ET OPERATING INCOME (INCOME minus OP EXPENSES)  BIT SERVICE/MUST PAY PAYMENTS ("hard debt"/amortized loans and Debt - First Lender and Debt - First Lender and Debt - Third Lender (HCD Program 0.42% pymt, or other 2nd Lender) and Debt - Third Lender (Other HCD Program, or other 3rd Lender) and Debt - Fourth Lender minercial Hard Debt Service  TOTAL HARD DEBT SERVICE  SISH FLOW (NOI minus DEBT SERVICE)  BES OF CASH FLOW BELOW (This row also shows DSCR.)  BES THAT PRECDE MOHOD DEBT SERVICE IN WATERFALL	0 #N/A #N/A #N/A #N/A	PUPA: 3,693  Term (Years): Supportable 1st Mortgage Pmt: Supportable 1st Mortgage Amt: Proposed 1st Mortgage Amt: Proposed 1st Mortgage Amt: S30.36  Market Rate Provide additional comments here, if needed.
OTAL OPERATING EXPENSES (w/ Reserves/GL Base Rent/ Bond es)  ET OPERATING INCOME (INCOME minus OP EXPENSES)  ET SERVICE/MUST PAY PAYMENTS ("hard debt"/amortized loans and Debt - First Lender  rd Debt - Tirst Lender  rd Debt - Second Lender (HCD Program 0.42% pyml, or other 2nd L and Debt - Florth Lender  rd Debt - Fourth Lender  TOTAL HARD DEBT SERVICE  SASH FLOW (NOI minus DEBT SERVICE)  SES OF CASH FLOW BELOW (This row also shows DSCR.)  SES THAT PRECEDE MOHCD DEBT SERVICE IN WATERFALL  Geowth-eliner * Asset Mgt (fee (uncommon in new projects, see policy))	0 #N/A #N/A #N/A #N/A	PUPA: 3,693  Term (Years): Supportable 1st Mortgage Pmt: Supportable 1st Mortgage Amt: Proposed 1st Mortgage Amt: Proposed 1st Mortgage Amt: S30.36  Market Rate Provide additional comments here, if needed.
OTAL OPERATING EXPENSES (w/ Reserves/GL Base Rent/ Bond ees)  ET OPERATING INCOME (INCOME minus OP EXPENSES)  EBT SERVICE/MUST PAY PAYMENTS ("hard debt"/amortized loans and Debt - First Lender and Debt - Second Lender (HCD Program 0.42% pyml, or other 2nd L ard Debt - Third Lender (Other HCD Program, or other 3rd Lender) and Debt - Fourth Lender  TOTAL HARD DEBT SERVICE  ASH FLOW (NOI minus DEBT SERVICE IN WATERFALL SES OF CASH FLOW BELOW (This row also shows DSCR.)  SES THAT PRECEDE MOHCD DEBT SERVICE IN WATERFALL CON-the-ling* Asset Mgt [Fee] (see policy for limits)  vintership Management Fee (see policy for limits)	0 #N/A #N/A #N/A #N/A	PUPA: 3,693  Term (Years): Supportable 1st Mortgage Pmt: Supportable 1st Mortgage Amt: Proposed 1st Mortgage Amt: Proposed 1st Mortgage Amt: S30.36  Market Rate Provide additional comments here, if needed.
OTAL OPERATING EXPENSES (w/ Reserves/GL Base Rent/ Bond es)  ET OPERATING INCOME (INCOME minus OP EXPENSES)  ET SERVICE/MUST PAY PAYMENTS ("hard debt"/amortized loans and Debt - First Lender  rd Debt - Trist Lender  rd Debt - Fourth Lender (Other HCD Program 0.42% pyml, or other 2nd L and Debt - Fourth Lender  rd Debt - Fourth Lender (Other HCD Program, or other 3rd Lender)  rd Debt - Fourth Lender  TOTAL HARD DEBT SERVICE  SASH FLOW (NOI minus DEBT SERVICE IN WATERFALL  SES THAT PRECEDE WOHCD DEBT SERVICE IN WATERFALL  Glewh-the-line" Asset Mgt [fee (uncommon in new projects, see policy for limits)  her Payments  n-amortizing Loan Print - Lender ( (select lender in commens field)	0 #N/A #N/A #N/A #N/A	PUPA: 3,693  Term (Years): Supportable 1st Mortgage Pmt: Supportable 1st Mortgage Amt: Proposed 1st Mortgage Amt: Proposed 1st Mortgage Amt: \$30,38  Market Rate Provide additional comments here; if needed.
OTAL OPERATING EXPENSES (w/ Reserves/GL Base Rent/ Bond es)  ET OPERATING INCOME (INCOME minus OP EXPENSES)  BIT SERVICE/MUST PAY PAYMENTS ("hard debt"/amortized loans ard Debt - Fist Lender  und Debt - Second Lender (HCD Program, or other 2nd Lard Debt - Theil Lender (Other HCD Program, or other 3rd Lender)  und Debt - Fourth Lender  untered Hand Debt Service  TOTAL HARD DEBT SERVICE  ASH FLOW (NOI minus DEBT SERVICE)  SESS OF CASH FLOW BELOW (This row also shows DSCR.)  SESS THAT PRECEDE MOHOD DEBT SERVICE in WATERFALL  elow-the-line* Asset Mgt fee (uncommon in new projects, see policy)  tranship Management Fee (see policy for limits)  sestor Service Fee (aka "LP Asset Mgt Fee") (see policy for limits)  her Payments  non-amortizing Loan Print - Lender 1 (select lender in comments field)	0 #N/A #N/A #N/A #N/A	PUPA: 3,693  Term (Years): Supportable 1st Mortgage Amt: Supportable 1st Mortgage Amt: Proposed 1st Mortgage Amt: Proposed 1st Mortgage Amt: Supportable 1st Mortgage Amt: Proposed 1st Mortgage Amt: Supportable 1st Mortgage Amt: Supportable 1st Mortgage Amt: Provide additional comments here, if needed.
OTAL OPERATING EXPENSES (w/ Reserves/GL Base Rent/ Bond es)  ET OPERATING INCOME (INCOME minus OP EXPENSES)  EST SERVICE/MUST PAY PAYMENTS ("hard debt"/amortized loans rid Debt. First Lender  rid Debt. Second Lender (HCD Program, or other 2nd Lender)  rid Debt. The Lender (HCD Program, or other 3rd Lender)  rid Debt. Flouth Lender (Diter HCD Program, or other 3rd Lender)  rid Debt. Flouth Lender  TOTAL HARD DEBT SERVICE  SH FLOW (NOI minus DEBT SERVICE TOTAL HARD DEBT SERVICE  SH FLOW (NOI minus DEBT SERVICE IN WATERFALL  BIOW-the-line* Asset Mgt fee (uncommon in new projects, see policy)  ridnership Management Fee (see policy for limits)  rin-amortizing Loan Print - Lender 1 (select lender in comments field)  ferred Developer Fee (Enter amt <= Max Fee from cell 1130)	#N/A #N/A	PUPA: 3,693  Term (Years): Supportable 1st Mortgage Pmt: Supportable 1st Mortgage Amt: Proposed 1st Mortgage Amt: Proposed 1st Mortgage Amt: Supportable 1st Mortgage Amt: Proposed 1st Mortgage Amt: Supportable 1st Mo
OTAL OPERATING EXPENSES (w/ Reserves/GL Base Rent/ Bond es)  ET OPERATING INCOME (INCOME minus OP EXPENSES)  BIT SERVICE/MUST PAY PAYMENTS ("hard debt"/amortized loans and Debt - First Lender, and Debt - First Lender, and Debt - First Lender, and Debt - Third Lender (HCD Program, or other 3rd Lender) and Debt - Third Lender (Other HCD Program, or other 3rd Lender) and Debt - Third Lender (The Debt Service)  TOTAL HARD DEBT SERVICE)  SES OF CASH FLOW BELOW (This row also shows DSCR.)  BES NAT PRECEDE MOHOD DEBT SERVICE IN WATERFALL elow-the-line" Asset Mgl fee (uncommon in new projects, see policy) trimership Management Fee (see policy for limits) estor Service Fee (aka "LP Asset Mgl Fee") (see policy for limits) bestor Service Fee (aka "LP Asset Mgl Fee") (see policy for limits) no-amortizing Loan Pmnt - Lender 1 (select lender in comments field) of mamortizing Loan Pmnt - Lender 2 (select lender in comments field) ferred Developer Fee (Enter amt <- Max Fee from cell 1130)  TOTAL PAYMENTS PRECEDING MOHOLD	#N/A #N/A	PUPA: 3,693  Term (Years): Supportable 1st Mortgage Amt: Supportable 1st Mortgage Amt: Proposed 1st Mortgage Amt: Proposed 1st Mortgage Amt: Supportable 1st Mortgage Amt: Proposed 1st Mortgage Amt: Supportable 1st Mortgage Amt: Supportable 1st Mortgage Amt: Provide additional comments here, if needed.
OTAL OPERATING EXPENSES (w/ Reserves/GL Base Rent/ Bond es)  ET OPERATING INCOME (INCOME minus OP EXPENSES)  EST SERVICE/MUST PAY PAYMENTS ("hard debt"/amortized loans and Debt - First Lender  rd Debt - Second Lender (HCD Program 0.42% pymt, or other 2nd L and Debt - Fourth Lender  rd Debt - Fourth Lender  memerical Hard Debt Service  TOTAL HARD DEBT SERVICE  ASH FLOW (NOI minus DEBT SERVICE)  SES OF CASH FLOW BELOW (This row also shows DSCR.)  SES THAT PRECEDE MOHCD DEBT SERVICE IN WATERFALL  elsow-the-lien" - Saset Ingli fee (uncommon in new projects, see policy)  rthership Management Fee (see policy for limits)  her Payments  mamortizing Loan Pmnt - Lender 2 (select lender in comments flets)  mamortizing Loan Pmnt - Lender 2 (select lender in comments flets)  TOTAL PAYMENTS PRECEDIM MOHCD  TOTAL PAYMENTS PRECEDIM MOHCD  SESIDUAL RECEIPTS (CASH FLOW minus PAYMENTS)	#N/A #N/A	PUPA: 3,693  Term (Years): Supportable 1st Mortgage Pmt: Supportable 1st Mortgage Amt: Proposed 1st Mortgage Amt: Proposed 1st Mortgage Amt: Supportable 1st Mortgage Amt: Proposed 1st Mortgage Amt: Supportable 1st Mo
OTAL OPERATING EXPENSES (w/ Reserves/GL Base Rent/ Bond es)  ET OPERATING INCOME (INCOME minus OP EXPENSES)  EBT SERVICE/MUST PAY PAYMENTS ("hard debt"/amortized loans and Debt. First Lender (Mitch Piccome) 4.2% pymt, or other 2nd Lard Debt. Thou Lender (Ditter HCD Program, or other 3rd Lender) and Debt. Fourth Lender Observation of the Commercial Hard Debt Service  TOTAL HARD DEBT SERVICE  ASH FLOW (NOI minus DEBT SERVICE IN WATERFALL CON-the-line" Asset Mgt [se (uncommon in new projects, see policy) attnership Management Fee (see policy for limits) westor Service Fee (alka "LP Asset Mgt Fee") (see policy for limits) her Payments  non-amortizing Loan Print - Lender 1 (select lender in comments field) on-amortizing Loan Print - Lender 1 (select lender in comments field) selerted Developer Fee (Enter amt <= Max Fee from cell 1130)  TOTAL PAYMENTS PRECEDING MOHCD SEIDUAL RECEIPTS (CASH FLOW minus PAYMENTS RECEDING MOHCD)  Residual Receipts Calculation	0 #N/A #N/A #N/A	PUPA: 3,693  Term (Years): Supportable 1st Mortgage Pmt: Supportable 1st Mortgage Amt: Proposed 1st Mortgage Amt: Proposed 1st Mortgage Amt: \$30,38  Market Rate Provide additional comments here; if needed. Below Market Provide additional comments here; if needed.  Provide additional comments here, if needed. Provide additional comments here, if needed. Provide additional comments here, if needed. Provide additional comments here, if needed. Provide additional comments here, if needed.
OTAL OPERATING EXPENSES (w/ Reserves/GL Base Rent/ Bond ess)  ET OPERATING INCOME (INCOME minus OP EXPENSES)  EBT SERVICE/MUST PAY PAYMENTS ("hard debt"/amortized loans ard Debt. First Lender  ard Debt. 5 Second Lender (HCD Program 0.42% pymt, or other 2nd Lard Debt. 4 Tour Lender (HCD Program, or other 3rd Lender)  ard Debt. 5 Fourth Lender  promercial Hard Debt Service  TOTAL HARD DEBT SERVICE  ASH FLOW (NOI minus DEBT SERVICE)  SES OF CASH FLOW BELOW (This row also shows DSCR.)  SES OF CASH FLOW BELOW (This row also shows DSCR.)  SES THAT PRECEDE MOHCD DEBT SERVICE in WATERFALL elow-the-line* Asset Mgt fee (uncommon in new projects, see policy) trimits)  reservice Fee (aka "I" Asset Mgt fee") (see policy for limits)  non-amortizing Loan Print - Lender 1 (select lender in comments field)  TOTAL PAYMENTS PRECEDING MOHCD  SIDUAL RECEIPTS (CASH FLOW minus PAYMENTS RECEDING MOHCD)  RESIDUAL RECEIPTS (CASH FLOW minus PAYMENTS RECEDING MOHCD)  Residual Receipts Calculation  res Project have a MOHCD Residual Receipt Obligation?	#N/A #N/A #N/A  0  0  #N/A	PUPA: 3,693  Term (Years): Supportable 1st Mortgage Pmt: Supportable 1st Mortgage Amt: Proposed 1st Mortgage Amt: Proposed 1st Mortgage Amt: Supportable 1st Mortgage Amt: Proposed 1st Mortgage Amt: Supportable 1st Mo
OTAL OPERATING EXPENSES (w/ Reserves/GL Base Rent/ Bond ess)  ET OPERATING INCOME (INCOME minus OP EXPENSES)  EBT SERVICE/MUST PAY PAYMENTS ("hard debt"/amortized loans ard Debt. First Lender  ard Debt. Second Lender (HCD Program 0.42% pymt, or other 2nd Lard Debt. Thou Lender (HCD Program, or other 3rd Lender)  ard Debt. Fourth Lender  TOTAL HARD DEBT SERVICE  TOTAL HARD DEBT SERVICE  ASH FLOW (NOI minus DEBT SERVICE)  SES OF CASH FLOW BELOW (This row also shows DSCR.)  SES OF CASH FLOW BELOW (This row also shows DSCR.)  SES OF CASH FLOW BELOW (This row also shows DSCR.)  SES OF CASH FLOW BELOW (This row also shows DSCR.)  SES OF CASH FLOW BELOW (This row also shows DSCR.)  SES OF CASH FLOW BELOW (This row also shows DSCR.)  SES OF CASH FLOW BELOW (This row also shows DSCR.)  SES OF CASH FLOW BELOW (This row also shows DSCR.)  SES OF CASH FLOW BELOW (This row also shows DSCR.)  SES OF CASH FLOW BELOW (This row also shows DSCR.)  SES OF CASH FLOW BELOW (This row also shows DSCR.)  SES OF CASH FLOW BELOW (This row also shows DSCR.)  SES OF CASH FLOW MINUS SERVICE IN WATERFALL  slow-the-line* Asset Migt fee (uncommon in new projects, see policy)  reservice June 1 (select lender in comments field)  TOTAL PAYMENTS PRECEDING MOHCD  SIDUAL RECEIPTS (CASH FLOW minus PAYMENTS  RECEDING MOHCD)  Residual Receipts Calculation  see Project have a MOHCD Residual Receipt Obligation?  Ill Project Defer Developer Feel Borrower % of Residual Receipts in Yr 1   ROBERT AND	#N/A #N/A #N/A  #N/A  #N/A  #N/A	PUPA: 3,693  Term (Years): Supportable 1st Mortgage Pmt: Supportable 1st Mortgage Amt: Proposed 1st Mortgage Amt: Proposed 1st Mortgage Amt: \$30,38  Market Rate Provide additional comments here; if needed. Below Market Provide additional comments here; if needed.  Provide additional comments here, if needed. Provide additional comments here, if needed. Provide additional comments here, if needed. Provide additional comments here, if needed. Provide additional comments here, if needed.
OTAL OPERATING EXPENSES (w/ Reserves/GL Base Rent/ Bond ess)  ET OPERATING INCOME (INCOME minus OP EXPENSES)  EBT SERVICE/MUST PAY PAYMENTS ("hard debt"/amortized loans and Debt. First Lender and Debt. First Lender and Debt. Second Lender (HCD Program 0.42% pyml. or other 2nd Lard Debt. Thou Lender (Debt. The Lender) Charlet (Debt. The Lender) Charlet (Debt. The Lender) Charlet (Poter Second Lender) Charlet (Poter Lender) Charle	#N/A #N/A #N/A  #N/A  #N/A  #N/A	PUPA: 3,693  Tem (Years): Supportable 1st Mortgage Pmt: Supportable 1st Mortgage Amt: Proposed 1st Mortgage Amt: \$30,36  Market Rate Provide additional comments here, if needed. Below Market Provide additional comments here, if needed. Provide additional comments here; if needed. #INIA Provide additional comments here, if needed. #INIA Provide additional comments here, if needed. #INIA Provide additional comments here, if needed.
OTAL OPERATING EXPENSES (w/ Reserves/GL Base Rent/ Bond es)  ET OPERATING INCOME (INCOME minus OP EXPENSES)  EST SERVICE/MUST PAY PAYMENTS ("hard debt"/amortized loans and Debt. First Lender  rd Debt. Trist Lender  rd Debt. Second Lender (HCD Program 0.42% pyml, or other 2nd Lender). The Debt. Fourth Lender  TOTAL HARD DEBT SERVICE  STOTAL HARD DEBT SERVICE  SES FLOW (NOI minus DEBT SERVICE IN WATERFALL  SES OF CASH FLOW BELOW (This row also shows DSCR.)  SES THAT PRECEDE MOHED DEBT SERVICE IN WATERFALL  SES THAT PRECEDE MOHED DEBT SERVICE IN WATERFALL  SESTEMATE OF CASH FLOW BELOW (This row also shows DSCR.)  SES THAT PRECEDE MOHED DEBT SERVICE IN WATERFALL  SEST SERVICE FOR (SEST MERCEDE MOHED DEBT SERVICE IN WATERFALL  SEST SERVICE FOR (SEST MERCEDE MOHED DEBT SERVICE IN WATERFALL  SEST SERVICE FOR (SEST MERCEDE). THE SERVICE IN WATERFALL  SEST SERVICE FOR (SEST MERCEDE). THE SEST MERCED SERVICE FOR MERCED IN GENERAL MERCED SERVICE FOR MERCED SERVICE SERVICE FOR MERCED SERVICE SERVICE FOR MERCED SERVICE SERVICE FOR MERCED SERVICE FOR MERCED SERVICE SER	0 #N/A #N/A No No 100% of 0%	PUPA: 3,693  Term (Years): Supportable 1st Mortgage Pmt: Supportable 1st Mortgage Amt: Proposed 1st Mortgage Amt: Supportable
OTAL OPERATING EXPENSES (w/ Reserves/GL Base Rent/ Bond ess)  ET OPERATING INCOME (INCOME minus OP EXPENSES)  EBT SERVICE/MUST PAY PAYMENTS ("hard debt"/amortized loans ard Debt. First Lender  ard Debt. Second Lender (HCD Program 0.42% pymt, or other 2nd Lard Debt. Thou Lender (HCD Program, or other 3rd Lender)  ard Debt. Fourth Lender  TOTAL HARD DEBT SERVICE  TOTAL HARD DEBT SERVICE  ASH FLOW (NOI minus DEBT SERVICE)  SES OF CASH FLOW BELOW (This row also shows DSCR.)  SES OF CASH FLOW BELOW (This row also shows DSCR.)  SES OF CASH FLOW BELOW (This row also shows DSCR.)  SES OF CASH FLOW BELOW (This row also shows DSCR.)  SES OF CASH FLOW BELOW (This row also shows DSCR.)  SES OF CASH FLOW BELOW (This row also shows DSCR.)  SES OF CASH FLOW BELOW (This row also shows DSCR.)  SES OF CASH FLOW BELOW (This row also shows DSCR.)  SES OF CASH FLOW BELOW (This row also shows DSCR.)  SES OF CASH FLOW BELOW (This row also shows DSCR.)  SES OF CASH FLOW BELOW (This row also shows DSCR.)  SES OF CASH FLOW BELOW (This row also shows DSCR.)  SES OF CASH FLOW MINUS SERVICE IN WATERFALL  slow-the-line* Asset Migt fee (uncommon in new projects, see policy)  reservice June 1 (select lender in comments field)  TOTAL PAYMENTS PRECEDING MOHCD  SIDUAL RECEIPTS (CASH FLOW minus PAYMENTS  RECEDING MOHCD)  Residual Receipts Calculation  see Project have a MOHCD Residual Receipt Obligation?  Ill Project Defer Developer Feel Borrower % of Residual Receipts in Yr 1   ROBERT AND	0 #N/A #N/A #N/A #N/A #N/A No No 1 100% r 0%	PUPA: 3,693  Tem (Years): Supportable 1st Mortgage Pmt: Supportable 1st Mortgage Pmt: Proposed 1st Mortgage Amt: Proposed 1st Mortgage Amt: Supportable 1st Mortgage Amt: Supportable 1st Mortgage Amt: Proposed 1st Mortgage Amt: Supportable 1st Mortgage Amt. Supportable 1st Mor
ATAL OPERATING EXPENSES (w/ Reserves/GL Base Rent/ Bond es)  ICT OPERATING INCOME (INCOME minus OP EXPENSES)  IET SERVICE/MUST PAY PAYMENTS ("hard debt"/amortized loans red Debt - First Lender  IND bebt - Tist Lender  IND bebt - Tist Lender  IND bebt - Second Lender (HCD Program 0.42% pymt, or other 2nd L red Debt - First Lender)  IND bebt - First Lender  IND bebt - First Lender  IND bebt - Fourth Lender ("The red bebt observed bebt obser	0 #N/A #N/A #N/A #N/A #N/A No No 1 100% r 0%	PUPA: 3,693  Term (Years): Supportable 1st Mortgage Pmt: Supportable 1st Mortgage Amt: Proposed 1st Mortgage Amt: Supportable

Application Date:	6/22/2022		Project Name:	629 Post							
Total # Units:	64		Project Address:	629 Post Street							
First Year of Operations (provide data assuming that				Swords to Plowshares Vetera	ins Rights						
Year 1 is a full year, i.e. 12 months of operations):	2025		Project Sponsor:	Organization							
Small Sites Project					#N/A						
HCD (soft debt loan) - Lender 3					0.00%						
Other Soft Debt Lender - Lender 4					0.00%						
Other Soft Debt Lender - Lender 5					0.00%						
MOHCD RESIDUAL RECEIPTS DEBT SERVICE											
MOHCD Residual Receipts Amount Due				multiplied by 100% MOHCD's pro rata							
Proposed MOHCD Residual Receipts Amount to Loan F			of residual receipts proposed for loan repa								
Proposed MOHCD Residual Receipts Amount to Residu				HCD residual receipts amt due LESS amt proposed for loan repymt.							
Proposed MOHCD Residual Receipts Amount to Replace	ement Reserve	#N/A	MOHCD res rects to Re	p Res (RR) until RR balance >= 1.5 Origi	nal Capitalized RR amt.						
REMAINING BALANCE AFTER MOHCD RESIDUAL F	RECEIPTS										
DEBT SERVICE		#N/A	#N/A								
NON-MOHCD RESIDUAL RECEIPTS DEBT SERVICE											
HCD Residual Receipts Amount Due		#N/A									
Lender 4 Residual Receipts Due		#N/A									
Lender 5 Residual Receipts Due		#N/A									
Total Non-MOHCD Residual Receipts Debt Service		#N/A	•		•						
REMAINDER (Should be zero unless there are											
distributions below)		#N/A									
Owner Distributions/Incentive Management Fee		#N/A	#N/A								
Other Distributions/Uses Final Balance (should be zero)		0 #N/A	#N/A								

# EXHIBIT B-3 20-Year Cash Flow Proforma

Attached.

629 Post

629 Post																	
Total # Units:	64																
Small Sites Project			Year 1	Year 2	Year 3	Year 4	Year 5	Year 6	Year 7	Year 8	Year 9	Year 10	Year 11	Year 12	Year 13	Year 14	Year 15
			2025	2026	2027	2028	2029	2030	2031	2032	2033	2034	2035	2036	2037	2038	2039
	% annual																
INCOME Residential - Tenant Rents	increase 2.5%	(related to annual inc assumptions)	<b>Total</b> 74,016	Total 75,866	Total 77,763	Total	Total 81,700	Total 83,742	Total	Total 87,982	Total 90,181	Total 92,436	Total 94,747	Total 97,115	Total 99,543	Total 102,032	Total 104,583
Residential - Tenant Rents Residential - Tenant Assistance Payments (Non-LOSP)	2.5%		74,016	75,866	- 17,763	79,707	81,700	83,742	85,836	87,982	90,181	92,436	94,747	97,115	99,543	102,032	104,583
Commercial Space	2.5%	from 'Commercial Op. Budget' Worksheet; Commercial to Residential allocation: 100%	36,000	36,900	37,823	38,768	39,737	40,731	41,749	42,793	43,863	44,959	46,083	47,235	48,416	49,626	50,867
Residential Parking	2.5%		-	-	-	-	-	-	-	-		-	-	,=	-	-	-
Miscellaneous Rent Income	2.5% 2.5%		-	-	-	-	-	-	-	-	-	-	-	-	-	-	-
Supportive Services Income Interest Income - Project Operations	2.5%		-			-	-	-	-	-					-	-	-
Laundry and Vending	2.5% 2.5%		-		-	-		-	-	-			-	-			-
Tenant Charges Miscellaneous Residential Income	2.5%		-	-	-	-	-	-	-	-		-			-	-	-
Other Commercial Income	2.5%	from 'Commercial Op. Budget' Worksheet; Commercial to Residential allocation: 100%	_	_	_	_	_	_	_	_		_	_		_		
		Link from Reserve Section below, as			-	-	-	-			-	-		_		_	
Withdrawal from Capitalized Reserve (deposit to operating account)  Gross Potential Income	n/a	applicable	142,746 <b>252,762</b>	148,678 261,445	115,586	118,475	121,437	124,473	127,585	130,774	134,044	137,395	140,830	144,351	147,959	151,658	155,450
Vacancy Loss - Residential - Tenant Rents	n/a	Enter formulas manually per relevant MOH	(7,402)	(7,587)	(7,776)	(7,971)	(8,170)	(8,374)	(8,584)	(8,798)	(9,018)	(9,244)	(9,475)	(9,712)	(9,954)	(10,203)	(10,458)
Vacancy Loss - Residential - Tenant Assistance Payments Vacancy Loss - Commercial	n/a n/a	policy; annual incrementing usually not appropriate	(9,000)	(9,225)	(9,456)	(9,692)	(9,934)	(10,183)	(10,437)	(10,698)	(10,966)	(11,240)	(11,521)	(11,809)	(12,104)	(12,407)	(12,717)
EFFECTIVE GROSS INCOME			236,360	244,633	98,354	100,812	103,333	105,916	108,564	111,278	114,060	116,912	119,834	122,830	125,901	129,048	132,275
OPERATING EXPENSES																	
Management		1st Year to be set according to HUD			1			1		1	1	1					
Management Fee	3.5%	schedule.	-	-	-	-	-	-	-	-	-	-	-	-	-	-	-
Asset Management Fee Sub-total Management Expenses	3.5%	per MOHCD policy	-	-		-		-	-	-		- :-	-		-	-	-
Salaries/Benefits																	
Office Salaries Manager's Salary	3.5% 3.5%		21,000	21,735	- 22,496	23,283	- 24,098	24,941	25,814	- 26,718	27,653	- 28,621	29,623	30,659	31,732	32,843	33,993
Health Insurance and Other Benefits	3.5%		11,520	11,923	12,341	12,772	13,219	13,682	14,161	14,657	15,170	15,701	16,250	16,819	17,408	18,017	18,647
Other Salaries/Benefits	3.5%		-			-	``- `	-		-	-	-		- 1	-	-	-
Administrative Rent-Free Unit Sub-total Salaries/Benefits	3.5%		32,520	33,658	34,836	36,056	37,317	38,624	39,975	41,375	42,823	44,321	45,873	47,478	49,140	50,860	52,640
Administration				-0,000	,000	20,000	,•	-0,02-7	,	,	.2,020	,•=1	.0,0.0	,	.0,0	-0,000	-2,0-10
Advertising and Marketing	3.5%		-	-	-	-	-		-	-		-	-	-	-	-	-
Office Expenses Office Rent	3.5%		-	-		-	- :	-	-	-			-		-	-	-
Legal Expense - Property	3.5%		3,000	3,105	3,214	3,326	3,443	3,563	3,688	3,817	3,950	4,089	4,232	4,380	4,533	4,692	4,856
Audit Expense Bookkeeping/Accounting Services	3.5%		3,000	3,105	3,214	3,326	3,443	3,563	3,688	3,817	3,950	4,089	4,232	4,380	4,533	4,692	4,856
Bad Debts	3.5%				-		-	-	-	-	-	-	-	-	-	-	
Miscellaneous	3.5%		-	-			-		-	-	-	-			-	-	-
Sub-total Administration Expenses Utilities			6,000	6,210	6,427	6,652	6,885	7,126	7,376	7,634	7,901	8,177	8,464	8,760	9,066	9,384	9,712
Electricity	3.5%		22,500	23,288	24,103	24,946	25,819	26,723	27,658	28,626	29,628	30,665	31,738	32,849	33,999	35,189	36,421
Water Gas	3.5%		15,000 7,500	15,525 7,763	16,068 8,034	16,631 8,315	17,213 8,606	17,815 8,908	18,439 9,219	19,084 9,542	19,752 9,876	20,443 10,222	21,159 10,579	21,900 10,950	22,666 11,333	23,459 11,730	24,280 12,140
Sewer	3.5%		15,000	15,525	16,068	16,631	17,213	17,815	18,439	19,084	19,752	20,443	21,159	21,900	22,666	23,459	24,280
Sub-total Utilities			60,000	62,100	64,274	66,523	68,851	71,261	73,755	76,337	79,009	81,774	84,636	87,598	90,664	93,837	97,122
Taxes and Licenses Real Estate Taxes	3.5%		80,240	83,048	85,955	88,964	92,077	95,300	98,635	102,088	105,661	109,359	113,186	117,148	121,248	125,492	129,884
Payroll Taxes	3.5%		-	-	-	-	-	-	-	-	-	-	-	-	-	-	
Miscellaneous Taxes, Licenses and Permits Sub-total Taxes and Licenses	3.5%		80,240	83,048	- 85,955	88,964	92,077	95,300	98,635	102,088	105,661	109,359	113,186	117,148	121,248	125,492	129,884
Insurance																	
Property and Liability Insurance	3.5%		57,600	59,616	61,703	63,862	66,097	68,411	70,805	73,283	75,848	78,503	81,250	84,094	87,038	90,084	93,237
Fidelity Bond Insurance Worker's Compensation	3.5%		-	-	- :	-	-		-	-	- :	-		-		-	-
Director's & Officers' Liability Insurance	3.5%				-	-	-	-	-	-	-	-	-	-	-	-	-
Sub-total Insurance Maintenance & Repair			57,600	59,616	61,703	63,862	66,097	68,411	70,805	73,283	75,848	78,503	81,250	84,094	87,038	90,084	93,237
Payroll	3.5%		-	-	-	-	-	-	-	-	-	-	-	-	-	-	-
Supplies	3.5%		-	-	-	-	-	-	-	-	-	-	-	-	-	-	-
Contracts Garbage and Trash Removal	3.5%		-	-	-	-	-	-	-	-	-	-	-	-		-	-
Security Payroll/Contract	3.5%		-	-	-	-	-	-	-	-	-	-	-	-	-	-	
HVAC Repairs and Maintenance Vehicle and Maintenance Equipment Operation and Repairs	3.5%		-			-	-	-	-	-	-			-		-	-
Miscellaneous Operating and Maintenance Expenses	3.5%		-	-	-	-	-				-			-		-	-
Sub-total Maintenance & Repair Expenses			-	-		-	-	-	-	-	-	-	•	-	-	-	
Supportive Services	3.5%	from 'Commercial Op. Budget' Worksheet:	-	-	-	-	-	-	-	-	-	-	-	-	-	-	-
Commercial Expenses		Commercial Op. Budget Worksheet; Commercial to Residential allocation: 100%	-	-	-	-	-	-	-	-	-	-		-	-	-	-
TOTAL OPERATING EXPENSES			236,360	244,633	253,195	262,057	271,229	280,722	290,547	300,716	311,241	322,134	333,409	345,078	357,156	369,657	382,595
PUPA (w/o Reserves/GL Base Rent/Bond Fees)			3,693												,	.,	,
Reserves/Ground Lease Base Rent/Bond Fees Ground Lease Base Rent	1		-	Note: Hidden co	lumns are in bet	tween total column	ns. To update/del	ete values in yello	w cells, manipulat	te each cell rathe	er than dragging a	across multiple c	cells.				
Bond Monitoring Fee	1		-	-													
Replacement Reserve Deposit			-	-	-	-	-	-	-	-	-	-	-	-	-		-
Operating Reserve Deposit Other Required Reserve 1 Deposit	1		-	-	-	-	-	-	-	-	-	-	-	-	-	-	-
Other Required Reserve 1 Deposit Other Required Reserve 2 Deposit	1		-							-							
Required Reserve Deposit/s, Commercial	1	from Commercial Up. Budget Worksneet; Commercial to Residential allocation: 100%	-		-	_		_	-	-							_
Sub-total Reserves/Ground Lease Base Rent/Bond Fees	-		-	-	-	-	-	-	-	-	-	-	-	- '	-	-	
TOTAL OPERATING EXPENSES (w/ Reserves/GL Base Rent/ Bond			236,360	244,633	253,195	262,057	271,229	280,722	290,547	300,716	311,241	322,134	333,409	345,078	357,156	369,657	382,595
PUPA (w/ Reserves/GL Base Rent/Bond Fees)			3,693														
NET OPERATING INCOME (INCOME minus OP EXPENSES)			0	0	(154,841)	(161,244)	(167,896)	(174,805)	(181,983)	(189,438)	(197,181)	(205,223)	(213,575)	(222,248)	(231,255)	(240,608)	(250,320)
DEBT SERVICE/MUST PAY PAYMENTS ("hard debt"/amortized loan	ns)			Note: Hidden co	lumns are in bet	tween total columi	ns. To undate/del	lete values in vello	w cells maninulat	te each cell rath	er than dragging a	across multiple o	alle				
Hard Debt - First Lender	i '	Enter comments re: annual increase, etc.	#N/A	#N/A	#N/A	#N/A	#N/A	#N/A	#N/A	#N/A	#N/A	#N/A	#N/A	#N/A	#N/A	#N/A	#N/A

Small Sites Project			Year 1	Year 2	Year 3	Year 4	Year 5	Year 6	Year 7	Year 8	Year 9	Year 10	Year 11	Year 12	Year 13	Year 14	Year 15
Sindii Sido Frojosi														1000 12			
			2025	2026	2027	2028	2029	2030	2031	2032	2033	2034	2035	2036	2037	2038	2039
	% annual	Comments															
INCOME	increase	(related to annual inc assumptions)	Total	Total	Total	Total	Total	Total	Total	Total	Total	Total	Total	Total	Total	Total	Total
Hard Debt - Second Lender (HCD Program 0.42% pymt, or other 2nd L	ender)	Enter comments re: annual increase, etc.	#N/A	#N/A	#N/A	#N/A	#N/A	#N/A	#N/A	#N/A	#N/A	#N/A	#N/A	#N/A	#N/A	#N/A	#N/A
Hard Debt - Third Lender (Other HCD Program, or other 3rd Lender)	1 1	Enter comments re: annual increase, etc.	-	-	-	-	-	-	-	-	-	-	-	-	-	-	-
Hard Debt - Fourth Lender	1	Enter comments re: annual increase, etc.	-	-	-	-	-	-	-	-	-	-	-	-	-	-	-
Commercial Hard Debt Service	1	from 'Commercial Op. Budget' Worksheet;															
TOTAL HARD DEBT SERVICE	لب	Commercial to Residential allocation: 100%	#N/A	#N/A	#N/A	#N/A	#N/A	#N/A	#N/A	#N/A	#N/A	#N/A	#N/A	#N/A	#N/A	#N/A	#N/A
CASH FLOW (NOI minus DEBT SERVICE)			#N/A	#N/A	#N/A	#N/A	#N/A	#N/A	#N/A	#N/A	#N/A	#N/A	#N/A	#N/A	#N/A	#N/A	#N/A
USES OF CASH FLOW BELOW (This row also shows DSCR.)		DSCR:	#N/A	#N/A	#N/A	#N/A	#N/A	#N/A	#N/A	#N/A	#N/A	#N/A	#N/A	#N/A	#N/A	#N/A	#N/A
USES THAT PRECEDE MOHCD DEBT SERVICE IN WATERFALL				Note: Hidden co	olumns are in be	tween total colum	ns. To update/de	lete values in yel	low cells, manipul	late each cell rathe	r than dragging	across multiple o	cells.				
"Below-the-line" Asset Mgt fee (uncommon in new projects, see policy)	3.5%	per MOHCD policy	-											ullet			
Partnership Management Fee (see policy for limits)	3.5%	per MOHCD policy	-											-	$\overline{}$		
Investor Service Fee (aka "LP Asset Mgt Fee") (see policy for limits)		per MOHCD policy no annual increase	-											-	$\longrightarrow$		
Other Payments	-		-												$\overline{}$		
Non-amortizing Loan Pmnt - Lender 1	-	Enter comments re: annual increase, etc.  Enter comments re: annual increase, etc.	-														
Non-amortizing Loan Pmnt - Lender 2	-	Enter comments re: annual increase, etc.	-								20,000	20.000		-			
Deferred Developer Fee (Enter amt <= Max Fee from row 131)	J		-														
TOTAL PAYMENTS PRECEDING MOHCE	J										20,000	20,000					
RESIDUAL RECEIPTS (CASH FLOW minus PAYMENTS PRECEDIN	G MOHCD)		#N/A	#N/A	#N/A	#N/A	#N/A	#N/A	#N/A	#N/A	#N/A	#N/A	#N/A	#N/A	#N/A	#N/A	#N/A
Does Project have a MOHCD Residual Receipt Obligation?	No																
Will Project Defer Developer Fee?	No No																
Residual Receipts split for all years Lender/Owner	0% / 100%																
. toolaaa tooolpio opiit ioi ali yoaro. = Lettuel/Owner	3/0/ 100/6																
			#N/A	#N/A	#N/A												
	Dist. Soft	1															
MOHCD RESIDUAL RECEIPTS DEBT SERVICE	Debt Loans																
	1	Allocation per pro rata share of all soft debt															
MOHCD Residual Receipts Amount Due	100.00%	loans, and MOHCD residual receipts policy	#N/A	#N/A	#N/A	#N/A	#N/A	#N/A	#N/A	#N/A	#N/A	#N/A	#N/A	#N/A	#N/A	#N/A	#N/A
Proposed MOHCD Residual Receipts Amount to Loan Repayment	1		507,031	#N/A	#N/A	#N/A	#N/A	#N/A	#N/A	#N/A	#N/A	#N/A	#N/A	#N/A	#N/A	#N/A	#N/A
Proposed MOHCD Residual Receipts Amount to Residual Ground	1	Proposed Total MOHCD Amt Due less Loan												1 1	1		
Lease	-	Repayment	-	-	-	-	-	-	-	-	-	-	-			-	-
Proposed MOHCD Residual Receipts Amount to Replacement Reserve	A .													I !			
Reserve	4		#N/A	#N/A	#N/A	#N/A	#N/A	#N/A	#N/A	#N/A	#N/A	#N/A	#N/A	#N/A	#N/A	#N/A	#N/A
NON-MOHCD RESIDUAL RECEIPTS DEBT SERVICE	1																
HCD Residual Receipts Amount Due	0.00%	No HCD Financing	#N/A	#N/A	#N/A	#N/A	#N/A	#N/A	#N/A	#N/A	#N/A	#N/A	#N/A	#N/A	#N/A	#N/A	#N/A
Lender 4 Residual Receipts Due	0.00%		#N/A	#N/A	#N/A	#N/A	#N/A	#N/A	#N/A	#N/A	#N/A	#N/A	#N/A	#N/A	#N/A	#N/A	#N/A
Lender 5 Residual Receipts Due	0.00%		#N/A	#N/A	#N/A	#N/A	#N/A	#N/A	#N/A	#N/A	#N/A	#N/A	#N/A	#N/A	#N/A	#N/A	#N/A
Total Non-MOHCD Residual Receipts Debt Service	,		#N/A	#N/A	#N/A	#N/A	#N/A	#N/A	#N/A	#N/A	#N/A	#N/A	#N/A	#N/A	#N/A	#N/A	#N/A
REMAINDER (Should be zero unless there are distributions below)			#N/A	#N/A	#N/A	#N/A	#N/A	#N/A	#N/A	#N/A	#N/A	#N/A	#N/A	#N/A	#N/A	#N/A	#N/A
Owner Distributions/Incentive Management Fee	٦				#N/A	#N/A	#N/A	#N/A	#N/A	#N/A	#N/A	#N/A	#N/A	#N/A	#N/A	#N/A	#N/A
Other Distributions/Uses										#19/79			#19/79			#19/79	#19/79
	-		#N/A	#N/A	#11//4	#19/79	211071							#18/73	77.47.1		
	1		-						#N/Δ	#N/Δ	#N/Δ	#N/Δ	#N/Δ			#N/Δ	#N/Δ
Final Balance (should be zero)			#N/A - #N/A	#N/A #N/A	#N/A	#N/A	#N/A	#N/A	#N/A	#N/A	#N/A	#N/A	#N/A	#N/A	#N/A	#N/A	#N/A
Final Balance (should be zero) REPLACEMENT RESERVE - RUNNING BALANCE	]	1.5x Original Capitalized RR = \$914,672	- #N/A	#N/A	#N/A	#N/A	#N/A	#N/A						#N/A	#N/A		
Final Balance (should be zero)  REPLACEMENT RESERVE - RUNNING BALANCE Replacement Reserve Starting Balance	]	1.5x Original Capitalized RR = \$914,672	-						#N/A #N/A	#N/A #N/A	#N/A #N/A	#N/A #N/A	#N/A #N/A			#N/A #N/A	#N/A #N/A
Final Balance (should be zero)  REPLACEMENT RESERVE - RUNNING BALANCE  Replacement Reserve Starting Balance  Replacement Reserve Deposits	]	1.5x Original Capitalized RR = \$914,672	- #N/A 609,782	#N/A 601,182	#N/A #N/A	#N/A #N/A	#N/A #N/A	#N/A #N/A	#N/A -	#N/A -	#N/A -	#N/A -	#N/A -	#N/A #N/A	#N/A #N/A	#N/A -	#N/A -
Final Balance (should be zero)  REPLACEMENT RESERVE - RUNNING BALANCE Replacement Reserve Starting Balance Replacement Reserve Deposits  City Share Replacement Reserve Deposit (Small Sites Only)		1.5x Original Capitalized RR = \$914,672	- #N/A	#N/A	#N/A	#N/A	#N/A	#N/A						#N/A	#N/A		
Final Balance (should be zero)  REPLACEMENT RESERVE - RUNNING BALANCE  Replacement Reserve Starting Balance  Replacement Reserve Deposits  City Share Replacement Reserve Deposit (Small Sites Only)  Repayment O City Loan from Cash Out (Small Sites Only)		1.5x Original Capitalized RR = \$914,672	- #N/A 609,782	#N/A 601,182	#N/A #N/A	#N/A #N/A	#N/A #N/A	#N/A #N/A	#N/A -	#N/A -	#N/A -	#N/A -	#N/A -	#N/A #N/A	#N/A #N/A	#N/A -	#N/A -
Final Balance (should be zero)  REPLACEMENT RESERVE - RUNNING BALANCE  Replacement Reserve Starting Balance  Replacement Reserve Deposits  City Share Replacement Reserve Deposit (Small Sites Only)  Repayment of City Loan from Cash Out (Small Sites Only)  Replacement Reserve Deposits (Non-Operating Account)		1.5x Original Capitalized RR = \$914,672	- #N/A 609,782 - -	#N/A 601,182 - #N/A	#N/A #N/A - #N/A	#N/A #N/A - #N/A	#N/A #N/A - #N/A	#N/A #N/A - #N/A	#N/A - #N/A	#N/A - #N/A	#N/A - #N/A	#N/A - #N/A	#N/A - #N/A	#N/A #N/A - #N/A	#N/A #N/A - #N/A	#N/A - #N/A	#N/A - #N/A
Final Balance (should be zero)  REPLACEMENT RESERVE - RUNNING BALANCE  Replacement Reserve Starting Balance  Replacement Reserve Deposits  City Share Replacement Reserve Deposit (Small Sites Only)  Repayment of City Loan from Cash Out (Small Sites Only)  Replacement Reserve Deposits (Non-Operating Account)  Replacement Reserve Withdrawals (ideally tied to CNA)		1.5x Original Capitalized RR = \$914,672	- #N/A 609,782	#N/A 601,182	#N/A #N/A	#N/A #N/A	#N/A #N/A	#N/A #N/A	#N/A -	#N/A -	#N/A -	#N/A -	#N/A -	#N/A #N/A	#N/A #N/A	#N/A -	#N/A -
Final Balance (should be zero)  REPLACEMENT RESERVE - RUNNING BALANCE  Replacement Reserve Starting Balance  Replacement Reserve Deposits  City Share Replacement Reserve Deposit (Small Sites Only)  Repayment of City Loan from Cash Out (Small Sites Only)  Replacement Reserve Deposits (Non-Operating Account)		1.5x Original Capitalized RR = \$914,672	- #N/A 609,782 - -	#N/A 601,182 - #N/A	#N/A #N/A - #N/A	#N/A #N/A - #N/A	#N/A #N/A - #N/A	#N/A #N/A - #N/A	#N/A - #N/A	#N/A - #N/A	#N/A - #N/A	#N/A - #N/A	#N/A - #N/A	#N/A #N/A - #N/A	#N/A #N/A - #N/A	#N/A - #N/A	#N/A - #N/A
Final Balance (should be zero)  REPLACEMENT RESERVE - RUNNING BALANCE  Replacement Reserve Starting Balance  Replacement Reserve Deposits  City Share Replacement Reserve Deposit (Small Sites Only)  Repayment of City Loan from Cash Out (Small Sites Only)  Replacement Reserve Deposits (Non-Operating Account)  Replacement Reserve Withdrawals (ideally tied to CNA)  Replacement Reserve Interest  RR Running Balance		1.5x Original Capitalized RR = \$914,672  RR Balance/Unit	#N/A 609,782 - - - 8,600	#N/A 601,182 - #N/A	#N/A #N/A - #N/A 8,773	#N/A #N/A - #N/A	#N/A #N/A - #N/A	#N/A #N/A - #N/A	#N/A - #N/A	#N/A - #N/A 40.098	#N/A - #N/A	#N/A - #N/A 425,881	#N/A #N/A 40,429	#N/A #N/A - #N/A	#N/A #N/A - #N/A 68,849	#N/A - #N/A 25,493	#N/A - #N/A 97,246
Final Balance (should be zero)  REPLACEMENT RESERVE - RUNNING BALANCE  Replacement Reserve Starting Balance  Replacement Reserve Deposits  City Share Replacement Reserve Deposit (Small Sites Only)  Repsyment of City Loan from Cash Out (Small Sites Only)  Replacement Reserve Deposits (Non-Operating Account)  Replacement Reserve Deposits (Non-Operating Account)  Replacement Reserve Unitdrawals (ideally tied to CNA)  Replacement Reserve Interest  RR Running Balance  OPERATING RESERVE - RUNNING BALANCE			#N/A 609,782 8,600 601,182	#N/A 601,182 - #N/A	#N/A #N/A - #N/A 8,773	#N/A #N/A - #N/A	#N/A #N/A - #N/A	#N/A #N/A - #N/A	#N/A - #N/A	#N/A - #N/A 40.098	#N/A - #N/A	#N/A - #N/A 425,881	#N/A #N/A 40,429	#N/A #N/A - #N/A	#N/A #N/A - #N/A 68,849	#N/A - #N/A 25,493	#N/A - #N/A 97,246
Final Balance (should be zero)  REPLACEMENT RESERVE - RUNNING BALANCE  Replacement Reserve Starting Balance  Replacement Reserve Starting Balance  Replacement Reserve Deposits  City Share Replacement Reserve Deposit (Small Sites Only)  Repayment Of City Loan from Cash Out (Small Sites Only)  Replacement Reserve Deposits (Non-Operating Account)  Replacement Reserve Deposits (Mon-Operating Account)  Replacement Reserve Interest  RR Running Balance  OPERATING RESERVE - RUNNING BALANCE  Operating Reserve Starting Balance			#N/A 609,782 8,600 601,182	#N/A 601,182 - #N/A	#N/A #N/A - #N/A 8,773	#N/A #N/A - #N/A	#N/A #N/A - #N/A	#N/A #N/A - #N/A	#N/A - #N/A	#N/A - #N/A 40.098	#N/A - #N/A	#N/A - #N/A 425,881	#N/A #N/A 40,429	#N/A #N/A - #N/A	#N/A #N/A - #N/A 68,849	#N/A - #N/A 25,493	#N/A - #N/A 97,246
Final Balance (should be zero)  REPLACEMENT RESERVE - RUNNING BALANCE  Replacement Reserve Starting Balance  Replacement Reserve Deposits  City Share Replacement Reserve Deposit (Small Sites Only)  Repayment of City Loan from Cash Out (Small Sites Only)  Replacement Reserve Deposits (Non-Operating Account)  Replacement Reserve Deposits (Non-Operating Account)  Replacement Reserve Interest  RR Running Balance  OPERATING RESERVE - RUNNING BALANCE  Operating Reserve Starting Balance  Operating Reserve Deposits			#N/A 609,782 8,600 601,182	#N/A 601,182 - #N/A	#N/A #N/A - #N/A 8,773	#N/A #N/A - #N/A	#N/A #N/A - #N/A	#N/A #N/A - #N/A	#N/A - #N/A	#N/A - #N/A 40.098	#N/A - #N/A	#N/A - #N/A 425,881	#N/A #N/A 40,429	#N/A #N/A - #N/A	#N/A #N/A - #N/A 68,849	#N/A - #N/A 25,493	#N/A - #N/A 97,246
Final Balance (should be zero)  REPLACEMENT RESERVE - RUNNING BALANCE  Replacement Reserve Starting Balance  Replacement Reserve Deposits  City Share Replacement Reserve Deposit (Small Sites Only)  Repayment of City Loan from Cash Out (Small Sites Only)  Replacement Reserve Deposits (Non-Operating Account)  Replacement Reserve Uniformavals (ideally tied to CNA)  Replacement Reserve Interest  RR Running Balance  OPERATING RESERVE - RUNNING BALANCE  Operating Reserve Starting Balance  Operating Reserve Deposits  Operating Reserve Deposits			8,600 601,182 \$9,393	#N/A 601,182 #N/A 10,504 #N/A	#N/A #N/A #N/A 8,773 #N/A	#N/A #N/A #N/A 26,170 #N/A	#N/A #N/A	#N/A #N/A #N/A  14,084	#N/A - #N/A #N/A	#N/A #N/A	#N/A - #N/A 38,550 #N/A	#N/A - #N/A 425.881 #N/A	#N/A - #N/A 40.429 #N/A	#N/A #N/A #N/A 14,950 #N/A	#N/A #N/A #N/A 68,849 #N/A	#N/A - #N/A 25,493 #N/A	#N/A - #N/A 97,246 #N/A
Final Balance (should be zero)  REPLACEMENT RESERVE - RUNNING BALANCE  Replacement Reserve Starting Balance  Replacement Reserve Deposits  City Share Replacement Reserve Deposit (Small Sites Only)  Repayment of City Loan from Cash Out (Small Sites Only)  Replacement Reserve Deposits (Non-Operating Account)  Replacement Reserve Deposits (Non-Operating Account)  Replacement Reserve Interest  RR Running Balance  OPERATING RESERVE - RUNNING BALANCE  Operating Reserve Starting Balance  Operating Reserve Withdrawals			8,600 601,182 \$9,393	#N/A 601,182 #N/A 10,504 #N/A	#N/A #N/A #N/A 8,773 #N/A	#N/A #N/A #N/A 26,170 #N/A	#N/A #N/A	#N/A #N/A #N/A  14,084	#N/A - #N/A #N/A	#N/A #N/A	#N/A - #N/A 38,550 #N/A	#N/A - #N/A 425.881 #N/A	#N/A - #N/A 40.429 #N/A	#N/A #N/A #N/A 14,950 #N/A	#N/A #N/A #N/A 68,849 #N/A	#N/A - #N/A 25,493 #N/A	#N/A - #N/A 97,246 #N/A
Final Balance (should be zero)  REPLACEMENT RESERVE - RUNNING BALANCE  Replacement Reserve Starting Balance  Replacement Reserve Deposits  City Share Replacement Reserve Deposit (Small Sites Only)  Repayment of City Loan from Cash Out (Small Sites Only)  Replacement Reserve Deposits (Non-Operating Account)  Replacement Reserve Withdrawals (ideally ted to CNA)  Replacement Reserve Interest  RR Running Balance  OPERATING RESERVE - RUNNING BALANCE  Operating Reserve Starting Balance  Operating Reserve Deposits  Operating Reserve Withdrawals  Operating Reserve Withdrawals		RR Balance/Unit	8,600 601,182 \$9,393	#N/A 601,182 - #N/A 10,504 #N/A	#N/A #N/A #N/A 8,773 #N/A	#N/A #N/A 26,170 #N/A	#N/A #N/A 12,071 #N/A	#N/A #N/A	#N/A	#N/A #N/A 40,098 #N/A	#N/A - #N/A 38,550 #N/A	#N/A 	#N/A 	#N/A #N/A #N/A 14,950 #N/A	#N/A #N/A #N/A #N/A 68,849 #N/A	#N/A 	#N/A #N/A 97,246 #N/A
Final Balance (should be zero)  REPLACEMENT RESERVE - RUNNING BALANCE  Replacement Reserve Starting Balance  Replacement Reserve Deposits  City Share Replacement Reserve Deposit (Small Sites Only)  Repayment of City Loan from Cash Out (Small Sites Only)  Replacement Reserve Deposits (Non-Operating Account)  Replacement Reserve Deposits (Non-Operating Account)  Replacement Reserve Withdrawals (ideally tied to CNA)  Replacement Reserve Interest  RR Running Balance  OPERATING RESERVE - RUNNING BALANCE  Operating Reserve Starting Balance  Operating Reserve Withdrawals  Operating Reserve Withdrawals  Operating Reserve Withdrawals  Operating Reserve Withdrawals			8,600 601,182 \$9,393	#N/A 601,182 #N/A 10,504 #N/A	#N/A #N/A #N/A 8,773 #N/A	#N/A #N/A #N/A 26,170 #N/A	#N/A #N/A	#N/A #N/A #N/A  14,084	#N/A - #N/A #N/A	#N/A #N/A	#N/A - #N/A 38,550 #N/A	#N/A - #N/A 425.881 #N/A	#N/A - #N/A 40.429 #N/A	#N/A #N/A #N/A 14,950 #N/A	#N/A #N/A #N/A 68,849 #N/A	#N/A - #N/A 25,493 #N/A	#N/A - #N/A 97,246 #N/A
Final Balance (should be zero)  REPLACEMENT RESERVE - RUNNING BALANCE  Replacement Reserve Starting Balance  Replacement Reserve Deposits  City Share Replacement Reserve Deposit (Small Sites Only)  Repayment of City Loan from Cash Out (Small Sites Only)  Replacement Reserve Deposits (Non-Operating Account)  Replacement Reserve Withdrawals (ideally ted to CNA)  Replacement Reserve Interest  RR Running Balance  OPERATING RESERVE - RUNNING BALANCE  Operating Reserve Starting Balance  Operating Reserve Deposits  Operating Reserve Withdrawals  Operating Reserve Withdrawals  Operating Reserve Withdrawals		RR Balance/Unit	8,600 601,182 \$9,393	#N/A 601,182 - #N/A 10,504 #N/A	#N/A #N/A #N/A 8,773 #N/A	#N/A #N/A 26,170 #N/A	#N/A #N/A 12,071 #N/A	#N/A #N/A	#N/A	#N/A #N/A 40,098 #N/A	#N/A - #N/A 38,550 #N/A	#N/A 	#N/A 	#N/A #N/A #N/A 14,950 #N/A	#N/A #N/A #N/A #N/A 68,849 #N/A	#N/A 	#N/A #N/A 97,246 #N/A
Final Balance (should be zero)  REPLACEMENT RESERVE - RUNNING BALANCE  Replacement Reserve Starting Balance  Replacement Reserve Deposits  City Share Replacement Reserve Deposit (Small Sites Only)  Repayment of City Loan from Cash Out (Small Sites Only)  Replacement Reserve Deposits (Non-Operating Account)  Replacement Reserve Withdrawals (ideally tied to CNA)  Replacement Reserve Withdrawals (ideally tied to CNA)  Replacement Reserve Interest  RR Running Balance  OPERATING RESERVE - RUNNING BALANCE  Operating Reserve Starting Balance  Operating Reserve Deposits  Operating Reserve Uniterest  OR Running Balance  OTHER REQUIRED RESERVE 1 - RUNNING BALANCE  OTHER REQUIRED RESERVE 1 - RUNNING BALANCE		RR Balance/Unit	#N/A 609,782 - - - - 8,600 601,182 S9,393	#N/A 601,182 - #N/A 10,504 #N/A	#N/A #N/A #N/A 8,773 #N/A	#NIA #NIA #NIA 26,170 #NIA	#N/A #N/A	#N/A #N/A - #N/A 14,084 #N/A	#N/A #N/A #N/A	#N/A	#N/A - #N/A - #N/A	#N/A	#N/A #N/A 40,429 #N/A	#N/A #N/A  14,950 #N/A  #N/A	#N/A #N/A 68.849 #N/A #N/A	#N/A	#N/A #N/A 97,246 #N/A
Final Balance (should be zero)  REPLACEMENT RESERVE - RUNNING BALANCE  Replacement Reserve Starting Balance  Replacement Reserve Deposits  City Share Replacement Reserve Deposit (Small Sites Only)  Repayment of City Loan from Cash Out (Small Sites Only)  Replacement Reserve Deposits (Non-Operating Account)  Replacement Reserve Withdrawals (ideally ted to CNA)  Replacement Reserve Uniterest  RR Running Balance  OPERATING RESERVE - RUNNING BALANCE  Operating Reserve Starting Balance  Operating Reserve Withdrawals  Operating Reserve Withdrawals  Operating Reserve Uniterest  OR Running Balance  OTHER REQUIRED RESERVE 1 - RUNNING BALANCE  Other Reserve 1 Starting Balance  OTHER RESERVE 1 - RUNNING BALANCE		RR Balance/Unit	8,600 601,182 \$9,393	#N/A 601,182 - #N/A 10,504 #N/A	#N/A #N/A #N/A #N/A	#N/A #N/A 26,170 #N/A	#N/A #N/A 12,071 #N/A	#NIA #NIA #NIA 14,084 #NIA	#N/A	#N/A #N/A 40,098 #N/A	#N/A - #N/A 38,550 #N/A	#N/A 	#N/A 	#N/A #N/A #N/A 14,950 #N/A	#N/A #N/A #N/A #N/A 68,849 #N/A	#N/A 	#N/A #N/A 97,246 #N/A
Final Balance (should be zero)  REPLACEMENT RESERVE - RUNNING BALANCE  Replacement Reserve Starting Balance  Replacement Reserve Deposits  City Share Replacement Reserve Deposit (Small Sites Only)  Repayment of City Loan from Cash Out (Small Sites Only)  Replacement Reserve Deposits (Non-Operating Account)  Replacement Reserve Withdrawals (ideally tied to CNA)  Replacement Reserve Withdrawals (ideally tied to CNA)  Replacement Reserve Interest  RR Running Balance  OPERATING RESERVE - RUNNING BALANCE  Operating Reserve Starting Balance  Operating Reserve Starting Balance  Operating Reserve Unithdrawals  Operating Reserve Interest  OR Running Balance  OTHER REQUIRED RESERVE 1 - RUNNING BALANCE  Other Reserve 1 Starting Balance  Other Reserve 1 Starting Balance  Other Reserve 1 Starting Balance		RR Balance/Unit	#N/A 609,782 - - - - 8,600 601,182 S9,393	#N/A 601,182 - #N/A 10,504 #N/A	#N/A #N/A #N/A #N/A	#NIA #NIA #NIA 26,170 #NIA	#N/A #N/A	#NIA #NIA #NIA 14,084 #NIA	#N/A #N/A #N/A	#N/A	#N/A - #N/A - #N/A	#N/A	#N/A #N/A 40,429 #N/A	#N/A #N/A  14,950 #N/A  #N/A	#N/A #N/A 68.849 #N/A #N/A	#N/A	#N/A #N/A 97,246 #N/A
Final Balance (should be zero)  REPLACEMENT RESERVE - RUNNING BALANCE  Replacement Reserve Starting Balance  Replacement Reserve Deposits  City Share Replacement Reserve Deposit (Small Sites Only)  Repsyment of City Loan from Cash Out (Small Sites Only)  Replacement Reserve Deposits (Non-Operating Account)  Replacement Reserve Deposits (Non-Operating Account)  Replacement Reserve Unitdrawals (ideally tied to CNA)  Replacement Reserve Interest  RR Running Balance  OPERATING RESERVE - RUNNING BALANCE  Operating Reserve Starting Balance  Operating Reserve Withdrawals  Operating Reserve Withdrawals  Operating Reserve Uniterest  OR Running Balance  OTHER REQUIRED RESERVE 1 - RUNNING BALANCE  Other Reserve 1 Deposits  Other Reserve 1 Deposits  Other Reserve 1 Deposits  Other Reserve 1 Withdrawals  Other Reserve 1 Deposits  Other Reserve 1 Withdrawals  Other Reserve 1 Withdrawals	OR Balance a	RR Balance/Unit	#N/A 609,782 - - - - 8,600 601,182 S9,393	#N/A 601,182 - #N/A 10,504 #N/A	#N/A #N/A #N/A #N/A	#NIA #NIA #NIA 26,170 #NIA	#N/A #N/A	#NIA #NIA #NIA 14,084 #NIA	#N/A #N/A #N/A	#N/A	#N/A - #N/A - #N/A	#N/A	#N/A #N/A 40,429 #N/A	#N/A #N/A  14,950 #N/A  #N/A	#N/A #N/A 68.849 #N/A #N/A	#N/A	#N/A #N/A 97,246 #N/A
Final Balance (should be zero)  REPLACEMENT RESERVE - RUNNING BALANCE  Replacement Reserve Starting Balance  Replacement Reserve Deposits  City Share Replacement Reserve Deposit (Small Sites Only)  Repayment of City Loan from Cash Out (Small Sites Only)  Replacement Reserve Deposits (Non-Operating Account)  Replacement Reserve Uniterial (Small Sites Only)  Replacement Reserve Uniterial (Small Sites Only)  Replacement Reserve Uniterial (Small Sites Only)  Replacement Reserve Uniterial (Replacement Reserve Uniterial Reserve Uniterial Reserve Uniterial Reserve Starting Balance  OPERATING RESERVE - RUNNING BALANCE  Operating Reserve Starting Balance  Operating Reserve Withdrawals  Operating Reserve Withdrawals  Operating Reserve Uniterial (Small Starting Balance)  Other Reserve 1 Starting Balance  Other Reserve 1 Deposits  Other Reserve 1 Deposits  Other Reserve 1 Interest  Other Reserve 1 Interest	OR Balance a	RR Balance/Unit	#N/A 609,782 - - - - 8,600 601,182 S9,393	#N/A 601,182 - #N/A 10,504 #N/A	#N/A #N/A #N/A #N/A	#NIA #NIA #NIA 26,170 #NIA	#N/A #N/A	#NIA #NIA #NIA 14,084 #NIA	#N/A #N/A #N/A	#N/A	#N/A - #N/A - #N/A	#N/A	#N/A #N/A 40,429 #N/A	#N/A #N/A  #N/A  #N/A	#N/A #N/A 68.849 #N/A #N/A	#N/A	#N/A #N/A 97,246 #N/A
Final Balance (should be zero)  REPLACEMENT RESERVE - RUNNING BALANCE  Replacement Reserve Starting Balance  Replacement Reserve Deposits  City Share Replacement Reserve Deposit (Small Sites Only)  Repayment of City Loan from Cash Out (Small Sites Only)  Replacement Reserve Deposits (Non-Operating Account)  Replacement Reserve Deposits (Non-Operating Account)  Replacement Reserve Withdrawals (ideally tied to CNA)  Replacement Reserve Withdrawals (ideally tied to CNA)  Replacement Reserve Interest  RR Running Balance  OPERATING RESERVE - RUNNING BALANCE  Operating Reserve Starting Balance  Operating Reserve Withdrawals  Operating Reserve Withdrawals  Operating Reserve Interest  OR Running Balance  OTHER REQUIRED RESERVE 1 - RUNNING BALANCE  Other Reserve 1 Starting Balance  Other Reserve 1 Starting Balance  Other Reserve 1 Interest  Other Reserve 1 Withdrawals  Other Reserve 1 Interest  Other Reserve 1 Winning Balance	OR Balance a	RR Balance/Unit	#N/A 609,782 - - - - 8,600 601,182 S9,393	#N/A 601,182 - #N/A 10,504 #N/A	#N/A #N/A #N/A #N/A	#NIA #NIA #NIA 26,170 #NIA	#N/A #N/A	#NIA #NIA #NIA 14,084 #NIA	#N/A #N/A #N/A	#NIA	#N/A - #N/A - #N/A	#N/A	#N/A #N/A 40,429 #N/A	#N/A #N/A  #N/A  #N/A	#N/A #N/A 68.849 #N/A #N/A	#N/A	#N/A #N/A 97,246 #N/A
Final Balance (should be zero)  REPLACEMENT RESERVE - RUNNING BALANCE  Replacement Reserve Starting Balance  Replacement Reserve Deposits  City Share Replacement Reserve Deposit (Small Sites Only)  Repayment of City Loan from Cash Out (Small Sites Only)  Replacement Reserve Deposits (Non-Operating Account)  Replacement Reserve Uniterial (Small Sites Only)  Replacement Reserve Uniterial (Small Sites Only)  Replacement Reserve Uniterial (Small Sites Only)  Replacement Reserve Uniterial (Replacement Reserve Uniterial Replacement Reserve Uniterial Replacement Reserve Starting Balance  OPERATING RESERVE - RUNNING BALANCE  Operating Reserve Starting Balance  Operating Reserve Withdrawals  Operating Reserve Uniterest  OR Running Balance  OTHER REQUIRED RESERVE 1 - RUNNING BALANCE  Other Reserve 1 Deposits  Other Reserve 1 Deposits  Other Reserve 1 Interest  Other Reserve 1 Interest  Other Reserve 1 Interest  Other Reserve 2 RUNNING BALANCE  OTHER RESERVE 2 - RUNNING BALANCE  OTHER RESERVE 2 - RUNNING BALANCE  OTHER RESERVE 2 - RUNNING BALANCE	OR Balance a	RR Balance/Unit	#N/A 609,782 - - - - 8,600 601,182 S9,393	#N/A 601,182 - #N/A 10,504 #N/A	#N/A #N/A #N/A #N/A	#NIA #NIA #NIA 26,170 #NIA	#N/A #N/A	#NIA #NIA #NIA 14,084 #NIA	#N/A - #N/A - #N/A - #N/A - #N/A	#N/A	#N/A - #N/A - #N/A	#N/A	#N/A #N/A 40,429 #N/A	#N/A #N/A  #N/A  #N/A	#N/A #N/A 68.849 #N/A #N/A	#N/A	#N/A #N/A 97,246 #N/A
Final Balance (should be zero)  REPLACEMENT RESERVE - RUNNING BALANCE  Replacement Reserve Starting Balance  Replacement Reserve Deposits  City Share Replacement Reserve Deposit (Small Sites Only)  Repayment of City Loan from Cash Out (Small Sites Only)  Replacement Reserve Deposits (Non-Operating Account)  Replacement Reserve Withdrawals (ideally tied to CNA)  Replacement Reserve Withdrawals (ideally tied to CNA)  Replacement Reserve Withdrawals (Deparating Reserve Interest  RR Running Balance  OPERATING RESERVE - RUNNING BALANCE  Operating Reserve Starting Balance  Operating Reserve Withdrawals  Operating Reserve Uniterest  OR Running Balance  OTHER REQUIRED RESERVE 1 - RUNNING BALANCE  Other Reserve 1 Starting Balance  Other Reserve 1 Vithdrawals  Other Reserve 1 Withdrawals  Other Reserve 2 Withdrawals  Other Reserve 2 Withdrawals  Other Reserve 2 Withdrawals	OR Balance a	RR Balance/Unit	#N/A 609,782 - - - - 8,600 601,182 S9,393	#N/A 601,182 - #N/A 10,504 #N/A	#N/A #N/A #N/A #N/A	#NIA #NIA #NIA 26,170 #NIA	#N/A #N/A	#NIA #NIA #NIA 14,084 #NIA	#N/A - #N/A - #N/A - #N/A - #N/A	#NIA	#N/A - #N/A - #N/A	#N/A	#N/A #N/A 40,429 #N/A	#N/A #N/A  #N/A  #N/A	#N/A #N/A 68.849 #N/A #N/A	#N/A	#N/A #N/A 97,246 #N/A
Final Balance (should be zero)  REPLACEMENT RESERVE - RUNNING BALANCE  Replacement Reserve Starting Balance  Replacement Reserve Deposits  City Share Replacement Reserve Deposit (Small Sites Only)  Repayment of City Loan from Cash Out (Small Sites Only)  Replacement Reserve Deposits (Non-Operating Account)  Replacement Reserve Deposits (Non-Operating Account)  Replacement Reserve Interest  RR Running Balance  OPERATING RESERVE - RUNNING BALANCE  Operating Reserve Starting Balance  Operating Reserve Starting Balance  Operating Reserve Uniterest  OR Running Balance  OTHER REQUIRED RESERVE 1 - RUNNING BALANCE  Other Reserve 1 Starting Balance  OTHER RESERVE 1 Interest  Other Reserve 1 Deposits  Other Reserve 1 Interest  OTHER RESERVE 2 - RUNNING BALANCE  OTHER RESERVE 2 - RUNNING BALANCE  OTHER RESERVE 2 Starting Balance	OR Balance a	RR Balance/Unit	#N/A 609,782 - - - - 8,600 601,182 S9,393	#N/A 601,182 - #N/A 10,504 #N/A	#N/A #N/A #N/A #N/A	#NIA #NIA #NIA 26,170 #NIA	#N/A #N/A	#NIA #NIA #NIA 14,084 #NIA	#N/A - #N/A - #N/A - #N/A - #N/A	#NIA	#N/A - #N/A - #N/A	#N/A	#N/A #N/A 40,429 #N/A	#N/A #N/A  #N/A  #N/A	#N/A #N/A 68.849 #N/A #N/A	#N/A	#N/A #N/A 97,246 #N/A
Final Balance (should be zero)  REPLACEMENT RESERVE - RUNNING BALANCE  Replacement Reserve Starting Balance Replacement Reserve Deposits  City Share Replacement Reserve Deposit (Small Sites Only) Repayment of City Loan from Cash Out (Small Sites Only) Replacement Reserve Deposits (Non-Operating Account) Replacement Reserve Withdrawals (ideally tied to CNA) Replacement Reserve Withdrawals (ideally tied to CNA) Replacement Reserve Withdrawals (of the Company of the Com	OR Balance a	RR Balance/Unit	#N/A 609,782 - - - - 8,600 601,182 S9,393	#N/A 601,182 - #N/A 10,504 #N/A	#N/A #N/A #N/A #N/A	#NIA #NIA #NIA 26,170 #NIA	#N/A #N/A	#NIA #NIA #NIA 14,084 #NIA	#N/A - #N/A - #N/A - #N/A - #N/A	#NIA	#N/A - #N/A - #N/A	#N/A	#N/A #N/A 40,429 #N/A	#N/A #N/A  #N/A  #N/A	#N/A #N/A 68.849 #N/A #N/A	#N/A	#N/A #N/A 97,246 #N/A
Final Balance (should be zero)  REPLACEMENT RESERVE - RUNNING BALANCE  Replacement Reserve Starting Balance  Replacement Reserve Deposits  City Share Replacement Reserve Deposit (Small Sites Only)  Repayment of City Loan from Cash Out (Small Sites Only)  Replacement Reserve Deposits (Non-Operating Account)  Replacement Reserve Deposits (Non-Operating Account)  Replacement Reserve Interest  RR Running Balance  OPERATING RESERVE - RUNNING BALANCE  Operating Reserve Starting Balance  Operating Reserve Starting Balance  Operating Reserve Uniterest  OR Running Balance  OTHER REQUIRED RESERVE 1 - RUNNING BALANCE  Other Reserve 1 Starting Balance  OTHER RESERVE 1 Interest  Other Reserve 1 Deposits  Other Reserve 1 Interest  OTHER RESERVE 2 - RUNNING BALANCE  OTHER RESERVE 2 - RUNNING BALANCE  OTHER RESERVE 2 Starting Balance	OR Balance a	RR Balance/Unit	#N/A 609,782 - - - - 8,600 601,182 S9,393	#N/A 601,182 - #N/A 10,504 #N/A	#N/A #N/A #N/A #N/A	#NIA #NIA #NIA 26,170 #NIA	#N/A #N/A	#NIA #NIA #NIA 14,084 #NIA	#N/A - #N/A - #N/A - #N/A - #N/A	#NIA	#N/A - #N/A - #N/A	#N/A	#N/A #N/A 40,429 #N/A	#N/A #N/A  #N/A  #N/A	#N/A #N/A 68.849 #N/A #N/A	#N/A	#N/A #N/A 97,246 #N/A

#### 629 Post

Total # Units:	64						
Small Sites Project			Year 16	Year 17	Year 18	Year 19	Year 20
	0/		2040	2041	2042	2043	2044
INCOME	% annual increase	Comments (related to annual inc assumptions)	Total	Total	Total	Total	Total
Residential - Tenant Rents	2.5%	(	107,197	109,877	112,624	115,440	118,326
Residential - Tenant Assistance Payments (Non-LOSP)	2.5%	from 'Commercial Op. Budget' Worksheet;	-	-	-	-	-
Commercial Space Residential Parking	2.5%	Commercial to Residential allocation: 100%	52,139	53,442	54,778	56,148	57,551
Miscellaneous Rent Income	2.5%		-	-	-	-	-
Supportive Services Income Interest Income - Project Operations	2.5%		-	-	-	-	-
Laundry and Vending	2.5%				-	-	-
Tenant Charges Miscellaneous Residential Income	2.5% 2.5%		-	-	-	-	-
Other Commercial Income	2.5%	from 'Commercial Op. Budget' Worksheet; Commercial to Residential allocation: 100%		_	_	_	_
		Link from Reserve Section below, as applicable					
Withdrawal from Capitalized Reserve (deposit to operating account)  Gross Potential Income	n/a	аррисавіе	159,336	163,319	167,402	171,587	175,877
Vacancy Loss - Residential - Tenant Rents Vacancy Loss - Residential - Tenant Assistance Payments	n/a n/a	Enter formulas manually per relevant MOH policy; annual incrementing usually not	(10,720)	(10,988)	(11,262)	(11,544)	(11,833)
Vacancy Loss - Commercial	n/a	appropriate	(13,035)	(13,361)	(13,695)	(14,037)	(14,388)
EFFECTIVE GROSS INCOME			135,582	138,971	142,445	146,007	149,657
OPERATING EXPENSES Management							
Management Fee	3.5%	1st Year to be set according to HUD schedule.	_	_	_	_	_
Asset Management Fee	3.5%	per MOHCD policy	-	-	-	-	-
Sub-total Management Expenses Salaries/Benefits			•	-	-	-	-
Office Salaries	3.5%			-	-	-	-
Manager's Salary Health Insurance and Other Benefits	3.5% 3.5%		35,182 19,300	36,414 19,976	37,688 20,675	39,007 21,398	40,373 22,147
Other Salaries/Benefits	3.5%		-	-	-	-	-
Administrative Rent-Free Unit Sub-total Salaries/Benefits	3.5%		- 54,482	56,389	58,363	60,406	62,520
Administration							1
Advertising and Marketing Office Expenses	3.5%		-	-	-	-	-
Office Rent	3.5%			-	-	-	
Legal Expense - Property Audit Expense	3.5%		5,026 5,026	5,202 5,202	5,384 5,384	5,572 5,572	5,768 5,768
Bookkeeping/Accounting Services	3.5%		- 3,020	- 5,202			-
Bad Debts Miscellaneous	3.5%		-	-	-	-	-
Sub-total Administration Expenses			10,052	10,404	10,768	11,145	11,535
Utilities Electricity	3.5%		27.605	20.045	40.200	41,794	42.056
Water	3.5%		37,695 25,130	39,015 26,010	40,380 26,920	27,862	43,256 28,838
Gas Sewer	3.5% 3.5%		12,565	13,005 26,010	13,460 26,920	13,931	14,419
Sub-total Utilities	3.370		25,130 100,521	104,039	107,681	27,862 111,449	28,838 115,350
Taxes and Licenses Real Estate Taxes	3.5%		134,430	139,135	144,005	149,045	154,262
Payroll Taxes	3.5%		134,430	-	-	- 149,043	104,202
Miscellaneous Taxes, Licenses and Permits  Sub-total Taxes and Licenses	3.5%		134,430	139,135	144,005	149,045	154,262
Insurance	1		134,430	133,133	144,005	145,045	154,262
Property and Liability Insurance Fidelity Bond Insurance	3.5%		96,500	99,878	103,373	106,991	110,736
Worker's Compensation	3.5%			-	-		-
Director's & Officers' Liability Insurance  Sub-total Insurance	3.5%		96,500	99,878	103,373	- 106,991	- 110,736
Maintenance & Repair			30,000	33,018	103,373	100,331	110,736
Payroll	3.5%		-	-	-	-	-
Supplies Contracts	3.5%				-	-	
Garbage and Trash Removal Security Payroll/Contract	3.5% 3.5%		-	-	-	-	-
HVAC Repairs and Maintenance	3.5%			-	-	-	-
Vehicle and Maintenance Equipment Operation and Repairs Miscellaneous Operating and Maintenance Expenses	3.5% 3.5%		-	-	-	-	-
Sub-total Maintenance & Repair Expenses			-	-	-		-
Supportive Services	3.5%		- 1	-	- 1	-	-
Commercial Expenses		from 'Commercial Op. Budget' Worksheet; Commercial to Residential allocation: 100%		-		_	-
TOTAL OPERATING EXPENSES			395,985	409,845	424,190	439,036	454,402
PUPA (w/o Reserves/GL Base Rent/Bond Fees)	1		550,500	-55,040	,150		
Reserves/Ground Lease Base Rent/Bond Fees Ground Lease Base Rent	1				-		
Bond Monitoring Fee	1		-	-	-	-	-
Replacement Reserve Deposit Operating Reserve Deposit	-		-	-	-	-	-
Other Required Reserve 1 Deposit	1		-	-	-	-	-
Other Required Reserve 2 Deposit	1	from Commercial Op. Budget Worksneet;	-	-	-	-	-
Required Reserve Deposit/s, Commercial		Commercial to Residential allocation: 100%	-	-	-	-	-
Sub-total Reserves/Ground Lease Base Rent/Bond Fees			•	-	-	-	-
TOTAL OPERATING EXPENSES (w/ Reserves/GL Base Rent/ Bond PUPA (w/ Reserves/GL Base Rent/Bond Fees)			395,985	409,845	424,190	439,036	454,402
NET OPERATING INCOME (INCOME minus OP EXPENSES)	'		(260,404)	(270,874)	(281,744)	(293,030)	(304,746)
DEBT SERVICE/MUST PAY PAYMENTS ("hard debt"/amortized load	ns)		,	,	,		
Hard Debt - First Lender	]	Enter comments re: annual increase, etc.	#N/A	#N/A	#N/A	#N/A	#N/A

#### MOHCD Proforma - 20 Year Cash Flow

Small Sites Project			Year 16	Year 17	Year 18	Year 19	Year 20
			2040	2041	2042	2043	2044
	% annual	Comments					
NCOME	increase	(related to annual inc assumptions)	Total	Total	Total	Total	Total
Hard Debt - Second Lender (HCD Program 0.42% pymt, or other 2nd L	ender)	Enter comments re: annual increase, etc.	#N/A	#N/A	#N/A	#N/A	#N/A
Hard Debt - Third Lender (Other HCD Program, or other 3rd Lender) Hard Debt - Fourth Lender		Enter comments re: annual increase, etc.  Enter comments re: annual increase, etc.	-	-	-	-	-
		from 'Commercial Op. Budget' Worksheet;	-	-	-	-	-
Commercial Hard Debt Service TOTAL HARD DEBT SERVICE		Commercial to Residential allocation: 100%	#N/A	#N/A	#N/A	#N/A	#N/A
CASH FLOW (NOI minus DEBT SERVICE)	•		#N/A #N/A	#N/A #N/A	#N/A #N/A	#N/A #N/A	#N/A #N/A
		DSCR:	#N/A #N/A	#N/A #N/A	#N/A #N/A	#N/A #N/A	#N/A #N
USES OF CASH FLOW BELOW (This row also shows DSCR.) USES THAT PRECEDE MOHCD DEBT SERVICE IN WATERFALL		DSCR:	#N/A	#N/A	#N/A	#N/A	#N.
'Below-the-line" Asset Mgt fee (uncommon in new projects, see policy)	3.5%	per MOHCD policy					
Partnership Management Fee (see policy for limits)	3.5%	per MOHCD policy					
Investor Service Fee (aka "LP Asset Mgt Fee") (see policy for limits)  Other Payments		per MOHCD policy no annual increase					
Non-amortizing Loan Pmnt - Lender 1		Enter comments re: annual increase, etc.					
Non-amortizing Loan Pmnt - Lender 2		Enter comments re: annual increase, etc.					
Deferred Developer Fee (Enter amt <= Max Fee from row 131)							
TOTAL PAYMENTS PRECEDING MOHCI	)						
RESIDUAL RECEIPTS (CASH FLOW minus PAYMENTS PRECEDIN	IG MOHCD)		#N/A	#N/A	#N/A	#N/A	#N/A
Does Project have a MOHCD Residual Receipt Obligation?	No.						
Will Project Defer Developer Fee?	No						
Residual Receipts split for all years Lender/Owner	0% / 100%						
			#N/A #N/A	#N/A #N/A	#N/A #N/A	#N/A #N/A	#N/A #N/A
	Dist. Soft	1	#IN/A	#IN/A	#IN/A	#IN/A	#IN/A
MOHCD RESIDUAL RECEIPTS DEBT SERVICE	Debt Loans						
	100.00%	Allocation per pro rata share of all soft debt loans, and MOHCD residual receipts policy	#N/A	#N/A	#N/A	#N/A	#N/A
MOHCD Residual Receipts Amount Due Proposed MOHCD Residual Receipts Amount to Loan Repayment		loans, and MOHCD residual receipts policy	#N/A #N/A	#N/A #N/A	#N/A #N/A	#N/A	#N/A
Proposed MOHCD Residual Receipts Amount to Residual Ground	1	Proposed Total MOHCD Amt Due less Loan	mi WA	mistra	#INDA	mistra.	mi wirs
Lease		Repayment	-	-	-	-	-
Proposed MOHCD Residual Receipts Amount to Replacement Reserve			//2.//2	//2.//2	//2.//2	*****	//51/5
	-		#N/A	#N/A	#N/A	#N/A	#N/A
NON-MOHCD RESIDUAL RECEIPTS DEBT SERVICE  HCD Residual Receipts Amount Due	0.00%	No HCD Financing	#N/A	#N/A	#N/A	#N/A	#N/A
Lender 4 Residual Receipts Due	0.00%	No FIGD Financing	#N/A	#N/A	#N/A	#N/A	#N/A
Lender 5 Residual Receipts Due			#N/A				
	0.00%			#N/A	#N/A	#N/A	#N/A
Total Non-MOHCD Residual Receipts Debt Service			#N/A	#N/A #N/A	#N/A #N/A	#N/A #N/A	#N/A #N/A
Total Non-MOHCD Residual Receipts Debt Service							#N/A
Total Non-MOHCD Residual Receipts Debt Service REMAINDER (Should be zero unless there are distributions below)			#N/A #N/A	#N/A #N/A	#N/A #N/A	#N/A #N/A	#N/A #N/A
Total Non-MOHCD Residual Receipts Debt Servici REMAINDER (Should be zero unless there are distributions below) Owner Distributions/Incentive Management Fee			#N/A	#N/A	#N/A	#N/A	#N/A #N/A
Total Non-MOHCD Residual Receipts Debt Service  REMAINDER (Should be zero unless there are distributions below)  Downer Distributions/Incentive Management Fee  Other Distributions/Uses			#N/A #N/A	#N/A #N/A	#N/A #N/A	#N/A #N/A	#N/A #N/A #N/A
Total Non-MOHCD Residual Receipts Debt Service REMAINDER (Should be zero unless there are distributions below) Owner Distributions/Incentive Management Fee Ditter Distributions/Uses Final Balance (should be zero)		4 Sy Original Capitalized DD = SQ14 S77	#N/A #N/A #N/A	#N/A #N/A	#N/A #N/A #N/A	#N/A #N/A #N/A	#N/A #N/A #N/A #N/A
Total Non-MOHCD Residual Receipts Debt Servici REMAINDER (Should be zero unless there are distributions below) Owner Distributions/Incentive Management Fee Other Distributions/Uses Final Balance (should be zero) REPLACEMENT RESERVE - RUNNING BALANCE		1.5x Original Capitalized RR = \$914,672	#N/A #N/A #N/A	#N/A #N/A #N/A	#N/A #N/A #N/A	#N/A #N/A #N/A	#N/A #N/A #N/A #N/A
Total Non-MOHCD Residual Receipts Debt Servici  REMAINDER (Should be zero unless there are distributions below)  Owner Distributions/Incentive Management Fee  Other Distributions/Uses  Final Balance (should be zero)  REPLACEMENT RESERVE - RUNNING BALANCE  Replacement Reserve Starting Balance  Replacement Reserve Deposits		1.5x Original Capitalized RR = \$914,672	#N/A #N/A #N/A #N/A	#N/A #N/A #N/A #N/A	#N/A #N/A #N/A #N/A	#N/A #N/A #N/A #N/A	#N/A #N/A #N/A #N/A #N/A
Total Non-MOHCD Residual Receipts Debt Service  REMAINDER (Should be zero unless there are distributions below)  Owner Distributions/Incentive Management Fee Other Distributions/Uses Final Balance (should be zero)  REPLACEMENT RESERVE - RUNNING BALANCE  Replacement Reserve Starting Balance  Replacement Reserve Deposits  City Share Replacement (Seserve Deposit (Small Sites Only)		1.5x Original Capitalized RR = \$914,672	#N/A #N/A #N/A	#N/A #N/A #N/A	#N/A #N/A #N/A	#N/A #N/A #N/A	#N/A #N/A #N/A #N/A #N/A
Total Non-MOHCD Residual Receipts Debt Service  REMAINDER (Should be zero unless there are distributions below)  Dwner Distributions/Incentive Management Fee  Other Distributions/Uses  Final Balance (should be zero)  REPLACEMENT RESERVE - RUNNING BALANCE  Replacement Reserve Starting Balance  Replacement Reserve Deposits  City Share Replacement Reserve Deposit (Small Sites Only)  Repsyment of City Loan from Cash Out (Small Sites Only)		1.5x Original Capitalized RR = \$914,672	#N/A #N/A #N/A #N/A	#N/A #N/A #N/A #N/A	#N/A #N/A #N/A #N/A	#N/A #N/A #N/A #N/A	#N/A #N/A #N/A #N/A #N/A
Total Non-MOHCD Residual Receipts Debt Service  REMAINDER (Should be zero unless there are distributions below)  Dynner Distributions/Incentive Management Fee  Dither Distributions/Uses  Final Balance (should be zero)  REPLACEMENT RESERVE - RUNNING BALANCE  Replacement Reserve Starting Balance  Replacement Reserve Starting Balance  Replacement Reserve Deposits  Dity Share Replacement Reserve Deposit (Small Sites Only)  Replacement Reserve Deposits (Non-Operating Account)  Replacement Reserve Deposits (Non-Operating Account)		1.5x Original Capitalized RR = \$914,672	#N/A #N/A #N/A #N/A	#N/A #N/A #N/A #N/A	#N/A #N/A #N/A #N/A	#N/A #N/A #N/A #N/A	#N/A #N/A #N/A #N/A #N/A #N/A
Total Non-MOHCD Residual Receipts Debt Service  REMAINDER (Should be zero unless there are distributions below)  Owner Distributions/Incentive Management Fee  Other Distributions/Uses  Final Balance (should be zero)  REPLACEMENT RESERVE - RUNNING BALANCE  Replacement Reserve Starting Balance  Replacement Reserve Deposits  City Share Replacement Reserve Deposit (Small Sites Only)  Replacement City Loan from Cash Out (Small Sites Only)  Replacement Reserve Deposits (Non-Operating Account)  Replacement Reserve Unithdrawals (ideally tied to CNA)  Replacement Reserve Unithdrawals (ideally tied to CNA)		1.5x Original Capitalized RR = \$914,672	#N/A #N/A #N/A #N/A #N/A  17,879	#N/A #N/A #N/A #N/A #N/A 32,715	#N/A #N/A #N/A #N/A #N/A  12,317	#N/A #N/A #N/A #N/A #N/A	#N/A #N/A #N/A #N/A #N/A #N/A 12,56
Total Non-MOHCD Residual Receipts Debt Service  REMAINDER (Should be zero unless there are distributions below)  Dynner Distributions/Incentive Management Fee  Dither Distributions/Uses  Final Balance (should be zero)  REPLACEMENT RESERVE - RUNNING BALANCE  Replacement Reserve Starting Balance  Replacement Reserve Starting Balance  Replacement Reserve Deposits  Dity Share Replacement Reserve Deposit (Small Sites Only)  Replacement Reserve Deposits (Non-Operating Account)  Replacement Reserve Deposits (Non-Operating Account)			#NIA #NIA #NIA #NIA #NIA	#N/A #N/A #N/A #N/A #N/A #N/A	#N/A #N/A #N/A #N/A #N/A #N/A	#N/A #N/A #N/A #N/A #N/A #N/A	#N/A #N/A #N/A #N/A #N/A #N/A
Total Non-MOHCD Residual Receipts Debt Service  REMAINDER (Should be zero unless there are distributions below)  Owner Distributions/Incentive Management Fee  Other Distributions/Uses  Final Balance (should be zero)  REPLACEMENT RESERVE - RUNNING BALANCE  Replacement Reserve Starting Balance  Replacement Reserve Deposits  City Share Replacement Reserve Deposit (Small Sites Only)  Repayment of City Loan from Cash Out (Small Sites Only)  Replacement Reserve Deposits (Non-Operating Account)  Replacement Reserve Withdrawals (deally tied to CNA)  Replacement Reserve Withdrawals (deally tied to CNA)  Replacement Reserve Interest  RR Running Balance		1.5x Original Capitalized RR = \$914,672  RR Balance/Unit	#N/A #N/A #N/A #N/A #N/A  17,879	#N/A #N/A #N/A #N/A #N/A 32,715	#N/A #N/A #N/A #N/A #N/A  12,317	#N/A #N/A #N/A #N/A #N/A	#N/A #N/A #N/A #N/A #N/A #N/A 12,56
Total Non-MOHCD Residual Receipts Debt Service  REMAINDER (Should be zero unless there are distributions below)  Owner Distributions/Incentive Management Fee  Other Distributions/Uses  Final Balance (should be zero)  REPLACEMENT RESERVE - RUNNING BALANCE  Replacement Reserve Starting Balance  Replacement Reserve Deposits  City Share Replacement Reserve Deposits  City Share Replacement Reserve Deposits  Repayment of City Loan from Cash Out (Small Sites Only)  Replacement Reserve Deposits (Non-Operating Account)  Replacement Reserve Windrawals (ideally tied to CNA)  Replacement Reserve Windrawals (acally tied to CNA)  Replacement Reserve Starting Balance  OPERATING RESERVE - RUNNING BALANCE  Operating Reserve Starting Balance			#NIA #NIA #NIA #NIA #NIA  #NIA  #NIA  #NIA	#N/A #N/A #N/A #N/A #N/A 32,715	#N/A #N/A #N/A #N/A #N/A  12,317	#N/A #N/A #N/A #N/A #N/A	#N/A #N/A #N/A #N/A #N/A #N/A 12,56
Total Non-MOHCD Residual Receipts Debt Service  REMAINDER (Should be zero unless there are distributions below)  Owner Distributions/Incentive Management Fee  Dither Distributions/Uses  Final Balance (should be zero)  REPLACEMENT RESERVE - RUNNING BALANCE  Replacement Reserve Deposits  City Share Replacement Reserve Deposits  Replacement Reserve Deposits  Replacement Reserve Deposits (Non-Operating Account)  Replacement Reserve Unithdrawals (ideally tied to CNA)  Replacement Reserve Interest  RR Running Balance  OPERATING RESERVE - RUNNING BALANCE  Operating Reserve Sposits  Deperating Reserve Deposits			#N/A #N/A #N/A #N/A #N/A  17,879	#N/A #N/A #N/A #N/A #N/A 32,715	#N/A #N/A #N/A #N/A #N/A  12,317	#N/A #N/A #N/A #N/A #N/A	#N/A #N/A #N/A #N/A #N/A #N/A 12,56
Total Non-MOHCD Residual Receipts Debt Service  REMAINDER (Should be zero unless there are distributions below)  Downer Distributions/Incentive Management Fee  Other Distributions/Incentive Management Fee  Other Distributions/Incentive Management Fee  Other Distributions/Incentive Management Fee  Tinal Balance (should be zero)  REPLACEMENT RESERVE - RUNNING BALANCE  Replacement Reserve Starting Balance  Replacement Reserve Starting Balance  Replacement Reserve Deposits  City Share Replacement Reserve Deposits (Small Sites Only)  Replacement Reserve Withdrawals (deally tied to CNA)  Replacement Reserve Withdrawals (deally tied to CNA)  Replacement Reserve Withdrawals (Deposits Name Palance  OPERATING RESERVE - RUNNING BALANCE  Operating Reserve Starting Balance  Operating Reserve Deposits  Operating Reserve Userve Withdrawals			#NIA #NIA #NIA #NIA #NIA  #NIA  #NIA  #NIA	#N/A #N/A #N/A #N/A #N/A 32,715	#N/A #N/A #N/A #N/A #N/A  12,317	#N/A #N/A #N/A #N/A #N/A	#N/A #N/A #N/A #N/A #N/A #N/A 12,56
Total Non-MOHCD Residual Receipts Debt Service  REMAINDER (Should be zero unless there are distributions below)  Owner Distributions/Incentive Management Fee  Dither Distributions/Uses  Final Balance (should be zero)  REPLACEMENT RESERVE - RUNNING BALANCE  Replacement Reserve Deposits  City Share Replacement Reserve Deposits  Replacement Reserve Deposits  Replacement Reserve Deposits (Non-Operating Account)  Replacement Reserve Unithdrawals (ideally tied to CNA)  Replacement Reserve Interest  RR Running Balance  OPERATING RESERVE - RUNNING BALANCE  Operating Reserve Sposits  Deperating Reserve Deposits		RR Balance/Unit	#NIA #NIA #NIA #NIA #NIA #NIA #NIA #NIA	#NIA #NIA #NIA #NIA #NIA #NIA #NIA #NIA	#NIA #NIA #NIA #NIA #NIA #NIA #NIA #NIA	#NIA #NIA #NIA #NIA #NIA #NIA  #NIA  #NIA  12,440	#N/A #N/A #N/A #N/A #N/A #N/A #N/A #N/A
Total Non-MOHCD Residual Receipts Debt Service  REMAINDER (Should be zero unless there are distributions below)  Owner Distributions/Lorentive Management Fee  Dither Distributions/Lorentive Management Fee  Dither Distributions/Lorentive Management Fee  Dither Distributions/Lorentive  Final Balance (should be zero)  REPLACEMENT RESERVE - RUNNING BALANCE  Replacement Reserve Deposits  City Share Reserve Deposits  City Share Reserve Deposits (Small Sites Only)  Repayment of City Loan from Cash Out (Small Sites Only)  Replacement Reserve Deposits (Non-Operating Account)  Replacement Reserve Withdrawals (ideally tied to CNA)  Replacement Reserve Withdrawals (ideally tied to CNA)  Replacement Reserve Interest  RR Running Balance  OPERATING RESERVE - RUNNING BALANCE  Operating Reserve Deposits  Operating Reserve Deposits  Operating Reserve Deposits  Operating Reserve Deposits  OPERATING RESERVE Interest  OR Running Balance  OPERATING RESERVE Interest  OR Running Balance			#NIA #NIA #NIA #NIA #NIA  #NIA  #NIA  #NIA	#N/A #N/A #N/A #N/A #N/A 32,715	#N/A #N/A #N/A #N/A #N/A  12,317	#N/A #N/A #N/A #N/A #N/A	#N/A #N/A #N/A #N/A #N/A #N/A  12,56
Total Non-MOHCD Residual Receipts Debt Service  REMAINDER (Should be zero unless there are distributions below)  Dynner Distributions/Incentive Management Fee  Other Distributions/Uses  Final Balance (should be zero)  REPLACEMENT RESERVE - RUNNING BALANCE  Replacement Reserve Starting Balance  Replacement Reserve Starting Balance  Replacement Reserve Deposits  City Share Replacement Reserve Deposits (Small Sites Only)  Replacement Reserve Deposits (Non-Operating Account)  Replacement Reserve Uniterawals (ideally tied to CNA)  Replacement Reserve Interest  RR Running Balance  OPERATING RESERVE - RUNNING BALANCE  Operating Reserve Starting Balance  Operating Reserve Withdrawals  Operating Reserve Withdrawals  Operating Reserve Withdrawals  OPERATING RESERVE - RUNNING BALANCE		RR Balance/Unit	#NIA #NIA #NIA #NIA #NIA #NIA #NIA #NIA	#NIA #NIA #NIA #NIA #NIA #NIA #NIA #NIA	#NIA #NIA #NIA #NIA #NIA #NIA #NIA #NIA	#NIA #NIA #NIA #NIA #NIA #NIA  #NIA  #NIA  12,440	#N/A #N/A #N/A #N/A #N/A #N/A #N/A #N/A
Total Non-MOHCD Residual Receipts Debt Service  REMAINDER (Should be zero unless there are distributions below)  Owner Distributions/Incentive Management Fee  Dither Distributions/Uses  Final Balance (should be zero)  REPLACEMENT RESERVE - RUNNING BALANCE  Replacement Reserve Deposits  City Share Reserve Starting Balance  Replacement Reserve Deposits  City Share Reserve Deposits (Small Sites Only)  Repayment of City Loan from Cash Out (Small Sites Only)  Replacement Reserve Deposits (Non-Operating Account)  Replacement Reserve Withdrawals (ideally tied to CNA)  Replacement Reserve Withdrawals (ideally tied to CNA)  Replacement Reserve Withdrawals (Ideally tied to CNA)  Replacement Reserve Interest  RR Running Balance  OPERATING RESERVE - RUNNING BALANCE  Operating Reserve Deposits  Operating Reserve Deposits  Operating Reserve Deposits  Operating Reserve Deposits  OPERATING RESERVE - RUNNING BALANCE  OTHER REQUIRED RESERVE 1 - RUNNING BALANCE  OTHER REQUIRED RESERVE 1 - RUNNING BALANCE		RR Balance/Unit	#NIA #NIA #NIA #NIA #NIA #NIA #NIA #NIA	#NIA #NIA #NIA #NIA #NIA #NIA #NIA #NIA	#NIA #NIA #NIA #NIA #NIA #NIA #NIA #NIA	#NIA #NIA #NIA #NIA #NIA #NIA  #NIA  #NIA  12,440	#N/A #N/A #N/A #N/A #N/A #N/A #N/A #N/A
Total Non-MOHCD Residual Receipts Debt Service  REMAINDER (Should be zero unless there are distributions below)  Dener Distributions/Incentive Management Fee  Diher Distributions/Uses  Tinal Balance (should be zero)  REPLACEMENT RESERVE - RUNNING BALANCE  Replacement Reserve Starting Balance  Replacement Reserve Deposits  Dity Share Replacement Reserve Deposits (Small Sites Only)  Replacement Reserve Deposits (Non-Operating Account)  Replacement Reserve Union Cash Out (Small Sites Only)  Replacement Reserve Withdrawals (ideally tied to CNA)  Replacement Reserve Withdrawals (Deposits (Small Sites Only)  Replacement Reserve Withdrawals (Deposits (Small Sites Only)  Replacement Reserve Withdrawals (Deposits (Small Sites Only)  Replacement Reserve Deposits (Non-Operating Account)  RR Running Balance  Deperating Reserve Deposits  Deperating Reserve Withdrawals  Deperating Reserve Starting Balance  DITHER REQUIRED RESERVE 1 - RUNNING BALANCE  Dither Reserve 1 Starting Balance  Dither Reserve 1 Withdrawals		RR Balance/Unit	#NIA #NIA #NIA #NIA #NIA #NIA  #NIA  #NIA  #NIA  #NIA  #NIA  #NIA	#NIA #NIA #NIA #NIA #NIA #NIA #NIA #NIA	#NIA #NIA #NIA #NIA #NIA #NIA  #NIA  #NIA  #NIA  #NIA  #NIA	#NIA #NIA #NIA #NIA #NIA #NIA #NIA  #NIA	#N/A #N/A #N/A #N/A #N/A #N/A #N/A #N/A
Total Non-MOHCD Residual Receipts Debt Service  REMAINDER (Should be zero unless there are distributions below)  Dwner Distributions/Incentive Management Fee  Dither Distributions/Uses  Final Balance (should be zero)  REPLACEMENT RESERVE - RUNNING BALANCE  Replacement Reserve Deposits  City Share Replacement Reserve Deposit (Small Sites Only)  Repsament of City Loan from Cash Out (Small Sites Only)  Replacement Reserve Deposits (Non-Operating Account)  Replacement Reserve Unitervalus (ideally tied to CNA)  Replacement Reserve Interest  RR Running Balance  DPERATING RESERVE - RUNNING BALANCE  Dperating Reserve Deposits  Dperating Reserve Deposits  OPERATING RESERVE - RUNNING BALANCE  DPERATING RESERVE INTEREST  OPERATING R	OR Balance a	RR Balance/Unit	#NIA #NIA #NIA #NIA #NIA #NIA  #NIA  #NIA  #NIA  #NIA  #NIA  #NIA  #NIA	#NIA #NIA #NIA #NIA #NIA #NIA #NIA #NIA	#NIA #NIA #NIA #NIA #NIA #NIA  #NIA  #NIA  #NIA  #NIA  #NIA	#NIA #NIA #NIA #NIA #NIA #NIA #NIA  #NIA	#N/A #N/A #N/A #N/A #N/A #N/A #N/A #N/A
Total Non-MOHCD Residual Receipts Debt Service  REMAINDER (Should be zero unless there are distributions below)  Dwner Distributions/Incentive Management Fee  Dither Distributions/Uses  Final Balance (should be zero)  REPLACEMENT RESERVE - RUNNING BALANCE  Replacement Reserve Deposits  Replacement Reserve Deposits  City Share Replacement Reserve Deposit (Small Sites Only)  Replacement Reserve Deposits (Non-Operating Account)  Replacement Reserve Union Cash Out (Small Sites Only)  Replacement Reserve Interest  RR Running Balance  DEPERATING RESERVE - RUNNING BALANCE  Derating Reserve Starting Balance  Deperating Reserve Union  Deperating Reserve Union  OR Running Balance  OTHER REQUIRED RESERVE 1 - RUNNING BALANCE  Dither Reserve 1 Deposits  Dither Reserve 1 Deposits  Dither Reserve 1 Deposits  Dither Reserve 1 Uniformals  Other Required Reserve 1 Running Balance  Other Reserve 1 Interest  Other Required Reserve 1 Running Balance  Other Reserve 1 Interest  Other Required Reserve 1 Running Balance	OR Balance a	RR Balance/Unit	#NIA #NIA #NIA #NIA #NIA #NIA  #NIA  #NIA  #NIA  #NIA  #NIA  #NIA  #NIA	#NIA #NIA #NIA #NIA #NIA #NIA #NIA #NIA	#NIA #NIA #NIA #NIA #NIA #NIA  #NIA  #NIA  #NIA  #NIA  #NIA	#NIA #NIA #NIA #NIA #NIA #NIA #NIA  #NIA	#N/A #N/A #N/A #N/A #N/A #N/A #N/A #N/A
Total Non-MOHCD Residual Receipts Debt Service  REMAINDER (Should be zero unless there are distributions below)  Owner Distributions/Lorentive Management Fee  Dither Distributions/Lorentive Management Fee  Dither Distributions/Lorentive Management Fee  Dither Distributions/Lorentive Management Fee  Replacement Reserve Starting Balance  Replacement Reserve Deposits  City Share Reserve Deposits  City Share Reserve Deposits (Small Sites Only)  Repalacement Reserve Deposits (Non-Operating Account)  Replacement Reserve Poposits (Non-Operating Account)  Replacement Reserve Withdrawals (ideally tied to CNA)  Replacement Reserve Withdrawals (ideally tied to CNA)  Replacement Reserve Withdrawals (Deprating Reserve Starting Balance  OPERATING RESERVE - RUNNING BALANCE  OPERATING RESERVE Starting Balance  OPERATING RESERVE Withdrawals  Operating Reserve Upposits  OPERATING RESERVE I - RUNNING BALANCE  OTHER REQUIRED RESERVE 1 - RUNNING BALANCE  Other Reserve 1 Starting Balance  Other Reserve 1 Withdrawals  Other Reserve 2 - RUNNING BALANCE	OR Balance a	RR Balance/Unit	#NIA #NIA #NIA #NIA #NIA #NIA  #NIA  #NIA  #NIA  #NIA  #NIA  #NIA  #NIA	#NIA #NIA #NIA #NIA #NIA #NIA #NIA #NIA	#NIA #NIA #NIA #NIA #NIA #NIA  #NIA  #NIA  #NIA  #NIA  #NIA	#NIA #NIA #NIA #NIA #NIA #NIA #NIA  #NIA	#N/A #N/A #N/A #N/A #N/A #N/A
Total Non-MOHCD Residual Receipts Debt Service  REMAINDER (Should be zero unless there are distributions below)  Dwner Distributions/Incentive Management Fee  Dither Distributions/Uses  Final Balance (should be zero)  REPLACEMENT RESERVE - RUNNING BALANCE  Replacement Reserve Deposits  Replacement Reserve Deposits  Replacement Reserve Deposits  Replacement Reserve Deposits  Replacement Reserve Deposits (Small Sites Only)  Repsyment of City Loan from Cash Out (Small Sites Only)  Replacement Reserve Deposits (Non-Operating Account)  Replacement Reserve Unitarwals (ideally tied to CNA)  Replacement Reserve Interest  RR Running Balance  DPERATING RESERVE - RUNNING BALANCE  Dperating Reserve Beposits  Dperating Reserve Deposits  Doperating Reserve Deposits  OPERATING RESERVE - RUNNING BALANCE  Dither Reserve Interest  OR Running Balance  DTHER RESURED RESERVE 1 - RUNNING BALANCE  Dither Reserve 1 Deposits  Other Reserve 1 Deposits  Other Reserve 1 Deposits  Other Reserve 1 Uniterest  Other Reserve 1 Uniterest  Other Reserve 1 Uniterest  Other Reserve 1 Uniterest  Other Reserve 2 Starting Balance  OTHER RESERVE 2 - RUNNING BALANCE  Other Reserve 1 Uniterest  Other Reserve 2 Starting Balance  OTHER RESERVE 2 - RUNNING BALANCE	OR Balance a	RR Balance/Unit	#NIA #NIA #NIA #NIA #NIA #NIA  #NIA  #NIA  #NIA  #NIA  17,879 #NIA	#NIA #NIA #NIA #NIA #NIA #NIA  #NIA	#NIA #NIA #NIA #NIA #NIA #NIA  #NIA  #NIA  #NIA  #NIA  #NIA	#NIA #NIA #NIA #NIA #NIA #NIA #NIA  #NIA	#N/A #N/A #N/A #N/A #N/A #N/A #N/A #N/A
Total Non-MOHCD Residual Receipts Debt Service  REMAINDER (Should be zero unless there are distributions below)  Owner Distributions/Lorentive Management Fee  Dither Distributions/Lorentive Management Fee  Dither Distributions/Lorentive Management Fee  Dither Distributions/Lorentive Management Fee  Replacement Reserve Starting Balance  Replacement Reserve Deposits  City Share Reserve Deposits  City Share Reserve Deposits (Small Sites Only)  Repalacement Reserve Deposits (Non-Operating Account)  Replacement Reserve Poposits (Non-Operating Account)  Replacement Reserve Withdrawals (ideally tied to CNA)  Replacement Reserve Withdrawals (ideally tied to CNA)  Replacement Reserve Withdrawals (Deprating Reserve Starting Balance  OPERATING RESERVE - RUNNING BALANCE  OPERATING RESERVE Starting Balance  OPERATING RESERVE Withdrawals  Operating Reserve Upposits  OPERATING RESERVE I - RUNNING BALANCE  OTHER REQUIRED RESERVE 1 - RUNNING BALANCE  Other Reserve 1 Starting Balance  Other Reserve 1 Withdrawals  Other Reserve 2 - RUNNING BALANCE	OR Balance a	RR Balance/Unit	#NIA #NIA #NIA #NIA #NIA #NIA  #NIA  #NIA  #NIA  #NIA  #NIA  #NIA  #NIA	#NIA #NIA #NIA #NIA #NIA #NIA #NIA #NIA	#NIA #NIA #NIA #NIA #NIA #NIA  #NIA  #NIA  #NIA  #NIA  #NIA	#NIA #NIA #NIA #NIA #NIA #NIA #NIA  #NIA	#N/A #N/A #N/A #N/A #N/A #N/A #N/A #N/A
Total Non-MOHCD Residual Receipts Debt Service  REMAINDER (Should be zero unless there are distributions below)  Owner Distributions/Lorentive Management Fee  Dither Distributions/Lorentive Management Fee  Dither Distributions/Lorentive Management Fee  Dither Distributions/Lorentive Management Fee  Replacement Reserve Starting Balance  Replacement Reserve Peposits  City Share Reserve Deposits  City Share Reserve Deposits (Small Sites Only)  Replacement Reserve Deposits (Non-Operating Account)  Replacement Reserve Peposits (Non-Operating Account)  Replacement Reserve Withdrawals (ideally tied to CNA)  Replacement Reserve Withdrawals (ideally tied to CNA)  Replacement Reserve Withdrawals (Deprating Reserve Starting Balance  OPERATING RESERVE - RUNNING BALANCE  OPERATING RESERVE Starting Balance  OPERATING RESERVE Withdrawals  Operating Reserve Upposits  OPERATING RESERVE STARTING BALANCE  OTHER REQUIRED RESERVE 1 - RUNNING BALANCE  OTHER RESERVE 1 Starting Balance  OTHER RESERVE 1 Withdrawals  Other Reserve 1 Interest  Other Reserve 1 Withdrawals  Other Reserve 2 Withdrawals  OTHER RESERVE 2 - RUNNING BALANCE	OR Balance a	RR Balance/Unit	#NIA #NIA #NIA #NIA #NIA #NIA  #NIA  #NIA  #NIA  #NIA  17,879 #NIA	#NIA #NIA #NIA #NIA #NIA #NIA  #NIA	#NIA #NIA #NIA #NIA #NIA #NIA  #NIA  #NIA  #NIA  #NIA  #NIA  #NIA	#NIA #NIA #NIA #NIA #NIA #NIA #NIA  #NIA	#N/A #N/A #N/A #N/A #N/A #N/A #N/A #N/A

# EXHIBIT C Tenant Income Certification Form

Attached.

☐ Initia	TENANT II  Il Certification [	NCOME CER				Effective Da Move-In Da		
						(MM-DD-YYY		
Property	Name:		RT I - DE		ENT DAT		RIN#•	
Address:			County	·		_ ICAC# _ If applicable,		
		Bedrooms:	Square	Footage:		<u> </u>	<u></u>	_
		PART	II. HOUSI	EHOLD C	OMPOSI	TION		
☐ Vacant	(Check if unit was vacant				OMI OSI	11011		
HH			Middle	Relationshi		Date of Birth	F/T Student	Last 4 digits of
Mbr #	Last Name	First Name	Initial	of Hous		(MM/DD/YYYY)	(Y or N)	Social Security #
1				HEA	AD			
2								
3								
4								
5								
6								
7								
	n	PART III. GROSS	ANNITALI	NCOME	TICE AND	JUAT AMOUNT	re)	
HH	(A)	AKI III. GRUSS A	(B)	NCOME (	USE AINI	(C)		(D)
Mbr #	Employment or V	Wages Soc	. Security/Per	nsions	Publi	ic Assistance		r Income
TOTALS	\$	\$			\$		\$	
Add tota	ls from (A) through	(D), above			TOTAL .	INCOME (E):	\$	
		PA	RT IV. INC	COME FRO	OM ASSE	ETS		
НН	(I	F)	(G)		(H)			(I)
Mbr#	Type o	f Asset	C/I	(	Cash Value	of Asset	Annual Inc	ome from Asset
			ΓΟΤALS:	\$			\$	
	Column (H) Total	P	assbook Rate					
	over \$5000 \$_	X	0.06%		= (J)	Imputed Income	\$	
Enter the g	reater of the total of col	umn I, or J: imputed in	icome To	OTAL INC	OME FRO	M ASSETS (K)	\$	
	(L) Tota	al Annual Househo	ld Income	from all C	Pourson FA	\ 44 (E) ± (V)]	\$	
	(L) 10ta	ii Aiiiuai 110usene	na meome	HOIII all S	ources [F	Add (E) + (K)]	Ф	
		HOUSEHO	LD CERT	IFICATIO	N & SIG	NATURES		
current antic	tion on this form will be us ipated annual income. I/w I/we agree to notify the lan	e agree to notify the land	lord immediate	ely upon any r	nember of the	e household moving o		
undersigned	lties of perjury, I/we certi further understands that p of the lease agreement.							
Signature	:	(Da	ite)	Si	gnature			(Date)
Signature	:	(Da	ite)	Si	gnature		<del></del>	(Date)

	PART V. DET	ERMINATION O	OF INCOME ELIGIBILITY				
				RECERTIFICATION ONLY:			
TOTAL ANNUAL HO INCOME FROM ALL			Unit Meets Federal Income Restriction at:	Current Federal LIHTC Income Limit x 140%:			
,	, ,		□ 60% □ 50%	\$			
Current Federal LIHTC Incom	ne Limit per Family Size:\$		Unit Meets Deeper Targeting Income Restriction at:	140% at recertification:			
If Applicable, Current I Income Limit per			☐ Other%	☐ Yes ☐No			
Household Income as	of Move-in: \$		Household Size at Move	-in:			
		PART VI.	RENT				
T . D : 114				Φ 40			
Tenant Paid M Monthly Utility			Federal Rent Assistance: Non-Federal Rent Assistance:	\$ *Source: \$ (*0-8)			
Other Monthly Non-optic			Total Monthly Rent Assistance				
GROSS MONTHLY RENT (Tenant paid rent plus Utility A other non-optic	Allowance &		*Source of Federal Assistance 1 **HUD Multi-Family Project 2 Section 8 Moderate Rehabilit 3 Public Housing Operating Su				
Maximum Federal LIHTC R	ent Limit for this unit: \$		4 HOME Rental Assistance 5 HUD Housing Choice Vouch	-			
ICA II I M I F	·		6 HUD Project-Based Voucher	(PBV)			
If Applicable, Maximum Fed LIHTC Bond Rent Limit			7 USDA Section 521 Rental Assistance Program 8 Other Federal Rental Assistance				
Unit Meets Federal Rent I	Restriction at:	□ 50%	0 Missing				
If Applicable, Unit Meet	s Bond Rent estriction at:	□ 50%	Section 8 Loan Management; Section	w Construction/Substantial Rehabilitation; on 8 Property Disposition; Section 202			
Unit Meets Deeper Ta	rgeting Rent		Project Rental Assistance Contracts	s (PRAC)			
R	estriction at:	%					
	P	ART VII. STUDI	ENT STATUS				
ARE ALL OCCUPANTS FUL	L TIME STUDENTS?		Enter student explanation* lso attach documentation)	*Student Explanation: 1 AFDC / TANF Assistance 2 Job Training Program			
□ yes □ no		(4		3 Single Parent/Dependent Child 4 Married/Joint Return			
		Enter	r	5 Former Foster Care			
		1-5					
	]	PART VIII. PROC	GRAM TYPE				
			sehold's unit will be counted the status as established by this cert	toward the property's occupancy tification/recertification.			
a. Tax Credit □	b. НОМЕ □	c. Tax Exempt Bo	nd □   d. AHDP □	e [Name of Program]			
See Part V above.	Income Status	Income Status	Income Status				
	$ \Box \leq 50\% \text{ AMGI} $ $ \Box \leq 60\% \text{ AMGI} $	□ 50% AMGI □ 60% AMGI	□ 50% AMGI □ 80% AMGI	<i>Income Status</i> □			
	$\square \le 80\%$ AMGI $\le 80\%$ AMGI	□ 80% AMGI		□ OI**			
	□ OI**	□ OI**					
**Upon recertification, housely	old was determined over-	income (OI) accordin	ng to eligibility requirements of the	e program(s) marked above.			
	SIGNAT	URE OF OWNER	/REPRESENTATIVE				
	ible under the provisions	of Section 42 of the I	quired to be submitted, the individ nternal Revenue Code, as amende	lual(s) named in Part II of this Tenant d, and the Land Use Restriction			
SIGNATURE OF OWNER/RE	EPRESENTATIVE	DATE					

# PART IX. SUPPLEMENTAL INFORMATION FORM

The California Tax Credit Allocation Committee (CTCAC) requests the following information in order to comply with the Housing and Economic Recovery Act (HERA) of 2008, which requires all Low Income Housing Tax Credit (LIHTC) properties to collect and submit to the U.S. Department of Housing and Urban Development (HUD), certain demographic and economic information on tenants residing in LIHTC financed properties. Although the CTCAC would appreciate receiving this information, you may choose not to furnish it. You will not be discriminated against on the basis of this information, or on whether or not you choose to furnish it. If you do not wish to furnish this information, please check the box at the bottom of the page and initial.

Enter both Ethnicity and Race codes for each household member (see below for codes).

	TENANT DEMOGRAPHIC PROFILE							
HH			Middle					
Mbr#	Last Name	First Name	Initial	Race	Ethnicity	Disabled		
1								
2								
3								
4								
5								
6								
7								

# The Following Race Codes should be used:

- 1 White A person having origins in any of the original people of Europe, the Middle East or North Africa.
- 2 Black/African American A person having origins in any of the black racial groups of Africa. Terms such as "Haitian" or "Negro" apply to this category.
- 3 American Indian/Alaska Native A person having origins in any of the original peoples of North and South America (including Central America), and who maintain tribal affiliation or community attachment.
- 4 Asian A person having origins in any of the original peoples of the Far East, Southeast Asia, or the Indian subcontinent:

 $\begin{array}{ll} 4a-Asian\ India & 4e-Korean \\ 4b-Chinese & 4f-Vietnamese \\ 4c-Filipino & 4g-Other\ Asian \end{array}$ 

4d - Japanese

5 – Native Hawaiian/Other Pacific Islander – A person having origins in any of the original peoples of Hawaii, Guam, Samoa, or other Pacific Islands:

5a – Native Hawaiian 5c – Samoan

5b – Guamanian or Chamorro 5d – Other Pacific Islander

6 – Other

7 – Did not respond. (Please initial below)

Note: Multiple racial categories may be indicated as such: 31 - American Indian/Alaska Native & White, 14b - White & Asian (Chinese), etc.

## The Following Ethnicity Codes should be used:

- 1 Hispanic A person of Cuban, Mexican, Puerto Rican, South or Central American, or other Spanish culture or origin, regardless of race. Terms such as "Latino" or "Spanish Origin" apply to this category.
- 2 Not Hispanic A person not of Cuban, Mexican, Puerto Rican, South or Central American, or other Spanish culture or origin, regardless of race.
- 3 Did not respond. (Please initial below)

## **Disability Status:**

1 - Yes

If any member of the household is disabled according to Fair Housing Act definition for handicap (disability):

- A physical or mental impairment which substantially limits one or more major life activities; a record of such an impairment or being regarded as having such an impairment. For a definition of "physical or mental impairment" and other terms used, please see 24 CFR 100.201, available at <a href="http://fairhousing.com/legal-research/hud-regulations/24-cfr-100201-definitions">http://fairhousing.com/legal-research/hud-regulations/24-cfr-100201-definitions</a>.
- "Handicap" does not include current, illegal use of or addiction to a controlled substance.
- An individual shall not be considered to have a handicap solely because that individual is a transvestite.
- 2 No

3	_	Did	not	respon	ıd (1	Please	initial	belov	v)
---	---	-----	-----	--------	-------	--------	---------	-------	----

Resident/	Applicant:	I do not wish to	furnish inform	ation regarding	ethnicity, race a	and other housel	nold composition.
(Initials)							
(HH#)	1.	2.	3.	4.	5.	6.	7.

# INSTRUCTIONS FOR COMPLETING TENANT INCOME CERTIFICATION

This form is to be completed by the owner or an authorized representative.

#### Part I - Development Data

Enter the type of tenant certification: Initial Certification (move-in), Recertification (annual recertification), or Other. If other, designate the purpose of the recertification (i.e., a unit transfer, a change in household composition, or other state-required recertification).

Effective Date Enter the effective date of the certification. For move-in, this should be the move-in date.

For annual income recertification's, this effective date should be no later than one year

from the effective date of the previous (re)certification.

Move-In Date Enter the most recent date the household tax credit qualified. This could be the move-in

date or in an acquisition rehab property, this is not the date the tenant moved into the unit, it is the most recent date the management company income qualified the unit for

tax credit purposes.

Property Name Enter the name of the development.

County Enter the county (or equivalent) in which the building is located.

TCAC# Enter the project number assigned to the property by TCAC. Please include hyphens

between the state abbreviation, four digit allocating year, and project specific number.

For example: CA-2010-123

BIN # Enter the building number assigned to the building (from IRS Form 8609).

Address Enter the physical address of the building, including street number and name, city, state,

and zip code.

If applicable, CDLAC# If project is awarded 4% bonds please enter the project number assigned to the property

by CDLAC. Please include hyphens between the state abbreviation, four digit allocating

year, and project specific number. For example: 16-436

Unit Number Enter the unit number.

# Bedrooms Enter the number of bedrooms in the unit.

Square Footage Enter the square footage for the entire unit.

Vacant Unit Check if unit was vacant on December 31 of requesting year. For example, for the

collection of 2011 data, this would refer to December 31, 2011.

# Part II - Household Composition

List all occupants of the unit. State each household member's relationship to the head of household by using one of the following definitions:

H Head of Household S Spouse U Unborn Child/Anticipated
A Adult Co-Tenant O Other Family Member Adoption or Foster

C Child F Foster child(ren)/adult(s)
L Live-in Caretaker N None of the above

Date of Birth Enter each household member's date of birth.

Student Status Enter "Yes" if the household member is a full-time student or "NO" if the household

member is not a full-time student.

Last Four Digits of Social Security

Number

For each tenant 15 years of age or older, enter the last four digits of the social security number or the last four digits of the alien registration number. If the last four digits of SSN or alien registration is missing, enter 0000. For tenants under age 15, social security

number not required, although please enter 0000.

If there are more than 7 occupants, use an additional sheet of paper to list the remaining household members and attach it to the certification.

# Part III - Annual Income

## See HUD Handbook 4350.3 for complete instructions on verifying and calculating income, including acceptable forms of verification.

From the third party verification forms obtained from each income source, enter the gross amount anticipated to be received for the twelve months from the effective date of the (re)certification. Complete a separate line for each income-earning member. List **each** respective household member number from Part II. Include anticipated income only if documentation exists verifying pending employment. If any adult states zero-income, please note "zero" in the columns of Part III.

Column (A)	Enter the annual amount of wages, salaries, tips, commissions, bonuses, and other income from employment;
	distributed profits and/or net income from a business.

Column (B) Enter the annual amount of Social Security, Supplemental Security Income, pensions, military retirement, etc.

Column (C) Enter the annual amount of income received from public assistance (i.e., TANF, general assistance, disability,

etc.).

Column (D) Enter the annual amount of alimony, child support, unemployment benefits, or any other income regularly

received by the household.

Row (E) Add the totals from columns (A) through (D), above. Enter this amount.

#### Part IV - Income from Assets

# See HUD Handbook 4350.3 for complete instructions on verifying and calculating income from assets, including acceptable forms of verification.

From the third party verification forms obtained from each asset source, list the gross amount anticipated to be received during the twelve months from the effective date of the certification. If individual household member income is provided, list the respective household member number from Part II and complete a separate line for each member.

Column (F) List the type of asset (i.e., checking account, savings account, etc.)

Column (G) Enter C (for current, if the family currently owns or holds the asset), or I (for imputed, if the family has disposed

of the asset for less than fair market value within two years of the effective date of (re)certification).

Column (H) Enter the cash value of the respective asset.

Column (I) Enter the anticipated annual income from the asset (i.e., savings account balance multiplied by the annual

interest rate).

TOTALS Add the total of Column (H) and Column (I), respectively.

If the total in Column (H) is greater than \$5,000, you must do an imputed calculation of asset income. Enter the Total Cash Value, multiply by 0.06% and enter the amount in (J), Imputed Income.

Row (K) Enter the greater of the total in Column (I) or (J)

Row (L) Total Annual Household Income From all Sources Add (E) and (K) and enter the total

# HOUSEHOLD CERTIFICATION AND SIGNATURES

After all verifications of income and/or assets have been received and calculated, each household member age 18 or older <u>must</u> sign and date the Tenant Income Certification. For move-in, it is recommended that the Tenant Income Certification be signed no earlier than 5 days prior to the effective date of the certification.

## Part V - Determination of Income Eligibility

Current LIHTC Income Limit per Enter the Current Move-in Income Limit for the household size – specifically, the max income limit for the federal 50% or 60% set aside.

Family Size income limit for the federal 50% or 60% set aside.

Current Bond Income Limit per Family
Size

Enter the Current most restrictive Move-in Income Limit for the household size – specifically, the max income limit incorporating both federal and in some instances more restrictive state standards as reflected in the 50% or 60% set aside detailed in the Bond Regulatory Agreement.

Household Income at Move-in	For recertifications only. Enter the household income from the move-in certification.
Household Size at Move-in	Enter the number of household members from the move-in certification.
Current Federal LIHTC Income Limit x 140%	For recertifications only. Multiply the current LIHTC Maximum Move-in Income Limit by 140% and enter the total. 140% is based on the Federal Set-Aside of 20/50 or 40/60, as elected by the owner for the property, not deeper targeting elections of 30%, 40%, 45%, 50%, etc. Below, indicate whether the household income exceeds that total. If the Gross Annual Income at recertification is greater than 140% of the LIHTC Income Limit per Family Size at Move-in date (above), then the available unit rule must be followed.
Unit Meets Federal Income Restriction at	Check the appropriate box for the income restriction that the household meets according to what is required by the federal set-aside(s) for the project.
Unit Meets Deeper Targeting Income Restriction	If your agency requires an income restriction lower than the federal limit, enter the percent required.
	Part VI - Rent
Tenant Paid Monthly Rent	Enter the amount the tenant pays toward rent (not including rent assistance payments such as Section 8).
Federal Rent Assistance	Enter the amount of rent assistance received from a federal program, if any.
Non-Federal Rent Assistance	Enter the amount of non-federal rent assistance received, if any.
Total Monthly Rent Assistance	Enter the amount of total rent assistance received, if any.
Source of Federal Rent Assistance	If federal rent assistance is received, indicate the single program source.
Monthly Utility Allowance	Enter the utility allowance. If the owner pays all utilities, enter zero.
Other Monthly Non-Optional Charges	Enter the amount of <u>non-optional</u> charges, such as mandatory garage rent, storage lockers, charges for services provided by the development, etc.
Gross Monthly Rent for Unit	Enter the total of Tenant Paid Rent plus Utility Allowance and other non-optional charges. The total may NOT include amounts other than Tenant Paid Rent, Utility Allowances and other non-optional charges. In accordance with the definition of Gross Rent in IRC §42(g)(2)(B), it may not include any rent assistance amount.
Maximum LIHTC Rent Limit for this unit	Enter the maximum allowable gross rent for the unit. This amount must be the maximum amount allowed by the Current Income Limit per Family Size – specifically, the max rent limit for the federal 50% or 60% set aside.
Maximum LIHTC Bond Rent Limit for this unit	Enter the maximum allowable gross rent for the unit. This amount must be the maximum amount allowed by the Current Income Limit per Family Size – specifically, the max rent incorporating both federal and in some instances more restrictive state standards as reflected in the 50% or 60% set aside detailed in the Bond Regulatory Agreement.
Unit Meets Federal Rent Restriction at	Indicate the appropriate rent restriction that the unit meets according to what is <u>required</u> by the federal set-aside(s) for the project.
Unit Meets Bond Rent Restriction at	Indicate the appropriate rent restriction that the unit meets according to what is <u>required</u> by the federal and state law for the project.
Unit Meets Deeper Targeting Rent Restriction at	If your agency requires a rent restriction lower than the federal limit, enter the percent required.

# Part VII - Student Status

If all household members are full time\* students, check "yes". Full-time status is determined by the school the student attends. If at least one household member is not a full-time student, check "no."

If "yes" is checked, the appropriate exemption <u>must</u> be listed in the box to the right. If none of the exemptions apply, the household is ineligible to rent the unit.

#### Part VIII - Program Type

Mark the program(s) for which this household's unit will be counted toward the property's occupancy requirements. Under each program marked, indicate the household's income status as established by this certification/recertification. If the property does not participate in the HOME, Tax-Exempt Bond, Affordable Housing Disposition, or other housing program, leave those sections blank.

Tax Credit See Part V above.

HOME If the property participates in the HOME program and the unit this household will occupy will count towards the HOME program

set-asides, mark the appropriate box indicting the household's designation.

Tax Exempt Bond If the property participates in the Tax Exempt Bond program; mark the appropriate box indicating the household's designation.

AHDP If the property participates in the Affordable Housing Disposition Program (AHDP), and this household's unit will count towards

the set-aside requirements, select the appropriate box to indicate if the household is a VLI, LI or OI (at recertification) household.

Other If the property participates in any other affordable housing program, complete the information as appropriate.

# SIGNATURE OF OWNER/REPRESENTATIVE

It is the responsibility of the owner or the owner's representative to sign and date this document immediately following execution by the resident(s).

The responsibility of documenting and determining eligibility (including completing and signing the Tenant Income Certification form) and ensuring such documentation is kept in the tenant file is extremely important and should be conducted by someone well trained in tax credit compliance.

These instructions should not be considered a complete guide on tax credit compliance. The responsibility for compliance with federal program regulations lies with the owner of the building(s) for which the credit is allowable.

### PART IX. SUPPLEMENTAL INFORMATION

Complete this portion of the form at move-in and at recertification's (only if household composition has changed from the previous year's certification).

Tenant Demographic Profile Complete for each member of the household, including minors. Use codes listed on

supplemental form for Race, Ethnicity, and Disability Status.

Resident/Applicant Initials All tenants who wish not to furnish supplemental information should initial this section.

Parent/Guardian may complete and initial for minor child(ren).

# **EXHIBIT D**

# First Source Hiring Requirements and Numerical Goals

Borrower's use of Funds triggers the following hiring requirements imposed by the City's First Source Hiring Ordinance (San Francisco Administrative Code Chapter 83) as incorporated into MOHCD's Section 3 Plan. \

# 1. <u>Section 3 Requirements</u>.

- (a) The work to be performed under this contract is subject to the requirements of Section 3 of the Housing and Urban Development Act of 1968, as amended, 12 U.S.C. § 1701u ("Section 3"), based on Borrower's receipt of City funds under MOHCD's Section 3 Plan. The purpose of Section 3 is to ensure that employment and other economic opportunities generated by HUD assistance or HUD-assisted projects covered by Section 3 be directed to low-and very low-income persons, particularly persons who are recipients of HUD assistance for housing, to the greatest extent feasible.
- (b) The parties to this contract agree to comply with HUD's regulations in 24 CFR part 135, which implement Section 3. As evidenced by their execution of this contract, the parties certify that they are under no contractual or other impediment that would prevent them from complying with the part 135 regulations.
- (c) The contractor agrees to send to each labor organization or representative of workers with which the contractor has a collective bargaining agreement or other understanding, if any, a notice advising the labor organization or workers' representative of the contractor's commitments under this Section 3 clause, and to post copies of the notice in conspicuous places at the work site where both employees and applicants for training and employment positions can see the notice. The notice shall describe the Section 3 preference and set forth minimum number and job titles subject to hire, availability of apprenticeship and training positions and the qualifications for each, the name and location of the person(s) taking applications for each of the positions and the anticipated date work will begin.
- (d) The contractor agrees to include this Section 3 clause in every subcontract subject to compliance with regulations in 24 CFR part 135 and agrees to take appropriate action, as provided in an applicable provision of the subcontract or in this Section 3 clause, upon a finding that the subcontractor is in violation of the regulations in 24 CFR part 135. The contractor will not subcontract with any subcontractor where the contractor has notice or knowledge that the subcontractor has been found in violation of the regulations in 24 CFR part 135.
- (e) The contractor will certify that any vacant employment positions, including training positions, that are filled: (i) after the contractor is selected but before the contract is executed; and (ii) with persons other than those to whom the regulations of 24 CFR part 135 require employment opportunities to be directed, were not filled to circumvent the contractor's obligations under 24 CFR part 135.

- (f) Noncompliance with HUD's regulations in 24 CFR part 135 may result in sanctions, termination of this contract for default and debarment or suspension from future HUD assisted contracts.
- 2. <u>Recommended Minimum Numerical Goals</u>. Contractors may demonstrate compliance with the "greatest extent feasible" requirement of Section 3 by meeting the numerical goals set forth below for training, employment and contracting opportunities to Section 3 residents and Section 3 business concerns, which represent minimum numerical goals.
- (a) Training and Employment of Section 3 Residents (24 CFR § 135.30(b)). Contractors and subcontractors may demonstrate compliance by committing to employ Section 3 residents as thirty percent (30%) of the aggregate number of new hires (full-time employees for permanent, temporary or seasonal employment) and an overall goal of thirty percent (30%) of total work hours for the entire project.
- (b) Contracts with Section 3 Business Concerns (24 CFR § 135.30). Contractors and subcontractors may demonstrate compliance with the requirements of this part by committing to award to Section 3 business concerns:
- (i) At least ten percent (10%) of the total dollar amount of all Section 3 covered contracts for building trades work arising in connection with housing rehabilitation, housing construction and other public construction; and
- (ii) At least three percent (3%) of the total dollar amount of all other Section 3 covered contracts.

# **EXHIBIT E**

# **Governmental Requirements**

# 1. Prevailing Wages and Working Conditions.

Any undefined, initially-capitalized term used in this Section shall have the meaning given to such term in San Francisco Administrative Code Section 23.61. Borrower agrees to require its Contractors and Subcontractors performing (i) labor in the construction of a "public work" as defined in California Labor Code Section 1720 et seq. (which includes certain construction, alteration, maintenance, demolition, installation, repair, carpet laying, or refuse hauling if paid for in whole or part out of public funds), or (ii) Covered Construction at the Project or Site to (1) pay workers performing such work not less than the Prevailing Rate of Wages, (2) provide the same hours, working conditions and benefits as in each case are provided for similar work performed in San Francisco County, and (3) employ Apprentices in accordance with San Francisco Administrative Code Section 23.61 (collectively, "Prevailing Wage Requirements"). Borrower agrees to cooperate with the City in any action or proceeding against a Contractor or Subcontractor that fails to comply with the Prevailing Wage Requirements.

If applicable, Borrower shall include, and require its Contractors and Subcontractors (regardless of tier) to include, the Prevailing Wage Requirements and the agreement to cooperate in City enforcement actions in any Construction Contract with specific reference to San Francisco Administrative Code Section 23.61. Each such Construction Contract shall name the City and County of San Francisco, affected workers, and employee organizations formally representing affected workers as third party beneficiaries for the limited purpose of enforcing the Prevailing Wage Requirements, including the right to file charges and seek penalties against any Contractor or Subcontractor in accordance with San Francisco Administrative Code Section 23.61. Borrower's failure to comply with its obligations under this Section shall constitute a material breach of the Agreement. A Contractor's or Subcontractor's failure to comply with this Section will enable the City to seek the remedies specified in San Francisco Administrative Code Section 23.61 against the breaching party.

2. <u>Environmental Review</u>. The Project must meet the requirements of the California Environmental Quality Act (Cal. Pub. Res. Code §§ 2100 *et seq.*) and implementing regulations.

# 3. Conflict of Interest.

(a) Except for approved eligible administrative or personnel costs, no employee, agent, consultant, officer or official of Borrower or the City who exercises or has exercised any function or responsibilities with respect to activities assisted by Funds, in whole or in part, or who is in a position to participate in a decision-making process or gain inside information with regard to such activities, may obtain a financial interest in or benefit from the activities assisted under this Agreement, or have an interest, direct or indirect, in any contract, subcontract or agreement with respect thereto, or in the proceeds thereunder either for himself/herself or for those with whom he/she has family or business ties, during his/her tenure and for one year thereafter. In order to carry out the purpose of this Section, Borrower must incorporate, or cause to be incorporated, in all contracts, subcontracts and agreements relating to activities assisted under the Agreement, a provision similar to that of this Section. Borrower will

be responsible for obtaining compliance with conflict of interest provisions by the parties with whom it contracts and, in the event of a breach, Borrower must take prompt and diligent action to cause the breach to be remedied and compliance to be restored.

- (b) Borrower represents that it is familiar with the provisions of Section 15.103 of the San Francisco Charter, Article III, Chapter 2, and Section 1.126 of the San Francisco Campaign and Governmental Conduct Code, and Sections 1090 through 1097 and 87100 *et seq.* of the California Government Code, all of which relate to prohibited conflicts of interest and prohibited contributions in connection with government contracts. Borrower certifies that it knows of no facts that constitute a violation of any of these provisions and agrees to notify the City immediately if Borrower at any time obtains knowledge of facts constituting a violation. The City will notify its Ethics Commission of the parties to this Agreement in accordance with Section 1.126 of the San Francisco Campaign and Governmental Conduct Code.
- (c) In the event of any violation of the conflict of interest prohibitions, Borrower agrees that the City may refuse to consider any future application for funding from Borrower or any entity related to Borrower until the violation has been corrected to the City's satisfaction, in the City's sole discretion.
- 4. <u>Disability Access</u>. Borrower must comply with all applicable disability access Laws, including the Americans With Disabilities Act (42 U.S.C. §§ 1201 *et seq.*), Section 504 of the Rehabilitation Act (29 U.S.C. § 794) and the Fair Housing Amendments Act (42 U.S.C. §§ 3601 *et seq.*). Borrower is responsible for determining which disability access Laws apply to the Project, including those applicable due to the use of Funds. In addition, before occupancy of the Project, Borrower must provide to the City a written reasonable accommodations policy that indicates how Borrower will respond to requests by disabled individuals for accommodations in Units and common areas of the Project.
- 5. <u>Lead-Based Paint</u>. Borrower must satisfy the requirements of Chapter 36 of the San Francisco Building Code ("Work Practices for Exterior Lead-Based Paint") and the Lead-Based Paint Poisoning Prevention Act (42 U.S.C. §§ 4821 *et seq.*) and implementing regulations at 24 CFR part 35. Borrower must also comply with the provisions contained in 17 CCR 350000 *et seq.*, and 8 CCR 1532.1 and all other applicable Laws governing lead-based hazards.
- 6. Relocation. Borrower must meet any applicable requirements of the California Relocation Assistance Act (Cal. Gov. Code §§ 7260 et seq.) and implementing regulations in Title 25, Chapter 6 of the California Administrative Code and similar Laws. Borrower may use vacant Units in the Project to accommodate the temporary relocation of Qualified Tenants in other Small Sites Program Projects to complete rehabilitation for a period of up to 30 days, during which time, relocated Qualified Tenants must sign a relocation lease, approved as to form by the City, giving the relocated Qualified Tenant temporary right to the Unit for no more than a 30 day period. The use of Small Sites Program Units for temporary relocation applies only to other Small Sites Program Qualified Tenants and not to tenants residing in properties subject to other funding sources and/or program regulations.

7. <u>First Source Hiring</u>. Borrower agrees to comply with San Francisco Administrative Code, Chapter 83, as applicable.

# 8. <u>Non-Discrimination in City Contracts and Benefits Ordinance.</u>

- Borrower Shall Not Discriminate. In the performance of this Agreement, Borrower agrees not to discriminate against any employee, City and County employee working with Borrower or any subcontractor, applicant for employment with Borrower or any subcontractor, or against any person seeking accommodations, advantages, facilities, privileges, services or membership in all business, social or other establishments or organizations operated by Borrower on the basis of the fact or perception of a person's race, color, creed, religion, national origin, ancestry, age, sex, sexual orientation, gender identity, domestic partner status, marital status, height, weight, disability or Acquired Immune Deficiency Syndrome or HIV status (AIDS/HIV status), or association with members of such protected classes, or in retaliation for opposition to discrimination against such classes.
- (b) <u>Subcontracts</u>. Borrower shall incorporate by reference in all subcontracts the provisions of Sections 12B.2(a), 12B.2(c)-(k), and 12C.3 of the San Francisco Administrative Code. Borrower's failure to comply with the obligations in this subsection shall constitute a material breach of this Agreement.
- (c) <u>Non-Discrimination in Benefits</u>. Borrower does not as of the date of this Agreement and will not during the term of this Agreement, in any of its operations in San Francisco or where the work is being performed for the City or elsewhere within the United States, discriminate in the provision of bereavement leave, family medical leave, health benefits, membership or membership discounts, moving expenses, pension and retirement benefits or travel benefits, as well as any benefits other than the benefits specified above, between employees with domestic partners and employees with spouses, and/or between the domestic partners and spouses of such employees, where the domestic partnership has been registered with a governmental entity pursuant to state or local law authorizing such registration, subject to the conditions set forth in Section 12B.2(b) of the San Francisco Administrative Code.
- (d) <u>Condition to Contract</u>. As a condition to this Agreement, Borrower shall execute the "Chapter 12B Declaration: Nondiscrimination in Contracts and Benefits" form (Form CMD-12B-101) with supporting documentation and secure the approval of the executed form by the San Francisco Contract Monitoring Division.
- (e) <u>Incorporation of Administrative Code Provisions by Reference</u>. The provisions of Chapters 12B ("Nondiscrimination in Contracts") and 12C ("Nondiscrimination in Property Contracts") of the San Francisco Administrative Code are incorporated in this Section by reference and made a part of this Agreement as though fully set forth herein. Borrower shall comply fully with and be bound by all of the provisions that apply to this Agreement under such Chapters of the Administrative Code, including the remedies provided in such Chapters. Without limiting the foregoing, Borrower understands that pursuant to Sections 12B.2(h) and 12C.3(g) of the San Francisco Administrative Code, a penalty of \$50 for each person for each calendar day during which such person was discriminated against in violation of the provisions

of this Agreement may be assessed against Borrower and/or deducted from any payments due Borrower.

- 9. <u>MacBride Principles</u>. Pursuant to San Francisco Administrative Code Section 12F.5, City urges companies doing business in Northern Ireland to move towards resolving employment inequities, and encourages such companies to abide by the MacBride Principles. The City urges San Francisco companies to do business with corporations that abide by the MacBride Principles. By signing below, the person executing this agreement on behalf of Borrower acknowledges and agrees that he or she has read and understood this Section.
- 10. <u>Tropical Hardwood & Virgin Redwood Ban</u>. Pursuant to § 804(b) of the San Francisco Environment Code, City urges all grantees and borrowers not to import, purchase, obtain or use for any purpose, any tropical hardwood, tropical hardwood wood product, virgin redwood or virgin redwood wood product.
- 11. Preservative-Treated Wood Containing Arsenic. Borrower may not purchase preservative-treated wood products containing arsenic until the Deed of Trust has been fully reconveyed unless an exemption from the requirements of Chapter 13 of the San Francisco Environment Code is obtained from the Department of Environment under Section 1304 of the Code. The term "preservative-treated wood containing arsenic" shall mean wood treated with a preservative that contains arsenic, elemental arsenic, or an arsenic copper combination, including, but not limited to, chromated copper arsenate preservative, ammoniacal copper zinc arsenate preservative, or ammoniacal copper arsenate preservative. Borrower may purchase preservative-treated wood products on the list of environmentally preferable alternatives prepared and adopted by the Department of the Environment. This provision does not preclude Borrower from purchasing preservative-treated wood containing arsenic for saltwater immersion. The term "saltwater immersion" shall mean a pressure-treated wood that is used for construction purposes or facilities that are partially or totally immersed in saltwater.
- 12. <u>Submitting False Claims; Monetary Penalties</u>. Any borrower, grantee, contractor, subcontractor or consultant who submits a false claim shall be liable to the City for the statutory penalties set forth in that section. A borrower, grantee, contractor, subcontractor or consultant will be deemed to have submitted a false claim to the City if the borrower, grantee, contractor, subcontractor or consultant:
- (a) knowingly presents or causes to be presented to an officer or employee of the City a false claim or request for payment or approval;
- (b) knowingly makes, uses or causes to be made or used a false record or statement to get a false claim paid or approved by the City;
- (c) conspires to defraud the City by getting a false claim allowed or paid by the City;

- (d) knowingly makes, uses or causes to be made or used a false record or statement to conceal, avoid or decrease an obligation to pay or transmit money or property to the City; or
- (e) is a beneficiary of an inadvertent submission of a false claim to the City, subsequently discovers the falsity of the claim, and fails to disclose the false claim to the City within a reasonable time after discovery of the false claim.

# 13. Sunshine Ordinance.

- (a) Borrower acknowledges and agrees that this Agreement and the Application Documents are subject to Section 67.24(e) of the San Francisco Administrative Code, which provides that contracts, including this Agreement, grantee's bids, responses to Requests for Proposals (RFPs) and all other records of communications between City and persons or entities seeking contracts, shall be open to inspection immediately after a contract has been awarded. Nothing in such Section 67.24(e) (as it exists on the date hereof) requires the disclosure of a private person's or organization's net worth or other proprietary financial data submitted for qualification for a contract or other benefit until and unless that person or organization is awarded the contract or benefit. All information provided by Borrower that is covered by such Section 67.24(e) (as it may be amended from time to time) will be made available to the public upon request. Further, Borrower specifically agrees that any meeting of the governing body of its general partner/manager that addresses any matter relating to the Project or to Borrower's performance under this Agreement will be conducted as a passive meeting.
- (b) By executing this Agreement, Borrower agrees to comply with the provisions of Chapter 12L of the San Francisco Administrative Code to the extent applicable. By executing this Agreement, Borrower agrees to open its meetings and records to the public in the manner set forth in Sections 12L.4 and 12L.5 of the San Francisco Administrative Code. Borrower further agrees to make good faith efforts to promote community membership on its Board of Directors in the manner set forth in Section 12L.6 of the Administrative Code. Borrower acknowledges that its material failure to comply with any of the provisions of this paragraph shall constitute a material breach of this Agreement. Borrower further acknowledges that such material breach of the Agreement shall be grounds for the City to terminate and/or not renew the Agreement, partially or in its entirety.
- (c) In accordance with the Citizen's Right to Know Act of 1998 (S. F. Admin. Code Chapter 79), no officer, department, board or commission of the City may approve a City Project, as defined in Chapter 79, unless a sign has been posted on the applicable property at least fifteen (15) days before approval. A City Project is a project that involves new construction, a change in use or a significant expansion of an existing use where the City funding for the project is \$50,000 or more. If the loan will be used for a City Project, this Agreement will not become effective until fifteen (15) days following the posting of the requisite sign, or, in the alternative, thirty (30) days following the delivery of written notices to residents and owners within 300 feet of the Site, and the City will have the right to nullify or revoke this Agreement without cost or liability of any sort whatsoever at any time before that date. If Borrower believes

that this Agreement relates to a City Project and that the requisite sign has not been posted, Borrower must notify the City so that the City may determine the applicability of Chapter 79, and, if necessary, post the requisite sign.

- 14. <u>Prohibition on Use of Public Funds for Political Activities.</u> Borrower shall comply with San Francisco Administrative Code Chapter 12G, which prohibits funds appropriated by the City for this Agreement from being expended to participate in, support, or attempt to influence any political campaign for a candidate or for a ballot measure. Borrower is subject to the enforcement and penalty provisions in Chapter 12G.
- 15. Nondisclosure of Private Information. Borrower has read and agrees to the terms set forth in San Francisco Administrative Code Sections 12.M.2, "Nondisclosure of Private Information", and 12M.3, "Enforcement" of Administrative Code Chapter 12M, "Protection of Private Information," which are incorporated herein as if fully set forth. Borrower agrees that any failure of Borrower to comply with the requirements of Section 12M.2 of this Chapter shall be a material breach of the Agreement. In such an event, in addition to any other remedies available to it under equity or law, the City may terminate the Agreement, bring a false claim action against Borrower pursuant to Chapter 6 or Chapter 21 of the Administrative Code, or debar Borrower.
- 16. <u>Graffiti Removal</u>. Graffiti is detrimental to the health, safety and welfare of the community in that it promotes a perception in the community that the laws protecting public and private property can be disregarded with impunity. This perception fosters a sense of disrespect of the law that results in an increase in crime; degrades the community and leads to urban blight; is detrimental to property values, business opportunities and the enjoyment of life; is inconsistent with the City's property maintenance goals and aesthetic standards; and results in additional graffiti and in other properties becoming the target of graffiti unless it is quickly removed from public and private property. Graffiti results in visual pollution and is a public nuisance. Graffiti must be abated as quickly as possible to avoid detrimental impacts on the City and County and its residents, and to prevent the further spread of graffiti.
- Borrower shall remove all graffiti from any real property owned or leased by Borrower in the City and County of San Francisco within forty eight (48) hours of the earlier of Borrower's (a) discovery or notification of the graffiti or (b) receipt of notification of the graffiti from the Department of Public Works. This section is not intended to require a Borrower to breach any lease or other agreement that it may have concerning its use of the real property. The term "graffiti" means any inscription, word, figure, marking or design that is affixed, marked, etched, scratched, drawn or painted on any building, structure, fixture or other improvement, whether permanent or temporary, including by way of example only and without limitation, signs, banners, billboards and fencing surrounding construction sites, whether public or private, without the consent of the owner of the property or the owner's authorized agent, and which is visible from the public right-of-way. "Graffiti" shall not include: (1) any sign or banner that is authorized by, and in compliance with, the applicable requirements of the San Francisco Public Works Code, the San Francisco Planning Code or the San Francisco Building Code; or (2) any mural or other painting or marking on the property that is protected as a work of fine art under the California Art Preservation Act (California Civil Code Sections 987 et seq.) or as a work of visual art under the Federal Visual Artists Rights Act of 1990 (17 U.S.C. §§ 101 et seq.).

- (b) Any failure of Borrower to comply with this section of this Agreement shall constitute an Event of Default of this Agreement.
- 17. <u>Resource-Efficient Building Ordinance</u>. Borrower acknowledges that the City and County of San Francisco has enacted San Francisco Environment Code Chapter 7 relating to resource-efficient City buildings and resource-efficient pilot projects. Borrower hereby agrees it shall comply with the applicable provisions of such code sections as such sections may apply to the Property.

# 18. Consideration of Criminal History in Hiring and Employment Decisions.

- (a) Borrower agrees to comply fully with and be bound by all of the provisions of Chapter 12T "City Contractor/Subcontractor Consideration of Criminal History in Hiring and Employment Decisions," of the San Francisco Administrative Code (Chapter 12T), including the remedies provided, and implementing regulations, as may be amended from time to time. The provisions of Chapter 12T are incorporated by reference and made a part of this Agreement as though fully set forth herein. The text of the Chapter 12T is available on the web at www.sfgov.org/olse/fco. A partial listing of some of Borrower's obligations under Chapter 12T is set forth in this Section. Borrower is required to comply with all of the applicable provisions of 12T, irrespective of the listing of obligations in this Section. Capitalized terms used in this Section and not defined in this Agreement shall have the meanings assigned to such terms in Chapter 12T.
- (b) The requirements of Chapter 12T shall only apply to a Borrower's or Subcontractor's operations to the extent those operations are in furtherance of the performance of this Agreement, shall apply only to applicants and employees who would be or are performing work in furtherance of this Agreement, shall apply only when the physical location of the employment or prospective employment of an individual is wholly or substantially within the City of San Francisco, and shall not apply when the application in a particular context would conflict with federal or state law or with a requirement of a government agency implementing federal or state law.
- (c) Borrower shall incorporate by reference in all subcontracts the provisions of Chapter 12T, and shall require all subcontractors to comply with such provisions. Borrower's failure to comply with the obligations in this subsection shall constitute a material breach of this Agreement.
- (d) Borrower or Subcontractor shall not inquire about, require disclosure of, or if such information is received base an Adverse Action on an applicant's or potential applicant for employment, or employee's: (1) Arrest not leading to a Conviction, unless the Arrest is undergoing an active pending criminal investigation or trial that has not yet been resolved; (2) participation in or completion of a diversion or a deferral of judgment program; (3) a Conviction that has been judicially dismissed, expunged, voided, invalidated, or otherwise rendered inoperative; (4) a Conviction or any other adjudication in the juvenile justice system; (5) a Conviction that is more than seven years old, from the date of sentencing; or (6) information pertaining to an offense other than a felony or misdemeanor, such as an infraction.
- (e) Borrower or Subcontractor shall not inquire about or require applicants, potential applicants for employment, or employees to disclose on any employment application the facts or details of any conviction history, unresolved arrest, or any matter identified in subsection 16.16(d), above. Borrower or Subcontractor shall not require such disclosure or make such

inquiry until either after the first live interview with the person, or after a conditional offer of employment.

- (f) Borrower or Subcontractor shall state in all solicitations or advertisements for employees that are reasonably likely to reach persons who are reasonably likely to seek employment to be performed under this Agreement, that the Borrower or Subcontractor will consider for employment qualified applicants with criminal histories in a manner consistent with the requirements of Chapter 12T.
- (g) Borrower and Subcontractors shall post the notice prepared by the Office of Labor Standards Enforcement (OLSE), available on OLSE's website, in a conspicuous place at every workplace, job site, or other location under the Borrower or Subcontractor's control at which work is being done or will be done in furtherance of the performance of this Agreement. The notice shall be posted in English, Spanish, Chinese, and any language spoken by at least 5% of the employees at the workplace, job site, or other location at which it is posted.
- (h) Borrower understands and agrees that if it fails to comply with the requirements of Chapter 12T, the City shall have the right to pursue any rights or remedies available under Chapter 12T, including but not limited to, a penalty of \$50 for a second violation and \$100 for a subsequent violation for each employee, applicant or other person as to whom a violation occurred or continued, termination or suspension in whole or in part of this Agreement.
- 19. Food Service Waste Reduction Requirements. Borrower agrees to comply fully with and be bound by all of the provisions of the Food Service Waste Reduction Ordinance, as set forth in San Francisco Environment Code Chapter 16, including the remedies provided, and implementing guidelines and rules. The provisions of Chapter 16 are incorporated herein by reference and made a part of this Agreement as though fully set forth. This provision is a material term of this Agreement. By entering into this Agreement, Borrower agrees that if it breaches this provision, City will suffer actual damages that will be impractical or extremely difficult to determine; further, Borrower agrees that the sum of one hundred dollars (\$100) liquidated damages for the first breach, two hundred dollars (\$200) liquidated damages for the second breach in the same year, and five hundred dollars (\$500) liquidated damages for subsequent breaches in the same year is reasonable estimate of the damage that City will incur based on the violation, established in light of the circumstances existing at the time this Agreement was made. Such amount shall not be considered a penalty, but rather agreed monetary damages sustained by City because of Borrower's failure to comply with this provision.
- 20. <u>Bottled Drinking Water</u>. Unless exempt, Borrower agrees to comply fully with and be bound by all of the provisions of the San Francisco Bottled Water Ordinance, as set forth in San Francisco Environment Code Chapter 24, including the administrative fines, remedies, and implementing regulations provided therein, as the same may be amended from time to time. The provisions of Chapter 24 are incorporated herein by reference and made a part of this Agreement as though fully set forth.

# **EXHIBIT F**

# **Lobbying/Debarment Certification Form**

The undersigned certifies, to the best of his or her knowledge and belief, that:

- 1. No federal appropriated funds have been paid or will be paid, by or on behalf of the undersigned, to any person for influencing or attempting to influence an officer or employee of any agency, a member of Congress, an officer or employee of Congress, or an employee of a member of Congress in connection with the awarding of any federal contract, the making of any federal grant, the making of any federal loan, the entering into of any cooperative agreement and the extension, continuation, renewal, amendment or modification of any federal contract, grant, loan or cooperative agreement.
- 2. If any funds other than federal appropriated funds have been paid or will be paid to any person for influencing or attempting to influence an officer or employee of any agency, a member of Congress, an officer or employee of Congress or an employee of a member of Congress in connection with this federal contract, grant, loan or cooperative agreement, the undersigned shall complete and submit Standard Form-LLL, "Disclosure of Lobbying Activities," in accordance with its instructions.

This lobbying certification is a material representation of fact upon which reliance was placed when this transaction was made or entered into. Submission of this certification is a prerequisite for making or entering into this transaction imposed under Section 1352, Title 31, U.S. Code. Any person who fails to file the required certification shall be subject to a civil penalty of not less than \$10,000 and not more than \$100,000 for such failure.

3. Neither the undersigned nor its principals is listed by the General Services Administration as debarred, suspended, ineligible or voluntarily excluded from receiving the Funds on the Agreement Date. The undersigned will review the list to ensure that any contractor or subcontractor who bids for a contract in excess of \$100,000 is not debarred, suspended, ineligible or voluntarily excluded from participating in federal programs and activities and will obtain the certification of each contractor or subcontractor whose bid is accepted that such contractor or subcontractor is not debarred, suspended, ineligible or voluntarily excluded from participating in federal programs and activities.

# 629 POST, LLC, a California limited liability company

By: Swords to Plowshares Veterans Rights Organization, a California nonprofit benefit corporation

Its: Sole Member and Manager

Name: Michael Blecker Title: Executive Director

# EXHIBIT G Form of Annual Monitoring Report

Attached.

# Mayor's Office of Housing and Community Development

City and County of San Francisco



London N. Breed Mayor

> Eric D. Shaw Director

# October 21, 2020

# Notice of Availability of 2020 Annual Monitoring Report Form

(plus reminders of Marketing Procedure and Serious Incident Protocol)

The Mayor's Office of Housing and Community Development (MOHCD) is pleased to announce the availability of the Annual Monitoring Report (AMR) forms for Reporting Year 2020 (RY2020). The forms are now available to be downloaded from the <u>Asset Management page</u> of the MOHCD web site. In addition, training videos on how to complete the AMR are available. See below for more information.

# **IMPORTANT INFORMATION RELATED TO COVID-19**

MOHCD recognizes the impact that the COVID-19 crisis is having on the organizations that we support, especially those providing essential services. It is vitally important to take measures to protect your staff, residents and clients from contracting and spreading COVID-19. We urge all affordable housing owners and managers to follow the guidelines, recommendations and orders from the U.S. Centers for Disease Control, the State of California and the San Francisco Department of Public Health. MOHCD is also taking action to address the needs of the projects under our purview:

- MOHCD <u>published a memo</u> clarifying MOHCD's current Operating Reserves requirements.
- MOHCD extended the 2020 AMR due date by one month (see below for detailed info) for projects whose business year ran from 7/1/2019 to 6/30/2020.

MOHCD is allowing project sponsors to retain a larger share of 2020 surplus cash/residual receipts than is allowed under their financing agreements with MOHCD. For more information, read the notice regarding the COVID-19 Allowance. This opportunity is limited to projects whose business year ran from 7/1/2019 to 6/30/2020. The COVID-19 Allowance may not be available to some projects that are subject to MOHCD financing, regulatory or ground lease agreements that include limits on distributions of surplus cash/residual receipts. To benefit from the Allowance, owners of such projects will have to request amendments to those agreements that would remove such limits. For more information, read the "Notice Regarding Option to Remove Caps on Distributions of Residual Receipts."

If this crisis is preventing you from responding thoroughly and quickly to any request from MOHCD, please do whatever you can to let us know of your limitations and to propose alternatives. Thank you for everything that you are doing on behalf of the people your organization serves and for all of the people of San Francisco.

**Deadline**: For projects whose business year ended June 30, 2020, the report will be due on January 8, 2021, for the period 7/1/2019-6/30/2020, unless noted otherwise in a project-specific notice sent by MOHCD. For any projects whose 2020 business year ended or will end on different dates than those above, the report will be due 5 months from the last date of that business year.

# **Completion and Submission Instructions**

The Annual Monitoring Report consists of the following four parts:

**I.** AMR\_RY2020 – project name.xlsx – This is a Microsoft Excel spreadsheet that is comprised of the following worksheets:

Instructions

1A. Property & Residents

1B. Transitional Programs

1C. Eviction Data

2. Fiscal Activity

3A. Occupancy & Rent Info

3B. Demographic Information

3C. Demographic Summary

4. Narrative

5. Project Financing

6. Services Funding

7. Supplementary Audit Information

Required by MOHCD

Completeness Tracker

Provide all applicable information that is requested in worksheets 1-7. Use the Instructions to help you complete each form and the Completeness Tracker to help you to determine when each worksheet is complete.

Use Question #1 on the Narrative worksheet to explain any data that you provide that may be unclear or better understood with additional information. In addition, certain questions in this report prompt you to supply an explanation for your answers on the Narrative worksheet. Failure to supply the required explanation will render your submission incomplete.

Submit this report as an Excel file only; do not convert it to pdf or another file type. Changing the format of AMR\_RY2020.xlsx without MOHCD's prior approval is not allowed. Do not overwrite any validations for any of the cells, alter any formulas or add or delete any rows or columns. If you need to revise the form in order to successfully complete the report, submit a request to <a href="mailto:moh.amr@sfgov.org">moh.amr@sfgov.org</a>.

# II. Owner Compliance Certification Form and Documentation of Insurance

The certification form is a Microsoft Word document that must be completed, signed and dated by the Executive Director (or other authorized officer) of the entity that owns the project. Scan the form along with documentation of insurance and email it to MOHCD as a single document. For each project, you must provide certificates of liability insurance and property insurance that are current as of the date of submittal of the AMR.

# III. Audited Financial Statements

Provide financial statements for the project for Reporting Year 2020. They must be prepared by a certified public accountant in accordance with generally accepted accounting principles, applicable regulations and laws and with the City's "Audit Requirements for MOHCD-Funded Projects" a copy of which is posted on MOHCD's Asset Management web page. If the project is owned by a single asset entity, provide separate financial statements just for the project, otherwise provide audited statements for the parent corporation. Also include copies of any Management Letters and special notes from the auditor that pertain to the property and the financial statements.

MOHCD's audit requirements call for the preparation of a supplemental section to the financial statements that includes the following:

- schedule of operating revenues
- schedule of operating expenses
- computation of cash flow/surplus cash
- summary of project reserve activity

The supplemental section may be prepared by using worksheet #7 of the AMR or a form generated by the accounting system of the project owner or the auditor.

IMPORTANT: Audited financial statements are a required submittal of the Annual Monitoring Report. Do not submit the AMR until the audit has been finalized. AMRs that are submitted without an audit or with a draft audit will not be accepted.

# IV. Waiting List

Submit a copy of the project's waiting list that is current as of the date of submittal. The waiting list must include the following information for each person or household who has applied to live at the project and is still waiting to be considered for an available unit:

- name of head-of-household
- contact information
- date of application
- number of people in the household

- stated household income
- desired unit size

This requirement is not applicable to transitional housing projects, residential treatment programs, shelters, group homes or permanent supportive housing for homeless people that is leased through a closed referral system.

Completed AMRs must be submitted electronically, via one email message per project to moh.amr@sfgov.org. If the documents that comprise the report are too large to attach to a single email, compress the files into a zip file and attach it to the email.

# **AMR Training - On-Demand Videos**

To facilitate completion of the AMR by project sponsors, MOHCD has created training videos that provide step-by-step instructions on how to complete the Excel reporting form and how to submit the report overall. There are ten video modules that vary in length from two to 30 minutes and may be viewed on-demand from the <u>Asset Management page</u> of the MOHCD web site. We strongly encourage all persons who are involved in preparing the AMR to watch the videos. If you experience any technical difficulties with accessing and viewing the videos, please contact Ricky Lam at <u>ricky.lam@sfqov.org</u> or 415-701-5542.

# Marketing Procedure for Available Units and Waiting List Openings

Before advertising the availability of units for lease in a project or the opening of the waiting list, owners and property managers *must* notify MOHCD of this action by completing a Marketing Plan Template and submitting it to the assigned staff person on MOHCD's asset management and compliance monitoring team. The template is available on the Asset Management page of our web site, under "Marketing Requirements for MOHCD-Financed Multifamily Rental Projects." Once the marketing plan is approved, MOHCD will post information about the available units or opening of the waiting list on DAHLIA – the City's internet portal where members of the public may get information and apply for affordable housing. General information for people seeking affordable housing in San Francisco can also be found on our web site at this location.

# **Serious Incident Protocol**

To ensure that MOHCD is kept informed of serious incidents that occur at projects financed by this office, we have established the following protocol for reporting serious, negative events such as accidents, criminal activity or equipment failure. The report should be filed only after emergency procedures have been followed and the situation has been stabilized.

MOHCD requests that owners of projects financed by this office notify us in writing if a serious incident occurs at their properties and meets one or more of the following parameters:

- Involves serious injury or death
- Is a serious, violent crime that involves a major police action (e.g. shooting)
- Causes the building or a significant number of units to be off-line
- Requires a resident to move out of a unit one month or longer
- Damage to the building is significant enough to require the use of reserves

The owner should notify the MOHCD asset manager assigned to the project and provide the following information:

- The date of the incident
- A description of the incident
- A description of what has been and is being done in response
- The name, phone and email of the staff that should be contacted if there are questions
- Confirmation that 1) the property insurance is current and 2) the insurance company has been contacted; a brief summary of their response, if available
- Statement of whether or not the organization plans to use the project's reserves to pay for corrective action

# **Asset Management Team**

MOHCD 1 South Van Ness Avenue, 5<sup>th</sup> Floor San Francisco, CA 94103 <a href="http://sfmohcd.org">http://sfmohcd.org</a> P. 415-701-5500 F. 415-701-5501

# Owner Compliance Certification and Insurance & Tax Certification Form 2020 Annual Monitoring Report San Francisco Mayor's Office of Housing and Community Development

# \*\*\* This form must be completed by Project Owner or authorized agent. \*\*\*

Complete this form, sign and date it, scan it along with current liability and property insurance certificates into a single PDF file, then email the file along with AMR\_RY2020 – project name.xlsx, audited financial statements, and current waiting list to <a href="mailto:moh.amr@sfgov.org">moh.amr@sfgov.org</a>.

Project Name:	
Project Street Address:	
Reporting Period – Start Date:	End Date:

# **Owner Compliance Certification**

The undersigned owner, having received housing development funds pursuant to a housing development program funding agreement/s entered into with the City and County of San Francisco ("CCSF") for the purpose of purchasing, constructing and/or improving low-income housing, does hereby certify as follows:

Initial all statements below, and supply data to make the statement complete where needed (look for underlined blanks; e.g.: \_\_\_\_\_). For any statements that are not true or require additional clarification, you must supply a detailed explanation on the Annual Monitoring Report Narrative Worksheet. The failure to provide a conforming response to all statements below will render incomplete the entire Annual Monitoring Report ("AMR") submission for this project, which may result in a default condition under the funding agreement/s, and also subject the owner to scoring penalties in future efforts to obtain funding from MOHCD for this project and any other project.

	True	False	
1			The CCSF Mayor's Office of Housing and Community Development ("MOHCD") has been alerted by the owner prior to any actions taken by the owner that affect the value of the property associated with this project, including but not limited to the establishment of any liens or encumbrances on the property; and, where required, the owner has obtained written authorization from MOHCD prior to taking any such actions.
2			The undersigned is not in default of the terms of any Agreements with CCSF for this project, nor has it been in default on any other loans, contracts or obligations on this property during the reporting period.
3			The undersigned has not been the subject of any actions relating to any other loans, contracts or obligations on this property which might have a material adverse financial impact on the property.
4			The owner has not lost or failed to renew funding for supportive services for the project during the reporting period and has made available (or caused to be made available through another party) all supportive services that are required by existing, applicable funding and regulatory agreements.
5			The owner has not lost or failed to renew funding for operating subsidy/ies for the project during the reporting period.
6			For any existing operating subsidies supporting the project, during the reporting period, the owner submitted a request for the maximum increase possible.
7			The owner has paid all taxes due for the reporting period and prior reporting periods.
8			The undersigned has marketed the units in the manner set forth in the marketing and resident selection provisions of the funding agreement/s entered into with CCSF.

# Owner Compliance Certification and Insurance & Tax Certification Form 2020 Annual Monitoring Report San Francisco Mayor's Office of Housing and Community Development

	True	False	
9			The project has met affordability and other leasing provisions set forth in the funding agreement/s entered into with CCSF during the entire reporting period. As of the end date of the reporting period, units (supply exact number) were occupied or held vacant and available for rental by low-income tenants meeting the income qualifications pursuant to the funding agreement/s entered into with CCSF.
10			The undersigned has obtained a tenant income certification and/or third party documentation to support that certification from each tenant household occupying a unit restricted to occupancy by income-qualified tenants. All income certifications are maintained onsite with respect to each qualified tenant who resides in a unit or resided therein during the immediately preceding business year.
11			The total charges for rent and a utility allowance to each income-qualified tenant in a restricted unit do not exceed the maximum rent specified in the funding agreement/s entered into with CCSF as adjusted by the most recent HUD income and rent figures, which have been taken from the figures that are supplied by MOHCD on its website.
12			All withdrawals from the replacement and operating reserve accounts have been made in accordance with the MOHCD funding agreement/s, unless approved in writing by MOHCD.
13			Security deposits required of tenants of the project are in accordance with applicable laws and the funding agreement/s entered into with CCSF.
14			The undersigned has obtained and will maintain insurance policies in accordance with requirements of the funding agreement/s entered into with CCSF as may be reasonably updated from time to time, and has supplied with this AMR certificates of insurance that are current through the end of the reporting period.
15			The undersigned has maintained the units and common areas in a decent, safe and sanitary manner in accordance with all local health, building, and housing codes and in accordance with the HUD Housing Quality Standards.
16			The data submitted in Section 1A – Property & Residents of the Annual Monitoring Report regarding any violation/s of any health, building, or housing codes is complete and accurate; all required copies of violations/citations that were not resolved by the end of the reporting periods are also included with this AMR submission.
17			The undersigned has made best efforts to: (a) keep the units in good repair and available for occupancy; (b) keep the Project fully rented and occupied; and (c) maximize rental revenue at the Project by increasing tenant rents, and if applicable, contract rents and commercial rents, the maximum amount permitted under all current regulatory agreements, contracts, regulations and leases, without causing undue rent burden on residential tenants.
18			All questions in the Annual Monitoring Report submitted for this reporting period have been answered fully and truthfully; answers have been supplied for all of questions requiring detailed responses on the Annual Monitoring Narrative Worksheet and any related documents have been submitted as attachments.
19			The project has received additional equity proceeds in the amount of \$ (supply amount) from low-income housing tax credit investors during the reporting period.
20			Accurate information has been provided in Worksheet 2 - Fiscal Activity about any Federal Program Income earned by this project during the reporting period.
21			Any amounts charged as Asset Management Fees are reflected accurately under Income & Expenses in Worksheet 2 - Fiscal Activity of the Annual Monitoring Report, and all such amounts have been used exclusively toward asset management of this

# Owner Compliance Certification and Insurance & Tax Certification Form 2020 Annual Monitoring Report San Francisco Mayor's Office of Housing and Community Development

	True	False	
			project. Asset Management Fees taken beyond pre-approved levels have been documented as required in response to question 7 in Section 4 - Narrative.
22			The calculation of cash flow in Worksheet 2 - Fiscal Activity accurately reflects all expenses incurred and income earned, and the proposed distribution of any Residual Receipts would be in accordance with all relevant agreements and policies.
23			The Waiting List that has been submitted with the 2020 Annual Monitoring Report is an accurate and correct record as of the last day of the reporting period of the households who have applied to live at the Project, including the name of the head-of-household (or a suitable alternative), date of application, number of people in the household, stated household income and desired unit size.

# **Property and Liability Insurance**

Enter the information requested below, and attach a current copy (each) of the Property and Liability Insurance Certificates. SCAN the documents and send them as an attachment along with the complete AMR to MOHCD via e-mail to: <a href="mailto:moh.amr@sfgov.org">moh.amr@sfgov.org</a>.

Property Insurance		
	Property Street Address:	
	Policy Number:	
	Policy Effective Date:	
	Policy Expiration Date:	
Liability Insurance		
	Property Street Address:	
	Policy Number:	
	Policy Effective Date:	
	Policy Expiration Date:	

# **Tax Certification**

Enter the information requested below. You do **NOT** need to submit copies of the invoice or checks used to pay the tax.

Property Tax		
	Tax Year:	
	Amount of Tax Paid:	
	Date Paid:	
	Amount outstanding from	
	taxes due for Reporting Period:	
	Amount outstanding from taxes	
	due prior to Reporting Period:	

# \*\*\* This form must be completed by Project Owner or authorized agent. \*\*\*

The undersigned, acting under authority of the ownership of this project, executes this Certification, subject to the pains and penalties of perjury, and certifies that the foregoing is true and correct in all respects.

Signature:	D	ate:
Name:	Title:	

### Annual Monitoring Report - Instructions - Reporting Year 2020 - Mayor's Office of Housing & Community Development

The instructions and definitions below are organized by the worksheets contained within this Annual Monitoring Report. Please review the instructions below and within each worksheet thoroughly as instructions may have changed.

Updated 12/21/2020

# 1A. Property & Residents

Please follow the instructions provided on the worksheet.

# 1B. Transitional Programs Only

Use this worksheet to report the activity only of a transitional housing program, including program capacity, number of people served, length of stay and destination upon exit. Please follow the instructions provided on the worksheet.

## 1C. Eviction Data

MOHCD is required to collect this data by San Francisco Administrative Code Sections 20.500-20.508. Please follow the instructions provided on the worksheet.

# 2. Fiscal Activity

#### Income and Expenses

The purpose of the Income and Expenses form is to track actual income and expenses over the reporting period. In addition to the instructions below, please follow instructions provided on the worksheet.

#### INSTRUCTIONS:

Column B - "Description of Income Accounts" and "Description of Expense Accounts". A complete description of the Income Accounts and Expense Accounts are provided below. Refer to the descriptions when completing the Fiscal Activity Worksheet. The Chart of Accounts uses account categories prescribed by generally accepted accounting principles and closely follows accounts prescribed by HUD, the State of California's Housing and Community Development Department, and the City's Quarterly Program Income Worksheet.

Column D - "Account Number". Each number represents an account in the Chart of Accounts, see below for more info.

Column F - "Residential". This column is for the essential recurring income and expenses related to the operation of a rental housing property, group home, project serving special needs populations or a transitional housing program.

Column H - "Non-Residential". This column is used to report income and expenses related to commercial space or other non-residential space in a project.

#### Income

#### Rental Income

5120 Housing Units Gross Potential Tenant Rents. This account records gross rent payable by the tenant for all residential units. Offsetting debits to this account are Account 6331, Administrative Rent Free Unit.

5121 Rental Assistance Payments. This account records rental assistance payments received or earned by the project through the LOSP, HUD Section 8 program (project-based or tenant-based assistance), HUD Section 202/811 programs, Shelter Plus Care program, HOPWA program, Rent Supplement, HOME Tenant-Based Assistance and VASH.

5140 Commercial Unit Rents. This account records gross rental income from stores, offices, rented basement space, furniture and equipment or other commercial facilities provided by the property.

#### Vacancy Loss

5220 Rent Income - Residential Units Vacancy Loss. ENTER AS NEGATIVE NUMBER. This account records total loss of residential rental income due to vacant residential units.

5240 Rent Income - Commercial Units Vacancy Loss. ENTER AS NEGATIVE NUMBER. This account records total loss of commercial rental income due to vacant commercial units.

# Other Income

5170 Garage and Parking Spaces. This account records the gross rental income from all garage and parking spaces.

5190 Miscellaneous Rent Income. This account records gross rental income expectancy not otherwise described above.

5300 Supportive Services Income. Accounts in this series are used primarily by group home projects or other projects restricted to a special needs population (e.g., group home for mentally disabled or senior apartments). These accounts record revenues received or payable (other than rents) for services provided to tenants (e.g., meal services, housekeeping, etc.). Supportive service-related expenses are charged to accounts in the 6900 series. Enter the total of all revenues received or payable, and identify the source(s) of the income in cell D39.

5400 Interest Income - Project Operations. This account records interest income received or accrued on the Project Operating Account/s; DO NOT RECORD interest earned on the Replacement Reserve or Operating Reserve here.

5910 Laundry and Vending. This account records project revenues received from laundry and vending machines owned or leased by the project.

5920 Tenant Charges. This account records charges collected from tenants for damages to apartment units and for fees paid by tenants for cleaning of an apartment unit (other than regular housekeeping services), any security deposits forfeited by tenants moving out of the project and charges assessed to tenants for rent checks returned for insufficient funds and for late payment of rents.

5990 Other Revenue. This account records project revenue not otherwise described in the above revenue accounts.

#### Expenses

#### Management

6320 Management Fee. This account records the cost of management agent services contracted by the project. This account does <u>not</u> include charges for bookkeeping or accounting services paid directly by the project to either the management agent or another third party.

#### Salaries/Benefits

6310 Office Salaries. This account records salaries paid to office employees whether the employees work on site or not. Front-line responsibilities include for example, taking applications, verifying income and processing maintenance requests. The account does not include salaries paid to occupancy, maintenance and regional supervisors who carry out the agent's responsibility for overseeing or supervising project operations and personnel: These salaries are paid from the management fee. This account also does not include the project's share of payroll taxes (Account 6711) or other employee benefits paid by the project.

6330 Manager's Salary. This account records the salary paid to property managers. It does not include the project's share of payroll taxes or other employee benefits or compensation provided to residents managers in lieu of residents managers' salary payments.

6723 Employee Benefits: Health Insurance & Disability Insurance. This account records the cost of employee benefits paid and charged to the project for health insurance and disability insurance.

XXXX Employee Benefits: Retirement & Other Salary/Benefit Expenses. This account records the cost of employee benefits paid and charged to the project for retirement and any other employee salary/benefits.

6331 Administrative Rent Free Unit. This account records the contract rent of any rent free unit provided to a resident manager which would otherwise be considered revenue producing.

#### Administration

6210 Advertising and Marketing. This account records the cost of advertising the rental property.

6311 Office Expenses. This account records office expense items such as supplies, postage, stationery, telephone and copying.

6312 Office Rent. This account records the rental value of an apartment, otherwise considered potentially rent-producing, but used as the project office or as a model apartment. The account is normally debited by journal entry.

6340 Legal Expense - Property. This account records legal fees or services incurred on behalf of the project (as distinguished from the borrower/grantee entity). For example, agents charge legal fees for eviction procedures to this account.

6350 Audit Expense. This account records the auditing expenses incurred by the project that are directly related to requirements for audited financial statements and reports. This account does not include the auditor's charge for preparing the borrower/grantee's Federal, State and local tax returns. This account does not include the cost of routine maintenance or review of the project's books and records.

6351 Bookkeeping Fees/Accounting Services. This account records the cost of bookkeeping fees or automated accounting services not included in the management fee but paid to either the agent or a third party.

6370 Bad Debts. This account records by journal entry the amount of tenant accounts receivable that the agent estimates uncollectible at the end of the accounting period.

6390 Miscellaneous Administrative Expenses. This account records administrative expenses not otherwise classified in the 6300 Series. If the project had miscellaneous administrative expenses greater than \$10,000, a detailed itemization of these expenses must be provided in the Narrative worksheet.

#### Utilities

6450 Electricity

6451 Water

6452 Gas

6453 Sewer

### Taxes and Licenses

6710 Real Estate Taxes. This account records payments made for real estate taxes of the project.

6711 Payroll Taxes (Project's Share). This account records the project's share of FICA and State and Federal Unemployment taxes.

6790 Miscellaneous Taxes, Licenses and Permits. This account records any taxes, licenses, permit fees or costs of insurance assessed to the property and not otherwise categorized in the 6700 Series.

#### Insurance

6720 Property and Liability Insurance. This account records the cost of project property and commercial general/auto liability insurance.

6721 Fidelity Bond Insurance. This account records the cost of insuring project employees who handle cash.

6722 Workers' Compensation. This account records the cost of workers' compensation insurance for project employees.

6724 Directors and Officers Liabilities Insurance. This account records the cost of insurance to cover financial protection for the directors and officers of the ownership entity in the event they are sued in conjunction with the performance of their duties as they relate to the property.

#### Maintenance and Repairs

6510 Payroll. This account records the salaries of project employees whose perform services including but not limited to janitorial/cleaning, exterminating, grounds, repairs, elevator maintenance and decorating. This account does not include the property's share of payroll taxes (FICA and Unemployment) or other employee benefits paid by the property.

6515 Supplies. This account records all cost of supplies charged to the property for janitorial cleaning, exterminating, grounds, repairs and decorating.

6520 Contracts. This account records the cost of contracts the owner or agent executes with third parties on behalf of the property for janitorial/cleaning, exterminating, grounds, repairs, elevator maintenance and decorating.

6525 Garbage and Trash Removal. This account records the cost of removing garbage and rubbish from the project. The account does not include salaries paid to janitors who collect the trash.

6530 Security Payroll/Contract. This account records the project's payroll costs attributable to the protection of the project or the costs of a protection contract that the owner or agent executes on behalf of the project.

6546 HVAC Repairs and Maintenance. This account records the cost of repairing and maintaining heating or air conditioning equipment owned by the project. Agents should capitalize repairs of significant amounts which extend the useful life of the equipment.

6570 Vehicle and Maintenance Equipment Operation and Repairs. This account records the cost of operating and repairing project motor vehicles and maintenance equipment. Motor vehicle insurance is not included in this account but is charged to account 6720.

6590 Miscellaneous Operating and Maintenance Expenses. This account records the cost of maintenance and repairs not otherwise classified in the 6400 and 6500 account Series. If the project had miscellaneous operating and maintenance expenses greater than \$10,000, a detailed itemization of these expenses must be provided in the Narrative worksheet.

#### Supportive Services

6900 Supportive Service Expenses. Accounts in this series are used primarily by group home projects and other projects restricted to a special needs population. The accounts record expenses directly related to special services provided to the tenants (e.g., food, housekeeping, case managers, social activity coordinator, etc.).

#### **Reserve Account Activity**

1320 Replacement Reserve Required Annual Deposits. This account records the required amount of deposits made to a segregated Replacement Reserve bank account from the project's Operating Account during the reporting period. See below for more guidance about data entry required for replacement reserve eligible expenditures.

1365 Operating Reserve Deposits. This account records amount of deposits made to a segregated Operating Reserve bank account from the project's Operating Account during the report period.

XXXX Operating Reserve Account Withdrawals. Enter the total amount of withdrawals made from the Operating Reserve, which will be deposited into the project's Operating Account during the reporting period.

1330 Other Reserve Accounts - Deposits. This account records amount of deposits made to segregated reserve bank accounts not identified above during the report period. Deposits are assumed to have been funded by the project's operating account and will decrease the surplus cash amount in row 136. You should provide the name of the account in cell D132.

XXXX Other Reserve Accounts - Withdrawals. This line is used to record the amount of withdrawals made from other segregated reserve bank accounts during the reporting period. Withdrawals entered are assumed to have been deposited into the project's operating account and will increase the surplus cash amount in row 136. You should provide the name of the account in cell D133.

# 3A. Occupancy & Rent Info

Accurate and complete household and tenancy data must be submitted on the Occupancy & Rent Info worksheet as evidence that the project complies with the income eligibility and rent affordability restrictions of MOHCD's funding agreements. Enter the data described below into the chart in Section 3A - Occupancy & Rent Info for the tenant population that occupied the project as of the end of the reporting period.

- NEW: for each VACANT unit, in column D, enter the unit number, follow by "- Vac". For example, if Unit 201 was vacant, in column D, enter "201 Vac."
- -Identify manager's unit with the unit number, follow by "- Mgr". For example, if the manager occupies Unit 501, in column D, enter "501 Mgr."
- -For vacant units and manager's units, you must supply data in columns D, E, P, R and T. All other columns should be left blank.

#### COLUMN DESCRIPTION

- C. Row Number. Do not enter data in this column.
- D. Unit No. Enter the unit number (or bed number for transitional or group housing) for each unit/bed in the property.
- E. Unit Type. Use the drop down menu to select the unit type (also shown below):

**Bed** = (measurement for Group homes or transitional housing)

"SRO" = Single Room Occupancy unit

"Studio" = Studio unit

"1BR" = 1 Bedroom unit

- "2BR" = 2 Bedroom unit
- "3BR" = 3 Bedroom unit
- "4BR" = 4 Bedroom unit
- "5+BR" = 5 or more Bedroom unit
- F. Is the Unit Fully-Accessible or Adaptable? Use the drop down menu to indicate which
  - "Accessible Mobility" = The unit is fully-accessible for persons with mobility impairment.
  - "Accessible Communication" = The unit is fully-accessible for persons with visual and hearing impairment.
  - "Mobility & Communication" = The unit is fully-accessible for persons with mobility, visual and hearing impairment.
  - "Adaptable" = The unit was designed to be accessible, but some accessibility features may have been omitted or concealed.
  - "Not Accessible or Adaptable" = Not Accessible or Adaptable.
- Date of Initial Occupancy. Enter the date when the tenant occupied their *first unit in the project*. For tenants who have transferred to another unit in the project, this date will be different than the date when they moved into their current unit.
- Household Annual Income at Initial Occupancy. Enter the tenant's annual household income from the initial income certification that was done before they moved into their *first unit in the project*. For tenants who have transferred to another unit in the project, this amount will be different than the amount from the rertification that was done when they moved into their current unit.
- Household Size at Initial Occupancy. Enter the number of people that was in the tenant's household when they occupied their first unit in the project. For tenants who have transferred to another unit in the project, this number may be different than it was when they moved into their current unit.
- J. Date of Most Recent Income Recertification. Enter date of most recent income recertification. Leave blank for vacant units.
- K. Household Annual Income as of Most Recent Recertification within reporting period. Enter annual income of the household from the most recent recertification. OK to leave blank ONLY if ALL funders do not require annual income recertifications.
- L. Household Size as of Most Recent Recertification within reporting period. Enter the number of occupants in the unit from the most recent recertification within the reporting period.
- M. [Minimum Occupancy for Unit Type. The data here is automatically entered from items 25-31 on Worksheet #1A.
- N. Maximum Occupancy for Unit Type. The data here is automatically entered from items 25-31 on Worksheet #1A.
- O. Overhoused or Overcrowded? The data here is automatically generated based on entries in column K and on items 26-32 on Worksheet #1A.
- Overhoused or Overcrowded Narrative A household is "Overhoused" if there are fewer people residing in the unit than the minumum occupancy. "Overcrowded" means that there are more people residing in the unit than the maximum occupancy. If the data in column N indicates that the household is overhoused or overcrowded, please describe any extenuating circumstances that justify the overhoused/overcrowded status and summarize efforts that you have made to transfer the tenant to a unit that is appropriate for the size of the household, if applicable.
- Q. Is this Unit a HOPWA set-aside unit? (yes/no). "HOPWA set-aside" units are required when HOPWA capital funding is used to acquire, construct or rehab a project.
- R. Rental Assistance. From the drop-down menu, select one code only to indicate the type of assistance, if any, being provided to the tenant (low-income units only). Select "None" if no rental assistance comes with the unit or none is provided to the tenant.
  - "RAD PBV" = As a result of a RAD (Rental Assistance Demonstration) conversion, the project unit comes with a RAD Project-Based Section 8 subsidy that will remain with the unit after the tenant moves out.
  - "TPV" = As a result of a RAD (Rental Assistance Demonstration) conversion, the project unit comes with a HUD Tenant Protection Voucher subsidy to help prevent displacement and/or stabilize the property.
  - "Section 8 Project Based" = The unit comes with Section 8 subsidy that will remain with the unit after the tenant moves out.
  - "Section 8 Tenant Voucher" = Tenant is receiving assistance through the Section 8 Certificate or Voucher programs.
  - "PRAC 202" = The unit receives a subsidy through a Project Rental Assistance Contract from HUD's 202 program.
  - "PRAC 811" = The unit receives a subsidy through a Project Rental Assistance Contract from HUD's 811 program.
  - "\$+C" = Tenant is receiving tenant-based assistance, or the unit has project-based assistance, from the Shelter Plus Care program.

- "HOPWA" = The units is a HOPWA-designated unit under the project funding from the Housing Opportunities for People With AIDS program. While HOPWA is not a source of tenant-based assistance, if the tenant is receiving any other form of subsidy, please report on the amount of Rental Assistance on this worksheet and note the source of the Rental Assistance in the Narrative section of the AMR.
- "VASH" = Tenant is receiving tenant-based assistance, or the unit comes with project-based rental assistance, from the Veterans Administration Supportive Housing program.
- "LOSP" = The unit receives a subsidy through the City's Local Operating Subsidy Program.
- "DAH (DPH)" = The unit receives a subsidy through the City's Direct Access to Housing Program of DPH.
- "HSA Master Lease" = The unit receives a subsidy through the City's Master Lease Program of the Human Services Agency.
- "MHSA" = The unit receives a subsidy under CA HCD's Mental Health Services Act.
- "HOME TBA" = Tenant receives assistance from a HOME-funded rental assistance program.
- "Rent Supplement" = Tenant receives a supplemental rent payment from an outside agency.
- "Other" = Tenant is receiving, or unit comes with, rental assistance through another Federal, State or local program.
- S. Amount of Rental Assistance. Enter the dollar amount of rental assistance that is paid on behalf of the household/tenant.
- T. Amount of Maximum Gross Rent Allowed for Unit. Enter the maximum rent for the unit that is allowed by the most restrictive funder of the project.
- U. Amount of Tenant Paid Rent for Unit. Enter only the amount of rent that the tenant pays. Do not include any rental assistance paid on behalf of the tenant by another party.
- V. Utility Allowance. If the tenant pays for utilities, enter the Utility Allowance allowed for the unit. Enter zero (0) if the Utilities are paid by the project.
- Household Rent Burden. THIS IS A SELF-CALCULATING CELL ENTER NO DATA HERE. If the rent burden is 100% or greater, it is likely that the amount of tenant paid rent and/or the amount of HH income is incorrect, please review the data for accuracy. Typically, rent burdens should be 60% or less. If a unit has a rent subsidy, the typical requirement is for tenants to pay 30% of income toward rent.
- X. Date of Most Recent Rent Increase within the Reporting Period. ONLY FOR UNITS THAT DO NOT HAVE RENTAL ASSISTANCE OR SUBSIDY. Enter date of most recent rent increase for unit.
- Y. Amount of Most Recent Rent Increase within the Reporting Period. ONLY FOR UNITS THAT DO NOT HAVE RENTAL ASSISTANCE OR SUBSIDY. Enter amount of most recent rent increase for unit.
- Z. Percentage of Most Recent Rent Increase. THIS IS A SELF-CALCULATING CELL ENTER NO DATA HERE.

#### 3B. Demographic

Gender and Sexual Orientation: on June 30, 2017, MOHCD published and distributed a Notice regarding new requirements to collect this demographic data. Click this cell to review the Notice if you have any questions about this.

Gender. Provide info for the Head of Household. The 8 possible answers for Gender are:

- Female
- Male
- Genderqueer/Gender Non-binary
- Trans Female
- Trans Male
- Not listed
- Declined/Not Stated
- Question Not Asked

Sexual Orientation. Provide info for the Head of Household. The 7 possible answers for Sexual Orientation are:

- Bisexua
- Gay /Lesbian/Same-Gender Loving
- Questioning /Unsure
- Straight/Heterosexual
- Not listed
- Decline to Answer
- Not Stated

Elderly Household. For each residential unit, enter "Yes" if the anyone in the household is a person that is at least 62 years of age. Enter "No" if everyone in the household is younger than 62.

Number of Children Under Age 18 in Household. Enter the number of occupants in the unit that were under age 18 as of the end date of the reporting period.

**Disability.** If any members of the household have any of the listed disabilities, select the disability from the drop-down menu. Select "None" if the unit is not occupied by any tenants with a listed disability.

#### 3C. Summary of Reported Household Demographics

No data entry required. Output based on information reported from Worksheets 3A and 3B.

#### 4. Narrative

Please follow the instructions provided on the worksheet.

#### 5. Project Financing

Supply the info requested about all current financing of the project. Lenders should be listed in lien order, i.e., with the most-senior lender in the first lien position, the most-junior lender in last lien position.

#### 6. Services Funding

For each service that is provided based on your answers to questions 51-61 on Worksheet 1A, you must supply additional info about each service provider on Worksheet 6. Services Funding.

#### 7. Supplementary Audit Information - Required by MOHCD

Use this template to satisfy the audit requirement for MOHCD-funded projects. Project Owners/auditors may enter data directly into this worksheet and then print it to create the required Supplemental Schedules in the Audited Financial Statement. Alternatively, the audit requirement may be satisified by using a form generated by the Sponsor's accounting system, as long as the form includes all the elements contained within MOHCD's template.

#### **Completeness Tracker**

Use this worksheet to track your work and to verify that you have completed all required data entry.

#### **Links to Relevant Policies**

Double click on the following web links to access the policy documents posted at SFGOV for your reference. The web address of the pages on the web are included for manual navigation as well.

MOHCD Forms Page at SFMOHCD.ORG

http://sfmohcd.org/documents-reports-and-forms

**Program Income Overview** 

http://sfmohcd.org/sites/default/files/FileCenter/Documents/5141-MOH\_ProgIncomeOverview.pdf

MOHCD Residual Receipt Policy

http://sfmohcd.org/sites/default/files/Documents/CURRENTResidualRecPolicy%202016.pdf

MOHCD Insurance Requirements Policy

http://sfmohcd.org/sites/default/files/FileCenter/Documents/5140-INSURANCE%20EXHIBIT%20K\_2014-05-21.pdf

MOHCD Operating Fees Policy

http://sfmohcd.org/sites/default/files/Documents/CURRENT%20OperatingFeesPolicy%202016.pdf

	Annual Monitoring Report - Prop	-	-	-							
#	Mayor's Office of Hous	ing & Comm	nunity Developm	ent							
1	IDENTIL TING IN O	Reporting P	eriod Start Date (	m/d/vvvv)							
2			eriod End Date (n								
3			me (select from d								
4		Property Full Street Address (e.g. "123 Main Street")									
	CONTACT INFO										
5		Sponsor Executive Director Name									
6		Phone No	umber								
7		E-mail									
8			anagement Com	pany							
10		Property Ma	anager Name								
11		E-mail	umber								
12			pervisor Name								
13		Phone No									
14		E-mail									
15		Property Ov	wner Name								
16		Property Ov	wner Contact Pe	rson							
17		Phone N	umber								
18		E-mail									
19		Asset Mana									
20		Phone No	umber								
21		E-mail	uania Nama								
22		AMR Prepa Phone No									
24		E-mail	ullibei								
2.4	PROPERTY/MARKETING INFO	L-IIIaii									
25		Treatment P or "no" from skip questi	ct any of the following: Transitional Housing, Residential Program, Shelter or Transitional Group Home? (select "yes" in the drop-down menu to the left.) If you answer "yes", iions 26 through 39 below, and continue with question ou must complete worksheet "1B.TransitionalProg."								
	What is the Unit Mix for the Property? Please include any management	anager's units i	n this tally.								
	Unit Types	Number Of Units	Occupancy Standard: Minimum HH Size for this Unit Type*	Occupancy Standard: Maximum HH Size for this Unit Type*	*Occupancy Standards should be described in project's Approved Tenant Selection and Marketing Plan. If not defined there, supply the standards used organization-wide.						
26	Single Room Occupancy (SRO) Units		1								
27	Studio Units		1								
28	One-Bedroom (1BR) Units		1								
29	Two-Bedroom (2BR) Units				]						
30	Three-Bedroom (3BR) Units										
31	Four-Bedroom (4BR) Units				]						
32	Five- or More (5+BR) Bedroom Units				†						
33	TOTAL # Units>	0									

34		Vacancies - How many vacancies occurred at the project during the reporting period? (Be sure that the number you report here is not less than the number of vacant units that are included on worksheet 3.)	
35	0	Evictions - How many evictions occurred during the reporting year? (This data in this field is automatically calculated from the data that is entered on worksheet 1C. You must complete worksheet 1C, unless the project is transitional housing, a residential treatment program, a shelter or a transitional group home.)	
36		<ul> <li>Vacant Unit Rent-Up Time - (in DAYS) State the average vacant unit rent-up time. This is the period from the time a household moves out to when the unit is rented again.</li> <li>Please EXCLUDE any units that are being held vacant to support rehabilitation or other temporary relocation needs. If this period exceeds 30 days, you must answer Question # 4 on the Narrative worksheet. (Click on # 4 at left to jump to Narrative worksheet.)</li> </ul>	
37		Waiting List - How many applicants are currently on the waiting list? (Please also submit a copy of the waiting list, see AMR submission instructions.)	
38		When was the waiting list last updated? (m/yyyy)	
39		Affirmative Marketing - Did you conduct any marketing of the project during the reporting period? If you conducted marketing during the reporting period, you must answer Question #5 on the Narrative worksheet. (Click on #5 at left to jump to Narrative worksheet.)	
40		What is the date of the last Capital Needs Assessment? (m/d/yyyy)	
41		What is the projected date of the next Capital Needs Assessment? (m/d/yyyy)	
42		How many Health, Building or Housing Code Violations were issued against the property in the reporting year? (If there were no violations enter "0"). If the property was cited for code violations in the reporting year or has open, unresolved violations from prior years as indicated below, you must answer Question #2 on the Narrative worksheet. (Click on #2 at left to jump to Narrative worksheet.)	
43		How many <b>Health</b> , <b>Building or Housing Code Violations</b> were open from <i>prior</i> years?	
44		How many <b>Health, Building or Housing Code Violations</b> were cleared in the reporting year?	
45		Are there urgent Major Property Repairs needed on the property in the next two years? (Yes/No) If there are needed major repairs you must answer Question #3 on the Narrative worksheet. (Click on #3 at left to jump to Narrative worksheet.)	

If the property has Immediate Capital Needs and lacks adequate funds in the Replacement Reserve (or elsewhere) to cover the costs, please supply the amount of 46 funds needed to make up the difference, and supply additional explanation in question #3 of the Narrative report. (Click on # 3 at left to jump to Narrative worksheet.) Resident Services: AN ANSWER IS REQUIRED FOR questions 51-61. Indicate below any services that were available to the residents free of charge, on site or at another designated location within 1/4 mile of the project. You must also provide additional information about each of the marked services below on Worksheet "6.Services" After School Program/s (y/n) 47 Licensed Day Care Service (participant fees are allowable for 48 day care ONLY) (y/n) Youth Program/s (y/n) 49 Educational Classes (e.g. basic skills, computer training, Educationa S ESL) (y/n) 50 Health and Wellness Services/Programs (y/n) 51 Employment Services (y/n) 52 Case Management, Information and Referrals (y/n) 53 Benefits Assistance and Advocacy; Money Management; 54 Financial Literacy and Counseling (y/n) Support Groups, Social Events, Organized Tenant 55 Activities (y/n) Other Service #1 - Please specifiy in column G. 56 Other Service #2 - Please specifiy in column G. 57 **POPULATION SERVED** Target / Actual Populations: As of the last day of the reporting period, what are the Actual and Target Populations (expressed as

Number of Households) for the Project?

Under Target Population, enter the number of units at the project that, as a requirement of a specific funding source (e.g. 202, HOPWA, McKinney), are targeted to and set aside for the target populations shown in the table. Under Actual Population, enter the number of households at the project that, as of the end of the reporting period, contained at least one person who is a member of the populations shown in the table.

	Target Pop	ulation	Actual Population			
58	0	Families	0	Families		
59	0	Persons with HIV/AIDS	0	Persons with HIV/AIDS		
60	0	Housing for Homeless	0	Housing for Homeless		
61	0	Mentally or Physically Disabled	0	Mentally or Physically Disabled		

62	0	Senior Housing	0	Senior Housing
63	0	Substance Abuse	0	Substance Abuse
64	0	Domestic Violence Survivor	0	Domestic Violence Survivor
65	0	Veterans	0	Veterans
66	0	Formerly Incarcerated	0	Formerly Incarcerated
67	0	Transition- Aged Youth ("TAY")	0	Transition- Aged Youth ("TAY")

Remember, SAVE YOUR WORK!

	Annual Mo	onitoring R	Report - Tra	nsitional Pro	grams -	Reporting Year 2	2020 - M	ayor's Office of Housing & Co	mmunity Development						
Project	Address:														
	ct Capacity neet to be o		he target ca	pacity of this	project?	(All blanks in this s	section n	nust be filled with a number of "0	" or greater in order for the						
	A. Num Singles Not	B. Num Families	C1. Num Adults in	C2. Num Children in	D. Num of Beds										
	in Families	rannies	Families	Families	Oi Beus										
1															
2		0						ies) That Can Be Served							
		During Op	perating Yea	<b>ar</b> (All blanks	in this s	ection must be fille	ed with a	number of "0" or greater in orde	r for the worksheet to be						
compl	A. Num	B. Num	C1. Num	C2, Num											
	Singles Not	Families	Adults in	Children in											
3	in Families		Families	Families	Num on t	the first day of operat	ing year								
4						ering the program dur		perating year							
5	(	0			Total Ho	ouseholds (Singles a	nd Famil	ies) Served							
6						left the program dur									
7	0	0	0	0		he program on the las									
8		0	. Consoitu	Hilization Dat		ouseholds in prograi isehold as of last Da		last day of the operating year							
9			<capacity< td=""><td>Utilization Rat</td><td>е (ву поц</td><td>isenoid as of last Da</td><td>ly or Ope</td><td>rating fear)</td><td></td></capacity<>	Utilization Rat	е (ву поц	isenoid as of last Da	ly or Ope	rating fear)							
If the C	the Capacity Utilization Rate is <u>LESS</u> than 75% you must respond to the following:														
10					1. Explai	n the reason(s) why the	ne capacit	y utilization rate is as low as it is; <b>and</b>	1						
2. Describe plan/s to raise the capacity utilization rate to at least 75%, with specific timeline.															
	of Stay:	should matc	h total of cells					were in the project for the following le number of "0" or greater in order for							
12		Less than 1 1 to 2 month			†										
14		3 - 6 months			İ										
15		7 months -1:			1										
16		13 months -			-										
17	0	25 months -	H's that left th	ne nrogram											
Destina		For the 0 ho	useholds repo	rted to have LE				r, how many left for the following dest er of "0" or greater in order for the wor							
19		Rental - Hou	use or Apartm	ent (no subsidy)											
20		Public Hous		-			ANENT								
21 22		Section 8 Vo		or apartment			AAN								
23		Homeowner		or apartment			PERM								
24			th family or fri	ends			_								
25	0	Permanen	t Housing Su	ıbtotal											
26		Transitional	Housing for h	omeless person	ıs		TRANSITIONAL								
27				ends TEMPOR	ARILY		TRANSI								
28	0	Transition	al Housing S	ubtotal				-							
29		Psychiatric h	nospital				ĀĀ								
30		Inpatient alc	ohol or other	drug treatment f	acility		INSTITUTIONAL								
31		Jail/Prison	-	_			E								
32		Medical Fac	ility				NS.								
33	0	Institution	al Subtotal												
34		Emergency	Shelter												
35				an habitation (e	e.g. street	)	OTHER								
36		Unknown		·			Ę								
37		Other													
38	0	Other Subt													
39	0	IOTAL#H	H's that left th	ne program											

# Annual Monitoring Report - Eviction Data - Reporting Year 2020 - Mayor's Office of Housing & Community Development

Project Address:

	tion of the AMR mu	ust be completed for all projects, except for transitional housing or residential treatment services.				
Numbe		olds who lived in the project during the reporting period:				
1		Number of households who lived in the project AT ANY TIME during the reporting	period. Be s	sure to include all households that moved in during the	reporting peri	od.
Numbe	er of househo	olds in the project who received Notices of Eviction during the reporting	F411-14	and Barradete for households that are sized Neth	<b>( F</b>	d di dbd
		period for each of the following reasons:	Ethnicity a	and Race data for households that received Noti	ces of Evic	tion during the reporting period:
		in one reason applies to a household, report only the primary reason.)	enter #s	Ī	enter #s	]
	You	I MUST answer every question (i.e., enter zero if applicable).	below		below	
2		Breach of Lease Agreement		Indigenous - American Indian/Native American		Black - African
				Indigenous from Mexico, the Caribbean, Central		
3		Capital Improvement		America or South America		Black - African American
5		Condo Conversion Demolition		Other Indigenous Asian - Chinese		Black - Caribbean, Central American, South American or Mexican Other Black
6		Denial of Access to Unit		Asian - Filipino		North African
7		Development Agreement		Asian - Japanese		West Asian
8		Ellis Act Withdrawal		Asian - Korean		Other Middle Eastern or North African
9		Failure to Sign Lease Renewal		Asian - Mongolian Asian - Central Asian		Pacific Islander - Chamorro Pacific Islander - Native Hawaiian
10		Good Samaritan Tenancy Ends Habitual Late Payment of Rent		Asian - Central Asian Asian - South Asian	-	Pacific Islander - Native Hawaiian Pacific Islander - Samoan
12		Illegal Use of Unit		Asian - South Asian		Other Pacific Islander
13		Lead Remediation		Other Asian		White - European
14		Non-payment of Rent		Latino - Caribbean		Other White
15		Nuisance		Latino - Central American	0	Not Reported  Total (must match Total number in E29)
16 17		Other Owner Move In		Latino - Mexican Latino - South American	U	Total (must mater Total number in E29)
- 17		Owner Move III		Laurio - Sodui American	Condor dat	ta for households that received Notices of Eviction during the
		December 1975 of Committee		Other Letter	reporting p	
18		Roommate Living in Same Unit	01 0	Other Latino	roporting p	
		Substantial Pohabilitation		entation data for households that received Eviction during the reporting period:		Fomolo
19 20	1	Substantial Rehabilitation Unapproved Subtenant	. 1011062 01	Bisexual		Female Male
21	0	Total number of households who received Notices of Eviction		Gay/Lesbian/Same-Gender Loving	<del>                                     </del>	Genderqueer/Gender Non-Binary
				Questioning/Unsure		Trans Female
				Straight/Heterosexual		Trans Male
				Not Listed		Not Listed
			0	Declined / Not Stated  Total (must match Total number in E29)	0	Declined / Not Stated  Total (must match Total number in E29)
			U	(must match Total number in E29)	U	Total (must mater Total number III E29)
Num	nber of Unlay	wful Detainer actions filed in court by the owner against tenants in the	Ethnicity	and Race data for households for which Unlawfu	Il Detainers	were filed during the reporting period:
	project o	during the reporting period for each of the following reasons:				
		in one reason applies to a household, report only the primary reason.)				
	You	I MUST answer every question (i.e., enter zero if applicable).	enter #s below		enter #s below	
22	T	Breach of Lease Agreement	Delow	Indigenous - American Indian/Native American	Delow	Black - African
22		Dicaci of Loade Agreement		Indigenous from Mexico, the Caribbean, Central		Didox - Allicul
23		Capital Improvement		America or South America		Black - African American
24		Condo Conversion		Other Indigenous		Black - Caribbean, Central American, South American or Mexican
25		Demolition		Asian - Chinese		Other Black
26		Denial of Access to Unit		Asian - Filipino		North African
27		Development Agreement Ellis Act Withdrawal		Asian - Japanese Asian - Korean		West Asian Other Middle Eastern or North African
29		Failure to Sign Lease Renewal		Asian - Norgalian		Pacific Islander - Chamorro
30		Good Samaritan Tenancy Ends		Asian - Central Asian		Pacific Islander - Native Hawaiian
31		Habitual Late Payment of Rent		Asian - South Asian		Pacific Islander - Samoan
32		Illegal Use of Unit		Asian - Southeast Asian		Other Pacific Islander
33		Lead Remediation		Other Asian		White - European
34		Non-payment of Rent		Latino - Caribbean		Other White
35		Nuisance Other		Latino - Central American	0	Not Reported  Total (must match Total number in E56)
36 37		Owner Move In		Latino - Mexican Latino - South American	U	Total (mast mater Total number in 200)
- 07				Edito Codii / Microsoft	Condor dat	ta for households for which Unlawful Detainers were filed
		December 1975 of Committee		Other Letter		report period:
38		Roommate Living in Same Unit		Other Latino	during the	report period:
38				entation data for households for which Unlawful		
39		Substantial Rehabilitation		entation data for households for which Unlawful were filed during the report period:		Female
39 40		Substantial Rehabilitation Unapproved Subtenant		entation data for households for which Unlawful were filed during the report period: Bisexual		Female Male
39	0	Substantial Rehabilitation		entation data for households for which Unlawful were filed during the report period: Bisexual Gay/Lesbian/Same-Gender Loving		Female Male Gendergueer/Gender Non-Binary
39 40	0	Substantial Rehabilitation Unapproved Subtenant		entation data for households for which Unlawful were filed during the report period: Bisexual Gay/Lesbian/Same-Gender Loving Questioning/Unsure		Female Male Gendergueer/Gender Non-Binary Trans Female
39 40	0	Substantial Rehabilitation Unapproved Subtenant		entation data for households for which Unlawful were filed during the report period: Bisexual GaylLesbian/Same-Gender Loving Questioning/Unsure Straight/Heterosexual Not Listed		Female Male Genderqueer/Gender Non-Binary Trans Female Trans Male Not Listed
39 40	0	Substantial Rehabilitation Unapproved Subtenant		entation data for households for which Unlawful were filled during the report period: Bisexual Gay/Lesbian/Same-Gender Loving Questioning/Unsure Straight/Hererosexual Not Listed Declined / Not Stated	during the	Female Male Genderqueer/Gender Non-Binary Trans Female Trans Male Not Listed Declined / Not Stated
39 40	0	Substantial Rehabilitation Unapproved Subtenant		entation data for households for which Unlawful were filed during the report period: Bisexual GaylLesbian/Same-Gender Loving Questioning/Unsure Straight/Heterosexual Not Listed		Female Male Genderqueer/Gender Non-Binary Trans Female Trans Male Not Listed
39 40 41		Substantial Rehabilitation Unapproved Subtenant Total number of unlawful detainer actions filed	Detainers 0	entation data for households for which Unlawful were filed during the report period: Bisexual Gay/Lesbian/Same-Gender Loving Questioning/Unsure Straight/Heterosexual Not Listed Declined / Not Stated Total (must match Total number in E56)	during the	Female Male Genderqueer/Gender Non-Binary Trans Female Trans Male Not Listed Declined / Not Stated Total (must match Total number in E56)
39 40 41		Substantial Rehabilitation Unapproved Subtenant Total number of unlawful detainer actions filed  olds Evicted from the project during the reporting period for the each of	Detainers 0	entation data for households for which Unlawful were filed during the report period: Bisexual Gay/Lesbian/Same-Gender Loving Questioning/Unsure Straight/Heterosexual Not Listed Declined / Not Stated Total (must match Total number in E56)	during the	Female Male Genderqueer/Gender Non-Binary Trans Female Trans Male Not Listed Declined / Not Stated Total (must match Total number in E56)
39 40 41	er of househo	Substantial Rehabilitation Unapproved Subtenant Total number of unlawful detainer actions filed  olds Evicted from the project during the reporting period for the each of the following reasons:	Detainers 0	entation data for households for which Unlawful were filed during the report period: Bisexual Gay/Lesbian/Same-Gender Loving Questioning/Unsure Straight/Heterosexual Not Listed Declined / Not Stated Total (must match Total number in E56)	during the	Female Male Genderqueer/Gender Non-Binary Trans Female Trans Male Not Listed Declined / Not Stated Total (must match Total number in E56)
39 40 41	er of househo	Substantial Rehabilitation Unapproved Subtenant Total number of unlawful detainer actions filed  olds Evicted from the project during the reporting period for the each of	0 Ethnicity a	entation data for households for which Unlawful were filed during the report period: Bisexual Gay/Lesbian/Same-Gender Loving Questioning/Unsure Straight/Heterosexual Not Listed Declined / Not Stated Total (must match Total number in E56)	o during the	Female Male Genderqueer/Gender Non-Binary Trans Female Trans Male Not Listed Declined / Not Stated Total (must match Total number in E56)
39 40 41 Number	er of househo (If more that You	Substantial Rehabilitation Unapproved Subtenant Total number of unlawful detainer actions filed  olds Evicted from the project during the reporting period for the each of the following reasons: In one reason applies to a household, report only the primary reason.)  MUST answer every question (i.e., enter zero if applicable).	0 Ethnicity a	entation data for households for which Unlawful were filed during the report period: Bisexual Gay/Lesbian/Same-Gender Loving Questioning/Unsure Straight/Heterosexual Not Listed Declined / Not Stated Total (must match Total number in E56) and Race data for households that were Evicted	o during the	Female Male Genderqueer/Gender Non-Binary Trans Female Trans Male Not Listed Declined / Not Stated Total (must match Total number in E56)  reporting period:
39 40 41	er of househo (If more that You	Substantial Rehabilitation Unapproved Subtenant Total number of unlawful detainer actions filed  olds Evicted from the project during the reporting period for the each of the following reasons: In one reason applies to a household, report only the primary reason.)	0 Ethnicity a	entation data for households for which Unlawful were filed during the report period: Bisexual Gay/Lesbian/Same-Gender Loving Questioning/Unsure Straight/Heterosexual Not Listed Declined / Not Stated Total (must match Total number in E56)	o during the	Female Male Genderqueer/Gender Non-Binary Trans Female Trans Male Not Listed Declined / Not Stated Total (must match Total number in E56)
39 40 41 Number	er of househo (If more that You	Substantial Rehabilitation Unapproved Subtenant Total number of unlawful detainer actions filed  olds Evicted from the project during the reporting period for the each of the following reasons: In one reason applies to a household, report only the primary reason.)  MUST answer every question (i.e., enter zero if applicable).	0 Ethnicity a	entation data for households for which Unlawful were filled during the report period: Bisexual Bisexual Gayl. esbian/Same-Gender Loving Questioning/Unsure Straight/Heterosexual Not Listed Decimed / Not Stated Total (must match Total number in E56) and Race data for households that were Evicted Indigenous - American Indian/Native American	o during the	Female Male Genderqueer/Gender Non-Binary Trans Female Trans Male Not Listed Declined / Not Stated Total (must match Total number in E56)  reporting period:
39 40 41 Number	er of househo (If more that You	Substantial Rehabilitation Unapproved Subtenant Total number of unlawful detainer actions filed  olds Evicted from the project during the reporting period for the each of the following reasons: un one reason applies to a household, report only the primary reason.)  MUST answer every question (i.e., enter zero if applicable).  Breach of Lease Agreement Capital Improvement Condo Conversion	0 Ethnicity a	entation data for households for which Unlawful were filed during the report period: Bisexual Gayl-Lesbian/Same-Gender Loving Guestioning/Unsure Straight/Herenosexual Not Listed Declined / Not Stated Total (must match Total number in E56) and Race data for households that were Evicted lindigenous - American Indigenous from Mexico, the Caribbean, Central America or South America Other Indigenous	o during the	Female Male Genderqueer/Gender Non-Binary Trans Female Trans Male Not Listed Declined / Not Stated Total (must match Total number in E56)  reporting period:  Black - African Black - African American Black - Caribbean, Central American, South American or Mexican
39 40 41 Number 42 43 44 45	er of househo (If more that You	Substantial Rehabilitation Unapproved Subtenant Total number of unlawful detainer actions filed  olds Evicted from the project during the reporting period for the each of the following reasons:  In one reason applies to a household, report only the primary reason.)  MUST answer every question (i.e., enter zero if applicable).  Breach of Lease Agreement Capital Improvement Condo Conversion Demolition	0 Ethnicity a	entation data for households for which Unlawful were filed during the report period: Bisexual Gay/Lesbian/Same-Gender Loving Questioning/Unsure Straigh/Heterosexual Not Listed Declined / Not Stated Total (must match Total number in E56) and Race data for households that were Evicted  Indigenous - American Indian/Native American Indigenous from Mexico, the Caribbean, Central America or South America Other Indigenous Asian - Chinese	o during the	Female Male Genderqueer/Gender Non-Binary Trans Female Not Listed Declined / Not Stated Total (must match Total number in E56)  reporting period:  Black - African Black - Caribbean, Central American, South American or Mexican Other Black
39 40 41 Number 42 43 44 45 46	er of househo (If more that You	Substantial Rehabilitation Unapproved Subtenant Total number of unlawful detainer actions filed  Olds Evicted from the project during the reporting period for the each of the following reasons: In one reason applies to a household, report only the primary reason.)  MUST answer every question (i.e., enter zero if applicable).  Breach of Lease Agreement Capital Improvement Condo Conversion Demolition Demolition Demolition	0 Ethnicity a	entation data for households for which Unlawful were filed during the report period: Bisexual Gay/Lesbian/Same-Gender Loving Guestioning/Unsure Straight/Heterosexual Not Listed Declined / Not Stated Total (must match Total number in E56) and Race data for households that were Evicted  Indigenous - American Indian/Native American Indigenous from Mexico, the Caribbean, Central America or South America Other Indigenous Asian - Chinese Asian - Filipino	o during the	Female Male Genderqueer/Gender Non-Binary Trans Female Trans Male Not Listed Declined / Not Stated Total (must match Total number in E56)  reporting period:  Black - African Black - Caribbean, Central American, South American or Mexican Other Black North African
39 40 41 Number 42 43 44 45 46 46	er of househo (If more that You	Substantial Rehabilitation Unapproved Subtenant Total number of unlawful detainer actions filed  olds Evicted from the project during the reporting period for the each of the following reasons: In one reason applies to a household, report only the primary reason.)  MUST answer every question (i.e., enter zero if applicable).  Breach of Lease Agreement Capital Improvement Condo Conversion Demoiltion Denial of Access to Unit Development Agreement	0 Ethnicity a	entation data for households for which Unlawful were filed during the report period: Bisexual Gay/Lesbian/Same-Gender Loving Questioning/Unsure Straight/Heterosexual Not Listed Declined / Not Stated Total (must match Total number in E56) and Race data for households that were Evicted Indigenous - American Indian/Native American Indigenous from Mexico, the Caribbean, Central America or South America Other Indigenous Asian - Chinese Asian - Filipino Asian - Japanese	o during the	Fernale Male Genderqueer/Gender Non-Binary Trans Fernale Not Listed Declined / Not Stated Total (must match Total number in E56) reporting period:  Black - African Black - Caribbean, Central American, South American or Mexican Other Black North African West Asian
39 40 41 Number 42 43 44 45 46 47 48	er of househo (If more that You	Substantial Rehabilitation Unapproved Subtenant Total number of unlawful detainer actions filed  Olds Evicted from the project during the reporting period for the each of the following reasons: In one reason applies to a household, report only the primary reason.)  WUST answer every question (i.e., enter zero if applicable).  Breach of Lease Agreement Condo Conversion Demolition Demolition Demoloty Access to Unit Development Agreement Elis Act Withdrawal	0 Ethnicity a	entation data for households for which Unlawful were filed during the report period: Bisexual Gay/Lesbian/Same-Gender Loving Guestioning/Unsure Straight/Heterosexual Not Listed Declined / Not Stated Total (must match Total number in E56) and Race data for households that were Evicted  Indigenous - American Indian/Native American Indigenous from Mexico, the Caribbean, Central America or South America Other Indigenous Asian - Chinese Asian - Filipino	o during the	Female Male Genderqueer/Gender Non-Binary Trans Female Trans Male Not Listed Declined / Not Stated Total (must match Total number in E56)  reporting period:  Black - African Black - Caribbean, Central American, South American or Mexican Other Black North African West Asian Other Middle Eastern or North African
39 40 41 Number 42 43 44 45 46 46	er of househo (If more that You	Substantial Rehabilitation Unapproved Subtenant Total number of unlawful detainer actions filed  olds Evicted from the project during the reporting period for the each of the following reasons: In one reason applies to a household, report only the primary reason.)  MUST answer every question (i.e., enter zero if applicable).  Breach of Lease Agreement Capital Improvement Condo Conversion Demoiltion Denial of Access to Unit Development Agreement	0 Ethnicity a	entation data for households for which Unlawful were filled during the report period:  Bisexual  Gay/Lesbian/Same-Gender Loving  Guestioning/Unsure  Straight/Heterosexual  Not Listed  Declined / Not Stated  Total (must match Total number in E56)  and Race data for households that were Evicted  Indigenous - American Indian/Native American Indigenous from Mexico, the Caribbean, Central America or South America  Other Indigenous  Asian - Chinese  Asian - Filipino  Asian - Japanese  Asian - Japanese	o during the	Female Male Genderqueer/Gender Non-Binary Trans Female Trans Male Not Listed Declined / Not Stated Total (must match Total number in E56)  reporting period:  Black - African Black - Caribbean Central American, South American or Mexican Other Black North African West Asian
39 40 41 Number 42 43 44 45 46 47 48 49	er of househo (If more that You	Substantial Rehabilitation Unapproved Subtenant Total number of unlawful detainer actions filed  olds Evicted from the project during the reporting period for the each of the following reasons: In one reason applies to a household, report only the primary reason.)  MUST answer every question (i.e., enter zero if applicable).  Breach of Lease Agreement Capital Improvement Condo Conversion Demolition Good Samaritan Tenanory Ends Habitual Late Payment of Rent	0 Ethnicity a	entation data for households for which Unlawful were filed during the report period: Bisexual Gay/Lesbian/Same-Gender Loving Questioning/Unsure Straighit/Herensexual Not Listed Declined / Not Stated Total (must match Total number in E56) and Race data for households that were Evicted  Indigenous - American Indian/Native American Indigenous from Mexico, the Caribbean, Central America or South America Other Indigenous Asian - Chinese Asian - Filipino Asian - Japanese Asian - Korean Asian - Korean Asian - Gentral Asian Asian - Central Asian Asian - Central Asian Asian - Central Asian	o during the	Female Male Genderqueer/Gender Non-Binary Trans Female Trans Male Not Listed Doctined / Not Stated Total (must match Total number in E56)  reporting period:  Black - African Black - African American Black - African American Black - Caribbean, Central American, South American or Mexican Other Black West Asian Other Middle Eastern or North African Peacific Islander - Native Hawaiian Pacific Islander - Native Hawaiian Pacific Islander - Samoan
39 40 41 41 Number 42 43 44 45 46 47 48 49 50 51 51	er of househo (If more that You	Substantial Rehabilitation Unapproved Subtenant Total number of unlawful detainer actions filed  Olds Evicted from the project during the reporting period for the each of the following reasons: In one reason applies to a household, report only the primary reason.)  MUST answer every question (i.e., enter zero if applicable).  Breach of Lease Agreement Capital Improvement Capital Conversion Denoilion Denial of Access to Unit Development Agreement Ellis Act Windrawall Failure to Sign Lease Renewal Good Samartan Tenancy Ends Habitual Late Payment of Rent liegal Use of Unit	0 Ethnicity a	entation data for households for which Unlawful were filled during the report period:  Bisexual Gay/Lesbian/Same-Gender Loving Guestioning/Unsure Straight/Heterosexual Not Listed Decilned / Not Stated Total (must match Total number in E56) and Race data for households that were Evicted  Indigenous - American Indian/Native American Indigenous from Mexico, the Caribbean, Central America or South America Other Indigenous Asian - Filipino Asian - Filipino Asian - South American Saian - Ghorse Asian - Mongolian Asian - South Asian Asian - South Asian Asian - South Asian Asian - South Asian	o during the	Female Male Genderqueer/Gender Non-Binary Trans Female Trans Male Not Listed Doclined / Not Stated Total (must match Total number in E56)  reporting period:  Black - African Black - Caribbean, Central American, South American or Mexican Other Black North African West Asian Other Middle Eastern or North African Pacific Islander - Chamorro Pacific Islander - Native Hawaiian Pacific Islander - Samoan Other Pacific Islander - Samoan
39 40 41 41 42 43 44 45 46 47 48 49 50 51 51 52 53	er of househo (If more that You	Substantial Rehabilitation Unapproved Subtenant Total number of unlawful detainer actions filed  Olds Evicted from the project during the reporting period for the each of the following reasons: In one reason applies to a household, report only the primary reason.)  MUST answer every question (i.e., enter zero if applicable).  Breach of Lease Agreement Capital Improvement Condo Conversion Demolition Denial of Access to Unit Development Agreement Eilis Act Withdrawal Failure to Sign Lease Renewal Good Samaritan Tenancy Ends Habitual Late Payment of Rent Illegal Use of Unit Lead Remediation	0 Ethnicity a	entation data for households for which Unlawful were filed during the report period: Bisexual Gayl-Lesbian/Same-Gender Loving Guestioning/Unsure Straight-Merensexual Not Listed Declined / Not Stated Total (must match Total number in E56) and Race data for households that were Evicted Indigenous - American Indigenous from Mexico, the Caribbean, Central America or South America Other Indigenous - Chinese Asian - Korean Asian - Lapanese Asian - Korean Asian - Central Asian - Asian - Central Asian - Asian - Southeast Asian - Mongolian - Central Asian - Mongolian - Mon	o during the	Female Male Genderqueer/Gender Non-Binary Trans Female Trans Male Not Listed Dockined / Not Stated Total (must match Total number in E56)  reporting period:  Black - African Black - African American Black - African American Black - Cariobean, Central American, South American or Mexican Other Black West Asian Other Middle Eastern or North African Pacific Islander - Native Hawaiian Pacific Islander - Native Hawaiian Pacific Islander - Samoan Other Pacific Islander Whete - Samoan Other Pacific Islander Whete - Samoan Other Pacific Islander White - European
39 40 41 41 42 43 44 45 50 51 52 53 54	er of househo (If more that You	Substantial Rehabilitation Unapproved Subtenant Total number of unlawful detainer actions filed  Olds Evicted from the project during the reporting period for the each of the following reasons: In one reason applies to a household, report only the primary reason.)  MUST answer every question (i.e., enter zero if applicable).  Breach of Lease Agreement Capital Improvement Condo Conversion Demolition Demolition Demolitor Demolitor Ellis Act Withdrawal Failure to Sign Lease Renewal Good Samaritan Tenancy Ends Habitual Late Payment of Rent Illegal Use of Unit Lead Remediation Non-payment of Rent	0 Ethnicity a	entation data for households for which Unlawful were filled during the report period:  Bisexual  Gay/Lesbian/Same-Gender Loving  Questioning/Unsure  Straight/Heterosexual  Not Listed  Decimed / Not Stated  Total (must match Total number in E56)  and Race data for households that were Evicted  Indigenous - American Indian/Native American Indigenous from Mexico, the Caribbean, Central America or South America  Other Indigenous  Asian - Filipino  Asian - Sipino  Asian - Mongolian  Asian - Korean  Asian - South Asian  Asian - Caribbean	o during the	Fernale Male Genderqueer/Gender Non-Binary Trans Fernale Not Listed Declined / Not Stated Total (must match Total number in E56)  reporting period:  Black - African Black - Caribbean, Central American, South American or Mexican Other Black North African West Asian Other Middle Eastern or North African Pacific Islander - Native Hawaiian Pacific Islander - Native Hawaiian Pacific Islander - Samoan Other Pacific Islander Other Pacific Islander December 1 Standard 1 Standa
39 40 41 41 42 43 44 45 46 47 48 49 55 55 55	er of househo (If more that You	Substantial Rehabilitation Unapproved Subtenant Total number of unlawful detainer actions filed  Olds Evicted from the project during the reporting period for the each of the following reasons: In one reason applies to a household, report only the primary reason.)  MUST answer every question (i.e., enter zero if applicable).  Breach of Lease Agreement Capital Improvement Condo Conversion Demolition Demolition Demolopment Agreement Eilis Act Whidrawal Failure to Sign Lease Renewal Good Samaritan Tenancy Ends Habitual Late Payment of Rent Illegal Use of Unit Lead Remediation Non-payment of Rent Nuisance	0 Ethnicity a	entation data for households for which Unlawful were filled during the report period: Bisexual Gayl. esbian/Same-Gender Loving Guestioning/Unsure Straight/Heterosexual Not Listed Declined / Not Stated Total (must match Total number in E56) and Race data for households that were Evicted  Indigenous - American Indian/Native American Indigenous from Mexico, the Caribbean, Central America or South America Other Indigenous Asian - Chinese Asian - Figino Asian - Japanese Asian - Mongolian Asian - Gentral Asian Asian - South Asian Asian - South Asian Asian - South Asian Other Asian Caribbean Latino - Caribbean Latino - Caribbean Latino - Central American	0 during the	Female Male Genderqueer/Gender Non-Binary Trans Female Trans Male Not Listed Doclined / Not Stated Total (must match Total number in E56)  reporting period:  Black - African Black - African American Black - Caribbean, Central American, South American or Mexican Other Black West Asian West Asian Cother Middle Eastern or North African Pacific Islander - Chamorro Pacific Islander - Samoan Other Pacific Islander - Other Withle Not Reported
39 40 41 41 42 43 44 45 50 51 52 53 54 55 56	er of househo (If more that You	Substantial Rehabilitation Unapproved Subtenant Total number of unlawful detainer actions filed  Olds Evicted from the project during the reporting period for the each of the following reasons: In one reason applies to a household, report only the primary reason.)  MUST answer every question (i.e., enter zero if applicable).  Breach of Lease Agreement Capital Improvement Condo Conversion Denial of Access to Unit Development Agreement Ellis Act Withdrawal Failure to Sign Lease Renewal Good Samaritan Tenancy Ends Habitual Late Payment of Rent Illegal Use of Unit Lead Remediation Non-payment of Rent Nuisance Other	0 Ethnicity a	entation data for households for which Unlawful were filled during the report period:  Bisexual  Gay/Lesbian/Same-Gender Loving  Questioning/Unsure  Straight/Heterosexual  Not Listed  Decimed / Not Stated  Total (must match Total number in E56)  and Race data for households that were Evicted  Indigenous - American Indian/Native American Indigenous from Mexico, the Caribbean, Central America or South America  Other Indigenous  Asian - Filipino  Asian - Sipino  Asian - Mongolian  Asian - Korean  Asian - South Asian  Asian - Caribbean	o during the	Female Male Genderqueer/Gender Non-Binary Trans Female Trans Male Not Listed Declined / Not Stated Total (must match Total number in E56)  reporting period:  Black - African Black - Caribbean, Central American, South American or Mexican Other Black North African West Asian Other Middle Eastern or North African Pacific Islander - Chamorro Pacific Islander - Native Hawaiian Pacific Islander - Samoan Other Pacific Islander Volter Pacific Islander White - European Other White Islander White - European
39 40 41 41 42 43 44 45 46 47 48 49 55 55 55	er of househo (If more that You	Substantial Rehabilitation Unapproved Subtenant Total number of unlawful detainer actions filed  Olds Evicted from the project during the reporting period for the each of the following reasons: In one reason applies to a household, report only the primary reason.)  MUST answer every question (i.e., enter zero if applicable).  Breach of Lease Agreement Capital Improvement Condo Conversion Demolition Demolition Demolopment Agreement Eilis Act Whidrawal Failure to Sign Lease Renewal Good Samaritan Tenancy Ends Habitual Late Payment of Rent Illegal Use of Unit Lead Remediation Non-payment of Rent Nuisance	0 Ethnicity a	entation data for households for which Unlawful were filled during the report period:  Bisexual Gay/Lesbian/Same-Gender Loving Questioning/Unsure Straigh/Heterosexual Not Listed Declined / Not Stated Total (must match Total number in E56) and Race data for households that were Evicted  Indigenous - American Indian/Native American Indigenous from Mexico, the Caribbean, Central America or South America Other Indigenous Asian - Filipino Asian - Shanese Asian - Korean Asian - Morgolian Asian - South Asian Asian - South Asian Asian - South Asian Asian - South Asian Asian - Central Asian Asian - Central Asian Latino - Central American	o during the enter#s below	Female Male Genderqueer/Gender Non-Binary Trans Female Trans Male Not Listed Doclined / Not Stated Total (must match Total number in E56)  reporting period:  Black - African Black - African American Black - Caribbean, Central American, South American or Mexican Other Black North African West Asian Other Middle Eastern or North African Pacific Islander - Chamorro Pacific Islander - Samoan Other Pacific Islander Other Pacific Islander White - European Other White - Burden Other Pacific Islander White - European Other White Not Reported Total (must match Total number in E83)
39 40 41 41 42 43 44 45 46 47 47 47 47 55 55 53 54 55 56 57	er of househo (If more that You	Substantial Rehabilitation Unapproved Subtenant Total number of unlawful detainer actions filed  Olds Evicted from the project during the reporting period for the each of the following reasons: In one reason applies to a household, report only the primary reason.)  MUST answer every question (i.e., enter zero if applicable).  Breach of Lease Agreement Capital Improvement Condo Conversion Demolition Denial of Access to Unit Development Agreement Eilis Act Windrawal Failure to Sign Lease Renewal Good Samaritan Tenancy Ends Habitual Late Payment of Rent Illegal Use of Unit Lead Remediation Non-payment of Rent Nuisance Other Owner Move In	0 Ethnicity a	entation data for households for which Unlawful were filed during the report period: Bisexual Gayl. esbian/Same-Gender Loving Guestioning/Unsure Straighi/Heterosexual Not Listed Declined / Not Stated Total (must match Total number in E56) and Race data for households that were Evicted  Indigenous - American Indian/Native American Indigenous from Mexico, the Caribbean, Central America or South America Other Indigenous Asian - Chinese Asian - Figino Asian - Japanese Asian - Mongolian Asian - South Asian Latino - Caribbean Latino - Central American Latino - Mexican Latino - South American Latino - South American Latino - South American	o during the enter#s below	Female Male Genderqueer/Gender Non-Binary Trans Female Trans Male Not Listed Doclined / Not Stated Total (must match Total number in E56)  reporting period:  Black - African Black - African American Black - Caribbean, Central American, South American or Mexican Other Black West Asian West Asian Cother Middle Eastern or North African Pacific Islander - Chamorro Pacific Islander - Samoan Other Pacific Islander - Other Withle Not Reported
39 40 41 41 42 43 44 45 50 51 52 53 54 55 56	er of househo (If more that You	Substantial Rehabilitation Unapproved Subtenant Total number of unlawful detainer actions filed  Olds Evicted from the project during the reporting period for the each of the following reasons: In one reason applies to a household, report only the primary reason.)  MUST answer every question (i.e., enter zero if applicable).  Breach of Lease Agreement Capital Improvement Condo Conversion Denial of Access to Unit Development Agreement Ellis Act Withdrawal Failure to Sign Lease Renewal Good Samaritan Tenancy Ends Habitual Late Payment of Rent Illegal Use of Unit Lead Remediation Non-payment of Rent Nuisance Other	0 Ethnicity a enter#s below	entation data for households for which Unlawful were filled during the report period:  Bisexual Gay/Lesbian/Same-Gender Loving Questioning/Unsure Straight/Heterosexual Not Listed Declined / Not Stated Total (must match Total number in E56) and Race data for households that were Evicted  Indigenous - American Indian/Native American Indigenous from Mexico, the Caribbean, Central America or South America Other Indigenous Asian - Filipino Asian - South America Asian - Korean Asian - Mongolian Asian - South Asian Asian - South Asian Latino - Caribbean Latino - Caribbean Latino - Ceribbean Latino - Ceribbean Latino - Central American Latino - Oentral American Latino - Oentral American Other Latino Other Latino	o during the enter#s below	Female Male Genderqueer/Gender Non-Binary Trans Female Trans Male Not Listed Doclined / Not Stated Total (must match Total number in E56)  Reporting period:  Black - African Black - African American Black - Caribbean, Central American, South American or Mexican Other Black North African West Asian Other Middle Eastern or North African Pacific Islander - Chamorro Pacific Islander - Samoan Other Pacific Islander Other Pacific Islander White - Islander White - European Other White Not Reported Total (must match Total number in E83)
39 40 41 41 42 43 44 45 46 46 50 51 51 52 53 54 55 55 57	er of househo (If more that You	Substantial Rehabilitation Unapproved Subtenant Total number of unlawful detainer actions filed  Olds Evicted from the project during the reporting period for the each of the following reasons: In one reason applies to a household, report only the primary reason.)  MUST answer every question (i.e., enter zero if applicable).  Breach of Lease Agreement Capital Improvement Condo Conversion Demolition Demolotion Demoliton Demolotion Demoliton Agreement Eilis Act Withdrawal Failure to Sign Lease Renewal Good Samartan Tenancy Ends Habitual Late Payment of Rent Blegal Use of Unit Lead Remediation Non-payment of Rent Nuisance Other Owner Move in Roommate Living in Same Unit	0 Ethnicity: enter#s below  Sexual Ori	entation data for households for which Unlawful were filed during the report period: Bisexual Gayl. esbian/Same-Gender Loving Guestioning/Unsure Straighi/Heterosexual Not Listed Declined / Not Stated Total (must match Total number in E56) and Race data for households that were Evicted  Indigenous - American Indian/Native American Indigenous from Mexico, the Caribbean, Central America or South America Other Indigenous Asian - Chinese Asian - Figino Asian - Japanese Asian - Mongolian Asian - South Asian Latino - Caribbean Latino - Central American Latino - Mexican Latino - South American Latino - South American Latino - South American	o during the enter#s below	Female Maie Genderqueer/Gender Non-Binary Trans Female Trans Male Not Listed Doclined / Not Stated Total (must match Total number in E56)  reporting period:  Black - African Black - African American Black - Caribbean, Central American, South American or Mexican Other Black North African West Asian Other Black Other Middle Eastern or North African Pacific Islander - Samoan Other Black Islander Other Middle Eastern or North African Pacific Islander - Native Hawaiian Pacific Islander - Samoan Other Pacific Islander White - Luropean Other Middle Islander White - Luropean Other White Nort Reported Total (must match Total number in E83)  ta for households that were Evicted during the reporting period:
39 40 41 41 42 43 44 45 46 47 47 47 47 55 55 53 54 55 56 57	er of househo (If more that You	Substantial Rehabilitation Unapproved Subtenant Total number of unlawful detainer actions filed  Olds Evicted from the project during the reporting period for the each of the following reasons: In one reason applies to a household, report only the primary reason.)  MUST answer every question (i.e., enter zero if applicable).  Breach of Lease Agreement Capital Improvement Condo Conversion Demolition Denial of Access to Unit Development Agreement Eilis Act Windrawal Failure to Sign Lease Renewal Good Samaritan Tenancy Ends Habitual Late Payment of Rent Illegal Use of Unit Lead Remediation Non-payment of Rent Nuisance Other Owner Move In	0 Ethnicity: enter#s below  Sexual Ori	entation data for households for which Unlawful were filled during the report period:  Bisexual  Gay/Lesbian/Same-Gender Loving  Guestioning/Unsure  Straight/Heterosexual  Not Listed  Declined / Not Stated  Total (must match Total number in E56)  and Race data for households that were Evicted  Indigenous - American Indian/Native American Indigenous from Mexico, the Caribbean, Central America or South America  Other Indigenous  Asian - Chinese  Asian - Spine South Asian  Asian - South Asian  Asian - South Asian  Asian - South Asian  Asian - Southeast Asian  Gher Asian  Other Asian  Central American  Latino - Caribbean  Latino - South American  Other Latino	o during the enter#s below	Female Male Genderqueer/Gender Non-Binary Trans Female Not Listed Declined / Not Stated Total (must match Total number in E56)  reporting period:  Black - African Black - African American Black - Caribbean, Central American, South American or Mexican Other Black North African West Asian Other Black Other Middle Eastern or North African Pacific Islander - Native Hawaiian Pacific Islander - Native Hawaiian Pacific Islander - Samoan Other Pacific Islander White - European Other Pacific Islander White - European Other White Not Reported Total (must match Total number in E83)
39 40 41 41 41 42 43 44 45 46 47 48 49 50 51 52 53 55 55 56 57	er of househo (If more that You	Substantial Rehabilitation Unapproved Subtenant Total number of unlawful detainer actions filed  Olds Evicted from the project during the reporting period for the each of the following reasons: In one reason applies to a household, report only the primary reason.)  MUST answer every question (i.e., enter zero if applicable).  Breach of Lease Agreement Capital Improvement Condo Conversion Denial of Access to Unit Development Agreement Eliis Act Withdrawal Failure to Sign Lease Renewal Good Samaritan Tenancy Ends Habitual Late Payment of Rent Nuisance Other Owner Move in Roommate Living in Same Unit Substantial Rehabilitation	0 Ethnicity: enter#s below  Sexual Ori	entation data for households for which Unlawful were filled during the report period:  Bisexual Gay/Lesbian/Same-Gender Loving Questioning/Unsure Straigh/Heterosexual Not Listed Declined / Not Stated Total (must match Total number in E56) and Race data for households that were Evicted  Indigenous - American Indian/Native American Indigenous from Mexico, the Caribbean, Central America or South America Other Indigenous Asian - Filipino Asian - Spanese Asian - Filipino Asian - Mongolian Asian - Contral American Cother Asian Latino - Gentral American Latino - Central American Latino - Central American Latino - South American Latino - Households that were Evicted reporting period:	o during the enter#s below	Female Male Genderqueer/Gender Non-Binary Trans Female Trans Male Not Listed Declined / Not Stated Total (must match Total number in E56)  reporting period:  Black - African Black - African American Black - African American Black - Cardbean, Central American, South American or Mexican Other Black North African West Asian Other Middle Eastern or North African Pacific Islander - Chamorro Pacific Islander - Native Hawaiian Pacific Islander - Samoan Other Pacific Islander White - European Other White Not Reported Total (must match Total number in E83)  ta for households that were Evicted during the reporting period: Female
39 40 41 41 41 42 43 44 45 46 47 48 49 50 51 52 53 55 55 56 57	er of househo (If more that You	Substantial Rehabilitation Unapproved Subtenant Total number of unlawful detainer actions filed  Olds Evicted from the project during the reporting period for the each of the following reasons: In one reason applies to a household, report only the primary reason.)  MUST answer every question (i.e., enter zero if applicable).  Breach of Lease Agreement Capital Improvement Condo Conversion Demolition Demolition Demolition Demolition Ellis Act Withdrawall Failure to Sign Lease Renewal Good Samartan Tenancy Ends Habitual Late Payment of Rent Illegal Use of Unit Lead Remediation Non-payment of Rent Nuisance Other Owner Move In Roommate Living in Same Unit Substantial Rehabilitation Unapproved Subtenant	0 Ethnicity: enter#s below  Sexual Ori	entation data for households for which Unlawful were filled during the report period:  Bisexual Gay/Lesbian/Same-Gender Loving Questioning/Unsure Straigh/Heterosexual Not Listed Declined / Not Stated Total (must match Total number in E56) and Race data for households that were Evicted  Indigenous - American Indian/Native American Indigenous from Mexico, the Caribbean, Central America or South America Other Indigenous Asian - Filipino Asian - Spanese Asian - Filipino Asian - Mongolian Asian - Contral American Cother Asian Latino - Gentral American Latino - Central American Latino - Central American Latino - South American Latino - Households that were Evicted reporting period:	o during the enter#s below	Female Male Genderqueer/Gender Non-Binary Trans Female Trans Male Not Listed Declined / Not Stated Total (must match Total number in E56)  reporting period:  Black - African Black - African American Black - African American Black - Cardbean, Central American, South American or Mexican Other Black North African West Asian Other Middle Eastern or North African Pacific Islander - Chamorro Pacific Islander - Native Hawaiian Pacific Islander - Samoan Other Pacific Islander White - European Other White Not Reported Total (must match Total number in E83)  ta for households that were Evicted during the reporting period: Female
39 40 41 41 42 43 44 45 51 52 53 54 55 55 56 57 58	er of househo	Substantial Rehabilitation Unapproved Subtenant Total number of unlawful detainer actions filed  Olds Evicted from the project during the reporting period for the each of the following reasons: In one reason applies to a household, report only the primary reason.)  MUST answer every question (i.e., enter zero if applicable).  Breach of Lease Agreement Capital Improvement Condo Conversion Demolition Demolition Demolition Demolition Development Agreement Eilis Act Withdrawal Failure to Sign Lease Renewal Good Samartan Tenancy Ends Habitual Late Payment of Rent Illegal Use of Unit Lead Remediation Non-payment of Rent Nuisance Other Owner Move In Roommate Living in Same Unit Substantial Rehabilitation Unapproved Subtenant Total number of households evicted (flows to question #35 on Worksheet	0 Ethnicity: enter#s below  Sexual Ori	entation data for households for which Unlawful were filled during the report period:  Bisexual  Gay/Lesbian/Same-Gender Loving  Guestioning/Unsure  Straight/Heterosexual  Not Listed  Declined / Not Stated  Total (must match Total number in E56)  and Race data for households that were Evicted  Indigenous - American Indian/Native American Indigenous from Mexico, the Caribbean, Central America or South America  Other Indigenous  Asian - Chinese  Asian - Figino  Asian - Japanese  Asian - Kongolian  Asian - South Asian  Asian - South Asian  Asian - Southeath Asian  Chinesa  Asian - Southeath Asian  Chinesa  Asian - Central Asian  Latino - Caribbean  Latino - Caribbean  Latino - South American  Other Latino  Other Latino  entation data for households that were Evicted reporting period:  Bisexual  Guestioning/Unsure	o during the enter#s below	Female Male Genderqueer/Gender Non-Binary Trans Female Trans Male Not Listed Doclined / Not Stated Total (must match Total number in E56)  reporting period:  Black - African Black - African American Black - Caribbean, Central American, South American or Mexican Other Black North African West Asian Other Middle Eastern or North African Pacific Islander - Native Hawaiian Pacific Islander - Native Hawaiian Pacific Islander - Native Hawaiian Pacific Islander Total number in E83) ta for households that were Evicted during the reporting period:  Female Male Genderqueer/Gender Non-Binary Trans Female
39 40 41 41 42 43 44 45 51 52 53 54 55 55 56 57 58	er of househo	Substantial Rehabilitation Unapproved Subtenant Total number of unlawful detainer actions filed  Olds Evicted from the project during the reporting period for the each of the following reasons: In one reason applies to a household, report only the primary reason.)  MUST answer every question (i.e., enter zero if applicable).  Breach of Lease Agreement Capital Improvement Condo Conversion Demolition Demolition Demolition Demolition Development Agreement Eilis Act Withdrawal Failure to Sign Lease Renewal Good Samartan Tenancy Ends Habitual Late Payment of Rent Illegal Use of Unit Lead Remediation Non-payment of Rent Nuisance Other Owner Move In Roommate Living in Same Unit Substantial Rehabilitation Unapproved Subtenant Total number of households evicted (flows to question #35 on Worksheet	0 Ethnicity: enter#s below  Sexual Ori	entation data for households for which Unlawful were filled during the report period:  Bisexual  Gay/Lesbian/Same-Gender Loving  Questioning/Unsure  Straigh/Heterosewal  Not Listed  Declined / Not Stated  Total (must match Total number in E56)  and Race data for households that were Evicted  Indigenous - American Indian/Native American Indigenous from Mexico, the Caribbean, Central America or South America  Other Indigenous  Asian - Filipino  Asian - Filipino  Asian - Korean  Asian - Morgolian  Asian - South Asian  Asian - South Asian  Chentral Asian  Chentral Asian  Charles Asian  Chentral Asian  Charles Asian  Chentral Asian  Other Asian  Latino - Central American  Latino - Central American  Latino - South American  Cother Latino  Other Latino  Other Latino  Other Latino  Central Asian  Cother Latino dentation data for households that were Evicted  reporting period:  Bisexual  Gay/Lesbian/Same-Gender Loving  Questioning/Unsure	o during the enter#s below	Fernale Male Gendergueer/Gender Non-Binary Trans Fernale Trans Male Not Listed Declined / Not Stated Total (must match Total number in E56)  reporting period:  Black - African Black - Caribbean, Central American, South American or Mexican Other Black North African West Asian Other Black North African West Asian Other Black North African Pacific Islander - Native Hawaiian Pacific Islander - Native Hawaiian Pacific Islander - Samoan Other Pacific Islander White - European Other Pacific Islander Total (must match Total number in E83)  ta for households that were Evicted during the reporting period:  Fernale Male Genderqueer/Gender Non-Binary Trans Fernale Trans Male
39 40 41 41 42 43 44 45 51 52 53 54 55 55 56 57 58	er of househo	Substantial Rehabilitation Unapproved Subtenant Total number of unlawful detainer actions filed  Olds Evicted from the project during the reporting period for the each of the following reasons: In one reason applies to a household, report only the primary reason.)  MUST answer every question (i.e., enter zero if applicable).  Breach of Lease Agreement Capital Improvement Condo Conversion Demolition Demolition Demolition Demolition Development Agreement Eilis Act Withdrawal Failure to Sign Lease Renewal Good Samartan Tenancy Ends Habitual Late Payment of Rent Illegal Use of Unit Lead Remediation Non-payment of Rent Nuisance Other Owner Move In Roommate Living in Same Unit Substantial Rehabilitation Unapproved Subtenant Total number of households evicted (flows to question #35 on Worksheet	0 Ethnicity: enter#s below  Sexual Ori	entation data for households for which Unlawful were filled during the report period:  Bisexual  Gay/Lesbian/Same-Gender Loving  Questioning/Unsure  Straight/Heterosexual  Not Listed  Declined / Not Stated  Total (must match Total number in E56)  and Race data for households that were Evicted  Indigenous - American Indian/Native American Indigenous from Mexico, the Caribbean, Central America or South America  Other Indigenous  Asian - Chriese  Asian - Figino  Asian - Sipino  Asian - Sipino  Asian - Sipino  Asian - South Asian  Latino - Caribbean  Latino - Caribbean  Latino - Caribbean  Latino - Caribbean  Latino - Mexican  Latino - Mexican  Latino - South American  Other Latino  Other Latino  Bouth Asian  Caribbean  Latino - Caribbean  Latino - Caribbean  Latino - South American  Other Latino  Other Latino  Bouth American  Other Latino  Other Latino  Bouth American  Caribbean  Latino - Caribbean  Latino - Garban - Mexican  Latino - Caribbean  Latino - South American  Other Latino  Bisexual  Gay/Lesbian/Same-Gender Loving  Questioning/Unsure  Straight/Heterosexual  Not Listed	o during the enter#s below	Female Male Genderqueer/Gender Non-Binary Trans Female Not Listed Doclined / Not Stated Total (must match Total number in E56)  reporting period:  Black - African Black - African American Black - Caribbean, Central American, South American or Mexican Other Black North African West Asian Other Middle Eastern or North African Pacific Islander - Native Hawaiian Pacific Islander - Native Hawaiian Pacific Islander - Native Hawaiian Pacific Islander Total number in E83)  ta for households that were Evicted during the reporting period:  Female Male  Genderqueer/Gender Non-Binary Trans Female Trans Male Not Listed
39 40 41 41 42 43 44 45 51 52 53 54 55 55 56 57 58	er of househo	Substantial Rehabilitation Unapproved Subtenant Total number of unlawful detainer actions filed  Olds Evicted from the project during the reporting period for the each of the following reasons: In one reason applies to a household, report only the primary reason.)  MUST answer every question (i.e., enter zero if applicable).  Breach of Lease Agreement Capital Improvement Condo Conversion Demolition Demolition Demolition Demolition Development Agreement Eilis Act Withdrawal Failure to Sign Lease Renewal Good Samartan Tenancy Ends Habitual Late Payment of Rent Illegal Use of Unit Lead Remediation Non-payment of Rent Nuisance Other Owner Move In Roommate Living in Same Unit Substantial Rehabilitation Unapproved Subtenant Total number of households evicted (flows to question #35 on Worksheet	0 Ethnicity: enter#s below  Sexual Ori	entation data for households for which Unlawful were filled during the report period:  Bisexual  Gay/Lesbian/Same-Gender Loving  Questioning/Unsure  Straigh/Heterosewal  Not Listed  Declined / Not Stated  Total (must match Total number in E56)  and Race data for households that were Evicted  Indigenous - American Indian/Native American Indigenous from Mexico, the Caribbean, Central America or South America  Other Indigenous  Asian - Filipino  Asian - Filipino  Asian - Korean  Asian - Morgolian  Asian - South Asian  Asian - South Asian  Chentral Asian  Chentral Asian  Charles Asian  Chentral Asian  Charles Asian  Chentral Asian  Other Asian  Latino - Central American  Latino - Central American  Latino - South American  Cother Latino  Other Latino  Other Latino  Other Latino  Central Asian  Cother Latino dentation data for households that were Evicted  reporting period:  Bisexual  Gay/Lesbian/Same-Gender Loving  Questioning/Unsure	o during the enter#s below	Fernale Male Gendergueer/Gender Non-Binary Trans Fernale Trans Male Not Listed Declined / Not Stated Total (must match Total number in E56)  reporting period:  Black - African Black - Caribbean, Central American, South American or Mexican Other Black North African West Asian Other Black North African West Asian Other Black North African Pacific Islander - Native Hawaiian Pacific Islander - Native Hawaiian Pacific Islander - Samoan Other Pacific Islander White - European Other Pacific Islander Total (must match Total number in E83)  ta for households that were Evicted during the reporting period:  Fernale Male Genderqueer/Gender Non-Binary Trans Fernale Trans Male

	B Annual Monitoring Report - Fiscal Activity - Reporting Year 2020	D - Mayor's Office	of Housing & Co	H Develop	J ment
15	INCOME & EXPENSES	- mayor s Office	or mousing & Co	Ommunity Develop	ent
		2			
17 18	12 Month Report Period  Number of Units>	Start Date:	1/0/1900	End Date:	1/0/1900
19	, came of	Account			
20	Description of Income Accounts	Number	Residential	Non-Residential	Total
	25501, patent of most income 7,500 and			110111100100111101	
21 22	Rental Income				
23	Housing Units - Gross Potential Tenant Rents	5120			
24	Rental Assistance Payments (identify ALL sources in row below if applicable, including LOSP funding)	5121			
-					
25	Source/s>				
26	Commercial Unit Rents	5140			
27	sub-total Gross Rental Income:		\$0.00	\$0.00	\$0.
28	Vacancy Loss - enter amounts as negative numbers!			Must click &	vacancy ra
				explain if	
29	Housing Units	5220		Residential Vac Rate is > 15%	
∠3	Tiodoling Office	JZZU		10/0	
30	Commercial	5240	*		0.00
31 32	sub-total Vacancies:		\$0.00	\$0.00	\$0.0
	NET BENTAL MICCOLD		60.00	60.00	***
33 34	NET RENTAL INCOME:		\$0.00	\$0.00	\$0.0
35	Other Income	£:			
36	Garage and Parking Spaces	5170			
37	Miscellaneous Rent Income Supportive Services Income - Do not enter supportive services income if it is tracked in a	5190			
	separate budget and not appropriate per MOHCD loan terms to be included in Residual				
38 39	Receipts calculation.  Supportive Services Income Source/s- identify program source(s) if applicable>	5300			
40	Interest Income - Project Operations (From Operating Account Only)	5400			
41	Laundry and Vending	5910			
42	Tenant Charges	5920			
	•	5990			
43 44	Other Revenue sub-total Other Income Received:	5990	\$0.00	\$0.00	\$0.0
45				Ī	
46 47	TOTAL INCOME RECEIVED:		\$0.00	\$0.00	\$0.0
48	INCOME & EXPENSES				
49 50	Description of Expense Accounts	Account Number	Residential	Non-Residential	Total
	Management				
52	Management Fee	6320			
53	"Above the Line" Asset Management Fee (amount allowable may be limited, see Asset Mgt. Fee Policy)				
54	sub-total Management Expense:		\$0.00	\$0.00	\$0.
55	Salaries/Benefits				
	Office Salaries	6310			
	Manager's Salary	6330			
58	Employee Benefits: Health Insurance & Disability Insurance	6723			
59	Employee Benefits: Retirement & Other Salary/Benefit Expenses				
60	Administrative Rent Free Unit	6331			
61 62	sub-total Salary/Benefit Expense: Administration		\$0.00	\$0.00	\$0.
63	Advertising and Marketing	6210			
64	Office Expenses	6311			
65	Office Rent	6312			
	Legal Expense - Property	6340			
	Audit Expense	6350 6351			
67	DRINKEED BURGER DER DER DER DER DER DER DER DER DER D				
67 68	Bookkeeping/Accounting Services Bad Debts	6370			
67 68 69		6370			
67 68 69 70 71	Bad Debts  Miscellaneous Administrative Expenses (must click & explain if >\$10k)  sub-total Administrative Expense:		\$0.00	\$0.00	\$0.
69 70 71 72	Bad Debts  Miscellaneous Administrative Expenses (must click & explain if >\$10k)  sub-total Administrative Expense:  Utilities	6390	\$0.00	\$0.00	\$0.
67 68 69 70 71	Bad Debts  Miscellaneous Administrative Expenses (must click & explain if >\$10k)  sub-total Administrative Expense:		\$0.00	\$0.00	\$0.

Н	В	D	F	Н	J
15	Annual Monitoring Report - Fiscal Activity - Reporting Year 2020		of Housing & C	ommunity Develop	oment
76 77	Sewer sub-total Utilities Expense:	6453	\$0.00	\$0.00	\$0.00
	Taxes and Licenses				
	Real Estate Taxes	6710			
80	Payroll taxes  Miscellaneous Taxes, Licenses, and Permits	6711 6719			
82	sub-total Taxes and License Expense:	6719	\$0.00	\$0.00	\$0.0
83 84	Insurance Property and Liability Insurance	6720			
85	Fidelity Bond Insurance	6721			
	Workers' Compensation	6722			
87 88	Directors & Officers Liabilities Insurance  sub-total Insurance Expense:	6724	\$0.00	\$0.00	\$0.00
89	Maintenance and Repairs				
90	IMPORTANT NOTE RE: TREATMENT OF CAPITAL AND NON-CAPITAL MAINTENANCE REPAIR exclude those from this section. If you do include those expenses here, be sure to record the am				E: If possible,
91	Payroll	6510			
92	Supplies	6515			
93	Contracts	6520			
94	Garbage and Trash Removal	6525			
95	Security Payroll/Contract	6530			
	HVAC Repairs and Maintenance	6546			
97	Vehicle and Maintenance Equipment Operation and Repairs  Miscellaneous Operating and Maintenance Expenses (must click & explain if >\$10k)	6570			
98 99	sub-total Maintenance Repair Expense:	6590	\$0.00	\$0.00	\$0.00
	Supportive Services: do not enter supportive services expenses if tracked in separate budget and not eligible to be counted against project income for residual receipts				
100 101	calculation.  SUB-TOTAL OPERATING EXPENSES:	6930	\$0.00	\$0.00	\$0.00
102	Capital Maintenance Repairs/Improvements eligible for payment by Replacement Reserve. If capital costs were entered in amounts for Maintenance & Repairs section above and are eligible for payment by the Replacement Reserve, please enter details in Replacement Reserve-Eligible Expenditures below, beginning from row 207. Amounts provided in F210:215 will be linked to cell F102 and netted out from operating expenses.		\$0.00		
103	Non-Capital Maintenance Repair Expenses eligible for payment by Replacement Reserve. Only enter amounts here if they were included in amounts entered for Maintenance & Repairs section above and will be reimbursed by Replacement Reserve. Amount will be netted out from operating expenses. Enter as positive number.				
104	TOTAL OPERATING EXPENSES:		\$0.00	\$0.00	\$0.00
	Ground Lease Base Rent/Bond Fees/Reserves Ground Lease - Base Rent (provide Lessor name to the right)	Name of Lessor/ Bond Monitoring Agency/ Reserve Account			\$0.00
108	Bond Monitoring Fee				\$0.00
109	Replacement Reserve Required Annual Deposit (Source is Operating Account.) Enter as positive number.	1320			\$0.00
110	Operating Reserve Deposits (Source is Operating Account.) Enter as positive number.	1365			\$0.00
111	Operating Reserve Account Withdrawals (For deposits to Operating Account.) Enter as positive number.				\$0.00
112	Other Required Reserve Account Deposits (Source is Operating Account. Enter as positive number. Identify reserve account in next col) (1330)				\$0.00
112	Other Required Reserve Account Withdrawals (For deposit to Operating account. Enter as positive number. Identify account in next col>				\$0.00
114	Sub-total Ground Lease Base Rent/Bond Fees/Reserves		\$0.00	\$0.00	\$0.00
115	TOTAL OPENIUS TOTAL AND TO	<u> </u>			*-
116 117	TOTAL OPERATING EXPENSES (w/ Reserves/GL Base Rent/ Bond Fees)	Acct Num	\$0.00 Residential	\$0.00 Non-Residential	\$0.00 Total
	1. TOTAL INCOME RECEIVED: 2. TOTAL OPERATING EXPENSES:		\$0.00 \$0.00	\$0.00 \$0.00	\$0.00 \$0.00
	3. NET OPERATING INCOME:		\$0.00	\$0.00	\$0.00
121		Name of Lender /			
122	4. Debt Service (Principal and Interest)	Describe Other Amt Paid	Residential	Non-Residential	Total
123	Lender1 - Principal Paid (provide lender name to the right)				
124 125	Interest Paid Other Amount (describe to the right)				
126	Lender2 - Principal Paid (provide lender name to the right)				
127	Interest Paid				
128	Other Amount (describe to the right)				
129	Lender3 - Principal Paid (provide lender name to the right)				

15	B Annual Monitoring Report - Fiscal Activity - Reporting Year 2020	D - Mayor's Office	F of Housing & C	H Community Develo	oment
	Literat Bell				
130	Interest Paid				
131	Other Amount (describe to the right)				
132	• • • • • • • • • • • • • • • • • • • •				
133	Interest Paid				
134	Other Amount (describe to the right)				
135	Total Debt Service Payments		\$0.00	\$0.00	\$0.00
136					
137	Surplus Cash, Detail (NOI minus Debt Service and Reserve Activity)		\$0.00	\$0.00	\$0.00
138	If amount for Surplus Cash above is negative: - you must provide a detailed explanation to question #8 on the Narrative worksheet - you must NOT supply data for any of the fields for Uses of Surplus Cash below		Go to v	vs4 Narrative questi	on #8
139 140	Surplus Cash, Total				\$0.00
141	Distribution of Surplus Cash/Residual Receipts - (Response Required.) In the sidistributions of Surplus Cash that accurately reflects the requirements under all MOH agreements that govern. Please include the calculation methodology, applicable anni rows 143-165, select the distribution priority for each of the uses of cash flow/suprlus MOHCD agreements or other funder agreements, enter N/A in the box below.	CD agreements as ual increases, etc. F	well as the requirer for proposed distrib	nents of other funders ution amounts entered	and any other d in column J,
142	USES OF SURPLUS CASH THAT ARE AUTHORIZED TO BE PAID PRIOR TO CALCULA PAYMENTS (IF APPLICABLE)	TION OF RESIDUAL	RECEIPTS	Distribution Priority (select below)	Leave cells below blank if Surplus Cash is <= \$0.
144	<ol><li>Operating Reserve Replenishments (Deposits made out of surplus cash to satisfy minimum balance requirements).</li></ol>				
	6. "Below-the-line" Asset Mgt fee (prior written authorization from City/SFRA may be				
145	required, see Asset Mgt. Fee Policy).				
1.16	7a. Partnership Management fee due from this reporting period. if any (tax credit projects only; not allowed if project is beyond 15-year compliance period).				
140	7b. Partnership Management fee accrued but unpaid from PRIOR reporting periods, if				
	any (tax credit projects only; per City policy, typically must be paid out of owner distribution,				
147	entries usually not allowed here).  8a. Investor Services Fee (aka LP Asset Management Fee) due from this reporting				
	period. if any (tax credit projects only; per City policy, not allowed if project is beyond 15-				
148	year compliance period).				
149	8b. Investor Services Fee (aka LP Asset Management Fee) accrued but unpaid from PRIOR reporting periods, if any (tax credit projects only; per City policy, typically must be paid out of owner distribution, entries usually not allowed here)).				
150	9. Deferred Developer fee, if any				
130					
151	10. Other payments: use question #1 on the Narrative (worksheet #4) to provide details about any fees or other payments, including ground lease residual rent payments for a non-MOHCD/OCII ground lease. Failure to provide details will result in disallowance of this expense. You may only include payments that were approved by MOHCD at time of funding that are also explicitly authorized by a Partnership Agreement or similar project document.	Go to ws4 Narrative question #1			
152	11ai. Debt Pmt to other lender1: Principal Paid (note lender name to right)				
153 154	11aii. Debt Pmt to other lender1: Interest Paid 11bi. Debt Pmt to other lender2: Principal Paid (note lender name to right)				
155	11bii. Debt Pmt to other lender2: Interest Paid				
156	Total Payments preceding Residual Receipts Calculation:				\$0.00
157	<u> </u>				
450	12 DECIDIAL DECEIDTS				***
158	12. RESIDUAL RECEIPTS				\$0.00 Leave cells below
159				Distribution Priority (select below)	blank if Surplus Cash is <= \$0.
160	12a. MOHCD Residual Receipts Due for Loan Repayment				
161	12b. MOHCD Residual Receipts Due for Ground Lease Residual Rent Payment				
101	2 - 1 - 1 - 1 - 1 - 1 - 1 - 1 - 1 - 1 -				
162	12c. Subtotal Residual Receipts Payments to MOHCD				\$0.00
163	12d. Residual Receipts Debt Pmt to other lender3 (note lender name to right)				

	В	D	F	Н	J
15	Annual Monitoring Report - Fiscal Activity - Reporting Year 2020	O - Mayor's Office	e of Housing & (	Community Develor	oment
164	12e. Residual Receipts Debt Pmt to other lender4 (note lender name to right)				
165					
166 167	Total Residual Recipts Payments:				\$0.00
	DO NOT SUBMIT YOUR PROPOSED RESIDUAL RECEIPT PAYMENT TO M PAYMENT AND GENERATE AN INVOICE IF THE CALCULATION CAN BE VERIF	FIED AS APPROPI			
168 169	MOHCD WILL CON Remaining Balance	TACT 100.			\$0.00
170					, , , , , ,
171	Proposed Owner Distributions (provide description in column D and enter amount in column J. If an amount is entered, a description is required.)				
.,.	oolann o. n an amount o ontolog a doostplan to requiredly				
172 173	Proposed Other Distributions/Uses (provide description in column D and enter amount in column J. If an amount is entered, a description is required. If you had a Calendar Year LOSP surplus, please acknowledge that and note exact amount.)				
174	Final Balance: should be ZERO except when Surplus Cash (cell J140) is negative				\$0.00
175	DECEDIE ACCOUNT DETAIL C				
176	RESERVE ACCOUNT DETAILS				
178	OPERATING RESERVE (Do not leave blanks for any questions asking for a number, enter a	zero instead.)			
179	Minimum Required Balance:				
180	Beginning Balance:				
	<b>Actual Annual Deposit from Operating Budget in Current Reporting Period</b> (not editable, data entered in cash flow above, account number 1365):				
181	Additional Deposit (use ONLY to record deposits form the Op Budget attributable to	\$0.00			
182	a prior reporting period, or deposits made from an external source)				
183	Interest Earned: Annual Withdrawal Amount (enter as negative number):				
184	Amuai withurawai Amount (enter as negative number).				
185	Ending Balance (don't edit cell calculated):	\$0.00			
186	Required Annual Deposit:				
187	If the calculated percentage shown to the right (Op Reserve Account Ending Balance divided by Total Op Expenses) is less than 23.5%, you must describe how the project	\$0.00			
	will remedy the shortfall in the adjacent cell.  If the calculated percentage shown to the right is greater than 26.5%, you must explain why the Op Reserve balance exceeds MOHCD's requirement in the adjacent				
188		0.000%			
189	REPLACEMENT RESERVE (Do not leave blanks for any questions asking for a number, en	ter zero instead )	·		
191	Minimum Required Balance:	lici zero instead.)			
192	Beginning Balance:				
193	Actual Annual Deposit:				
194	Interest Earned:				
195	Annual Withdrawal Amount (enter as negative number):				
196	Ending Balance (don't edit cell calculated):	\$0.00			
197	Required Annual Deposit (do not edit - taken from page 1 account number 1320):	\$0.00			
157	Describe how the amount of annual deposit and the minimum required balance is determined.	ψυ.συ			
198					
199 200	CHANGES TO REAL ESTATE ASSETS				
201	Enter Beginning and Ending Balances in each of the categories listed below. Changes in assauto calculate.	set categories will	Balance, 1/00/1900	Changes	Balance, 1/00/1900
201	Building & Improvements		1700/1300	Changes	1700/1300
202	Offsite Improvements			\$0.00	
203	Cita Improvementa			\$0.00	
204	Site Improvements			\$0.00	
	Land Improvements				
205	Furniture, Fixtures & Equipment			\$0.00	
206				\$0.00	
207	Other			\$0.00	
208	Replacement Reserve-Eligible Expenditures: Provide details below about the Capi	tal and non-Capital	Expenditures that a		rve-eligible.
_00					

$\overline{}$	В	D	F	Н	.1
15	Annual Monitoring Report - Fiscal Activity - Reporting Year 2020		e of Housing & C		oment
209	Capital Repairs and Improvements: Enter capital repairs and improvement costs associat positive change, an entry is required in each corresponding cateogry in rows 212-217. If the replacement reserve during the reporting year, show the repair cost under "Replacement Re by the replacement reserve during the reporting year, show the repair cost under "Operating improvements made.	operating account is userve". If the operating	used initially to fund the desired to find the desired the	ne repair, and is later re und the repair and was	imbursed by the not reimbursed
210			irs and Improveme	nts Funded By:	
211	Capital Repairs and Improvements - Categories	Replacement Reserve	Operating Account	Other Source	Total Amount
212	Building & Improvements				\$0.00
213	Offsite Improvements				\$0.00
214	Site Improvements				\$0.00
215	Land Improvements				\$0.00
216	Furniture, Fixtures & Equipment				\$0.00
_	Other	***	***	***	\$0.00
218	Total  Description of Capital Repairs and Improvements	\$0.00	\$0.00	\$0.00	\$0.00
220	Non-Capital Replacement Reserve Eligible Expenditures (i.e., labor costs): Enter the ar section below to supply explanations.	nounts used to fund i	non-capital replacem	ent reserve eligiblie exp	penditures. Use
222	Source				Amount
223	Paid out of Operating Budget, to be reimbursed by RR (shows the amount entered in row 10 Paid Directly from Replacement Reserve	3 above)			\$0.00
224	Other Source				
225					
	Explanation of Non-Capital Replacement Reserve Eligible Expenditures			Total	\$0.00
227	TOTAL REPLACEMENT RESERVE ELIGIBLE EXPENDITURES: the Replacement Reserve Withdrawal for the reporting period should not exceed the Total RR-eligible Expenditures. You must			T	
228	provide more details above or an explanation below if the RR withdrawal amount exceeds the Total RR-Eligible Expenditures.	RR Withdrawal Amount>	\$0.00	Total RR-Eligible Expenditures>	\$0.00
229	Notes About RR Withdrawal Amount in excess of Total RR-eligible Expenditures:				
230					
232	FEDERAL PROGRAM INCOME REPORT				
233			ogram income duri	ng the reporting perio	d was zero. For
234	more information, use the following link or copy this web address for manual navigati	on:			
235	l				
237					
238	CDBG PROGRAM INCOME Proposed amounts to be used to fund eligible CDBG activities as described in the				
239	Federal CDBG Program Regulations at 24 CFR 570.201-206 and consistent with the				
		AMOUNT	DESCRIPTION		
240	Federal CDBG Program Regulations at 24 CFR 570.201-206 and consistent with the City's 2020-2024 Consolidated Plan, 2020-2021 Action Plans as follows:  Amount to be used for CDBG eligible activity#1 (provide amount in cell to the right, and activity description and regulation citation in column furthest to the right):	AMOUNT	DESCRIPTION		
240	Federal CDBG Program Regulations at 24 CFR 570.201-206 and consistent with the City's 2020-2024 Consolidated Plan, 2020-2021 Action Plans as follows:  Amount to be used for CDBG eligible activity#1 (provide amount in cell to the right, and activity description and regulation citation in column furthest to the right):  Amount to be used for CDBG eligible activity#2 (provide amount in cell to the right,	AMOUNT	DESCRIPTION		
	Federal CDBG Program Regulations at 24 CFR 570.201-206 and consistent with the City's 2020-2024 Consolidated Plan, 2020-2021 Action Plans as follows:  Amount to be used for CDBG eligible activity#1 (provide amount in cell to the right, and activity description and regulation citation in column furthest to the right):  Amount to be used for CDBG eligible activity#2 (provide amount in cell to the right, and activity description and regulation citation in column furthest to the right):  Amount to be used for CDBG eligible activity#3 (provide amount in cell to the right, and activity description and regulation citation in column furthest to the right):	AMOUNT	DESCRIPTION		
241	Federal CDBG Program Regulations at 24 CFR 570.201-206 and consistent with the City's 2020-2024 Consolidated Plan, 2020-2021 Action Plans as follows:  Amount to be used for CDBG eligible activity#1 (provide amount in cell to the right, and activity description and regulation citation in column furthest to the right):  Amount to be used for CDBG eligible activity#2 (provide amount in cell to the right, and activity description and regulation citation in column furthest to the right):  Amount to be used for CDBG eligible activity#3 (provide amount in cell to the right, and activity description and regulation citation in column furthest to the right):  Amount to be deposited for use on future eligible CDBG activities that will be undertaken by June 30, 2019 (provide amount in cell to the right, and activity description and regulation citation in column furthest to the right):	AMOUNT	DESCRIPTION		
241	Federal CDBG Program Regulations at 24 CFR 570.201-206 and consistent with the City's 2020-2024 Consolidated Plan, 2020-2021 Action Plans as follows:  Amount to be used for CDBG eligible activity#1 (provide amount in cell to the right, and activity description and regulation citation in column furthest to the right):  Amount to be used for CDBG eligible activity#2 (provide amount in cell to the right, and activity description and regulation citation in column furthest to the right):  Amount to be used for CDBG eligible activity#3 (provide amount in cell to the right, and activity description and regulation citation in column furthest to the right):  Amount to be deposited for use on future eligible CDBG activities that will be undertaken by June 30, 2019 (provide amount in cell to the right, and activity description and regulation citation in column furthest to the right):  Other (provide amount in cell to the right, plus activity description and regulation	AMOUNT	DESCRIPTION		
241 242 243	Federal CDBG Program Regulations at 24 CFR 570.201-206 and consistent with the City's 2020-2024 Consolidated Plan, 2020-2021 Action Plans as follows:  Amount to be used for CDBG eligible activity#1 (provide amount in cell to the right, and activity description and regulation citation in column furthest to the right):  Amount to be used for CDBG eligible activity#2 (provide amount in cell to the right, and activity description and regulation citation in column furthest to the right):  Amount to be used for CDBG eligible activity#3 (provide amount in cell to the right, and activity description and regulation citation in column furthest to the right):  Amount to be deposited for use on future eligible CDBG activities that will be undertaken by June 30, 2019 (provide amount in cell to the right, and activity description and regulation citation in column furthest to the right):  Other (provide amount in cell to the right, plus activity description and regulation citation in column furthest to the right):  Total CDBG Program Income Calculation(see instructions for guidance on how to				

				An	nual Mor	nitoring R	eport - Occ	upancy &	Rent In	fo - Rep	orting Yea	ar 2020 - Mayor's Offic	ce of Ho	ousing & Community De	evelopme	ent						
Projec	t Address:	Provide the data requested for the tenant population that was residing in the project at the end of the Reporting Period.  NEW: for each VACANT unit, in column D, enter the unit number, follow by "- Vac". For example, if Unit 201 was vacant, in column D, enter "201 - Vac."  Identify manager's unit with the unit number, follow by "- Mgr". For example, if the manager occupies Unit 501, in column D, enter "501 - Mgr."  For vacant units and manager's units, provide data in columns D, E, F, Q and R only.  For occupied units, provide data in columns D-L, Q-R, T-V. Data may also be required in Cols O, S, X & Y, enter data if any of the cells in those columns are unshaded in the row.  For tenants who moved in during the reporting period, the data entered in columns G, H & I (at initial occupancy) is likely to be the same as the data entered in columns J, K & L (within reporting period), respectively.							reporting period that was entered on worksheet 1A. 1/0/1900 # Unit								0					
	For tenants who have transferred units within the project, report the initial occupancy data (occupancy date, income, household size) for the first unit that the tenant occup the project, i.e. when they first moved in to the building.  Before using the "paste" function to enter data for Unit Type, Is the Unit Accessibe and Rental Assistance Type, please check the drop-down-menus to ensure that the dapasting conforms with the choices of the drop-down menu. This will help prevent you from submitting forms with invalid data. Any forms with invalid data will be returned instructions to fix and resubmit.								he data you are													
С	D	E F	G	Н	1	J	К	L	М	N	0	P	Q	R	s	Т	U	V	w	х	Y	Z
Row Nu	m Unit No.	Unit Type (Bed / SRC / Studio / 19R / 25R / 3RR	Date of INITIAL OCCUPANCY (m/d/yyyy)	Household Annual Income AT INITIAL OCCUPANCY	Household Size AT INITIAL OCCUPANCY (number)	Date Of Most Recent Income Recertification DURING OR PRIOR TO REPORTING PERIOD (m/d/yyyy)	Household Annual Income as of Most Recent Recertification DURING OR PRIOR TO REPORTING PERIOD	Household Size (number) as of Most Recent Recertification DURING OR PRIOR TO REPORTING PERIOD		Max Occupancy for Unit Type (per data entered on worksheet 1A)	Is the Household Overhoused or Overcrowded?	Overhoused / Overcrowded – Narrative. (Explanation required for each row when incidator is displayed in Column Na Nation (CO cost shows no highlighting. Describe any extensional regionized size of the Columbia continuation of the Columbia columbia (Columbia Columbia Columb	Is this Unit a y HOPWA set- aside unit? (yes/no)	Rental Assistance Type (select "none" if none) Use drop-down menu choices ONLYI	Amount of Rental Assistance	Rent Allowed for Paid	Int Tenant Rent for (E Unit	tility Allowance	HH Rent Burden (tenant paid rent plus utility allowance x 12 / hh income): typically between 30- 50%; should never exceed 100%.	Date Of Most Recent Rent Increase WITHIN THE REPORTING PERIOD (m/d/yyyy) (supply only if the Rental Assistance Type = "none")	Amount of Most Recent Rent Increase WITHIN THE REPORTING PERIOD (supply only if the Rental Assistance Type = "none")	%age of Rent Increase (calculated, do not enter; Utility Allowance is factored into this calculation)
2																						
3																						
5																						
7																						
8																						
10																						
11																						
13																						
15 16																						
17																						
18 19																						
20																						
22 23																						
24																						
25 26																						
27 28																						
29 30																						
31																						
32																						
34 35																						
36 37																						
38																						
39 40																						
41																						
43																						
44 45																						
46 47				<u> </u>																		
48																						
49 50																						
51																						

# Annual Monitoring Report - Demographic Information - Reporting Year 2020 - Mayor's Office of Housing & Community Development

Project Address:	1/0/1900	# Units:	0

- Provide the data requested below for the tenant population that was residing in the project at the end of the Reporting Period.
- Select one Gender and one Sexual Orientation category for the head of household.
- Indicate whether or not any one member of the household is 62 years of age or older.
- Enter the number of children under the age of 18 for whom the unit is their primary place of residence.
- · If one or more members of the household is/are disabled, indicate the nature of the primary disability of one of those members.
- If unknown, manager's or vacant unit, select "Question Not Asked".
- · See the Instructions worksheet for a link to additional info about the City ordinance that requires collection of this data beginning in 2017.

С	D	Е	F	G	Н	ı	J	К	L
Row Num	Unit No.	Unit Type (Bed / SRO / Studio / 1BR / 2BR / 3BR / 4BR / 5+BR)	WOOL I COOLIL	Date of INITIAL OCCUPANCY	Gender (select from drop down menu) for Occupancies AFTER 6/30/2017	Sexual Orientation (select from drop down menu) for Occupancies AFTER 6/30/2017	Elderly Household member? (yes/no)	Number of Children under Age 18 in HH	Disability (anyone in the Household, select one)
1									
2									
3									
4									
5									
6									
7									
8									
9									
10									
11									
12									
13									
14									
15									
16									
17									
18									

# Annual Monitoring Report - Summary of Reported Household Demographics - Reporting Year 2020 - Mayor's Office of Housing & Community Development

Project Address: Last Day of Reporting Period 1/0/1900 # Units: 0

#### Household Size

	# Reported Households	% of Total
One Person Household	0	
Two Person Household	0	
Three Person Household	0	
Four Person Household	0	
Five Person Household	0	
Six Person Household	0	
Seven or more Person Household	0	
TOTAL Households*	0	
TOTAL Residents	0	

<sup>\*</sup>Excludes 0 unit(s) reported as manager's or vacant unit(s).

Gender	# Reported Head of HH	% of Total
Female	0	7,5 01 1000
Male	0	
Genderqueer/Gender Non-binary	0	
Trans Female	0	
Trans Male	0	
Not listed	0	
Declined/Not Stated	0	
Question Not Asked	0	
Total Head of Households	0	

Sexual Orientation	# Reported Head of HH	% of Total
Bisexual	0	
Gay /Lesbian/Same-Gender Loving	0	
Questioning /Unsure	0	
Straight/Heterosexual	0	
Not listed	0	
Decline to Answer	0	
Not Stated	0	
Question Not Asked	0	
Total Head of Households	0	

## Other Household Demographics

	# Reported
Elderly Households	0
Households with Children Under 18	0
Number of Children Under 18	0
Households with Tenant with Physical Disability	0
Households with Tenant with Visual Disability	0
Households with Tenant with Hearing Disability	0
Households with Tenant with Mental/Devt Disability	0
Households with Tenant with Other Disability	0
Households with Tenant with More than One Disability	0
Households with Tenant with No Disability	0

#### **Target and Actual Population Served**

Та	rget Population	Ac	ctual Population
0	Families	0	Families
0	Persons with HIV/AIDS	0	Persons with HIV/AIDS
0	Housing for Homeless	0	Housing for Homeless
0	Mentally or Physically Disabled	0	Mentally or Physically Disabled
0	Senior Housing	0	Senior Housing
0	Substance Abuse	0	Substance Abuse
0	Domestic Violence Survivor	0	Domestic Violence Survivor
0	Veterans	0	Veterans
0	Formerly Incarcerated	0	Formerly Incarcerated
0	Transition-Aged Youth ("TAY")	0	Transition-Aged Youth ("TAY")

# Annual Monitoring Report - Narrative - Reporting Year 2020 - Mayor's Office of Housing & Community Development

**Project Street Address:** 

Reporting Period - Start Date: 1/0/1900 Reporting Period - End Date: 1/0/1900

MOHCD created the questions below to allow project owners to supply additional information about a small number of measurements that may indicate that a project is having difficulties. By providing this information, project owners will help provide context for the conclusions that can be made about the measurements. MOHCD will use the measurements and the information below to prioritize the projects that need closer scrutiny and support. Please supply as much information as is readily available.

Use this space to record notes about any peculiarities in the data entry process. For example, if you entered a formula instead of a single number for a field, make a note here re; for which question on

### 1. Explanations & Comments

which worksheet that was done, and describe the ford describe in detail any amounts entered for "Other pay	mula & underlying numbers. Also use this field to

#### 2. Code Violations

Provide the following for any violations or citations of Health or Building or Housing Codes that were issued during the reporting period, or were issued in a prior reporting period but remained open during any time of the current reporting period:

Violation or Citation #	Date Issued	Issued By	Description	Cleared? (y/n)

\*\* ONLY FOR ALL VIOLATIONS THAT WERE NOT RESOLVED by the end of the reporting period: You must also attach a SCANNED copy of each Violation/Citation to your AMR submittal. \*\*

Violation or Citation #	Date Cleared	Issued By	Description of Remedy

(add additional rows as needed)

\*\* ONLY FOR ALL VIOLATIONS THAT WERE NOT RESOLVED by the end of the reporting period: You must also attach a SCANNED copy of each Violation/Citation to your AMR submittal. \*\*

## 3. Major Repairs

Describe any major repair or replace next 2 years, and any related plans	ement needs that have been identified as being required within the to pay for whatever is needed.
4. Vacant Unit Rent-Up Time	

If the project had an average VACANT UNIT RENT-UP TIME greater than 30 days for question 36 on the worksheet "1A.Prop&Residents," you must supply the following:

- a. A description of the work done to analyze the cause/s of the high turnaround time, and what the identified causes are; and
- b. A description of the work done to identify means of reducing the turnaround time, and all viable remedies that have been identified; and
- c. A description of the plan to implement any remedies, including specific timelines for the implementation work.

5.	Affirmative Marketing  Did you conduct any marketing of the project during the reporting period? If yes, please describe the marketing that was conducted, including  a. when the marketing was conducted and how it was intended to reach populations least likely to apply for the project;  b. any advertising, direct mailings, emailings and web postings that were done; and  c. how many households were on the waiting list prior to the marketing and how many were on it after the marketing was completed.
6.	Vacancy Rate  If the project had a VACANCY RATE greater than 15%, as may be shown above from the Income Expense section of the worksheet "2.Fiscal," you must supply the following:  a. A description of the work done to analyze the cause/s of the vacancy rate, and what the identified causes are; and  b. A description of the work done to identify means of reducing the vacancy rate, and all viable remedies that have been identified; and  c. A description of the plan to implement any remedies, including specific timelines for the implementation work.

# 7. Miscellaneous Expenses: Administrative/Operating & Maintenance

If the project had miscellaneous administrative or miscellaneous operating & maintenance expenses greater than \$10,000 respectively, you must provide a detailed itemization of these individual expenses below. Total expenses must equal the total amount reported on the worksheet "2.Fiscal."

Misc. Admin Expenses					
Expense Description	Amount	HUD Acct #	Notes		
Expense Description		7.001.11			
Total:	0.00				
Diff. from Fiscal Activity WS:					
Misc. Operating & Maintenance Ex	penses				
3	,	HUD			
Expense Description	Amount	Acct #	Notes		
Total:	0.00				
Diff. from Fiscal Activity WS:	0.00				
Dill. Holli Fiscal Activity WS.					
8. Negative Cash Flow					
If the project had NEGATIVE CA- of worksheet "2.Fiscal," you must		hown above fror	m the Income Expense section		
<ul> <li>a. A description of the work identified causes are; an</li> </ul>	-	use/s of the sho	rtfall, and what the		
<ul> <li>b. A description of the work remedies that have been</li> </ul>	•	es for the shortfa	all, and all viable		
<ul> <li>c. A description of the plan the implementation work.</li> </ul>		dies, including sp	pecific timelines for		
d. If the project has a Project-Based Section 8 Housing Assistance Payments (HAP) contract, please also supply the date of the last increase to the HAP contract, the date when the project will submit the next HAP contract rent increase, and any related comments about whether the project has been diligent in seeking annual increases to the HAP contract.					

	<b>Annual Monitoring Report</b>	- Project Financing -	Reporting Year	2020 - Mayor's Office	of Housing	& Community	v Development
--	---------------------------------	-----------------------	----------------	-----------------------	------------	-------------	---------------

Provide information about all current financing of the project. Lenders should be listed in lien order, i.e., with the most-senior lender in the first lien position, the most-junior lender in last lien position.

Project Address:

## **Current Project Financing**

							Outstanding Principal Balance	Accrued Interest As Of End of Prior Reporting
Lien Order	Lender (and Loan Program if applicable)	Loan Amount	Interest Rate	Maturity Date	Repayment Terms	Service Payment	As Of End of Reporting Period	Period
1								
2								
3								
4								
5								
6								
7								
8								
9								
10								

Annual Monitoring Report -	Services Funding -	Reporting Year 2020	<ul> <li>Mayor's Office of Housing</li> </ul>	a & Community Development

Completion of this page is required based on your answers to questions 51 thru 61 on worksheet 1A.Prop&Residents. Supply one row of data for each service that is being provided. (If more than one service is being provided by the same Provider under the same grant, please repeat the data for each service provided.)

Project Address:

Current	Serv	ces	runc	lina

<b>3</b>						
Service Type	Service Provider Name	Street Address where Service is Provided	Name of Funder of this Service	Grant Amount	Grant Start Date	Grant End Date

# Project Street Address:

# Schedule of Operating Revenues For the Year Ended January 0, 1900

Rental Income	Total
5120 Gross Potential Tenant Rents	\$0
5121 Rental Assistance Payments (inc. LOSP)	\$0
5140 Commercial Unit Rents	\$0
Total Rent Revenue: _	\$0
Vacancies	
5220 Apartments	\$0
5240 Stores & Commercial	\$0 \$0
Total Vacancies:	<b>\$0</b>
Net Rental Income: (Rent Revenue Less Vacancies)	<b>\$0</b>
Other Revenue	
5170 Rent Revenue - Garage & Parking	\$0
5190 Misc. Rent Revenue	\$0
5300 Supportive Services Income	\$0
5400 Interest Revenue - Project Operations (From Operating Acct Only)	\$0
5400 Interest Revenue - Project Operations (From All Other Accts)	ΨΟ
5910 Laundry & Vending Revenue	\$0
5920 Tenant Charges	\$0 \$0
5990 Misc. Revenue	\$0 \$0
Total Other Revenue:	<b>\$0</b>
Total Other Revenue:	\$0 \$0
Total Operating Nevenue.	φυ

# Project Street Address:

# Schedule of Operating Expenses For the Year Ended January 0, 1900

Management	Total
6320 Management Fee	\$0
"Above the Line" Asset Management Fee	\$0
Total Management Expenses:	\$0
Salaries/Benefits 6310 Office Salaries 6330 Manager's Salary 6723 Employee Benefits: Health Insurance & Disability Insurance Employee Benefits: Retirement & Other Salary/Benefit Expenses	\$0 \$0 \$0 \$0

6331	Administrative Rent Free Unit			\$0
	To	otal Salary/Benefit Expenses:		\$0
	Administration			
6210	Administration			\$0
	Advertising and Marketing Office Expenses			\$0 \$0
	Office Rent			\$0 \$0
	Legal Expense - Property			\$0 \$0
	Audit Expense			\$0 \$0
	Bookkeeping/Accounting Services			\$0 \$0
	Bad Debts			<b>\$</b> 0
	Miscellaneous Administrative Expenses			\$0
0000	-	tal Administrative Expenses:		\$0
	101			ΨΟ
	Utilities			
6450	Electricity			\$0
6451	Water			\$0
6452	Gas			\$0
6453	Sewer			\$0
		Total Utilities Expenses:		\$0
	Taxes and Licenses			
	Real Estate Taxes			\$0
	Payroll taxes			\$0
6790	Miscellaneous Taxes, Licenses, and Per			\$0
	Total Ta	xes and Licenses Expenses:		\$0
	Incurance			
6720	Insurance Property and Liability Insurance			\$0
	Property and Liability Insurance Fidelity Bond Insurance			\$0 \$0
	Workers' Compensation			\$0 \$0
	Directors & Officers Liabilities Insurance			\$0 \$0
0724	Directors & Officers Liabilities Insurance	Total Insurance Expenses:		\$0
Project St	reet Address:	Total insulance Expenses.		ΨΟ
1 10,000 0				
	Schedule of Opera	ting Expenses		
	For the Year Ended	January 0, 1900		
	Maintanana and Danaina		T-1-1	
6510	Maintenance and Repairs		Total	¢ο
	Payroll			\$0 \$0
	Supplies Contracts			\$0 \$0
				\$0 \$0
	Garbage and Trash Removal Security Payroll/Contract			\$0 \$0
	HVAC Repairs and Maintenance			\$0 \$0
	Vehicle and Maintenance Equipment Op-	eration and Popairs		φ0 \$0
	Miscellaneous Operating and Maintenance			\$0 \$0
0090	·	ince and Repairs Expenses:		\$0
	i Otai iviaii iteria			ΨΟ


6900 Supportive Services	\$0
Capital and Non-Capital Expenditures to be Reimbursed from Replacement Reserve	\$0
Total Operating Expenses:	\$0
Financial Expenses  Enter amounts in yellow highlighted cells. Leave no cells blank. Enter "0" if apple 6820 Interest on Mortgage (or Bonds) Payable 6825 Interest on Other Mortgages 6830 Interest on Notes Payable (Long Term) 6840 Interest on Notes Payable (Short Term) 6850 Mortgage Insurance Premium/Service Charge 6890 Miscellaneous Financial Expenses  Total Financial Expenses:	plicable.
6000 Total Cost of Operations before Depreciation: 5060 Operating Profit (Loss):	\$0 \$0
Depreciation & Amortization Expenses  Enter amounts in yellow highlighted cells. Leave no cells blank. Enter "0" if apple 6600 Depreciation Expense 6610 Amortization Expense  Operating Profit (Loss) after Depreciation & Amortization:	plicable.
Net Entity Expenses the right.  7190 7190 7190 7190 7190 7190 7190 719	
Total Net Entity Expenses:	\$0
3250 Change in Total Net Assets from Operations (Net Loss)  Amount computed in cell E139 should match audited financial statements	<b>\$0</b> ent.

# Computation of Operating Cash Flow/Surplus Cash For the Year Ended January 0, 1900

		Total
Operating Revenue		\$0
Interest earned on restricted accounts	_	\$0
	Adjusted Operating Revenue	\$0
Operating Expenses		\$0
Operating Expenses		ΦΟ
Net Operating Income		\$0
Other Activity		
Ground Lease Base Rent		\$0
Bond Monitoring Fee		\$0
Mandatory Debt Service - Principal		\$0
Mandatory Debt Service - Interest		\$0
Mandatory Debt Service - Other Amount		\$0
Deposits to Replacement Reserve Account		\$0
Deposits to Operating Reserve Account		\$0
Deposits to Other Restricted Accounts per Regulatory Agreer	ment	\$0
Withdrawals from Operating Reserve Account		\$0
Withdrawals from Other Required Reserve Account		\$0
	Total Other Activity:	\$0
Allocation of Non-Residential Surplus (LOSP only)		
Operatin	g Cash Flow/Surplus Cash:	\$0

# Distribution of Surplus Cash Ahead of Residual Receipts Payments

Select the Distribution Priority number from Worksheet 2. Fiscal Activity for payments to be paid **ahead** of residual receipts payments.



Total Cash Available for Residual Receipts Distribution:	\$0

**Total** 

Select the Distribution Priority number from Worksheet 2. Fiscal Activity for payments to be paid with remaining residual receipts.

	Total
Total Residual Receipts Distributions to Lenders:	\$0
Proposed Owner Distribution	\$0
Proposed Other Distribution/Uses	\$0
Total Residual Receipts Distributions to Lenders and Owners:	\$0

# Project Street Address:

# Summary of Replacement Reserve and Operating Reserve Activity For the Year Ended January 0, 1900

	Replacement Reserve	Operating Reserve
Balance, January 0, 1900	\$0	\$0
Actual Annual Deposit	\$0	\$0
Interest Earned	\$0	\$0
Withdrawals	<del></del>	\$0
Balance, January 0, 1900	\$0	\$0

#### Annual Monitoring Report - Completeness Tracker - Reporting Year 2020 - Mayor's Office of Housing & Community Development

This checklist is a tool to help you track progress toward completion. NOTE: Do not submit the AMR until all items are "COMPLETED."

Reporting Start Date: 1/0/00 Project Address:

Reporting End Date: 1/0/00

#### Submission Instructions:

Once all worksheets below are "COMPLETED", email the AMR, completed Owner Compliance Certification, along with the attachments required under the Insurance and Tax Certification per page 3 of the Owner Certification, waitlist, and audited financial statements to: moh.amr@sfgov.org.

The waiting list must include the following information for each person or household who has applied to live at the project and is still waiting to be considered for an available unit: name of head-of-household, contact information, date of application, number of people in the household, stated household income and desired unit size. Prior to submittal, the waiting list must be redacted to exclude any private information that should not be shared publicly, for example, Social Security numbers, ID numbers from other forms of identification, information related to disabilities or other health conditions. Please confer with legal counsel and let MOHCD know if you have any questions prior to submitting a copy of the project's waitlist. This requirement is not applicable to transitional housing projects, residential treatment programs, shelters, group homes or permanent supportive housing for homeless people that is leased through a closed referral system.

Worksheet 1A. Property			INCOMPLETE
	Questions Questions		incomplete incomplete
-	Questions		incomplete
	Questions		incomplete
	Questions		incomplete
Vorksheet 1B. Transiti			To Be Determined
<u> </u>	Questions		To Be Determined
	Questions Questions	12 thru 18	To Be Determined To Be Determined
	Questions	19 thru 39	To be Determined
Vorksheet 1C. Eviction	n Data		To Be Determined
	Question	1	To Be Determined
	Questions	2 thru 21	To Be Determined
	Questions	22 thru 41	To Be Determined
	Questions	42 thru 61	To Be Determined
Worksheet 2. Fiscal Ac	tivity		INCOMPLETE
Worksheet 2. 1 Isour Ac		Income - Housing Unit GPTR	incomplete
	Northal	Vacancy Loss - Housing Units	incomplete
		Operating Expenses	incomplete
	Surplus Cash/Residu	ual Receipts (Rows 140 - 174)	incomplete
		ing Reserve (Rows 177 - 187)	incomplete
	Replacem	ent Reserve (Rows 189 - 197)	incomplete
		state Assets (Rows 202 - 207)	incomplete
	Replacement Reserve Eligible E	ram Income (Rows 240 - 245)	incomplete OK
Worksheet 3A. Occupa	ncy & Rent Info		INCOMPLETE
ent	Does number of units entered on V stered on Worksheet 1A or the total hor		To Be Determined
Fo	or each row for which a Unit Number is	s supplied, was data entered in all of the required cells?	To Be Determined
	or each row for which a Unit Number is	all of the required cells?	To Be Determined  To Be Determined
Nar	rrative Provided for All rows indicating	all of the required cells?	
Nar Worksheet 3B. Demogr	rrative Provided for All rows indicating	all of the required cells?  Overhoused or Overcrowded?	To Be Determined
Nar Vorksheet 3B. Demogr	rrative Provided for All rows indicating	all of the required cells?  Overhoused or Overcrowded?	To Be Determined
Norksheet 3B. Demogr	rrative Provided for All rows indicating raphic Information Gender and Sexual Orientation/Identity	all of the required cells?  Overhoused or Overcrowded?	To Be Determined
Nar Worksheet 3B. Demogr	rrative Provided for All rows indicating raphic Information Gender and Sexual Orientation/Identity	all of the required cells?  Overhoused or Overcrowded?  selected for each household?	To Be Determined
Nar Worksheet 3B. Demogr	rrative Provided for All rows indicating raphic Information Gender and Sexual Orientation/Identity	all of the required cells?  Overhoused or Overcrowded?  selected for each household?	To Be Determined
Nar Worksheet 3B. Demogr	rrative Provided for All rows indicating raphic Information Gender and Sexual Orientation/Identity	all of the required cells?  Overhoused or Overcrowded?  selected for each household?	To Be Determined
Norksheet 3B. Demogr	rrative Provided for All rows indicating raphic Information Gender and Sexual Orientation/Identity	all of the required cells?  Overhoused or Overcrowded?  r selected for each household?  2 3 4 5	To Be Determined
Nar Worksheet 3B. Demogr	rrative Provided for All rows indicating raphic Information Gender and Sexual Orientation/Identity	all of the required cells?  Overhoused or Overcrowded?  selected for each household?  2 3 4 5 6	To Be Determined
Nar Worksheet 3B. Demogr	rrative Provided for All rows indicating raphic Information Gender and Sexual Orientation/Identity	all of the required cells?  Overhoused or Overcrowded?  / selected for each household?  2 3 4 5 6 7	To Be Determined
Nar Worksheet 3B. Demogr	rrative Provided for All rows indicating raphic Information Gender and Sexual Orientation/Identity	all of the required cells?  Overhoused or Overcrowded?  selected for each household?  2 3 4 5 6	To Be Determined
Nar Worksheet 3B. Demogr	rrative Provided for All rows indicating raphic Information Gender and Sexual Orientation/Identity	all of the required cells?  Overhoused or Overcrowded?  / selected for each household?  2 3 4 5 6 7	To Be Determined
Nar	rrative Provided for All rows indicating raphic Information Gender and Sexual Orientation/Identity	all of the required cells?  Overhoused or Overcrowded?  / selected for each household?  2 3 4 5 6 7	To Be Determined
Nar Narvative	rrative Provided for All rows indicating raphic Information Gender and Sexual Orientation/Identity	all of the required cells?  Overhoused or Overcrowded?  / selected for each household?  2 3 4 5 6 7	To Be Determined
Nar Narvative	rrative Provided for All rows indicating raphic Information Gender and Sexual Orientation/Identity	all of the required cells?  Overhoused or Overcrowded?  / selected for each household?  2 3 4 5 6 7	To Be Determined

#### **EXHIBIT H**

# **Tenant Selection Plan Policy**

This policy is in addition to the obligations to comply with applicable federal, state and local civil rights laws, including laws pertaining to reasonable accommodation and limited English proficiency (LEP),<sup>1</sup> and the applicable provision of the Violence Against Women Act, Pub. Law 109-62 (January 5, 2006), as amended.

### **Application Process**

- **Application Materials**. MOHCD shall provide an application to be used prior to the housing lottery. The housing provider agrees to use this application to determine lottery eligibility. The housing provider's written and/or electronic application materials should:
  - o outline the screening criteria that the housing provider will use;
  - o be in compliance with San Francisco Police Code Article 49 or the Fair Chance Ordinance,
  - o outline how an applicant may request a modification of the admission process and/or a change in admission policies or practices as a reasonable accommodation;
  - o be written in language that is clear and readily understandable,
- **First Interview**. In accordance with the housing provider policies, an initial interview is required to assess each applicant's minimum eligibility requirements for housing units. All applicants shall be offered the opportunity for an interview in lottery rank order.
- **Second Interview**. Before issuing a denial, the housing provider should consider offering a second interview to resolve issues and inconsistencies, gather additional information, and assist as much as possible with a determination to admit the applicant.
- Confidentiality. All information provided will be kept confidential and be used only by the housing provider, the referring agency and the funding agency for the purpose of assisting and evaluating the applicant in the admission process. All applicant information shall be retained for 12 months after the final applicant interview.
- **Delays in the Process**. If delays have occurred or are likely to occur in the application and screening process or the process exceeds the housing provider's normal timeline for application and screening, the housing provider must immediately inform the referring agency and the funding agency, of the status of the application, the reason for the delay and the anticipated time it will take to complete the application process.

<sup>&</sup>lt;sup>1</sup>See for e.g., Title VIII of the Civil Rights Act of 1968 (Fair Housing Act), 42 U.S.C. §§ 3601, et seq.; 24 C.F.R. Part 100; Title VI of the Civil Rights Act of 1964, 42 U.S.C. §§ 2000d-2000d-7; Executive Order 13,166, Improving Access to Services for Persons with Limited English Proficiency (August 11, 2000); Department of Housing and Urban Development Limited English Proficiency Guidance, 72 Fed. Reg. 2732 (Jan. 22, 2007); Section 504 of the Rehabilitation Act of 1973, 29 U.S.C. § 794; 24 C.F.R. Parts 8 and 9; Title II of the Americans with Disabilities Act of 1990, as amended; California Fair Employment and Housing Act, Gov't Code §§ 12,955-12,956.2; Unruh Civil Rights Act, Civil Code § 51; California Disabled Persons Act, Civil Code § 51.4; Dymally-Alatorre Bilingual Services Act, Gov't Code §7290-7299.8; San Francisco Language Access Ordinance, No. 202-09 (April 14, 2009)

- **Problems with the Referring Agency**. If at any point the housing provider has difficulty reaching or getting a response from the applicant and referring agency, the housing provider must immediately contact the referring agency, if possible, and the funding agency, DPH or HSA.
- <u>Limited English Proficiency Policy.</u> Throughout the application process, the housing provider must comply with City policy for language access requirements for applicants with limited English proficiency.

## **Reasonable Accommodation and Modification Policy**

**Reasonable Accommodation**: The application process should provide information about how an applicant may make a reasonable accommodation request. At any stage in the admission process, an applicant may request a reasonable accommodation, if the applicant has a disability and as a result of the disability needs a modification of the provider's rules, policies or practices, including a change in the way that the housing provider communicates with or provides information to the applicant that would give the applicant an equal chance to be selected by the housing provider to live in the unit.

**Reasonable Modification**: Applicant may request a reasonable modification if he or she has a disability and as a result of the disability needs:

- o a physical change to the room or housing unit that would give the applicant an equal chance to live at the development and use the housing facilities or take part in programs on site;
- o a physical change in some other part of the housing site that would give the applicant an equal chance to live at the development and use the housing facilities or take part in programs on site.

**Response to Request**: The housing provider shall respond to a request for reasonable accommodation or modification within ten (10) business days. The response may be to grant, deny, or modify the request, or seek additional information in writing or by a meeting with the applicant. The housing provider will work with the applicant and referring agency to determine if there are ways to accommodate the applicant.

The housing provider shall grant the request if the provider determines that:

- o the applicant has a disability;
- o reasonable accommodation or modification is necessary because of the disability; and
- o the request is reasonable (i.e., does not impose an undue financial or administrative burden or fundamentally alter the nature of the housing program.)

If the reasonable accommodation request is denied, the rejection must explain the reasons in writing. If the denial of the reasonable accommodation request results in the applicant being denied admission to the unit, the provisions of the section on Notice of Denial and Appeal Process apply.

### **Notice of Denial and Appeal Process**

- The housing provider shall:
  - o Hold a comparable unit for the household during the entire appeal process.
  - o promptly send a written and electronic notice (to the addresses provided) to each applicant denied admission with a written and/or electronic copy to the referring agency and the funding agency. The notice should:
    - list all the reasons for the rejection, including the particular conviction or convictions that led to the decision in cases where past criminal offenses were a reason for rejection;
    - explain how the applicant can request an in person appeal to contest the decision;
    - state that an applicant with a disability is entitled to request a reasonable accommodation to participate in the appeal;
    - inform the applicant that he or she is entitled to bring an advocate or attorney to the in person appeal;
    - provide referral information for local legal services and housing rights organizations;
    - describe the evidence that the applicant can present at the appeal;
  - o give applicants denied admission a date within which to file the appeal, which shall be at least ten (10) business days from the date of the notice;
  - o unless an extension is agreed to by the applicant and the housing provider, hold the appeal within ten (10) business days of the request for the appeal;
  - o confine the subject of the appeal to the reason for denial listed in the notice;
  - o give the applicant a chance to present documents and/or witnesses showing that he or she will be a suitable tenant;
  - o have an impartial supervisor or manager from the housing provider, but who is not the person who made the initial decision or a subordinate of the person who made the initial decision, conduct the appeal;
  - o within 5 business days of the in person appeal, provide the applicant with a written decision that states the reason for the decision and the evidence relied upon. A copy of the written decision must be sent (electronically or otherwise) to the referring agency and the funding agency.
- If the rejection is based on a criminal background check obtained from a tenant screening agency, the Fair Chance Ordinance imposes additional notice requirements.

#### **EXHIBIT I**

# Tenant Screening Criteria Policy

The screening criteria and considerations outlined below encourage providers to "screen in" rather than "screen out" applicants. These requirements are also designed to satisfy the requirements of San Francisco Police Code Article 49, Sections 4901-4920 or the Fair Chance Ordinance. This policy describes a minimum level of leniency; providers are encouraged to adopt less restrictive policies and processes whenever appropriate. For example, providers may opt not to review or consider applicant criminal records at all.

# **Screening Criteria**

- Housing providers shall not automatically bar applicants who have a criminal record<sup>2</sup> in recognition of the fact that past offenses do not necessarily predict future behavior, and many applicants with a criminal record are unlikely to re-offend.
- Housing providers shall not consider:
  - o arrests that did not result in convictions, except for an open arrest warrant;
  - o convictions that have been expunged or dismissed under Cal. Penal Code § 1203.4 or 1203.4a;<sup>3</sup>
  - o juvenile adjudications.
- Housing providers shall consider:
  - o the individual circumstances of each applicant; and
  - o the relationship between the offense, and
    - (1) the safety and security of other tenants, staff and/or the property; and
    - (2) mitigating circumstances such as those listed below.
  - o only those offenses that occurred in the prior 7 years, except in exceptional situations, which must be documented and justified, such as where the housing provider staff is aware that the applicant engaged in violent criminal activity against staff, residents or community members and/or that the applicant intentionally submitted an application with materially false information regarding criminal activity.
  - o mitigating factors, including, but not limited to:
    - (1) the seriousness of the offense;
    - (2) the age and/or circumstances of the applicant at the time of the offense;
    - (3) evidence of rehabilitation, such as employment, participation in a job training program, continuing education, participation in a drug or alcohol treatment program, or letters of support from a parole or probation officer, employer, teacher, social worker, medical professional, or community leader;

<sup>&</sup>lt;sup>2</sup> The policy recognizes that some housing may be subject to mandatory laws that require the exclusion of an applicant based upon certain types of criminal activity.

<sup>&</sup>lt;sup>3</sup> The purpose of the statute is allow a petitioner to request a dismissal of the criminal accusations, a change in plea or setting aside of a verdict and to seek to have certain criminal records sealed or expunged and a release "from all penalties and disabilities resulting from the offense."

- (4) if the offense is related to acts of domestic violence committed against the applicant;

  (5) if the offense was related to a person's disability.

# EXHIBIT J Reserved

# EXHIBIT K Reserved

#### **EXHIBIT** L

# Insurance Requirements

Subject to approval by the City's Risk Manager of the insurers and policy forms Borrower will obtain and maintain, or caused to be maintained, the insurance and bonds as set forth below from the date of this Agreement or other applicable date set forth below throughout the Compliance Term at no expense to the City:

- 1. <u>Liability Insurance</u>. Borrower will obtain and maintain, or cause its contractors, subcontractors, property managers and/or agents, as appropriate for each, to obtain and maintain, insurance and bonds as follows:
- (a) to the extent Borrower or its contractors and subcontractors have "employees" as defined in the California Labor Code, workers' compensation insurance with employer's liability limits not less than One Million Dollars (\$1,000,000) each accident, injury or illness;
- (b) commercial general liability insurance, with limits no less than Two Million Dollars (\$2,000,000) combined single limit per occurrence and Four Million Dollars (\$4,000,000) annual aggregate limit for bodily injury and property damage, including coverage for contractual liability; personal injury; fire damage legal liability; advertisers' liability; owners' and contractors' protective liability; products and completed operations; broad form property damage; and explosion, collapse and underground (XCU) coverage during any period in which Borrower is conducting any activity on, alteration or improvement to the Site with risk of explosions, collapse, or underground hazards;
- (c) business automobile liability insurance, with limits not less than One Million Dollars (\$1,000,000) each occurrence, combined single limit for bodily injury and property damage, including owned, hired and non-owned auto coverage, as applicable;
- (\$2,000,000) per claim and Four Million Dollars (\$4,000,000) annual aggregate limit covering all negligent acts, errors and omissions of Borrower's architects, engineers and surveyors. If the professional liability insurance provided by the architects, engineers, or surveyors is "Claims made" coverage, Borrower will assure that these minimum limits are maintained for no less than three (3) years beyond completion of the constructions or remodeling. Any deductible over Fifty Thousand Dollars (\$50,000) each claim will be reviewed by Risk Management; and
- (e) a crime policy or fidelity bond covering Borrower's officers and employees against dishonesty with respect to the Funds of no less than Seventy Five Thousand Dollars (\$75,000) each loss, with any deductible not to exceed Five Thousand Dollars (\$5,000) each loss, including the City as additional obligee or loss payee;
- (f) as applicable, pollution liability and/or asbestos pollution liability covering the work being performed with a limit no less than Two Million Dollars (\$2,000,000) per claim or occurrence and Two Million Dollars (\$2,000,000) annual aggregate per policy. This

coverage will be endorsed to include Non-Owned Disposal Site coverage. This policy may be provided by the Borrower's contractor, provided that the policy will be "claims made" coverage and Borrower will require Borrower's contractor to maintain these minimum limits for no less than three (3) years beyond completion of the construction or remodeling.

2. <u>Property Insurance</u>. Borrower will maintain, or cause its contractors and property managers, as appropriate for each, to maintain, insurance and bonds as follows:

#### (a) Prior to construction:

(i) Property insurance, excluding earthquake and flood, in the amount no less than One Hundred Percent (100%) of the replacement value of all improvements prior to commencement of construction and City property in the care, custody and control of the Borrower or its contractor, including coverage in transit and storage off-site; the cost of debris removal and demolition as may be made reasonably necessary by such perils, resulting damage and any applicable law, ordinance or regulation; start up, testing and machinery breakdown including electrical arcing; and with a deductible not to exceed Ten Thousand Dollars (\$10,000) each loss, including the City and all subcontractors as loss payees.

# (b) During the course of construction:

- (i) Builder's risk insurance, special form coverage, excluding earthquake and flood, for one hundred percent (100%) of the replacement value of all completed improvements and City property in the care, custody and control of the Borrower or its contractor, including coverage in transit and storage off-site; the cost of debris removal and demolition as may be made reasonably necessary by such covered perils, resulting damage and any applicable law, ordinance or regulation; start up, testing and machinery breakdown including electrical arcing, copy of the applicable endorsement to the Builder's Risk policy, if the Builder's Risk policy is issued on a declared-project basis; and with a deductible not to exceed Ten Thousand Dollars (\$10,000) each loss, including the City and all subcontractors as loss payees.
- (ii) Performance and payment bonds of contractors, each in the amount of One Hundred Percent (100%) of contract amounts, naming the City and Borrower as dual obligees or other completion security approved by the City in its sole discretion.

# (c) Upon completion of construction:

- (i) Property insurance, excluding earthquake and flood, in the amount no less than One Hundred Percent (100%) of the replacement value of all completed improvements and City property in the care, custody and control of the Borrower or its contractor. For rehabilitation/construction projects that are unoccupied by residential or commercial tenants, Tenant will obtain Property Insurance by the date that the project receives a Certificate of Substantial Completion.
- (ii) Boiler and machinery insurance, comprehensive form, covering damage to, loss or destruction of machinery and equipment located on the Site that is used by Borrower for heating, ventilating, air-conditioning, power generation and similar purposes, in an amount not less than one hundred percent (100%) of the actual replacement value of such

machinery and equipment with a deductible not to exceed Ten Thousand Dollars (\$10,000) each loss, including the City as loss payee.

The following notice is provided in accordance with the provisions of California Civil Code Section 2955.5: Under California law, no lender will require a borrower, as a condition of receiving or maintaining a loan secured by real property, to provide hazard insurance coverage against risks to the improvements on that real property in an amount exceeding the replacement value of the improvements on the property.

- 3. <u>Commercial Space</u>. Borrower will require that all nonresidential tenants' liability insurance policies include Borrower and the City as additional insureds, as their respective interests may appear. Throughout the term of any lease of Commercial Space in the Project, Borrower will require commercial tenants to maintain insurance as follows:
- (a) to the extent the tenant has "employees" as defined in the California Labor Code, workers' compensation insurance with employer's liability limits not less than One Million Dollars (\$1,000,000) each accident;
- (b) commercial general liability insurance, with limits not less than One Million Dollars (\$1,000,000) each occurrence, combined single limit for bodily injury and property damage, including coverage for contractual liability; personal injury; advertisers' liability; including coverage for loss of income due to an insured peril for twelve (12) months; owners' and contractors' protective; broadform property damage; explosion, collapse and underground (XCU); products and completed operations coverage;
- (c) business automobile liability insurance, with limits not less than One Million Dollars (\$1,000,000) each occurrence, combined single limit for bodily injury and property damage, including owned, hired and non-owned auto coverage, as applicable;
- (d) with respect to any tenant who has (or is required by Law to have) a liquor license and who is selling or distributing alcoholic beverages and/or food products on the leased premises, to maintain liquor and/or food products liability coverage with limits not less than One Million Dollars (\$1,000,000), as appropriate;
- (e) special form coverage insurance, including vandalism and malicious mischief, in the amount of 100% of the full replacement cost thereof, covering all furnishings, fixtures, equipment, leasehold improvements, alterations and property of every kind of the tenant and of persons claiming through the tenant; and
- (f) full coverage plate glass insurance covering any plate glass on the commercial space.

# 4. <u>General Requirements</u>.

- (a) <u>Required Endorsements</u>. Borrower's insurance policies will include the following endorsements:
- (i) Commercial General Liability and Commercial Automobile Liability Insurance policies will be endorsed to name as "Additional Insured" the City and County of San Francisco, its officers, agents, and employees.
- (ii) The Workers' Compensation policy(ies) will be endorsed with a waiver of subrogation in favor of the City for all work performed by the Borrower, its employees, agents, contractor(s), and subcontractors.
- (iii) Commercial General Liability and Commercial Automobile Liability Insurance policies will provide that such policies are primary insurance to any other insurance available to the "Additional Insureds," with respect to any claims arising out of this Agreement, and that the insurance applies separately to each insured against whom claim is made or suit is brought.
- (iv) All policies will be endorsed to provide thirty (30) days' advance written notice to the City of cancellation for any reason, intended non-renewal, or reduction in coverages. Notices will be sent to the City address set forth in **Section 21.1** of the Agreement.

Borrower will provide the City with copies of endorsements for each required insurance policy and make each policy available for inspection and copying promptly upon request.

- (b) <u>Certificates of Insurance</u>. By no later than Loan closing and annually thereafter, Borrower will furnish to City certificates of insurance and additional insured policy endorsements with insurers with ratings comparable to A-, VIII or higher, that are authorized to do business in the State of California, and that are satisfactory to City, in form evidencing all coverages set forth above. Approval of the insurance by City shall not relieve or decrease Borrower's liability under this Agreement.
- (c) <u>Waiver of Subrogation Property Insurance</u>. With respect to any property insurance, Borrower hereby waives all rights of subrogation against the City to the extent of any loss covered by Borrower's insurance, except to the extent subrogation would affect the scope or validity of insurance.
- (d) <u>Claims Based Policies</u>. All claims based on acts, omissions, injury or damage occurring or arising in whole or in part during the policy period must be covered. If any required insurance is provided under a claims-made form, Borrower will maintain coverage as follows:
- (i) for builder's risk, continuously for a period ending no less than three (3) years after recordation of a notice of completion without lapse, to the effect that, if any

occurrences give rise to claims made after completion of the Project, then those claims will be covered by the claims-made policies; or

(ii) for all other insurance under this Exhibit L, continuously through the Compliance Term and, without lapse, for a period of no less than three (3) years beyond the expiration of the Compliance Term, to the effect that, if any occurrences during the Compliance Term give rise to claims made after expiration of the Agreement, then those claims will be covered by the claims-made policies.

# (e) Additional Requirements.

- (i) If any of the required insurance is provided under a form of coverage that includes a general annual aggregate limit or provides that claims investigation or legal defense costs be included in such general annual aggregate limit, such general annual aggregate limit will be double the occurrence or claims limits specified above.
- (ii) Any and all insurance policies required under this Exhibit L will contain a clause providing that the City and its officers, agents and employees will not be liable for any required premium.
- (iii) On City's request, Borrower and City will periodically review the limits and types of insurance carried under this Exhibit L. If the general commercial practice in the City and County of San Francisco is to carry liability insurance in an amount or coverage materially greater than the amount or coverage then being carried by Borrower for risks comparable to those associated with the Permit Area, then City in its sole discretion may require Permittee to increase the amounts or coverage carried by Borrower to conform to the general commercial practice, unless Borrower demonstrates to the City's satisfaction that the increased coverage is commercially unreasonable and unavailable to Borrower.
- (iv) Borrower's compliance with the insurance requirements under this Exhibit L will in no way relieve or decrease Borrower's indemnification obligations under this Agreement or any of Borrower's other obligations under this Agreement.

# Exhibit M MOHCD Residual Receipts Policy

Attached.

#### EXHIBIT M

# Mayor's Office of Housing and Community Development Residual Receipts Policy Effective April 1, 2016

#### **INTRODUCTION**

The Mayor's Office of Housing and Community Development (MOHCD) typically requires annual payments under the Ground Leases and Loans provided for the purpose of developing or preserving affordable housing to the extent that making payments is feasible and does not jeopardize the long-term affordability or maintenance of safe and secure housing for its residents. Payments may be required under one or a combination of several structures, including amortization, deferral, or payment from residual receipts, depending on the circumstances.

When a development financed by MOHCD is projected to enjoy more income than is needed to pay expenses, service other debt, fully fund its reserves, and make approved payments out of surplus, it is MOHCD's policy that a portion of the remaining "residual" income be directed toward repayment of MOHCD's investment.

MOHCD also permits a modest portion of "residual" income to be distributed by the borrower. Distribution of any portion of "residual receipts" is conditioned on MOHCD's annual determination that certain performance standards and benchmarks have been met.

# **SUMMARY** (see below for detailed requirements)

I. Definition of Residual Receipts	As depicted in the approved MOHCD Operating Budget Proforma for each project, the amount remaining in the annual operating budget after calculation of Net Operating Income (Project Income less Project Expenses) and allowable payments of surplus.	
II. Annual Residual	Generally, 2/3 <sup>rds</sup> of residual receipts is payable to the City. Larger Tax Credit	
Receipts Payments Due to	projects may be eligible to use an alternative ½ - ½ split for up the first 10	
MOHCD	years of a new tax credit period, see the Developer Fee Policy for more	
	details.	
III. When more than one	The approved MOHCD Operating Budget Proforma is a required exhibit to	
MOHCD contract requires	the last-executed MOHCD contract and must reflect a comprehensive	
residual payments	summary of approved cash flow waterfall, listing of all lenders, relative lien	
	positions, underlying loan terms and amounts owed to MOHCD annually	
	across all MOHCD contracts.	
IV. When a project has	The portion to be repaid to each Lender is typically determined by the	
other Lenders in addition	proportional amount of capital funded under each loan. The approved	
to MOHCD that require	MOHCD Operating Budget Proforma must include a list of all loans and	
residual payments	details about projected amounts owed annually, including how the portion	
	of residual receipts to be paid to each lender will be calculated, if not	
	based on a proportional amount.	
V. Conditions to	Distribution of Residual Receipts may be made only upon: (1) MOHCD	
Distribution of Residual	approval of Annual Monitoring Report; (2) determination by MOHCD that	
Receipts to Borrower	borrower is not in default; and (3) approval by MOHCD of amount of	

	Distribution.	
VI. Use of Residual	MOHCD strongly encourages borrowers to use distributions for activities in	
Receipts Distributed to	San Francisco that would be eligible uses under the CDBG Program Income	
the Borrower	rules (except to the extent that those rules may prohibit the use of funds	
	for new construction).	
VII. Uses of Project	Any other use of the income derived from housing developed or preserved	
Income for Services and	with MOHCD financing apart from ordinary and routine operating	
other Extraordinary Costs	expenses, debt service or required reserves must be approved by the Loan	
Associated with the	Committee and the Mayor at the time MOHCD financing is committed and	
Project	approved.	
MOHCD Repayment	The repayment waiver option has been terminated.	
<b>Waiver Option</b>		

#### I. Definition of Residual Receipts

- A. Residual Receipts is the amount remaining in the annual operating budget after calculation of Net Operating Income (Project Income less Project Expenses) and allowable payments from surplus.
- B. The project-specific Funding Agreements and/or Ground Leases define what Project Income entails and which Project Expenses are allowable. In general, the definition of allowable Project Expenses will include mandatory or "hard" debt service payments, minimum or Base Rent owed under a Ground or Land lease, and required annual payments into Reserve accounts. Each MOHCD contract will include a copy of the approved Operating Budget Proforma.
- C. When MOHCD requires repayments from Residual Receipts, the formula usually requires payment of a portion of the available Residual Receipts. The use of a proportional formula makes it is essential to clearly define which uses of surplus cash have been approved for payment prior to the calculation of the amount owed to MOHCD.
- D. The approved uses of any available surplus may also be referred to as the cash flow waterfall. The approved MOHCD Operating Budget Proforma is used to document the approved cash flow waterfall. In general, the following expenses may be a part of a cash flow waterfall:
  - 1. Fees payable to the project, the GP, the LP or the parent entity
  - 2. Fees payable to project funders
  - 3. "Soft" debt repayments to lenders / lessors

Please see the City's Developer Fee Policy and Operating Fees Policy for a list of allowable fees and any applicable limits.

E. Limited Partnership Agreements may also provide a narrative summary of the cash flow waterfall. In the event that a Limited Partnership Agreements is found to be inconsistent with the MOHCD Funding Agreement and/or the approved MOHCD Operating Budget Proforma, the MOHCD documents shall control.

# II. Annual Residual Receipts Payments due under MOHCD Ground Leases & Loans

Except as recommended by the Loan Committee and approved by the Mayor on a project by project basis, the portion to be paid to the City shall be  $2/3^{rds}$  of Residual Receipts. Larger Tax Credit projects may be eligible to use an alternative  $\frac{1}{2}$  -  $\frac{1}{2}$  split for up the first 10 years of a new tax credit period and the borrower's portion of Residual Receipts shall be considered payment of Deferred Developer Fee. See the Developer Fee Policy for more details.

Any residual receipts payments shall be applied toward the unpaid balance of MOHCD loan/s according to the terms in the Promissory Note and/or Funding Agreement, and toward the payments required under the MOHCD Ground Lease.

# III. When more than one MOHCD contract requires residual payments:

Some projects supported by MOHCD may be governed by more than one MOHCD contract. The MOHCD Operating Budget Proforma provides a comprehensive summary of the approved cash flow waterfall, a listing of all lenders, the relative position of each lien, the amounts owed and the relevant repayment terms, and will also reflect the cumulative amount of repayments owed to MOHCD annually across all MOHCD contracts. Projects governed by more than one MOHCD contract that extend or initiate a MOHCD contract after the effective date of this policy will be required to get approval of a new MOHCD Operating Budget Proforma.

# IV. When a project has other Lenders in addition to MOHCD that require residual payments

- A. If any other project lenders besides MOHCD require repayment from residual receipts, the portion to be repaid to each Lender will typically be determined by the proportional amount of capital supplied under each loan. For example, if a project received a \$2 million loan from MOHCD and a \$3 million loan from another lender, MOHCD would receive 2/5<sup>ths</sup> of the amount available to be repaid, and the other lender would receive 3/5<sup>ths</sup> of the amount available to be repaid. The approved MOHCD Operating Budget Proforma must include a list of all Loans and provide an appropriate amount of detail about the projected amounts owed annually including details about how the portions to be paid to each lender will be calculated. If a project makes an agreement with any other lender/s after executing a MOHCD contract containing the final MOHCD-approved Operating Budget Proforma, prior to making any payments to such other lender/s, the project must request and be approved in writing to amend the MOHCD-approved Operating Budget Proforma to include the new lender/s.
- **B.** During operations, MOHCD will require Residual Receipts payments using MOHCD's method of calculating surplus and any amounts owed to the MOHCD. If there is a difference in the amount calculated to be owed to any other lenders under another lender's repayment calculation method when compared to MOHCD method, then each lender will be paid according to its calculation, so long as doing so would not result in a reduction in the amount payable to MOHCD.

#### V. Conditions to Distribution of Residual Receipts to Borrower

- A. Distribution of Residual Receipts to the borrower of a MOHCD loan, or lessee of a MOHCD ground lease, may be made only upon:
  - 1. MOHCD approval of the Annual Monitoring Report submitted for that year; and
  - 2. Determination by MOHCD that the borrower is not in default under terms of the Loan; and

- 3. Approval by MOHCD of the amount to be distributed.
- B. No distribution of Residual Receipts shall be made under any of the following circumstances:
  - 1. When a written notice of default has been issued by any lender or investor and such default has not been cured; or
  - 2. When the City determines that the borrower or the borrower's management agent has failed to maintain the housing and its surroundings in a safe and sanitary manner in accordance with local health, building, and housing codes; or
  - 3. If any operating expense, including debt service on non-City loans remains unpaid; or
  - 4. If any required reserve account is not fully funded according to the terms of the MOHCD contract/s; or
  - 5. In the event of any other material failure to comply with the provisions of the MOHCD contract/s.

#### VI. Use of Residual Receipts Distributed to the Borrower

MOHCD strongly encourages borrowers to use the portion of Residual Receipts that is not applied toward repayment of MOHCD's loan or payment of residual rent under a MOHCD ground lease for activities in San Francisco that would be eligible uses under the CDBG Program Income rules (except to the extent that those rules may prohibit the use of funds for new construction).

#### VII. Uses of Project Income for Services and other Extraordinary Costs Associated with the Project

- A. With the exception of Residual Receipts retained by a borrower pursuant to this policy, any other use of the income derived from housing developed or preserved with MOHCD financing apart from ordinary and routine operating expenses, debt service or required reserves must be approved by the Loan Committee and the Mayor at the time MOHCD financing is committed and approved.
- B. The Loan Committee may approve variations of this policy on a project-specific basis, including the payment of costs associated with the provision of social, educational, vocational, counseling or other supportive services to residents either as a project expense or out of that portion of Residual Receipts that would otherwise be repaid to the City.

Free Recording Requested Pursuant to Government Code Section 27383

When recorded, mail to:
Mayor's Office of Housing and Community Development
City and County of San Francisco
1 South Van Ness Avenue, 5<sup>th</sup> Floor
San Francisco, California 94103
Attn: Housing Loan Administrator

-----Space Above This Line for Recorder's Use-----

629 Post Street San Francisco, CA 94109 Assessor's Lot 032, Block 0305

# DEED OF TRUST, ASSIGNMENT OF RENTS, SECURITY AGREEMENT AND FIXTURE FILING

(Property Address: 629 Post Street) (Small Sites Program)

THIS DEED OF TRUST, ASSIGNMENT OF RENTS, SECURITY AGREEMENT AND FIXTURE FILING ("Deed of Trust") is made as of [Date], 2023, by 629 POST, LLC, a California limited liability company ("Trustor"), whose address is 401 Van Ness Avenue, Suite 313, San Francisco, CA 94102, to OLD REPUBLIC TITLE COMPANY ("Trustee"), whose address is 275 Battery Street, Suite 1500, San Francisco, CA 94111, for the benefit of the CITY AND COUNTY OF SAN FRANCISCO, a municipal corporation, represented by the Mayor, acting through the Mayor's Office of Housing and Community Development ("Beneficiary"). This Deed of Trust is executed pursuant to a Loan Agreement by and between Trustor and Beneficiary dated as of the date of this Deed of Trust, as it may be amended from time to time (the "Agreement"), the provisions of which are incorporated herein by reference. Definitions and rules of interpretation set forth in the Agreement apply to this Deed of Trust. This Deed of Trust is unconditionally and shall at all times remain a lien or charge on the Property subject and subordinate to that certain Deed of Trust, Assignment of Rents, Security Agreement and Fixture Filing executed by Trustor and recorded against the Property to secure Trustor's performance under the Agreement, the Market Rate Note, the Below Market Rate Note, and the Deferred Note.

- 1. <u>Grant in Trust</u>. For valuable consideration, Trustor hereby grants, transfers and assigns to Trustee, in trust, with power of sale, for the benefit of Beneficiary, all right, title and interest Trustor now has or may have in the future in the following (all or any part of the following, or any interest in all or any part of it, as the context requires, the "Property"):
  - (a) that real property situated in the City and County of San Francisco, State of California, described in **Exhibit A** attached hereto and incorporated herein by

reference (the "Land"), on which Trustor intends to acquire and rehabilitate a 65-unit mixed-use property including 62 units of multifamily rental housing affordable to low- to moderate-income households and, 3 units of commercial space under the City's Small Sites Program which will be known as 629 Post Street (the "Project); and

- (b) all buildings, structures and other improvements now or in the future located or to be constructed on the Land (the "Improvements"); and
- (c) all existing and future leases, subleases, tenancies, subtenancies, licenses, occupancy agreements and concessions ("Leases") relating to the use and enjoyment of all or any part of the Land and Improvements, and any and all guaranties and other agreements relating to or made in connection with any of the Leases; and
- (d) except for personal property and removable fixtures installed by tenants or subtenants, all goods, materials, supplies, chattels, furniture, fixtures, equipment and machinery now or later to be attached to, placed in or on, or used in connection with the use, enjoyment, occupancy or operation of all or any part of the Land and Improvements, whether stored on the Land or elsewhere, including all pumping plants, engines, pipes, ditches and flumes, and also all gas, electric, cooking, heating, cooling, air conditioning, lighting, refrigeration and plumbing fixtures and equipment, all of which will be considered to the fullest extent of the law to be real property for purposes of this Deed of Trust; and
- (e) all building materials, equipment, work in process or other personal property of any kind, whether stored on the Land or elsewhere, that have been or later will be acquired for the purpose of being delivered to, incorporated into or installed in or about the Land or Improvements; and
- (f) all SSP Loan funds, whether disbursed or not, and all funds now or in the future on deposit in the Replacement Reserve Account, the Operating Reserve Account and any other account required or authorized for the Project; and
- (g) all proceeds, including proceeds of all present and future fire, hazard or casualty insurance policies and all condemnation awards or payments now or later to be made by any public body or decree by any court of competent jurisdiction for any taking or in connection with any condemnation or eminent domain proceeding, and all causes of action and their proceeds for any damage or injury to the Land, Improvements or the other property described above or any part of them, or breach of warranty in connection with the construction of the Improvements; and
- (h) all books and records pertaining to any and all of the property described above, including records relating to tenants under any Leases, the qualifications of any tenants and any certificates, vouchers and other documents in any way related thereto and

records relating to the application and allocation of any federal, state or local tax credits or benefits; and

- (i) all rents, revenues, issues, royalties, proceeds and profits, including prepaid rent and security deposits ("Rents"), from the Land and the Improvements, subject to: (i) Trustor's right to collect and retain the same as they become due and payable; and (ii) Beneficiary's rights under **Section 3(d)**; and
- (j) all intangible personal property and rights relating to the Property or its operation or used in connection with it, including, without limitation, permits, licenses, plans, specifications, construction contracts, subcontracts, bids, soils reports, engineering reports, land planning maps, drawings, construction contracts, notes, drafts, documents, engineering and architectural drawings, deposits for utility services, installations, refunds due Trustor, trade names, trademarks, and service marks; and
- (k) all proceeds of, interest accrued on, additions and accretions to, substitutions and replacements for, and changes in any of the property described above.

This Deed of Trust constitutes a security agreement under, and a fixture filing in accordance with, the California Uniform Commercial Code, as it may be amended from time to time. The filing of a financing statement pertaining to personal property may not be construed in any way as derogating from or impairing the lien of, or the rights or obligations of the parties under, this Deed of Trust.

- 2. <u>Obligations Secured</u>. This Deed of Trust is given for the purpose of securing the following (collectively, the "Secured Obligations"):
  - (a) performance of all present and future obligations of Trustor set forth in the Agreement related to the SSP Loan, specifically compliance with certain restrictions on the use of the Property recited in that certain Declaration of Restrictions executed by Trustor, dated as of the date of and being recorded concurrently with this Deed of Trust, as it may be amended from time to time, and the promissory note dated the date of this Deed of Trust made by Trustor to the order of Beneficiary (as it may be amended from time to time, the "SSP Note") and performance of each agreement incorporated by reference, contained therein, or entered into in connection with the Agreement;
  - (b) payment of the indebtedness evidenced by the Agreement and the SSP Note in the original principal amount of <u>Thirty Million Three Hundred Eighty-Five Thousand Two Hundred Twenty-Five and No/100 Dollars</u> (\$30,385,225.00), without interest, according to the terms of the Agreement and the SSP Note; and
  - (c) payment of any additional sums Trustor may borrow or receive from Beneficiary, when evidenced by another note (or any other instrument) reciting that payment is secured by this Deed of Trust

# 3. Assignment of Rents.

- (a) Assignment as Additional Security. Trustor hereby irrevocably grants, transfers, and assigns to Beneficiary all of its right, title, and interest in and to the Rents as additional security for the Secured Obligations. Subject to the provisions of subsection 3(d) below, Beneficiary hereby confers upon Trustor a license ("License") to collect and retain the Rents as they become due and payable, so long as no Event of Default exists and is continuing. If an Event of Default has occurred and is continuing, Beneficiary shall have the right, which it may choose to exercise in its sole discretion, to terminate this License without notice to or demand upon Trustor, and without regard to the adequacy of Beneficiary's security under this Deed of Trust.
- (b) <u>Collection and Application of Rents</u>. Subject to the License granted to Trustor under subsection 3(a) above, Beneficiary has the right, power, and authority to collect any and all Rents. Subject to the License granted to Trustor under subsection 3(a) above, Trustor hereby appoints Beneficiary its attorney-in-fact to perform any and all of the following acts, if and at the times when Beneficiary in its sole discretion may so choose:
  - 1. Demand, receive, and enforce payment of any and all Rents; or
  - 2. Give receipts, releases, and satisfactions for any and all Rents; or
  - 3. Sue either in the name of Trustor or in the name of Beneficiary for any and all Rents.

Beneficiary's right to the Rents does not depend on whether or not Beneficiary takes possession of the Property. In Beneficiary's sole discretion, it may choose to collect Rents either with or without taking possession of the Property. Beneficiary shall apply all Rents collected by it in the manner provided under this Deed of Trust. If an Event of Default occurs while Beneficiary is in possession of all or part of the Property and is collecting and applying Rents as permitted under this Deed of Trust, Beneficiary, Trustee and any receiver shall nevertheless be entitled to exercise and invoke every right and remedy afforded any of them under this Deed of Trust and at law or in equity, including the right to exercise the power of sale granted hereunder.

- (c) <u>Beneficiary Not Responsible</u>. Under no circumstances shall Beneficiary have any duty to produce Rents from the Property. Regardless of whether or not Beneficiary, in person or by agent, takes actual possession of the Real Property and Improvements, Beneficiary is not and shall not be deemed to be:
  - 1. A "mortgagee in possession" for any purpose; or
  - 2. Responsible for performing any of the obligations of the lessor under any lease; or
  - 3. Responsible for any waste committed by lessees or any other parties, any dangerous or defective condition of the Property, or any negligence in the management, upkeep, repair, or control of the Property; or

- 4. Liable in any manner for the Property or the use, occupancy, enjoyment or operation of all or any part of it.
- (d) <u>Election by Beneficiary</u>. Upon the occurrence and during the continuance of an Event of Default, Beneficiary, at its option, may exercise its rights under this Section or otherwise provided under applicable law (including, but not limited to, under Section 2938 of the California Civil Code).
- 4. <u>Trustor's Covenants</u>. To protect the security of this Deed of Trust, Trustor agrees as follows:
  - (a) to perform the Secured Obligations in accordance with their respective terms;
  - (b) to keep the Land and the Improvements in good condition and repair, normal wear and tear and acts of God excepted; not to remove or demolish any Improvements without Beneficiary's prior written consent; to complete or restore promptly and in good and workmanlike manner any Improvement constructed, damaged or destroyed on the Land; to pay when due all claims for labor performed and materials furnished therefor, subject to Trustor's right to contest any claim in good faith; to comply with all laws affecting the Project, subject to Trustor's right to contest any claim in good faith; not to commit or permit waste with respect to the Land or the Improvements; not to commit, suffer or permit any act upon the Land or the Improvements in violation of law, including Environmental Laws; and to do all other acts made reasonably necessary by the character or use of the Land and the Improvements;
  - (c) to provide, maintain and deliver to Beneficiary property and liability insurance as required under the Agreement and apply any insurance proceeds as provided below;
  - (d) to appear in and defend any action or proceeding purporting to affect the security hereof or the rights or powers of Beneficiary or Trustee; and to pay all costs and expenses, including cost of evidence of title and reasonable attorneys' fees and costs incurred in any such action or proceeding in which Beneficiary or Trustee may appear and in any suit brought by Beneficiary to foreclose this Deed of Trust following an Event of Default;
  - (e) to pay in accordance with the Agreement, but in each case prior to delinquency: (i) all taxes and assessments affecting the Property, including assessments on appurtenant water stock; and (ii) all encumbrances, charges and liens, with interest, on the Property or any part thereof that appear to be prior or superior hereto;
  - (f) should Trustor fail to make any payment or to do any act as herein provided, then, without: (i) obligation to do so; (ii) notice to or demand upon Trustor; or

- (iii) releasing Trustor from any obligation hereof, Beneficiary or Trustee may: (A) make or do the same in any manner and to the extent as it deems necessary to protect the security hereof; (B) appear in and defend any action or proceeding purporting to affect the security hereof or the rights or powers of Beneficiary or Trustee; (C) pay, purchase, contest or compromise any encumbrance, charge or lien that in its judgment appears to be prior or superior hereto; and (D) in exercising these powers, pay necessary expenses, employ counsel and pay reasonable attorneys' fees and costs, and Trustor consents to Beneficiary's and/or Trustee's entry upon the Land and Improvements for any purpose set forth in this Subsection, including Beneficiary's exercise of its rights under California Code of Civil Procedure Section 564(c); and
- (g) to reimburse within five (5) days of demand all sums expended by Beneficiary or Trustee pursuant to this Deed of Trust, with interest at an annual rate of interest equal to the lesser of: (i) ten percent (10%); or (ii) the maximum lawful rate from date of expenditure to the date of payment.

#### 5. Insurance and Condemnation Proceeds.

- (a) Trustor hereby assigns to Beneficiary any award of damages arising from the condemnation of all or any part of the Property for public use and any insurance proceeds arising from injury to all or any part of the Property or the Project.
- (b) Any condemnation award or insurance proceeds must be paid to Beneficiary or, if Beneficiary has consented to subordinate the lien of this Deed of Trust to the lien of another lender for the Project, according to the provisions in the senior lender's loan documents.
- (c) If a condemnation award or insurance proceeds are paid to Beneficiary, Beneficiary will release or authorize the release of funds to Trustor, provided that the funds will be used for the reconstruction of the Project in accordance with: (i) projections demonstrating that reconstruction is economically feasible; and (ii) Trustor's construction budget, each of which must be satisfactory to Beneficiary in its reasonable discretion. In all other cases, Beneficiary may choose in its discretion to apply funds to Trustor's obligations under the SSP Note and the Agreement or to any senior obligations, in accordance with the respective priorities of the approved lienholders as their interests may appear of record, with the remaining funds, if any, released to Trustor.
- (d) Trustor agrees that Beneficiary's application or release of funds pursuant to this Section will not cure or waive any default or Notice of Default (as defined below) or invalidate any act by Beneficiary performed following a default pursuant to any City Document unless the default has been cured by the application or release of funds.
  - 6. Further Agreements. Trustor further acknowledges and agrees as follows:

- (a) Beneficiary does not waive its right either to require prompt payment when due of all other sums secured by this Deed of Trust or to declare Trustor in default for failure to pay timely by accepting payment of any sum secured hereby after its due date.
- (b) Trustee may reconvey any part of the Property at any time or from time to time, without liability therefor and without notice, upon written request of Beneficiary and presentation of this Deed of Trust and the SSP Note for endorsement without affecting the liability of any entity or person for payment of the indebtedness secured hereby.
- (c) Upon: (i) written request of Beneficiary stating that all obligations secured hereby have been paid or performed; (ii) Beneficiary's surrender of this Deed of Trust and the SSP Note to Trustee for cancellation and retention or other disposition as Trustee in its sole discretion may choose; and (iii) payment of its fees, if any, Trustee shall reconvey the Property then held hereunder without covenant or warranty.
- (d) As additional security, Trustor hereby irrevocably, absolutely and unconditionally assigns to Beneficiary all Rents, whether now due, past due or to become due, subject to Beneficiary's grant to Trustor of a license to collect and retain Rents as they become due and payable so long as Trustor has not defaulted in performance of the Secured Obligations.
- (e) Any voluntary or involuntary conveyance, sale, encumbrance, pledge or other transfer of all or any interest in the Property or in Trustor, including a security interest, in violation of the Agreement will constitute an Event of Default (as defined below) giving Beneficiary the right to exercise its remedies at law or in equity.
- (f) For the purposes of this Deed of Trust, Beneficiary from time to time may substitute a successor or successors to Trustee named herein or acting hereunder by instrument in writing executed by Beneficiary and duly acknowledged and recorded in the office of the recorder of San Francisco County, which instrument shall be conclusive proof of proper substitution of a successor trustee or trustees. Without conveyance from Trustee, any successor or substitute trustee will succeed to all title, estate, rights, powers and duties of Trustee. The instrument must contain the name of the original Trustor, Trustee and Beneficiary hereunder, the recording information for this Deed of Trust and the name and address of the new Trustee.
- (g) This Deed of Trust applies to, inures to the benefit of, and binds all parties hereto, their heirs, legatees, devisees, administrators, executors, successors and assigns, provided that this subsection does not constitute Beneficiary's consent to any transfer in violation of this Deed of Trust. The term Beneficiary shall mean the holder of the SSP Note, whether or not named as Beneficiary herein. In this Deed of Trust,

whenever the context so requires, the masculine gender includes the feminine and/or the neuter, and the singular number includes the plural.

- (h) Trustee accepts this Trust when this duly executed and acknowledged Deed of Trust is made a public record as provided by law. Trustee is not obligated to notify any party hereto of pending sale under any other deed of trust or of any action or proceeding in which Trustor, Beneficiary or Trustee shall be a party unless brought by Trustee.
- 7. <u>Beneficiary's Rights Following Default</u>. Upon any default by Trustor in performance of the Secured Obligations following expiration of any applicable notice and cure periods ("Event of Default"):
  - (a) Trustor's license to collect and retain Rents will terminate automatically.
  - (b) Trustor consents to Beneficiary's entry upon and taking possession of the Property or any part thereof, at any time after the occurrence of an Event of Default without notice, either in person, by agent or by a receiver to be appointed by a court without regard to the adequacy of any security for the indebtedness hereby secured to sue for or otherwise collect and apply Rents, less costs and expenses of operation and collection, including those of the Property, in its own name or in the name of Trustor. Beneficiary's collection and application of Rents shall not cure or waive any Event of Default or Notice of Default or invalidate any act done pursuant to any notice.
  - (c) Beneficiary may declare all sums secured hereby immediately due and payable by delivery to Trustee of written declaration of default and demand for sale and of written notice of default and of election to cause to be sold the Property ("Notice of Default"), and:
  - i. Trustee shall cause the Notice of Default to be filed for record. Beneficiary also shall deposit with Trustee this Deed of Trust, the SSP Note and all documents evidencing expenditures secured hereby.
  - ii. After the lapse of time then required by law following the recordation of a Notice of Default, and notice of sale ("Notice of Sale") having been given as then required by law, Trustee without demand on Trustor may sell the Property at the time and place fixed in the Notice of Sale either as a whole or in separate parcels in any order at public auction to the highest bidder for cash in lawful money of the United States payable at time of sale. Trustee may postpone sale of all or any portion of the Property by public announcement at the time and place of sale and from time to time thereafter may postpone the sale by public announcement at the time fixed by the preceding postponement. Trustee shall deliver to any purchaser a trustee's deed conveying the property so sold, but without any covenant or warranty, express or

implied. The recitals in the trustee's deed of any matters of facts shall be conclusive proof of the truthfulness thereof. Any person, including Trustor, Trustee or Beneficiary, may purchase at the sale.

- iii. After deducting all costs, fees and expenses of Trustee and of this Trust, including cost of evidence of title in connection with sale, Trustee shall apply the proceeds of sale to payment of: (A) all sums expended under the terms of this Deed of Trust not then repaid, with accrued interest at the highest rate allowed by law in effect at the date hereof; (B) all other sums then secured hereby; and (C) the remainder, if any, to the person or persons legally entitled thereto.
- 8. <u>Notice of Default to Trustor</u>. The undersigned Trustor requests that a copy of any Notice of Default and of any Notice of Sale hereunder be mailed to it at its address set forth above or any succeeding address given by notice in accordance with the Agreement.

# **TRUSTOR:**

# 629 POST, LLC,

# A California limited liability company

By: Swords to Plowshares Veterans Rights Organization a California nonprofit public benefit corporation

Its: Sole Member and Manager

By: \_\_\_\_\_

Name: Michael Blecker
Title: Executive Director

ALL SIGNATURES MUST BE NOTARIZED

# **EXHIBIT A**

# Legal Description of the Property

The land referred to is situated in the County of San Francisco, City of San Francisco, State of California, and is described as follows:

BEGINNING AT A POINT ON THE SOUTHERLY LINE OF POST STREET, DISTANT THEREON 92 FEET AND 10 INCHES WESTERLY FROM THE WESTERLY LINE OF TAYLOR STREET; RUNNING THENCE WESTERLY ALONG SAID LINE OF POST STREET 44 FEET AND 8 INCHES; THENCE AT A RIGHT ANGLE SOUTHERLY 70 FEET, MORE OR LESS, TO THE NORTHERLY LINE OF ADELAIDE PLACE; THENCE EASTERLY ALONG SAID LINE OF ADELAIDE PLACE 44 FEET AND 8 INCHES; THENCE AT A RIGHT ANGLE NORTHERLY 70 FEET, MORE OR LESS, TO THE POINT OF BEGINNING.

BEING A PORTION OF 50 VARA BLOCK NO. 223

APN: Lot 032, Block 0305

Street Address: 629 Post Street

San Francisco, CA 94109

#### SECURED PROMISSORY NOTE

(Small Sites Program – 629 Post Street)

Principal Amount: \$30,385,225 San Francisco, CA

Date: [Date]

FOR VALUE RECEIVED, the undersigned, **629 Post, LLC**, a California limited liability company ("Maker"), hereby promises to pay to the order of the CITY AND COUNTY OF SAN FRANCISCO, a municipal corporation, or holder (as the case may be, "Holder"), the principal sum of Thirty Million Three Hundred Eighty-Five Thousand Two Hundred Twenty-Five and No/100 Dollars (\$30,385,225.00) (the "Loan Amount"), or so much of the Loan Amount as may be disbursed from time to time pursuant to the Agreement described in Section 1 below, together with interest thereon, as provided in this Note.

- 1. <u>Agreement</u>. This Secured Promissory Note ("Note") is given under the terms of a Loan Agreement by and between Maker and Holder dated as of the date of this Note, as it may be amended from time to time (the "Agreement"), which Agreement is incorporated herein by reference. Maker's obligations under this Note and the Agreement are secured by that certain Deed Of Trust, Assignment Of Rents, Security Agreement And Fixture Filing (Small Sites Program) dated as of the date of this Note ("Deed of Trust"), made by Maker for the benefit of Holder. Definitions and rules of interpretation set forth in the Agreement apply to this Note. In the event of any inconsistency between the Agreement and this Note, this Note will control.
- 2. <u>Interest</u>. Interest will not accrue on the principal balance outstanding under this Note from the date of disbursement of funds by Holder through the Maturity Date.
- 3. Default Interest Rate. Upon the occurrence of an Event of Default under any City Document, interest will be deemed to have accrued on the outstanding principal balance of the Loan at a compounded annual rate equal to the Prime Rate most recently announced by Bank of America, for the immediately preceding month, plus four percent (4%), which rate will automatically be reduced if it is higher than the rate an individual is permitted to legally charge, commencing on the date the Loan Amount is disbursed through the earlier of: (x) the date on which the Event of Default is cured; or (y) the date on which all amounts due under the City Documents are paid to Holder. Maker acknowledges and agrees that the default interest that must be paid in the event of an Event of Default pursuant to this Section represents a reasonable sum considering all the circumstances existing on the date of this Note and represents a fair and reasonable estimate of the costs that will be sustained by Holder if Maker defaults. Maker further agrees that proof of actual damages would be costly and inconvenient and that default interest will be paid without prejudice to Holder's right to collect any other amounts to be paid or to exercise any of its other rights or remedies under any City Document.

# 4. Repayment of Loan Amount.

4.1 Maker will not make annual payments of principal during the loan term. The unpaid principal balance of the Loan will be due and payable on the date that is the second (2<sup>nd</sup>) anniversary of the first day of the first full month following the date that the Deed of Trust is recorded in the Recorder's Office of San Francisco County ("the **Maturity Date**"). If the

Maturity Date or any other payment date falls on a weekend or holiday, it will be deemed to fall on the next succeeding business day.

5. <u>Security</u>. Maker's obligations under this Note are secured by the Deed of Trust.

# 6. Terms of Payment.

- 6.1 All Payments must be made in currency of the United States of America then lawful for payment of public and private debts.
- 6.2 All Payments must be made payable to Holder and mailed or delivered in person to Holder's office at One South Van Ness Avenue, 5<sup>th</sup> Floor, San Francisco, CA 94103, or to any other place Holder from time to time designates.
- 6.3 In no event will Maker be obligated under the terms of this Note to pay interest exceeding the lawful rate. Accordingly, if the payment of any sum by Maker pursuant to the terms of this Note would result in the payment of interest exceeding the amount that Holder may charge legally under applicable state and/or federal law, the amount by which the payment exceeds the amount payable at the lawful interest rate will be deducted automatically from the principal balance owing under this Note.
- 6.4 Maker waives the right to designate how Payments will be applied pursuant to California Civil Code Sections 1479 and 2822. Holder will have the right in its sole discretion to determine the order and method of application of Payments to obligations under this Note as set forth in Section 4.1 of this Note.
- 6.5 Except as otherwise set forth in this Note or in the Agreement, no prepayment of this Note shall be permitted without Holder's prior written consent, which may be given or withheld in Holder's sole discretion.
- 6.6 Subject to this Section, Holder will not seek or obtain judgment against Maker for the payment of any amounts due under this Note following a judicial or nonjudicial foreclosure of the Deed of Trust, and Holder's sole recourse against Maker for any default under this Note will be limited to the collateral for the Loan, provided, however, that this Section will be deemed void and of no effect if Maker challenges Holder's right to foreclose following an Event of Default in any legal proceeding on the grounds that the City Documents are not valid and enforceable under California law. This provision does not limit in any way Holder's right to recover sums arising under any obligation of Maker to indemnify Holder of sums incurred by Holder as a result of Maker's fraud, willful misrepresentation, misapplication of funds (including Loan Funds and Rents), waste or negligent or intentional damage to the collateral for the Loan.

#### 7. Default.

- 7.1 Any of the following will constitute an Event of Default under this Note:
- (a) Maker fails to make any payment required under this Note within ten (10) days of the date it is due; or
- (b) the occurrence of any other Event of Default under the Agreement or other instrument securing the obligations of Maker under this Note or under any other agreement between Maker and Holder with respect to the Project.
- 7.2 Upon the occurrence of any Event of Default, without notice to or demand upon Maker, which are expressly waived by Maker (except for notices or demands otherwise required by applicable laws to the extent not effectively waived by Maker and any notices or demands specified in the City Documents), Holder may exercise all rights and remedies available under this Note, the Agreement or otherwise available to Holder at law or in equity. Maker

acknowledges and agrees that Holder's remedies include the right to accelerate the Maturity Date by declaring the outstanding principal balance of the Loan, together with all accrued and unpaid interest and unpaid fees and costs incurred, due and payable immediately, in which case, the Maturity Date will be superseded and replaced by the date established by Holder.

#### 8. Waivers.

- 8.1 Maker expressly agrees that the term of this Note or the date of any payment due hereunder may be extended from time to time with Holder's consent, and that Holder may accept further security or release any security for this Note, all without in any way affecting the liability of Maker.
- 8.2 No extension of time for any payment made by agreement by Holder with any person now or hereafter liable for the payment of this Note will operate to release, discharge, modify, change or affect the original liability of Maker under this Note, either in whole or in part.
- 8.3 The obligations of Maker under this Note are absolute, and Maker waives any and all rights to offset, deduct or withhold any payments or charges due under this Note for any reason whatsoever.

## 9. Miscellaneous Provisions.

- 9.1 All notices to Holder or Maker must be given in the manner and at the addresses set forth in the Agreement, or to the addresses Holder and/or Maker hereafter designate in accordance with the Agreement.
- 9.2 In the event of any legal proceedings arising from the enforcement of or a default under this Note or in any bankruptcy proceeding of Maker, the non-prevailing party promises to pay all reasonable costs and expenses, including reasonable attorneys' fees, incurred by the prevailing party in the proceeding, as provided in the Agreement.
- 9.3 This Note may be amended only by an agreement in writing signed by the party against whom enforcement of any waiver, change, modification or discharge is sought.
- 9.4 This Note is governed by and must be construed in accordance with the laws of the State of California, without regard to the choice of law rules of the State.
  - 9.5 Time is of the essence in the performance of any obligations hereunder.

# "MAKER"

# 629 Post, LLC, a California limited liability company

By: Swords to Plowshares Veterans Rights Organization a California nonprofit public benefit corporation

Its: Sole Member and Manager

By:		

Name: Michael Blecker Title: Executive Director Free Recording Requested Pursuant to Government Code Section 27383

Recording requested by and when recorded mail to:
City and County of San Francisco
Mayor's Office of Housing and Community Development
1 South Van Ness Avenue, 5th Floor
San Francisco, California 94103
Attn: Housing Loan Administrator

-----Space Above This Line for Recorder's Use-----

629 Post Street San Francisco, CA 94109 Assessor's Lot 032, Block 0305

#### **DECLARATION OF RESTRICTIONS**

629 Post Street

THIS DECLARATION OF RESTRICTIONS ("Declaration") is made as of [Date], 2023, by 629 POST LLC, a California limited liability company ("Borrower"), in favor of the CITY AND COUNTY OF SAN FRANCISCO, represented by the Mayor, acting through the Mayor's Office of Housing and Community Development (the "City").

## **RECITALS**

- A. The City is making a loan (the "Loan") to Borrower of Academy of Art University Settlement Funds to finance costs associated with the acquisition and rehabilitation of the real property described in **Exhibit A** attached hereto and incorporated herein by reference (the "Property") as low- to moderate-income housing (the "Project"). The Loan is evidenced by, among other documents, a Loan Agreement between the City and Borrower dated as of the date of this Declaration, as it may be amended from time to time (the "Agreement"). The Agreement is incorporated by reference in this Declaration as though fully set forth in this Declaration and is available through the Mayor's Office of Housing and Community Development ("MOHCD") at the address first specified in the recording request set forth above. Definitions and rules of interpretation set forth in the Agreement apply to this Declaration.
- B. Pursuant to the Agreement, Borrower has agreed to comply with certain affordability and other use and occupancy restrictions (collectively, the "**Regulatory Obligations**"), commencing on the Agreement Date, and continuing for as long as the Project or any modification of the Project remains in existence, but in any event no event less than ninety-nine (99) years from the date the Deed of Trust is recorded in the Official Records of

San Francisco County (the "Compliance Term"), even if the Loan is repaid or otherwise satisfied or the Deed of Trust is reconveyed. Borrower's covenants and agreements described in this Declaration are a material part of the consideration for the City in making the Loan, and without Borrower's agreement to subject the Property to the Regulatory Obligations even after the Loan is satisfied, the City would be unwilling to make the Loan to Borrower.

#### **AGREEMENT**

Now, therefore, in consideration of the City's providing the Loan in accordance with the City Documents, Borrower agrees as follows:

- 1. <u>Definitions</u>. Any capitalized terms in this Declaration that are not defined herein shall have the meaning set forth in the Agreement. In the event of any conflict between the terms of this Declaration and the terms of the Agreement, the terms of the Agreement (including the following defined terms) shall control unless otherwise expressly stated. As used in this Declaration, the following words and phrases have the following meanings:
  - (a) "Approved Programming" means programming that City has approved for use at the Project.
  - (b) "Median Income" means the Maximum Income by Household Size derived from the Unadjusted Area Median Income for HUD Metro Fair Market Rent Area that Contains San Francisco, as published annually by MOHCD, or a successor metric approved by MOHCD.
  - (c) "Median Income Rent" means the Maximum Monthly Rent by Unit Type derived from the Unadjusted Area Median Income for HUD Metro Fair Market Rent Area that Contains San Francisco, as published annually by MOHCD, or a successor metric approved by MOHCD.
- (d) "Qualified Tenant" means household occupying the Project that has been certified and approved as earning no more than the maximum permissible annual income level allowed by this Agreement and that has entered into a lease with Borrower in a form approved by City. As the context requires, "Qualified Tenant" also means households occupying the Project that have entered into a lease with Borrower in a form approved by City but have not been income certified. "Qualified Tenant" includes Veteran Tenants, except for those Veteran Tenants who occupy the Project as part of a transitional housing program approved by MOHCD.
- (e) "**Rent**" means the monthly sum charged to Qualified Tenants for rent in accordance with this Declaration.
- (f) "Severely Rent Burdened" means a Qualified Tenant household paying monthly Rent that is fifty percent (50%) or more of its gross monthly income (as shown on

the Qualified Tenant's income certification required by Section 5 and confirmed by MOHCD).

- (g) "Unit" means any residential rental unit within the Project.
- (h) "Veteran Tenant" means a veteran household occupying the Project that is eligible for Rent subsidies such as VASH or other MOHCD-approved subsidy program benefitting veterans, or otherwise in accordance with Borrower's Approved Programming.
- 2. <u>Regulatory Obligations</u>. Borrower must comply with the Regulatory Obligations through the expiration of the Compliance Term, including without limitation those described in this Declaration, regardless of any reconveyance of the Deed of Trust.

# 3. Affordability and Restrictions.

(a) Restrictions. Commencing no later than sixty (60) days after Construction Completion, Borrower will rent vacant Units at the Project to Veteran Tenants. Borrower covenants to rent all Units not occupied by Veteran Tenants to households certified as Qualified Tenants at initial occupancy and at the Rent described in Section 3(b). As provided in Section 7.2(b) of the Agreement, a Qualified Tenant may not be required to vacate the Unit due to subsequent rises in household income. Qualified Tenants must pay at least 20% of their gross household income towards Rent unless otherwise approved by MOHCD, provided that in no event shall any Qualified Tenant be required to pay Rent in excess of the lesser of (i) Median Income Rent or (ii) 20% below the market rents of comparable units as approved by MOHCD except as provided in Section 4(c).

# (b) Rents on Agreement Date.

(i) Required Rents for the Units as of the Agreement Date shall be as follows:

Unit Number	Unit Size	Rent (monthly payments) as of the Agreement Date
		of the Agreement Date
305	SRO + in-unit	\$641
303	bathroom	\$041
402	SRO + in-unit	¢727
402	bathroom	\$737
600	SRO + in-unit	\$2.202
600	bathroom	\$2,203
(02	SRO + in-unit	Ф <b>7</b> 27
602	bathroom	\$737
(00	SRO + in-unit	¢1.050
608	bathroom	\$1,850

(ii) Required Rents for Units occupied by Veteran Tenants shall be as follows:

Subsidy Type	Unit Size	Rent (monthly payments) as of the no later than sixty (60) days after Construction Completion
Safe Haven	SRO + in-unit bathroom	\$2,800
HUD-VASH	SRO + in-unit bathroom	\$2,658
Contiuum of		
Care/ Shelter	SRO + in-unit	\$1,586
+ Care UD-	bathroom	ψ1,360
VASH		

- (c) <u>Vacancies after the Agreement Date</u>. After the Agreement Date, each Unit that become vacant shall not be required to be leased until sixty (60) days after Construction Completion. Sixty (60) days after Construction Completion, each Unit that is or becomes vacant shall be occupied by Veteran Tenants. If a Unit is occupied by Veteran Tenants, that Unit will be occupied by Qualified Tenants, and Rent for each Unit that becomes vacant shall be set at an amount no greater than the lesser of (i) 100% Median Income Rent or (ii) 20% below the market rents of comparable units as approved by MOHCD.
- 4. Rent Adjustments and Restrictions. Rent for all Units shall be increased annually on the anniversary of the Agreement Date by the greater of: (x) the percentage change in annual operating expenses, up to a maximum of 3.5%; or (y) 2%, except as follows:

# (a) Reserved

(b) Severely Rent Burdened Qualified Tenants. If the Rent increase described in this Section 4 results in any Qualified Tenant household becoming Severely Rent Burdened, Borrower is not required to increase the Rent of the Severely Rent Burdened Qualified Tenant until such time as the Qualified Tenant is no longer Severely Rent Burdened, provided that: (i) Borrower first demonstrates to the satisfaction of MOHCD, in MOHCD's sole discretion, that the Project maintains short- and long-term financial sustainability in the form of positive cash flow, adequately funded reserves, and other indicators as MOHCD may reasonably request; (ii) at each annual income recertification, the ability of all households to pay required rent increases will be reassessed, as will the Borrower cash flow, to ensure short- and long-term financial sustainability if Borrower elects not to impose the required annual Rent increase for any Severely Rent Burdened Qualified Tenant; and (iii) all Regulatory Obligations continue to be met. Similarly, if the circumstances

described in this subsection are met, a Unit becomes vacant and a Qualified Tenant demonstrates to Borrower that it is Severely Rent Burdened, Borrower may reduce such Qualified Tenant's Rent to a level no lower than 40% of that Qualified Tenant's gross monthly income, thus resulting in a higher Rent that will be required for the vacant Unit. If more than one Qualified Tenant is eligible for such a Rent reduction, the reduction shall be equally distributed among such eligible Qualified Tenants.

- (c) Recovery of Project Expenses. With the City's prior written approval, Rent increases for Units exceeding the amounts permitted under the first sentence of Section 4 may be permitted once annually in order to recover increases in approved Project Expenses, provided that: (i) in no event may single or aggregate Rent increases exceed ten percent (10%) per year unless such an increase is contemplated in a City-approved temporary relocation plan or is necessary due to the expiration of Section 8 or other rental subsidies; and (ii) Rents for each Unit may in no event exceed the lesser of (i) Median Income rent or (ii) 20% below the market rents of comparable units as approved by MOHCD. The City's approval for such Rent increases under this subsection shall not be unreasonably withheld.
- (d) Rent Subsidy Programs. For those households that hold rent subsidy vouchers, such as Section 8 and VASH, on an annual basis Borrower shall request and use best efforts to receive an increase in contract rent equivalent to the percentage change in Fair Market Rent or equivalent payment standard, whichever is greater. For any Qualified Tenant participating in a rent or operating subsidy program where the rent charged is calculated as a percentage of household income, adjustments to Rent charged may be made according to the rules of the relevant subsidy program, provided that the Qualified Tenant paid portion of Rent does not exceed (i) Median Income rent or (ii) 20% below the market rents of comparable units as approved by MOHCD. For any Qualified Tenant that becomes ineligible to continue participating in a rent or operating subsidy program, there is no limit on the increase in Rent charged as long as it does not exceed (i) Median Income rent or (ii) 20% below market rents of comparable units as approved by MOHCD.
- (e) Recovery of Property Tax Increases. In addition to the Rent increases contemplated in this Section 4 and with the City's prior written approval, if a Qualified Tenant's household income exceeds eighty percent (80%) of California Median Income (as published by the California Department of Housing and Community Development) during occupancy of a Unit, Borrower may adjust the charges for Rent for such Qualified Tenant to absorb the amount of property taxes attributable to the Qualified Tenant's Unit as a result of the loss of the State of California's welfare exemption for low-income housing properties. The City may, in its sole discretion, require that Rent increases allowed under this subsection be implemented over a period of time in order to reduce the burden on an existing Qualified Tenant. Rents charged under this subsection may not (i) Median Income rent; (ii) 20% below the market rents of comparable units as approved by MOHCD; or (iii) 20% of gross household income. The City's approval for such Rent increases shall not be unreasonably withheld. If such Qualified Tenant's household income subsequently decreases and the Unit becomes eligible for the California welfare property tax exemption, Borrower may reduce

such Qualified Tenant's Rent by the amount of property tax savings attributable to the Qualified Tenant's Unit, as provided in Section 4(b).

- (f) Excess Rent. If Borrower increases Rents or offers a vacant Unit for rent at a rate that exceeds the rules described in this Declaration, the resulting excess cash flow will be paid by Borrower to the Qualified Tenants who were overcharged, and Borrower's actions will constitute an Event of Default pursuant to Section 19 of the Agreement.
- 5. <u>Certification</u>. While units are being occupied by Veteran Tenants, Borrower shall follow established referral and vetting processes, in accordance with program and subsidy regulations, to ensure that all tenants residing in those units are of low income. For units that are not being occupied by Veteran Tenants, the following shall apply:
- (a) As a condition to initial occupancy, each person who desires to be a Qualified Tenant in the Project must sign and deliver to Borrower a certification in the form attached to the Loan Agreement as <a href="Exhibit C">Exhibit C</a>, in which the prospective Qualified Tenant certifies that he/she or his/her household qualifies as a Qualified Tenant, which certification is reviewed and approved by Borrower and the City. In addition, each person must provide any other information, documents or certifications deemed necessary by the City to substantiate the prospective Qualified Tenant's income. Certifications provided to and accepted by the San Francisco Housing Authority will satisfy this requirement.
- (b) Each Qualified Tenant in the Project must recertify its household income to Borrower annually.
- (c) Income certifications with respect to each Qualified Tenant who resides in a Unit or resided therein during the immediately preceding calendar year must be maintained on file at Borrower's principal office, and Borrower must file copies thereof with the City promptly upon request by the City.
- 6. Nondiscrimination. Borrower agrees not to discriminate against or permit discrimination against any person or group of persons because of race, color, creed, national origin, ancestry, age, sex, sexual orientation, disability, gender identity, height, weight, source of income or acquired immune deficiency syndrome (AIDS) or AIDS related condition (ARC) in the operation and use of the Project except to the extent permitted by law or required by any other funding source for the Project. Borrower agrees not to discriminate against or permit discrimination against Qualified Tenants using Section 8 certificates or vouchers or assistance through other rental subsidy programs.
- 7. <u>Remedies</u>. During the Compliance Term the City may rely on the Deed of Trust and/or this Declaration, in the City's discretion, to enforce any of the City's rights under the City Documents.
- 8. <u>Covenants Run with the Land</u>. This Declaration and the Regulatory Obligations constitute covenants running with the land and bind successors and assigns of Borrower and

any non-borrower owner of the Property. In the event that Borrower fails to comply with the Regulatory Obligations to the City's satisfaction, in its sole discretion, within thirty (30) days of Borrower's receipt of notice from the City to so comply, the City at its option may exercise any rights available at equity or in law, including, without limitation, institute an action for specific performance. Borrower shall pay the City's costs in connection with the City's enforcement of the terms of this Declaration, including, without limitation, the City's attorneys' fees and costs.

Borrower has executed this Declaration as of the date first written above.

# **BORROWER**

# 629 POST, LLC,

a California limited liability company

By: Swords to Plowshares Veterans Rights Organization a California nonprofit public benefit corporation

Its: Sole Member and Manager

By:		
Name:	Michael Blecker	

Title: Executive Director

ALL SIGNATURES MUST BE NOTARIZED

# EXHIBIT A

# Legal Description of the Property

The land referred to is situated in the County of San Francisco, City of San Francisco, State of California, and is described as follows:

BEGINNING AT A POINT ON THE SOUTHERLY LINE OF POST STREET, DISTANT THEREON 92 FEET AND 10 INCHES WESTERLY FROM THE WESTERLY LINE OF TAYLOR STREET; RUNNING THENCE WESTERLY ALONG SAID LINE OF POST STREET 44 FEET AND 8 INCHES; THENCE AT A RIGHT ANGLE SOUTHERLY 70 FEET, MORE OR LESS, TO THE NORTHERLY LINE OF ADELAIDE PLACE; THENCE EASTERLY ALONG SAID LINE OF ADELAIDE PLACE 44 FEET AND 8 INCHES; THENCE AT A RIGHT ANGLE NORTHERLY 70 FEET, MORE OR LESS, TO THE POINT OF BEGINNING.

BEING A PORTION OF 50 VARA BLOCK NO. 223

APN: Lot 032, Block 0305

**Street Address:** 

629 Post Street

San Francisco, CA 94109



# SSP ACQUISITION AND REHABILITATION FUNDS LOAN APPROVAL RECOMMENDATION

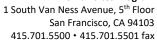
Date:	October 28, 2022
From:	Amanda Fukutome-Lopez
<b>Evaluation of Request for:</b>	Acquisition and Rehabilitation Funding
	2022 Acquisition and Rehabilitation
NOFA/Program:	Financing for Small Sites Program
	Properties Program Guidelines
Applicants	Swords to Plowshares Veterans Rights
Applicant:	Organization
Co-Applicant:	N/A
Ownership Entity (if different):	629 Post LLC
Project Name (if any):	
Due in at Addunce (with successful at).	629 Post Street, between Taylor Street and
Project Address (with cross street):	Shannon Street
Number of Units with Unit Mix:	62 Residential and 2 Commercial
Supervisor and District:	Aaron Peskin/District 3
Amount of SSP Funds Requested:	\$30,385,225
Amount of SSP Funds Recommended:	\$30,385,225
Amount of PASS ("Prop C") Funds	N/A
Recommended:	N/A
Source of Funds Recommended:	SSP: AAU
Type of Financing:	Acquisition and Rehabilitation

#### 1. SUMMARY/BRIEF PROJECT UPDATE

Swords to Plowshares: Veterans Rights Organization ("Swords to Plowshares", "629 Post LLC," or the "Sponsor") requests a commitment of up to \$30,385,225 in Small Sites Program ("SSP") funding from the Mayor's Office of Housing and Community Development ("MOHCD") to finance the acquisition and rehabilitation of 62 single residential occupancy ("SRO") units and two commercial units for the property located at 629 Post Street, also known as the Sheldon Hotel, in the Civic Center/Downtown neighborhood of San Francisco ("the Project" or "629 Post"). Of the total units, 5 are currently occupied by residents who will be relocated to rehabbed units onsite while their unit is updated. Upon full rehabilitation, the Project will immediately provide another 57 units of housing for unhoused and formerly unhoused vets.

Applicant: Swords to Plowshares: Veterans Rights Organization

Project Name and Address: 629 Post Street





The Project is currently owned by the KAA Family Trust and Jahangir Ardebilchi, private market owners that wish to sell the property. Swords to Plowshares signed a Purchase Sale Agreement ("PSA") on June 9, 2022 to acquire the Project for \$13,600,000. The due diligence period has been extended to November 9, 2022.

Historically, most SSP-funded projects have completed their acquisition and rehabilitation through the San Francisco Housing Accelerator Fund ("SFHAF") to maximize time and cost savings. However, because of market conditions, having the Project go a traditional route through the SFHAF for its acquisition and rehabilitation period would incur interest costs of more than \$2.5M, which would make the Project financially infeasible. As a result, Swords to Plowshares is requesting to fund the acquisition and rehabilitation of the Project directly through MOHCD.

This request is for a 24-month 0% interest SSP-only acquisition and rehabilitation loan for the Project. After 24 months, the Sponsor will work with MOHCD to convert the loan to a permanent loan that incorporates hard debt service and reduces the SSP loan amount. There will be no repayment of the loan during the 24-month acquisition and rehabilitation period. This request assumes that the SFHAF, or another CDFI, would participate in the Project in a limited capacity through a \$200,000 loan to fund the rest of the down payment for 629 Post, since the down payment will need to be received more quickly than MOHCD is able to disburse its funds. Because the acquisition and rehabilitation budget has a different operating budget than the stabilized Project after rehabilitation, both an acquisition and rehabilitation proforma and a projected permanent conversion proforma are provided.

• 24-Month Acquisition and Rehabilitation Period

o Total Development Cost: \$30,385,225 (\$474,769/unit)

Total SSP Subsidy: \$30,385,225 (\$474,769/unit)

Permanent Conversion:

Total Development Cost: \$31,757,583 (\$496,212/unit)

o Total SSP Subsidy: \$18,589,583 (\$290,462/unit)

Permanent Hard Debt: \$12,748,000 (\$199,188/unit)

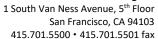
o Deferred Developer Fee: \$420,000 (\$6,562/unit)

#### **Background**

Established in 1974, Swords to Plowshares works to end veteran homelessness in the Bay Area. Among other permanent housing programs and projects, Swords to Plowshares operates the

Applicant: Swords to Plowshares: Veterans Rights Organization

Project Name and Address: 629 Post Street





Fairfax Hotel ("Fairfax") at 420 Eddy Street, providing 19 transitional SRO and 20 permanent SRO units. Current programing at the Fairfax consists of the Safe Haven Program which is 19 units of low-barrier, Housing First housing for homeless veterans funded by the Veterans Administration; and 20 units of Continuum of Care (CoC) Permanent Supportive housing ("PSH") for homeless veterans. Swords to Plowshares operates supportive services with seven (7) Clinical and Case Management staff at the Fairfax. Swords to Plowshares also operates a kitchen/cafeteria space at the Fairfax providing three (3) meals a day to Safe Haven tenants. In addition to traditional case management, Swords to Plowshares provides equine and art therapy for Safe Haven tenants.

In Autumn 2021, Swords to Plowshares began discussions about a need to find an alternate location for the programs currently operated at the Fairfax because construction was being undertaken on a site next to the hotel and because neighborhood conditions near the Fairfax have deteriorated to an unmanageable level. After pursuing several options, 629 Post was proposed as an alternative site to operate the Swords to Plowshares' programs currently at the Fairfax. This will be Swords to Plowshares' first solo acquisition in San Francisco, and they were recently certified as a Qualified Non-Profit through the Community Opportunity to Purchase Act (COPA).

#### **629 Post Street**

Constructed in 1925, 629 Post Street is a 65-unit mixed-use building, with 62 SRO units with private bathrooms and three (3) commercial units. Swords to Plowshares plans to add kitchenettes to 20 of the SROs, which will convert the units to "studios" and allow the Project to utilize U.S. Department of Housing and Urban Development-Veterans Administration ("VA") Supportive Housing ("HUD-VASH") vouchers. The Project has a total of 18,056 residential sf and 897 commercial sf. Swords to Plowshares will convert one (1) of the three (3) commercial spaces into an ADA-accessible entrance, and the VA will rent one (1) of the three commercial spaces for case management and support for HUD-VASH units. The other commercial space is currently occupied by a laundromat that will continue to rent the space for the foreseeable future. There are two non-residential units on the mezzanine level that are currently used as storage space. These units will be converted to additional office space. There is also an elevator and front desk.

The Project will primarily serve unhoused and formerly unhoused veterans. Swords to Plowshares will renovate the building to operate four different types of affordable housing. These four types of housing are:

A Safe Haven: Transitional, low-barrier housing for homeless veterans for up to six
 (6) months with intensive case management support. Nineteen (19) current Safe
 Haven units at the Fairfax will move to 629 Post. The contract for the Safe Haven
 units allows for these units to be ported to another Swords to Plowshares property,

Applicant: Swords to Plowshares: Veterans Rights Organization



as long as it meets certain requirements that the Project would meet. Swords to Plowshares will also apply for no less than two (2) additional Safe Haven units in an upcoming VA-issued Request for Proposals ("RFP") coming out of the Healthcare for Homeless Veterans ("HCHV") Program in Spring 2023. This will bring the total amount of Safe Haven beds to 21. The Safe Haven contracts renew every five (5) years.

- Continuum of Care ("CoC") Permanent Supportive Housing: Permanent housing for homeless and formerly homeless veterans with supportive services. 20 current CoC units at the Fairfax will move to 629 Post. The CoC contracts are annually renewed through the San Francisco Department of Homelessness and Supportive Housing (HSH), and the request goes through HUD for review and approval.
- HUD-VASH: Permanent Housing for homeless veterans with acute mental disabilities with supportive services provided by the Veterans Administration. 16 new projectbased voucher ("PBV") HUD-VASH units will be placed at 629 Post. HUD-VASH are renewed at five- (5), 10-, or 15-year intervals, depending on the issued contract.
- Existing Tenant Housing: There are five (5) legacy tenants at 629 Post that will remain. Rents for the five (5) legacy tenants range from \$641/month to \$2,203/month. Upon turnover, Swords to Plowshares intends on filling the vacant units with veterans and adding additional subsidies for the vacated units.

Swords to Plowshares will attempt to income certify existing residents upon acquisition of the building. Since the building has 57 vacant units (90% of the building), the Project has met the SSP income certification threshold of 80% because there is no certification for vacant units. Most of the Project's income will come from the tenant rental subsidies listed above, and these subsidies will be used to leverage hard debt at permanent conversion.

In addition to the residential units, there are three commercial units in the building. Two of these units will be leased. These are:

- A 390 sf laundry space that is a legacy tenant that pays \$3,000 a month in rent, and
- A 274 sf office space that the VA will rent for a \$1/month (or a negotiated rate) to accommodate the case management and support for HUD-VASH units.

The estimated total development cost ("TDC") for the acquisition and rehabilitation of the Project is \$30,385,225 (\$474,769/unit). The requested City soft subsidy for the Project is \$30,385,225 (\$474,769/unit) during the acquisition and rehabilitation period. However, City soft subsidy for the Project at permanent conversion is estimated to be \$18,589,583 (\$290,462/unit). The permanent conversion estimate includes capitalized replacement and operating reserves, as well as additional financing and closing costs. This is below the SSP subsidy limit of \$300,000/SRO unit with in-unit bathrooms and \$300,000 per commercial unit, per 2022 SSP guidelines.

Swords to Plowshares: Veterans Rights Organization Applicant:



#### 2. PRINCIPAL DEVELOPMENT ISSUES

**2.1. Rental Assistance Subsidies.** The Project is proposing the use of three different rental assistance subsidies on three different renewal schedules as shown above. Swords to Plowshares has been successful in renewing their contracts and has a proven track record of meeting and exceeding contract goals. Swords to Plowshares has shared past contracts and renewals, which suggest that once rental assistance subsidies are allocated, the subsidies are routinely renewed without issue.

These subsidies are competitive; however, 39 of the subsidies will be ported over from Swords to Plowshares' existing contracts at the Fairfax Hotel. Swords to Plowshares received a soft commitment from the VA for the 16 HUD-VASH units in October 2022. Swords to Plowshares will respond to an RFP from the VA for additional Safe Haven beds in Spring 2023. At that time, Swords to Plowshares will request no less than two additional Safe Haven beds. Initial conversations with the VA around adding additional Safe Haven beds have been very positive; however, due to procurement policies, the VA is unable to issue any type of commitment for additional Safe Haven beds before Swords to Plowshares formally responds to an RFP. Swords to Plowshares will find out if they are awarded the additional Safe Haven beds in late Summer 2023. If the Project does not receive the additional Safe Haven beds, Swords to Plowshares will look to bring over two subsidies from other Projects in their portfolio to fill the 2-bed gap. When any legacy tenant units are vacated in the future, Swords to Plowshares will seek to fill the vacancies with veterans and add additional subsidies. Because there is an existing Safe Haven program, the Project is likely to be able to add additional Safe Haven subsidies. If Swords to Plowshares is unable to receive any additional subsidies for the Project, they can move existing subsidies from their portfolio to the Project.

2.2. Increased Rehabilitation Costs. When the Project was initially presented to MOHCD in late Spring 2022, rehabilitation costs were projected to be around \$3M. This scope assumed that the building did not need any seismic/structural upgrades, building systems were in good shape, and that most of the construction budget would go towards basement remodeling and unit renovation. In August 2022, a Physical Needs Assessment ("PNA") conducted by Elizabeth McLachlan Consulting, Inc., revealed seismic/structural needs and building system upgrades, including electrical upgrades. In September 2022, using McLachlan Consulting's PNA, D + H Construction provided a rehabilitation estimate of over \$12M for the Project. Upon a thorough review of the estimate, the cost increases are meaningful and valuable for the Project. The rehabilitation scope includes necessary building improvements, including life safety upgrades, structural, electrical, plumbing, and other improvements to meet programming requirements for HUD-VASH and Safe Haven.

Applicant: Swords to Plowshares: Veterans Rights Organization



- 2.3. Increased Financing Costs. The Project had intended to use the third tranche of PASS (2023X) permanent amortizing financing provided by MOHCD. This tranche was estimated to have a blended interest rate of around 4.07%. Recently, however, staff learned that due to changes in the interest rate environment the blended rate would be closer to 6% for Series 2023X. This reduced the amount of PASS debt the project could leverage at permanent conversion. Preservation Team leadership and staff are committed to having competitive interest rates for MOHCD's hard debt loans, either by creating a loan product that could further blend down the 2023X proposed 6% rate with additional preservation funds or making a standalone loan product with a low interest rate. Preliminary guidance from MOHCD staff has suggested that rates for the new loan product would likely be like the 2020C tranche of PASS, which is a blended rate of 2.7%. This rate is used to model the permanent conversion proforma.
- 2.4. Increased Subsidy Request. The initial funding recommendation from April 2022 was for \$7,800,000 in SSP subsidy and \$14,000,000 in PASS debt. After more due diligence, the SSP subsidy funding request for a proposed permanent conversion increased to \$18,589,583 (\$290,462/unit) and the PASS debt decreased to \$12,748,000 (\$199,188/unit). These changes result from rental assistance calculations, a decrease in PASS loan sizing, increases to replacement and operating reserves, and higher vacancy loss assumptions for both tenant rents and tenant assistance payments. The Project's subsidy is allocated from the Academy of Art University (AAU) settlement funds.

### 3. BORROWER/GRANTEE PROFILE

Swords to Plowshares: Veterans Rights Organization is a not-for-profit 501c3 organization headquartered in the City and County of San Francisco and serving San Francisco Bay Area veterans from its Service Centers in San Francisco and Oakland, as well as seven supportive housing sites in San Francisco. Swords to Plowshares' mission is to heal the wounds of war, to restore dignity, hope, and self-sufficiency to all veterans in need, and to prevent and end homelessness and poverty among veterans. Founded in 1974, the organization has been in existence for 48 years.

Swords to Plowshares has a Diversity, Equity, and Inclusion ("DEI") Committee that seeks to uphold and establish diversity, equity, and inclusion as central cultural norms within Swords to Plowshares as demonstrated by the behaviors, practice, and policies of the: Board of Directors, Senior Management Staff, all Swords to Plowshares employees, and all the veterans the Swords to Plowshares serves. The DEI Committee is a volunteer group composed of representation from across the organization and meets twice a month to discuss progress towards DEI through the practice of cultural humility at Swords to Plowshares. This committee aims to provide an inclusive forum for DEI-related input and concerns; offer trainings to every Swords to Plowshares staff member;

Applicant: Swords to Plowshares: Veterans Rights Organization

415.701.5500 • 415.701.5501 fax

as well as provide recommendations on the integration of cultural humility principles into programs, policies, and practice.

#### **Board of Directors**

Swords to Plowshares' Board of Directors is composed of a 14 professionals and leaders in various fields, including philanthropy, public service, housing, and law: 50% are veterans, 36% are people of color, 21% are women, 36% are living with a disability, and 7% are former clients with lived experience of homelessness.

#### Experience of Key Staff

Swords to Plowshares has a highly experienced staff of 200, serving veterans through Drop-in Services, Supportive Housing, Homeless Prevention Services, Employment & Training, Legal Veterans Benefits, Policy, as well as Administration (Fiscal, HR, IT, Development) Departments: 6% are veterans, 74% are people of color, 61% are women, and 6% are living with a disability.

#### Michael Blecker, JD

Michael Blecker is a Vietnam veteran who joined Swords to Plowshares in 1976 and has led Swords to Plowshares as its Executive Director since 1982. Michael is recognized as a national leader in the field of veteran homelessness. He is co-founder of the National Coalition for Homeless Veterans (NCHV) and the California Association of Veterans' Service Agencies (CAVSA). He has served on the Congressional Commission on Service Members and Veterans Transition Assistance, the California Senate Commission on Homeless Veterans, the San Francisco Mayor's Homeless Planning Committee, the National Agent Orange Settlement Advisory Board, the Agent Orange Information Center, and the Veterans Speakers Alliance. From 2015 to 2016 Michael served on the federal Commission on Care, examining veteran access to VA care; and was recently nominated to serve on Asset and Infrastructure Review Commission for the Department of Veterans Affairs (VA), a key leadership position reviewing VA facilities and care.

#### Tramecia Garner, LPCC

Tramecia Garner is Swords to Plowshares' Chief Operating Officer and Director of Housing. She joined Swords to Plowshares in 2011 and served as the Associate Director of Housing and Residential Programs from 2016 to 2020 until she was elevated to COO. In addition to her leadership role with Swords to Plowshares, she is very active with local advocacy and oversight bodies such as the Continuum of Care, Veterans Coordinated Entry Steering Committee, and the Supportive Housing Providers Network.

#### Steve Culbertson

Steve Culbertson is Swords to Plowshares' Deputy Director of San Francisco Programs and Housing Development. He joined Swords to Plowshares in 2017 and was hired to

Applicant: Swords to Plowshares: Veterans Rights Organization



assist the former Chief Operating Officer, Leon Winston with affordable housing development among other duties. Steve brings experience from affordable housing development for homeless veterans and low-income individuals in Philadelphia. Steve spends approximately 50% of his time engaged in acquisition, development, and ownership of multi-family buildings at Swords to Plowshares.

Swords to Plowshares operates its own Property Management Division which is supervised by the Chief Operating Officer, Tramecia Garner and the Director of Property Management, Tina Dirienzo and a staff of 20.

#### **Recent Activity**

	Name/Location	Status / Year Completed	Total Units
1	Maceo May/Treasure Island	Under construction/ February 2023	105
2	Edwin M. Lee Apartments/ 1150 3 <sup>rd</sup> Street	March 2020	119
3	Veterans Commons/ 150 Otis Street	2012	76
4	DeMontfort/ 27 & 42 DeMontfort Avenue	2000	20
5	Veterans Academy/ 1029 & 1030 Girard Rd.	2000	108

### 3.1 Property and Asset Management Performance & Capacity

Swords to Plowshares currently provides property management and supportive services at seven housing sites in San Francisco, six of which provide permanent supportive housing. The Veterans Academy, 108 units for formerly homeless veterans with disabilities, opened in 2000; Treasure Island Housing at Halibut and Chinook, 24 2-bedroom units, opened in 2000 as transitional housing but the property transitioned to permanent housing in 2018 and residents will move in to the new Maceo May units when construction is complete; Veterans Commons, 76 units for formerly homeless veterans with disabilities opened in 2012; the Fairfax, 20 units for formerly homeless veterans co-located with a 19-unit Safe Haven program, opened in 2015; the Stanford, 135 units for formerly homeless veterans, opened in 2014; and Edwin E. Lee Apartments, where Swords to Plowshares manages the 62 units reserved for formerly homeless and low-income veteran families (the remainder of the total 119 units are reserved for low-income families), opened in 2020. Swords to Plowshares provides a

Applicant: Swords to Plowshares: Veterans Rights Organization



high level of supportive services and property management at these sites to support residents' wellness and housing retention.

### 3.2 Development Experience.

Swords to Plowshares has developed five projects in San Francisco: Veterans Commons (with CCDC), Edwin M. Lee Apartments (with CCDC), the Maceo May Apartments (with CCDC), DeMontfort, and Veterans Academy.

	Developed	Owned
No. Projects	5	5 (3 co-developed, limited partner)
No. Units/Bdrms	427	427 (300 co-developed, limited partner)

#### 3.3 How Selected.

A Notice of Funding Availability ("NOFA") for the Small Sites Program was published on July 24, 2014 to provide acquisition and rehabilitation financing for multi-family rental buildings of 5 to 25 units (or more with an exception). The NOFA established a fund to help stabilize buildings that are occupied by low- to moderate-income tenants throughout San Francisco that are particularly susceptible to market pressure resulting in property sales, evictions, and rising tenant rents. Applications for the NOFA are being accepted on a rolling basis until funds are exhausted.

Revised guidelines for the SSP program were recently approved and will be released in Fall 2022. The revised guidelines consider sites with over 40 residential units, subject to achievement of the minimum scoring criteria. After evaluating the Project through the revised scoring rubric, the Project received a score of 84, meeting the minimum threshold of 70 points and indicating that it meets most of the core goals of the SSP Program, including community stabilization and housing affordability goals.

SSP Scoring Rubric: 629 Post Street

Category	Points
Housing Affordability	35/35
Community Stabilization	35/35
Geographic Equity	14/30
Total	84/100

Applicant: Swords to Plowshares: Veterans Rights Organization



#### 4. SITE

### 4.1 **Brief Site Description.**

Located in the Civic Center/Downtown neighborhood, 629 Post Street is a six-story building, with 62 SRO units with in-unit bathrooms and three (3) existing commercial spaces. The Project is located on Post Street between Taylor and Shannon Streets and has a large basement that opens to a shared alley. The current structures were built in 1925 and include a total of 18,056 residential sf and 897 commercial sf.

#### 4.2 <u>Site Characteristics.</u>

- 1. Address, Lot/Block: 629 Post Street, San Francisco, CA 94109, 032/0305
- 2. Lot Square footage: 3,123 square feet
- 3. Building age: 1925
- 4. Number of buildings: 1
- 5. Number of floors: 6
- 6. Building typology: Hotels- Other (or mixed-use)
- 7. Unusual characteristics (including surrounding uses): N/A
- 8. Recently completed rehab work: N/A

### 4.3 <u>Environmental Issues/Site Suitability</u>.

Phase I/II Site Assessment Status and Results: A Phase I report was conducted by AEW Engineering, Inc. on August 1, 2022. No recognized significant environmental conditions were identified, and there were "no identified sites located at a higher elevation within the respective search radius for each database that would be considered to pose significant adverse environmental impact to the subsurface environment underneath [629 Post Street]." It was noted that the commercial laundry tenant did not include on-site dry-cleaning plant. A Phase II assessment was not recommended.

Potential/Known Hazards: An SCA Environmental, Inc. report, dated July 15, 2022, detailed the results of a non-destructive limited hazardous materials survey. The survey found some positive testing asbestos material, as well as assumed asbestos material. The same survey found lead containing paint in the basement, 2<sup>nd</sup> to 6<sup>th</sup> story walls and building exteriors. Only the building exteriors had loose and peeling paint. Remediation of asbestos and lead containing materials is recommended, but at the very least an O&M Program will be required as a condition of this loan.

Applicant: Swords to Plowshares: Veterans Rights Organization



#### 5. ENTITLEMENTS

## 5.1 Zoning

The current zoning is RC-4- Residential- Commercial, High Density. This zoning designation permits single room occupancy buildings. The Project is also in the North of Market Residential Special Use District (NOMRSUD), which allows for greater height limit and unit density. The rehabilitation work will not change the use, density, height, or bulk of the building. The proposed rehabilitation scope will change one commercial unit to a non-commercial use, but this will not materially change use, density, height, or bulk.

## 5.2. <u>Local/Federal Environmental Review.</u>

Staff expects the project to fall within the Categorical Exemption 1 - Existing Facilities under CEOA.

#### 5.3 Article 34 Authority.

The Project is an existing building, and no additional units will be added. MOHCD will provide Article 34 Authority prior to loan closing.

## 5.4 Resident/Community Support.

Housing unhoused individuals is a priority for the Mayor London Breed and the City of San Francisco. Increasing the number of units that serve unhoused individuals is a critical step towards addressing this challenge. The acquisition of 629 Post Street has been discussed with Supervisor Aaron Peskin (D3) and is supported by San Francisco's veteran community.

#### 6. DEVELOPMENT PLAN

### 6.1 Site Control.


Purchase Price: \$13,600,000

<u>Status of Purchase & Sale Agreement:</u> In due diligence period, which ends on 11/9/2022

<u>P & S Contingencies:</u> Due diligence contingency, which is set to expire on 11/9/2022.

<u>Hard Closing Date and other deadlines:</u> The closing date in the PSA is 30 days after the expiration of the due diligence period. However, Swords to Plowshares

Applicant: Swords to Plowshares: Veterans Rights Organization





is allowed one extension under the existing PSA, and Swords to Plowshares has suggested that this extension can be sized to accommodate MOHCD's approval and funding timeline, as necessary.

#### 6.2 Appraisal.

629 Post Street was appraised by Watts, Cohn, and Partners Commercial Real Estate Appraisal on September 2, 2022. The value conclusions were:

Market Value As Is with In-Place Rents: \$13,600,000

Hypothetical Value Subject to MOHCD Restricted Rents

(As-Is Condition): \$11,050,000

Hypothetical Stabilized Value at Market Rents: \$16,260,000

Hypothetical Stabilized Value at MOHCD Restricted Rents

(80% AMI) \$13,040,000

#### 6.3 Title Issues.

There were no title issues identified. A preliminary title report issued by Old Republic Title Company in May 2022 identified items noted on title, "including taxes, taxes and assessments, supplemental taxes and special taxes. The subject is located within the Moscone Expansion Business Improvement District and is within the proposed boundaries of the City and County of San Francisco Special Tax District No. 2009-1. The items and easements listed in the preliminary title report do not appear to affect title to the subject property."

### 6.4 Proposed Property Ownership Structure.

629 Post LLC will own fee title to the land and the improvements of the subject property.

## 6.5 **Proposed Rehab Scope.**

The Project will undergo a comprehensive rehabilitation scope that includes structural upgrades, interior and exterior improvements, and systems upgrades. 20 units will be converted from SRO units with in-unit bathrooms to "studio" units with the addition of a kitchenette. These 20 units will be upgraded to meet minimum HUD-VASH requirements. There are only 20 units that can accommodate the addition of kitchenettes. Extensive improvements to HUD-

Applicant: Swords to Plowshares: Veterans Rights Organization



VASH units are proposed upfront, while improvements to non-HUD-VASH units are budgeted within the 20-year Replacement Reserve Analysis to support upfront cost savings.

- 1. Foundations/Structural: Structural upgrade, including framing, bracing, sheathing, and sidewalk structure.
- 2. Electrical system: Electrical upgrade, panel replacement, subpanel replacement, replace existing wiring, update existing lighting.
- HVAC: Replace bathroom fans, add ventilation to HUD-VASH units, add ventilation in common areas, new HVAC system for basement, boiler replacement, and new HVAC layout for 1<sup>st</sup> floor.
- 4. Plumbing: New sinks for HUD-VASH units, replace shower valves, new kitchenette for multipurpose room, new men and women's bathrooms, supply line replacement, water heater replacement.
- 5. Roof: Miscellaneous roof repairs.
- 6. Windows: Replace window sections near garage doors.
- 7. Doors: New door operator at main entrance, new doors in basement and on first floor.
- 8. Exterior: Exterior masonry and dry rot repairs.
- 9. Utilities: Upsize, water main and back flow and replace sanitary sewer.
- 10. Interiors: Drywall repairs in common areas and HUD-VASH units, new flooring for entire building, acoustimat in units, painting common areas, and painting all HUD-VASH units.
- 11. Fire and Life Safety: Fire escape repairs, upgrade fire sprinkler system, new fire alarm system, additions to security alarm system, and emergency signage.

#### 12. Other:

- a. Basement Buildout: Basement will be remodeled. Scope includes the addition of a commercial kitchen, service spaces, and common space. Walls will be repaired, and new flooring will be installed.
- b. HUD-VASH Unit Conversion: Convert 20 SRO units with in-unit bathrooms to studios by adding kitchenettes.
- c. ADA Improvements:
  - <u>ADA-Accessible Unit Renovations:</u> Renovations will include the conversion of 1 full stack of units from 1<sup>st</sup> to 6<sup>th</sup> floor to ADA accessible units.
  - ii. <u>Building ADA Renovations</u>: Renovations will include the installation of a new wheelchair lift to provide ADA access to the first-floor mezzanine and basement and the creation of an ADA accessible entrance at main entry by converting one

Applicant: Swords to Plowshares: Veterans Rights Organization



commercial space to ADA compliant building entrance off Post Street.

- **Commercial Space.** There are no proposed renovations to the commercial spaces, aside from converting one commercial space to an ADA-accessible main entrance.
- **Service Space.** The proposed rehabilitation scope includes building out service space in the basement. The one commercial space that will be leased to the VA for HUD-VASH case management will not be renovated.

#### 6.8 **Population to Be Served**

The primary population to be served are extremely low-income and low-income veterans that are unhoused or formerly unhoused. Based on data from the Fairfax, veterans being served are typically single adult males over 25. Most veterans are non-Hispanic and are either white or Black. Some veterans are experiencing physical and mental health conditions, including mental health disorder, alcohol use disorder, drug use disorder, HIV/AIDS, chronic health conditions, developmental disabilities, and physical disabilities. There is a mix of chronically homeless and non-chronically homeless. A survey of existing tenants from the Fairfax showed that most residents are living off VA Disability Compensation, Supplemental Social Security income, Social Security Disability Income, or General Assistance income, and most residents are extremely lowincome, making less than 30% of the Area Median Income.

More information about the five existing households will be gathered, once the existing residents income certify.

#### 6.9 Proposed Unit Mix & Affordability

				Pre-Acquisition		Post-Acquisition	
Unit Type	Funding Source	Unit No.	HH Size	Rent (\$) Rent AMI Ro		Rent Increase* (%)	New Rent (\$)
					(%)		
SRO + bath	Safe Haven	21 units	1	\$2,800	-	-	\$2,800
SRO + bath (Studio	HUD-VASH	16 units	1	\$2,658	-	-	\$2,658
conversion)							
SRO + bath	CoC	20 units	1	\$1,586	-	-	\$1,586
SRO + bath	Tenant Paid Rent	-	1	\$641	26.4%	0%	\$641
SRO + bath	Tenant Paid Rent	-	1	\$737	30.4%	0%	\$737

Applicant: Swords to Plowshares: Veterans Rights Organization



SRO + bath	Tenant Paid Rent	-	1	\$2,203	121.1%	0%	\$2,203
SRO + bath	Tenant Paid Rent	-	1	\$737	30.4%	0%	\$737
SRO + bath	Tenant Paid Rent	-	1	\$1,850	101.7%	0%	\$1,850

Existing rents at the Project range from \$641/month to \$2,203/month, which translates to rents affordable to households from 26.4% to 121.1%. Assuming the vacant units are occupied by the proposed population of extremely low- or low-income households, the project qualifies for SSP funding with at least 80% of the Project (ie. three of four households) earning an average income at or below 80% AMI. After feedback from MOHCD Asset Management, all units will be restricted at 60% AMI. This will enable the Project to bypass the Asset Management Team's approval of rent for every vacant unit that occurs, which would be a hardship on both the Sponsor and the Asset Management Team.

### 6.10 Marketing & Occupancy Preferences.

The Project will rely on referrals from the VA and the HSH to fill vacancies for subsidized units. VASH and Safe Haven referrals will come from the VA, while CoC referrals will come from HSH. There will be 19 Safe Haven units and 20 CoC units filled by existing tenants from the Fairfax. The two anticipated Safe Haven units and 16 VASH units will be filled at the end of the construction period.

New CoC tenants will be referred by HSH via the Coordinated Entry system. Swords to Plowshares is an Adult Coordinated Entry Access Point for veterans. As an Access Point, Swords to Plowshares helps veterans experiencing homelessness find housing and other services and will be able to quickly identify new tenants for CoC units and ensure that new tenants meet all program eligibility requirements set forth by HUD CoC. New HUD-VASH and Safe Haven tenants will be referred directly by the VA. Upon turnover of legacy tenant units, Swords to Plowshares will seek to add additional subsidies and have units filled by referrals. In this case, DAHLIA would be not applicable.

### 6.11 Relocation.

The Borrower anticipates the need for \$67,500 in relocation funding to move the five existing tenants off-site for no more than 90 days at \$150/resident/day, during any portion of the rehabilitation period where the building is uninhabitable. Swords to Plowshares is planning to relocate existing tenants into on-site rehabbed units, when possible, and anticipates that most of the renovations will occur in the basement, which would allow existing residents to stay in the building. Swords to Plowshares expects that residents will need to relocate off-site for up to 3 months, in a worst-case scenario.

Applicant: Swords to Plowshares: Veterans Rights Organization

# 6.12 Accessibility.

See Section 6.5 12(c).

## 6.13 Performance Schedule.

No.	Performance Milestone	Estimated or Actual Date
1	SSP Financing Commitment	11/4/2022
2.	Site Acquisition (assumed extension)	<u>3/15/2023</u>
3.	Development Team Selection	
a.	General Contractor Selection	<u>2/15/2023</u>
4.	Design	
a.	Submit Bid Package for MOHCD Approval	<u>3/15/2023</u>
5.	Permits	
a.	Building Permit Application Submitted	4/15/2023
6.	Construction	
a.	Notice to Proceed	6/1/2023
b.	Complete Construction	<u>12/31/2024</u>
7.	Marketing & Lease-up	
a.	Lease Vacant Units	<u>2/28/2025</u>
8.	Close Out MOHCD Loan(s)	<u>3/15/2025</u>

### 7. DEVELOPMENT TEAM

## 7.1 **Project Manager.**

Name: Steven Culbertson, Director of Housing

Percentage Time Spent on Project: 20%

Experience: See Section 3.

## 7.2 <u>Architect.</u>

Applicant: Swords to Plowshares: Veterans Rights Organization

415.701.5500 • 415.701.5501 fax



Firm: Saida + Sullivan Design Partners

#### Brief Description of Scope of Work:

Saida + Sullivan Design Partners' scope of work includes, producing schematic designs; meeting with Planning, DBI, SFFD, and Mechanical and Electrical Divisions; supporting the design development phase; producing construction documents; coordinating architectural design work with consultants and engineers; submitting plan check; supporting the bidding phase; and providing contract administration services.

#### Fee/Hours:

Architect design fees are estimated at \$129,000. Costs for design subconsultants to the architect are estimated at \$133,500. Architect construction administration is estimated at \$72,000, and reimbursables and additional services are both estimated at \$20,000.

#### 7.3 Contractor.

Swords to Plowshares contracted with D + H Construction to provide a preliminary construction estimate for the proposed rehabilitation of 629 Post Street. Swords to Plowshares is in the process of getting additional estimates for the work. The Project receive bids through CMD.

Firm: D + H Construction

<u>Procurement Requirements:</u> SSP and PASS funds will have contractor requirements.

#### 7.4 Other Consultants.

Firm: Falcone Development Services, LLC

Scott Falcone will be supporting the project management and construction management of 629 Post Street. Scott has extensive experience consulting on affordable housing development, financial consulting, supportive and homeless housing, asset management, and for-profit development. His clients include Mission Housing Development Corporation, Tenderloin Neighborhood Development Corporation, MidPen Housing Corporation, Enterprise Community Foundation, and CA Housing Partnership Coalition. He has directly supported the project management of 793 units of affordable housing, valued at \$189M, and he had directorial oversight and responsibility for 707 units, valued at \$211M.

Applicant: Swords to Plowshares: Veterans Rights Organization



## 7.5 **Property Manager.**

<u>Firm:</u> Swords to Plowshares. Swords to Plowshares has not previously participated in the Small Sites Program, but they have experience managing veteran-centered properties and services throughout San Francisco. **See Section 3** for more on Swords to Plowshares' property management and service experience.

#### 8. FINANCING PLAN

**8.1 Sources and Uses** (attached)

SSP Funds Requested: \$30,385,225 (\$474,769/unit)

### 8.2 Development Budget

**Development Budget Analysis/Comments** 

- 1. Sufficiency of Reserves: N/A There will not be a capitalized replacement reserve or replacement reserve deposits during the acquisition and construction loan period. However, a capitalized replacement reserve will be funded at permanent conversion, estimated at the higher of \$2,000 per unit or the amount necessary to pay replacement costs for the next 10 years, as specified in an approved CNA/PNA. The capitalized replacement reserve for permanent conversion is currently estimated at \$147,540 and is informed by a replacement reserve analysis performed by Elizabeth McLaughlin.
- 2. Developer Fee: Under the 2022 revised underwriting guidelines, the total amount of developer fee available for the Project is \$745,000 (\$105,000 payable at acquisition and \$10,000 per unit (\$640,000 in total), payable at the end of rehabilitation). Developer fee in the amount of \$105,000 will be funded during the acquisition and construction period. When the rehabilitation is complete and the loan is converted to permanent financing, Swords to Plowshares will receive \$220,000 in developer fee and will defer the remaining allowed developer fee (\$420,000) over 9 years (starting in Year 1). Swords to Plowshares will take the maximum deferred developer fee from Years 1 to 9.
- 3. Construction Management fee: The construction management fee is estimated at \$51,000.

#### 8.3 Disbursement

This request includes both the acquisition and rehabilitation portions of the Project. Acquisition funds will be released at escrow. All other funds will be released on a reimbursement basis through MOHCD's standard draw process.

Applicant: Swords to Plowshares: Veterans Rights Organization





Swords to Plowshares has been incurring costs for the Project since May 18, 2022, when it contracted for project-related consulting services from Scott Falcone. Thus, with this approval, Swords to Plowshares may submit draws for reimbursement of invoices related to the Project dated on or after May 18, 2022. A MOHCD Construction Manager will monitor the progress of the rehabilitation and provide approval for construction-related draws.

#### 9. PROJECT OPERATIONS

## 9.1 Annual Operating Budget (attached)

There are two operating budgets attached for this request, and a simple breakdown of each is below:

### Yearly Acquisition and Rehabilitation Period Operating Budget

The acquisition and rehabilitation period operating budgets assume only existing tenant and commercial rent, withdrawals from the operating subsidy, and limited operating expenses while the Project goes through its rehabilitation period.

Income	
Rents	\$74,016
Assistance Payments	\$0
Commercial Rents	\$36,000
Vacancy Loss- Rents	(\$7,402)
Withdrawal from Capitalized Operating? Reserve	\$142,746
Effective Gross Income	\$236,360
Operating Expenses	
Salaries and Benefits	\$32,520
Administration	\$6,000
Utilities	\$60,000
Taxes and Licenses	\$80,240
Insurance	\$57,600
Total Operating Expenses	\$236,360

Applicant: Swords to Plowshares: Veterans Rights Organization

415.701.5500 • 415.701.5501 fax



## **Year 1 Permanent Conversion Operating Budget**

Incomo	
Income	
Rents	\$74,016
Assistance Payments	\$1,596,576
Commercial Rents	\$36,012
Laundry Income	\$6,448
Vacancy Loss- Rents	(\$7,402)
Vacancy Loss- Tenant Assistance Payments	(\$159,658)
Effective Gross Income	\$1,538,790
Operating Expenses	
Management	\$156,240
Salaries and Benefits	\$257,400
Administration	\$20,000
Utilities	\$160,000
Taxes and Licenses	\$50,120
Insurance	\$150,000
Maintenance and Repair	\$130,000
Total Operating Expenses	\$923,760 (\$14,434/PUPY)
Replacement Reserves	\$27,400
Total Operating Expenses with Reserves/Fees	\$951,160 (\$14,862/PUPA)

## 9.2 <u>Annual Operating Budget Analysis/Comments.</u>

Per-Unit Per Year (PUPY) Operating Expense: The acquisition and rehabilitation loan yearly operating expense for the 5 existing units is \$236,360. There are no reserve deposits during this period. The projected permanent conversion operating expenses are: \$14,434 PUPY (operating expenses) and \$14,862 PUPY (operating expenses with reserves and fees). MOHCD Project Management staff has confirmed with Asset Management staff that permanent conversion PUPY expenses are in line with comparable projects serving people who have experienced homelessness.

Applicant: Swords to Plowshares: Veterans Rights Organization



- 2. Annual Reserve Deposits: N/A. There will be no reserve deposits during the acquisition and rehabilitation loan period. After permanent conversion, the Project will have replacement reserve deposits of \$350 per unit per annum. This is in line with SSP guidelines.
- 3. Property Taxes: Property taxes assume that 25% of the building is not tax exempt, though that number is conservative and will likely be lower. Property taxes are estimated to be 25% of the selling price times the City and County of San Francisco Property Tax Rate (\$13.6M\*1.18%). \$10,000 is also allocated for special assessment potential. Full property taxes are assumed in both years during the acquisition and rehabilitation period. Property taxes are assumed to be the same rate at permanent conversion.
- 4. Surplus Cash: During Year 1, there will be no surplus cash. Operating expenses will be paid from existing residential and commercial tenant rent and withdrawals from a capitalized operating reserve that has been sized to meet the anticipated operating deficits over the 24-month acquisition and rehabilitation period. Any leftover funds from the capitalized operating reserve will be deposited into capitalized replacement reserves at the end of the acquisition and rehabilitation period. There is \$76,661 in surplus cash in Year 1 after permanent conversion.
- 5. Other: Tenant Rent and Tenant Assistance Payments

This project assumes the following tenant assistance payments:

Assistance Type	Amount/Unit	# Units	Total/Month
Safe Haven	\$2,800	21	\$58,800
HUD-VASH	\$2,658	16	\$42,528
CoC	\$1,586	20	\$31,720

Safe Haven and CoC amounts are based on what is currently being received and expended at the Fairfax on Eddy Street. Swords to Plowshares has provided documentation confirming these amounts. The HUD-VASH amount is based on published 2022 Fair Market Rents and Payment Standards VASH Exceptions, and it is conservatively escalated at approximately 1.5% to account for future rent increases.

Swords to Plowshares will be porting over 19 of the 21 Safe Haven units and the 20 CoC units from the Fairfax. They have received a commitment for the 16 HUD-VASH units, and as discussed in Section 2.1, Swords to Plowshares will apply for no less than 2 additional Safe Haven units in 2023. Swords to Plowshares currently operates over 300 HUD-VASH units, 82 HSH units, 19 Safe Haven units,

Applicant: Swords to Plowshares: Veterans Rights Organization



20 CoC units, and 100 tenant-based Section 8 units. They have the experience to manage a high number of subsidized units, and their track record indicates that will be successful with their projected subsidy mix.

## 9.3 <u>20-year Cash Flow</u> (attached)

- 1. Does Cash Flow Remain Positive for 20 years
  - Cash flow is not positive in the 24-month acquisition and rehabilitation period because there is no income being generated during that time. Cash flow is positive beginning in the first year after permanent conversion through anticipated refinancing in Year 20.
- 2. Income Assumptions: 2.5% for tenant rents and tenant assistance payments. HUD-VASH is set in accordance with Fair Market Rents, which historically have escalated more than 2.5% per year, and Safe Haven escalates as much as 5% year over year. However, given recent changes to the San Francisco rental market, a conservative 2.5% is used for tenant assistance payments.
- 3. Expense Assumptions: 3.5%
- 4. Replacement Reserve Analysis: N/A for acquisition and rehabilitation loan period. However, the replacement reserves in the permanent conversion are funded through Year 20 and never dip below the \$2,000 per unit minimum set forth in the SSP guidelines.
- 5. DSCR: The DSCR for projected permanent conversion is currently set at 1.15 in the permanent proforma. At that time, the Project will assume hard debt.
- 6. Refinancing Plan: The acquisition and rehabilitation budget is set to be converted to permanent financing after 24 months, at which time it will assume hard debt. After permanent conversion, the Project should not need refinancing until at least Year 20.
- 7. Other Reserves: There is a capitalized operating reserve in the amount of \$291,424 during the acquisition and rehabilitation loan period to cover operating expense deficits. It is anticipated to be depleted at the end of the 24-month term. See recommended loan condition regarding unused capitalized operating reserve funds in **Section 10.2 3.**

#### 10. STAFF RECOMMENDATIONS

#### 10.1 <u>Proposed Acquisition/Rehabilitation Loan Terms.</u>

1. Amount: \$30,385,225 (\$474,769/unit)

2. Term: 24 months

Applicant: Swords to Plowshares: Veterans Rights Organization

415.701.5500 • 415.701.5501 fax



3. Rate: 0% contingent interest

4. Repayment: N/A

5. Priority: Subordinate to the City's Declaration of Restrictions

#### 10.2 Recommended Loan Conditions.

1. All reserve accounts must be established in separate FDIC insured, interestbearing accounts.

- Remediation of asbestos and lead containing materials is recommended. If remediation of asbestos and lead containing materials is not completed, an O&M Program for management of identified asbestos and lead containing materials must be delivered to MOHCD within 60 days of construction completion.
- 3. Any unused portion of the capitalized operating reserve will be deposited into a capitalized replacement reserve at the end of the 24-month acquisition and rehabilitation loan period. All expenses paid out of the capitalized operating reserve: 1) must be used for preapproved items within the scope of the operating budget or used for items approved by the MOHCD Director of Preservation on a case-by-case basis and 2) must be tracked, itemized, and available for MOHCD review. If any expenses are not within the scope, MOHCD may deduct non-approved expenses from the developer fee that will be allocated at permanent conversion following the 24-month acquisition and rehabilitation loan period.
- 4. Swords to Plowshares will hold monthly construction update meetings with MOHCD staff regarding the progress of the rehabilitation.

### **10.3** Recommended Closing Conditions

#### Attachments:

- A. Acquisition and Rehabilitation Total Development Budget (Sources and Uses)
- B. Acquisition and Rehabilitation Annual Operating Budget
- C. Acquisition and Rehabilitation 20 Year Cash Flow
- D. Permanent Conversion Proposed Total Development Budget (Sources and Uses)
- E. Permanent Conversion Proposed Annual Operating Budget
- F. Permanent Conversion Proposed 20 Year Cash Flow
- G. Acquisition and Rehabilitation Proforma
- H. Permanent Conversion Proforma

Applicant: Swords to Plowshares: Veterans Rights Organization



LOAN APPROVAL RECOMMENDATION	
[ ] APPROVE. [ ] DISAPPROVE.	
	Date:
Eric D. Shaw, Director Mayor's Office of Housing and Community Development	
[ ] APPROVE. [ ] DISAPPROVE.	
	Date:
Thor Kaslofsky, Executive Director Office of Community Investment and Infrastructure	
[ ] APPROVE. [ ] DISAPPROVE.	
	Date:
Salvador Menjivar, Housing Director Department of Homelessness and Supportive Housing	
[ ] APPROVE. [ ] DISAPPROVE.	
	Date:
Anna Van Degna, Director	
Controller's Office of Public Finance	

Applicant: Swords to Plowshares: Veterans Rights Organization

**From:** Shaw, Eric (MYR)

Sent: Friday, November 4, 2022 11:26 AM

**To:** Chavez, Rosanna (MYR)

**Subject:** 629 Post Street Revised Acquisition and Rehabilitation Financing Request

## I approve

Eric D. Shaw Director/ Interim Director HopeSF

Mayor's Office of Housing and Community Development City and County of San Francisco 1 South Van Ness Avenue, 5th Floor

From: Colomello, Elizabeth (CII)

Sent: Friday, November 4, 2022 11:25 AM

**To:** Chavez, Rosanna (MYR)

**Cc:** Shaw, Eric (MYR); Kaslofsky, Thor (CII)

**Subject:** 629 Post Street Revised Acquisition and Rehabilitation Financing Request

Hi Rosie-

I approve the subject request on behalf of OCII.

Thank you-Elizabeth



### Elizabeth Colomello Housing Program Manager

One South Van Ness Avenue, 5th Floor San Francisco, CA 94103



www.sfocii.org

From: Menjivar, Salvador (HOM)

Sent: Tuesday, November 8, 2022 10:09 AM

**To:** Shaw, Eric (MYR)

**Cc:** Chavez, Rosanna (MYR)

**Subject:** 629 Post Street

I approve Swords to Plowshares request of up to \$30,385,225 in Small Sites Program funding from the Mayor's Office of Housing and Community Development to finance the acquisition and rehabilitation 629 Post Street to provide 57 units of housing for unhoused and formerly unhoused veterans.

Best,

salvador



Salvador Menjivar Director of Housing *Pronouns: He/Him* 

San Francisco Department of Homelessness and Supportive Housing

salvador.menjivar1@sfgov.org | 415-308-2843

Learn: <a href="https://hearn.nc.iscoHSH">hsh.sfgov.org</a> | Follow: <a href="mailto:@SF\_HSH">@SF\_HSH</a> | Like: <a href="mailto:@SanFranciscoHSH">@SanFranciscoHSH</a>

CONFIDENTIALITY NOTICE: This e-mail is intended for the recipient only. If you receive this e-mail in error, notify the sender and destroy the e-mail immediately. Disclosure of the Personal Health Information (PHI) contained herein may subject the discloser to civil or criminal penalties under state and federal privacy laws.

From: Katz, Bridget (CON)

Sent: Friday, November 4, 2022 11:24 AM

**To:** Chavez, Rosanna (MYR)

**Cc:** Shaw, Eric (MYR)

**Subject:** 629 Post Street Acquisition and Rehab SSP Funds

### Approve

## **Bridget Katz**

Development Finance Specialist, Office of Public Finance Controller's Office | City & County of San Francisco

Office Phone: (415) 554-6240 Cell Phone: (858) 442-7059 E-mail: bridget.katz@sfgov.org

# Exhibit A: Acquisition and Rehabilitation Total Development Budget (Sources and Uses)

MOHCD Proforma - Permanent Financing Sources Uses of Funds

Application Date:	6/22/2022			# Units:	64	_		Small Sites Project	
Project Name: Project Address:	629 Post 629 Post Street			# Bedrooms: # Beds:			30		
Project Sponsor:	Swords to Plow	shares Veterans	Rights Organiza	tion					
SOURCES	30,125,225	60,000	200,000	-	-	_	Total Sources 30,385,225		]
USES Name of Sources Perm loans total		S2P Equity	SFHAF				l		
ACQUISITION	10.010.000	00.000	000 000				40.000.000	Perm loan amount is more than bridge loan(s) by: 30185224.82	
Acquisition cost or value Legal / Closing costs / Broker's Fee	13,340,000 300,000	60,000	200,000				300,000		
Holding Costs Transfer Tax TOTAL ACQUISITION	20,000 102,000 1 13,762,000	60,000	200,000	0	0	0	20,000 102,000 <b>14,022,000</b>		1
CONSTRUCTION (HARD COSTS)	10,702,000	00,000	200,000	•	·	v	14,022,000		
* Unit Construction/Rehab	10,438,731						10 438 731	Include FF&E	1
* Commercial Shell Construction * Demolition							0		1
Environmental Remediation  * Onsight Improvements/Landscaping							0		Construction
* Offsite Improvements * Infrastructure Improvements								HOPE SF/OCII costs for streets etc.	line item costs as a % of hard
Parking GC Bond Premium/GC Insurance/GC Taxes							0		0.0%
GC Overhead & Profit CG General Conditions	1,618,003						1,618,003 0		13.4% 0.0%
Sub-total Construction Costs Design Contingency (remove at DD)	12,056,735	0	0	0	0	0		5% up to \$30MM HC, 4% \$30-\$45MM, 3% \$45MM+	
Bid Contingency (remove at bid) Plan Check Contingency (remove/reduce during Plan Re	eview)						0	5% up to \$30MM HC, 4% \$30-\$45MM, 3% \$45MM+ 4% up to \$30MM HC, 3% \$30-\$45MM, 2% \$45MM+	0.0%
Hard Cost Construction Contingency Sub-total Construction Contingencies	2,411,347 2,411,347	0	0	0			2,411,347	5% new construction / 15% rehab	20.0%
TOTAL CONSTRUCTION COSTS	14,468,082	0	0	0	0	0	14,468,082		
SOFT COSTS Architecture & Design								O. MOUOD AGE E. Ouldelle	,
Architect design fees	129,000						129,000	See MOHCD A&E Fee Guidelines: http://sfmohcd.org/documents-reports-and-forms	
Design Subconsultants to the Architect (incl. Fees) Architect Construction Admin Reimbursables	133,500 72,000 20,000						133,500 72,000 20,000		
Additional Services Sub-total Architect Contract	20,000	0	0	0	0	0	20,000 20,000 374,500		
Other Third Party design consultants (not included under Architect contract)	374,000	U	Ü					Consultants not covered under architect contract; name consultant type and contract amount	1
Total Architecture & Design Engineering & Environmental Studies	374,500	0	0	0	0	0	374,500		_
Survey Geotechnical studies	5,000 10,000						5,000 10,000		1
Phase I & II Reports CEQA / Environmental Review consultants	3,000 10,000							AEW Engineering (7/20/2022)	
NEPA / 106 Review CNA/PNA (rehab only)	10,000 5,000						10,000 5,000	Elizabeth MacLaughlin (8/19/2022)	1
Other environmental consultants  Total Engineering & Environmental Studies	6,492 49,492	0	0	0	0	0	6,492 <b>49,492</b>	Hazmat Survey, SCA Environmental (8/19/2022)	]
Financing Costs Construction Financing Costs									_
Construction Loan Origination Fee Construction Loan Interest	15,000 14,500						15,000 14,500	Assume 7.5% interest	
Title & Recording CDLAC & CDIAC fees							0		
Bond Issuer Fees Other Bond Cost of Issuance Other Bond Cost of Issuance	30,000						0 0 30,000		
Other Lender Costs (specify): Due Diligence Sub-total Const. Financing Costs Permanent Financing Costs		0	0	0	0	0	59,500		1
Permanent Loan Origination Fee Credit Enhance. & Appl. Fee							0		1
Title & Recording  Sub-total Perm. Financing Costs	50,000 50,000	0	0	0	0	0	50,000 50,000		
Total Financing Costs Legal Costs		0	0	0		0	109,500		
Borrower Legal fees Land Use / CEQA Attorney fees	20,000						20,000		1
Tax Credit Counsel Bond Counsel							0		1
Construction Lender Counsel Permanent Lender Counsel	15,000						15,000		
* Other Legal (specify)  Total Legal Costs	35,000	0	0	0	0	0	35,000		J
Other Development Costs Appraisal Medical Studies	10,000						10,000		1
Market Study  * Insurance  * Property Taxes	250,000 160,480						250,000 160,480		1
Accounting / Audit  * Organizational Costs	15,000						15,000		
Entitlement / Permit Fees  * Marketing / Rent-up	0 35,000						35,000		1
* Furnishings	120,000						120,000	\$2,000/unit; See MOHCD U/W Guidelines on: http://sfmohcd.org/documents-reports-and-forms	]
PGE / Utility Fees TCAC App / Alloc / Monitor Fees	50,000						50,000		-
* Financial Consultant fees Construction Management fees / Owner's Rep	35,000 51,000						35,000 51,000		
Security during Construction  * Relocation	67,500						67,500		
PASS Monitoring & Servicing Fees 3% Simple Interest	0						0		Total Soft Cost
Other (specify)  Total Other Development Costs	793,980	0	0	0	0	0	793,980		Contingency as % of Total
Soft Cost Contingency  Contingency (Arch, Eng, Fin, Legal & Other Dev)  TOTAL SOFT COSTS	136,247	0	0	0	0	0	136,247 <b>1,498,719</b>	Should be either 10% or 5% of total soft costs.	Soft Costs 10.0%
RESERVES	1,498,719			0			1,498,719		
* Operating Reserves Replacement Reserves							0		1
* Tenant Improvements Reserves							0	To cover operating defecit during acq/rehab period	1
* Capitalized Operating Reserve  * Other (specify)	291,424						0	before lease up	-
* Other (specify) TOTAL RESERVES	291,424	0	0	0	0	0	291,424		
DEVELOPER COSTS									
Developer Fee - Cash-out Paid at Milestones	105,000						105,000		J

Developer Fee - Cash-out At Risk							0	
Commercial Developer Fee							0	
Developer Fee - GP Equity (also show as source)							0	
Developer Fee - Deferred (also show as source)							0	
								Need MOHCD approval for this cost, N/A for most
Development Consultant Fees							0	projects
Other (specify)							0	
TOTAL DEVELOPER COSTS	105,000	0	0	0	0	0	105,000	
TOTAL DEVELOPMENT COST	30,125,225	60,000	200,000	0	0	0	30,385,225	
Development Cost/Unit by Source	470,707	938	3,125	0	0	0	474,769	
Development Cost/Unit as % of TDC by Source	99.1%	0.2%	0.7%	0.0%	0.0%	0.0%	100.0%	
, , , , , , , , , , , , , , , , , , , ,								
Acquisition Cost/Unit by Source	208,438	938	3,125	0	0	0	212,500	
		777	*1*1	-	- 1	- 1	= := ; = ; = ;	l .
Construction Cost (inc Const Contingency)/Unit By Source	226.064	0	0	0	0	0	226,064	
Construction Cost (inc Const Contingency)/SF	801.29	0.00	0.00	0.00	0.00	0.00	801.29	
Solida double Cook (inc. Containguncy), Ci	001.20	0.00	0.00	0.00	0.00	0.00	001.20	
*Possible non-eligible GO Bond/COP Amount:	11,398,135							
City Subsidy/Unit	470,707							
Sity Subsidy/Offit	470,707							
For Condit For the Bolisham	N/A							
ax Credit Equity Pricing: Construction Bond Amount:								
	N/A							
Construction Loan Term (in months):	N/A							
Construction Loan Interest Rate (as %):	N/A							
Small Sites								
Combined Loan to Value Ratio:							223%	
6 of Acquisition Cost by Source	98%	0%	1%	0%	0%	0%	100%	
Small Sites Maximum Developer Fee	720.000							

# Exhibit B: Acquisition and Rehabilitation Annual Operating Budget

MOHCD Proforma - Year 1 Operating Budget

Application Date: 6/22/2022  Fotal # Units: 64  First Year of Operations (provide data assuming that rear 1 is a full year, i.e. 12 months of operations): 2025  mail Sites Project		Project Name: 629 Post Project Address: 629 Post Street Swords to Plowshares Veterans Rights Project Sponsor: Organization
NCOME	Total	Comments
Residential - Tenant Rents Residential - Tenant Assistance Payments (Non-LOSP)	74,016	Links from 'Existing Proj - Rent Info' Worksheet Links from 'Existing Proj - Rent Info' Worksheet
Commercial Space	36,000	from 'Commercial Op. Budget' Worksheet; Commercial to Residential allocation: 100%
Residential Parking  Miscellaneous Rent Income		Links from 'Utilities & Other Income' Worksheet Links from 'Utilities & Other Income' Worksheet
upportive Services Income	0	List 6 HINE O Observe Al Western
nterest Income - Project Operations aundry and Vending	0	Links from 'Utilities & Other Income' Worksheet Links from 'Utilities & Other Income' Worksheet
enant Charges	0	Links from 'Utilities & Other Income' Worksheet
liscellaneous Residential Income other Commercial Income		Links from 'Utilities & Other Income' Worksheet from 'Commercial Op. Budget' Worksheet; Commercial to Residential allocation: 100%
Vithdrawal from Capitalized Reserve (deposit to operating account)  Gross Potential Income	142,746 252,762	
/acancy Loss - Residential - Tenant Rents		Vacancy loss is 10% of Tenant Rents.
/acancy Loss - Residential - Tenant Assistance Payments	(0.000)	#DIV/0! from 'Commercial Op. Budget' Worksheet; Commercial to Residential allocation: 100%
/acancy Loss - Commercial EFFECTIVE GROSS INCOME	236,360	PUPA: 3,693
PERATING EXPENSES		
Management Management Fee		1st Year to be set according to HUD schedule.
sset Management Fee		
Sub-total Management Expenses salaries/Benefits	0	PUPA: 0
Office Salaries		
Manager's Salary	21,000	1/3 time manager
Health Insurance and Other Benefits Other Salaries/Benefits	11,520 0	
dministrative Rent-Free Unit		
Sub-total Salaries/Benefits	32,520	PUPA: 508
Administration Advertising and Marketing		
Office Expenses		
Office Rent .egal Expense - Property	3,000	
udit Expense	3,000	
Bookkeeping/Accounting Services Bad Debts		
Miscellaneous		
Sub-total Administration Expenses Itilities	6,000	PUPA: 94
Electricity	22,500	
Vater Gas	15,000 7,500	
Sewer	15,000	
Sub-total Utilities	60,000	PUPA: 938
axes and Licenses		
Real Estate Taxes	80,240	
Payroll Taxes Miscellaneous Taxes, Licenses and Permits		
Sub-total Taxes and Licenses	80,240	PUPA: 1,254
nsurance Property and Liability Insurance	57,600	
idelity Bond Insurance	37,000	
Vorker's Compensation		
Director's & Officers' Liability Insurance Sub-total Insurance	57,600	PUPA: 900
Maintenance & Repair		
Payroll Supplies		
Contracts		
Garbage and Trash Removal Security Payroll/Contract		
IVAC Repairs and Maintenance		
/ehicle and Maintenance Equipment Operation and Repairs //iscellaneous Operating and Maintenance Expenses		
Sub-total Maintenance & Repair Expenses	0	PUPA: 0
Supportive Services Commercial Expenses	0	from 'Commercial Op. Budget' Worksheet; Commercial to Residential allocation: 100%
onimordal Expended		
TOTAL OPERATING EXPENSES	236,360	PUPA: 3,693
Reserves/Ground Lease Base Rent/Bond Fees		
Ground Lease Base Rent Bond Monitoring Fee	0	Provide additional comments here, if needed.  Annual PASS monitoring fee
Replacement Reserve Deposit		Alindari 200 Horilloning ree
perating Reserve Deposit		
Other Required Reserve 1 Deposit Other Required Reserve 2 Deposit		
Required Reserve Deposit/s, Commercial Sub-total Reserves/Ground Lease Base Rent/Bond Fees	0	from 'Commercial Op. Budget' Worksheet; Commercial to Residential allocation: 1009  PUPA:  Min DSCR:
OTAL OPERATING EXPENSES (w/ Reserves/GL Base Rent/ Bond	·	Mortgage Rate:
ees)	236,360	PUPA: 3,693 Term (Years):
		Supportable 1st Mortgage Pmt:
NET OPERATING INCOME (INCOME minus OP EXPENSES)		PUPA: Supportable 1st Mortgage Amt: #VALUE Proposed 1st Mortgage Amt: \$30,38
DEBT SERVICE/MUST PAY PAYMENTS ("hard debt"/amortized loans		
Hard Debt - First Lender Hard Debt - Second Lender (HCD Program 0.42% pymt, or other 2nd L	#N/A	Market Rate Provide additional comments here, if needed.  Below Market Provide additional comments here, if needed.
Hard Debt - Third Lender (Other HCD Program, or other 3rd Lender) Hard Debt - Fourth Lender	0	Provide additional comments here, if needed.
Commercial Hard Debt Service	0	Provide additional comments here, if needed.  from 'Commercial Op. Budget' Worksheet; Commercial to Residential allocation: 1009
TOTAL HARD DEBT SERVICE	#N/A	PUPA: #N/A
CASH FLOW (NOI minus DEBT SERVICE)	#N/A	
	#N/A	
ISES OF CASH FLOW BELOW (This row also shows DSCR.)	#N/A	
ISES THAT PRECEDE MOHCD DEBT SERVICE IN WATERFALL Below-the-line" Asset Mgt fee (uncommon in new projects, see policy)	#N/A	
ISES THAT PRECEDE MOHCD DEBT SERVICE IN WATERFALL Below-the-line" Asset Mgt fee (uncommon in new projects, see policy) Partnership Management Fee (see policy for limits)	#IVA	
ISES THAT PRECEDE MOHCD DEBT SERVICE IN WATERFALL Below-the-line" Asset Mgt fee (uncommon in new projects, see policy) lartnership Management Fee (see policy for limits) vestor Service Fee (aka "LP Asset Mgt Fee") (see policy for limits) ther Payments	#WA	
ISES THAT PRECEDE MOHCD DEBT SERVICE IN WATERFALL Below-the-line* Asset Mgt fee (uncommon in new projects, see policy) rartnership Management Fee (see policy for limits) veetor Service Fee (aka "L" P Asset Mgt Fee") (see policy for limits) bither Payments for-amortizing Loan Pmnt - Lender 1 (sedec lender in comments field)	#IVA	Provide additional comments here, if needed. Provide additional comments here. if needed.
ISES OF CASH FLOW BELOW (This row also shows DSCR.)  SEST STAT PRECEDE MOHOD DEBT SERVICE IN WATERFALL  Below-the-line* Asset Mgf fee (uncommon in new projects, see policy)  artnership Management Fee (see policy for limits)  westor Service Fee (aka "L" P Asset Mgf Fee") (see policy for limits)  bither Payments  ton-amortizing Loan Pmnt - Lender 1 (select lender in comments field)  ton-amortizing Loan Pmnt - Lender 2 (select lender in comments field)  ton-amortizing Loan Pmnt - Lender 2 (select lender in comments field)  ton-amortizing Loan Pmnt - Lender 2 (select lender in comments field)	#WA	Provide additional comments here, if needed. Provide additional comments here, if needed. #N/A Provide additional comments here, if needed.
ISES THAT PRECEDE MOHCD DEBT SERVICE IN WATERFALL Below-the-line* Asset Mg/tfee (uncommon in new projects, see policy) ratnership Management Fee (see policy for limits) vestor Service Fee (aka "L' P Asset Mgt Fee") (see policy for limits) westor Service Fee (aka "L' P Asset Mgt Fee") (see policy for limits) wher Payments lon-amortizing Loan Pmnt - Lender 1 (select lender in comments field) lon-amortizing Loan Pmnt - Lender 2 (select lender in comments field) leferred Developer Fee (Enter amt <= Max Fee from cell I130)	##V/A	Provide additional comments here, if needed.
ISES THAT PRECEDE MOHCD DEBT SERVICE IN WATERFALL Below-the-line" Asset Mgf fee (uncommon in new projects, see policy) rathership Management Fee (see policy for limits) vestor Service Fee (aka "LP Asset Mgf Fee") (see policy for limits) bither Payments of the properties of the		Provide additional comments here, if needed.  #N/A Provide additional comments here, if needed.
ISES THAT PRECEDE MOHCD DEBT SERVICE IN WATERFALL Below-the-line" Asset Mg free (uncommon in new projects, see policy) artnership Management Fee (see policy for limits) vestor Service Fee (alsa "L" P Asset Mgt Fee") (see policy for limits) bither Payments On-amortizing Loan Pmnt - Lender 1 (sedect lender in comments field) ion-amortizing Loan Pmnt - Lender 2 (sedect lender in comments field) beferred Developer Fee (Enter amt - Faw Fee from cell 1130)  TOTAL PAYMENTS PRECEDING MOHCD RESIDUAL RECEIPTS (CASH FLOW minus PAYMENTS)		Provide additional comments here, if needed.  #N/A Provide additional comments here, if needed.
ISES THAT PRECEDE MOHCD DEBT SERVICE IN WATERFALL Below-the-line* Asset Mgt fee (uncommon in new projects, see policy) artnership Management Fee (see policy for limits) vestor Service Fee (aka "L"P Asset Mgt Fee") (see policy for limits) vibiter Payments John-amortizing Loan Pmnt - Lender 1 (seedet lender in comments field) ion-amortizing Loan Pmnt - Lender 2 (seedet lender in comments field) ion-amortizing Loan Pmnt - Lender 2 (seedet lender in comments field) ion-amortizing Loan Pmnt - Lender 2 (seedet lender in comments field) ion-amortizing Loan Pmnt - Lender 2 (seedet lender in comments field) ion-amortizing Loan Pmnt - Lender 2 (seedet lender in comments field) ion-amortizing Loan Pmnt - Lender 1 (seedet lender in comments field) ion-amortizing Loan Pmnt - Lender 2 (seedet lender in comments field) ion-amortizing Loan Pmnt - Lender 1 (seedet lender in comments field) ion-amortizing Loan Pmnt - Lender 2 (seedet lender in comments field) ion-amortizing Loan Pmnt - Lender 3 (seedet lender in comments field) ion-amortizing Loan Pmnt - Lender 3 (seedet lender in comments field) ion-amortizing Loan Pmnt - Lender 2 (seedet lender in comments field) ion-amortizing Loan Pmnt - Lender 2 (seedet lender in comments field) ion-amortizing Loan Pmnt - Lender 2 (seedet lender in comments field) ion-amortizing Loan Pmnt - Lender 3 (seedet lender in comments field) ion-amortizing Loan Pmnt - Lender 4 (seedet lender in comments field) ion-amortizing Loan Pmnt - Lender 4 (seedet lender in comments field) ion-amortizing Loan Pmnt - Lender 4 (seedet lender in comments field) ion-amortizing Loan Pmnt - Lender 4 (seedet lender in comments field) ion-amortizing Loan Pmnt - Lender 4 (seedet lender in comments field) ion-amortizing Loan Pmnt - Lender 4 (seedet lender in comments field) ion-amortizing Loan Pmnt - Lender 4 (seedet lender in comments field) ion-amortizing Loan Pmnt - Lender 4 (seedet lender in comments field) ion-amortizing Loan Pmnt - Lender 4 (seedet lender in comments field) ion-amortizing Loan Pmnt - Lender 4 (see	0 #N/A	Provide additional comments here, if needed.  #N/A Provide additional comments here, if needed.  PUPA: 0
ISES THAT PRECEDE MOHCD DEBT SERVICE IN WATERFALL Below-the-line* Asset Mgt fee (uncommon in new projects, see policy) artnership Management Fee (see policy for limits) vestor Service Fee (aka "L" P Asset Mgt Fee") (see policy for limits) vibrer Payments ion-amortizing Loan Pmnt - Lender 1 (seede lender in comments field) ion-amortizing Loan Pmnt - Lender 2 (seede lender in comments field) ion-amortizing Loan Pmnt - Lender 2 (seede lender in comments field) ion-amortizing Loan Pmnt - Lender 2 (seede lender in comments field) ion-amortizing Loan Pmnt - Lender 2 (seede lender in comments field) ion-amortizing Loan Pmnt - Lender 2 (seede lender in comments field) ion-amortizing Loan Pmnt - Lender 2 (seede lender in comments field) ion-amortizing Loan Pmnt - Lender 2 (seede lender in comments field) ion-amortizing Loan Pmnt - Lender 2 (seede lender in comments field) ion-amortizing Loan Pmnt - Lender 2 (seede lender in comments field) ion-amortizing Loan Pmnt - Lender 2 (seede lender in comments field) ion-amortizing Loan Pmnt - Lender 2 (seede lender in comments field) ion-amortizing Loan Pmnt - Lender 2 (seede lender in comments field) ion-amortizing Loan Pmnt - Lender 2 (seede lender in comments field) ion-amortizing Loan Pmnt - Lender 2 (seede lender in comments field) ion-amortizing Loan Pmnt - Lender 2 (seede lender in comments field) ion-amortizing Loan Pmnt - Lender 2 (seede lender in comments field) ion-amortizing Loan Pmnt - Lender 2 (seede lender in comments field) ion-amortizing Loan Pmnt - Lender 2 (seede lender in comments field) ion-amortizing Loan Pmnt - Lender 2 (seede lender in comments field) ion-amortizing Loan Pmnt - Lender 2 (seede lender in comments field) ion-amortizing Loan Pmnt - Lender 2 (seede lender in comments field) ion-amortizing Loan Pmnt - Lender 2 (seede lender in comments field) ion-amortizing Loan Pmnt - Lender 2 (seede lender in comments field) ion-amortizing Loan Pmnt - Lender 2 (seede lender in comments field) ion-amortizing Loan Pmnt - Lender 2 (seede lender in comments fiel	0 #N/A No No	Provide additional comments here, if needed.  #N/A Provide additional comments here, if needed.
ISES THAT PRECEDE MOHCD DEBT SERVICE IN WATERFALL Below-the-line* Asset Mig fee (uncommon in new projects, see policy) artnership Management Fee (see policy for limits) vestor Service Fee (alsa "L" P Asset Migt Fee") (see policy for limits) bither Payments Une-amortizing Loan Pmnt - Lender 1 (seeter lender in comments field) ion-amortizing Loan Pmnt - Lender 2 (seeter lender in comments field) beterned Developer Fee (Enter amt <= Max Fee from cell 1130)  TOTAL PAYMENTS PRECEDING MOHCD RESIDUAL RECEIPTS (CASH FLOW minus PAYMENTS RECEDING MOHCD) Does Project have a MOHCD Residual Receipt Obligation? Will Project Defer Developer Fee? Will Project Defer Developer Fee/Borrower % of Residual Receipts in Yr 1	0 #N/A No No 1 100%	Provide additional comments here, if needed.  #N/A Provide additional comments here, if needed.  PUPA: 0
ISES THAT PRECEDE MOHCD DEBT SERVICE IN WATERFALL  allow-the-line's Asset Mgt fee (uncommon in new projects, see policy) artnership Management Fee (see policy for limits) westor Service Fee (aka "LP Asset Mgt Fee") (see policy for limits) wher Payments fon-amortizing Loan Pmnt - Lender 1 (seede lender in comments field) fon-amortizing Loan Pmnt - Lender 2 (seede lender in comments field) fon-amortizing Loan Pmnt - Lender 2 (seede lender in comments field) fon-amortizing Loan Pmnt - Lender 2 (seede lender in comments field) fon-amortizing Loan Pmnt - Lender 2 (seede lender in comments field) fon-amortizing Loan Pmnt - Lender 2 (seede lender in comments field) fon-amortizing Loan Pmnt - Lender 2 (seede lender in comments field) fon-amortizing Loan Pmnt - Lender 2 (seede lender in comments field) for-amortizing Loan Pmnt - Lender 2 (seede lender in comments field)  TOTAL PAYMENTS PRECEDING MOHCD  TOTAL PAYMENTS PRECEDING MOHCD  RESIDUAL RECEIPTS (CASH FLOW minus PAYMENTS  RECEDING MOHCD)  Residual Receipts Calculation folia Project have a MOHCD Residual Receipt Obligation?  Will Project Deele Developer Fee?	0 #N/A No No 1 100%	Provide additional comments here, if needed.  PUPA: 0  Project has MOHCD ground lease?  No
SES THAT PRECEDE MOHCD DEBT SERVICE IN WATERFALL Blow-the-line", Asset Mgf fee (uncommon in new projects, see policy) artnership Management Fee (see policy for limits) usestor Service Fee (aka "L" P Asset Mgt Fee") (see policy for limits) ther Payments on-amortizing Loan Pmnt - Lender 1 (seeds lender in comments field) on-amortizing Loan Pmnt - Lender 2 (seeds lender in comments field) elemed Developer Fee (Enter amt <= Max Fee from cell 1130)  TOTAL PAYMENTS PRECEDING MOHCD ESIDUAL RECEIPTS (CASH FLOW minus PAYMENTS RECEDING MOHCD)  Residual Receipts Calculation ose Project have a MOHCD Residual Receipt Obligation? Ill Project Defer Developer Fee?  Ill Project Defer Developer Fee/Borrower % of Residual Receipts in Yr 1	0 #N/A No No 1 100%	Provide additional comments here, if needed.  PUPA: 0  Project has MOHCD ground lease?  No

Application Date:	6/22/2022		Project Name:	629 Post							
Total # Units:	64		Project Address:	629 Post Street							
First Year of Operations (provide data assuming that				Swords to Plowshares Vetera	ins Rights						
Year 1 is a full year, i.e. 12 months of operations):	2025		Project Sponsor:	Organization							
Small Sites Project					#N/A						
HCD (soft debt loan) - Lender 3					0.00%						
Other Soft Debt Lender - Lender 4					0.00%						
Other Soft Debt Lender - Lender 5					0.00%						
MOHCD RESIDUAL RECEIPTS DEBT SERVICE											
MOHCD Residual Receipts Amount Due				multiplied by 100% MOHCD's pro rata							
Proposed MOHCD Residual Receipts Amount to Loan F				of residual receipts proposed for loan repa							
Proposed MOHCD Residual Receipts Amount to Residu				ble, MOHCD residual receipts amt due LESS amt proposed for loan repymt.							
Proposed MOHCD Residual Receipts Amount to Replace	ement Reserve	#N/A	MOHCD res rects to Re	p Res (RR) until RR balance >= 1.5 Origi	nal Capitalized RR amt.						
REMAINING BALANCE AFTER MOHCD RESIDUAL F	RECEIPTS										
DEBT SERVICE		#N/A	#N/A								
NON-MOHCD RESIDUAL RECEIPTS DEBT SERVICE											
HCD Residual Receipts Amount Due		#N/A									
Lender 4 Residual Receipts Due		#N/A									
Lender 5 Residual Receipts Due		#N/A									
Total Non-MOHCD Residual Receipts Debt Service		#N/A	•		•						
REMAINDER (Should be zero unless there are											
distributions below)		#N/A									
Owner Distributions/Incentive Management Fee		#N/A	#N/A								
Other Distributions/Uses Final Balance (should be zero)		0 #N/A	#N/A								

629	Pos	i
-----	-----	---

629 Post																	
Total # Units:	64		Voor 1	Voor 2	Voor 2	Voor 4	Voor E	Voor 6	Voor 7	Voor 0	Voor 0	Voor 10	Voor 11	Voor 12	Voor 12	Voor 14	Voor 1E
Small Sites Project			Year 1	Year 2	Year 3	Year 4	Year 5	Year 6	Year 7	Year 8	Year 9	Year 10	Year 11	Year 12	Year 13	Year 14	Year 15
			2025	2026	2027	2028	2029	2030	2031	2032	2033	2034	2035	2036	2037	2038	2039
	% annual	Comments															
INCOME	increase	(related to annual inc assumptions)	Total	Total	Total	Total	Total	Total	Total	Total	Total	Total	Total	Total	Total	Total	Total
Residential - Tenant Rents Residential - Tenant Assistance Payments (Non-LOSP)	2.5%		74,016	75,866	77,763	79,707	81,700	83,742	85,836	87,982	90,181	92,436	94,747	97,115	99,543	102,032	104,583
	2.5%	from 'Commercial Op. Budget' Worksheet;	00.000	00.000	07.000	00.700	00.707	40.704	44.740	10.700	40.000	44.050	40.000	47.005	10.110	40.000	50.007
Commercial Space Residential Parking	2.5%	Commercial to Residential allocation: 100%	36,000	36,900	37,823	38,768	39,737	40,731	41,749	42,793	43,863	44,959	46,083	47,235	48,416	49,626	50,867
Miscellaneous Rent Income	2.5%		-	-		-	-	-	-	-	-	-		-	-	-	
Supportive Services Income	2.5%		-	-	-	-	-	-	-	-	-	-	-	-	-	-	-
Interest Income - Project Operations	2.5%			-		-	-	-	-	-		-		-	-	-	-
Laundry and Vending Tenant Charges	2.5%		-		- :		-	-		-		- :	- :		- :	-	
Miscellaneous Residential Income	2.5%		-	-	-	-	-	-	-	-	-	-	-	-	-	-	-
Other Commercial Income	2.5%	from 'Commercial Op. Budget' Worksheet; Commercial to Residential allocation: 100%															
		Link from Reserve Section below, as															
Withdrawal from Capitalized Reserve (deposit to operating account)  Gross Potential Income	n/a	applicable	142,746 <b>252,762</b>	148,678 261,445	115,586	118,475	121,437	124,473	127,585	130,774	134,044	137,395	140,830	144,351	147,959	151,658	155,450
Vacancy Loss - Residential - Tenant Rents	n/a	Enter formulas manually per relevant MOH	(7,402)	(7,587)	(7,776)	(7,971)	(8,170)	(8,374)	(8,584)	(8,798)	(9.018)	(9,244)	(9,475)	(9,712)	(9,954)	(10,203)	(10,458)
Vacancy Loss - Residential - Tenant Assistance Payments	n/a	policy; annual incrementing usually not	-	-	-	-	-	-	-	-	-	-	-	-	-	-	-
Vacancy Loss - Commercial  EFFECTIVE GROSS INCOME	n/a	appropriate	(9,000)	(9,225)	(9,456)	(9,692)	(9,934)	(10,183)	(10,437)	(10,698)	(10,966)	(11,240)	(11,521)	(11,809)	(12,104) 125,901	(12,407) 129,048	(12,717) 132,275
OPERATING EXPENSES			236,360	244,633	98,354	100,812	103,333	105,916	108,564	111,278	114,060	116,912	119,834	122,830	125,901	129,040	132,275
Management																	
	0.50/	1st Year to be set according to HUD															
Management Fee Asset Management Fee	3.5%	schedule. per MOHCD policy	-	- :	-	- :		-	-	-	- :	- :	-	-	-	-	-
Sub-total Management Expenses	0.070	para morros ponos				- :				-							
Salaries/Benefits																	
Office Salaries	3.5%		- 01.000		- 00.400	- 00.000		-	-		- 07.050	-	- 20.000	- 20.055	- 24 700	-	
Manager's Salary Health Insurance and Other Benefits	3.5%		21,000 11,520	21,735 11,923	22,496 12,341	23,283 12,772	24,098 13,219	24,941 13,682	25,814 14,161	26,718 14,657	27,653 15,170	28,621 15,701	29,623 16,250	30,659 16,819	31,732 17,408	32,843 18,017	33,993 18,647
Other Salaries/Benefits	3.5%		- 1,520	- 1,020													5,047
Administrative Rent-Free Unit	3.5%													-	-		
Sub-total Salaries/Benefits			32,520	33,658	34,836	36,056	37,317	38,624	39,975	41,375	42,823	44,321	45,873	47,478	49,140	50,860	52,640
Administration Advertising and Marketing	3.5%		- 1	- 1	- 1	- 1	- 1	-	-	-	- 1	- 1	- 1	- 1	- 1	-	
Office Expenses	3.5%		-	-	-	-	-	-	-	-	-	-	-	-	-	-	-
Office Rent	3.5%					-			-	-				-	-	-	-
Legal Expense - Property	3.5%		3,000 3,000	3,105 3,105	3,214 3,214	3,326 3,326	3,443 3,443	3,563 3,563	3,688	3,817 3,817	3,950 3,950	4,089 4.089	4,232 4,232	4,380 4.380	4,533 4,533	4,692 4,692	4,856 4,856
Audit Expense Bookkeeping/Accounting Services	3.5%		- 3,000	3,103	- 3,214	3,320	-	3,303	3,000	3,617	3,930	- 4,009	4,232	- 4,360	- 4,333	- 4,032	- 4,830
Bad Debts	3.5%		-		-	-	-	-	-	-	-	-	-		-	-	-
Miscellaneous	3.5%		-	-									1	-	-	-	-
Sub-total Administration Expenses Utilities			6,000	6,210	6,427	6,652	6,885	7,126	7,376	7,634	7,901	8,177	8,464	8,760	9,066	9,384	9,712
Electricity	3.5%		22,500	23,288	24,103	24,946	25,819	26,723	27,658	28,626	29,628	30,665	31,738	32,849	33,999	35,189	36,421
Water	3.5%		15,000	15,525	16,068	16,631	17,213	17,815	18,439	19,084	19,752	20,443	21,159	21,900	22,666	23,459	24,280
Gas	3.5%		7,500	7,763	8,034	8,315	8,606	8,908	9,219	9,542	9,876	10,222	10,579	10,950	11,333	11,730	12,140
Sewer Sub-total Utilities	3.5%		15,000 <b>60,000</b>	15,525 <b>62,100</b>	16,068 <b>64,274</b>	16,631 <b>66,523</b>	17,213 68,851	17,815 <b>71,261</b>	18,439 <b>73,755</b>	19,084 <b>76,337</b>	19,752 <b>79,009</b>	20,443 81,774	21,159 <b>84,636</b>	21,900 87,598	22,666 90,664	23,459 93,837	24,280 97,122
Taxes and Licenses			,	,	,	,	,	,		,	,	*,	,	,	,	,	,
Real Estate Taxes	3.5%		80,240	83,048	85,955	88,964	92,077	95,300	98,635	102,088	105,661	109,359	113,186	117,148	121,248	125,492	129,884
Payroll Taxes Miscellaneous Taxes, Licenses and Permits	3.5%		-			-		-	-	-				-	-	-	
Sub-total Taxes and Licenses	3.370		80,240	83,048	85,955	88,964	92,077	95,300	98,635	102,088	105,661	109,359	113,186	117,148	121,248	125,492	129,884
Insurance																	
Property and Liability Insurance	3.5%		57,600	59,616	61,703	63,862	66,097	68,411	70,805	73,283	75,848	78,503	81,250	84,094	87,038	90,084	93,237
Fidelity Bond Insurance Worker's Compensation	3.5%														-	-	
Director's & Officers' Liability Insurance	3.5%					-		-	-	-					-	-	-
Sub-total Insurance	_		57,600	59,616	61,703	63,862	66,097	68,411	70,805	73,283	75,848	78,503	81,250	84,094	87,038	90,084	93,237
Maintenance & Repair Payroll	3.5%		- 1	. 1	. 1							. 1					
Supplies	3.5%		-						-						-	-	-
Contracts	3.5%		-		-	-	-	-	-	-	-		-		-	-	-
Garbage and Trash Removal	3.5% 3.5%		-	-		-	-		-	-		-	-	-	-	-	-
Security Payroll/Contract HVAC Repairs and Maintenance	3.5%			- :	- :		- : +				- : +	- :	- : -				$ \pm$
Vehicle and Maintenance Equipment Operation and Repairs	3.5%			-	-		-	-	-	-	-	-	-	-	-	-	-
Miscellaneous Operating and Maintenance Expenses	3.5%		-	-	-	-	-	-	-	-	-	-	-	-	-	-	-
Sub-total Maintenance & Repair Expenses						-	-	-	-	-	-		-			-	<u> </u>
Supportive Services	3.5%	from 'Commercial Op. Budget' Worksheet;	-	-	-	-	-	-	-	-	-	-	-	-	-	-	-
Commercial Expenses		Commercial to Residential allocation: 100%	-	-	-		-	-	-	-	-	-	-	-	-	-	-
TOTAL OPERATING EXPENSES			236,360	244,633	253,195	262,057	271.229	280,722	290,547	300.716	311.241	322.134	333,409	345.078	357.156	369,657	382.595
PUPA (w/o Reserves/GL Base Rent/Bond Fees)			3,693	,000	200,100	202,001	1,220	200,122	200,047	555,710	· · · · · · ·	U_1,1U4	555,465	5-15,015	557,155	555,007	332,030
Reserves/Ground Lease Base Rent/Bond Fees				Note: Hidden col	lumns are in bet	ween total column	s. To update/dele	ete values in yello	ow cells, manipula	ate each cell rather	than dragging a	across multiple ce	ells.				
Ground Lease Base Rent			-	-	-	-	-	-	-	-	-	-	-	-	-	-	-
Bond Monitoring Fee Replacement Reserve Deposit			-	-	-	-	-	-	-		-	-	-	-	-	-	-
Operating Reserve Deposit			-														
Other Required Reserve 1 Deposit			-	-	-	-	-	-	-	-	-	-	-	-	-	-	-
Other Required Reserve 2 Deposit		from Commercial Op. Budget Worksheet;	-	-	-	-	-	-	-	-	-	-	-	-	-	-	-
Required Reserve Deposit/s, Commercial		Commercial to Residential allocation: 100%	-		-		-	-	-	-		-			-	-	
Sub-total Reserves/Ground Lease Base Rent/Bond Fees			-	-	-	-	-	-	-	-	-	-	-	-	-	-	-
TOTAL OPERATING EXPENSES (w/ Reserves/GL Base Rent/ Bond F	ees)		236,360	244,633	253,195	262,057	271,229	280,722	290,547	300,716	311,241	322,134	333,409	345,078	357,156	369,657	382,595
PUPA (w/ Reserves/GL Base Rent/Bond Fees)	-,		3,693														
NET OPERATING INCOME (INCOME minus OP EXPENSES)			0	0	(154,841)	(161,244)	(167,896)	(174,805)	(181,983)	(189,438)	(197,181)	(205,223)	(213,575)	(222,248)	(231,255)	(240,608)	(250,320)
DEBT SERVICE/MUST PAY PAYMENTS ("hard debt"/amortized loan	s)			Note: Hidden col	lumns are in bet	ween total column	s. To update/dele	ete values in yello	ow cells, manipula	ate each cell rather	than dragging a	across multiple ce	ells				
Hard Debt - First Lender		Enter comments re: annual increase, etc.	#N/A	#N/A	#N/A	#N/A	#N/A	#N/A	#N/A	#N/A	#N/A	#N/A	#N/A	#N/A	#N/A	#N/A	#N/A

Small Sites Project			Year 1	Year 2	Year 3	Year 4	Year 5	Year 6	Year 7	Year 8	Year 9	Year 10	Year 11	Year 12	Year 13	Year 14	Year 15
oman citos i rojost															1		
			2025	2026	2027	2028	2029	2030	2031	2032	2033	2034	2035	2036	2037	2038	2039
	% annual	Comments															
INCOME	increase	(related to annual inc assumptions)	Total	Total	Total	Total	Total	Total	Total	Total	Total	Total	Total	Total	Total	Total	Total
Hard Debt - Second Lender (HCD Program 0.42% pymt, or other 2nd L	ender)	Enter comments re: annual increase, etc.	#N/A	#N/A	#N/A	#N/A	#N/A	#N/A	#N/A	#N/A	#N/A	#N/A	#N/A	#N/A	#N/A	#N/A	#N/A
Hard Debt - Third Lender (Other HCD Program, or other 3rd Lender)	7 '	Enter comments re: annual increase, etc.	-	-	-	-	-	-	-	-	-	-	-	-	- /	-	-
Hard Debt - Fourth Lender		Enter comments re: annual increase, etc.	-	-	-	-	-	-	-	-	-	-	-	-	- 1	-	-
Commercial Hard Debt Service		from 'Commercial Op. Budget' Worksheet;															
TOTAL HARD DEBT SERVICE	_	Commercial to Residential allocation: 100%	#N/A	#N/A	#N/A	#N/A	#N/A	#N/A	#N/A	#N/A	#N/A	#N/A	#N/A	#N/A	#N/A	#N/A	#N/A
	•																
CASH FLOW (NOI minus DEBT SERVICE)			#N/A	#N/A	#N/A	#N/A	#N/A	#N/A	#N/A	#N/A	#N/A	#N/A	#N/A	#N/A	#N/A	#N/A	#N/A
USES OF CASH FLOW BELOW (This row also shows DSCR.)		DSCR:	#N/A	#N/A	#N/A	#N/A	#N/A	#N/A	#N/A	#N/A	#N/A	#N/A	#N/A	#N/A	#N/A	#N/A	#N/A
USES THAT PRECEDE MOHCD DEBT SERVICE IN WATERFALL				Note: Hidden co	olumns are in be	tween total colum	ns. To update/del	lete values in yel	llow cells, manipu	late each cell rath	er than dragging	across multiple o	cells.				
"Below-the-line" Asset Mgt fee (uncommon in new projects, see policy)	3.5%	per MOHCD policy	-														
Partnership Management Fee (see policy for limits)	3.5%	per MOHCD policy	-														
Investor Service Fee (aka "LP Asset Mgt Fee") (see policy for limits)		per MOHCD policy no annual increase	-												$\longrightarrow$		
Other Payments	-		-												$\overline{}$	$\overline{}$	
Non-amortizing Loan Pmnt - Lender 1		Enter comments re: annual increase, etc.	-												$\longrightarrow$		
Non-amortizing Loan Pmnt - Lender 2	-	Enter comments re: annual increase, etc.	-														
Deferred Developer Fee (Enter amt <= Max Fee from row 131)			-								20,000	20,000					
TOTAL PAYMENTS PRECEDING MOHCI	)										20,000	20,000					
RESIDUAL RECEIPTS (CASH FLOW minus PAYMENTS PRECEDIN	G MOHCD)		#N/A	#N/A	#N/A	#N/A	#N/A	#N/A	#N/A	#N/A	#N/A	#N/A	#N/A	#N/A	#N/A	#N/A	#N/A
			1														
Does Project have a MOHCD Residual Receipt Obligation? Will Project Defer Developer Fee?	No No																
Residual Receipts split for all years Lender/Owner	0% / 100%		1														
Residual Receipts split for all years Leffdel/Owner	0%/100%																
			#N/A	#N/A	#N/A												
	Dist. Soft	7			,,,,,,,												
MOHCD RESIDUAL RECEIPTS DEBT SERVICE	Debt Loans																
MOTOR REGIDEAE REGENTO DEBT GERVIGE	- Debi Louis	Allocation per pro rata share of all soft debt					1									<del></del>	
MOHCD Residual Receipts Amount Due	100.00%	loans, and MOHCD residual receipts policy	#N/A	#N/A	#N/A	#N/A	#N/A	#N/A	#N/A	#N/A	#N/A	#N/A	#N/A	#N/A	#N/A	#N/A	#N/A
Proposed MOHCD Residual Receipts Amount to Loan Repayment			507,031	#N/A	#N/A	#N/A	#N/A	#N/A	#N/A	#N/A	#N/A	#N/A	#N/A	#N/A	#N/A	#N/A	#N/A
Proposed MOHCD Residual Receipts Amount to Residual Ground		Proposed Total MOHCD Amt Due less Loan															
Lease	1	Repayment	-	-	-	-	-	-	-	-	-	-	-	-	-	-	-
Proposed MOHCD Residual Receipts Amount to Replacement	l														i l	ļ	
Reserve			#N/A	#N/A	#N/A	#N/A	#N/A	#N/A	#N/A	#N/A	#N/A	#N/A	#N/A	#N/A	#N/A	#N/A	#N/A
NON-MOHCD RESIDUAL RECEIPTS DEBT SERVICE	1																
HCD Residual Receipts Amount Due	0.00%	No HCD Financing	#N/A	#N/A	#N/A	#N/A	#N/A	#N/A	#N/A	#N/A	#N/A	#N/A	#N/A	#N/A	#N/A	#N/A	#N/A
Lender 4 Residual Receipts Due	0.00%		#N/A	#N/A	#N/A	#N/A	#N/A	#N/A	#N/A	#N/A	#N/A	#N/A	#N/A	#N/A	#N/A	#N/A	#N/A
Lender 5 Residual Receipts Due	0.00%		#N/A	#N/A	#N/A	#N/A	#N/A	#N/A	#N/A	#N/A	#N/A	#N/A	#N/A	#N/A	#N/A	#N/A	#N/A
Total Non-MOHCD Residual Receipts Debt Service			#N/A	#N/A	#N/A	#N/A	#N/A	#N/A	#N/A	#N/A	#N/A	#N/A	#N/A	#N/A	#N/A	#N/A	#N/A
	,																
•	•																
REMAINDER (Should be zero unless there are distributions below)	,		#N/A	#N/A	#N/A	#N/A	#N/A	#N/A	#N/A	#N/A	#N/A	#N/A	#N/A	#N/A	#N/A	#N/A	#N/A
REMAINDER (Should be zero unless there are distributions below)  Owner Distributions/Incentive Management Fee	, ]		<b>#N/A</b> #N/A	# <b>N/A</b> #N/A	<b>#N/A</b> #N/A	#N/A #N/A	<b>#N/A</b> #N/A	#N/A #N/A	# <b>N/A</b> #N/A	#N/A #N/A	#N/A #N/A	#N/A #N/A	#N/A #N/A	#N/A #N/A	#N/A #N/A	#N/A #N/A	#N/A #N/A
REMAINDER (Should be zero unless there are distributions below)  Owner Distributions/Incentive Management Fee  Other Distributions/Uses	]		#N/A -	#N/A	#N/A	#N/A	#N/A	#N/A	#N/A	#N/A	#N/A	#N/A	#N/A	#N/A	#N/A	#N/A	#N/A
REMAINDER (Should be zero unless there are distributions below)  Owner Distributions/Incentive Management Fee	]																
REMAINDER (Should be zero unless there are distributions below)  Owner Distributions/Incentive Management Fee Other Distributions/Uses Final Balance (should be zero)  REPLACEMENT RESERVE - RUNNING BALANCE	· ] -	1.5x Original Capitalized RR = \$914,672	#N/A - #N/A	#N/A #N/A	#N/A #N/A	#N/A #N/A	#N/A #N/A	#N/A #N/A	#N/A #N/A	#N/A #N/A	#N/A #N/A	#N/A #N/A	#N/A #N/A	#N/A #N/A	#N/A #N/A	#N/A #N/A	#N/A #N/A
REMAINDER (Should be zero unless there are distributions below)  Owner Distributions/Incentive Management Fee  Other Distributions/Uses  Final Balance (should be zero)	· ] ]	1.5x Original Capitalized RR = \$914,672	#N/A -	#N/A	#N/A	#N/A	#N/A	#N/A	#N/A	#N/A	#N/A	#N/A	#N/A	#N/A	#N/A	#N/A	#N/A
REMAINDER (Should be zero unless there are distributions below)  Owner Distributions/Incentive Management Fee Other Distributions/Uses Final Balance (should be zero)  REPLACEMENT RESERVE - RUNNING BALANCE Replacement Reserve Starting Balance Replacement Reserve Deposits	· ]	1.5x Original Capitalized RR = \$914,672	#N/A - #N/A	#N/A #N/A 601,182	#N/A #N/A #N/A	#N/A #N/A #N/A	#N/A #N/A #N/A	#N/A #N/A #N/A	#N/A #N/A #N/A	#N/A #N/A #N/A	#N/A #N/A #N/A	#N/A #N/A #N/A	#N/A #N/A #N/A	#N/A #N/A #N/A	#N/A #N/A #N/A	#N/A #N/A #N/A	#N/A #N/A #N/A
REMAINDER (Should be zero unless there are distributions below)  Owner Distributions/Incentive Management Fee Other Distributions/Uses Final Balance (should be zero)  REPLACEMENT RESERVE - RUNNING BALANCE Replacement Reserve Starting Balance Replacement Reserve Deposits City Share Replacement Reserve Deposit (Small Sites Only)		1.5x Original Capitalized RR = \$914,672	#N/A - #N/A	#N/A #N/A	#N/A #N/A	#N/A #N/A	#N/A #N/A	#N/A #N/A	#N/A #N/A	#N/A #N/A	#N/A #N/A	#N/A #N/A	#N/A #N/A	#N/A #N/A	#N/A #N/A	#N/A #N/A	#N/A #N/A
REMAINDER (Should be zero unless there are distributions below)  Owner Distributions/Incentive Management Fee Other Distributions/Uses Final Balance (should be zero)  REPLACEMENT RESERVE - RUNNING BALANCE Replacement Reserve Starting Balance Replacement Reserve Deposits City Share Replacement Reserve Deposit (Small Sites Only) Repayment of City Loan From Cash Out (Small Sites Only)		1.5x Original Capitalized RR = \$914,672	#N/A - #N/A 609,782	#N/A #N/A 601,182	#N/A #N/A #N/A	#N/A #N/A #N/A	#N/A #N/A #N/A	#N/A #N/A #N/A	#N/A #N/A #N/A	#N/A #N/A #N/A	#N/A #N/A #N/A	#N/A #N/A #N/A	#N/A #N/A #N/A	#N/A #N/A #N/A	#N/A #N/A #N/A	#N/A #N/A #N/A	#N/A #N/A #N/A
REMAINDER (Should be zero unless there are distributions below)  Owner Distributions/Incentive Management Fee Other Distributions/Uses Final Balance (should be zero)  REPLACEMENT RESERVE - RUNNING BALANCE  Replacement Reserve Starting Balance  Replacement Reserve Deposits City Share Replacement Reserve Deposit (Small Sites Only)  Repayment of City Loan from Cash Out (Small Sites Only)  Replacement Reserve Deposits (Non-Operating Account)		1.5x Original Capitalized RR = \$914,672	#N/A - #N/A 609,782 -	#N/A #N/A 601,182 - #N/A	#N/A #N/A #N/A - #N/A	#N/A #N/A #N/A - #N/A	#N/A #N/A #N/A - #N/A	#N/A #N/A #N/A - #N/A	#N/A #N/A #N/A - #N/A	#N/A #N/A #N/A - #N/A	#N/A #N/A #N/A - #N/A	#N/A #N/A #N/A - #N/A	#N/A #N/A #N/A - #N/A	#N/A #N/A #N/A - #N/A	#N/A #N/A #N/A - #N/A	#N/A #N/A #N/A - #N/A	#N/A #N/A #N/A - #N/A
REMAINDER (Should be zero unless there are distributions below) Owner Distributions/Incentive Management Fee Other Distributions/Uses Final Balance (should be zero) REPLACEMENT RESERVE - RUNNING BALANCE Replacement Reserve Starting Balance Replacement Reserve Deposits City Share Replacement Reserve Deposit (Small Sites Only) Repayment of City Loan from Cash Out (Small Sites Only) Replacement Reserve Deposits (Non-Operating Account) Replacement Reserve Deposits (Non-Operating Account)		1.5x Original Capitalized RR = \$914,672	#N/A - #N/A 609,782	#N/A #N/A 601,182	#N/A #N/A #N/A	#N/A #N/A #N/A	#N/A #N/A #N/A	#N/A #N/A #N/A	#N/A #N/A #N/A	#N/A #N/A #N/A	#N/A #N/A #N/A	#N/A #N/A #N/A	#N/A #N/A #N/A	#N/A #N/A #N/A	#N/A #N/A #N/A	#N/A #N/A #N/A	#N/A #N/A #N/A
REMAINDER (Should be zero unless there are distributions below)  Owner Distributions/Incentive Management Fee Other Distributions/Uses Final Balance (should be zero)  REPLACEMENT RESERVE - RUNNING BALANCE  Replacement Reserve Starting Balance  Replacement Reserve Deposits  City Share Replacement Reserve Deposit (Small Sites Only)  Repayment of City Loan from Cash Out (Small Sites Only)  Replacement Reserve Deposits (Non-Operating Account)  Replacement Reserve Withdrawals (ideally tied to CNA)  Replacement Reserve Withdrawals (ideally tied to CNA)		1.5x Original Capitalized RR = \$914,672	#N/A - #N/A 609,782 - - -	#N/A #N/A 601,182 - #N/A	#N/A #N/A #N/A #N/A #N/A #N/A	#N/A #N/A #N/A - #N/A 26,170	#N/A #N/A #N/A - #N/A	#N/A #N/A #N/A #N/A - #N/A	#N/A #N/A #N/A #N/A 25,052	#N/A #N/A #N/A - #N/A 40,098	#N/A #N/A #N/A - #N/A 38,550	#N/A #N/A #N/A #N/A 425,881	#N/A #N/A #N/A - #N/A 40,429	#N/A #N/A #N/A	#N/A #N/A #N/A #N/A 68.849	#N/A #N/A #N/A #N/A #N/A 25,493	#N/A #N/A #N/A - #N/A 97,246
REMAINDER (Should be zero unless there are distributions below) Owner Distributions/Incentive Management Fee Other Distributions/Uses Final Balance (should be zero) REPLACEMENT RESERVE - RUNNING BALANCE Replacement Reserve Starting Balance Replacement Reserve Deposits City Share Replacement Reserve Deposit (Small Sites Only) Repayment of City Loan from Cash Out (Small Sites Only) Replacement Reserve Deposits (Non-Operating Account) Replacement Reserve Deposits (Non-Operating Account)			#N/A - #N/A 609,782 - - - 8,600	#N/A #N/A 601,182 - #N/A	#N/A #N/A #N/A - #N/A	#N/A #N/A #N/A - #N/A	#N/A #N/A #N/A - #N/A	#N/A #N/A #N/A - #N/A	#N/A #N/A #N/A - #N/A	#N/A #N/A #N/A - #N/A	#N/A #N/A #N/A - #N/A	#N/A #N/A #N/A - #N/A	#N/A #N/A #N/A - #N/A	#N/A #N/A #N/A - #N/A	#N/A #N/A #N/A - #N/A	#N/A #N/A #N/A - #N/A	#N/A #N/A #N/A - #N/A
REMAINDER (Should be zero unless there are distributions below)  Owner Distributions/Incentive Management Fee Other Distributions/Uses Final Balance (should be zero)  REPLACEMENT RESERVE - RUNNING BALANCE  Replacement Reserve Starting Balance  Replacement Reserve Deposits City Share Replacement Reserve Deposit (Small Sites Only)  Repayment of City Loan from Cash Out (Small Sites Only)  Replacement Reserve Deposits (Non-Operating Account)  Replacement Reserve Urithdrawals (ideally tied to CNA)  Replacement Reserve Interest  RR Running Balance		1.5x Original Capitalized RR = \$914,672  RR Balance/Unit	#N/A - #N/A 609,782 - - -	#N/A #N/A 601,182 - #N/A	#N/A #N/A #N/A #N/A #N/A #N/A	#N/A #N/A #N/A - #N/A 26,170	#N/A #N/A #N/A - #N/A	#N/A #N/A #N/A #N/A - #N/A	#N/A #N/A #N/A #N/A 25,052	#N/A #N/A #N/A - #N/A 40,098	#N/A #N/A #N/A - #N/A 38,550	#N/A #N/A #N/A #N/A 425,881	#N/A #N/A #N/A - #N/A 40,429	#N/A #N/A #N/A	#N/A #N/A #N/A #N/A 68.849	#N/A #N/A #N/A #N/A #N/A 25,493	#N/A #N/A #N/A - #N/A 97,246
REMAINDER (Should be zero unless there are distributions below)  Owner Distributions/Incentive Management Fee Other Distributions/Uses Final Balance (should be zero)  REPLACEMENT RESERVE - RUNNING BALANCE Replacement Reserve Starting Balance Replacement Reserve Deposits City Share Replacement Reserve Deposit (Small Sites Only) Repayment of City Loan from Cash Out (Small Sites Only) Replacement Reserve Deposits (Non-Operating Account) Replacement Reserve Withdrawals (ideally tied to CNA) Replacement Reserve Interest  RR Running Balance OPERATING RESERVE - RUNNING BALANCE			#N/A - #N/A 609,782 - - - 8,600	#N/A #N/A 601,182 - #N/A	#N/A #N/A #N/A #N/A #N/A #N/A	#N/A #N/A #N/A - #N/A 26,170	#N/A #N/A #N/A - #N/A	#N/A #N/A #N/A #N/A - #N/A	#N/A #N/A #N/A #N/A 25,052	#N/A #N/A #N/A - #N/A 40,098	#N/A #N/A #N/A - #N/A 38,550	#N/A #N/A #N/A #N/A 425,881	#N/A #N/A #N/A - #N/A 40,429	#N/A #N/A #N/A	#N/A #N/A #N/A #N/A 68.849	#N/A #N/A #N/A #N/A #N/A 25,493	#N/A #N/A #N/A - #N/A 97,246
REMAINDER (Should be zero unless there are distributions below)  Owner Distributions/Incentive Management Fee Other Distributions/Uses Final Balance (should be zero)  REPLACEMENT RESERVE - RUNNING BALANCE Replacement Reserve Starting Balance Replacement Reserve Deposits City Share Replacement Reserve Deposit (Small Sites Only) Repayment of City Loan from Cash Out (Small Sites Only) Replacement Reserve Deposits (Non-Operating Account) Replacement Reserve Deposits (Non-Operating Account) Replacement Reserve Withdrawals (ideally tied to CNA) Replacement Reserve Interest  RR Running Balance OPERATING RESERVE - RUNNING BALANCE Operating Reserve Starting Balance			#N/A - #N/A 609,782 - - - 8,600	#N/A #N/A 601,182 - #N/A	#N/A #N/A #N/A #N/A #N/A #N/A	#N/A #N/A #N/A - #N/A 26,170	#N/A #N/A #N/A - #N/A	#N/A #N/A #N/A #N/A - #N/A	#N/A #N/A #N/A #N/A 25,052	#N/A #N/A #N/A - #N/A 40,098	#N/A #N/A #N/A - #N/A 38,550	#N/A #N/A #N/A #N/A 425,881	#N/A #N/A #N/A - #N/A 40,429	#N/A #N/A #N/A	#N/A #N/A #N/A #N/A 68.849	#N/A #N/A #N/A #N/A #N/A 25,493	#N/A #N/A #N/A - #N/A 97,246
REMAINDER (Should be zero unless there are distributions below)  Owner Distributions/Incentive Management Fee Other Distributions/Uses Final Balance (should be zero)  REPLACEMENT RESERVE - RUNNING BALANCE  Replacement Reserve Starting Balance Replacement Reserve Deposits City Share Replacement Reserve Deposit (Small Sites Only) Repayment of City Loan from Cash Out (Small Sites Only) Replacement Reserve Deposits (Non-Operating Account) Replacement Reserve Vithdrawals (ideally tied to CNA) Replacement Reserve Interest  RR Running Balance  OPERATING RESERVE - RUNNING BALANCE Operating Reserve Starting Balance Operating Reserve Seposits			#N/A - #N/A 609,782 - - - 8.600 601,182 \$9,393	#N/A #N/A 601,182	#N/A #N/A #N/A #N/A #N/A #N/A	#N/A #N/A #N/A #N/A 26,170 #N/A	#N/A #N/A #N/A #N/A 12,071 #N/A	#N/A #N/A #N/A #N/A - #N/A 14,084	#N/A #N/A #N/A #N/A - #N/A 25,052 #N/A	#N/A #N/A #N/A #N/A 40.098 #N/A	#N/A #N/A #N/A #N/A 38.550 #N/A	#N/A #N/A #N/A #N/A 425.881 #N/A	#N/A #N/A #N/A #N/A 40,429 #N/A	#N/A #N/A #N/A #N/A #N/A #N/A	#N/A #N/A #N/A #N/A 68.849 #N/A	#N/A #N/A #N/A #N/A 25,493 #N/A	#N/A #N/A #N/A #N/A 97,246 #N/A
REMAINDER (Should be zero unless there are distributions below)  Owner Distributions/Incentive Management Fee Other Distributions/Uses Final Balance (should be zero)  REPLACEMENT RESERVE - RUNNING BALANCE Replacement Reserve Starting Balance Replacement Reserve Deposits City Share Replacement Reserve Deposit (Small Sites Only) Repayment of City Loan from Cash Out (Small Sites Only) Replacement Reserve Deposits (Non-Operating Account) Replacement Reserve Deposits (Non-Operating Account) Replacement Reserve Withdrawals (ideally tied to CNA) Replacement Reserve Interest  RR Running Balance OPERATING RESERVE - RUNNING BALANCE Operating Reserve Starting Balance			#N/A - #N/A 609,782 - - - 8.600 601,182 \$9,393	#N/A #N/A 601,182	#N/A #N/A #N/A #N/A #N/A #N/A	#N/A #N/A #N/A #N/A 26,170 #N/A	#N/A #N/A #N/A #N/A 12,071 #N/A	#N/A #N/A #N/A #N/A - #N/A 14,084	#N/A #N/A #N/A #N/A - #N/A 25,052 #N/A	#N/A #N/A #N/A #N/A 40.098 #N/A	#N/A #N/A #N/A #N/A 38.550 #N/A	#N/A #N/A #N/A #N/A 425.881 #N/A	#N/A #N/A #N/A #N/A 40,429 #N/A	#N/A #N/A #N/A #N/A #N/A #N/A	#N/A #N/A #N/A #N/A 68.849 #N/A	#N/A #N/A #N/A #N/A 25,493 #N/A	#N/A #N/A #N/A #N/A 97,246 #N/A
REMAINDER (Should be zero unless there are distributions below)  Owner Distributions/Incentive Management Fee Other Distributions/Uses Final Balance (should be zero)  REPLACEMENT RESERVE - RUNNING BALANCE Replacement Reserve Peposits City Share Replacement Reserve Deposits City Share Replacement Reserve Deposits (Small Sites Only) Repayment of City Loan from Cash Out (Small Sites Only) Replacement Reserve Deposits (Non-Operating Account) Replacement Reserve Withdrawals (ideally tied to CNA) Replacement Reserve Withdrawals (ideally tied to CNA) Replacement Reserve Withdrawals (ideally tied to CNA) Replacement Reserve Deposits (Non-Operating Reserve Starting Balance Operating Reserve Starting Balance Operating Reserve Deposits Operating Reserve Withdrawals			#N/A - #N/A 609,782 - - - 8.600 601,182 \$9,393	#N/A #N/A 601,182	#N/A #N/A #N/A #N/A #N/A #N/A	#N/A #N/A #N/A #N/A 26,170 #N/A	#N/A #N/A #N/A #N/A 12,071 #N/A	#N/A #N/A #N/A #N/A - #N/A 14,084	#N/A #N/A #N/A #N/A - #N/A 25,052 #N/A	#N/A #N/A #N/A #N/A 40.098 #N/A	#N/A #N/A #N/A #N/A 38.550 #N/A	#N/A #N/A #N/A #N/A 425.881 #N/A	#N/A #N/A #N/A #N/A 40,429 #N/A	#N/A #N/A #N/A #N/A #N/A #N/A	#N/A #N/A #N/A #N/A 68.849 #N/A	#N/A #N/A #N/A #N/A 25,493 #N/A	#N/A #N/A #N/A #N/A 97,246 #N/A
REMAINDER (Should be zero unless there are distributions below)  Owner Distributions/Incentive Management Fee Other Distributions/Uses Final Balance (should be zero)  REPLACEMENT RESERVE - RUNNING BALANCE  Replacement Reserve Starting Balance  Replacement Reserve Deposits City Share Replacement Reserve Deposit (Small Sites Only)  Replacement Reserve Deposits (Only Share Replacement Reserve Deposits (Small Sites Only)  Replacement Reserve Deposits (Non-Operating Account)  Replacement Reserve Withdrawals (ideally tied to CNA)  Replacement Reserve Interest  RR Running Balance  OPERATING RESERVE - RUNNING BALANCE  Operating Reserve Starting Balance  Operating Reserve Deposits  Operating Reserve Withdrawals  Operating Reserve Withdrawals  Operating Reserve Uniterest  OR Running Balance			#N/A - #N/A 609,782 - - - 8.600 601,182 \$9,393	#N/A #N/A 601,182	#N/A #N/A #N/A #N/A #N/A #N/A	#N/A #N/A #N/A #N/A 26,170 #N/A	#N/A #N/A #N/A #N/A 12,071 #N/A	#N/A #N/A #N/A #N/A - #N/A 14,084	#N/A #N/A #N/A #N/A - #N/A 25,052 #N/A	#N/A #N/A #N/A #N/A 40.098 #N/A	#N/A #N/A #N/A #N/A 38.550 #N/A	#N/A #N/A #N/A #N/A 425.881 #N/A	#N/A #N/A #N/A #N/A 40,429 #N/A	#N/A #N/A #N/A #N/A #N/A #N/A	#N/A #N/A #N/A #N/A 68.849 #N/A	#N/A #N/A #N/A #N/A 25,493 #N/A	#N/A #N/A #N/A #N/A 97,246 #N/A
REMAINDER (Should be zero unless there are distributions below)  Owner Distributions/Incentive Management Fee Other Distributions/Uses Final Balance (should be zero)  REPLACEMENT RESERVE - RUNNING BALANCE Replacement Reserve Deposits City Share Replacement Reserve Deposits City Share Replacement Reserve Deposits (Small Sites Only) Repayment Of City Loan from Cash Out (Small Sites Only) Replacement Reserve Deposits (Non-Operating Account) Replacement Reserve Deposits (Non-Operating Account) Replacement Reserve Interest  RR Running Balance OPERATING RESERVE - RUNNING BALANCE Operating Reserve Deposits Operating Reserve Deposits Operating Reserve Withdrawals Operating Reserve Interest  OR Running Balance OPERATING RESERVE INTEREST OF RUNNING BALANCE OPERATING RESERVE INTEREST OF RUNNING BALANCE		RR Balance/Unit	#N/A - #N/A 609,782 - - - 8.600 601,182 \$9,393	#N/A #N/A 601,182 #N/A 10,504 #N/A	#N/A #N/A #N/A #N/A #N/A #N/A  **N/A  **N/A	#N/A #N/A #N/A #N/A #N/A 26,170 #N/A	#N/A #N/A #N/A #N/A 12,071 #N/A	#N/A #N/A #N/A #N/A - #N/A - 14,084 #N/A	#N/A #N/A #N/A #N/A  #N/A  25,052 #N/A	#N/A #N/A #N/A #N/A 40,098 #N/A	#N/A #N/A #N/A #N/A 38,550 #N/A	#N/A #N/A #N/A #N/A #N/A 425,881 #N/A	#N/A #N/A #N/A #N/A #N/A 40,429 #N/A	#N/A #N/A #N/A #N/A #N/A 14,950 #N/A	#N/A #N/A #N/A #N/A 68,849 #N/A	#N/A #N/A #N/A #N/A 25,493 #N/A	#N/A #N/A #N/A #N/A - #N/A 97,246 #N/A
REMAINDER (Should be zero unless there are distributions below)  Owner Distributions/Incentive Management Fee Other Distributions/Uses Final Balance (should be zero)  REPLACEMENT RESERVE - RUNNING BALANCE  Replacement Reserve Deposits City Share Replacement Reserve Deposit (Small Sites Only) Replacement Reserve Deposits (Mon-Operating Account) Replacement Reserve Deposits (Non-Operating Account) Replacement Reserve Deposits (Non-Operating Account) Replacement Reserve Withdrawals (ideally tied to CNA) Replacement Reserve Interest  RR Running Balance  OPERATING RESERVE - RUNNING BALANCE  Operating Reserve Starting Balance  Operating Reserve Withdrawals  Operating Reserve Interest  OR Running Balance  OTHER REQUIRED RESERVE 1 - RUNNING BALANCE  OTHER REQUIRED RESERVE 1 - RUNNING BALANCE		RR Balance/Unit	#N/A - #N/A 609,782 - - - 8.600 601,182 \$9,393	#N/A #N/A 601,182 #N/A 10,504 #N/A	#N/A #N/A #N/A #N/A #N/A #N/A  **N/A  **N/A	#N/A #N/A #N/A #N/A #N/A 26,170 #N/A	#N/A #N/A #N/A #N/A 12,071 #N/A	#N/A #N/A #N/A #N/A - #N/A - 14,084 #N/A	#N/A #N/A #N/A #N/A  #N/A  25,052 #N/A	#N/A #N/A #N/A #N/A 40,098 #N/A	#N/A #N/A #N/A #N/A 38,550 #N/A	#N/A #N/A #N/A #N/A #N/A 425,881 #N/A	#N/A #N/A #N/A #N/A #N/A 40,429 #N/A	#N/A #N/A #N/A #N/A #N/A 14,950 #N/A	#N/A #N/A #N/A #N/A 68,849 #N/A	#N/A #N/A #N/A #N/A 25,493 #N/A	#N/A #N/A #N/A #N/A - #N/A 97,246 #N/A
REMAINDER (Should be zero unless there are distributions below)  Owner Distributions/Incentive Management Fee Other Distributions/Uses Final Balance (should be zero)  REPLACEMENT RESERVE - RUNNING BALANCE Replacement Reserve Starting Balance Replacement Reserve Deposits City Share Replacement Reserve Deposit (Small Sites Only) Repayment Of City Loan from Cash Out (Small Sites Only) Replacement Reserve Deposits (Non-Operating Account) Replacement Reserve Deposits (Non-Operating Account) Replacement Reserve Interest  RR Running Balance  OPERATING RESERVE - RUNNING BALANCE Operating Reserve Starting Balance Operating Reserve Starting Balance  OPERATING RESERVE - RUNNING BALANCE Operating Reserve Unterest  OR Running Balance  OTHER REQUIRED RESERVE 1 - RUNNING BALANCE Other Reserve 1 Starting Balance OTHER RESERVE 1 - RUNNING BALANCE		RR Balance/Unit	#N/A - #N/A 609,782 - - - 8.600 601,182 \$9,393	#N/A #N/A 601,182 #N/A 10,504 #N/A	#N/A #N/A #N/A #N/A #N/A #N/A  **N/A  **N/A	#N/A #N/A #N/A #N/A #N/A 26,170 #N/A	#N/A #N/A #N/A #N/A 12,071 #N/A	#N/A #N/A #N/A #N/A - #N/A - 14,084 #N/A	#N/A #N/A #N/A #N/A  #N/A  25,052 #N/A	#N/A #N/A #N/A #N/A 40,098 #N/A	#N/A #N/A #N/A #N/A  #N/A 38,550 #N/A	#N/A #N/A #N/A #N/A #N/A 425,881 #N/A	#N/A #N/A #N/A #N/A #N/A 40,429 #N/A	#N/A #N/A #N/A #N/A #N/A 14,950 #N/A	#N/A #N/A #N/A #N/A 68,849 #N/A	#N/A #N/A #N/A #N/A 25,493 #N/A	#N/A #N/A #N/A #N/A - #N/A 97,246 #N/A
REMAINDER (Should be zero unless there are distributions below)  Owner Distributions/Incentive Management Fee Other Distributions/Uses Final Balance (should be zero)  REPLACEMENT RESERVE - RUNNING BALANCE Replacement Reserve Deposits City Share Replacement Reserve Deposits City Share Replacement Reserve Deposit (Small Sites Only) Replacement Reserve Deposits (Non-Operating Account) Replacement Reserve Deposits (Non-Operating Account) Replacement Reserve Uniteriors (Monagement) Replacement Reserve Withdrawals (Ideally tied to CNA) Replacement Reserve Withdrawals (Ideally tied to CNA) Replacement Reserve Uniteriors  OPERATING RESERVE - RUNNING BALANCE Operating Reserve Starting Balance Operating Reserve Withdrawals Operating Reserve Interest  OR Running Balance OTHER REQUIRED RESERVE 1 - RUNNING BALANCE Other Reserve 1 Starting Balance Other Reserve 1 Starting Balance Other Reserve 1 Starting Balance		RR Balance/Unit	#N/A #N/A 609,782 - - - - - - - - - - - - - - - - - - -	#N/A #N/A 601,182 #N/A 10,504 #N/A	#NIA #NIA #NIA #NIA #NIA #NIA #NIA  #NIA  #NIA  #NIA	#N/A #N/A #N/A #N/A #N/A #N/A	#N/A #N/A #N/A #N/A #N/A	#N/A #N/A #N/A #N/A #N/A #N/A	#N/A #N/A #N/A #N/A #N/A #N/A	#N/A #N/A #N/A #N/A #N/A	#N/A #N/A #N/A #N/A #N/A #N/A	#N/A #N/A #N/A #N/A 425,881 #N/A	#N/A #N/A #N/A #N/A #N/A	#N/A #N/A #N/A #N/A #N/A	#N/A #N/A #N/A #N/A #N/A 68,849 #N/A	#N/A #N/A #N/A #N/A #N/A	#N/A #N/A #N/A
REMAINDER (Should be zero unless there are distributions below)  Owner Distributions/Incentive Management Fee Other Distributions/Uses Final Balance (should be zero)  REPLACEMENT RESERVE - RUNNING BALANCE Replacement Reserve Starting Balance Replacement Reserve Deposits (City Share Replacement Reserve Deposit (Small Sites Only) Repayment Of City Loan from Cash Out (Small Sites Only) Replacement Reserve Deposits (Non-Operating Account) Replacement Reserve Interest  RR Running Balance  OPERATING RESERVE - RUNNING BALANCE Operating Reserve Deposits Operating Reserve Deposits Operating Reserve Withdrawals Other Reserve 1 Starting Balance	OR Balance &	RR Balance/Unit	#N/A #N/A 609,782 - - - - - - - - - - - - - - - - - - -	#N/A #N/A 601,182 #N/A 10,504 #N/A	#NIA #NIA #NIA #NIA #NIA #NIA #NIA  #NIA  #NIA  #NIA	#N/A #N/A #N/A #N/A #N/A #N/A	#N/A #N/A #N/A #N/A #N/A	#N/A #N/A #N/A #N/A #N/A #N/A	#N/A #N/A #N/A #N/A #N/A #N/A	#N/A #N/A #N/A #N/A #N/A	#N/A #N/A #N/A #N/A #N/A #N/A	#N/A #N/A #N/A #N/A 425,881 #N/A	#N/A #N/A #N/A #N/A #N/A	#N/A #N/A #N/A #N/A #N/A	#N/A #N/A #N/A #N/A #N/A 68,849 #N/A	#N/A #N/A #N/A #N/A #N/A	#N/A #N/A #N/A
REMAINDER (Should be zero unless there are distributions below)  Owner Distributions/Incentive Management Fee Other Distributions/Uses Final Balance (should be zero)  REPLACEMENT RESERVE - RUNNING BALANCE Replacement Reserve Deposits City Share Replacement Reserve Deposits City Share Replacement Reserve Deposit (Small Sites Only) Replacement Reserve Deposits (Non-Operating Account) Replacement Reserve Deposits (Non-Operating Account) Replacement Reserve Uniteriors (Monagement) Replacement Reserve Withdrawals (Ideally tied to CNA) Replacement Reserve Withdrawals (Ideally tied to CNA) Replacement Reserve Uniteriors  OPERATING RESERVE - RUNNING BALANCE Operating Reserve Starting Balance Operating Reserve Withdrawals Operating Reserve Interest  OR Running Balance OTHER REQUIRED RESERVE 1 - RUNNING BALANCE Other Reserve 1 Starting Balance Other Reserve 1 Starting Balance Other Reserve 1 Starting Balance	OR Balance &	RR Balance/Unit	#N/A #N/A 609,782 - - - - - - - - - - - - - - - - - - -	#N/A #N/A 601,182 #N/A 10,504 #N/A	#NIA #NIA #NIA #NIA #NIA #NIA #NIA  #NIA  #NIA  #NIA	#N/A #N/A #N/A #N/A #N/A #N/A	#N/A #N/A #N/A #N/A #N/A	#N/A #N/A #N/A #N/A #N/A #N/A	#N/A #N/A #N/A #N/A #N/A #N/A	#N/A #N/A #N/A #N/A #N/A	#N/A #N/A #N/A #N/A #N/A #N/A	#N/A #N/A #N/A #N/A 425,881 #N/A	#N/A #N/A #N/A #N/A #N/A	#N/A #N/A #N/A #N/A #N/A	#N/A #N/A #N/A #N/A #N/A 68,849 #N/A	#N/A #N/A #N/A #N/A #N/A	#N/A #N/A #N/A #N/A 97,246 #N/A
REMAINDER (Should be zero unless there are distributions below)  Owner Distributions/Incentive Management Fee Other Distributions/Uses Final Balance (should be zero)  REPLACEMENT RESERVE - RUNNING BALANCE Replacement Reserve Deposits Replacement Reserve Deposits City Share Replacement Reserve Deposits (Small Sites Only) Repayment Of City Loan from Cash Out (Small Sites Only) Replacement Reserve Deposits (Mon-Operating Account) Replacement Reserve Deposits (Mon-Operating Account) Replacement Reserve Interest  RR Running Balance  OPERATING RESERVE - RUNNING BALANCE Operating Reserve Starting Balance Operating Reserve Starting Balance  OPERATING RESERVE - RUNNING BALANCE Operating Reserve Withdrawals Operating Reserve Interest  OR Running Balance  OTHER REQUIRED RESERVE 1 - RUNNING BALANCE Other Reserve 1 Starting Balance Other Reserve 1 Starting Balance Other Reserve 1 Starting Balance Other Reserve 1 Deposits Other Reserve 1 Deposits Other Reserve 1 Interest  Other Reserve 1 Interest Other Reserve 1 Interest Other Reserve 1 Interest Other Reserve 1 Interest	OR Balance &	RR Balance/Unit	#N/A #N/A 609,782 - - - - - - - - - - - - - - - - - - -	#N/A #N/A 601,182 #N/A 10,504 #N/A	#NIA #NIA #NIA #NIA #NIA #NIA #NIA  #NIA  #NIA  #NIA	#N/A #N/A #N/A #N/A #N/A #N/A	#N/A #N/A #N/A #N/A #N/A	#N/A #N/A #N/A #N/A #N/A #N/A	#N/A #N/A #N/A #N/A #N/A #N/A	#N/A #N/A #N/A #N/A #N/A	#N/A #N/A #N/A #N/A #N/A #N/A	#N/A #N/A #N/A #N/A 425,881 #N/A	#N/A #N/A #N/A #N/A #N/A	#N/A #N/A #N/A #N/A #N/A	#N/A #N/A #N/A #N/A #N/A 68,849 #N/A	#N/A #N/A #N/A #N/A #N/A	#N/A #N/A #N/A #N/A 97,246 #N/A
REMAINDER (Should be zero unless there are distributions below)  Owner Distributions/Incentive Management Fee Other Distributions/Uses Final Balance (should be zero)  REPLACEMENT RESERVE - RUNNING BALANCE Replacement Reserve Starting Balance Replacement Reserve Deposits City Share Replacement Reserve Deposits (Small Sites Only) Repayment of City Loan from Cash Out (Small Sites Only) Replacement Reserve Deposits (Non-Operating Account) Replacement Reserve Deposits (Non-Operating Account) Replacement Reserve Uniterast  RR Running Balance  OPERATING RESERVE - RUNNING BALANCE Operating Reserve Starting Balance Operating Reserve Starting Balance  OPERATING RESERVE - RUNNING BALANCE Operating Reserve Interest  OR Running Balance  OTHER REQUIRED RESERVE 1 - RUNNING BALANCE Other Reserve 1 Starting Balance OTHER RESERVE 1 Interest Other Reserve 1 Deposits Other Reserve 1 Deposits Other Reserve 1 Interest Other Reserve 2 Leunning Balance OTHER RESERVE 2 - RUNNING BALANCE OTHER RESERVE 2 - RUNNING BALANCE OTHER RESERVE 2 - RUNNING BALANCE	OR Balance &	RR Balance/Unit	#N/A #N/A 609,782 - - - - - - - - - - - - - - - - - - -	#N/A #N/A 601,182 #N/A 10,504 #N/A	#NIA #NIA #NIA #NIA #NIA #NIA #NIA  #NIA  #NIA  #NIA	#N/A #N/A #N/A #N/A #N/A #N/A	#N/A #N/A #N/A #N/A #N/A	#N/A #N/A #N/A #N/A #N/A #N/A	#N/A #N/A #N/A #N/A #N/A #N/A	#N/A #N/A #N/A #N/A #N/A	#N/A #N/A #N/A #N/A #N/A #N/A	#N/A #N/A #N/A #N/A 425,881 #N/A	#N/A #N/A #N/A #N/A #N/A	#N/A #N/A #N/A #N/A #N/A	#N/A #N/A #N/A #N/A #N/A 68,849 #N/A	#N/A #N/A #N/A #N/A #N/A	#N/A #N/A #N/A #N/A 97,246 #N/A
REMAINDER (Should be zero unless there are distributions below)  Owner Distributions/Incentive Management Fee Other Distributions/Uses Final Balance (should be zero)  REPLACEMENT RESERVE - RUNNING BALANCE Replacement Reserve Starting Balance Replacement Reserve Deposits City Share Replacement Reserve Deposits (Small Sites Only) Repayment of City Loan from Cash Out (Small Sites Only) Replacement Reserve Deposits (Non-Operating Account) Replacement Reserve Deposits (Non-Operating Account) Replacement Reserve Uniterast  RR Running Balance  OPERATING RESERVE - RUNNING BALANCE Operating Reserve Starting Balance Operating Reserve Starting Balance  OPERATING RESERVE - RUNNING BALANCE Operating Reserve Interest  OR Running Balance  OTHER REQUIRED RESERVE 1 - RUNNING BALANCE Other Reserve 1 Starting Balance OTHER RESERVE 1 Interest Other Reserve 1 Deposits Other Reserve 1 Deposits Other Reserve 1 Interest Other Reserve 2 Leunning Balance OTHER RESERVE 2 - RUNNING BALANCE OTHER RESERVE 2 - RUNNING BALANCE OTHER RESERVE 2 - RUNNING BALANCE	OR Balance &	RR Balance/Unit	#N/A #N/A 609,782 - - - - - - - - - - - - - - - - - - -	#N/A #N/A 601,182 #N/A 10,504 #N/A	#NIA #NIA #NIA #NIA #NIA #NIA #NIA  #NIA  #NIA  #NIA	#N/A #N/A #N/A #N/A #N/A #N/A	#N/A #N/A #N/A #N/A #N/A	#N/A #N/A #N/A #N/A #N/A #N/A	#N/A #N/A #N/A #N/A #N/A #N/A	#N/A #N/A #N/A #N/A #N/A #N/A	#N/A #N/A #N/A #N/A #N/A #N/A	#N/A #N/A #N/A #N/A 425,881 #N/A	#N/A #N/A #N/A #N/A #N/A	#N/A #N/A #N/A #N/A #N/A	#N/A #N/A #N/A #N/A #N/A 68,849 #N/A	#N/A #N/A #N/A #N/A #N/A	#N/A #N/A #N/A #N/A - #N/A 97,246 #N/A
REMAINDER (Should be zero unless there are distributions below)  Owner Distributions/Incentive Management Fee Other Distributions/Uses Final Balance (should be zero)  REPLACEMENT RESERVE - RUNNING BALANCE Replacement Reserve Deposits Replacement Reserve Peposits City Share Replacement Reserve Deposits (Small Sites Only) Repayment Of City Loan from Cash Out (Small Sites Only) Replacement Reserve Deposits (Non-Operating Account) Replacement Reserve Uniterest  RR Running Balance  OPERATING RESERVE - RUNNING BALANCE Operating Reserve Starting Balance Operating Reserve Deposits Operating Reserve Withdrawals Operating Reserve Withdrawals Operating Reserve Very Company  OTHER REQUIRED RESERVE 1 - RUNNING BALANCE Other Reserve 1 Starting Balance OTHER RESERVE 1 - RUNNING BALANCE Other Reserve 1 Starting Balance OTHER RESERVE 1 - RUNNING BALANCE OTHER RESERVE 2 - RUNNING BALANCE	OR Balance &	RR Balance/Unit	#N/A #N/A 609,782 - - - - - - - - - - - - - - - - - - -	#N/A #N/A 601,182 #N/A 10,504 #N/A	#NIA #NIA #NIA #NIA #NIA #NIA #NIA  #NIA  #NIA  #NIA	#N/A #N/A #N/A #N/A #N/A #N/A	#N/A #N/A #N/A #N/A #N/A	#N/A #N/A #N/A #N/A #N/A #N/A	#N/A #N/A #N/A #N/A #N/A #N/A	#N/A #N/A #N/A #N/A #N/A #N/A	#N/A #N/A #N/A #N/A #N/A #N/A	#N/A #N/A #N/A #N/A 425,881 #N/A	#N/A #N/A #N/A #N/A #N/A	#N/A #N/A #N/A #N/A #N/A	#N/A #N/A #N/A #N/A #N/A 68,849 #N/A	#N/A #N/A #N/A #N/A #N/A	#N/A #N/A #N/A #N/A - #N/A 97,246 #N/A
REMAINDER (Should be zero unless there are distributions below)  Owner Distributions/Incentive Management Fee Other Distributions/Uses Final Balance (should be zero)  REPLACEMENT RESERVE - RUNNING BALANCE Replacement Reserve Peoposits City Share Replacement Reserve Deposit (Small Sites Only) Repayment Of City Loan from Cash Out (Small Sites Only) Repayment Of City Loan from Cash Out (Small Sites Only) Replacement Reserve Deposits (Non-Operating Account) Replacement Reserve Deposits (Mon-Operating Account) Replacement Reserve Withdrawals (ideally tied to CNA) Replacement Reserve Withdrawals (ideally tied to CNA) Replacement Reserve Withdrawals Operating Reserve Starting Balance OPERATING RESERVE - RUNNING BALANCE Operating Reserve Interest  OR Running Balance OTHER REQUIRED RESERVE 1 - RUNNING BALANCE Other Reserve 1 Starting Balance Other Reserve 1 Starting Balance Other Reserve 1 Withdrawals Other Reserve 2 Starting Balance OTHER RESERVE 2 - RUNNING BALANCE Other Reserve 2 Interest Other Reserve 2 Starting Balance OTHER RESERVE 2 - RUNNING BALANCE Other Reserve 2 Starting Balance	OR Balance a	RR Balance/Unit	#N/A #N/A 609,782 - - - - - - - - - - - - - - - - - - -	#N/A #N/A 601,182 #N/A 10,504 #N/A	#NIA #NIA #NIA #NIA #NIA #NIA #NIA  #NIA  #NIA  #NIA	#N/A #N/A #N/A #N/A #N/A #N/A	#N/A #N/A #N/A #N/A #N/A	#N/A #N/A #N/A #N/A #N/A #N/A	#N/A #N/A #N/A #N/A #N/A #N/A	#N/A #N/A #N/A #N/A #N/A #N/A #N/A	#N/A #N/A #N/A #N/A #N/A #N/A	#N/A #N/A #N/A #N/A 425,881 #N/A	#N/A #N/A #N/A #N/A #N/A	#N/A #N/A #N/A #N/A #N/A	#N/A #N/A #N/A #N/A #N/A 68,849 #N/A	#N/A #N/A #N/A #N/A #N/A	#N/A #N/A #N/A #N/A - #N/A 97,246 #N/A
REMAINDER (Should be zero unless there are distributions below)  Owner Distributions/Incentive Management Fee Other Distributions/Uses Final Balance (should be zero)  REPLACEMENT RESERVE - RUNNING BALANCE Replacement Reserve Deposits Replacement Reserve Peposits City Share Replacement Reserve Deposits (Small Sites Only) Repayment Of City Loan from Cash Out (Small Sites Only) Replacement Reserve Deposits (Non-Operating Account) Replacement Reserve Uniterest  RR Running Balance  OPERATING RESERVE - RUNNING BALANCE Operating Reserve Starting Balance Operating Reserve Deposits Operating Reserve Withdrawals Operating Reserve Withdrawals Operating Reserve Very Company  OTHER REQUIRED RESERVE 1 - RUNNING BALANCE Other Reserve 1 Starting Balance OTHER RESERVE 1 - RUNNING BALANCE Other Reserve 1 Starting Balance OTHER RESERVE 1 - RUNNING BALANCE OTHER RESERVE 2 - RUNNING BALANCE	OR Balance a	RR Balance/Unit	#N/A #N/A 609,782 - - - - - - - - - - - - - - - - - - -	#N/A #N/A 601,182 #N/A 10,504 #N/A	#NIA #NIA #NIA #NIA #NIA #NIA #NIA  #NIA  #NIA  #NIA	#N/A #N/A #N/A #N/A #N/A #N/A	#N/A #N/A #N/A #N/A #N/A	#N/A #N/A #N/A #N/A #N/A #N/A	#N/A #N/A #N/A #N/A #N/A #N/A	#N/A #N/A #N/A #N/A #N/A #N/A #N/A	#N/A #N/A #N/A #N/A #N/A #N/A	#N/A #N/A #N/A #N/A 425,881 #N/A	#N/A #N/A #N/A #N/A #N/A	#N/A #N/A #N/A #N/A #N/A	#N/A #N/A #N/A #N/A #N/A 68,849 #N/A	#N/A #N/A #N/A #N/A #N/A	#N/A #N/A #N/A #N/A - #N/A 97,246 #N/A

#### 629 Post

Total # Units:	64						
Small Sites Project			Year 16	Year 17	Year 18	Year 19	Year 20
			2040	2041	2042	2043	2044
INCOME	% annual increase	Comments (related to annual inc assumptions)	Total	Total	Total	Total	Total
Residential - Tenant Rents	2.5%	(related to aimidal inc assumptions)	107,197	109,877	112,624	115,440	118,326
Residential - Tenant Assistance Payments (Non-LOSP)	2.5%	from 'Commercial Op. Budget' Worksheet;	-	-	-	-	-
Commercial Space	2.5%	Commercial to Residential allocation: 100%	52,139	53,442	54,778	56,148	57,551
Residential Parking Miscellaneous Rent Income	2.5%		-	-	-	-	-
Supportive Services Income	2.5%		-	-	-	-	-
Interest Income - Project Operations  Laundry and Vending	2.5%		-	-	-	-	-
Tenant Charges	2.5%				-	-	-
Miscellaneous Residential Income	2.5%	from 'Commercial Op. Budget' Worksheet;	-	-	-	-	-
Other Commercial Income	2.5%	Commercial to Residential allocation: 100%  Link from Reserve Section below, as	-	-	-	-	-
Withdrawal from Capitalized Reserve (deposit to operating account)	n/a	applicable					
Vacancy Loss - Residential - Tenant Rents	n/a	Enter formulas manually per relevant MOH	159,336 (10,720)	163,319 (10,988)	167,402 (11,262)	171,587 (11,544)	175,877 (11,833)
Vacancy Loss - Residential - Tenant Assistance Payments	n/a	policy; annual incrementing usually not	-		-	-	-
Vacancy Loss - Commercial  EFFECTIVE GROSS INCOME	n/a	appropriate	(13,035) 135,582	(13,361) 138,971	(13,695) 142,445	(14,037) 146,007	(14,388) 149,657
OPERATING EXPENSES			,	,		,	,
Management		1st Year to be set according to HUD					
Management Fee	3.5%	schedule.	-		-	-	-
Asset Management Fee Sub-total Management Expenses	3.5%	per MOHCD policy		-			-
Salaries/Benefits			-				
Office Salaries Manager's Salary	3.5% 3.5%		- 35,182	- 36,414	37,688	39,007	40,373
Health Insurance and Other Benefits	3.5%		19,300	19,976	20,675	21,398	22,147
Other Salaries/Benefits	3.5%		-			-	-
Administrative Rent-Free Unit Sub-total Salaries/Benefits	3.5%		54,482	56,389	58,363	60,406	62,520
Administration							
Advertising and Marketing Office Expenses	3.5%		-	-	-	-	-
Office Rent	3.5%			-	-	-	-
Legal Expense - Property	3.5%		5,026	5,202	5,384	5,572	5,768
Audit Expense Bookkeeping/Accounting Services	3.5% 3.5%		5,026	5,202	5,384	5,572	5,768
Bad Debts	3.5%				-	-	-
Miscellaneous  Sub-total Administration Expenses	3.5%		10,052	10,404	10,768	11,145	11,535
Utilities							
Electricity Water	3.5%		37,695 25,130	39,015 26,010	40,380 26,920	41,794 27,862	43,256 28,838
Gas	3.5%		12,565	13,005	13,460	13,931	14,419
Sewer Sub-total Utilities	3.5%		25,130	26,010	26,920	27,862	28,838
Taxes and Licenses			100,521	104,039	107,681	111,449	115,350
Real Estate Taxes	3.5%		134,430	139,135	144,005	149,045	154,262
Payroll Taxes Miscellaneous Taxes, Licenses and Permits	3.5%		-	-	-		-
Sub-total Taxes and Licenses			134,430	139,135	144,005	149,045	154,262
Insurance Property and Liability Insurance	3.5%		96,500	99,878	103,373	106,991	110,736
Fidelity Bond Insurance	3.5%		-		-	-	-
Worker's Compensation Director's & Officers' Liability Insurance	3.5% 3.5%		-	-	-		-
Sub-total Insurance			96,500	99,878	103,373	106,991	110,736
Maintenance & Repair Payroll	3.5%		-	-	-	-	
Supplies	3.5%		-	-	-	-	-
Contracts Garbage and Trash Removal	3.5% 3.5%		-	-	-	-	-
Security Payroll/Contract	3.5%				-	-	
HVAC Repairs and Maintenance	3.5% 3.5%		-	-	-	-	-
Vehicle and Maintenance Equipment Operation and Repairs Miscellaneous Operating and Maintenance Expenses	3.5%		-		-	-	
Sub-total Maintenance & Repair Expenses			- '	-	-	- '	-
Supportive Services	3.5%	from 'Commercial Op. Budget' Worksheet;	-	-	-	-	-
Commercial Expenses		Commercial to Residential allocation: 100%	-	-		-	-
TOTAL OPERATING EXPENSES PUPA (w/o Reserves/GL Base Rent/Bond Fees)			395,985	409,845	424,190	439,036	454,402
Reserves/Ground Lease Base Rent/Bond Fees	1						
Ground Lease Base Rent Bond Monitoring Fee	1		-	-	-	-	-
Replacement Reserve Deposit	1		-	-	-	-	-
Operating Reserve Deposit	4		-	-	-	-	-
Other Required Reserve 1 Deposit Other Required Reserve 2 Deposit	1		-	-	-		
Required Reserve Deposit/s, Commercial	1	from Commercial Up. Budget Worksneet; Commercial to Residential allocation: 100%					
Sub-total Reserves/Ground Lease Base Rent/Bond Fees	1			-	-	-	
TOTAL OPERATING EXPENSES (w/ Reserves/GL Base Rent/ Bond PUPA (w/ Reserves/GL Base Rent/Bond Fees)	Fees)		395,985	409,845	424,190	439,036	454,402
NET OPERATING INCOME (INCOME minus OP EXPENSES)			(260,404)	(270,874)	(281,744)	(293,030)	(304,746)
DEBT SERVICE/MUST PAY PAYMENTS ("hard debt"/amortized load Hard Debt - First Lender	ns)	Enter comments re: annual increase, etc.	#N/A	#N/A	#N/A	#N/A	#N/A

#### MOHCD Proforma - 20 Year Cash Flow

Small Sites Project			Year 16	Year 17	Year 18	Year 19	Year 20
			2040	2041	2042	2043	2044
	% annual	Comments					
NCOME	increase	(related to annual inc assumptions)	Total	Total	Total	Total	Total
Hard Debt - Second Lender (HCD Program 0.42% pymt, or other 2nd L	ender)	Enter comments re: annual increase, etc.	#N/A	#N/A	#N/A	#N/A	#N/A
Hard Debt - Third Lender (Other HCD Program, or other 3rd Lender) Hard Debt - Fourth Lender		Enter comments re: annual increase, etc.  Enter comments re: annual increase, etc.	-	-	-	-	-
		from 'Commercial Op. Budget' Worksheet;	-	-	-	-	-
Commercial Hard Debt Service TOTAL HARD DEBT SERVICE		Commercial to Residential allocation: 100%	#N/A	#N/A	#N/A	#N/A	#N/A
CASH FLOW (NOI minus DEBT SERVICE)	•		#N/A	#N/A #N/A	#N/A #N/A	#N/A	#N/A #N/A
		DSCR:	#N/A #N/A	#N/A #N/A	#N/A #N/A	#N/A #N/A	#N/A #N
USES OF CASH FLOW BELOW (This row also shows DSCR.) USES THAT PRECEDE MOHCD DEBT SERVICE IN WATERFALL		DSCR:	#N/A	#N/A	#N/A	#N/A	#N.
'Below-the-line" Asset Mgt fee (uncommon in new projects, see policy)	3.5%	per MOHCD policy					
Partnership Management Fee (see policy for limits)	3.5%	per MOHCD policy					
Investor Service Fee (aka "LP Asset Mgt Fee") (see policy for limits)  Other Payments		per MOHCD policy no annual increase					
Non-amortizing Loan Pmnt - Lender 1		Enter comments re: annual increase, etc.					
Non-amortizing Loan Pmnt - Lender 2		Enter comments re: annual increase, etc.					
Deferred Developer Fee (Enter amt <= Max Fee from row 131)							
TOTAL PAYMENTS PRECEDING MOHCI	)						
RESIDUAL RECEIPTS (CASH FLOW minus PAYMENTS PRECEDIN	IG MOHCD)		#N/A	#N/A	#N/A	#N/A	#N/A
Does Project have a MOHCD Residual Receipt Obligation?	No.		]				
Will Project Defer Developer Fee?	No						
Residual Receipts split for all years Lender/Owner	0% / 100%						
			#N/A #N/A	#N/A #N/A	#N/A #N/A	#N/A #N/A	#N/A #N/A
	Dist. Soft	1	#IN/A	#IN/A	#IN/A	#IN/A	#IN/A
MOHCD RESIDUAL RECEIPTS DEBT SERVICE	Debt Loans	•					
	100.00%	Allocation per pro rata share of all soft debt loans, and MOHCD residual receipts policy	#N/A	#N/A	#N/A	#N/A	#N/A
MOHCD Residual Receipts Amount Due Proposed MOHCD Residual Receipts Amount to Loan Repayment		loans, and MOHCD residual receipts policy	#N/A #N/A	#N/A #N/A	#N/A #N/A	#N/A #N/A	#N/A
Proposed MOHCD Residual Receipts Amount to Residual Ground	1	Proposed Total MOHCD Amt Due less Loan	#IN/A	#INDA	#IN/A	mw/s	mi wirs
Lease		Repayment	-	-	-	-	-
Proposed MOHCD Residual Receipts Amount to Replacement Reserve			""	//2.//2	*****	//5.//5	//51/5
	-		#N/A	#N/A	#N/A	#N/A	#N/A
NON-MOHCD RESIDUAL RECEIPTS DEBT SERVICE	1						
HCD Posidual Posainte Amount Duo	0.00%	No HCD Einancing	#KI/A	#NI/A	#NI/A	#NI/A	#KI/A
HCD Residual Receipts Amount Due ender 4 Residual Receipts Due	0.00%	No HCD Financing	#N/A #N/A	#N/A #N/A	#N/A #N/A	#N/A #N/A	#N/A #N/A
Lender 4 Residual Receipts Due Lender 5 Residual Receipts Due	0.00% 0.00%	No HCD Financing	#N/A #N/A	#N/A #N/A #N/A	#N/A #N/A #N/A	#N/A #N/A #N/A	#N/A #N/A #N/A
Lender 4 Residual Receipts Due	0.00% 0.00%	No HCD Financing	#N/A	#N/A	#N/A	#N/A	#N/A
Lender 4 Residual Receipts Due Lender 5 Residual Receipts Due Total Non-MOHCD Residual Receipts Debt Service	0.00% 0.00%	No HCD Financing	#N/A #N/A	#N/A #N/A	#N/A #N/A	#N/A #N/A	#N/A #N/A
Lender 4 Residual Receipts Due Lender 5 Residual Receipts Due Total Non-MOHCD Residual Receipts Debt Service  REMAINDER (Should be zero unless there are distributions below)	0.00% 0.00%	No HCD Financing	#N/A #N/A #N/A	#N/A #N/A #N/A #N/A	#N/A #N/A #N/A	#N/A #N/A #N/A	#N/A #N/A #N/A #N/A
Lender 4 Residual Receipts Due Lender 5 Residual Receipts Due Total Non-MOHCD Residual Receipts Debt Servic REMAINDER (Should be zero unless there are distributions below) Owner Distributions/Incentive Management Fee	0.00% 0.00%	No HCD Financing	#N/A #N/A #N/A	#N/A #N/A #N/A	#N/A #N/A #N/A	#N/A #N/A #N/A	#N/A #N/A #N/A
Lender 4 Residual Receipts Due Lender 5 Residual Receipts Due Total Non-MOHCD Residual Receipts Debt Service REMAINDER (Should be zero unless there are distributions below) Owner Distributions/Incentive Management Fee Other Distributions/Uses	0.00% 0.00%	No HCD Financing	#N/A #N/A #N/A	#N/A #N/A #N/A #N/A	#N/A #N/A #N/A	#N/A #N/A #N/A	#N/A #N/A #N/A #N/A
Lender 4 Residual Receipts Due Lender 5 Residual Receipts Due Total Non-MOHCD Residual Receipts Debt Service REMAINDER (Should be zero unless there are distributions below) Owner Distributions/Incentive Management Fee Dither Distributions/Uses Final Balance (should be zero)	0.00% 0.00%		#N/A #N/A #N/A #N/A	#N/A #N/A #N/A #N/A #N/A	#N/A #N/A #N/A #N/A	#N/A #N/A #N/A #N/A	#N/A #N/A #N/A #N/A
Lender 4 Residual Receipts Due Lender 5 Residual Receipts Due Total Non-MOHCD Residual Receipts Debt Service  REMAINDER (Should be zero unless there are distributions below) Owner Distributions/Incentive Management Fee Other Distributions/Uses Final Balance (should be zero)  REPLACEMENT RESERVE - RUNNING BALANCE	0.00% 0.00%	No HCD Financing  1.5x Original Capitalized RR = \$914,672	#N/A #N/A #N/A #N/A	#N/A #N/A #N/A #N/A #N/A #N/A	#N/A #N/A #N/A #N/A	#N/A #N/A #N/A #N/A #N/A	#N/A #N/A #N/A #N/A
Lender 4 Residual Receipts Due Lender 5 Residual Receipts Due Total Non-MOHCD Residual Receipts Debt Service  REMAINDER (Should be zero unless there are distributions below) Owner Distributions/Juses Final Balance (should be zero)  REPLACEMENT RESERVE - RUNNING BALANCE Replacement Reserve Starting Balance Replacement Reserve Deposits	0.00% 0.00%		#N/A #N/A #N/A #N/A #N/A #N/A	#N/A #N/A #N/A #N/A #N/A #N/A #N/A	#N/A #N/A #N/A #N/A #N/A #N/A	#N/A #N/A #N/A #N/A #N/A #N/A #N/A	#N/A #N/A #N/A #N/A #N/A #N/A
Lender 4 Residual Receipts Due Lender 5 Residual Receipts Due Total Non-MOHCD Residual Receipts Debt Service  REMAINDER (Should be zero unless there are distributions below) Owner Distributions/Incentive Management Fee Other Distributions/Uses Final Balance (should be zero) REPLACEMENT RESERVE - RUNNING BALANCE Replacement Reserve Starting Balance Replacement Reserve Deposits City Share Replacement Reserve Deposits City Share Replacement (Tesserve)	0.00% 0.00%		#N/A #N/A #N/A #N/A #N/A	#N/A #N/A #N/A #N/A #N/A #N/A	#N/A #N/A #N/A #N/A #N/A	#N/A #N/A #N/A #N/A #N/A	#N/A #N/A #N/A #N/A #N/A
Lender 4 Residual Receipts Due Lender 5 Residual Receipts Due Total Non-MOHCD Residual Receipts Debt Service  REMAINDER (Should be zero unless there are distributions below) Owner Distributions/luses Tinal Balance (should be zero)  REPLACEMENT RESERVE - RUNNING BALANCE Replacement Reserve Deposit Replacement Reserve Deposit City Share Replacement Reserve Deposit (Small Sites Only) Repayament of City Loan from Cash Out (Small Sites Only)	0.00% 0.00%		#N/A #N/A #N/A #N/A #N/A #N/A	#N/A #N/A #N/A #N/A #N/A #N/A #N/A	#N/A #N/A #N/A #N/A #N/A #N/A	#N/A #N/A #N/A #N/A #N/A #N/A #N/A	#N/A #N/A #N/A #N/A #N/A #N/A
Lender 4 Residual Receipts Due Lender 5 Residual Receipts Due Total Non-MOHCD Residual Receipts Debt Service  REMAINDER (Should be zero unless there are distributions below) Owner Distributions/Incentive Management Fee Other Distributions/Uses Final Balance (should be zero) REPLACEMENT RESERVE - RUNNING BALANCE Replacement Reserve Starting Balance Replacement Reserve Deposits City Share Replacement Reserve Deposits City Share Replacement (Tesserve)	0.00% 0.00%		#N/A #N/A #N/A #N/A #N/A #N/A	#N/A #N/A #N/A #N/A #N/A #N/A #N/A	#N/A #N/A #N/A #N/A #N/A #N/A	#N/A #N/A #N/A #N/A #N/A #N/A #N/A	#N/A #N/A #N/A #N/A #N/A #N/A
Lender 4 Residual Receipts Due Lender 5 Residual Receipts Due Total Non-MOHCD Residual Receipts Debt Service  REMAINDER (Should be zero unless there are distributions below) Owner Distributions/Incentive Management Fee Other Distributions/Uses Final Balance (should be zero)  REPLACEMENT RESERVE - RUNNING BALANCE Replacement Reserve Starting Balance Replacement Reserve Deposits City Share Replacement Reserve Deposits City Share Replacement Reserve Deposits Replacement Reserve Deposits (Small Sites Only) Repayment of City Loan from Cash Out (Small Sites Only) Replacement Reserve Upsics (Non-Operating Account) Replacement Reserve Withdrawals (ideally tied to CNA) Replacement Reserve Withdrawals (ideally tied to CNA) Replacement Reserve Uniterest	0.00%		#N/A #N/A #N/A #N/A #N/A #N/A #N/A #N/A	#N/A #N/A #N/A #N/A #N/A #N/A #N/A #N/A	#N/A #N/A #N/A #N/A #N/A #N/A #N/A	#N/A #N/A #N/A #N/A #N/A #N/A #N/A #N/A	#N/A #N/A #N/A #N/A #N/A #N/A #N/A
Lender 4 Residual Receipts Due Lender 5 Residual Receipts Due Total Non-MOHCD Residual Receipts Debt Service REMAINDER (Should be zero unless there are distributions below) Owner Distributions/Uses Tinal Balance (should be zero) REPLACEMENT RESERVE - RUNNING BALANCE Replacement Reserve Starting Balance Replacement Reserve Deposits Dity Share Replacement Reserve Deposits (Small Sites Only) Repparent of City Loan from Cash Out (Small Sites Only) Replacement Reserve Deposits (Non-Operating Account) Replacement Reserve Deposits (Non-Operating Account) Replacement Reserve Deposits (Non-Operating Account)	0.00%	1.5x Original Capitalized RR = \$914,672	#N/A #N/A #N/A #N/A #N/A #N/A #N/A #N/A	#N/A #N/A #N/A #N/A #N/A #N/A #N/A #N/A	#N/A #N/A #N/A #N/A #N/A #N/A #N/A #N/A	#N/A #N/A #N/A #N/A #N/A #N/A #N/A #N/A	#N/A #N/A #N/A #N/A #N/A
Lender 4 Residual Receipts Due Lender 5 Residual Receipts Due Total Non-MOHCD Residual Receipts Debt Service  REMAINDER (Should be zero unless there are distributions below) Owner Distributions/Incentive Management Fee Other Distributions/Uses Final Balance (should be zero)  REPLACEMENT RESERVE - RUNNING BALANCE Replacement Reserve Starting Balance Replacement Reserve Deposits City Share Replacement Reserve Deposit (Small Sites Only) Repayment of Cty Loan from Cash Out (Small Sites Only) Replacement Reserve Deposits (Non-Operating Account) Replacement Reserve Withdrawals (ideally tied to CNA) Replacement Reserve Interest  RR Running Balance	0.00%		#N/A #N/A #N/A #N/A #N/A #N/A #N/A #N/A	#N/A #N/A #N/A #N/A #N/A #N/A #N/A #N/A	#N/A #N/A #N/A #N/A #N/A #N/A #N/A	#N/A #N/A #N/A #N/A #N/A #N/A #N/A #N/A	#N/A #N/A #N/A #N/A #N/A #N/A #N/A
Lender 4 Residual Receipts Due Lender 5 Residual Receipts Due Total Non-MOHCD Residual Receipts Debt Service  REMAINDER (Should be zero unless there are distributions below) Owner Distributions/Juses Final Balance (should be zero)  REPLACEMENT RESERVE - RUNNING BALANCE Replacement Reserve Starting Balance Replacement Reserve Deposits City Share Replacement Reserve Deposit (Small Sites Only) Replacement Reserve Deposits (Mall Sites Only) Replacement Reserve Deposits (Mall Sites Only) Replacement Reserve Deposits (Mall Sites Only) Replacement Reserve Withdrawals (ideally tied to CNA) Replacement Reserve Mithdrawals (ideally tied to CNA) Replacement Reserve Interest  RR Running Balance  OPERATING RESERVE - RUNNING BALANCE  Operating Reserve Starting Balance	0.00%	1.5x Original Capitalized RR = \$914,672	#N/A #N/A #N/A #N/A #N/A #N/A #N/A #N/A	#N/A #N/A #N/A #N/A #N/A #N/A #N/A #N/A	#N/A #N/A #N/A #N/A #N/A #N/A #N/A	#N/A #N/A #N/A #N/A #N/A #N/A #N/A #N/A	#N/A #N/A #N/A #N/A #N/A #N/A #N/A
Lender 4 Residual Receipts Due Lender 5 Residual Receipts Due Total Non-MOHCD Residual Receipts Debt Service  REMAINDER (Should be zero unless there are distributions below) Dwner Distributions/Incentive Management Fee Distributions/Uses Final Balance (should be zero)  REPLACEMENT RESERVE - RUNNING BALANCE Replacement Reserve Deposits City Share Replacement Reserve Deposits City Share Replacement Reserve Deposits City Share Replacement Reserve Deposits Replacement Reserve Deposits (Small Sites Only) Replacement Reserve Deposits (Mall Sites Only) Replacement Reserve Unitariawals (idealiv tied to CNA) Replacement Reserve Verbrawals (Realiv tied to CNA) Replacement Reserve Verbrawals (relative tied to CNA) Replacement Reserve Virtharwals (idealiv tied to CNA) Replacement Reserve Virtharwals (dealiv tied to CNA) Replacement Reserve Virtharwals (dealiv tied to CNA) Replacement Reserve Straing Balance OPERATING RESERVE - RUNNING BALANCE OPERATING RESERVE Deposits	0.00%	1.5x Original Capitalized RR = \$914,672	#N/A #N/A #N/A #N/A #N/A #N/A #N/A #N/A	#N/A #N/A #N/A #N/A #N/A #N/A #N/A #N/A	#N/A #N/A #N/A #N/A #N/A #N/A #N/A	#N/A #N/A #N/A #N/A #N/A #N/A #N/A #N/A	#N/A #N/A #N/A #N/A #N/A #N/A #N/A
Lender 4 Residual Receipts Due Lender 5 Residual Receipts Due Total Non-MOHCD Residual Receipts Debt Service REMAINDER (Should be zero unless there are distributions below) Owner Distributions/Incentive Management Fee Other Distributions/Uses Final Balance (should be zero) REPLACEMENT RESERVE - RUNNING BALANCE Replacement Reserve Starting Balance Replacement Reserve Deposits City Share Replacement Reserve Deposit (Small Sites Only) Replacement Reserve Deposits (Non-Operating Account) Replacement Reserve Uniterial Replacement Reserve Deposits RR Running Balance OPERATING RESERVE - RUNNING BALANCE	0.00%	1.5x Original Capitalized RR = \$914,672	#N/A #N/A #N/A #N/A #N/A #N/A #N/A #N/A	#N/A #N/A #N/A #N/A #N/A #N/A #N/A #N/A	#N/A #N/A #N/A #N/A #N/A #N/A #N/A	#N/A #N/A #N/A #N/A #N/A #N/A #N/A #N/A	#N/A #N/A #N/A #N/A #N/A #N/A #N/A
Lender 4 Residual Receipts Due Lender 5 Residual Receipts Due Total Non-MOHCD Residual Receipts Debt Service  REMAINDER (Should be zero unless there are distributions below) Dwner Distributions/Incentive Management Fee Distributions/Uses Final Balance (should be zero)  REPLACEMENT RESERVE - RUNNING BALANCE Replacement Reserve Deposits City Share Replacement Reserve Deposits City Share Replacement Reserve Deposits City Share Replacement Reserve Deposits Replacement Reserve Deposits (Small Sites Only) Replacement Reserve Deposits (Mall Sites Only) Replacement Reserve Unitariawals (idealiv tied to CNA) Replacement Reserve Verbrawals (Realiv tied to CNA) Replacement Reserve Verbrawals (relative tied to CNA) Replacement Reserve Virtharwals (idealiv tied to CNA) Replacement Reserve Virtharwals (dealiv tied to CNA) Replacement Reserve Virtharwals (dealiv tied to CNA) Replacement Reserve Straing Balance OPERATING RESERVE - RUNNING BALANCE OPERATING RESERVE Deposits	0.00%	1.5x Original Capitalized RR = \$914,672	#N/A #N/A #N/A #N/A #N/A #N/A #N/A #N/A	#N/A #N/A #N/A #N/A #N/A #N/A #N/A #N/A	#N/A #N/A #N/A #N/A #N/A #N/A #N/A	#N/A #N/A #N/A #N/A #N/A #N/A #N/A #N/A	#N/A #N/A #N/A #N/A #N/A #N/A #N/A
Lender 4 Residual Receipts Due Lender 5 Residual Receipts Due Total Non-MOHCD Residual Receipts Debt Service  REMAINDER (Should be zero unless there are distributions below) Dynner Distributions/Incentive Management Fee Dither Distributions/Uses Final Balance (should be zero)  REPLACEMENT RESERVE - RUNNING BALANCE Replacement Reserve Deposits City Share Replacement Reserve Deposits Replacement Reserve Deposits (Non-Operating Account) Replacement Reserve Deposits (Non-Operating Account) Replacement Reserve Beposits (Non-Operating Account) Replacement Reserve Beposits (Non-Operating Account) Replacement Reserve Beposits (Non-Operating Reserve Starling Balance  OPERATING RESERVE - RUNNING BALANCE OPERATING RESERVE - RUNNING BALANCE OPERATING RESERVE Starling Balance OPERATING RESERVE Deposits Operating Reserve Deposits Operating Reserve Deposits Operating Reserve Deposits OPERATING RESERVE INTERVALLED  OR Running Balance  OPERATING RESERVE INTERVALLED  OR Running Balance  OPERATING RESERVE INTERVALLED  OR Running Balance	0.00%	1.5x Original Capitalized RR = \$914,672	#N/A #N/A #N/A #N/A #N/A #N/A #N/A #N/A	#N/A #N/A #N/A #N/A #N/A #N/A #N/A #N/A	#N/A #N/A #N/A #N/A #N/A #N/A #N/A	#N/A #N/A #N/A #N/A #N/A #N/A #N/A #N/A	#N/A #N/A #N/A #N/A #N/A #N/A #N/A #N/A
Lender 1 Residual Receipts Due Lender 5 Residual Receipts Due Total Non-MOHCD Residual Receipts Debt Service REMAINDER (Should be zero unless there are distributions below) Owner Distributions/loses Tinal Balance (should be zero) REPLACEMENT RESERVE - RUNNING BALANCE Replacement Reserve Starting Balance Replacement Reserve Deposits City Share Replacement Reserve Deposits (Small Sites Only) Replacement Reserve Deposits (Non-Operating Account) Replacement Reserve Deposits (Non-Operating Account) Replacement Reserve Interest RR Running Balance OPERATING RESERVE - RUNNING BALANCE	0.00%	1.5x Original Capitalized RR = \$914,672  RR Balance/Unit	#NIA #NIA #NIA #NIA #NIA #NIA #NIA 17,879 #NIA	#NIA #NIA #NIA #NIA #NIA #NIA #NIA #NIA #NIA	#NIA #NIA #NIA #NIA #NIA #NIA #NIA #NIA #NIA	#NIA #NIA #NIA #NIA #NIA #NIA #NIA #NIA	#N/A #N/A #N/A #N/A #N/A #N/A #N/A #N/A
Lender 4 Residual Receipts Due Lender 5 Residual Receipts Due Total Non-MOHCD Residual Receipts Debt Service  REMAINDER (Should be zero unless there are distributions below) Dynner Distributions/Incentive Management Fee Dither Distributions/Uses Final Balance (should be zero)  REPLACEMENT RESERVE - RUNNING BALANCE Replacement Reserve Deposits City Share Replacement Reserve Deposits Replacement Reserve Deposits Replacement Reserve Deposits Replacement Reserve Deposits Replacement Reserve Mithdrawals (ideally tied to CNA) Replacement Reserve Beposits (Non-Operating Account) Replacement Reserve Interest  RR Running Balance  OPERATING RESERVE - RUNNING BALANCE  OPERATING RESERVE Starting Balance  OPERATING RESERVE Deposits  OPERATING RESERVE DE	0.00%	1.5x Original Capitalized RR = \$914,672  RR Balance/Unit	#NUA #NUA #NUA #NUA #NUA #NUA #NUA #NUA	#NIA #NIA #NIA #NIA #NIA #NIA #NIA #NIA	#NIA #NIA #NIA #NIA #NIA #NIA #NIA #NIA #NIA	#NIA #NIA #NIA #NIA #NIA #NIA #NIA #NIA	#N/A #N/A #N/A #N/A #N/A #N/A #N/A #N/A
Lender 1 Residual Receipts Due Lender 5 Residual Receipts Due Total Non-MOHCD Residual Receipts Debt Service REMAINDER (Should be zero unless there are distributions below) Owner Distributions/loses Tinal Balance (should be zero) REPLACEMENT RESERVE - RUNNING BALANCE Replacement Reserve Starting Balance Replacement Reserve Deposits City Share Replacement Reserve Deposits (Small Sites Only) Replacement Reserve Deposits (Non-Operating Account) Replacement Reserve Deposits (Non-Operating Account) Replacement Reserve Interest RR Running Balance OPERATING RESERVE - RUNNING BALANCE	0.00%	1.5x Original Capitalized RR = \$914,672  RR Balance/Unit	#NIA #NIA #NIA #NIA #NIA #NIA #NIA #NIA	#NIA #NIA #NIA #NIA #NIA #NIA #NIA #NIA #NIA 	#NIA #NIA #NIA #NIA #NIA #NIA #NIA #NIA	#NIA #NIA #NIA #NIA #NIA #NIA #NIA #NIA	#N/A #N/A #N/A #N/A #N/A #N/A #N/A #N/A
Lender 4 Residual Receipts Due Lender 5 Residual Receipts Due Total Non-MOHCD Residual Receipts Debt Service REMAINDER (Should be zero unless there are distributions below) Owner Distributions/Incentive Management Fee Other Distributions/Uses Final Balance (should be zero) REPLACEMENT RESERVE - RUNNING BALANCE Replacement Reserve Starting Balance Replacement Reserve Deposits City Share Replacement Reserve Deposits (Small Sites Only) Replacement Reserve Deposits (Non-Operating Account) Replacement Reserve Deposits (Non-Operating Account) Replacement Reserve Interest  RR Running Balance OPERATING RESERVE - RUNNING BALANCE Operating Reserve Starting Balance Operating Reserve Starting Balance Operating Reserve Deposits Operating Reserve Interest  OR Running Balance OTHER REQUIRED RESERVE 1 - RUNNING BALANCE OTHER RESERVE 1 Starting Balance OTHER RESERVE 1 Deposits Other Reserve 1 Deposits Other Reserve 1 Uniterest Other Reserve 1 Uniterest	0.00% 0.00%	1.5x Original Capitalized RR = \$914,672  RR Balance/Unit	#NIA #NIA #NIA #NIA #NIA #NIA #NIA #NIA	#NIA #NIA #NIA #NIA #NIA #NIA #NIA #NIA #NIA 	#NIA #NIA #NIA #NIA #NIA #NIA #NIA #NIA	#NIA #NIA #NIA #NIA #NIA #NIA #NIA #NIA	#N/A #N/A #N/A #N/A #N/A #N/A #N/A #N/A
Lender 4 Residual Receipts Due Lender 5 Residual Receipts Due Total Non-MOHCD Residual Receipts Debt Service REMAINDER (Should be zero unless there are distributions below) Owner Distributions/Uses Tinal Balance (should be zero) REPLACEMENT RESERVE - RUNNING BALANCE Replacement Reserve Starting Balance Replacement Reserve Deposits City Share Replacement Reserve Deposits (Small Sites Only) Replacement Reserve Deposits (Non-Operating Account) Replacement Reserve Deposits (Non-Operating Account) Replacement Reserve Interest RR Running Balance OPERATING RESERVE - RUNNING BALANCE Operating Reserve Starting Balance Operating Reserve United Balance Operating Reserve Withdrawals Operating Reserve Withdrawals Operating Reserve Interest OR Running Balance OPERATING RESERVE - RUNNING BALANCE Operating Reserve Withdrawals Operating Reserve Vilthdrawals Operating Reserve Interest OR Running Balance OPERATING RESERVE - RUNNING BALANCE OPERATING	0.00% 0.00%	1.5x Original Capitalized RR = \$914,672  RR Balance/Unit	#NIA #NIA #NIA #NIA #NIA #NIA #NIA #NIA	#NIA #NIA #NIA #NIA #NIA #NIA #NIA #NIA #NIA 	#NIA #NIA #NIA #NIA #NIA #NIA #NIA #NIA	#NIA #NIA #NIA #NIA #NIA #NIA #NIA #NIA	#N/A #N/A #N/A #N/A #N/A #N/A #N/A #N/A
Lender 4 Residual Receipts Due Lender 5 Residual Receipts Due Total Non-MOHCD Residual Receipts Debt Service  REMAINDER (Should be zero unless there are distributions below) Dynner Distributions/Incentive Management Fee Dither Distributions/Uses Final Balance (should be zero)  REPLACEMENT RESERVE - RUNNING BALANCE Replacement Reserve Deposits City Share Replacement Reserve Deposits Replacement Reserve Deposits (Non-Operating Account) Replacement Reserve Deposits (Non-Operating Account) Replacement Reserve Berosit (Small Sites Only) Replacement Reserve Deposits (Non-Operating Account) Replacement Reserve Hithdrawals (deally tied to CNA) Replacement Reserve Britang Account) Replacement Reserve Berosits Deperating Reserve Starting Balance Deperating Reserve Deposits Deperating Reserve Deposits Deperating Reserve Deposits Deperating Reserve Deposits Deperating Reserve Interest  OR Running Balance Dither Reserve 1 Starting Balance Dither Reserve 1 Withdrawals Dither Reserve 2 - RUNNING BALANCE	0.00% 0.00%	1.5x Original Capitalized RR = \$914,672  RR Balance/Unit	#NIA #NIA #NIA #NIA #NIA #NIA #NIA #NIA	#NIA #NIA #NIA #NIA #NIA #NIA #NIA #NIA #NIA 	#NIA #NIA #NIA #NIA #NIA #NIA #NIA #NIA	#NIA #NIA #NIA #NIA #NIA #NIA #NIA #NIA	#N/A #N/A #N/A #N/A #N/A #N/A #N/A #N/A
Lender 4 Residual Receipts Due Lender 5 Residual Receipts Due Total Non-MOHCD Residual Receipts Debt Service REMAINDER (Should be zero unless there are distributions below) Owner Distributions/Incentive Management Fee Other Distributions/Uses Final Balance (should be zero) REPLACEMENT RESERVE - RUNNING BALANCE Replacement Reserve Starting Balance Replacement Reserve Starting Balance Replacement Reserve Deposits City Share Replacement Reserve Deposits (Small Sites Only) Replacement Reserve Deposits (Non-Operating Account) Replacement Reserve Uniterial Reserve Deposits (Non-Operating Account) Replacement Reserve Interest  RR Running Balance OPERATING RESERVE - RUNNING BALANCE Operating Reserve Starting Balance Operating Reserve Starting Balance Operating Reserve Uniterest  OR Running Balance OTHER RESERVE 1 RUNNING BALANCE OTHER RESERVE 1 Starting Balance OTHER RESERVE 1 Balance OTHER RESERVE 1 RESERVE 1 - RUNNING BALANCE OTHER RESERVE 1 Bejosits Other Reserve 1 Uniterest  Other Reserve 1 Deposits Other Reserve 1 Uniterest  Other Reserve 1 Uniterest  Other Reserve 1 Uniterest  Other Reserve 2 Starting Balance OTHER RESERVE 2 - RUNNING BALANCE OTHER RESERVE 1 Interest  Other Reserve 2 Starting Balance OTHER RESERVE 2 - RUNNING BALANCE OTHER RESERVE 2 - RUNNING BALANCE	0.00% 0.00%	1.5x Original Capitalized RR = \$914,672  RR Balance/Unit	#NIA #NIA #NIA #NIA #NIA #NIA #NIA #NIA	#NIA FINIA #NIA #NIA #NIA #NIA #NIA #NIA	#NIA #NIA #NIA #NIA #NIA #NIA #NIA #NIA	#NIA #NIA #NIA #NIA #NIA #NIA #NIA #NIA	#N/A #N/A #N/A #N/A #N/A #N/A #N/A #N/A
Lender 4 Residual Receipts Due Lender 5 Residual Receipts Due Total Non-MOHCD Residual Receipts Debt Service  REMAINDER (Should be zero unless there are distributions below) Dwner Distributions/Incentive Management Fee Dither Distributions/Uses Final Balance (should be zero) REPLACEMENT RESERVE - RUNNING BALANCE Replacement Reserve Deposits City Share Replacement Reserve Deposits Replacement Reserve Deposits (Non-Operating Account) Replacement Reserve Deposits (Non-Operating Account) Replacement Reserve Beposits (Non-Operating Account) Replacement Reserve Hithdrawals (deally tied to CNA) Replacement Reserve Beposits (Non-Operating Account) Deperating Reserve Starling Balance Deperating Reserve Starling Balance Deperating Reserve Deposits Deperating Reserve Deposits Deperating Reserve Deposits Deperating Reserve Deposits Deperating Reserve I Starting Balance Dither Reserve 1 Withdrawals Dither Reserve 1 Withdrawals Dither Reserve 2 Withdrawals Dither Reserve 2 Withdrawals Dither Reserve 3 Latting Balance Dither Reserve 3 Starting Balance Dither Reserve 2 RuthNING BALANCE Dither Reserve 2 Deposits	0.00% 0.00%	1.5x Original Capitalized RR = \$914,672  RR Balance/Unit	#NIA #NIA #NIA #NIA #NIA #NIA #NIA #NIA	#NIA #NIA #NIA #NIA #NIA #NIA #NIA #NIA #NIA 	#NIA #NIA #NIA #NIA #NIA #NIA #NIA #NIA	#NIA #NIA #NIA #NIA #NIA #NIA #NIA #NIA	#N/A #N/A #N/A #N/A #N/A #N/A #N/A #N/A
Lender 4 Residual Receipts Due Lender 5 Residual Receipts Due Total Non-MOHCD Residual Receipts Debt Service REMAINDER (Should be zero unless there are distributions below) Owner Distributions/Incentive Management Fee Other Distributions/Uses Final Balance (should be zero) REPLACEMENT RESERVE - RUNNING BALANCE Replacement Reserve Starting Balance Replacement Reserve Starting Balance Replacement Reserve Deposits City Share Replacement Reserve Deposits (Small Sites Only) Replacement Reserve Deposits (Non-Operating Account) Replacement Reserve Uniterial Reserve Deposits (Non-Operating Account) Replacement Reserve Interest  RR Running Balance OPERATING RESERVE - RUNNING BALANCE Operating Reserve Starting Balance Operating Reserve Starting Balance Operating Reserve Uniterest  OR Running Balance OTHER RESERVE 1 RUNNING BALANCE OTHER RESERVE 1 Starting Balance OTHER RESERVE 1 Balance OTHER RESERVE 1 RESERVE 1 - RUNNING BALANCE OTHER RESERVE 1 Bejosits Other Reserve 1 Uniterest  Other Reserve 1 Deposits Other Reserve 1 Uniterest  Other Reserve 1 Uniterest  Other Reserve 1 Uniterest  Other Reserve 2 Starting Balance OTHER RESERVE 2 - RUNNING BALANCE OTHER RESERVE 1 Interest  Other Reserve 2 Starting Balance OTHER RESERVE 2 - RUNNING BALANCE OTHER RESERVE 2 - RUNNING BALANCE	0.00% 0.00%	1.5x Original Capitalized RR = \$914,672  RR Balance/Unit	#NIA #NIA #NIA #NIA #NIA #NIA #NIA #NIA	#NIA FINIA #NIA #NIA #NIA #NIA #NIA #NIA	#NIA #NIA #NIA #NIA #NIA #NIA #NIA #NIA	#NIA #NIA #NIA #NIA #NIA #NIA #NIA #NIA	#N/A #N/A #N/A #N/A #N/A #N/A #N/A #N/A

4 of 4

# Exhibit D: Permanent Conversion Proposed Total Development Budget (Sources and Uses)

MOHCD Proforma - Permanent Financing Sources Uses of Funds

	6/22/2022 629 Post			# Units: # Bedrooms:	64	1		Small Sites Project	t
Project Address:	625-633 Post S		Rights Organiza	# Beds:		ı	30		
Project Sponsor:	Swords to Plow	snares veterans	Rights Organiza	tion			Tatal Causas	Comments	
SOURCES	18,589,583		4,283,328	701,140	-	400,000 Deferred	Total Sources 31,737,583	Comments (20,000)	)
Name of Sources:	MOHCD/OCII	PASS Market Rate	Market	PASS Deferred		Developer Fee			
JSES Perm loans total:	26,353,115							Perm loan amount is more than bridge loan(s) by:	
ACQUISITION Acquisition cost or value	17,637,225	7,763,532	4,283,328	701,140			30,385,225	26353114.64	
Legal / Closing costs / Broker's Fee Holding Costs							0		
Transfer Tax TOTAL ACQUISITION	17,637,225	7,763,532	4,283,328	701,140	0	0	30,385,225		-
CONSTRUCTION (HARD COSTS)									
* Unit Construction/Rehab							0	Include FF&E	
* Commercial Shell Construction * Demolition							0		
Environmental Remediation  * Onsight Improvements/Landscaping							0		
* Offsite Improvements * Infrastructure Improvements							0	HOPE SF/OCII costs for streets etc.	Constructio line item cos as a % of ha
Parking GC Bond Premium/GC Insurance/GC Taxes							0		costs
GC Overhead & Profit							0		
CG General Conditions Sub-total Construction Costs	0	0	0	0	0	0	Ö		
Design Contingency (remove at DD) Bid Contingency (remove at bid)							0	5% up to \$30MM HC, 4% \$30-\$45MM, 3% \$45MM+ 5% up to \$30MM HC, 4% \$30-\$45MM, 3% \$45MM+	
Plan Check Contingency (remove/reduce during Plan Rev Hard Cost Construction Contingency	view) 0						0	4% up to \$30MM HC, 3% \$30-\$45MM, 2% \$45MM+ 5% new construction / 15% rehab	
Sub-total Construction Contingencies TOTAL CONSTRUCTION COSTS	0	0	0	0	0	0			
SOFT COSTS									
Architecture & Design							I	See MOHCD A&E Fee Guidelines:	
Architect design fees								http://sfmohcd.org/documents-reports-and-forms	
Design Subconsultants to the Architect (incl. Fees) Architect Construction Admin							0		
Reimbursables Additional Services							0		
Sub-total Architect Contract Other Third Party design consultants (not included	0	0	0	0	0	0		Consultants not covered under architect contract;	
under Architect contract)  Total Architecture & Design	0	0	0	0	0	0		name consultant type and contract amount	
Engineering & Environmental Studies Survey		-					0		
Geotechnical studies Phase I & II Reports							0		
CEQA / Environmental Review consultants NEPA / 106 Review							0		
CNA/PNA (rehab only)							0		
Other environmental consultants Total Engineering & Environmental Studies	0	0	0	0	0	0	0	Name consultants & contract amounts	
Financing Costs Construction Financing Costs									_
Construction Loan Origination Fee Construction Loan Interest							0		-
Title & Recording CDLAC & CDIAC fees							0		
Bond Issuer Fees Other Bond Cost of Issuance							0		
Other Lender Costs (specify): Due Diligence Sub-total Const. Financing Costs	0	0	0	0	0	0	0		
Permanent Financing Costs	159,350	ŭ	, and the second	Ů	Ů	, and the second	159,350		
Permanent Loan Origination Fee Credit Enhance. & Appl. Fee	139,330						0		
Title & Recording Sub-total Perm. Financing Costs	159,350	0		0	0	0			
Total Financing Costs Legal Costs	159,350	0	0	0	0	0			_
Borrower Legal fees Land Use / CEQA Attorney fees	20,000						20,000		
Tax Credit Counsel Bond Counsel							0		
Construction Lender Counsel Permanent Lender Counsel	15,000						0 15,000		
* Other Legal (specify)  Total Legal Costs	35,000	0	0	0	0	0	35,000		
Other Development Costs Appraisal	55,500						0 0		1
Market Study * Insurance	0						0		
Insurance							0		
* Organizational Costs							0		
Entitlement / Permit Fees  * Marketing / Rent-up								added to align with S2P proforma	
* Furnishings							0	\$2,000/unit; See MOHCD U/W Guidelines on: http://sfmohcd.org/documents-reports-and-forms	
PGE / Utility Fees TCAC App / Alloc / Monitor Fees							0		
* Financial Consultant fees Construction Management fees / Owner's Rep							0	added to align with S2P proforma added to align with S2P proforma	
Security during Construction  * Relocation								added to align with S2P proforma	
PASS Monitoring & Servicing Fees 3% Simple Interest	5,000 0						5,000 0		Total Soft C
Other (specify)  Total Other Development Costs	5,000	0	0	0	0	0	5,000		Total Soft C Contingen as % of To
Soft Cost Contingency Contingency (Arch, Eng, Fin, Legal & Other Dev)	19.935							Should be either 10% or 5% of total soft costs.	Soft Cost
TOTAL SOFT COSTS	219,285		0	0	0	0			.0.
RESERVES * Operating Recopuse	205 520						365,532	2504	1
* Operating Reserves	365,532							Includes reimbursement of property taxes once	
Replacement Reserves  * Tenant Improvements Reserves	147,540						0		
							0		
* Other (specify) * Other (specify)							0		
* Other (specify) * Other (specify) * Other (specify)  TOTAL RESERVES	513,073	0	0	0	0	0	0 0 <b>513,073</b>		

Developer Fee - Cash-out Paid at Milestones	220,000						220,000	
Developer Fee - Cash-out At Risk							0	
Commercial Developer Fee							0	
Developer Fee - GP Equity (also show as source)							0	
Developer Fee - Deferred (also show as source)						400,000	400,000	
								Need MOHCD approval for this cost, N/A for most
Development Consultant Fees							0	projects
Other (specify)							0	
TOTAL DEVELOPER COSTS	220,000	0	0	0	0	400,000	620,000	
TOTAL DEVELOPMENT COST	18,589,583	7,763,532	4,283,328	701,140	0	400,000	31,737,583	
Development Cost/Unit by Source	290,462	121,305	66.927	10.955	0	6.250	495,900	
Development Cost/Unit as % of TDC by Source	58.6%	24.5%	13.5%	2.2%	0.0%	1.3%	100.0%	
Acquisition Cost/Unit by Source	275,582	121,305	66,927	10,955	0		474,769	
,,		.=.,	**,***		- 1		,	
Construction Cost (inc Const Contingency)/Unit By Source	0	0	0	0	0	0	0	
Construction Cost (inc Const Contingency)/SF	0.00	0.00	0.00	0.00	0.00	0.00	0.00	
Construction Cost (the Const Contingency)/Of	0.00	0.00	0.00	0.00	0.00	0.00	0.00	
*Possible non-eligible GO Bond/COP Amount:	365.532							
City Subsidy/Unit	290,462							
City Subsidy/Offit	250,402							
Tax Credit Equity Pricing:	N/A							
Construction Bond Amount:	N/A							
	N/A							
Construction Loan Term (in months):								
Construction Loan Interest Rate (as %):	N/A							
Small Sites								
Combined Loan to Value Ratio:							104%	
% of Acquisition Cost by Source	58%	26%	14%	2%	0%		100%	
Small Sites Maximum Developer Fee	720.000							

### Exhibit E: Permanent Conversion Proposed Annual Operating Budget

MOHCD Proforma - Year 1 Operating Budge

Year 1 is a full year, i.e. 12 months of operations): 2025 Small Sites Project		Project Name: 629 Post Project Address: 625-633 Post Street St Swords to Plowshares Veterans Rights Project Sponsor: Organization
INCOME Residential - Tenant Rents	Total 74.016	Comments Links from 'Existing Proj - Rent Info' Worksheet
Residential - Tenant Assistance Payments (Non-LOSP)		Links from 'Existing Proj - Rent Info' Worksheet
Commercial Space	36,012	from 'Commercial Op. Budget' Worksheet; Commercial to Residential allocation: 1009
esidential Parking		Links from 'Utilities & Other Income' Worksheet
iscellaneous Rent Income	0	Links from 'Utilities & Other Income' Worksheet
upportive Services Income  Iterest Income - Project Operations	0	Links from 'Utilities & Other Income' Worksheet
aundry and Vending	6,448	Links from 'Utilities & Other Income' Worksheet
enant Charges	0	
liscellaneous Residential Income ther Commercial Income	0	Links from 'Utilities & Other Income' Worksheet from 'Commercial Op. Budget' Worksheet; Commercial to Residential allocation: 1009
/ithdrawal from Capitalized Reserve (deposit to operating account)	0	from Commercial Op. Budget Worksheet, Commercial to Residential allocation. 1003
Gross Potential Income	1,713,052	
acancy Loss - Residential - Tenant Rents		Vacancy loss is 10% of Tenant Rents.
acancy Loss - Residential - Tenant Assistance Payments		Vacancy loss is 10% of Tenant Assistance Payments.
EFFECTIVE GROSS INCOME PERATING EXPENSES	1,538,790	from 'Commercial Op. Budget' Worksheet: Commercial to Residential allocation: 1009 PUPA: 24,044
anagement anagement Fee	78.120	1st Year to be set according to HUD schedule.
sset Management Fee	78,120	(Need to verify AM fees for projects with Operating Subsidies )
Sub-total Management Expenses	156,240	PUPA: 2,441
alaries/Benefits	125,000	
ffice Salaries anager's Salary	125,000 70,000	
anager's Salary ealth Insurance and Other Benefits	62,400	
ther Salaries/Benefits	02,400	
dministrative Rent-Free Unit		
Sub-total Salaries/Benefits	257,400	PUPA: 4,022
dministration dvertising and Marketing		
divertising and Marketing  ffice Expenses		
ffice Rent		
egal Expense - Property	10,000	
udit Expense	10,000	
pokkeeping/Accounting Services		
ad Debts iscellaneous		
Sub-total Administration Expenses	20,000	PUPA: 313
tilities	.,,,,,	
ectricity		Based upon existing Fairfax program plus 22 units and adding elevator
/ater	40,000	
as ewer	20,000 40,000	
Sub-total Utilities		PUPA: 2,500
axes and Licenses	100,000	7 07 711 2,000
eal Estate Taxes	40,120	Assumes 25% of building is not tax exempt (STP to provide update on commercial sp.
ayroll Taxes iscellaneous Taxes, Licenses and Permits	10,000	Special assessment potential
Sub-total Taxes and Licenses	50,120	PUPA: 783
surance	00,120	7 07 74 700
roperty and Liability Insurance	150,000	(Need Insurance Estimate)
idelity Bond Insurance		
Vorker's Compensation		
birector's & Officers' Liability Insurance Sub-total Insurance	150,000	PUPA: 2,344
Maintenance & Repair	150,000	1 01 A. 2,044
ayroll		
upplies		
ontracts arbage and Trash Removal	90,000 40,000	Janitorial contract
ecurity Payroll/Contract	0	
VAC Repairs and Maintenance		
ehicle and Maintenance Equipment Operation and Repairs	0	
iscellaneous Operating and Maintenance Expenses	0	DUDA: 0.004
Sub-total Maintenance & Repair Expenses	130,000	PUPA: 2,031
unnartiva Sandaga	0	
	0	from 'Commercial Op. Budget' Worksheet; Commercial to Residential allocation: 1009
		from 'Commercial Op. Budget' Worksheet; Commercial to Residential allocation: 100%
ommercial Expenses		from 'Commercial Op. Budget' Worksheet; Commercial to Residential allocation: 1009  PUPA: 14,434
ommercial Expenses  DTAL OPERATING EXPENSES	0	
ommercial Expenses  OTAL OPERATING EXPENSES  serves/Ground Lease Base Rent/Bond Fees	923,760	PUPA: 14,434
ommercial Expenses  OTAL OPERATING EXPENSES  asserves/Ground Lease Base Rent/Bond Fees  round Lease Base Rent	923,760	
ommercial Expenses  DTAL OPERATING EXPENSES  eserves/Ground Lease Base Rent/Bond Fees round Lease Base Rent and Monitoring Fee placement Reserve Deposit	923,760 0 5,000	PUPA: 14,434  Provide additional comments here, if needed.
ommercial Expenses  DTAL OPERATING EXPENSES  eserves/Ground Lease Base Rent/Bond Fees  round Lease Base Rent  and Monitoring Fee  pplacement Reserve Deposit	923,760 0 5,000	PUPA: 14,434    Provide additional comments here, if needed.   Annual PASS monitoring fee
ommercial Expenses  DTAL OPERATING EXPENSES  eserves/Ground Lease Base Rent/Bond Fees  round Lease Base Rent  ond Monitoring Fee  epilacement Reserve Deposit  perating Reserve Deposit  ther Required Reserve 1 Deposit  ther Required Reserve 2 Deposit	923,760 0 5,000	PUPA: 14,434    Provide additional comments here, if needed.   Annual PASS monitoring fee
ommercial Expenses  DTAL OPERATING EXPENSES  eserves/Ground Lease Base Rent/Bond Fees round Lease Base Rent and Monitoring Fee eplacement Reserve Deposit perating Reserve Deposit ther Required Reserve 1 Deposit ther Required Reserve 2 Deposit ther Required Reserve 2 Deposit der Required Reserve 9 Deposits	0 923,760 0 5,000 22,400	PUPA: 14,434    Provide additional comments here, if needed.     Annual PASS monitoring fee     62°350     From 'Commercial Op. Budget' Worksheet; Commercial to Residential allocation: 100°
ommercial Expenses  OTAL OPERATING EXPENSES  eserves/Ground Lease Base Rent/Bond Fees  round Lease Base Rent  ond Monitoring Fee  pelacement Reserve Deposit  perating Reserve Deposit  ther Required Reserve 1 Deposit	0 923,760 0 5,000 22,400	PUPA: 14,434  Provide additional comments here, if needed.  Annual PASS monitoring fee 62°350  from 'Commercial Op. Budget' Worksheet; Commercial to Residential allocation: 100° PUPA: 428  Min DSCR:
ommercial Expenses  DTAL OPERATING EXPENSES  eserves/Ground Lease Base Rent/Bond Fees round Lease Base Rent ond Monitoring Fee pplacement Reserve Deposit perating Reserve Deposit ther Required Reserve 1 Deposit ther Required Reserve 2 Deposit equired Reserve 2 Deposit sequired Reserve 2 Deposit of Reserve 3 Deposit ber Required Reserve 2 Deposit Sub-total Reserves/Ground Lease Base Rent/Bond Fees	0 923,760 0 5,000 22,400	PUPA: 14,434    Provide additional comments here, if needed.     Annual PASS monitoring fee     62°350     From 'Commercial Op. Budget' Worksheet; Commercial to Residential allocation: 100°
ommercial Expenses  DTAL OPERATING EXPENSES  eserves/Ground Lease Base Rent/Bond Fees  round Lease Base Rent  and Monitoring Fee epplacement Reserve Deposit  perating Reserve Deposit  ther Required Reserve 1 Deposit  ther Required Reserve 2 Deposit  equired Reserve Peposit, Commercial  Sub-total Reserves/Ground Lease Base Rent/Bond Fees  DTAL OPERATING EXPENSES (w/ Reserves/GL Base Rent/ Bond	0 923,760 0 5,000 22,400 0 27,400	PUPA: 14,434  Provide additional comments here, if needed.  Annual PASS monitoring fee 62°350  from 'Commercial Op. Budget' Worksheet: Commercial to Residential allocation: 100° PUPA: 428  Min DSCR: Mortgage Rate: PUPA: 14,862  Term (Years):
ommercial Expenses  OTAL OPERATING EXPENSES  eserves/Ground Lease Base Rent/Bond Fees  round Lease Base Rent  ond Monitoring Fee eplacement Reserve Deposit perating Reserve Deposit ther Required Reserve 1 Deposit ther Required Reserve 2 Deposit equired Reserve Personal Reserve State Reserve Stat	0 923,760 0 5,000 22,400 27,400 951,160	PUPA: 14,434  Provide additional comments here, if needed.  Annual PASS monitoring fee 62°350  Ifrom 'Commercial Op. Budget' Worksheet: Commercial to Residential allocation: 100° PUPA: 428  Mm DSCR: Mortgage Rate: Term (Years): Supportable 1st Mortgage Pmt: 51
OTAL OPERATING EXPENSES  eserves/Ground Lease Base Rent/Bond Fees  round Lease Base Rent  ond Monitoring Fee eplacement Reserve Deposit perating Reserve Deposit ther Required Reserve 1 Deposit ther Required Reserve 2 Deposit equired Reserve Personal Reserve 2 Deposit Sub-total Reserves/Ground Lease Base Rent/Bond Fees  OTAL OPERATING EXPENSES (w/ Reserves/GL Base Rent/ Bond  ees)	0 923,760 0 5,000 22,400 27,400 951,160	PUPA: 14,434  Provide additional comments here, if needed.  Annual PASS monitoring fee 62°350  from 'Commercial Op. Budget' Worksheet; Commercial to Residential allocation: 100° PUPA: 428  Min DSCR: Mortgage Rate: PUPA: 14,862  Term (Years): Supportable 1st Mortgage Pmt: Supportable 1st Mortgage Ant: \$12,40
OTAL OPERATING EXPENSES  eserves/Ground Lease Base Rent/Bond Fees tround Lease Base Rent ond Monitoring Fee eplacement Reserve Deposit perating Reserve Deposit ther Required Reserve 1 Deposit ther Required Reserve 2 Deposit equired Reserve 2 Deposit Sub-total Reserves/Ground Lease Base Rent/Bond Fees OTAL OPERATING EXPENSES (w/ Reserves/GL Base Rent/ Bond ees)  ET OPERATING INCOME (INCOME minus OP EXPENSES)	0 923,760 0 5,000 22,400 27,400 951,160 587,630	PUPA: 14,434  Provide additional comments here, if needed.  Annual PASS monitoring fee 62°350  Ifrom 'Commercial Op. Budget' Worksheet: Commercial to Residential allocation: 100° PUPA: 428  Mm DSCR: Mortgage Rate: Term (Years): Supportable 1st Mortgage Pmt: 51
OTAL OPERATING EXPENSES  teserves/Ground Lease Base Rent/Bond Fees fround Lease Base Rent ond Monitoring Fee teplacement Reserve Deposit pheraling Reserve Deposit pheraling Reserve Deposit ther Required Reserve 1 Deposit ther Required Reserve 2 Deposit cequired Reserve 2 Deposit sub-to-total Reserves/Ground Lease Base Rent/Bond Fees OTAL OPERATING EXPENSES (w/ Reserves/GL Base Rent/ Bond ees) LET OPERATING INCOME (INCOME minus OP EXPENSES) least Service/Mulst PAY PAYMENTS ("hard debt"/amortized loans land Debt - First Lender	923,760  0 5,000 22,400  27,400  951,160 587,630 3) 382,029	PUPA: 14,434  Provide additional comments here, if needed.  Annual PASS monitoring fee 62°350  from 'Commercial Op. Budget' Worksheet; Commercial to Residential allocation: 100°8 Min DSCR: Mortgage Rate: PUPA: 428  Supportable 1st Mortgage Pmt: 51 Supportable 1st Mortgage Amt: \$12.40 Proposed 1st Mortgage Amt: \$7.76 PASS Market Rate Provide additional comments here, if needed.
OTAL OPERATING EXPENSES  eserves/Ground Lease Base Rent/Bond Fees  round Lease Base Rent ond Monitoring Fee eplacement Reserve Deposit perating Reserve Deposit ther Required Reserve 1 Deposit equired Reserve 1 Deposit equired Reserve 2 Deposit equired Reserve 3 Deposit equired Reserves/Ground Lease Base Rent/Bond Fees  OTAL OPERATING EXPENSES (w/ Reserves/GL Base Rent/ Bond ees)  ET OPERATING INCOME (INCOME minus OP EXPENSES)  EBT SERVICE/MUST PAY PAYMENTS ("hard debt"/amortized loans ard Debt - First Lender  ard Debt - First Lender	923,760  0 5,000 22,400  0 27,400  951,160 587,630 31 382,029 128,941	PUPA: 14,434    Provide additional comments here, if needed.
ommercial Expenses  DTAL OPERATING EXPENSES  eserves/Ground Lease Base Rent/Bond Fees  round Lease Base Rent  and Monitoring Fee  peplacement Reserve Deposit  perating Reserve Deposit  their Required Reserve 1 Deposit  their Required Reserve 2 Deposit  gouired Reserve 2 Deposit  gouired Reserve 2 Deposit  Sub-total Reserves/Ground Lease Base Rent/Bond Fees  DTAL OPERATING EXPENSES (w/ Reserves/GL Base Rent/ Bond  ess)  ET OPERATING INCOME (INCOME minus OP EXPENSES)  EBT SERVICE/MUST PAY PAYMENTS ("hard debt"/amortized loans  ard Debt - First Lender  ard Debt - Second Lender (HCD Program 0.42% pymt, or other 2nd Lender)  ard Debt - Second Lender (HCD Program 0.42% pymt, or other 2nd Lender)	923,760  923,760  5,000 22,400  27,400  951,160 587,630 33 382,029 4 128,941	PUPA: 14,434  Provide additional comments here, if needed.  Annual PASS monitoring fee 62°350  from 'Commercial Op. Budget' Worksheet: Commercial to Residential allocation: 100°3 Min DSCR: Mortgage Rate: PUPA: 428  Supportable 1st Mortgage Pmt: 51 Supportable 1st Mortgage Amt: 512 Supportable 1st Mortgage Amt: 517,76 PASS Market Rate Provide additional comments here, if needed. PASS Below Market Provide additional comments here, if needed.
ommercial Expenses  DTAL OPERATING EXPENSES  asserves/Ground Lease Base Rent/Bond Fees  round Lease Base Rent  and Monitoring Fee  pplacement Reserve Deposit  perating Reserve Deposit  their Required Reserve 1 Deposit  their Required Reserve 1 Deposit  their Required Reserve 2 Deposit  active Reserve 2 Deposit  pour lease Base Rent/Bond Fees  DTAL OPERATING EXPENSES (w/ Reserves/GL Base Rent/Bond Fees  DTAL OPERATING INCOME (INCOME minus OP EXPENSES)  EET OPERATING INCOME (INCOME minus OP EXPENSES)  EET SERVICE/MUST PAY PAYMENTS ("hard debt"/amortized loans ard Debt 1- First Lender  ard Debt 1- First Lender  ard Debt 1- First Lender  ard Debt 1- Third Lender (HCD Program 0.42% pymt, or other 2nd L  ard Debt 1- Third Lender (Other HCD Program, or other 3rd Lender)  ard Debt 1- Third Lender (Other HCD Program, or other 3rd Lender)  ard Debt 1- Third Lender (Other HCD Program, or other 3rd Lender)	923,760  0 5,000 22,400  0 27,400  951,160 587,630 31 382,029 128,941	Provide additional comments here, if needed.  Annual PASS monitoring fee 62°350  from 'Commercial Op. Budget' Worksheet: Commercial to Residential allocation: 100°8  Min DSCR: Mortgage Rate: PUPA: 428  Supportable 1st Mortgage Pmt: Supportable 1st Mortgage Amt: 51  PUPA: 9,182  Supportable 1st Mortgage Amt: 51  PUPA: 9,182  Supportable 1st Mortgage Amt: 51  PUPA: 9,182  Supportable 1st Mortgage Amt: 51  Provide additional comments here, if needed. Provide additional comments here, if needed. Provide additional comments here, if needed.
ommercial Expenses  DTAL OPERATING EXPENSES  asserves/Ground Lease Base Rent/Bond Fees  round Lease Base Rent  and Monitoring Fee  pplacement Reserve Deposit  perating Reserve Deposit  their Required Reserve 1 Deposit  their Required Reserve 1 Deposit  their Required Reserve 2 Deposit  active Reserve 2 Deposit  pour lease Base Rent/Bond Fees  DTAL OPERATING EXPENSES (w/ Reserves/GL Base Rent/Bond Fees  DTAL OPERATING INCOME (INCOME minus OP EXPENSES)  EET OPERATING INCOME (INCOME minus OP EXPENSES)  EET SERVICE/MUST PAY PAYMENTS ("hard debt"/amortized loans ard Debt 1- First Lender  ard Debt 1- First Lender  ard Debt 1- First Lender  ard Debt 1- Third Lender (HCD Program 0.42% pymt, or other 2nd L  ard Debt 1- Third Lender (Other HCD Program, or other 3rd Lender)  ard Debt 1- Third Lender (Other HCD Program, or other 3rd Lender)  ard Debt 1- Third Lender (Other HCD Program, or other 3rd Lender)	923,760  0 5,000 22,400  27,400  951,160 587,630 332,029 128,941 0 0	Provide additional comments here, if needed.  Annual PASS monitoring fee 62°350  from 'Commercial Op. Budget' Worksheet: Commercial to Residential allocation: 100°8  Min DSCR: Mortgage Rate: PUPA: 428  Supportable 1st Mortgage Pmt: Supportable 1st Mortgage Amt: 51  PUPA: 9,182  Supportable 1st Mortgage Amt: 51  PUPA: 9,182  Supportable 1st Mortgage Amt: 51  PUPA: 9,182  Supportable 1st Mortgage Amt: 51  Provide additional comments here, if needed. Provide additional comments here, if needed. Provide additional comments here, if needed.
DTAL OPERATING EXPENSES  DESCRIVES/GROUND Lease Base Rent/Bond Fees  BEST SERVES/GROUND LEASE BASE RENT/BOND FEES  DISTAL OPERATING FEE  BEST SERVES/GROUND LEASE BASE RENT/BOND FEES  DISTAL OPERATING EXPENSES (WHICH RESERVES AS DESCRIPTION FEES  DISTAL OPERATING EXPENSES (WHICH RESERVES AS DESCRIPTION FEES  DISTAL OPERATING INCOME (INCOME minus OP EXPENSES)  BET SERVICE/MUST PAY PAYMENTS ("hard debt"/amortized loans and Debt i Feit Lender  und Debt i Second Lender (HCD Program, or other 3rd Lender)  und Debt i Fourth Lender (Debt Program, or other 3rd Lender)  und Debt i Fourth Lender (Debt Program, or other 3rd Lender)  und Debt i Fourth Lender (Debt Program, or other 3rd Lender)  und Debt i Fourth Lender (Debt Program, or other 3rd Lender)  und Debt i Fourth Lender (Debt Program, or other 3rd Lender)  und Debt i Fourth Lender (Debt Program, or other 3rd Lender)  TOTAL HARD DEBT SERVICE  TOTAL HARD DEBT SERVICE	923,760  0 5,000 22,400  27,400  951,160 587,630 332,029 128,941 0 0	Provide additional comments here, if needed.  Annual PASS monitoring fee 62°350  from 'Commercial Op, Budget' Worksheet, Commercial to Residential allocation: 100°8 PUPA: 428  Mm DSCR: Mortgage Rate: PUPA: 14,862  Term (Years): Supportable 1st Mortgage Pmt: Supportable 1st Mortgage Pmt: Supportable 1st Mortgage Pmt: \$12,40  Proposed 1st Mortgage Amt: \$12,40  Provide additional comments here, if needed.
DTAL OPERATING EXPENSES  DESERVES/GROUND Lease Base Rent/Bond Fees  BEST SERVES/BEST DEPOSIT  SUBJECT SERVICE/BUST SERVES SERVES/GROUND LEASE BASE RENT  MONTH SERVES SERVES SERVES SERVES SERVES/GROUND LEASE BASE RENT/BOND FEES  DESERVES/BEST SERVES/GROUND LEASE BASE RENT/BOND FEES  DEST SERVICE/BUST PAY PAYMENTS ("hard debt"/amortized loanes  and Debt - First Lender  and Debt - First Lender  and Debt - Second Lender (HCD Program 0.42% pymt. or other 2nd L  dra Debt - Second Lender (HCD Program, or other 3nd Lender)  and Debt - Second Lender (HCD Program, or other 3nd Lender)  and Debt - Sevent Lender  TOTAL HARD DEBT SERVICE  SAH FLOW (NOI minus DEBT SERVICE  TOTAL HARD DEBT SERVICE  SAH FLOW (NOI minus DEBT SERVICE)	923,760  5,000 22,400  27,400  951,160 587,630 3) 382,029 128,941 0 0 510,970	Provide additional comments here, if needed.  Annual PASS monitoring fee 62°350  from 'Commercial Op, Budget' Worksheet, Commercial to Residential allocation: 100°8 PUPA: 428  Mm DSCR: Mortgage Rate: PUPA: 14,862  Term (Years): Supportable 1st Mortgage Pmt: Supportable 1st Mortgage Pmt: Supportable 1st Mortgage Pmt: \$12,40  Proposed 1st Mortgage Amt: \$12,40  Provide additional comments here, if needed.
DTAL OPERATING EXPENSES  asserves/Ground Lease Base Rent/Bond Fees  round Lease Base Rent  and Monitoring Fee pplacement Reserve Deposit perating Reserve Deposit their Required Reserve 1 Deposit their Required Reserve 1 Deposit their Required Reserve 2 Deposit acquired Reserve 2 Deposit squired Reserve 3 Deposit squired Reserve	923,760  0 5,000 22,400  27,400  951,160 587,630 3) 382,029 128,941 0 0 510,970 76,661	Provide additional comments here, if needed.  Annual PASS monitoring fee 62°350  from 'Commercial Op, Budget' Worksheet, Commercial to Residential allocation: 100°8 PUPA: 428  Mm DSCR: Mortgage Rate: PUPA: 14,862  Term (Years): Supportable 1st Mortgage Pmt: Supportable 1st Mortgage Pmt: Supportable 1st Mortgage Pmt: \$12,40  Proposed 1st Mortgage Amt: \$12,40  Provide additional comments here, if needed.
DTAL OPERATING EXPENSES  DESERVES/Ground Lease Base Rent/Bond Fees  DUND Lease Base Rent  And Monitoring Fee  piplacement Reserve Deposit  perating Reserve Perating  Sub-total Reserves/Ground Lease Base Rent/Bond Fees  DTAL OPERATING EXPENSES (w/ Reserves/GL Base Rent/ Bond  es)  ET OPERATING INCOME (INCOME minus OP EXPENSES)	923,760  0 5,000 22,400  27,400  951,160 587,630 3) 382,029 128,941 0 0 510,970 76,661	Provide additional comments here, if needed.  Annual PASS monitoring fee 62°350  from 'Commercial Op, Budget' Worksheet, Commercial to Residential allocation: 100°8 PUPA: 428  Mm DSCR: Mortgage Rate: PUPA: 14,862  Term (Years): Supportable 1st Mortgage Pmt: Supportable 1st Mortgage Pmt: Supportable 1st Mortgage Pmt: \$12,40  Proposed 1st Mortgage Amt: \$12,40  Provide additional comments here, if needed.
DTAL OPERATING EXPENSES  aserves/Ground Lease Base Rent/Bond Fees  round Lease Base Rent  and Monitoring Fee palacement Reserve Deposit perating Reserve Deposit their Required Reserve 1 Deposit their Required Reserve 2 Deposit acquired Reserve 2 Deposit squired Reserve 3 Reserves/GL Base Rent/Bond Fees  DTAL OPERATING EXPENSES (w/ Reserves/GL Base Rent/Bond Bees)  ET OPERATING INCOME (INCOME minus OP EXPENSES)  EBT SERVICEMUST PAY PAYMENTS ("hard debt"/amortized loans and Debt I-Fouth Lender and Debt I-Second Lender (HCD Program, or other 3rd Lender) and Debt I-Second Lender (HCD Program, or other 3rd Lender) and Debt I-Fouth Lender ord Debt I-Fouth Lender TOTAL HARD DEBT SERVICE  SES OF CASH FLOW BELOW (This row also shows DSCR.) SES THAT PRECEDE MOHOD DEBT SERVICE IN WATERFALL elow-the-lime* Asset Mgt (e) (e)compion in new projects, see policy) artership Menagement Fee (uccompion) in new projects, see policy)	923,760  0 5,000 22,400  27,400  951,160 587,630 3) 382,029 128,941 0 0 510,970 76,661	Provide additional comments here, if needed.  Annual PASS monitoring fee 62°350  from 'Commercial Op, Budget' Worksheet, Commercial to Residential allocation: 100°8 PUPA: 428  Mm DSCR: Mortgage Rate: PUPA: 14,862  Term (Years): Supportable 1st Mortgage Pmt: Supportable 1st Mortgage Pmt: Supportable 1st Mortgage Pmt: \$12,40  Proposed 1st Mortgage Amt: \$12,40  Provide additional comments here, if needed.
ommercial Expenses  DTAL OPERATING EXPENSES  eserves/Ground Lease Base Rent/Bond Fees  round Lease Base Rent  and Monitoring Fees  pelacement Reserve Deposit  perating Reserve Deposit  their Required Reserve 1 Deposit  their Required Reserve 2 Deposit  guired Reserve Deposit, Commercial  Sub-total Reserves/Ground Lease Base Rent/Bond Fees  DTAL OPERATING EXPENSES (w/ Reserves/GL Base Rent/ Bond  ess)  ET OPERATING INCOME (INCOME minus OP EXPENSES)  EET SERVICE/MUST PAY PAYMENTS ("hard debt"/amortized loans  and Debt - First Lender  and Debt - Teirst Lender  and Debt - Friest Lender  and Debt - Fourth Lender (Other HCD Program 0.42% pymt, or other 2nd L  and Debt - Tourth Lender  momercial Hard Debt Service  TOTAL HARD DEBT SERVICE  ASH FLOW (NOI minus DEBT SERVICE)  SES OF CASH FLOW BELOW (This row also shows DSCR.)  SES THAT PRECEDE MOHCD DEBT SERVICE IN WATEFFALL  Leichow-the-line* Saset Mig [Fee] (see policy for limits)	923,760  0 5,000 22,400  27,400  951,160 587,630 3) 382,029 128,941 0 0 510,970 76,661	Provide additional comments here, if needed.  Annual PASS monitoring fee 62°350  from 'Commercial Op, Budget' Worksheet, Commercial to Residential allocation: 100°8 PUPA: 428  Mm DSCR: Mortgage Rate: PUPA: 14,862  Term (Years): Supportable 1st Mortgage Pmt: Supportable 1st Mortgage Pmt: Supportable 1st Mortgage Pmt: \$12,40  Proposed 1st Mortgage Amt: \$12,40  Provide additional comments here, if needed.
DTAL OPERATING EXPENSES  asserves/Ground Lease Base Rent/Bond Fees  round Lease Base Rent  and Monitoring Fee palacement Reserve Deposit perating Reserve Deposit perating Reserve Deposit their Required Reserve 1 Deposit beiner Required Reserve 2 Deposit acquired Reserve 2 Deposit squired Reserve Peposit, Commercial Sub-total Reserves/Ground Lease Base Rent/Bond Fees  DTAL OPERATING EXPENSES (w/ Reserves/GL Base Rent/Bond Fees  DTAL OPERATING INCOME (INCOME minus OP EXPENSES)  EET SERVICEMUST PAY PAYMENTS ("hard debt"/amortized loans ard Debt - Frist Lender  TOTAL HARD DEBT SERVICE  SERS OF CASH FLOW BELOW (This row also shows DSCR.)  SES OF CASH FLOW BELOW (This row also shows DSCR.)  SES THAT PRECEDE MOHOLD DEBT SERVICE IN WATERFALL elow-the-line* Asset Mgt fee (uncommon in new projects, see policy) artership Management Fee (equicommon in new projects, see policy) westor Service Fee (aka "LP Asset Mgt Fee") (see policy for limits)  westor Service Fee (aka "LP Asset Mgt Fee") (see policy for limits)	923,760  0 5,000 22,400  27,400  951,160 587,630 3) 382,029 128,941 0 0 510,970 76,661	Provide additional comments here, if needed.  Annual PASS monitoring fee 62°350  from 'Commercial Op, Budget' Worksheet, Commercial to Residential allocation: 100°8 PUPA: 428  Mm DSCR: Mortgage Rate: PUPA: 14,862  Term (Years): Supportable 1st Mortgage Pmt: Supportable 1st Mortgage Pmt: Supportable 1st Mortgage Pmt: \$12,40  Proposed 1st Mortgage Amt: \$12,40  Provide additional comments here, if needed.
DTAL OPERATING EXPENSES  aserves/Ground Lease Base Rent/Bond Fees  round Lease Base Rent  and Monitoring Fee palacement Reserve Deposit perating Reserve Deposit squired Reserve Deposit squired Reserve Deposit squired Reserve Deposit squired Reserve Deposits, Commercial squired Reserve Deposits, Commercial Sub-total Reserves/Ground Lease Base Rent/Bond Fees  DTAL OPERATING EXPENSES (w/ Reserves/GL Base Rent/ Bond  ass)  ET OPERATING INCOME (INCOME minus OP EXPENSES)  BET SERVICEMUST PAY PAYMENTS ("hard debt"/amortized loane and Debt - First Lender ard Debt - Four Deposit Debt - First Lender ard Debt - Four Deposit Deposit Debt - Four Deposit Deposi	923,760  0 5,000 22,400  27,400  951,160 587,630 3) 382,029 128,941 0 0 510,970 76,661 1.15	Provide additional comments here, if needed.  Annual PASS monitoring fee 62°350  from 'Commercial Op. Budget' Worksheet. Commercial to Residential allocation: 100°3  Min DSCR: Mortgage Rate: PUPA: 14,862  Term (Years): Supportable 1st Mortgage Pmt: Supportable 1st Mortgage Amt: \$12.40  Provide additional comments here, if needed. Provide additional comments here, if needed. Provide additional commercial to Residential allocation: 100°3  PUPA: 7,984  Provide additional comments here, if needed.
DTAL OPERATING EXPENSES  aserves/Ground Lease Base Rent/Bond Fees  round Lease Base Rent  and Monitoring Fee palacement Reserve Deposit perating Reserve Deposit squired Reserve Deposit squired Reserve Deposit squired Reserve Deposit squired Reserve Deposits, Commercial squired Reserve Deposits, Commercial Sub-total Reserves/Ground Lease Base Rent/Bond Fees  DTAL OPERATING EXPENSES (w/ Reserves/GL Base Rent/ Bond  ass)  ET OPERATING INCOME (INCOME minus OP EXPENSES)  BET SERVICEMUST PAY PAYMENTS ("hard debt"/amortized loane and Debt - First Lender ard Debt - Four Deposit Debt - First Lender ard Debt - Four Deposit Deposit Debt - Four Deposit Deposi	923,760  0 5,000 22,400  27,400  951,160 587,630 3) 382,029 128,941 0 0 510,970 76,661	Provide additional comments here, if needed.  Annual PASS monitoring fee 62°350  from 'Commercial Op. Budget' Worksheet. Commercial to Residential allocation: 100°3  Min DSCR: Mortgage Rate: PUPA: 14,862  Term (Years): Supportable 1st Mortgage Pmt: Supportable 1st Mortgage Amt: \$12.40  Provide additional comments here, if needed. Provide additional comments here, if needed. Provide additional commercial to Residential allocation: 100°3  PUPA: 7,984  Provide additional comments here, if needed.
DTAL OPERATING EXPENSES  aserves/Ground Lease Base Rent/Bond Fees  round Lease Base Rent  and Monitoring Fee palacement Reserve Deposit perating Reserve Deposit their Required Reserve 1 Deposit their Required Reserve 2 Deposit acquired Reserve 2 Deposit squired Reserve 2 Deposit squired Reserve 2 Deposit Sub-total Reserves/Ground Lease Base Rent/Bond Fees  DTAL OPERATING EXPENSES (w/ Reserves/GL Base Rent/Bond Fees  DTAL OPERATING INCOME (INCOME minus OP EXPENSES)  BET SERVICEMUIST PAY PAYMENTS ("hard debt"/amortized loans and Debt I-Fourth Lender and Debt I-Second Lender (HCD Program, or other 3rd Lender) and Debt I-Second Lender (HCD Program, or other 3rd Lender) and Debt I-Fourth Lender TOTAL HARD DEBT SERVICE  SES OF CASH FLOW BELOW (This row also shows DSCR.)  SES OF CASH FLOW BELOW (This row also shows DSCR.)  SES OF CASH FLOW BELOW (This row also shows DSCR.)  SES THAT PRECEDE MOHOLD DEBT SERVICE IN WATERFALL elow-herbin/Passet Mgt Fee (uscombino) in lemb projects, see policy) arther Payments  non-amortizing Loan Print L- Lender 1 (select lender in comments field) referred Developer Fee (Enter amt <= Max Fee from cell 1130)	923,760  923,760  5,000  22,400  27,400  951,160  587,630  382,029  128,941  0  0  510,970  76,661  1.15	Provide additional comments here, if needed.  Annual PASS monitoring fee 62°350  from 'Commercial Op. Budget' Worksheet. Commercial to Residential allocation: 100°8  Mn DSCR: Mortgage Rate: PUPA: 14,862  Term (Years): Supportable 1st Mortgage Pmt: Supportable 1st Mortgage Amt: \$12.40  Provide additional comments here, if needed. Provide additional comments here, if needed. Provide additional commercial to Residential allocation: 100°8  PUPA: 7,984  Provide additional comments here, if needed.
DTAL OPERATING EXPENSES  Beserves/Ground Lease Base Rent/Bond Fees  round Lease Base Rent  and Monitoring Fee  piplacement Reserve Deposit  her Required Reserve Deposit  her Required Reserve Deposit  her Required Reserve 2 Deposit  guired Reserve Deposit, Commercial  Sub-total Reserves/Ground Lease Base Rent/Bond Fees  DTAL OPERATING EXPENSES (w/ Reserves/GL Base Rent/ Bond Fees  DTAL OPERATING INCOME (INCOME minus OP EXPENSES)  EBT SERVICE/MUST PAY PAYMENTS ("hard debt"/amortized loans  ard Debt I- First Lender  ard Debt I- First Lender  ard Debt I- Fourth Lender  memercial Hard Debt Service  TOTAL HARD DEBT SERVICE  SES OF CASH FLOW BELOW (This row also shows DSCR.)  SES THAT PRECEDE MOHCD DEBT SERVICE IN WATERFALL  elsow-the-ling* Asset Mgf fee (uncommon in new projects, see policy)  ritnership Management Fee (see policy for limits)  her Payments  no-amortizing Loan Print - Lender 1 (select lender in comments field)  no-amortizing Loan Print I - Lender 1 (select lender in comments field)  TOTAL PAYMENTS PRECEDING MOHCD  TOTAL PAYMENTS PRECEDING MOHCD	923,760  923,760  5,000  22,400  27,400  951,160  587,630  382,029  128,941  0  510,970  76,661  1.15	Provide additional comments here, if needed.  Annual PASS monitoring fee 62°350  from 'Commercial Op. Budget' Worksheet. Commercial to Residential allocation: 100°3  Min DSCR: Mortgage Rate: PUPA: 14,862  Term (Years): Supportable 1st Mortgage Pmt: Supportable 1st Mortgage Amt: \$12.40  Provide additional comments here, if needed. Provide additional comments here, if needed. Provide additional commercial to Residential allocation: 100°3  PUPA: 7,984  Provide additional comments here, if needed.
OTAL OPERATING EXPENSES  seserves/Ground Lease Base Rent/Bond Fees  round Lease Base Rent  and Monitoring Fee  splacement Reserve Deposit  perating Reserve Deposit  their Required Reserve 1 Deposit  their Required Reserve 2 Deposit  gequired Reserve 2 Deposit  sub-total Reserves/Ground Lease Base Rent/Bond Fees  OTAL OPERATING EXPENSES (w/ Reserves/GL Base Rent/Bond  sub-total Reserves/Ground Lease Base Rent/Bond Fees  OTAL OPERATING INCOME (INCOME minus OP EXPENSES)  EET SERVICE/MUST PAY PAYMENTS ("hard debt"/amortized loans and Debt - First Lender  and Debt - First Lender  and Debt - First Lender  and Debt - Fourth Lender  TOTAL HARD DEBT SERVICE  SES OF CASH FLOW BELOW (This row also shows DSCR.)  SES THAT PRECEDE MOHCD DEBT SERVICE IN WATERFALL  Lebow-the-line* Saset Mg/ fee (uncommon in new projects, see policy)  strestyl Management Fee (see policy for limits)  their Payments  on-amortizing Loan Print - Lender 2 (seeket lender in comments field)  on-amortizing Loan Print - Lender 1 (seeket lender in comments field)  on-amortizing Loan Print - Lender 1 (seeket lender in comments field)  on-amortizing Loan Print - Lender 1 (seeket lender in comments field)  on-amortizing Loan Print - Lender 1 (seeket lender in comments field)  on-amortizing Loan Print - Lender 1 (seeket lender in comments field)  on-amortizing Loan Print - Lender 1 (seeket lender in comments field)  on-amortizing Loan Print - Lender 1 (seeket lender in comments field)  on-amortizing Loan Print - Lender 1 (seeket lender in comments field)  on-amortizing Loan Print - Lender 1 (seeket lender in comments field)  on-amortizing Loan Print - Lender 1 (seeket lender in comments field)  on-amortizing Loan Print - Lender 1 (seeket lender in comments field)  on-amortizing Loan Print - Lender 1 (seeket lender in comments field)  on-amortizing Loan Print - Lender 1 (seeket lender in comments field)  on-amortizing Loan Print - Lender 1 (seeket lender in comments field)	923,760  923,760  5,000  22,400  27,400  951,160  587,630  0  0  0  0  510,970  76,661  1.15	Provide additional comments here, if needed.  Annual PASS monitoring fee 62°350  from 'Commercial Op. Budget' Worksheet. Commercial to Residential allocation: 100°8  Mn DSCR: Mortgage Rate: PUPA: 14,862  Term (Years): Supportable 1st Mortgage Pmt: Supportable 1st Mortgage Amt: \$12.40  Provide additional comments here, if needed. Provide additional comments here, if needed. Provide additional commercial to Residential allocation: 100°8  PUPA: 7,984  Provide additional comments here, if needed.
OTAL OPERATING EXPENSES  eserves/Ground Lease Base Rent/Bond Fees  round Lease Base Rent  ond Monitoring Fee peplacement Reserve Deposit ther Required Reserve 1 Deposit ther Required Reserve 2 Deposit equired Reserve 2 Deposit equired Reserve 2 Deposit equired Reserve 2 Deposit on Reserve 3 Deposit equired Reserve 2 Deposit equired Reserve 2 Deposit equired Reserve 3 Deposit equired Reserve 4 Deposit equired Reserve 4 Deposit equired Reserve 9 Deposit equired 1 Deposit 9 Deposit equired 9 Deposit	923,760  923,760  5,000  22,400  27,400  951,160  587,630  382,029  128,941  0  0  510,970  76,661  1.15	Provide additional comments here, if needed.  Annual PASS monitoring fee 62°350  from 'Commercial Op. Budget' Worksheet. Commercial to Residential allocation: 100°8  Mn DSCR: Mortgage Rate: PUPA: 14,862  Term (Years): Supportable 1st Mortgage Pmt: Supportable 1st Mortgage Amt: \$12.40  Provide additional comments here, if needed. Provide additional comments here, if needed. Provide additional commercial to Residential allocation: 100°8  PUPA: 7,984  Provide additional comments here, if needed.
OTAL OPERATING EXPENSES  eserves/Ground Lease Base Rent/Bond Fees  round Lease Base Rent  ond Monitoring Peep Eep Eep Eep Eleacement Reserve Deposit  perating Reserve Deposit  ther Required Reserve 1 Deposit  ther Required Reserve 2 Deposit  equired Reserve 2 Deposit  equired Reserve Peeps Reserve 2 Deposit  equired Reserve Peeps Reserve 2 Deposit  equired Reserve Deposit, Commercial  Sub-total Reserves/Ground Lease Base Rent/Bond Fees  OTAL OPERATING EXPENSES (w/ Reserves/GL Base Rent/ Bond ees)  ET OPERATING INCOME (INCOME minus OP EXPENSES)  EBT SERVICE/MUST PAY PAYMENTS ("hard debt"/amortized loans ard Debt. First Lender  ard Debt. Trist Lender  ard Debt. Trist Lender  ard Debt. Trist Lender  round Debt. Second Lender (HCD Program, or other 3rd Lender)  ard Debt. Fourth Lender  TOTAL HARD DEBT SERVICE  SES OF CASH FLOW BELDW (This row also shows DSCR.)  SES THAT PRECEDE MOHCD DEBT SERVICE IN WATERFALL  Blew-the-line* Saset Mgl fee (uncommon in new projects, see policy)  attensiby Management Fee (see policy for limits)  ther Payments  no-amortizing Loan Pmnt - Lender 1 (select lender in comments field)  on-amortizing Loan Pmnt - Lender 1 (select lender in comments field)  on-amortizing Loan Pmnt - Lender 1 (select lender in comments field)  on-amortizing Loan Pmnt - Lender 1 (select lender in comments field)  on-amortizing Loan Pmnt - Lender 1 (select lender in comments field)  on-amortizing Loan Pmnt - Lender 1 (select lender in comments field)  on-amortizing Loan Pmnt - Lender 1 (select lender in comments field)  on-amortizing Loan Pmnt - Lender 1 (select lender in comments field)  on-amortizing Loan Pmnt - Lender 1 (select lender in comments field)  on-amortizing Loan Pmnt - Lender 1 (select lender in comments field)  on-amortizing Loan Pmnt - Lender 1 (select lender in comments field)  on-amortizing Loan Pmnt - Lender 1 (select lender in comments field)  eftered Devloper Fee (Enter amt <= Max Fee from cell 1130)  TOTAL PAYMENTS PRECEDING MOHCD  Residual Receipts Calculation	923,760  923,760  5,000  22,400  27,400  951,160  587,630  382,029  128,941  0  510,970  76,661  1.15	PUPA: 14,434    Provide additional comments here, if needed.
ommercial Expenses  OTAL OPERATING EXPENSES  eserves/Ground Lease Base Rent/Bond Fees  round Lease Base Rent  ond Monitoring Fee epilacement Reserve Deposit perating Reserve Deposit ther Required Reserve 1 Deposit ther Required Reserve 2 Deposit equired Reserve 2 Deposit equired Reserve 2 Deposit government Reserve 2 Deposit diverserves/Ground Lease Base Rent/Bond Fees  OTAL OPERATING EXPENSES (w/ Reserves/GL Base Rent/Bond Fees  OTAL OPERATING EXPENSES (w/ Reserves/GL Base Rent/Bond Bees)  ET OPERATING INCOME (INCOME minus OP EXPENSES)  BET SERVICEMUST PAY PAYMENTS ("hard debt"/amortized loans and Debt. This Lender and Debt. Second Lender (HCD Program on 42% pymt. or other 2nd L and Debt. This Lender and Debt. Fourth Lender ommercial Hard Debt Service  TOTAL HARD DEBT SERVICE  SES OF CASH FLOW BELOW (This row also shows DSCR.) SES THAT PRECEDE MOHOLD DEBT SERVICE IN WATERFALL betwership. "Asset Mgt Fee (usecomion) in new projects, see policy) are the Payments on-amortizing Loan Pmrt. Lender 1 (select lender in comments field) on-amortizing Loan Pmrt. Lender 2 (select lender in comments field) efferred Developer Fee (Enter amt < Max Fee from cell 130)  TOTAL PAYMENTS PRECEDING MOHOLD  SEIDUAL RECEIPTS (CASH FLOW minus PAYMENTS  RECEDING MOHOLD  Residual Receipt Calculation  Residual Receipt Calculation  Res Project have a MOHCD Residual Receipt Obligation?	923,760  923,760  5,000  22,400  27,400  951,160  587,630  382,029  128,941  0  510,970  76,661  1.15  38,325  38,325  38,336  Yes	Provide additional comments here, if needed.  Annual PASS monitoring fee 62°350  from 'Commercial Op. Budget' Worksheet. Commercial to Residential allocation: 100°8  Mn DSCR: Mortgage Rate: PUPA: 14,862  Term (Years): Supportable 1st Mortgage Pmt: Supportable 1st Mortgage Amt: \$12.40  Provide additional comments here, if needed. Provide additional comments here, if needed. Provide additional commercial to Residential allocation: 100°8  PUPA: 7,984  Provide additional comments here, if needed.
OTAL OPERATING EXPENSES  eserves/Ground Lease Base Rent/Bond Fees  round Lease Base Rent  ond Monitoring Peep Eeposit  perating Reserve Deposit  ther Required Reserve 1 Deposit  ther Required Reserve 2 Deposit  equired Reserve Deposit  goulier Reserve Deposit  Sub-total Reserves/Ground Lease Base Rent/Bond Fees  OTAL OPERATING EXPENSES (w/ Reserves/GL Base Rent/Bond  ees)  ET OPERATING INCOME (INCOME minus OP EXPENSES)  EBT SERVICE/MUST PAY PAYMENTS ("hard debt"/amortized loans  ard Debt - Frist Lender  ard Debt - Trist Lender  ard Debt - Trist Lender  mormercial Hard Debt Service  TOTAL HARD DEBT SERVICE  SES OF CASH FLOW BELOW (This row also shows DSCR.)  SES THAT PRECEDE MOHCD DEBT SERVICE IN WATEFFALL  On-amortizing Loan Pmnt - Lender 1 (select lender in comments field)  on-amortizing Loan Pmnt - Lender 1 (select lender in comments field)  on-amortizing Loan Pmnt - Lender 1 (select lender in comments field)  on-amortizing Loan Pmnt - Lender 1 (select lender in comments field)  on-amortizing Loan Pmnt - Lender 1 (select lender in comments field)  on-amortizing Loan Pmnt - Lender 1 (select lender in comments field)  On-amortizing Loan Pmnt - Lender 1 (select lender in comments field)  On-amortizing Loan Pmnt - Lender 1 (select lender in comments field)  On-amortizing Loan Pmnt - Lender 1 (select lender in comments field)  On-amortizing Loan Pmnt - Lender 1 (select lender in comments field)  On-amortizing Loan Pmnt - Lender 1 (select lender in comments field)  On-amortizing Loan Pmnt - Lender 2 (select lender in comments field)  On-amortizing Loan Pmnt - Lender 1 (select lender in comments field)  On-amortizing Loan Pmnt - Lender 1 (select lender in comments field)  On-amortizing Loan Pmnt - Lender 2 (select lender in comments field)  On-amortizing Loan Pmnt - Lend	923,760  923,760  5,000  22,400  27,400  951,160  587,630  382,029  128,941  0  510,970  76,661  1.15  38,325  38,325  38,336  Yes Yes	Provide additional comments here, if needed.  Annual PASS monitoring fee 62°350  from 'Commercial Op. Budget' Worksheet; Commercial to Residential allocation: 100° PUPA: 428  Mortgage Rate: PUPA: 14,862  Term (Years): Supportable 1st Mortgage Pmt: Supportable 1st Mortgage Amt: \$12,40  Proposed 1st Mortgage Amt: \$7,76  PASS Market Rate Provide additional comments here, if needed.
OTAL OPERATING EXPENSES  eserves/Ground Lease Base Rent/Bond Fees  round Lease Base Rent and Monitoring Fee pelacement Reserve Deposit perating Reserve Deposit ther Required Reserve 1 Deposit ther Required Reserve 1 Deposit ther Required Reserve 2 Deposit squired Reserve 2 Deposits guired Reserve 2 Deposits diverserve 2 Deposits squired Reserve 2 Deposits diverserve 3 Deposits round Lease Base Rent/Bond Fees  OTAL OPERATING EXPENSES (w/ Reserves/GL Base Rent/Bond Fees  OTAL OPERATING INCOME (INCOME minus OP EXPENSES)  EET SERVICEMUST PAY PAYMENTS ("hard debt"/amortized loans and Debt. Filst Lender and Debt. Telt. Lender and Debt. Telt. Lender and Debt. Telt. CD Program 0.42% pymt. or other 2nd L and Debt. Thick Lender momercial Hard Debt Service  TOTAL HARD DEBT SERVICE  SES OF CASH FLOW BELOW (This row also shows DSCR.) SES THAT PRECEDE MOHOD DEBT SERVICE IN WATERFALL below-the-lin-Masset Mgt fee (usecominor in new projects, see policy) articular to the state of the program of the program on amortizing Loan Pmrt - Lender 1 (select lender in comments field) eferred Developer Fee (aka "LP Asset Mgt Fee') (see policy for limits) ther Payments on-amortizing Loan Pmrt - Lender 2 (select lender in comments field) eferred Developer Fee (aka "LP Asset Mgt Fee') (see policy for limits) feer Payments  TOTAL PAYMENTS PRECEDING MOHOD  ESIDUAL RECEIPTS (CASH FLOW minus PAYMENTS  RECEDING MOHOD)  Residual Receipts Calculation  Oes Project have a MOHCD Residual Receipt Obligation?  Ill Project Defer Developer Fee' Borrower % of Residual Receipts in Yr  Ill Project Defer Developer Fee' Borrower % of Residual Receipts in Yr  Ill Project Defer Developer Fee' Borrower % of Residual Receipts in Yr	923,760  923,760  5,000  22,400  27,400  951,160  587,630  382,029  128,941  0  510,970  76,661  1.15  38,325  38,325  38,336  Yes Yes 1 50%	Provide additional comments here, if needed.  Annual PASS monitoring fee 62°350  from 'Commercial Op. Budget' Worksheet; Commercial to Residential allocation: 100° PUPA: 428  Mortgage Rate: PUPA: 14,862  Term (Years): Supportable 1st Mortgage Pmt: Supportable 1st Mortgage Amt: \$12.40  Proposed 1st Mortgage Amt: \$7.76  PASS Market Rate Provide additional comments here, if needed.
OTAL OPERATING EXPENSES  eserves/Ground Lease Base Rent/Bond Fees  round Lease Base Rent  mod Monitoring Fee epilacement Reserve Deposit perating Reserve Deposit ther Required Reserve 1 Deposit ther Required Reserve 1 Deposit ther Required Reserve 2 Deposit equired Reserve 2 Deposit equired Reserve 2 Deposit equired Reserve 2 Deposit squired Reserve 2 Deposit of Reserves/Ground Lease Base Rent/Bond Fees  DTAL OPERATING EXPENSES (w/ Reserves/GL Base Rent/Bond ess)  ET OPERATING INCOME (INCOME minus OP EXPENSES)  EBT SERVICEMUST PAY PAYMENTS ("hard debt"/amortized loans and Debt. This Lender and Debt. This Lender and Debt. Tender (The ToProgram, or other 3rd Lender) ommercial Hard Debt Service  TOTAL HARD DEBT SERVICE  SES OF CASH FLOW BELOW (This row also shows DSCR.) SES THAT PRECEDE MOHED DEBT SERVICE IN WATERFALL ledow-the-Ime" Asset Mgt Fee (usee policy) for limits) westor Service Fee (aka T.P. Asset Mgt Fee') (see policy for limits) on-amortizing Loan Pmrt - Lender 1 (select lender in comments field) referred Developer Fee (Enter amt <= Max Fee from cell 130)  TOTAL PAYMENTS (RECEIDING MOHED  ESIDUAL RECEIPTS (CASH FLOW minus PAYMENTS  RECEDING MOHCD)  Residual Receipts Calculation  Residual Receipt Calculation  Residual Receipt Developer Fee' Ru Porject Defer Borrower of Residual Receipts in Yr  ** Work Developer Fee' Borrower of Residual Receipts in Yr  ** Work Developer Fee' Borrower of Residual Receipts in Yr  ** Work Developer Fee' Borrower of Residual Receipts in Yr  ** Worker Developer Fee' Borrower of Residual Receipts in Yr  ** Worker Developer Fee' Borrower of Residual Receipts in Yr  ** Worker Developer Fee' Borrower of Residual Receipts in Yr  ** Worker Developer Fee' Borrower of Residual Receipts in Yr  ** Worker Developer Fee' Borrower of Residual Receipts in Yr  ** Worker Developer Fee' Borrower of Residual Receipts in Yr  ** Worker Developer Fee' Borrower of Residual Receipts in Yr	923,760  923,760  5,000  22,400  27,400  951,160  587,630  382,029  128,941  0  510,970  76,661  1.15  38,325  38,325  38,336  Yes Yes 1 50%	Provide additional comments here, if needed.  Annual PASS monitoring fee 62°350  from 'Commercial Op. Budget' Worksheet; Commercial to Residential allocation: 100° PUPA: 428  Mortgage Rate: PUPA: 14,862  Term (Years): Supportable 1st Mortgage Pmt: Supportable 1st Mortgage Amt: \$12.40 Proposed 1st Mortgage Amt: \$12.40 Provide additional comments here, if needed. Pr
pommercial Expenses  DTAL OPERATING EXPENSES  asserves/Ground Lease Base Rent/Bond Fees  round Lease Base Rent  and Monitoring Person P	923,760  923,760  5,000  22,400  951,160  587,630  382,029  128,941  0  0  76,661  1.15  38,325  38,336  Yes Yes Yes 1 50%	Provide additional comments here, if needed.  Annual PASS monitoring fee 62°350  from 'Commercial Op. Budget' Worksheet: Commercial to Residential allocation: 100°9 PUPA: 428  Mortgage Rate: PUPA: 9,182  Supportable 1st Mortgage Pmt: Supportable 1st Mortgage Pmt: Supportable 1st Mortgage Pmt: Supportable 1st Mortgage Amt: \$12.40  Proposed 1st Mortgage Amt: \$12.40  PASS Market Rate Provide additional comments here, if needed. Provide additional comments here, if neede
TOTAL OPERATING EXPENSES (w/ Reserves/GL Base Rent/ Bond Fees)  NET OPERATING INCOME (INCOME minus OP EXPENSES)  DEBT SERVICE/MUST PAY PAYMENTS ("hard debt"/amortized loans radro Debt. First Lender lard Debt. Second Lender (HCD Program, o. 42% pymt, or other 2nd Lard Debt. Third Lender (Other HCD Program, or other 3rd Lender) Lard Debt. Fourth Lender  Commercial Hard Debt Service  TOTAL HARD DEBT SERVICE  DASH FLOW (NOI minus DEBT SERVICE)  USES OF CASH FLOW BELOW (This row also shows DSCR.)  USES OF CASH FLOW BELOW (This row also shows DSCR.)  USES OF CASH FLOW BELOW (This row also shows DSCR.)  USES OF CASH FLOW BELOW (This row also shows DSCR.)  USES OF CASH FLOW BELOW (This row also shows DSCR.)  USES OF CASH FLOW BELOW (This row also shows DSCR.)  USES OF CASH FLOW BELOW (This row also shows DSCR.)  USES OF CASH FLOW BELOW (This row also shows DSCR.)  USES OF CASH FLOW BELOW (This row also shows DSCR.)  USES OF CASH FLOW BELOW (This row also shows DSCR.)  USES OF CASH FLOW MATERFALL  Below-the-line* Asset Migf fee (uncommon in new projects, see policy)  Partnership Management Fee (see policy for limits)  TOTAL PAYMENTS PRECEDING MOHCD  RESIDUAL RECEIPTS (CASH FLOW minus PAYMENTS)  PRECEDING MOHCD)	923,760  923,760  5,000  22,400  27,400  951,160  587,630  0  0  0  510,970  76,661  1.15  38,325  38,325  38,336  Yes Yes 1 50% 1 50%	PUPA: 14,434    Annual PASS monitoring fee 62°350   Provide additional comments here, if needed.

Application Date: Total # Units:	6/22/2022 64		Project Name: Project Address:	629 Post 625-633 Post Street St
First Year of Operations (provide data assuming that			•	Swords to Plowshares Veterans Rights
Year 1 is a full year, i.e. 12 months of operations):	2025		Project Sponsor:	Organization
Small Sites Project				
HCD (soft debt loan) - Lender 3				0.009
Other Soft Debt Lender - Lender 4				0.00%
Other Soft Debt Lender - Lender 5				0.00%
				<u> </u>
MOHCD RESIDUAL RECEIPTS DEBT SERVICE				
MOHCD Residual Receipts Amount Due				multiplied by 100% - MOHCD's pro rata share of all soft debt
Proposed MOHCD Residual Receipts Amount to Loan F				f residual receipts proposed for loan repayment.
Proposed MOHCD Residual Receipts Amount to Residu	al Ground Leas	0	If applicable, MOHCD re-	sidual receipts amt due LESS amt proposed for loan repymt.
Proposed MOHCD Residual Receipts Amount to Replace	ement Reserve	38,336	MOHCD res rects to Rep	Res (RR) until RR balance >= 1.5 Original Capitalized RR amt.
REMAINING BALANCE AFTER MOHCD RESIDUAL F	DECEIDTE			
DEBT SERVICE	KECEIF 13	0	Total Boold Bosoints d	lue not allocated, please revise F142
DEBT SERVICE		U	rotal Resid Receipts d	ue not anocateu, piease revise r 142
NON-MOHCD RESIDUAL RECEIPTS DEBT SERVICE				
HCD Residual Receipts Amount Due		0		
Lender 4 Residual Receipts Due		Ö		
Lender 5 Residual Receipts Due		0		
Total Non-MOHCD Residual Receipts Debt Service		0	-	
REMAINDER (Should be zero unless there are				
distributions below)		0		
Owner Distributions/Incentive Management Fee		0		
Other Distributions/Uses		0		
Final Balance (should be zero)		0		

629	Post
-----	------

629 Post																	
Total # Units:	64		Voor 1	Voor 2	Voor 2	Voor 4	Voor E	Voor 6	Voor 7	Voor 0	Voor 0	Voor 10	Voor 11	Voor 12	Voor 12	Voor 14	Voor 1E
Small Sites Project			Year 1	Year 2	Year 3	Year 4	Year 5	Year 6	Year 7	Year 8	Year 9	Year 10	Year 11	Year 12	Year 13	Year 14	Year 15
_			2025	2026	2027	2028	2029	2030	2031	2032	2033	2034	2035	2036	2037	2038	2039
	% annual	Comments															
INCOME Residential - Tenant Rents	increase 2.5%	(related to annual inc assumptions)	Total 74,016	Total 75,866	77,763	<b>Total</b> 79,707	Total 81,700	Total 83,742	Total 85,836	Total 87,982	Total 90,181	Total 92,436	Total 94,747	Total 97,115	Total 99,543	Total 102,032	Total 104,583
Residential - Tenant Assistance Payments (Non-LOSP)	2.5%		1,596,576	1,636,490	1,677,403	1,719,338	1,762,321	1,806,379	1,851,539	1,897,827	1,945,273	1,993,905	2,043,752	2,094,846	2,147,217	2,200,898	2,255,920
Commercial Space	2.5%	from 'Commercial Op. Budget' Worksheet; Commercial to Residential allocation: 100%	36,012	36,912	37,835	38,781	39,751	40,744	41,763	42,807	43,877	44,974	46,098	47,251	48,432	49,643	50,884
Residential Parking	2.5%	Commercial to recordental allocation. 100 to	-	-	-	-	-	-	-	-	- 10,011	-	-		-	-	-
Miscellaneous Rent Income	2.5%			-	-			-	-	-	-	-	-	-	-	-	-
Supportive Services Income Interest Income - Project Operations	2.5%		-	-		-	-	-	-	-	-		-		-	-	
Laundry and Vending	2.5%		6,448	6,609	6,774	6,944	7,117	7,295	7,478	7,665	7,856	8,053	8,254	8,460	8,672	8,889	9,111
Tenant Charges	2.5%								-	-	-		-			-	
Miscellaneous Residential Income	2.5%	from 'Commercial Op. Budget' Worksheet;	-	-	-	-	-		-	-	-	-	-	-		-	
Other Commercial Income	2.5%	Commercial to Residential allocation: 100% Link from Reserve Section below, as	-	-	-	-	-	-	-	-	-	-	-	-	-	-	
Withdrawal from Capitalized Reserve (deposit to operating account)	n/a	applicable															
Gross Potential Income	,	E-tf	1,713,052	1,755,878	1,799,775	1,844,770	1,890,889	1,938,161	1,986,615	2,036,281	2,087,188	2,139,367	2,192,851	2,247,673	2,303,864	2,361,461	2,420,498
Vacancy Loss - Residential - Tenant Rents Vacancy Loss - Residential - Tenant Assistance Payments	n/a n/a	Enter formulas manually per relevant MOH policy; annual incrementing usually not	(7,402) (159,658)	(7,587) (163,649)	(7,776) (167,740)	(7,971)	(8,170)	(8,374)	(8,584)	(8,798)	(9,018) (194,527)	(9,244)	(9,475)	(9,712) (209,485)	(9,954) (214,722)	(10,203) (220,090)	(10,458) (225,592)
Vacancy Loss - Commercial	n/a	appropriate	(7,202)	(7,382)	(7,567)	(7,756)	(7,950)	(8,149)	(8,353)	(8,561)	(8,775)	(8,995)	(9,220)	(9,450)	(9,686)	(9,929)	(10,177)
EFFECTIVE GROSS INCOME			1,538,790	1,577,260	1,616,692	1,657,109	1,698,537	1,741,000	1,784,525	1,829,138	1,874,867	1,921,738	1,969,782	2,019,026	2,069,502	2,121,240	2,174,271
OPERATING EXPENSES Management																	
Management		1st Year to be set according to HUD															
Management Fee	3.5%	schedule. per MOHCD policy	78,120 78,120	80,854 80,854	83,684	86,613 86,613	89,644	92,782	96,029	99,390	102,869	106,470	110,196	114,053	118,045	122,176 122,176	126,452
Asset Management Fee Sub-total Management Expenses	3.370	por morrous policy	78,120 <b>156,240</b>	80,854 161,708	83,684 167,368	86,613 173,226	89,644 179,289	92,782 185,564	96,029 <b>192,059</b>	99,390 <b>198,781</b>	102,869 205,738	106,470 212,939	110,196   220,392	114,053 228,106	118,045 <b>236,089</b>	244,352	126,452 <b>252,905</b>
Salaries/Benefits															· .		
Office Salaries Manager's Salary	3.5% 3.5%		125,000	129,375	133,903 74,986	138,590 77.610	143,440	148,461 83,138	153,657 86,048	159,035 89,060	164,601 92,177	170,362 95,403	176,325 98,742	182,496 102,198	188,884	195,495 109,477	202,337 113,309
Health Insurance and Other Benefits	3.5%		70,000 62,400	72,450 64,584	66,844	69,184	80,327 71,605	74,112	76,706	79,390	92,177 82,169	95,403 85,045	98,742 88,021	91,102	105,775 94,291	97,591	101,007
Other Salaries/Benefits	3.5%		-	- 1,000 /		-	-	-	-	-			-			-	
Administrative Rent-Free Unit Sub-total Salaries/Benefits	3.5%		257,400	266,409	275,733	285,384	295,372	305,710	316,410	327,485	338,947	350,810	363,088	375,796	388,949	402,562	416,652
Administration			257,400	200,409	2/5,/33	200,304	295,372	305,710	316,410	327,405	330,947	350,610	363,066	3/5,/96	300,949	402,562	410,052
Advertising and Marketing	3.5%		-	-	-	-	-	-	-	-	-	-	-	-	-	-	-
Office Expenses	3.5%		-	-	-	-	-	-	-	-	-	-	-	-	-	-	-
Office Rent Legal Expense - Property	3.5%		10,000	10,350	10,712	11,087	11.475	11.877	12,293	12,723	13,168	13,629	14,106	14,600	15,111	15,640	16,187
Audit Expense	3.5%		10,000	10,350	10,712	11,087	11,475	11,877	12,293	12,723	13,168	13,629	14,106	14,600	15,111	15,640	16,187
Bookkeeping/Accounting Services	3.5%		-	-	-	-	-	-	-	-	-	-	-	-	-	-	
Bad Debts Miscellaneous	3.5%		-		-	-			-	-		-		- :			-
Sub-total Administration Expenses	0.070		20,000	20,700	21,425	22,174	22,950	23,754	24,585	25,446	26,336	27,258	28,212	29,199	30,221	31,279	32,374
Utilities	0.50/									T	[						
Electricity Water	3.5%		60,000 40.000	62,100 41,400	64,274 42,849	66,523 44,349	68,851 45,901	71,261 47,507	73,755 49,170	76,337 50,891	79,009 52,672	81,774 54,516	84,636 56,424	87,598 58,399	90,664 60,443	93,837 62,558	97,122 64,748
Gas	3.5%		20,000	20,700	21,425	22,174	22,950	23,754	24,585	25,446	26,336	27,258	28,212	29,199	30,221	31,279	32,374
Sewer	3.5%		40,000	41,400	42,849	44,349	45,901	47,507	49,170	50,891	52,672	54,516	56,424	58,399	60,443	62,558	64,748
Sub-total Utilities Taxes and Licenses			160,000	165,600	171,396	177,395	183,604	190,030	196,681	203,565	210,689	218,064	225,696	233,595	241,771	250,233	258,991
Real Estate Taxes	3.5%		40,120	41,524	42,978	44,482	46,039	47,650	49,318	51,044	52,830	54,679	56,593	58,574	60,624	62,746	64,942
Payroll Taxes	3.5%		-	-		-	-	-	-	-	-	-	-	-	-	-	
Miscellaneous Taxes, Licenses and Permits  Sub-total Taxes and Licenses	3.5%		10,000 <b>50,120</b>	10,350 <b>51,874</b>	10,712 <b>53,690</b>	11,087 <b>55,569</b>	11,475 <b>57,514</b>	11,877 <b>59,527</b>	12,293 <b>61,610</b>	12,723 <b>63,767</b>	13,168 <b>65,998</b>	13,629 <b>68,308</b>	14,106 <b>70,699</b>	14,600 <b>73,174</b>	15,111 <b>75,735</b>	15,640 78,385	16,187 <b>81,129</b>
Insurance				- 7-	,		- *	,-		,	,	,	-,		-,	.,	
Property and Liability Insurance	3.5%		150,000	155,250	160,684	166,308	172,128	178,153	184,388	190,842	197,521	204,435	211,590	218,995	226,660	234,593	242,804
Fidelity Bond Insurance Worker's Compensation	3.5%			- :	- :			- :	-	-			- :	- :		-	
Director's & Officers' Liability Insurance	3.5%		-	-			-	-	-	-		-	-	-	-		-
Sub-total Insurance Maintenance & Repair			150,000	155,250	160,684	166,308	172,128	178,153	184,388	190,842	197,521	204,435	211,590	218,995	226,660	234,593	242,804
Payroll	3.5%		-	- 1	- 1	- 1	-	-	-	-	- 1	- 1	- 1	- 1	-	-	-
Supplies	3.5%		-			-	-	-	-	-	-	-			-	-	
Contracts Garbage and Trash Removal	3.5%		90,000 40,000	93,150 41,400	96,410 42,849	99,785 44,349	103,277 45,901	106,892 47,507	110,633 49,170	114,505 50,891	118,513 52,672	122,661 54,516	126,954 56,424	131,397 58,399	135,996 60,443	140,756 62,558	145,683 64,748
Security Payroll/Contract	3.5% 3.5%			- 1,400				- 100,17		- 169,06				-	-		
HVAC Repairs and Maintenance	3.5%		-	-		-	-	-	-	-	-	-	-	-	-	-	-
Vehicle and Maintenance Equipment Operation and Repairs Miscellaneous Operating and Maintenance Expenses	3.5%				- :	-	-		-		-				-		-
Sub-total Maintenance & Repair Expenses	2.3.0		130,000	134,550	139,259	144,133	149,178	154,399	159,803	165,396	171,185	177,177	183,378	189,796	196,439	203,314	210,430
Supportive Services	3.5%		- 1	- 1	- 1	- 1	- 1	- 1	- 1	- 1	- 1	- 1	- 1	. 1	-	- 1	-
Commercial Expenses		from 'Commercial Op. Budget' Worksheet; Commercial to Residential allocation: 100%													_		
-		and the state of t															
TOTAL OPERATING EXPENSES PUPA (w/o Reserves/GL Base Rent/Bond Fees)			923,760 14,434	956,092	989,555	1,024,189	1,060,036	1,097,137	1,135,537	1,175,281	1,216,416	1,258,990	1,303,055	1,348,662	1,395,865	1,444,720	1,495,285
Reserves/Ground Lease Base Rent/Bond Fees				Note: Hidden coi	lumns are in bet	ween total columi	ns. To update/del	ete values in yelk	ow cells, manipula	te each cell rathe	r than dragging	across multiple co	ells.				
Ground Lease Base Rent			-	-	-	-	-	-	-	-	-	-	-	-	-	-	
Bond Monitoring Fee			5,000	5,000	5,000	5,000	5,000	5,000	5,000	5,000	5,000	5,000	5,000	5,000	5,000	5,000	5,000
Replacement Reserve Deposit Operating Reserve Deposit			22,400	22,400	22,400	22,400	22,400	22,400	22,400	22,400	22,400	22,400	22,400	22,400	22,400	22,400	22,400
Other Required Reserve 1 Deposit				-	-	-	-			-	-	-	-	-	-	-	
Other Required Reserve 2 Deposit		from Commercial Op. Budget Worksheet;	-	-	-	-	-	-	-	-	-	-	-	-	-	-	-
Required Reserve Deposit/s, Commercial		Commercial to Residential allocation: 100%	-	-	-	-	-	-	-	-	-	-	-	-	-	-	-
Sub-total Reserves/Ground Lease Base Rent/Bond Fees			27,400	27,400	27,400	27,400	27,400	27,400	27,400	27,400	27,400	27,400	27,400	27,400	27,400	27,400	27,400
TOTAL OPERATING EXPENSES (w/ Reserves/GL Base Rent/ Bond F	ees)		951,160	983,492	1,016,955	1,051,589	1,087,436	1,124,537	1,162,937	1,202,681	1,243,816	1,286,390	1,330,455	1,376,062	1,423,265	1,472,120	1,522,685
PUPA (w/ Reserves/GL Base Rent/Bond Fees)			14,862		FOC												054
NET OPERATING INCOME (INCOME minus OP EXPENSES)			587,630	593,769	599,737	605,520	611,101	616,463	621,588	626,458	631,051	635,348	639,327	642,965	646,237	649,120	651,585
DEBT SERVICE/MUST PAY PAYMENTS ("hard debt"/amortized loan	s)			Note: Hidden col	lumns are in bet	ween total column	ns. To update/del	ete values in yello	ow cells, manipula	te each cell rathe			ells.				****
Hard Debt - First Lender		Enter comments re: annual increase, etc.	382,029	382,029	382,029	382,029	382,029	382,029	382,029	382,029	382,029	382,029	382,029	382,029	382,029	382,029	382,029

Control   Cont																		
Second Second Control Contro	Small Sites Project			Year 1	Year 2	Year 3	Year 4	Year 5	Year 6	Year 7	Year 8	Year 9	Year 10	Year 11	Year 12	Year 13	Year 14	Year 15
Second Second Control Contro				0005	0000	2007	2000	0000		0004	0000	0000	2004	2005	2000		0000	0000
Mode				2025	2026	2027	2028	2029	2030	2031	2032	2033	2034	2035	2036	2037	2038	2039
Second Larger (140 Proposed		,																
March   Marc																		
Marches   Marc	Hard Debt - Second Lender (HCD Program 0.42% pymt, or other 2nd Le	enaer)		128,941	128,941	128,941	128,941	128,941	128,941	128,941	128,941	128,941	128,941	128,941	128,941	128,941	128,941	128,941
Commonweigneigneigneigneigneigneigneigneigneign		-		-	-	-	-	-	-	-	-	-	-	-	-	-	-	
March   Marc		1	from 'Commercial Op. Budget' Worksheet;	-	-	-	-	-	-	-	-	-	-	-	-	-	-	
March   Marc	Commercial Hard Debt Service		Commercial to Residential allocation: 100%															
Section   Sect																		510,970
Separate   Processes   Proce	CASH FLOW (NOI minus DEBT SERVICE)			76,661	82,799	88,767	94,550	100,131	105,493	110,618	115,488	120,081	124,378	128,357	131,995	135,267	138,150	140,615
Control Price   Application   Control Price			DSCR:	1.15	1.162	1.174	1.185	1.196	1.206	1.216	1.226	1.235	1.243	1.251	1.258	1.265	1.27	1.27
Pathwells Designed for the first cold from 15th 15th 15th 15th 15th 15th 15th 15th					Note: Hidden co	lumns are in bet	tween total colum	ns. To update/dele	ete values in yell	ow cells, manipul	ate each cell rathe	r than dragging a	across multiple o	ells.				
The content of the property				-														
Commonwed Comm		3.5%		-														
Committed   Comm			per MOHCD policy no annual increase	-														
Control   Cont		-	Enter commente re: annual increase, etc	-														
Company   Comp	Non-amortizing Loan Print - Lender 2	-		-														
## 1501.1 PROPERTY PRECEDING MONITO   5.23   4.239   4.239   4.239   4.239   4.239   4.239   5.279   5.209   5	Deferred Developer Fee (Finter amt <= May Fee from row 131)	1	Enter comments re. annual increase, etc.	38 325	/11 300	44 383	47 275	50.065	52 7/17	55 300	57 744	32 752					_	
RESIDUAL RECEPTS (CASH FRO, CM) minus PAYMENTER PRECEDING MONECO  Deep Procedule and Confort Designation (Confort Designation Confort Designation				00,020	11,000	11,000	11,210	00,000	02,111	00,000	07,711	02,702					-	
Deep   Teach   Mary   Teach	TOTAL PAYMENTS PRECEDING MONCO	,		38,325	41,399	44,383	47,275	50,065	52,747	55,309	57,744	32,752		<del></del>				
We Project Office Developer Fee Am Life Assistant Records Six Learning Developer Fee Am Life Assistant Records Six Learning Developer Fee Am Life Records Re	RESIDUAL RECEIPTS (CASH FLOW minus PAYMENTS PRECEDIN	G MOHCD)		38,336	41,399	44,383	47,275	50,065	52,747	55,309	57,744	87,329	124,378	128,357	131,995	135,267	138,150	140,615
We Project Office Developer Fee Am Life Assistant Records Six Learning Developer Fee Am Life Assistant Records Six Learning Developer Fee Am Life Records Re			Year 15 is year indicated below:															
## Research Recognite Spite - Landon Defended Production Flower Spite - Landon Defended Production Flower Spite - Landon Defended Production Spite - Landon																		
MINCE RESIDUAL RECEIPTS SERVICE  MONCH DRESIDUAL RECEIPTS CHAPTER SERVIC	1st Residual Receipts Split - Lender/Deferred Developer Fee	50% / 50%	2nd Residual Receipts Split Begins:															
MOHICD RESIDUAL RECEIPTS DEST SERVICE  ## ADMORD RESIDUAL RECEIPTS DEST	2nd Residual Receipts Split - Lender/Owner	67% / 33%	2034															
MONCO RESIDUAL RECEIPTS DEST SERVICE   100.0076    100	Max Deferred Develope	er Fee Amt (l	se for data entry above. Do not link.):	38,330	41,399	44,383												
December Research Framework Date   Proposed MCPC Residual Receipts Amount to Loan Responsed Framework   100,00%																		
MON-MORPH Processed Months to Losen Responsed Amount to Losen Responsed Months Responsed Responsed Responsed Responsed Months Responsed Response	MOHCD RESIDUAL RECEIPTS DEBT SERVICE	Debt Loans	i															
Proposed MONETCO Residual Receipts Committee Services (Freedom Committee)	MOHCD Pasidual Pacaints Amount Dua	100 00%		20 226	44 200	44 202	47 275	E0 08E	52 747	EE 200	57 744	97 220	92.010	95 571	97.007	00 170	02 100	93,744
Proposed for MCPCD Residual Receipts Amount to Register Browner for Residual Ground Loan Common Co	Brancood MOUCD Residual Receipts Amount to Lean Renovment	100.00%	loans, and WOHCD residual receipts policy		41,399		41,215	50,065	52,747	55,309	57,744	67,329	02,919	05,571			92,100	93,744
Lease   Proposed MHORD Residual Receigs Amount to Replacement   Reserve   Residual Receigs Det   Service   Residual Receigs Det   Residual Res	Proposed MOHCD Residual Receipts Amount to Residual Ground	-	D	507,031	-	44,303	-	-		-	-	-	-	-	67,997	90,176	-	
Proposed MORCD Residual Recepts Amount to Replacement Research Recepts Amount to Replacement Research Recepts Amount to Replacement Recept Recepts Amount to Replacement Recepts Amount to Recepts Amount to Replacement Recepts Amount to Recepts Date Service   0.0075				_														
NON-MOHOLD RESIDUAL RECEIPTS DEBT SERVICE				_	_	-	_			_	-	-	-	-		-	_	
MON-MON-MORE DEBIT SERVICE				38.336	41.399		_	- 1	-	-	-		82,919	85.571	_		-	93,744
Income   Proceeding Receipts   Description   Country				,	,			-				-		, .				
Liender   Residual Receipts Due		0.00%	No HCD Eineneing															
Control Non-MMCHC Residual Receipts Debt Service			NO RCD Financing	-	-	-	-	-	-	-	-	-	-	-	-		-	
Total Non-MOHOD Residual Receipts Debt Service  REMANDER (Should be zero unless there are distributions below)  Owner Debt/Endorsen/lives  This Balance (Balance of the Service Running Balance Operating Reserve Viributions)  14.499 42,786 43,998 45,099 46,090 46,000 46				-	-					-	-	-		-				-
REMANDER (Should be zero unless there are distributions below)  Owner Distributions/funcement Research Management Fee				-	-	-	-	-	-	-	-	-		-	-	-	-	
Control Operation Uses   1.84 Original Capitalized RR = \$221,311	Total Nor-morros Residual Receipts Sest Cervice			-	-	-	-	-	-	-	-	-	-	-	-	=	-	-
Control Operation Uses   1.84 Original Capitalized RR = \$221,311																		
Cher Detributions   1.5x Original Capitalized RR = \$221,311		-		-	-			-										46,872
Final Balance (should be zero)  Replacement Reserve Equating Salance Replacement Reserve Equations  Replacement Reserve Deposits  Replacement Reserve Deposits    1.50 Original Capitalized RR = \$221,311		-		-	-	-	-	-	-	-	-	-	41,459	42,786	43,998	45,089	46,050	46,872
REPLACEMENT RESERVE - RUNNING Balance Replacement Reserve Deposits Reserv		_		-														
Replacement Reserve Deposit (Small Siles Only) Replacement Reserve Deposit (Non-Operating Account) Replacement Reserve Withdrawsis  RR Running Balance  RR Running Balance  RR BalanceUnit  RR Bala	Final Balance (should be zero)			-	-	-	-	-	-	-	-	-	-	-	-	-	-	-
Replacement Reserve Deposits   Clay	REPLACEMENT RESERVE - RUNNING BALANCE		1.5x Original Capitalized RR = \$221,311															
City Share Replacement Reserve Deposits (Small Sites Only)   Replacement Reserve Deposits (Mon-Operating Account)   Replacement Reserve Deposits (Non-Operating Account)   Replacement Reserve Deposits (Non-Operating Account)   Replacement Reserve Withdrawals   RR Running Balance	Replacement Reserve Starting Balance			147,540	163,040	215,509	516,456	518,075	508,834		499,783	513,038	528,232	130,257	197,502	293,579	250,289	249,923
Replacement Reserve (North Reserve Deposits (North Reserve Withdrawals (ideal) teal to CNA)   Replacement Reserve (Withdrawals (ideal) teal to CNA)   Replacement Reserve (ideal) teal teal teal teal teal teal teal teal	Replacement Reserve Deposits	_		22,400			22,400	22,400	22,400	22,400	22,400	22,400	22,400			22,400	22,400	22,400
Replacement Reserve (North Reserve Deposits (North Reserve Withdrawals (ideal) teal to CNA)   Replacement Reserve (Withdrawals (ideal) teal to CNA)   Replacement Reserve (ideal) teal teal teal teal teal teal teal teal	City Share Replacement Reserve Deposit (Small Sites Only)			-	38,336		-	-	-	-	-	-		82,919	85,571	-	-	-
Replacement Reserve Withdrawals (ideally tied to CNA)   Replacement Reserve Withdraw		-				240,720												
Replacement Reserve Interest   Reserve Inte		-		0.000	40 501	0.770	20,472	27.040	20.202	25.052	44.207	40.504	405.004	40.400	44.050	60.040	25 402	07.040
163,040   215,509   516,456   518,075   508,834   497,239   499,783   513,08   528,232   130,257   197,502   293,579   250,289   249,923   177,		1	40/															97,246 2,723.23
OPERATING RESERVE - RUNNING BALANCE         RR Balance/Unit         \$2,547         \$3,367         \$8,070         \$8,095         \$7,769         \$7,809         \$8,016         \$8,254         \$2,035         \$3,086         \$4,587         \$3,911         \$3,905         \$2,205         \$2,005         \$3,086         \$4,587         \$3,911         \$3,905         \$2,205         \$2,005         \$3,086         \$4,587         \$3,911         \$3,905         \$2,205         \$2,005         \$3,086         \$4,587         \$3,911         \$3,905         \$2,205         \$2,005         \$3,086         \$4,587         \$3,911         \$3,905         \$2,005         \$2,005         \$3,086         \$4,587         \$3,911         \$3,905         \$2,005         \$3,005         \$3,911         \$3,905         \$2,005         \$3,005         \$3,911         \$3,905         \$2,005         \$3,005         \$3,911         \$3,905         \$3,911         \$3,905         \$3,911         \$3,905         \$3,911         \$3,905         \$3,911         \$3,905         \$3,905         \$3,910         \$3,951,90         \$3,951,90         \$3,951,90         \$3,951,90         \$3,951,90         \$3,951,90         \$3,951,90         \$3,951,90         \$3,951,90         \$3,951,90         \$3,951,90         \$3,951,90         \$3,951,90         \$3,951,90 <th< td=""><td></td><td>_</td><td>176</td><td></td><td></td><td></td><td></td><td></td><td></td><td></td><td></td><td></td><td></td><td></td><td></td><td></td><td></td><td>177.801</td></th<>		_	176															177.801
September   Comparing   Comp	no numing balance		RR Balance/Unit															\$2,778
Operating Reserve Deposits   Operating Reserve Deposits   Operating Reserve Withdrawals   Operating Reserve Withdrawals   Operating Reserve Withdrawals   Operating Reserve Mithdrawals   OR Running Balance   OR Balance as a % of Prior Yr Op Exps + Debt Service   Starting Balance   Other Reserve 1 Starting Balance   Other Reserve 1 Deposits   Other Reserve 2 Starting Balance   Other Reserve 2 Interest   Other Reserve 2 Interest   Other Reserve 2 Interest   Other Reserve 3 Interest   Other Reserve 4 Interest   Other Reserve 5 Interest   Other Reserve 5 Interest   Other Reserve 6 Interest   Other Reserve 6 Interest   Other Reserve 6 Interest	OPERATING RESERVE - RUNNING BALANCE		, a Counsel of the	-2,0.7	-0,007	-5,0.0	-0,000	27,007	,.00	,000	-3,0.0	23,20	-1,000	-5,000	- 1,007	-5,5	,000	22,770
Commonweight   Comm	Operating Reserve Starting Balance			365,532	369,188	372,880	376,608	380,375	384,178	388,020	391,900	395,819	399,777	403,775	407,813	411,891	416,010	420,170
15   3.55.32   3.691.88   3.728.80   3.766.08   3.803.75   3.841.78   3.880.20   3.991.00   3.985.19   3.997.77   4.037.75   4.078.13   4.119.91   4.190.10   4.240.00   4.240				-	-	-	-	-	-	-	-	-	-	-	-	-	-	
OR Running Balance OR Balance as a % of Prior Yr Op Exps + Debt Service  OR Balance as a % of Prior Yr Op Exps + Debt Service  OR Balance as a % of Prior Yr Op Exps + Debt Service  Other Reserve 1 Starting Balance Other Reserve 1 Deposits Other Reserve 1 Interest  Other Reserve 1 Running Balance Other Reserve 2 Starting Balance Other Reserve 2 Uniforations																		
Office Reserve 1 Starting Balance Other Reserve 2 Interest  Other Reserve 2 Deposits Other Reserve 2 Deposits Other Reserve 2 Starting Balance		_	1%															4,201.70
### OTHER RESERVE 1 - RUNNING BALANCE    Other Reserve 1 Starting Balance				369,188														424,372
Other Reserve 1 Starting Balance	OTHER RECHIRED RECEDVE 4 PHINNING RALANCE	UK Balance a	s a % or rnor Yr Up Exps + Debt Service		25.5%	25.2%	24.9%	24.6%	24.3%	24.0%	23.6%	23.3%	23.0%	22.7%	22.4%	22.0%	21.7%	21.4%
Other Reserve 1 Deposits   Other Reserve 1 Withdrawals   Other Reserve 1 Interest	Other Reserve 1 Starting Relence	7			_										_			
Other Reserve 1 Withdrawals   Other Reserve 1 Interest   Other Reserve 1 Running Balance   Other Reserve 2 Running Balance   Other Reserve 2 Starting Balance   Other Reserve 2 Starting Balance   Other Reserve 2 Deposits   Other Reserve 2 Uniformatical Starting Balance   Other Reserve 2 Withdrawals   Other Reserve 2 Uniformatical Starting Balance   Other Reserve 2 Withdrawals   Other Reserve 2 Uniformatical Starting Balance   Other Reserve 2 Withdrawals   Other Reserve 2 Uniformatical Starting Balance   Other Reserve 2 Uniformatical Starting Balance   Other Reserve 3 Withdrawals   Other Reserve 3 Uniformatical Starting Balance   Other Reserve 3 Withdrawals   Other Reserve 4 Uniformatical Starting Balance   Other Reserve 5 Uniformatical Starting Balance   Other		1												- :				
Other Reserve 1 Interest		1		_		-	-		-	-	-	-	-	-	_	-	-	_
Other Required Reserve 1 Running Balance           OTHER RESERVE 2 - RUNNING BALANCE           Other Reserve 2 Starting Balance         -         <		1																
OTHER RESERVE 2 - RUNNING BALANCE           Other Reserve 2 Starting Balance		-		-	-	-	-	-	-	-	-	-	-	-	-	-	-	-
Other Reserve 2 Starting Balance																		
Other Reserve 2 Deposits		7									1							
Other Reserve 2 Withdrawals         Other Reserve 2 Interest		+						- : +										
Other Reserve 2 Interest		1						-		-	-			-		-	-	
		1																
		-		-	-	-	-	-	-	-	-	-	-	-	-	-	-	-

#### 629 Post

Total # Units:	64						
Small Sites Project			Year 16	Year 17	Year 18	Year 19	Year 20
			2040	2041	2042	2043	2044
INCOME	% annual increase	Comments (related to annual inc assumptions)	Total	Total	Total	Total	Total
Residential - Tenant Rents	2.5%	,	107,197	109,877	112,624	115,440	118,326
Residential - Tenant Assistance Payments (Non-LOSP)	2.5%	from 'Commercial Op. Budget' Worksheet;	2,312,318	2,370,126	2,429,379	2,490,114	2,552,367
Commercial Space Residential Parking	2.5%	Commercial to Residential allocation: 100%	52,156	53,460	54,797	56,166	57,571
Miscellaneous Rent Income	2.5%		-		-	-	-
Supportive Services Income Interest Income - Project Operations	2.5%			-	-	-	-
Laundry and Vending Tenant Charges	2.5% 2.5%		9,339	9,572	9,811	10,057	10,308
Miscellaneous Residential Income	2.5%			-			-
Other Commercial Income	2.5%	from 'Commercial Op. Budget' Worksheet; Commercial to Residential allocation: 100%	-		-	-	-
Withdrawal from Capitalized Reserve (deposit to operating account)	n/a	Link from Reserve Section below, as applicable					
Gross Potential Income Vacancy Loss - Residential - Tenant Rents		Enter formulas manually per relevant MOH	2,481,010	2,543,035 (10,988)	2,606,611	2,671,776	2,738,571
Vacancy Loss - Residential - Tenant Assistance Payments	n/a	policy; annual incrementing usually not	(10,720) (231,232)	(237,013)	(11,262) (242,938)	(11,544) (249,011)	(11,833) (255,237)
Vacancy Loss - Commercial EFFECTIVE GROSS INCOME	n/a	appropriate	(10,431) 2,228,627	(10,692) 2,284,343	(10,959) 2,341,452	(11,233) 2,399,988	(11,514) 2.459.988
OPERATING EXPENSES			_,,	_,,	_,,	_,,	_,,
Management		1st Year to be set according to HUD					
Management Fee	3.5%	schedule.	130,878	135,459	140,200	145,107	150,186
Asset Management Fee Sub-total Management Expenses	3.5%	per MOHCD policy	130,878 261,757	135,459 270,918	140,200 280,400	145,107 290,214	150,186 300,372
Salaries/Benefits Office Salaries	3.5%		200 440 1	216 740	224 224	222 400	240.212
Office Salaries Manager's Salary	3.5%		209,419 117,274	216,748 121,379	224,334 125,627	232,186 130,024	240,313 134,575
Health Insurance and Other Benefits Other Salaries/Benefits	3.5% 3.5%		104,542	108,201	111,988	115,907	119,964
Administrative Rent-Free Unit	3.5%		-	-	-	-	-
Sub-total Salaries/Benefits Administration	·		431,235	446,328	461,949	478,118	494,852
Advertising and Marketing	3.5%		-	-	-	-	-
Office Expenses Office Rent	3.5%		-	-	-	-	-
Legal Expense - Property	3.5%		16,753	17,340	17,947	18,575	19,225
Audit Expense Bookkeeping/Accounting Services	3.5%		16,753	17,340	17,947	18,575	19,225
Bad Debts	3.5%		-	-	-		-
Miscellaneous  Sub-total Administration Expenses	3.5%		33,507	34,680	35,894	37,150	38,450
Utilities							
Electricity Water	3.5%		100,521 67,014	104,039 69,359	107,681 71,787	111,449 74,300	115,350 76,900
Gas	3.5%		33,507	34,680	35,894	37,150	38,450
Sewer Sub-total Utilities	3.5%		67,014 268,056	69,359 <b>277,438</b>	71,787 <b>287,148</b>	74,300 <b>297,198</b>	76,900 <b>307,600</b>
Taxes and Licenses							
Real Estate Taxes Payroll Taxes	3.5%		67,215	69,568	72,002	74,522	77,131
Miscellaneous Taxes, Licenses and Permits	3.5%		16,753	17,340	17,947	18,575	19,225
Sub-total Taxes and Licenses Insurance			83,968	86,907	89,949	93,097	96,356
Property and Liability Insurance	3.5%		251,302	260,098	269,201	278,623	288,375
Fidelity Bond Insurance Worker's Compensation	3.5%		-	-	-	-	-
Director's & Officers' Liability Insurance  Sub-total Insurance	3.5%		- 251,302	260,098	269,201	- 278,623	288,375
Maintenance & Repair			251,302	200,030	209,201	270,023	200,375
Payroll Supplies	3.5%		-	-	-	-	-
Contracts	3.5%		150,781	156,059	161,521	167,174	173,025
Garbage and Trash Removal Security Payroll/Contract	3.5%		67,014	69,359	71,787	74,300	76,900
HVAC Repairs and Maintenance	3.5%			-	-	-	-
Vehicle and Maintenance Equipment Operation and Repairs Miscellaneous Operating and Maintenance Expenses	3.5% 3.5%			-	-	-	-
Sub-total Maintenance & Repair Expenses	-		217,795	225,418	233,308	241,474	249,925
Supportive Services	3.5%	from "Commercial Op. Budget" Worksheet:	-	-	-	-	-
Commercial Expenses		Commercial to Residential allocation: 100%	-		-	-	-
TOTAL OPERATING EXPENSES PUPA (w/o Reserves/GL Base Rent/Bond Fees) Reserves/Ground Lease Base Rent/Bond Fees			1,547,620	1,601,787	1,657,849	1,715,874	1,775,930
Ground Lease Base Rent Bond Monitoring Fee	-		- 5,000	5,000	5,000	5,000	5,000
Replacement Reserve Deposit	1		22,400	22,400	22,400	22,400	22,400
Operating Reserve Deposit Other Required Reserve 1 Deposit	1		-	-	-	-	-
Other Required Reserve 2 Deposit	1	TOWN TOWNS AND THE MINISTER OF THE PROPERTY OF	-	-	-	-	-
Required Reserve Deposit/s, Commercial		rrom Commercial Op. Budget Worksneet; Commercial to Residential allocation: 100%	-	-	-	-	-
Sub-total Reserves/Ground Lease Base Rent/Bond Fees	i		27,400	27,400	27,400	27,400	27,400
TOTAL OPERATING EXPENSES (w/ Reserves/GL Base Rent/ Bond PUPA (w/ Reserves/GL Base Rent/Bond Fees) NET OPERATING INCOME (INCOME minus OP EXPENSES)			1,575,020 653,607	1,629,187 655,156	1,685,249 656,202	1,743,274 656,714	1,803,330 656,658
DEBT SERVICE/MUST PAY PAYMENTS ("hard debt"/amortized load	ns)	[					
Hard Debt - First Lender	J	Enter comments re: annual increase, etc.	382,029	382,029	382,029	382,029	571,007

MOHCD Proforma - 20 Year Cash Flow

Small Sites Project			Year 16	Year 17	Year 18	Year 19	Year 20
			2040	2041	2042	2043	2044
NCOME	% annual increase	Comments (related to annual inc assumptions)	Total	Total	Total	Total	Total
Hard Debt - Second Lender (HCD Program 0.42% pymt, or other 2nd L		Enter comments re: annual increase, etc.	128,941	128,941	128,941	128,941	TOtal
			120,941	120,941	120,941	120,941	
Hard Debt - Third Lender (Other HCD Program, or other 3rd Lender)	-	Enter comments re: annual increase, etc.  Enter comments re: annual increase, etc.	-	-	-	-	
Hard Debt - Fourth Lender	-	from 'Commercial Op. Budget' Worksheet;	-	-	-	-	
Commercial Hard Debt Service		Commercial to Residential allocation: 100%	-	-	-	-	-
TOTAL HARD DEBT SERVIC	•		510,970	510,970	510,970	510,970	571,0
CASH FLOW (NOI minus DEBT SERVICE)			142.637	144,186	145,232	145,744	85.6
JSES OF CASH FLOW BELOW (This row also shows DSCR.)		DSCR:	1.279	1.282	1.284	1.285	1
JSES THAT PRECEDE MOHCD DEBT SERVICE IN WATERFALL		DSCR.	1.279	1.202	1.204	1.203	
Below-the-line" Asset Mgt fee (uncommon in new projects, see policy)	3.5%	per MOHCD policy					
Partnership Management Fee (see policy for limits)	3.5%	per MOHCD policy					
nvestor Service Fee (aka "LP Asset Mgt Fee") (see policy for limits)	0.0.1	per MOHCD policy no annual increase					
Other Payments							
Von-amortizing Loan Pmnt - Lender 1		Enter comments re: annual increase, etc.					
Non-amortizing Loan Pmnt - Lender 2		Enter comments re: annual increase, etc.					
Deferred Developer Fee (Enter amt <= Max Fee from row 131)		,					
TOTAL PAYMENTS PRECEDING MOHO	_						
TOTAL PATIMENTS PRECEDING WORLD	,		<del></del>			<u>_</u>	
RESIDUAL RECEIPTS (CASH FLOW minus PAYMENTS PRECEDING	IG MOHCD)		142,637	144,186	145,232	145,744	85,6
Ooes Project have a MOHCD Residual Receipt Obligation?	Yes	Year 15 is year indicated below:					
Vill Project Defer Developer Fee?	Yes	2039					
st Residual Receipts Split - Lender/Deferred Developer Fee	50% / 50%	2nd Residual Receipts Split Begins:					
nd Residual Receipts Split - Lender/Owner	67% / 33%	2034					
		Jse for data entry above. Do not link.):					
·	Dist. Soft	ative Deferred Developer Fee Earned					
MOHCD RESIDUAL RECEIPTS DEBT SERVICE	Debt Loans	•					
	1	Allocation per pro rata share of all soft debt					
MOHCD Residual Receipts Amount Due	100.00%	loans, and MOHCD residual receipts policy	95,091	96,124	96,821	97,162	57,1
Proposed MOHCD Residual Receipts Amount to Loan Repayment	4		-	-	-	-	
Proposed MOHCD Residual Receipts Amount to Residual Ground	1	Proposed Total MOHCD Amt Due less Loan					
Lease		Repayment	-	-	-	-	
Proposed MOHCD Residual Receipts Amount to Replacement							
Reserve			-	-	-	-	
NON-MOHCD RESIDUAL RECEIPTS DEBT SERVICE	1						
NON-MOHCD RESIDUAL RECEIPTS DEBT SERVICE  HCD Residual Receipts Amount Due		No HCD Financing	- 1	-	-	-	
HCD Residual Receipts Amount Due Lender 4 Residual Receipts Due	0.00%	No HCD Financing	-	-	-	-	-
ICD Residual Receipts Amount Due ender 4 Residual Receipts Due ender 5 Residual Receipts Due	0.00% 0.00%	No HCD Financing		-	-	-	
HCD Residual Receipts Amount Due Lender 4 Residual Receipts Due	0.00% 0.00%	No HCD Financing	-		-	-	-
ICD Residual Receipts Amount Due ender 4 Residual Receipts Due ender 5 Residual Receipts Due Total Non-MOHCD Residual Receipts Debt Servic	0.00% 0.00%	No HCD Financing	- - - -				-
ICD Residual Receipts Amount Due ender 4 Residual Receipts Due ender 5 Residual Receipts Due	0.00% 0.00%	No HCD Financing	- - - - 47,546		- - - - - 48,411	- - - - - 48,581	28,5
ICD Residual Receipts Amount Due	0.00% 0.00%	No HCD Financing	-	-	-	-	28,5 28,5
ICD Residual Receipts Amount Due ender 4 Residual Receipts Due ender 5 Residual Receipts Due Total Non-MOHCD Residual Receipts Debt Servic REMAINDER (Should be zero unless there are distributions below)	0.00% 0.00%	No HCD Financing	47,546	- - 48,062	- 48,411	- 48,581	
ICD Residual Receipts Amount Due	0.00% 0.00%	No HCD Financing	47,546	- - 48,062	- 48,411	- 48,581	
ICD Residual Receipts Amount Due Lender 5 Residual Receipts Due Lender 5 Residual Receipts Due Total Non-MOHCD Residual Receipts Debt Servic  REMAINDER (Should be zero unless there are distributions below) Owner Distributions/Incentive Management Fee Owner Distributions/Uses Final Balance (should be zero)	0.00% 0.00%		<b>47,546</b> 47,546	- - 48,062 48,062	- 48,411 48,411	- 48,581 48,581	
ICD Residual Receipts Amount Due ender 4 Residual Receipts Due ender 5 Residual Receipts Due Total Non-MOHCD Residual Receipts Debt Servic  REMAINDER (Should be zero unless there are distributions below) Department of the Destributions/Leses Uniter Distributions/Leses Uniter Distributions/Leses Uniter Distributions/Leses REPLACEMENT RESERVE - RUNNING BALANCE	0.00% 0.00%	No HCD Financing  1.5x Original Capitalized RR = \$221,311	47,546 47,546	- 48,062 48,062	48,411 48,411	48,581 48,581	28,5
ICD Residual Receipts Amount Due ender 4 Residual Receipts Due ender 5 Residual Receipts Due Total Non-MOHCD Residual Receipts Debt Servic  REMAINDER (Should be zero unless there are distributions below) owner Distributions/Incentive Management Fee ther Distributions/Uses inal Balance (should be zero) REPLACEMENT RESERVE - RUNNING BALANCE Replacement Reserve Starting Balance	0.00% 0.00%		47,546 47,546 -	- 48,062 48,062 - 279,005	48,411 48,411 - 271,704	48,581 48,581 - 284,728	28,5
ICD Residual Receipts Amount Due ender 4 Residual Receipts Due ender 5 Residual Receipts Due Total Non-MOHCD Residual Receipts Debt Servic  REMAINDER (Should be zero unless there are distributions below) Demer Distributions/Incentive Management Fee Distributions/Uses Tinal Balance (should be zero)  REPLACEMENT RESERVE - RUNNING BALANCE Replacement Reserve Starting Balance Replacement Reserve Soposits	0.00% 0.00%		47,546 47,546 - 177,801 22,400	- 48,062 48,062	48,411 48,411	48,581 48,581	28,5
ICD Residual Receipts Amount Due ender 4 Residual Receipts Due ender 5 Residual Receipts Due Total Non-MOHCD Residual Receipts Debt Servic  REMAINDER (Should be zero unless there are distributions below) Dwner Distributions/Incentive Management Fee Ther Distributions/Uses Tinal Balance (should be zero) REPLACEMENT RESERVE - RUNNING BALANCE Replacement Reserve Starting Balance Replacement Reserve Deposits (IV) Share Replacement Reserve Deposits (Small Sites Only)	0.00% 0.00%		47,546 47,546 -	- 48,062 48,062 - 279,005	48,411 48,411 - 271,704	48,581 48,581 - 284,728	28,5
ICD Residual Receipts Amount Due ender 4 Residual Receipts Due ender 5 Residual Receipts Due Total Non-MOHCD Residual Receipts Debt Servic  REMANDER (Should be zero unless there are distributions below) buner Distributions/Incentive Management Fee bither Distributions/Uses Final Balance (should be zero)  REPLACEMENT RESERVE - RUNNING BALANCE Replacement Reserve Starting Balance Replacement Reserve Deposits Lity Share Replacement Reserve Deposit (Small Sites Only) Repayament of City Loan from Cash Out (Small Sites Only)	0.00% 0.00%		47,546 47,546 - 177,801 22,400	- 48,062 48,062 - 279,005	48,411 48,411 - 271,704	48,581 48,581 - 284,728	28,5 297,7 22,4
ICD Residual Receipts Amount Due ender 3 Residual Receipts Due ender 5 Residual Receipts Due Total Non-MOHCD Residual Receipts Debt Servic  REMAINDER (Should be zero unless there are distributions below) Duner Distributions/Incentive Management Fee Other Distributions/Uses Inal Balance (should be zero) Inal Balance (should be zero) REPLACEMENT RESERVE - RUNNING BALANCE Replacement Reserve Deposits Ity Share Replacement Reserve Deposits Ity Share Replacement Reserve Deposits Ity Share Replacement Teserve Deposits (Small Sites Only) Replacement of City Loan from Cash Out (Small Sites Only) Replacement Reserve Deposits (Non-Operating Account)	0.00% 0.00%		47,546 47,546 - 177,801 22,400	- 48,062 48,062 - - 279,005 22,400	48,411 48,411 - 271,704 22,400 -	48,581 48,581 48,581 284,728 22,400	297,7 297,4 223,7
ICD Residual Receipts Amount Due Lender 5 Residual Receipts Due Lender 5 Residual Receipts Due Total Non-MOHCD Residual Receipts Debt Servic  REMAINDER (Should be zero unless there are distributions below) Where Distributions/Incentive Management Fee Distributions/Uses Final Balance (should be zero)  REPLACEMENT RESERVE - RUNNING BALANCE Replacement Reserve Staring Balance Replacement Reserve Deposits Lity Share Replacement Reserve Deposits Lity Share Replacement Reserve Deposits (Small Sites Only) Replacement Reserve Deposits (Non-Operating Account) Replacement Reserve Deposits (Non-Operating Account) Replacement Reserve Withdrawals (ideally tied to CNA)	0.00% 0.00%		47,546 47,546 47,546 - 177,801 22,400 93,744	48,062 48,062 - 279,005 22,400	48,411 48,411 - 271,704 22,400 -	48,581 48,581 - 284,728	297, 297, 22,
ICD Residual Receipts Amount Due Lender 5 Residual Receipts Due Lender 5 Residual Receipts Due Total Non-MOHCD Residual Receipts Debt Servic  REMAINDER (Should be zero unless there are distributions below) Where Distributions/Incentive Management Fee Distributions/Uses Final Balance (should be zero)  REPLACEMENT RESERVE - RUNNING BALANCE Replacement Reserve Staring Balance Replacement Reserve Deposits Lity Share Replacement Reserve Deposits Lity Share Replacement Reserve Deposits (Small Sites Only) Replacement Reserve Deposits (Non-Operating Account) Replacement Reserve Deposits (Non-Operating Account) Replacement Reserve Withdrawals (ideally tied to CNA)	0.00%	1.5x Original Capitalized RR = \$221,311	47,546 47,546 47,546 - 177,801 22,400 93,744	- 48,062 48,062 - - 279,005 22,400	48,411 48,411 - 271,704 22,400	48,581 48,581 - - 284,728 22,400 - 12,440	297, 22, 223, 12, 3,201
ICD Residual Receipts Amount Due ender 3 Residual Receipts Due ender 5 Residual Receipts Due Total Non-MOHCD Residual Receipts Debt Servic  REMAINDER (Should be zero unless there are distributions below) buner Distributions/Incentive Management Fee Dither Distributions/Uses inal Balance (should be zero) REPLACEMENT RESERVE - RUNNING BALANCE Replacement Reserve Starting Balance Replacement Reserve Deposits Dity Share Replacement Reserve Deposit (Small Sites Only) Replacement Reserve Deposits (Non-Operating Account) Replacement Reserve Withdrawals (ideally tied to CNA)	0.00%	1.5x Original Capitalized RR = \$221,311	47,546 47,546 47,546 - 177,801 22,400 93,744 17,879 2,939.44	48,062 48,062 48,062 - 279,005 22,400 - 32,715 3,014.05	48,411 48,411 271,704 22,400 - 12,317 2,941.04	48,581 48,581 - - 284,728 22,400 - - 12,440 3,071.28	297, 22, 223, 12, 3,201 534,
ICD Residual Receipts Amount Due Lender 5 Residual Receipts Due Lender 5 Residual Receipts Due Lender 5 Residual Receipts Due Total Non-MOHCD Residual Receipts Debt Servic  REMAINDER (Should be zero unless there are distributions below) Debt Distributions/Incentive Management Fee Distributions/Incentive Management Fee Distributions/Uses Diagnostic Stripe St	0.00%	1.5x Original Capitalized RR = \$221,311	17,546 47,546 47,546 177,801 22,400 93,744 17,879 2,939,44 279,005 \$4,359	48,062 48,062 48,062 - 279,005 22,400 - 32,715 3,014.05 271,704 \$4,245	271,704 22,400 2,400 12,317 2,941,04 284,728 \$4,449	284,728 22,400 - 12,440 3,071.28 297,760 \$4,652	297, 22, 223, 12, 3,201 534, \$8,3
ICD Residual Receipts Amount Due ender 4 Residual Receipts Due ender 5 Residual Receipts Due Total Non-MOHCD Residual Receipts Debt Servic  REMAINDER (Should be zero unless there are distributions below) bener Distributions/Iuses inal Balance (should be zero)  REPLACEMENT RESERVE - RUNNING BALANCE Replacement Reserve Starting Balance Replacement Reserve Starting Balance Replacement Reserve Deposits Dity Share Replacement Reserve Deposits Dity Share Replacement Reserve Deposits Replacement Reserve Withdrawals (ideally tied to CNA) Replacement Reserve Uniterest  RR Running Balance Replacement Reserve Uniterest  RR Running Balance  RP Running Balance  RP Running Balance  RP Replacement Reserve Deposits (Non-Operating Account)  Replacement Reserve Uniterest  RR Running Balance  RP Repeating Reserve Englacement Reserve Interest  RR Running Balance	0.00%	1.5x Original Capitalized RR = \$221,311	47,546 47,546 47,546 177,801 22,400 93,744 17,879 2,939.44 279,005	48,062 48,062 - 279,005 22,400 - 32,715 3,014.05 271,704	48,411 48,411 22,400 21,217 2,941.04 284,728	48,581 48,581 284,728 22,400  12,440 3,071,28 297,760	297, 22, 223, 12, 3,201 534, \$8,3
ICD Residual Receipts Amount Due ender 5 Residual Receipts Due ender 5 Residual Receipts Due Total Non-MOHCD Residual Receipts Debt Servic  REMAINDER (Should be zero unless there are distributions below) where Distributions/Incentive Management Fee ther Distributions/Incentive Management Fee ther Distributions/Uses Tinal Balance (should be zero) REPLACEMENT RESERVE - RUNNING BALANCE Replacement Reserve Deposits It's Share Replacement Reserve Deposits It's Share Replacement Reserve Deposits It's Share Replacement Reserve Deposits (Small Sites Only) Replacement Colity Loan from Cash Out (Small Sites Only) Replacement Reserve Withdrawals (ideally tied to CNA) Replacement Reserve Withdrawals (ideally tied to CNA) Replacement Reserve Interest  RR Running Balance  DEPERATING RESERVE - RUNNING BALANCE  Deperating Reserve Deposits	0.00%	1.5x Original Capitalized RR = \$221,311	17,546 47,546 47,546 177,801 22,400 93,744 17,879 2,939,44 279,005 \$4,359	48,062 48,062 48,062 - 279,005 22,400 - 32,715 3,014.05 271,704 \$4,245	271,704 22,400 2,400 12,317 2,941,04 284,728 \$4,449	284,728 22,400 - 12,440 3,071.28 297,760 \$4,652	297, 22, 223, 12, 3,201 534, \$8,3
ICD Residual Receipts Amount Due ender 4 Residual Receipts Due ender 5 Residual Receipts Due Total Non-MOHCD Residual Receipts Debt Servic  IEMAINDER (Should be zero unless there are distributions below) bener Distributions/Leses inal Balance (should be zero) IEPLACEMENT RESERVE - RUNNING BALANCE teplacement Reserve Starting Balance teplacement Reserve Deposits Its Share Replacement Reserve Deposits (Small Sites Only) teplacement Reserve Withdrawals (ideally tied to CNA) teplacement Reserve Interest  RR Running Balance DEPERATING RESERVE - RUNNING BALANCE Deperating Reserve Starting Balance Deperating Reserve Starting Balance Deperating Reserve Starting Balance	0.00%	1.5x Original Capitalized RR = \$221,311  1.5x Original Capitalized RR = \$221,311  1%  RR Balance/Unit	47,546 47,546 177,801 22,400 93,744 17,879 2,939,44 279,005 54,359	48,062 48,062 279,005 22,400 - 32,715 3,014,05 271,704 42,245	271,704 22,400 12,317 2,341.04 284,728 34,449	284,728 22,400 12,440 3,071,28 297,760 \$4,652	297, 223, 12,4 3,201 534, \$8,3
ICD Residual Receipts Amount Due ender 4 Residual Receipts Due ender 4 Residual Receipts Due ender 5 Residual Receipts Due Total Non-MOHCD Residual Receipts Debt Servic ICEMANDER (Should be zero unless there are distributions below) where Distributions/Incentive Management Fee there Distributions/Uses inal Balance (should be zero) ICEPLACEMENT RESERVE - RUNNING BALANCE epilacement Reserve Deposits (Small Sites Only) tepayment of City Loan from Cash Out (Small Sites Only) tepayment of City Loan from Cash Out (Small Sites Only) teplacement Reserve Withdrawals (ideally tied to CNA) peraing Reserve Starting Balance (Ideal Sites Only) teplacement Reserve Withdrawals (ideally tied to CNA) teplacement Reserve Withdrawals (ideally tied to CNA) teplacement Reserve Starting Balance (Ideal Sites Only) teplacement Reserve Starting Balance (Ideal Sites Only) teplacement Reserve Starting Balance (Ideal Sites Only) teplacement Reserve Sites (Ideal Sites Only) teplacement Reserve Starting Balance (Ideal Sites Only) teplacement Reserve Sites (Ideal Sites Only) teplacement Re	0.00%	1.5x Original Capitalized RR = \$221,311	47,546 47,546 177,801 22,400 93,744 17,879 2,939,44 279,005 54,359 424,372	48,062 48,062 279,005 22,400 32,715 3,014,05 271,704 \$4,245 428,616	48,411 48,411 271,704 22,400 12,317 2,941.04 284,728 \$4,449 432,902	284,728 22,400 12,440 3,071,28 297,760 \$4,652 437,231	297, 223, 12, 3,201 534, \$8,3
ICD Residual Receipts Amount Due ender 4 Residual Receipts Due ender 4 Residual Receipts Due ender 5 Residual Receipts Due Total Non-MOHCD Residual Receipts Debt Servic India Non-MOHCD Residual Receipts India Non-MOHCD Residual Resid	0.00%	1.5x Original Capitalized RR = \$221,311  1%  RR Balance/Unit	47,546 47,548 177,801 22,400 93,744 17,879 2,939,44 279,005 54,359 424,372 4,243,72 428,616	48,062 48,062 279,005 22,400 32,715 3,014.06 271,704 \$4,245 428,616 4,286.16 432,902	48,411 48,411 271,704 22,400 1,2,317 2,941,04 284,728 4,449 432,902 4,329,02 437,231	48,581 49,581 284,728 22,400 12,440 3,071,28 297,760 4,652 437,231 4,372,31 441,603	28,3 297,7 22,4 223,3,201 534,4 \$8,3 441,4 4,416 446,4
ICD Residual Receipts Amount Due ender 4 Residual Receipts Due ender 4 Residual Receipts Due ender 5 Residual Receipts Due Total Non-MOHCD Residual Receipts Debt Servic ICEMAINDER (Should be zero unless there are distributions below) where Distributions/Uses inal Balance (should be zero) ICEMAINDER (Should Balance (splacement Reserve Edeplacement Reserve Deposits (Small Sites Only) tepayment of City Loan from Cash Out (Small Sites Only) tepayment of City Loan from Cash Out (Small Sites Only) tepacement Reserve Weights (Non-Operating Account) teplacement Reserve Wilhdrawals (ideally tied to CNA) teplacement Reserve Wilhdrawals (i	0.00%	1.5x Original Capitalized RR = \$221,311  1.5x Original Capitalized RR = \$221,311  1%  RR Balance/Unit	47,546 47,546 177,801 22,400 93,744 17,879 2,939,44 279,005 54,359 424,372	48,062 48,062 279,005 22,400 32,715 3,014,05 271,704 \$4,245 428,616	48,411 48,411 271,704 22,400 12,317 2,941.04 284,728 \$4,449 432,902	284,728 22,400 12,440 3,071,28 297,760 \$4,652 437,231	28,3 297,7 22,4 223,3,201 534,4 \$8,3 441,4 4,416 446,4
ICD Residual Receipts Amount Due ender 4 Residual Receipts Due ender 4 Residual Receipts Due ender 5 Residual Receipts Due Total Non-MOHCD Residual Receipts Debt Servic Total Non-MOHCD Residual Receipts Debt Servic EMAINDER (Should be zero unless there are distributions below) where Distributions/Incentive Management Fee other Distributions/Uses inal Balance (should be zero)  IEPLACEMENT RESERVE - RUNNING BALANCE (eplacement Reserve Starting Balance (splacement Reserve Starting Balance (splacement Reserve Deposits (Small Sites Only) (eplacement Reserve Deposits (Non-Operating Account) (eplacement Reserve Deposits (Non-Operating Account) (eplacement Reserve Withdrawals (deally lied to CNA) (eplacement Reserve Withdrawals (deally lied to CNA) (eplacement Reserve Vithdrawals (deally lied to CNA) (eplacement Reserve Deposits (Position Reserve Withdrawals (Position Reserve Withdrawals (Position Reserve Interest (Position Reserve I	0.00%	1.5x Original Capitalized RR = \$221,311  1%  RR Balance/Unit	47,546 47,548 177,801 22,400 93,744 17,879 2,939,44 279,005 54,359 424,372 4,243,72 4,243,72 42,816 21,1%	48,062 48,062 279,005 22,400 271,705 30,114,04 \$4,245 428,616 432,902 20,8%	48,411 48,411 271,704 22,400 12,317 2,941.04 284,728 4,449 432,902 432,902 437,231 20,4%	48,581 48,581 284,728 22,400 12,440 3,071,28 297,760 \$4,652 437,231 4,372,31 4,372,31 441,603 20,1%	28,3 297,7 22,4 223,3,201 534,4 \$8,3 441,4 4,416 446,4
ICD Residual Receipts Amount Due ender 4 Residual Receipts Due ender 4 Residual Receipts Due ender 5 Residual Receipts Due Total Non-MOHCD Residual Receipts Debt Servic ICEMAINDER (Should be zero unless there are distributions below) bytemer Distributions/Uses inal Balance (should be zero) ICEMAINDER (Should Balance epilacement Reserve Edeposits (Small Sites Only) epayment of City Loan from Cash Out (Small Sites Only) epayment of City Loan from Cash Out (Small Sites Only) epalacement Reserve Deposits (Non-Operating Account) teplacement Reserve Withdrawals (Ideally tied to CNA) teplacement Reserve Withdrawals (Ideally tied to CNA) teplacement Reserve Starting Balance (Deparating Reserve Starting Balance (Deparating Reserve Starting Balance (Deparating Reserve Withdrawals (Deally ICEMAIN EDEPARATING PROBLEM (STARTING PROBLEM EDEPARATING PROBLEM EDE	0.00%	1.5x Original Capitalized RR = \$221,311  1%  RR Balance/Unit	47,546 47,546 177,801 22,400 93,744 279,005 54,359 424,372 424,372 42,4366 21,1%	48,062 46,062 279,005 22,400 32,715 3,014.05 271,704 \$4,245 428,616 428,902 20.8%	48,411 48,411 271,704 22,400 2,941,04 284,728 34,449 432,902 437,231 20,4%	48,581 49,581 284,728 22,400 12,440 3,071,28 297,760 4,652 437,231 4,372,31 441,603	28,5 297,7 22,4
ICD Residual Receipts Amount Due ender 4 Residual Receipts Due ender 4 Residual Receipts Due ender 5 Residual Receipts Due ender 5 Residual Receipts Due Total Non-MOHCD Residual Receipts Debt Servic ICEMAINDER (Should be zero unless there are distributions below) where Distributions/Incentive Management Fee thirther Distributions/Uses inal Balance (should be zero) ICEPLACEMENT RESERVE - RUNNING BALANCE (eplacement Reserve Deposits (Small Sites Only) (eplacement Reserve Deposits (Small Sites Only) (eplacement Reserve Deposits (Non-Operating Account) (eplacement Reserve Withdrawals (ideally tied to CNA) (eplacement Reserve Withdrawals (ideally tied to CNA) (eplacement Reserve Uniterest (Inc.) (PERATING RESERVE - RUNNING BALANCE (EPPERATING RESERVE - RUNNING BALANCE (EPPERATING RESERVE WITHDRAWALS) (EPPERATING RESERV	0.00%	1.5x Original Capitalized RR = \$221,311  1%  RR Balance/Unit	47,546 47,548 177,801 22,400 93,744 17,879 2,939,44 279,005 54,359 424,372 4,243,72 4,243,72 42,816 21,1%	48,062 48,062 279,005 22,400 271,705 30,114,04 \$4,245 428,616 432,902 20,8%	48,411 48,411 271,704 22,400 12,317 2,941.04 284,728 4,449 432,902 432,902 437,231 20,4%	48,581 48,581 284,728 22,400 12,440 3,071,28 297,760 \$4,652 437,231 4,372,31 4,372,31 441,603 20,1%	28,5 297,1 22,4 223,1 12,5 3,201 534,5 \$8,3 441,4
ICD Residual Receipts Amount Due ender 4 Residual Receipts Due ender 5 Residual Receipts Due ender 5 Residual Receipts Due Total Non-MOHCD Residual Receipts Debt Servic Total Non-MOHCD Residual Receipts Debt Servic Residual Residual Receipts Debt Servic Residual Residua	0.00%	1.5x Original Capitalized RR = \$221,311  1%  RR Balance/Unit	47,546 47,546 177,801 22,400 93,744 279,005 54,359 424,372 424,372 42,4366 21,1%	48,062 46,062 279,005 22,400 32,715 3,014.05 271,704 \$4,245 428,616 428,902 20.8%	48,411 48,411 271,704 22,400 2,941,04 284,728 34,449 432,902 437,231 20,4%	48,581 48,581 284,728 22,400 12,440 3,071,28 297,760 \$4,652 437,231 4,372,31 4,372,31 441,603 20,1%	28,5 297,1 22,4 223,1 12,5 3,201 534,5 \$8,3 441,4
ICD Residual Receipts Amount Due ender 4 Residual Receipts Due ender 5 Residual Receipts Due ender 5 Residual Receipts Due Total Non-MOHCD Residual Receipts Debt Servic Residual Receipts Due Total Non-MOHCD Residual Receipts Debt Servic Residual Receipts Due Total Non-MOHCD Residual Receipts Debt Servic Residual Receipts Debt Servic Residual Receipts Debt Servic Residual Residua	0.00% 0.00%	1.5x Original Capitalized RR = \$221,311  1%  RR Balance/Unit	47,546 47,546 177,801 22,400 93,744 279,005 54,359 424,372 424,372 42,4366 21,1%	48,062 46,062 279,005 22,400 32,715 3,014.05 271,704 \$4,245 428,616 428,902 20.8%	48,411 48,411 271,704 22,400 2,941,04 284,728 34,449 432,902 437,231 20,4%	48,581 48,581 284,728 22,400 12,440 3,071,28 297,760 \$4,652 437,231 4,372,31 4,372,31 441,603 20,1%	28,3 297,7 22,4 223,3,201 534,4 \$8,3 441,4 4,416 446,4
ICD Residual Receipts Amount Due ender 4 Residual Receipts Due ender 5 Residual Receipts Due ender 6 Residual Receipts Due Total Non-MOHCD Residual Receipts Debt Servic  IEMAINDER (Should be zero unless there are distributions below) bwner Distributions/Loses inal Balance (should be zero)  IEPLACEMENT RESERVE - RUNNING BALANCE teplacement Reserve Starting Balance teplacement Reserve Starting Balance teplacement Reserve Deposits ittly Share Replacement Reserve Deposits (Small Sites Only) teplacement Reserve Deposits (Small Sites Only) teplacement Reserve Deposits (Non-Operating Account) teplacement Reserve Withdrawals (ideally tied to CNA) teplacement Reserve Withdrawals (ideally tied to CNA) teplacement Reserve Withdrawals (ideally tied to CNA) perating Reserve Starting Balance DEPERATING RESERVE - RUNNING BALANCE Deperating Reserve Starting Balance Deperating Reserve Starting Balance Deperating Reserve Withdrawals Deperating Reserve Starting Balance  OTHER REQUIRED RESERVE 1 - RUNNING BALANCE Ditter Reserve 1 Starting Balance  OTHER REQUIRED RESERVE 1 - RUNNING BALANCE Ditter Reserve 1 Starting Balance  OTHER REQUIRED RESERVE 1 - RUNNING BALANCE  Ditter Reserve 1 Utility Balance  Other Reserve 1 Starting Balance  Other Reserve 1 Withdrawals  Other Reserve 1 Running Balance  Other Reserve 1 Interest  Other Required Reserve 1 Running Balance	0.00% 0.00%	1.5x Original Capitalized RR = \$221,311  1%  RR Balance/Unit	47,546 47,546 177,801 22,400 93,744 279,005 54,359 424,372 424,372 42,4366 21,1%	48,062 46,062 279,005 22,400 32,715 3,014.05 271,704 \$4,245 428,616 428,902 20.8%	48,411 48,411 271,704 22,400 2,941,04 284,728 34,449 432,902 437,231 20,4%	48,581 48,581 284,728 22,400 12,440 3,071,28 297,760 \$4,652 437,231 4,372,31 4,372,31 441,603 20,1%	28,3 297,7 22,4 223,3,201 534,4 \$8,3 441,4 4,416 446,4
ICD Residual Receipts Amount Due ender 4 Residual Receipts Due ender 4 Residual Receipts Due ender 5 Residual Receipts Due Total Non-MOHCD Residual Receipts Debt Servic Total Non-MOHCD Residual Receipts Debt Servic Residual Resi	0.00% 0.00%	1.5x Original Capitalized RR = \$221,311  1%  RR Balance/Unit	47,546 47,546 177,801 22,400 93,744 17,879 2,939.44 279,005 54,559 424,372 42,452,72 42,452,72 42,11%	48,062 46,062 279,005 22,400 32,715 3,014.05 271,704 \$4,245 428,616 428,902 20.8%	48,411 48,411 271,704 22,400 12,317 2,941,04 284,728 54,449 432,902 437,231 20,4%	48,581 48,581 284,728 22,400 12,440 3,071,28 297,760 \$4,652 437,231 4,372,31 4,372,31 441,603 20,1%	297, 223, 12, 3,201 534, \$8.3
ICD Residual Receipts Amount Due ender 4 Residual Receipts Due ender 4 Residual Receipts Due ender 5 Residual Receipts Due Total Non-MOHCD Residual Receipts Debt Servic Total Non-MOHCD Residual Receipts Debt Servic Service	0.00% 0.00%	1.5x Original Capitalized RR = \$221,311  1%  RR Balance/Unit	47,546 47,546 177,801 22,400 93,744 279,005 54,359 424,372 424,372 42,4366 21,1%	48,062 48,062 279,005 22,400 3,014.05 271,704 \$4,245 428,616 432,902 20.8%	48,411 48,411 271,704 22,400 2,941,04 284,728 34,449 432,902 437,231 20,4%	48,581 48,581 284,728 22,400 12,440 3,071,28 297,760 \$4,652 437,231 4,372,31 4,372,31 441,603 20,1%	297, 223, 12, 3,201 534, \$8.3
ICD Residual Receipts Amount Due ender A Residual Receipts Due ender 4 Residual Receipts Due ender 5 Residual Receipts Due Total Non-MOHCD Residual Receipts Debt Servic Total Non-MOHCD Residual Receipts Debt Servic Remains and Provided Receipts Debt Servic Remains Reserved Remains Receipts Debt Servic Remains Reserved Remains Reserved Remains Reserved Replacement Reserve Starting Balance Replacement Reserve Starting Balance Replacement Reserve Deposits (Small Sites Only) Replacement Reserve Deposits (Non-Operating Account) Replacement Reserve Pelposits (Non-Operating Account) Replacement Reserve Pelposits (Non-Operating Account) Replacement Reserve Pelposits (Non-Operating Reserved Reposits Reserved Reserved Reposits Reserved Reser	0.00% 0.00%	1.5x Original Capitalized RR = \$221,311  1%  RR Balance/Unit	47,546 47,546 177,801 22,400 93,744 17,879 2,939.44 279,005 54,559 424,372 42,452,72 42,452,72 42,11%	48,062 46,062 279,005 22,400 32,715 3,014.05 271,704 \$4,245 428,616 428,902 20.8%	48,411 48,411 271,704 22,400 12,317 2,941,04 284,728 54,449 432,902 437,231 20,4%	48,581 48,581 284,728 22,400 12,440 3,071,28 297,760 \$4,652 437,231 4,372,31 4,372,31 441,603 20,1%	297, 223, 12, 3,201 534, \$8.3
ICD Residual Receipts Amount Due ender 4 Residual Receipts Due ender 4 Residual Receipts Due ender 5 Residual Receipts Due Total Non-MOHCD Residual Receipts Debt Servic Total Non-MOHCD Residual Receipts Debt Servic Residual Reserve Debt Debt Debt Debt Debt Debt Debt Deb	0.00% 0.00%	1.5x Original Capitalized RR = \$221,311  1%  RR Balance/Unit	47,546 47,546 177,801 22,400 93,744 17,879 2,939.44 279,005 54,559 424,372 42,452,72 42,452,72 42,11%	48,062 48,062 279,005 22,400 3,014.05 271,704 \$4,245 428,616 432,902 20.8%	48,411 48,411 271,704 22,400 12,317 2,941,04 284,728 54,449 432,902 437,231 20,4%	48,581 48,581 284,728 22,400 12,440 3,071,28 297,760 \$4,652 437,231 4,372,31 4,372,31 441,603 20,1%	28,5 297,1 22,4 223,1 12,5 3,201 534,5 \$8,3 441,4
ICD Residual Receipts Amount Due ender A Residual Receipts Due ender 4 Residual Receipts Due ender 5 Residual Receipts Due Total Non-MOHCD Residual Receipts Debt Servic Total Non-MOHCD Residual Receipts Debt Servic Remains and Provided Receipts Debt Servic Remains Reserved Remains Receipts Debt Servic Remains Reserved Remains Reserved Remains Reserved Replacement Reserve Starting Balance Replacement Reserve Starting Balance Replacement Reserve Deposits (Small Sites Only) Replacement Reserve Deposits (Non-Operating Account) Replacement Reserve Pelposits (Non-Operating Account) Replacement Reserve Pelposits (Non-Operating Account) Replacement Reserve Pelposits (Non-Operating Reserved Reposits Reserved Reserved Reposits Reserved Reser	0.00% 0.00%	1.5x Original Capitalized RR = \$221,311  1%  RR Balance/Unit	47,546 47,546 177,801 22,400 93,744 17,879 2,939.44 279,005 54,559 424,372 42,452,72 42,452,72 42,11%	48,062 48,062 279,005 22,400 3,014.05 271,704 \$4,245 428,616 432,902 20.8%	48,411 48,411 271,704 22,400 12,317 2,941,04 284,728 54,449 432,902 437,231 20,4%	48,581 48,581 284,728 22,400 12,440 3,071,28 297,760 \$4,652 437,231 4,372,31 4,372,31 441,603 20,1%	28,5 297,1 22,4 223,1 12,5 3,201 534,5 \$8,3 441,4

4 of 4

### MOHCD - DEVELOPMENT & OPERATING BUDGET PROFORMA TEMPLATE -- INSTRUCTIONS

Last Mod 5/27/2022 2.68

This file may open in Protected view. If the warning message below appears, click "Enable Editing" in order to proceed.



This file contains macros. When first opening the file, the Security Warning below may first appear. Click "Enable Content" in order to use macros.

This workbook contains worksheets colored red (Instructions), blue (data entry), and green (output only - no data entry). Data entry is allowed only in the yellow highlighted cells on the blue worksheets. Instructions are also provided in the data entry worksheets. Throughout the workbook, red error messages will appear if data has not been correctly entered. Once corrected, red error messages will disappear.

### **DATA ENTRY WORKSHEETS**

## Worksheet: 1.GeneralProjectInfo

Begin here. Input to this worksheet will flow into the other worksheets in this file. Therefore, it is very important that this worksheet is completed with all errors fixed before moving onto the other blue worksheets. This worksheet collects general project information, information about target populations, rental subsidies, as well as project financing information. If applicable, be sure to select the local funding program (Small Sites or LOSP) at the top of the page. This will ensure that the appropriate format of the following worksheets is displayed for data entry and printing.

Project Neighborhood Supervisorial District, and Real Estate Districts should be identified using the San Francisco Property Information Map here: https://sfplanninggis.org/PIM/

### Worksheet: 2.Utilities&OtherIncome

Next, enter assumptions about utilities and other project income here. Input to this worksheet will flow into the other worksheets in this file.

### Worksheets: 3a.NewProj-Rent&UnitMix/3b.ExistingProj-RentRoll

Fill out only one worksheet, not both. For new developments, provide rent and unit information on the worksheet "3a.New Proj-Rent&UnitMix".

For existing developments, provide rent and unit information on the worksheet "3b.ExistingProj-RentRoll". Input to these worksheets will flow into the other worksheets in this file.

### Worksheets: 4a.PredevS&U/4b.PermanentS&U

Complete either "4a.PredevS&U" or "4b.PermanentS&U" depending on the funding requested. Insert the number of bedrooms on the top right of the "Sources & Uses" worksheet. Then, insert the names of any Other Sources of funding besides MOHCD, in the yellow highlighted cells, to the right of the "MOHCD" column. If needed for a permanent financing request, insert additional columns for sources and uses.

Use the line items to describe all the uses of funds proposed to be paid by each identified Source. Use the "Comments" column to describe how the amounts are derived, i.e., whether the costs are estimated or bid and provide any other relevant information which justifies the budgeted expenses, such as cost per square foot, an applicable percentage of other costs (e.g. construction contingency as a percentage of construction costs), or an estimated number of work hours. Explain any costs that are not consistent with MOHCD underwriting guidelines.

### **Worksheet: 4c.Commercial Sources and Uses**

If the project does not have a commercial component, skip this worksheet. Insert the number of commercial spaces on the top right of the "Sources & Uses" worksheet. Then, insert the descriptions of each commercial space, the gross square footage, and the names of the commercial development srouces, in the yellow highlighted cells.

### Worksheet: 5.CommOp.Budget

If the project does not have a commercial component, skip this worksheet. If the project has a commercial component, enter a full year of budget data, annual increase assumptions, comments, and 20-year cashflow in the worksheet. Use the drop-down menu in cell C2 to control how much Net Commerical Revenue is contributed to the Residential Operating Budget. (100% is default, select another choice only if allowed by MOHCD policy.)

## Worksheet: 6.1stYrOpBudget

Enter a full year of budget data, regardless of the projected start month. Data flows automatically from this worksheet into the "20Yr-Details" worksheet. Note that some data will be pulled from the worksheets 1, 2, 3, and 5, if applicable. Red error messages will appear if debt service comments have not been provided. Once corrected, red error

Supply comments explain how proposed costs were estimated or derived, what assumptions were made, what other projects were the costs based on. Please also provide comments to explain any formulas used.

For LOSP projects, if Shelter+Care (S+C) subsidy is anticipated, 100% of S+C Subsidy should be allocated to LOSP units, per LOSP program guidelines.

## Worksheet: 7a.20YrDetails

Column F can be used to provide the rate of annual increase for bduget line items. Default rates have are autopopulated.

Reserves/Ground Lease Base Rent/Bond Fees and hard debt service autopopulate based on 1st Year data entry. Update as needed. Note: Hidden columns are in between total columns. To update/delete values in yellow cells, manipulate each cell rather than dragging across multiple cells. Enter uses of cash flow that preceded MOHCD debt service in water fall for years 2-20.

Lastly, be sure to provide the starting balance, withdrawals, and interest earnings for the Replacement Reserve, Operating Reserve, and any other required reserves.

Supply comments explain how proposed costs were estimated or derived, what assumptions were made, what other projects were the costs based on. Please also provide comments to explain any formulas used.

## Worksheet: 8. Developer Fee Calculation

This tab should be completed last. Input the developer fee amounts allowed under MOHCD's Developer Fee Policy in rows 1 through 7. If the project does not have a commercial component, clear contents in Cell D9 and rows 29-32.

In Cell D44, input the tax credit rate assumed in the proforma. Identify if the project is in a QCT/DDA in cell C45.

## **Small Sites Program ONLY - Worksheet: CNA**

The CNA worksheet is split into two main categories, "Common Area" and "Units." Input improvements in clearly delineated subcategories, e.g. Electrical, Structural, Plumbing, Exterior, Interior, Grounds and by individual unit numbers. These subcategories should be bolded and/or in CAPS to clarify the division between them. Use "Item" column to list proposed improvements. Use "Description" column to provide a more detailed description of items in the "Item" column, i.e. any details about the materials to be used, whether the item will be replaced or repaired, rationale for timing or treatment of individual scope items, etc. Use the "Add Comment" button to leave a comment anywhere in the document. Include the report name and page # of each scope item in the "Report Section #" column for reference. The worksheet will tabulate the immediate needs scope and 10-year total which can be linked to tab 4b.PermanentS&U and each subsequent year which are automatically included in tab 7.20YrDetails as withdrawals from the project's replacement reserves.

## PASS Program ONLY - Worksheets: 9a.PASS/9d.Refi

Worksheet **9a.PASS** is used to size a PASS loan and the associated fees. The resulting outputs (e.g. Loan Amount, Annual Payment Amount, Origination Fee, Compliance Montoring Fees, Loan Servicing Fees, etc.) should be subsequently input in 1.GeneralProjectInfo, 4bPermS&U, and 6.1stYrOpBudget as necessary.

Worksheet **9d.Refi** is an analytical tool to evaluate a future refinancing and the capitalization of reserves over the next 20 years.

## **OUTPUT WORKSHEETS**

## **Worksheet: 20YrSummary**

Summarizes the worksheet "7.20YrDetails".

### LOSP Projects ONLY - Worksheet: ExhibitsA1&A2 LOSP Funding and Disbursement schedules.

## PASS Projects ONLY - Worksheets: 9b.MR\_Amort/9c.BMR\_Amort

PASS Market Rate Note and Below Market Rate Note amortization schedules

## **OTHER NOTES**

Protection: All of the worksheets in this workbook are "protected"; most of the cells are locked. The protection prevents users from overriding formulas and ensures that all projects are analyzed uniformly.

Printing: The worksheets have been formatted for optimal printing on MOHCD printers. Some worksheets are setup to print on legal-size paper. Please do not change the print settings without first conferring with the MOHCD staff with whom you are working. To avoid creating problems when MOHCD staff need to print, typically the best approach is to change the print settings on a copy of the file.

MOHCD's Annual Monitoring Report ("AMR") has been designed in parallel with this Operating Budget Proforma. Please review the latest version of the AMR if you have any questions or concerns about how your project's Operating Budget Actuals will be analyzed in the future.

				G	ENERAL I	PROJECT IN	NFORMATI	ION			
Applicat	ion Date			6/22/2022	]				Current	AMI/Rent Year:	2022
	f Operations			2025							
1St Won	th of Operat	ions (1-12)		3	J						
		_	for (select only of			Financing is	-		Local Funding		
_	Construction ing Developr		Complete 'Exis Rent Roll' Shee			✓ Permaner	•	ment/Construction	LOSP Program	ogra∏ PASS Prog m	gram
DROBO	SED DEVEL	ODMENT				_	-		J		
Project I	SED DEVEL Name	OPMENT		Project Sti	reet #	Project Stree	t Name	Project Street Suf	ffix (St/Ave/etc.)	Project Zip Co	de
629 Post		l	C	Natural at		Post Street	Incitation To				94109
Tenderlo	Neighborho <sub>in</sub>	oa	Supervisorial D	district 3	Real Estate	DISTRICT	Building Ty Midrise (40-	7 <b>pe</b> 85', or 4-6 stories)	Gross SF	18,056	# Floors
Total Un		# of Affordak		Occupanc		Supportive H		Transitional Hous	ing?	If Transitional,	
# Comm	64 Units	Comm SF	Project Sponso	SRO/MRO or (parent er		Yes P)	Ownership	Yes Type	Property Own	er	30
2			Swords to Plows	shares Vete	rans Rights (	Organization	Non Profit C	orporation	Swords to Plov	vshares Veterans	
Steve Cu	/ Owner Cou ulbertson	ntact Name	Property Owne Deputy Director	er Contact 1	itle	Property Own Deputy Direct		Email ncisco Programs ar		er Contact Pho	one
PROPOS	SED UNIT D	ISTRIBUTION				OPULATION					
		I number of unite estricted units, if				rsons within each that qualify for mo		ed to be served:		ase provide summa proposed to be se	•
manager	uritis, aria urire	estricted driits, ii	any.			e the individual ir				es an existing bu	
		Propos	ed # Units	% of	Families					t 420 Eddy Stree	
Unit Typ SRO	es	include N	/Igr's Unit(s)	1	Persons with Homeless P					9 Transitional SF Os for at-risk and	
Studio			18	4		Physically Disa	bled		homeless vete	rans. This combi	ned program
1 BR				0%	Developmer	ntally Disabled			•	ed at 629 Post St al and permanent	
2 BR 3 BR					Seniors Persons with	h Substance Al	buse		options for chro	onically and at-ris	sk of
4 BR				0%	Domestic Vi	iolence Survivo				rans. The Transi he Safe Haven a	
5 BR Total Un	14-		60		Veterans			62	barrier, housing		ind are low-
Total Un	iits	Total Units does	62 not match Total Units	•	Formerly Ind Transition-A	carcerated .ged Youth ("T/	<b>ΑΥ")</b>				
	T FINANCII										
								l soft debt lenders. Ler rmation for all columns			
								Financing Table is r	not completed.		
								Repayment	Annual Payment	Notes	
					First		Hard	Terms	Amount	(please note an	y anticipate
Lien	Lender (and	-	Total Funding	Interest Rate	Repymt Due Date	Maturity Date	Debt/Soft Debt/Both	(select from drop down)	(or N/A, if not	changes to repa	ayment
Order 1	Program if a MOHCD SS	<del></del>	Amount 30,385,225			24 month term			applicable) N/A	obligations)	
2											
3											
5											
<u>6</u> 7											
8											
9											
10	То	tal Funding:	\$30,385,225								
		_									
								Enter Repymt Terms!			
Does t	he project		Acquisition cost m	inus the pres	ent value of 55	5 years of ground	d lease base		Doos the resis	ot hove hall bears	
	I have HCD	No	rent payments. (Ti worksheet 6, I134	his data inforr	ms the pro rata	a split of residual			Federal	ct have/will have Funding?	No
	incing? SED RENTA	L SUBSIDIES	·	-1136 IOI dela		•	ROUND LEA	SE INFORMATION			
			v each rental subsidy	type.				CII Residual Receip		ent obligation?	No
LOSP	Danad Cantin	- O			\^/:   4b a mai			Davidanas Faa as	al tha nafana		
,	Based-Sectio Based-Sectio	n 8 n 8 (Mod Reh	ab SRO)		•	•	•	e Developer Fee, an splits? (See Develor			No
,		(Select if any PB	,			eceipts split for	•				
	3-Voucher					•		distribution to all soft			0%
HOPWA PRAC - 2					% of Resid	dual Receipts a	available for d	distribution to Owner	:		100%
PRAC -					]						
S+C				20							
VASH HOME T	ВА			16	-						
	HCHV from	VA		21	]						
					Dese AAVIII o		a MOULOD (C	Oll managed to a con-			NI s
					oes/vvill thטטן	ie project nave	a MOHCD/C	CII ground lease?			No
					Does/Will th	ne project have	a non-MOHO	CD/OCII ground leas	se?		No
					If yes, e	nter Lessor na	me:				

Must Pay	Residual		
Base Rent	Rent	Annual Rent	
Amount:	Amount:	Amount:	0

#### **UTILITIES AND OTHER PROJECT INCOME**

629 Post Small Sites Project
Application Date: 6/22/2022

#### **UTILITY ALLOWANCE**

For each utility type below, select either "Tenant" or "Owner" and the type of utility source, as applicable. The selections will automatically calculate the total utility allowance by unit type, and will be used in the calculation of "Max Tenant Paid Rent" in the "New Devt - Rent & Unit Mix" and "Existing Devt - Rent Roll" worksheets.

If using a engineer calculated utility allowance, select "Owner" for all utility types, and enter in calculated utility allowance directly in the row "Other".

Utility		Who Pays?	Туре							
Allowance Year:	2022	(select from dro	p down menu)	SRO	Studio	1BR	2BR	3BR	4BR	5BR
Heating*		Owner		0	0	0	0	0	0	0
Cooking*		Owner		0	0	0	0	0	0	0
Other Electric*		Owner		0	0	0	0	0	0	0
Water Heating*		Owner		0	0	0	0	0	0	0
Other: (please describe)										
Total Utility Allowance				0	0	0	0	0	0	0

Utility Allowances approved for the San Francisco Housing Authority, effective 8/31/2021:

#### OTHER PROJECT INCOME

Please use the tables below to provide detailed information about other projected monthly residential and commercial income. The information provided below will link to income line items in the 1st year Operating Budget worksheet.

**Residential Parking** 

No. of Tenant Rental Spaces	
Monthly Income Per Space	
Monthly Residential Parking Income	0
Annual Residential Parking Income	0

#### Miscellaneous Rent Income

In the table below, enter each type of anticipated rent-related income not already included in the calculation of gross rental income.

Miscellaneous Rent Income Source	Amount
Monthly Miscellaneous Rent Income	0
Annual Miscellaneous Rent Income	0

No. of Units Using Central Laundry	
Weekly Assumed Income Per Unit	
Annual Total Laundry Income	0

Interest Income - Project Operations

Interest Income Source	Amount
Monthly Interest Income	0
Annual Interest Income - Project Operations	0

**Tenant Charges** 

Tenant Charges Source	Amount
Monthly Tenant Charges	0
Annual Tenant Charges Income	0

#### **Miscellaneous Residential Income**

In the table below, itemize other revenue proposed to be generated by the project and not already included in other income line items. Do not include misc. rent-related income below; enter those under Miscellaneous Rent Income.

Miscellaneous Residential Income Source	Amount
Monthly Misc Residential Income	0
Annual Misc Residential Income	0

#### **Other Commercial Income**

In the table below, enter each type of anticipated Other Monthly

Other Commercial Income Source	Amount
Monthly Other Commercial Income	0
Annual Commercial income	0

629 Post

Skip this worksheet!

Small Sites Project

Application Date: 6/22/2022
Current AMI/Rent Year: 2022
Utility Allowance Year: 2022

#### **RESTRICTED UNITS - NO RENTAL SUBSIDY**

In the four tables below, enter information for restricted units that will not receive any rental subsidy. Use one table for each AMI/rent limit level proposed for the project. First select the applicable income limit and corresponding regulatory agency that sets the Applicable Rent Limit. Enter the number of units at the selected AMI level. The table will automatically populate with the current Maximum Gross Rent and Utility Allowance. After reviewing the Maximum Gross Rent, then enter the Proposed Tenant Paid Rents based on the most restrictive funder that are at or below the MOHCD Maximum Tenant Paid Rent.

Note that TCAC is an available Applicable Rent Limit for analytical purposes only. The final version of the proforma must be based on MOHCD AMI/rent levels

levels.				· ·		<u> </u>				
Income Limit (% AMI) (select from drop down)	Applicable Rent Limit (select from drop down)	Unit Type	No. of Units	Max Gross Rent	Less Utility Allowance	Max Tenant Paid Rent	Proposed Tenant Paid Rent (most restrictive)	Monthly Income at Proposed Tenant Paid Rents	Monthly Income at Maximum Tenant Paid Rents	Name of Most Restrictive Funder
		SRO								
		Studio								
		1BR								
		2BR								
		3BR								
		4BR								
		5BR								
Subtotal:			0					0	0	
la a a mar I imit	Applicable						Proposed Tenant Paid	Monthly Income at	Monthly Income at	

Income Limit (% AMI)	Applicable Rent Limit (select from			Max Gross	Less Utility	Max Tenant	Proposed Tenant Paid Rent (most	Monthly Income at Proposed Tenant Paid	Monthly Income at Maximum Tenant Paid	Name of Most Restrictive
(select from drop down)	drop down)	Unit Type	No. of Units	Rent	Allowance	Paid Rent	restrictive)	Rents	Rents	Funder
		SRO								
		Studio								
		1BR								
		2BR								
		3BR								
		4BR								
		5BR								
Subtotal:			0					0	0	

Income Limit (% AMI) (select from drop down)	Applicable Rent Limit (select from drop down)	Unit Type SRO	No. of Units	Max Gross Rent	Less Utility Allowance	Max Tenant Paid Rent	Proposed Tenant Paid Rent (most restrictive)	Monthly Income at Proposed Tenant Paid Rents		Name of Most Restrictive Funder
	Ļ	Studio								
		1BR								
		2BR								
		3BR								
		4BR								
		5BR								
Subtotal:			0					0	0	

Income Limit (% AMI) (select from drop down)	Applicable Rent Limit (select from drop down)	Unit Type SRO	No. of Units	Max Gross Rent	Less Utility Allowance	Max Tenant Paid Rent	Proposed Tenant Paid Rent (most restrictive)	Monthly Income at Proposed Tenant Paid Rents		Name of Most Restrictive Funder
		Studio								
		1BR								
		2BR								
		3BR								
		4BR		·		·		·		
		5BR								
Subtotal:			0					0	0	

			-							
Income Limit (% AMI) (select from drop down)	Applicable Rent Limit (select from drop down)	Unit Type SRO	No. of Units	Max Gross Rent	Less Utility Allowance	Max Tenant Paid Rent	Proposed Tenant Paid Rent (most restrictive)	Monthly Income at Proposed Tenant Paid Rents	Monthly Income at Maximum Tenant Paid Rents	Name of Most Restrictive Funder
		Studio								
		1BR								
		2BR								
		3BR								
		4BR								
		5BR								
Subtotal:			0					0	0	
Income Limit (% AMI) (select from drop down)	Applicable Rent Limit (select from drop down)	Unit Type	No. of Units	Max Gross Rent	Less Utility Allowance	Max Tenant Paid Rent	Proposed Tenant Paid Rent (most restrictive)	Monthly Income at Proposed Tenant Paid Rents	Monthly Income at Maximum Tenant Paid Rents	Name of Most Restrictive Funder
		SRO								
		Studio								
		1BR								
		2BR								
		3BR								
		4BR								
		5BR								

0

MOHCD AMI equivalent

### **RENT AND UNIT MIX INFORMATION - NEW CONSTRUCTION PROJECTS ONLY**

Skip this worksheet!

Application Date: 6/22/2022

Current AMI/Rent Year: 2022

Utility Allowance Year: 2022 629 Post Small Sites Project

0

**Total Restricted Non-Subsidy Units:** 

Subtotal: 0 0 0 Total Monthly Tenant Paid Rent from Non-Rental Subsidy Units: **AVG Tenant Paid Rent expressed as** 

629 Post

Skip this worksheet!

2022

Utility Allowance Year:

Small Sites Project Application Date: 6/22/2022 Current AMI/Rent Year: 2022

### **RESTRICTED UNITS - WITH RENTAL SUBSIDY**

In the four tables below, only enter information for restricted units that <u>will receive rental subsidy</u>. Use one table for each AMI/rent limit level with subsidized units. First select the applicable income limit and Subsidy Program. Enter the Monthly Contract Rent set by the subsidy program selected. Then, enter the Estimated Tenant Paid Rent for the applicable unit size. Tenant Assistance Payment will automatically calculate as Monthly Contract Rent minus Estimated Tenant Paid Rent. Enter the number of units at the selected AMI level and subsidy program. Please also provide any notes to describe the calculation of the Tenant Assistance Payments.

<u>For LOSP Projects</u> - leave "Monthly Contract Rent" blank, and enter Estimated Tenant Paid Rent and Number of Units. The amount of LOSP subsidy is calculated on the 1st Year and 20-Year Operating Budget worksheets.

	Operating Bu									
							Monthly	Monthly		
			Monthly	Fatimated	Tenant		Income at	Income from		
Income Limit	Annliaghla		Contract	Estimated Tenant Paid	Assistance		Estimated Tenant Paid	Tenant Assistance	Monthly Income from	
(% AMI) (select from drop down)	Applicable Rent Limit	Unit Type	Rent (per unit)	Rent	Payment (per unit)	No. of Units	Rents	Payments		Tenant Assistance Payment Notes
(Select from drop down)	Kent Linit	SRO	(per unit)	Kent	(per arm)	NO. OF OTHER	Kents	0	<u> </u>	Terrain Assistance Layment Notes
		Studio			0			0		
Subsidy Program:		1BR			0			0		
(select from drop down)		2BR			0			0		
		3BR			0			0		
		4BR			0			0		
Subtotal		5BR			0	0	0	0		
Subtotal								<u> </u>		
							Monthly	Monthly		
			Monthly		Tenant		Income at	Income from		
Income Limit	Applical-I-		Contract	Estimated	Assistance		Estimated	Tenant	Monthly	
(% AMI) (select from drop down)	Applicable Rent Limit	Unit Type	Rent (per unit)	Tenant Paid Rent	Payment (per unit)	No. of Units	Tenant Paid Rents	Assistance Payments	Income from Contract	Tenant Assistance Payment Notes
(Select Horn Grop down)	Nem Limit	SRO	(per unit)	IVEIII	(per unit)	140. Of Office	I/GIII/2	Payments 0		Tonant Assistance Fayineilt Notes
	<u> </u>	Studio			0			0		
Subsidy Program:		1BR			0			0		
(select from drop down)		2BR			0			0		
		3BR			0			0		
		4BR			0			0		
2.14.4.1		5BR			0			0		
Subtotal						0	0	0	0	
			Gross				Monthly	Monthly		
			Monthly		Tenant		Income at	Income from		
Income Limit			Contract	Estimated	Assistance		Estimated	Tenant	Monthly	
(% AMI)	Applicable		Rent	Tenant Paid			Tenant Paid	Assistance	Income from	
(select from drop down)	Rent Limit	Unit Type SRO	(per unit)	Rent	(per unit)	No. of Units	Rents	Payments		Tenant Assistance Payment Notes
		Studio			U					
Subsidy Program:								0		
					0			0		
(select from drop down)		1BR 2BR								
		1BR 2BR 3BR			0 0 0			0 0 0		
		1BR 2BR 3BR 4BR			0 0 0 0			0 0 0 0		
(select from drop down)		1BR 2BR 3BR			0 0 0			0 0 0 0 0		
		1BR 2BR 3BR 4BR			0 0 0 0	0	0	0 0 0 0		
(select from drop down)		1BR 2BR 3BR 4BR			0 0 0 0	0	0	0 0 0 0 0		
(select from drop down)		1BR 2BR 3BR 4BR			0 0 0 0	0	0	0 0 0 0 0		
(select from drop down)		1BR 2BR 3BR 4BR			0 0 0 0	0	0 Monthly	0 0 0 0 0		
(select from drop down)		1BR 2BR 3BR 4BR	Monthly		0 0 0 0	0		0 0 0 0 0 0	0	
(select from drop down)  Subtotal  Income Limit		1BR 2BR 3BR 4BR	Monthly Contract	Estimated	0 0 0 0 0 0	0	Monthly Income at Estimated	0 0 0 0 0 0 0 0 Monthly Income from Tenant	Monthly	
Subtotal  Income Limit (% AMI)	Applicable	1BR 2BR 3BR 4BR 5BR	Contract Rent	<b>Tenant Paid</b>	O O O O O O Tenant Assistance Payment		Monthly Income at Estimated Tenant Paid	0 0 0 0 0 0 0 0 Monthly Income from Tenant Assistance	Monthly Income from	
(select from drop down)  Subtotal  Income Limit	Applicable Rent Limit	1BR 2BR 3BR 4BR 5BR	Contract		Tenant Assistance Payment (per unit)	0 No. of Units	Monthly Income at Estimated	Monthly Income from Tenant Assistance Payments	Monthly Income from Contract	Tenant Assistance Payment Notes
Subtotal  Income Limit (% AMI)		1BR 2BR 3BR 4BR 5BR	Contract Rent	<b>Tenant Paid</b>	Tenant Assistance Payment (per unit)		Monthly Income at Estimated Tenant Paid	Monthly Income from Tenant Assistance Payments	Monthly Income from Contract	Tenant Assistance Payment Notes
Subtotal  Income Limit (% AMI) (select from drop down)		1BR 2BR 3BR 4BR 5BR  Unit Type SRO Studio	Contract Rent	<b>Tenant Paid</b>	Tenant Assistance Payment (per unit) 0 0 0 0 0 0 0 0 0 0 0 0 0 0 0 0		Monthly Income at Estimated Tenant Paid	Monthly Income from Tenant Assistance Payments	Monthly Income from Contract	Tenant Assistance Payment Notes
Income Limit (% AMI) (select from drop down)  Subsidy Program:		1BR 2BR 3BR 4BR 5BR	Contract Rent	<b>Tenant Paid</b>	Tenant Assistance Payment (per unit)		Monthly Income at Estimated Tenant Paid	Monthly Income from Tenant Assistance Payments 0	Monthly Income from Contract	Tenant Assistance Payment Notes
Subtotal  Income Limit (% AMI) (select from drop down)		1BR 2BR 3BR 4BR 5BR  Unit Type SRO Studio 1BR 2BR 3BR	Contract Rent	<b>Tenant Paid</b>	Tenant Assistance Payment (per unit)  0 0 0 0 0 0 0 0 0 0 0 0 0		Monthly Income at Estimated Tenant Paid	Monthly Income from Tenant Assistance Payments	Monthly Income from Contract	Tenant Assistance Payment Notes
Income Limit (% AMI) (select from drop down)  Subsidy Program:		1BR 2BR 3BR 4BR 5BR  Unit Type SRO Studio 1BR 2BR 3BR 4BR	Contract Rent	<b>Tenant Paid</b>	Tenant Assistance Payment (per unit)  0 0 0 0 0 0 0 0 0 0 0 0 0 0 0		Monthly Income at Estimated Tenant Paid	0 0 0 0 0 0 0 0 0 Monthly Income from Tenant Assistance Payments 0 0 0	Monthly Income from Contract	Tenant Assistance Payment Notes
Income Limit (% AMI) (select from drop down)  Subsidy Program: (select from drop down)		1BR 2BR 3BR 4BR 5BR  Unit Type SRO Studio 1BR 2BR 3BR	Contract Rent	<b>Tenant Paid</b>	Tenant Assistance Payment (per unit)  0 0 0 0 0 0 0 0 0 0 0 0 0 0	No. of Units	Monthly Income at Estimated Tenant Paid Rents	0 0 0 0 0 0 0 0 0 Monthly Income from Tenant Assistance Payments 0 0 0	Monthly Income from Contract	
Income Limit (% AMI) (select from drop down)  Subsidy Program:		1BR 2BR 3BR 4BR 5BR  Unit Type SRO Studio 1BR 2BR 3BR 4BR	Contract Rent	<b>Tenant Paid</b>	Tenant Assistance Payment (per unit)  0 0 0 0 0 0 0 0 0 0 0 0 0 0 0		Monthly Income at Estimated Tenant Paid	0 0 0 0 0 0 0 0 0 Monthly Income from Tenant Assistance Payments 0 0 0	Monthly Income from Contract	
Income Limit (% AMI) (select from drop down)  Subsidy Program: (select from drop down)		1BR 2BR 3BR 4BR 5BR  Unit Type SRO Studio 1BR 2BR 3BR 4BR	Contract Rent	<b>Tenant Paid</b>	Tenant Assistance Payment (per unit)  0 0 0 0 0 0 0 0 0 0 0 0 0 0 0	No. of Units	Monthly Income at Estimated Tenant Paid Rents	0 0 0 0 0 0 0 0 0 Monthly Income from Tenant Assistance Payments 0 0 0	Monthly Income from Contract	
Income Limit (% AMI) (select from drop down)  Subsidy Program: (select from drop down)		1BR 2BR 3BR 4BR 5BR  Unit Type SRO Studio 1BR 2BR 3BR 4BR	Contract Rent	<b>Tenant Paid</b>	Tenant Assistance Payment (per unit)  0 0 0 0 0 0 0 0 0 0 0 0 0 0 0	No. of Units	Monthly Income at Estimated Tenant Paid Rents	0 0 0 0 0 0 0 0 0 Monthly Income from Tenant Assistance Payments 0 0 0	Monthly Income from Contract	
Income Limit (% AMI) (select from drop down)  Subsidy Program: (select from drop down)		1BR 2BR 3BR 4BR 5BR  Unit Type SRO Studio 1BR 2BR 3BR 4BR	Contract Rent	<b>Tenant Paid</b>	Tenant Assistance Payment (per unit)  0 0 0 0 0 0 0 0 0 0 0 0 0 0 0	No. of Units	Monthly Income at Estimated Tenant Paid Rents	0 0 0 0 0 0 0 0 0 Monthly Income from Tenant Assistance Payments 0 0 0 0 0	Monthly Income from Contract	
Income Limit (% AMI) (select from drop down)  Subsidy Program: (select from drop down)		1BR 2BR 3BR 4BR 5BR  Unit Type SRO Studio 1BR 2BR 3BR 4BR	Contract Rent (per unit)	<b>Tenant Paid</b>	Tenant Assistance Payment (per unit)  0 0 0 0 0 0 0 0 0 0 0 0 0 0	No. of Units	Monthly Income at Estimated Tenant Paid Rents	0 0 0 0 0 0 0 0 0 Monthly Income from Tenant Assistance Payments 0 0 0	Monthly Income from Contract	
Subtotal  Income Limit (% AMI) (select from drop down)  Subsidy Program: (select from drop down)  Subtotal		1BR 2BR 3BR 4BR 5BR  Unit Type SRO Studio 1BR 2BR 3BR 4BR	Contract Rent	<b>Tenant Paid</b>	Tenant Assistance Payment (per unit)  0 0 0 0 0 0 0 0 0 0 0 0 0 0 0	No. of Units	Monthly Income at Estimated Tenant Paid Rents  0	0   0   0   0   0   0   0   0   0   0	Monthly Income from Contract	
Income Limit (% AMI) (select from drop down)  Subsidy Program: (select from drop down)  Subtotal  Income Limit (% AMI)	Rent Limit  Applicable	1BR 2BR 3BR 4BR 5BR   Unit Type SRO Studio 1BR 2BR 3BR 4BR 5BR	Contract Rent (per unit)  Monthly	Tenant Paid Rent  Estimated Tenant Paid	Tenant Assistance Payment (per unit)  0 0 0 Tenant Assistance Assistance	No. of Units	Monthly Income at Estimated Tenant Paid Rents  0  Monthly Income at Estimated Tenant Paid	Monthly Income from Control Co	Monthly Income from Contract  Monthly Income from Contract	
Subtotal  Income Limit (% AMI) (select from drop down)  Subsidy Program: (select from drop down)  Subtotal	Rent Limit	1BR 2BR 3BR 4BR 5BR  Unit Type SRO Studio 1BR 2BR 3BR 4BR 5BR	Contract Rent (per unit)  Monthly Contract	Tenant Paid Rent	Tenant Assistance Payment (per unit)  Tenant Assistance Payment (per unit)	No. of Units	Monthly Income at Estimated Tenant Paid Rents  0  Monthly Income at Estimated	Monthly Income from Continuous Assistance Payments Oncome from Tenant Assistance Oncome from Oncome from Oncome from Oncome from Tenant Assistance Payments	Monthly Income from Contract  Monthly Income from Contract	
Income Limit (% AMI) (select from drop down)  Subsidy Program: (select from drop down)  Subtotal  Income Limit (% AMI)	Rent Limit	1BR 2BR 3BR 4BR 5BR  Unit Type SRO Studio 1BR 2BR 3BR 4BR 5BR  Unit Type SRO	Monthly Contract Rent	Tenant Paid Rent  Estimated Tenant Paid	Tenant Assistance Payment (per unit)  O  Tenant Assistance Payment (per unit)  O  O  O  O  O  O  O  O  O  O  O  O  O	No. of Units	Monthly Income at Estimated Tenant Paid Rents  0  Monthly Income at Estimated Tenant Paid	Monthly Income from OOOOOOOOOOOOOOOOOOOOOOOOOOOOOOOOOOOO	Monthly Income from Contract  Monthly Income from Contract	
Subtotal  Income Limit (% AMI) (select from drop down)  Subsidy Program: (select from drop down)  Subtotal  Income Limit (% AMI) (select from drop down)	Rent Limit	1BR 2BR 3BR 4BR 5BR  Unit Type SRO Studio 1BR 2BR 3BR 4BR 5BR  5BR  Unit Type SRO Studio	Monthly Contract Rent	Tenant Paid Rent  Estimated Tenant Paid	Tenant Assistance Payment (per unit)  O  O  O  O  O  O  O  O  O  O  O  O  O	No. of Units	Monthly Income at Estimated Tenant Paid Rents  0  Monthly Income at Estimated Tenant Paid	Monthly Income from Tenant Assistance Payments  Monthly Income from Tenant Assistance Payments  Monthly Income from Tenant Assistance Payments	Monthly Income from Contract  Monthly Income from Contract	
Income Limit (% AMI) (select from drop down)  Subsidy Program: (select from drop down)  Subtotal  Income Limit (% AMI) (select from drop down)  Subsidy Program:	Rent Limit	1BR 2BR 3BR 4BR 5BR  Unit Type SRO Studio 1BR 2BR 3BR 4BR 5BR  SBR  Unit Type SRO Studio 1BR	Monthly Contract Rent	Tenant Paid Rent  Estimated Tenant Paid	Tenant Assistance Payment (per unit)  O  Tenant Assistance Payment (per unit)  O  O  O  O  O  O  O  O  O  O  O  O  O	No. of Units	Monthly Income at Estimated Tenant Paid Rents  0  Monthly Income at Estimated Tenant Paid	Monthly Income from Co	Monthly Income from Contract  Monthly Income from Contract	
Income Limit (% AMI) (select from drop down)  Subsidy Program: (select from drop down)  Subtotal  Income Limit (% AMI)	Rent Limit	1BR 2BR 3BR 4BR 5BR  Unit Type SRO Studio 1BR 2BR 3BR 4BR 5BR  Unit Type SRO Studio 1BR 2BR	Monthly Contract Rent	Tenant Paid Rent  Estimated Tenant Paid	Tenant Assistance Payment (per unit)  O  Tenant Assistance Payment  O  O  O  O  O  O  O  O  O  O  O  O  O	No. of Units	Monthly Income at Estimated Tenant Paid Rents  0  Monthly Income at Estimated Tenant Paid	Monthly Income from Tenant Assistance Payments  O O O O O O O O O O O O O O O O O O	Monthly Income from Contract  Monthly Income from Contract	
Income Limit (% AMI) (select from drop down)  Subsidy Program: (select from drop down)  Subtotal  Income Limit (% AMI) (select from drop down)  Subsidy Program:	Rent Limit	1BR 2BR 3BR 4BR 5BR  Unit Type SRO Studio 1BR 2BR 3BR 4BR 5BR  Unit Type SRO Studio 1BR 2BR 3BR 4BR 5BR	Monthly Contract Rent	Tenant Paid Rent  Estimated Tenant Paid	Tenant Assistance Payment (per unit)  O  O  O  O  O  O  O  O  O  O  O  O  O	No. of Units	Monthly Income at Estimated Tenant Paid Rents  0  Monthly Income at Estimated Tenant Paid	Monthly Income from Tenant Assistance Payments  0 0 0 0 0 0 0 0 0 0 0 0 0 0 0 0 0 0	Monthly Income from Contract  Monthly Income from Contract	
Subtotal  Income Limit (% AMI) (select from drop down)  Subsidy Program: (select from drop down)  Subtotal  Income Limit (% AMI) (select from drop down)	Rent Limit	1BR 2BR 3BR 4BR 5BR  Unit Type SRO Studio 1BR 2BR 3BR 4BR 5BR  Unit Type SRO Studio 1BR 2BR	Monthly Contract Rent	Tenant Paid Rent  Estimated Tenant Paid	Tenant Assistance Payment (per unit)  O  Tenant Assistance Payment  O  O  O  O  O  O  O  O  O  O  O  O  O	No. of Units	Monthly Income at Estimated Tenant Paid Rents  0  Monthly Income at Estimated Tenant Paid	Monthly Income from Tenant Assistance Payments  O O O O O O O O O O O O O O O O O O	Monthly Income from Contract  Monthly Income from Contract	
Subtotal  Income Limit (% AMI) (select from drop down)  Subsidy Program: (select from drop down)  Subtotal  Income Limit (% AMI) (select from drop down)	Rent Limit	1BR 2BR 3BR 4BR 5BR  Unit Type SRO Studio 1BR 2BR 3BR 4BR 5BR  Unit Type SRO Studio 1BR 2BR 3BR 4BR 5BR	Monthly Contract Rent	Tenant Paid Rent  Estimated Tenant Paid	Tenant Assistance Payment (per unit)  O  O  O  O  O  O  O  O  O  O  O  O  O	No. of Units	Monthly Income at Estimated Tenant Paid Rents  0  Monthly Income at Estimated Tenant Paid	Monthly Income from Tenant Assistance Payments  Monthly Income from Tenant Assistance Payments  O  O  O  O  O  O  O  O  O  O  O  O  O	Monthly Income from Contract  Monthly Income from Contract	Tenant Assistance Payment Notes

629 Post

Small Sites Project

Skip this worksheet!

Application Date: 6/22/2022

Current AMI/Rent Year: 2022

							Utility Al	lowance Year:	2022	
Income Limit (% AMI) (select from drop down)	Applicable Rent Limit	Unit Type	Monthly Contract Rent (per unit)	Estimated Tenant Paid Rent	Tenant Assistance Payment (per unit)	No. of Units	Monthly Income at Estimated Tenant Paid Rents	Monthly Income from Tenant Assistance Payments	Monthly Income from	Tenant Assistance Payment Notes
		SRO			0			0		,
		Studio			0			0		
Subsidy Program:		1BR			0			0		
(select from drop down)		2BR			0			0		
		3BR			0			0		
		4BR			0			0		
		5BR			0			0		
Subtotal						0	0	0	0	

0

**Total Restricted Units with Rent Subsidy:** 

Total Monthly Income From Rent-Subsidized Units:

Tenant Paid Tenant Asst. Rent Payments 0

AVG Tenant Paid Rent expressed as MOHCD AMI equivalent

629 Post

Skip this worksheet!

Small Sites Project

Application Date: 6/22/2022
Current AMI/Rent Year: 2022
Utility Allowance Year: 2022

					Utility Allowance Year: 2022
UNRESTRICTED UNITS					RENTAL INCOME SUMMARY
In the table below, enter in informati	ion for non-restr	icted units. Re	ents entered be	elow will	Monthly Tenant Paid Rental Income - Restricted Units
flow into the calculation of total Tena	ant Rents in the	1st Year Open	rating Budget.		Tenant Paid Rent from Restricted Non-Subsidy Units 0
				Monthly	Tenant Paid Rent from Restricted Subsidized Units
				Income at	Subtotal Monthly Tenant Paid Rent - Restricted Units
			Proposed	Proposed	Monthly Tenant Paid Rental Income - Unrestricted Units
Unrestricted Units			Tenant	Tenant	Tenant Paid Rent from Unrestricted Units 0
(indicate if Mgr's unit)	Unit Size	No. of Units	Paid Rent	Paid Rents	Total Monthly Tenant Paid Rental Income - Restricted and Unrestricted Units 0
Manager Unit				0	Total Annual Tenant Paid Rental Income - Restricted and Unrestricted Units (O138 x 12)
Manager Unit				0	Annual Tenant Paid Rent - Rent Adjustments:
Manager Unit					Rent adjustments are not typically applicable. If rent adjustment is entered, please provide description
Non-Mgr Unit	SRO			0	of rent adjustment here.
Non-Mgr Unit	Studio			0	
Non-Mgr Unit	1BR			0	Total Residential Tenant Paid Rents (Annual Rental Income + Rent Adjustments): 0
Non-Mgr Unit	2BR			0	(Number above will link to 1st Year Op. Budget, cell F9)
Non-Mgr Unit	3BR			0	Income from Tenant Assistance Payments
Non-Mgr Unit	4BR			0	Monthly Income from Tenant Assistance Payments 0
Non-Mgr Unit	5BR			0	Annual Income from Tenant Assistance Payments (O147 x 12)
Total for Unre	stricted Units:	0		0	(Number above will link to 1st Year Op. Budget, cell F10)

SUMMARY OF PROPOSED UNIT TY	YPES BY INCOME CATEGORIE	<u> </u>		
Unit distribution by AMI level will automatch the total numbers provided in the	o-populate when detailed informat the Proposed Unit Distribution tab	ion is entered above. No data entry is needed in the ta le above, red error messages will appear. When unit i n error message, please check with MOHCD asset m	information above has been correc	
	Restricte	d Units - No Subsidy		
	Total Restricted Units - No			
Unit Types	Subsidy			
SRO	0			
Studio	0			
1BR	0			
2BR	0			
3BR	0			
4BR	0			
5BR	0			
Total Units	0			

Restricted Units - With Rental Subsidy

Rent Roll D	Date:	629 Post							
<b>Total Units</b>	<b>::</b>	<b>Small Sites Project</b>	Current AMI/Rent Year:	2022					
		Summary of Current	and Propos	Rent Roll Date:	1/0/1900				
Row Num	Unit No.	Unit Types	Total # Units (inc. Mgr's Unit)	Unrestricted/ Manager Units	Total Restricted Units	Unrestric Manager U		MOHCD 80%	
1	107	SRO	44	5	0		2	7 7	
2	108	Studio	18	0	0		0	0	
3	200	1BR	0	0	0		0	0	
4	201	2BR	0	0	0		0	0	
5	202	3BR	0	0	0		0	0	
6	203	4BR	0	0	0		0	0	
7	204	5BR	0	0	0		0	0	
8	205	Total Units	62	5	0		2	7	
9	206								
10	207	Calculated Unadjuste	ed MOHCD	AMI per Curre	nt Rents:	64.0%			
11	208	Calculated Unadjuste	ed MOHCD	AMI per Propo	sed Rents:	5.2%			

### **RENT AND UNIT MIX INFORMATION - EXISTING PROJECTS ONLY**

Complete this worksheet!Application Date:6/22/2022Current AMI/Rent Year:2022Utility Allowance Year:2022Rent Roll Date:Avg Household AMI for at least 66% of Households:Annual Rental Assistance:\$0Total Units:60Avg AMI at 100% occupancy:(Number above links to 1st Year Op. Budget, cell F10)

Utility Allov	wance Year:	2022	_			Average I	Household AMI:	0%	Monthly Rental Assistance:	\$0	
Rent Roll D	Date:			Avg	Household AMI	for at least 66%	of Households:		Annual Rental Assistance:	\$0	
<b>Total Units</b>	<b>:</b> :	60	_			Avg AMI at 10	00% occupancy:		(Number above links to 1st Year Op. Bu	dget, cell F10)	
Row Num	Unit No.	Current Unit Restriction (select below)	Unit Type (select below)	Unit Size (square feet)	Date Of Most Recent Income Recertification	Household Annual Income as of Most Recent Recertification	Household Size as of Most Recent Recertification (select below)	Household Income AMI	Rental Assistance Type (select below)	Amount of Monthly Rental Assistance	Utility Allowance
1		Restricted	SRO	178	vacant				none		\$0
2		Restricted	SRO	180	vacant				none		\$0
3		Restricted	SRO	219	vacant				none		\$0
4		Restricted	SRO	174	vacant				none		\$0
5		Restricted	SRO	175	vacant				none		\$0
6		Restricted	SRO	219	vacant				none		\$0
7		Restricted	SRO	143	vacant				none		\$0
8		Restricted	SRO	138	vacant				none		\$0 \$0 \$0 \$0 \$0 \$0 \$0
9		Restricted	SRO	222	vacant				none		\$0
10		Restricted	SRO	176	vacant				none		\$0 \$0
11 12		Restricted	SRO SRO	181 229	vacant				none		\$0 \$0
13		Restricted	SRO	140	vacant				none		\$0 \$0
14		Restricted Restricted	SRO	146	vacant vacant				none none		ΦU ΦU
15		Restricted	SRO	219	vacant				none		\$0 \$0
16		Restricted	SRO	174	vacant				none		\$0 \$0 \$0 \$0 \$0 \$0
17		Restricted	SRO	175	vacant				none		\$0
18		Restricted	SRO	219	vacant				none		\$0
19		Restricted	SRO	143	vacant				none		\$0
20		Restricted	Studio	138	vacant		1	0%	none		\$0 \$0
21		Restricted	Studio	222	vacant				none		\$0
22		Restricted	Studio	176	vacant				none		\$0
23		Restricted	Studio	181	vacant				none		\$0 \$0
24 25		Restricted Restricted	Studio Studio	229 140	vacant				none none		\$0 \$0
26		Restricted	Studio	146	vacant				none		\$0 \$0
27		Restricted	Studio	219	vacant				none		\$0 \$0 \$0
28		Restricted	Studio	174	vacant				none		\$0
29		Restricted	Studio	175			1	0%	none		\$0
30		Restricted	Studio	219	vacant				none		\$0
31		Restricted	Studio	143	vacant				none		\$0
32		Restricted	Studio	138	vacant				none		\$0
33		Restricted	Studio	222	vacant				none		\$0 \$0
34 35		Restricted	Studio Studio	176 181	vacant				none		\$0 \$0
36		Restricted Restricted	Studio	229	vacant vacant				none none		ΦU 0.2
37		Restricted	Studio	140	vacant				none		\$0 \$0 \$0 \$0 \$0
38		Restricted	SRO	146	vacant				none		\$0
39		Restricted	SRO	219	vacant				none		\$0
40		Restricted	SRO	174	vacant				none		\$0
41		Restricted	SRO	175	vacant				none		\$0
42		Restricted	SRO	219	vacant				none		\$0
43		Restricted	SRO	143	vacant				none		\$0
44		Restricted	SRO	138	vacant				none		\$0
45		Restricted	SRO	222	vacant				none		\$0 \$0
46 47		Restricted	SRO SRO	176 181	vacant				none		\$0 \$0
48		Restricted Restricted	SRO	229	vacant vacant				none none		\$0 \$0 \$0 \$0 \$0
49		Restricted	SRO	140	vacant				none		\$0 \$0
50		Restricted	SRO	146	vacant				none		\$0
51		Restricted	SRO	219			1	0%	none		\$0
52		Restricted	SRO	174	vacant				none		\$0
53		Restricted	SRO	175			1	0%	none		\$0
54		Restricted	SRO	219	vacant				none		\$0
55		Restricted	SRO	143	vacant				none		\$0 \$0
56 57		Restricted	SRO	138	vacant				none		\$0 \$0
57 58		Restricted Unrestricted	SRO SRO	222 176	vacant				none		\$0 \$0
59		Unrestricted	SRO	181	vacant		1	0%	none none		\$0 \$0
60		Unrestricted	SRO	229	vacant		1	<b>0</b> /0	none		\$0
61		Unrestricted	SRO	140	vacant				none		\$0
62		Unrestricted	SRO	146	vacant				none		\$0
63											\$0
64											\$0
65											\$0
66											\$0
67											\$0 \$0
68 69											\$0 \$0
70											\$0 \$0
71											\$0 \$0
72											\$0
										•	<del>, , ,</del>

629 Post

**Application Date:** 

Rent Roll Date:

**Current AMI/Rent Year:** 

**Utility Allowance Year:** 

Application Date: **Small Sites Project** 6/22/2022

Current AMI/Rent Year: 2022 Utility Allowance Year: 2022

> 60 \$6,808

1/0/1900 Rent Roll Date: Total Units:

Avg Pre-Acq Rent by AMI: **Monthly Proposed Tenant Rent:** 64.0% \$6,168 \$6,322 \$6,480 \$6,642 Avg 100% Occupied Rent by AMI: 5.2% \$74,016 \$75,866 \$77,763 \$79,707 \$81,700 **Annual Proposed Tenant Rent:** ( Yr 1 links to 1stYrOpBudget, row 9) (Annual Proposed Tenant Rent for Yrs 2-5 links to 20YrDetails, row 9)

Row Num Tenant Rent Honthly Rent Poposed Tenant Rent Poposed Tenan	otal Units	<b>5:</b>									D	( D. )   D	I Acc	-4-5-4	( Yr 1 links to 1st	YrOpBudget, row 9)	(Annual Propo	sed Tenant Rent for Y	rs 2-5 links to 20Yr	Details, row 9)
	Row Num	Unit No.	Tenant Rent	Unadjusted MOHCD AMI (Current Tenant Rent + Monthly Rental Assistance + Utility Allowance expressed as % of	Restriction (select below) If no change from current, press button	Income Limit (% MOHCD AMI) If no change from current, press button	Income Relative to 2022 80%	Payment (Small Sites) Enter "Exempt" if unit is exempt. Otherwise, provide Property Tax	Tenant Rent (Small Sites) Enter additional amount tenant rent	(Select from below)  Proposed Rent Types selected below will determine the amount of Tenant	Other Tenant Rent Amount (Enter only if proposing tenant rent different from Current Tenant Paid Rent, Current Max Tenant Rent, or Proposed Max Tenant	Proposed Tenant Rent	% Change (Proposed Tenant Rent vs. Current	Calculated Unadjusted MOHCD AMI (Proposed Tenant Rent + Monthly Renatl Assistance + Utility Allowance expressed as % of rent based on	Proposed Tenant Rent	Tenant Rent Amount	Tenant Rent Amount	Tenant Rent Amount	Tenant Rent Amount	Proposed Tenant Rent Amount (Year 5)
Control part   Cont	1											· ·		0.0%		· ·				
Company   Comp																т -				
Comparison   Com												T -				ΨΨ	•			
Comparison   Com												Τ-				ΨΟ	ΨΟ			
Common Number   Common Numbe												T -				т -	T -			
1												· ·			<u> </u>				· ·	
10										Current Tenant Rent		\$0	)	0.0%		¥ *	\$0	\$0	\$0	
Color																				
10												т -				T -				
County   C												7 -		0.0%		т -	\$0	\$0	\$0	
18												Ψ	<u> </u>			ΨΟ	T -		т -	
The content of the												· ·				•			•	
10																¥ *				
20	18									Current Tenant Rent		\$0	)	0.0%		¥ *	\$0	\$0	\$0	
Content Teach Rept   18			<b>\$6.14</b>	2E 40/			~= Q00/					Ψ.				т -				
Count Town Count   16			φ041	20.4%			<= 0U%					·							·	
Compart   Comp	22									Current Tenant Rent		т -		0.0%		Ψ°	\$0	\$0		
Committee   Comm																¥ -	•	•	•	
Comman   C												т -				ΨΟ		•		
Course From Norm   Street													)		<u> </u>	·		\$0	\$0	
1937   1948   1959												T -				Ψ.	T -		T -	
10   10   10   10   10   10   10   10			¢727	20.49/			z- 90%					Ψ				T =	T -			
Second			\$131	30.4 /	)		<= 60 /6													
Current Tensor Rent   Si	31											т -		0.0%		\$0	\$0	\$0	\$0	
Comment   Comm																				
Current Tennant Rent   So																Ψ°	T -			
Current Tenant Rest   So   Current Tenant Rest												T -				¥ -	т -			
Current Tendent Rend   Si												т -				T -	т -	•		
20												т -				ΨΟ			т -	
41																т -				
Comment   Comm												T -				τ -	т -			
43												Ψ-				ΨΟ	7.7			
Current Tenant Rent   S0   O,0%   S0   S0   S0   S0   S0   S0   S0												Ψ-				ΨΟ	т -		T -	
40														0.0%		T -		\$0		
Current Tenant Rent   \$0   0.0%   \$0   \$0   \$0   \$0   \$0   \$0   \$0																т -	т -			
48												T -				¥ *	7.7			
Current Tenant Rent   So   O.0%   So   So   So   So   So   So   So   S										Current Tenant Rent		\$0	)	0.0%		\$0	\$0	\$0	\$0	
Section   Sect																				
S2   S   S   S   S   S   S   S   S   S			\$2 203	121 1%	)		<= 80%					Ψ	4			ΨΟ	7.	•		
Second Communication   Current Tenant Rent   So   So   So   So   So   So   So   S	52									Current Tenant Rent		\$0		0.0%		\$0	\$0	\$0	\$0	
Current Tenant Rent   So   0.0%   So   So   So   So   So   So   So   S			\$737	40.5%			<= 80%					·				·	· · · · · · · · · · · · · · · · · · ·		·	·
56												T -				т -			Ψ.	
58         Restricted         80%         Current Tenant Rent         \$0         0.0%         \$0         \$0         \$0           59         \$1,850         101.7% Restricted         80%         <=80%					Unrestricted	80%						Ψ-				Ψ°	т -	\$0	\$0	Ç
59         \$1,850         101.7%         Restricted         80%         <=80%         Current Tenant Rent         \$1,850         0.0%         101.7%         \$1,850         \$1,896         \$1,944         \$1,992           60         Restricted         80%         Current Tenant Rent         \$0         0.0%         \$0	57											7.		0.0%		ΨΟ		•		
60         Restricted         80%         Current Tenant Rent         \$0         0.0%         \$0			\$1,950	101 70/			~= 80°/.					Ψ	4			т -			•	
61         Restricted         80%         Current Tenant Rent         \$0         0.0%         \$0			Ψ1,000	101.170			\ <b>-</b> 00 /0										. ,		. ,	· ,
63         64         65         66         67         67         68         69         60<	61				Restricted	80%				Current Tenant Rent		Ψ	`	0.0%		\$0	\$0	\$0	\$0	
64					Restricted	80%				Current Tenant Rent		<b> </b> \$0	)	0.0%		\$0	\$0	\$0	\$0	
65         66         67         68         69         69         60<													<del> </del>							
67         68         68         69         60<	65																			
68         69         69         60<																				
69													+	+	+					
70																				
71 72 73 74 75 75 76 76 77 77 78 78 78 78 78 78 78 78 78 78 78													-	-	-					

6/22/2022 **Application Date:** # Units: **Small Sites Project Project Name:** 629 Post # Bedrooms: **Project Address:** 629 Post Street 30 # Beds: **Project Sponsor:** Swords to Plowshares Veterans Rights Organization **Total Sources** Comments 30,125,225 **SOURCES** 60,000 200,000 30,385,225 30,385,225 -Name of Sources: MOHCD/OCII S2P Equity SFHAF **USES** Perm loans total: 30,185,225 Perm loan amount is more than bridge loan(s) by: 30185224.82 **ACQUISITION** Acquisition cost or value 13,340,000 60,000 200,000 13,600,000 \$13.6M acquisition cost Legal / Closing costs / Broker's Fee 300,000 300,000 **Holding Costs** 20,000 20,000 102,000 102,000 Transfer Tax TOTAL ACQUISITION 13,762,000 60,000 200,000 14,022,000 **CONSTRUCTION (HARD COSTS)** 10,438,731 Include FF&E Unit Construction/Rehab 10,438,731 Commercial Shell Construction Demolition Environmental Remediation Onsight Improvements/Landscaping Construction Offsite Improvements line item costs Infrastructure Improvements 0 HOPE SF/OCII costs for streets etc. as a % of hard Parking costs GC Bond Premium/GC Insurance/GC Taxes 0.0% 13.4% GC Overhead & Profit 1,618,003 1,618,003 0.0% CG General Conditions Sub-total Construction Costs 12,056,735 12,056,735 Design Contingency (remove at DD) 0 \$45MM+ 0.0% 0 \$45MM+ 0.0% Bid Contingency (remove at bid) Plan Check Contingency (remove/reduce during Plan Review) 0 \$45MM+ 0.0% Hard Cost Construction Contingency 2,411,347 5% new construction / 15% rehab 20.0% 2,411,347 Sub-total Construction Contingencies 2,411,347 2,411,347 0 0 0 TOTAL CONSTRUCTION COSTS 14,468,082 14,468,082 **SOFT COSTS Architecture & Design** See MOHCD A&E Fee Guidelines: 129,000 http://sfmohcd.org/documents-reports-and-forms Architect design fees 129,000 133,500 133,500 Design Subconsultants to the Architect (incl. Fees) Architect Construction Admin 72,000 72,000 Reimbursables 20,000 20,000 20,000 Additional Services 20,000 Sub-total Architect Contract 374,500 374,500 0 0 Other Third Party design consultants (not included under Architect contract) Consultants not covered under architect contract: 0 name consultant type and contract amount 374,500 **Total Architecture & Design** 0 374,500 **Engineering & Environmental Studies** 5,000 5,000 Survey 10,000 10,000 Geotechnical studies 3,000 AEW Engineering (7/20/2022) Phase I & II Reports 3,000 CEQA / Environmental Review consultants 10,000 10,000 NEPA / 106 Review 10,000 10,000 5,000 Elizabeth MacLaughlin (8/19/2022) 5,000 CNA/PNA (rehab only) 6,492 Hazmat Survey, SCA Environmental (8/19/2022) Other environmental consultants 6,492 **Total Engineering & Environmental Studies** 49,492 49,492 **Financing Costs Construction Financing Costs** Construction Loan Origination Fee 15,000 15,000 14,500 Construction Loan Interest 14,500 Assume 7.5% interest Title & Recording CDLAC & CDIAC fees Bond Issuer Fees Other Bond Cost of Issuance Other Lender Costs (specify): Due Diligence 30,000 30,000 Sub-total Const. Financing Costs 59,500 59,500 **Permanent Financing Costs** Permanent Loan Origination Fee Credit Enhance. & Appl. Fee 50,000 Title & Recording 50,000 Sub-total Perm. Financing Costs 50,000 50,000 **Total Financing Costs** 109,500 109,500 **Legal Costs** Borrower Legal fees 20,000 20,000 Land Use / CEQA Attorney fees Tax Credit Counsel **Bond Counsel** Construction Lender Counsel Permanent Lender Counsel 15,000 15,000 Other Legal (specify) **Total Legal Costs** 35,000 35,000 0 0 0 **Other Development Costs** Appraisal 10,000 10,000 Market Study Insurance 250,000 250,000 160,480 **Property Taxes** 160,480 Accounting / Audit 15,000 15,000 Organizational Costs Entitlement / Permit Fees 35,000 35,000 Marketing / Rent-up \$2,000/unit; See MOHCD U/W Guidelines on: 120,000 120,000 http://sfmohcd.org/documents-reports-and-forms Furnishings PGE / Utility Fees 50,000 50,000 TCAC App / Alloc / Monitor Fees 35,000 35,000 Financial Consultant fees Construction Management fees / Owner's Rep 51,000 51,000 Security during Construction 67,500 Assume 5 tenants, \$150/day, 90 days 67,500 Relocation PASS Monitoring & Servicing Fees Total Soft 3% Simple Interest Cost Other (specify) Contingency **Total Other Development Costs** 793,980 793,980 as % of Total

Contingency (Arch, Eng, Fin, Legal & Other Dev)	136,247	0	0	0	0	0	136,247	Should be either 10% or 5% of total soft costs.
TOTAL SOFT COSTS	1,498,719	0	0	0	0	0	1,498,719	
RVES								
Operating Reserves							0	
Replacement Reserves							0	
Tenant Improvements Reserves							0	
Capitalized Operating Reserve	291,424						291,424	To cover operating defecit during acq/rehab period before lease up
Other (specify)							0	
Other (specify)							0	
TOTAL RESERVES	291,424	0	0	0	0	0	291,424	
ELOPER COSTS								
Developer Fee - Cash-out Paid at Milestones	105,000						105,000	
Developer Fee - Cash-out At Risk							0	
Commercial Developer Fee							0	
Developer Fee - GP Equity (also show as source)							0	
Developer Fee - Deferred (also show as source)							0	
Development Consultant Fees								Need MOHCD approval for this cost, N/A for most projects
							0	projects
Other (specify)  TOTAL DEVELOPER COSTS	105,000	0	0	0	0	0	105,000	
TOTAL BEVELOTER GOOTS	100,000	· ·	•	· ·	· ·		100,000	
AL DEVELOPMENT COST	30,125,225	60,000	200,000	0	0	0	30,385,225	
Development Cost/Unit by Source	470,707	938	3,125	0	0	0	474,769	
Development Cost/Unit as % of TDC by Source	99.1%	0.2%	0.7%	0.0%	0.0%	0.0%	100.0%	
•	<del>,</del>	_	-	_	-			
sition Cost/Unit by Source	208,438	938	3,125	0	0	0	212,500	
,		•	· •	•	•	•	,	
truction Cost (inc Const Contingency)/Unit By Source	226,064	0	0	0	0	0	226,064	
truction Cost (inc Const Contingency)/SF	801.29	0.00	0.00	0.00	0.00	0.00	801.29	
		0.00		0.00	0.00	0.00	301.20	
sible non-eligible GO Bond/COP Amount:	11,398,135							
Subsidy/Unit	470,707							
Credit Equity Pricing:	N/A							
truction Bond Amount:	N/A							
truction Loan Term (in months):	N/A							
truction Loan Interest Rate (as %):	N/A							
I Sites								
pined Loan to Value Ratio:							223%	
	000/	00/	40/	00/	00/	00/		
Acquisition Cost by Source	98%	0%	1%	0%	0%	0%	100%	
Sites Maximum Developer Fee	720,000							
	,							

Application Date:
Date of CNA:

6/22/2022 8/19/2022

Sponsor: Swords to Plowshares Veterans Rights Organization EUL= Average Estimated Useful Life Project Name: 629 Post RUL= Remaining Useful Life

### REPLACEMENT RESERVE STUDY

10-Year Inflated Total: \$ 609,782

| \$ - | \$ - | \$ - | \$ - | \$ - | \$ - | \$ - | \$ - | \$ - | \$ - | \$ - | \$ - | \$ - | \$ - | \$ - | \$ - | \$ - | \$ - | \$ - | \$ - | \$ - | \$ - | \$ - | \$ - | \$ - | \$ - | \$ - | \$ - | \$ - | \$ - | \$ - | \$ - | \$ - | \$ - | \$ - | \$ - | \$ - | \$ - | \$ - | \$ - | \$ - | \$ - | \$ - | \$ - | \$ - | \$ - | \$ - | \$ - | \$ - | \$ - | \$ - | \$ - | \$ - | \$ - | \$ - | \$ - | \$ - | \$ - | \$ - | \$ - | \$ - | \$ - | \$ - | \$ - | \$ - | \$ - | \$ - | \$ - | \$ - | \$ - | \$ - | \$ - | \$ - | \$ - | \$ - | \$ - | \$ - | \$ - | \$ - | \$ - | \$ - | \$ - | \$ - | \$ - | \$ - | \$ - | \$ - | \$ - | \$ - | \$ - | \$ - | \$ - | \$ - | \$ - | \$ - | \$ - | \$ - | \$ - | \$ - | \$ - | \$ - | \$ - | \$ - | \$ - | \$ - | \$ - | \$ - | \$ - | \$ - | \$ - | \$ - | \$ - | \$ - | \$ - | \$ - | \$ - | \$ - | \$ - | \$ - | \$ - | \$ - | \$ - | \$ - | \$ - | \$ - | \$ - | \$ - | \$ - | \$ - | \$ - | \$ - | \$ - | \$ - | \$ - | \$ - | \$ - | \$ - | \$ - | \$ - | \$ - | \$ - | \$ - | \$ - | \$ - | \$ - | \$ - | \$ - | \$ - | \$ - | \$ - | \$ - | \$ - | \$ - | \$ - | \$ - | \$ - | \$ - | \$ - | \$ - | \$ - | \$ - | \$ - | \$ - | \$ - | \$ - | \$ - | \$ - | \$ - | \$ - | \$ - | \$ - | \$ - | \$ - | \$ - | \$ - | \$ - | \$ - | \$ - | \$ - | \$ - | \$ - | \$ - | \$ - | \$ - | \$ - | \$ - | \$ - | \$ - | \$ - | \$ - | \$ - | \$ - | \$ - | \$ - | \$ - | \$ - | \$ - | \$ - | \$ - | \$ - | \$ - | \$ - | \$ - | \$ - | \$ - | \$ - | \$ - | \$ - | \$ - | \$ - | \$ - | \$ - | \$ - | \$ - | \$ - | \$ - | \$ - | \$ - | \$ - | \$ - | \$ - | \$ - | \$ - | \$ - | \$ - | \$ - | \$ - | \$ - | \$ - | \$ - | \$ - | \$ - | \$ - | \$ - | \$ - | \$ - | \$ - | \$ - | \$ - | \$ - | \$ - | \$ - | \$ - | \$ - | \$ - | \$ - | \$ - | \$ - | \$ - | \$ - | \$ - | \$ - | \$ - | \$ - | \$ - | \$ - | \$ - | \$ - | \$ - | \$ - | \$ - | \$ - | \$ - | \$ - | \$ - | \$ - | \$ - | \$ - | \$ - | \$ - | \$ - | \$ - | \$ - | \$ - | \$ - | \$ - | \$ - | \$ - | \$ - | \$ - | \$ - | \$ - | \$ - | \$ - | \$ - | \$ - | \$ - | \$ - | \$ - | \$ - | \$ - | \$ - | \$ - | \$ - | \$ - | \$ - | \$ - | \$ - | \$ - | \$ - | \$ - | \$ - | \$ - | \$ - | \$ - | \$ - | \$ - | \$ - | \$ - | \$ - | \$ - | \$ - | \$ - | \$ - | \$ - | \$ - | \$ - | \$ - | \$ - | \$ - | \$ - | \$ - | \$ - | \$ - | \$ - | \$ - | \$ - | \$ - | \$ - | \$ - | \$ - | \$ - | \$ - | \$ - | \$ - | \$ - | \$ - | \$ - | \$ - | \$ - | \$ -

**8,350,985** \$ 8,600 \$ 10,400 \$ 8,600 \$ 25,400 \$ 11,600 \$ 13,400 \$ 23,600 \$ 37,400 \$ 35,600 \$ 36,600 \$ 13,400 \$ 61,100 \$ 22,400 \$ 84,600 \$ 15,400 \$ 27,900 \$ 10,400 \$ 10,400 \$ 10,400 \$ 856,600 Required Expenditures from Reserves 64 Residential Units 2/ Commercial Units Inflated Expeditures from Reserves increase 1.0% \$ 8,600 \$ 10,504 \$ 8,773 \$ 26,170 \$ 12,071 \$ 14,084 \$ 25,052 \$ 40,098 \$ 38,550 \$ 425,881 \$ 40,429 \$ 14,950 \$ 68,849 \$ 25,493 \$ 97,246 \$ 17,879 \$ 32,715 \$ 12,317 \$ 12,440 \$ 12,564 \$ 944,663 TOTAL Replacement Cost AVG # of 2033 2034 2035 2036 2037 2038 2039 2040 2041 2042 2043 2026 Section # | EUL COST 10 DESCRIPTION 12 17 ITEM High Years 1 - 20 (To add row for Common Area Improvements, click button to left. Be sure to keep row 63 blank. New rows will be inserted after row 63.) Common Area Building / Common /Envelope 20 \$6,400 Exterior Lighting 15 | 10 ##### \$ 135,000 | \$ - \$ 135,000 Exterior siding - repairs, se<mark>aling/paint</mark> 25 Roof Systems 10 ##### \$ 145,000 - \$ 145,000 25 23 *Windows* ##### Mechanicals/Plumbing/HVAC 50 \$ 45,000 | \$ - \$ 45,000 Sanitary Sewer Lines 15 ##### 50 48 ##### Elevator (after modernizatio<mark>n)</mark> Mechancial Vents (baths, offices, bsmnt) 15 | 15 ##### 25 25 Boiler (DHW) ##### 15 | 13 ##### Storage tank (DHW) Boiler (Heating) - maint and conditioning 1 | 1 \$5,000 5,000 | \$ 5,000 | \$ 5,000 | \$ 5,000 | \$ 5,000 | \$ 5,000 | \$ 5,000 | **\$** 100,000 \$ 5,000 | \$ 5,000 | \$ 5,000 | \$ 5,000 | \$ 5,000 \$ 5,000 | \$ 10 8 17,500 ##### 50+ 25 Fire Suppression System ##### 40 Fire Alarm, Sounders, Fire <mark>Ext.</mark> 20 ##### Electrical Systems (panels, circuits) 50+ 50 ##### 30 10 1,800 **\$ 21,600** Jnit radiators ##### 63 \$ Exterior Improvements 411,464 259,391 Electronic Safety and Security 10,000 Taxes Debris Off Haul 36,000 Jobsite, Safety, Maintenance and Cleanup 170,880 534,039 Demolition 30,517 Concrete 406,887 Masonry 83,920 Metals 100,000 Dry Rot Repair Structural Upgrades 2,034,434 256,339 Rough Carpentry 91,041 Therman and Moisture Protection 62,305 Doors Windows 189,711 18,310 **Door Operators** 1,093,988 Finishes Equipment Furnishings 272,106 Conveying Equipment Fire Suppression Plumbing HVAC Electrical 573,711 Communications

Application Date:
Date of CNA:

Sponsor:

6/22/2022 8/19/2022

Swords to Plowshares Veterans Rights Organization EUL= Average Estimated Useful Life

REPLACEMENT RESERVE STUDY

10-Year Inflated Total: \$ 609,782

629 Post Project Name: RUL= Remaining Useful Life Required Expenditures from Reserves 64 Residential Units 2/ Commercial Units Inflated Expeditures from Reserves increase 1.0% \$ 8,600 \$ 10,504 \$ 8,773 \$ 26,170 \$ 12,071 \$ 14,084 \$ 25,052 \$ 40,098 \$ 38,550 \$ 425,881 \$ 40,429 \$ 14,950 \$ 68,849 \$ 25,493 \$ 97,246 \$ 17,879 \$ 32,715 \$ 12,317 \$ 12,440 \$ 12,564 \$ 944,663 TOTAL Replacement Cost AVG 2035 2036 2039 2040 Section # | EUL COST 10 DESCRIPTION 12 ITEM High Years 1 - 20 (To add row for Unit Improvements, click button to left. Be sure to keep row 136 blank. New rows will be inserted after row 136.) **Units** (Group improvements by unit number below) **Unit Interiors** 10 ##### Furniture (NIC) 10 Reslient Floor (LVP) ##### \$ 3,600 | \$ 3,600 | \$ 3,600 | \$ 3,600 | \$ 3,600 | \$ 3,600 | \$ 3,600 | \$ 3,600 | \$ 3,600 | \$ 3,600 | \$ 3,600 | \$ 3,600 | \$ 3,600 | \$ 3,600 | \$ 3,600 | \$ 3,600 | \$ 3,600 | \$ 3,600 | \$ 3,600 | \$ 3,600 | \$ 3,600 | \$ 3,600 | \$ 3,600 | \$ 3,600 | \$ 3,600 | \$ 3,600 | \$ 3,600 | \$ 3,600 | \$ 3,600 | \$ 3,600 | \$ 3,600 | \$ 3,600 | \$ 3,600 | \$ 3,600 | \$ 3,600 | \$ 3,600 | \$ 3,600 | \$ 3,600 | \$ 3,600 | \$ 3,600 | \$ 3,600 | \$ 3,600 | \$ 3,600 | \$ 3,600 | \$ 3,600 | \$ 3,600 | \$ 3,600 | \$ 3,600 | \$ 3,600 | \$ 3,600 | \$ 3,600 | \$ 3,600 | \$ 3,600 | \$ 3,600 | \$ 3,600 | \$ 3,600 | \$ 3,600 | \$ 3,600 | \$ 3,600 | \$ 3,600 | \$ 3,600 | \$ 3,600 | \$ 3,600 | \$ 3,600 | \$ 3,600 | \$ 3,600 | \$ 3,600 | \$ 3,600 | \$ 3,600 | \$ 3,600 | \$ 3,600 | \$ 3,600 | \$ 3,600 | \$ 3,600 | \$ 3,600 | \$ 3,600 | \$ 3,600 | \$ 3,600 | \$ 3,600 | \$ 3,600 | \$ 3,600 | \$ 3,600 | \$ 3,600 | \$ 3,600 | \$ 3,600 | \$ 3,600 | \$ 3,600 | \$ 3,600 | \$ 3,600 | \$ 3,600 | \$ 3,600 | \$ 3,600 | \$ 3,600 | \$ 3,600 | \$ 3,600 | \$ 3,600 | \$ 3,600 | \$ 3,600 | \$ 3,600 | \$ 3,600 | \$ 3,600 | \$ 3,600 | \$ 3,600 | \$ 3,600 | \$ 3,600 | \$ 3,600 | \$ 3,600 | \$ 3,600 | \$ 3,600 | \$ 3,600 | \$ 3,600 | \$ 3,600 | \$ 3,600 | \$ 3,600 | \$ 3,600 | \$ 3,600 | \$ 3,600 | \$ 3,600 | \$ 3,600 | \$ 3,600 | \$ 3,600 | \$ 3,600 | \$ 3,600 | \$ 3,600 | \$ 3,600 | \$ 3,600 | \$ 3,600 | \$ 3,600 | \$ 3,600 | \$ 3,600 | \$ 3,600 | \$ 3,600 | \$ 3,600 | \$ 3,600 | \$ 3,600 | \$ 3,600 | \$ 3,600 | \$ 3,600 | \$ 3,600 | \$ 3,600 | \$ 3,600 | \$ 3,600 | \$ 3,600 | \$ 3,600 | \$ 3,600 | \$ 3,600 | \$ 3,600 | \$ 3,600 | \$ 3,600 | \$ 3,600 | \$ 3,600 | \$ 3,600 | \$ 3,600 | \$ 3,600 | \$ 3,600 | \$ 3,600 | \$ 3,600 | \$ 3,600 | \$ 3,600 | \$ 3,600 | \$ 3,600 | \$ 3,600 | \$ 3,600 | \$ 3,600 | \$ 3,600 | \$ 3,600 | \$ 3,600 | \$ 3,600 | \$ 3,600 | \$ 3,600 | \$ 3,600 | \$ 3,600 | \$ 3,600 | \$ 3,600 | \$ 3,600 | \$ 3,600 | \$ 3,600 | \$ 3,600 | \$ 3,600 | \$ 3,600 | \$ 3,600 | \$ 3,600 | \$ 3,600 | \$ 3,600 | \$ 3,600 | \$ 3,600 | \$ 3,600 | \$ 3,600 | \$ 3,600 | \$ 3,600 | \$ 3,600 | \$ 3,600 | \$ 3,600 | \$ 3,600 | \$ 3,600 | \$ 3,600 | \$ 3,600 | \$ 3,600 | \$ 3,600 | \$ 3,600 | \$ 3,600 | \$ 3,600 | \$ 3,600 | \$ 3,600 | \$ 3,60 Bathrooms \$\\$ 3,000 \\$ 3,000 \\$ 3,000 \\$ 3,000 \\$ 3,000 \\$ 3,000 \\$ 3,000 \\$ 3,000 \\$ 3,000 15 √anities varies ##### \$ 24,000 | \$ 24,000 | \$ Bathroom Flooring - Tile 30 ##### 48,000 Shower Surround/Tub/ Valv<mark>e</mark> 15 varies ##### 48,000 Common Areas Hallway flooring, lighting, p<mark>aint</mark> 10 86,500 ##### \$2,500 10 10 \_aundry room Office/Lobby/Community/Front Desk 10 10 ##### Staff kitchen / bath area #####

Project Name: Project Address: Project Sponsor:	<ul><li>629 Post</li><li>629 Post Street</li><li>Swords to Plowshares Veterans</li></ul>	Rights Organiza	tion				
COMMERCIAL SPACE		o fill in D138:D1 Space 3		Space 5			
Commercial Use - Description  Gross SF					-	%age Total Building Costs in Commercial Budget Total Commercial SF	
		ı	1	I	Total Sources	Comments	7
Name of Sources:		-	-	-	-		_
<u>USES</u> ACQUISITION							
Acquisition cost or value  Legal / Closing costs / Broker's Fee					(		
Holding Costs Transfer Tax					(		
TOTAL ACQUISITION  CONSTRUCTION (HARD COSTS)	0 0	0	0	0	C		
Unit Construction/Rehab					(		1
Commercial Warm Shell Construction					C	See MOHCD Commercial Underwriting Guidelines: http://sfmohcd.org/documents-reports-and-forms	
Commercial Cold Shell Construction  Demolition  Environmental Remediation					(		_
Onsight Improvements/Landscaping  Offsite Improvements					(		Construction
Infrastructure Improvements Parking					(		line item costs as a % of hard costs
GC Bond Premium/GC Insurance/GC Taxes GC Overhead & Profit					(		-
CG General Conditions  Sub-total Construction Costs  Design Contingency (remove at DD)	0 0	0	0	0	0		-
Bid Contingency (remove at bid)  Plan Check Contingency (remove/reduce during Plan Review)					(		
Hard Cost Construction Contingency Sub-total Construction Contingencies		0					<u></u>
TOTAL CONSTRUCTION COSTS SOFT COSTS	0 0	0	0	0	C		
Architecture & Design						See MOHCD A&E Fee Guidelines:	1
Architect design fees Architecture design fees for Schematic Drawings for tenant-paid					C	http://sfmohcd.org/documents-reports-and-forms	
tenant improvements  Design Subconsultants to the Architect (incl. Fees)					(		
Architect Construction Admin Reimbursables					(		
Additional Services  Sub-total Architect Contract  Other Third Party design consultants (not included under Architect	0 0	0	0	0			-
contract)  Total Architecture & Design	0 0	0	0	0	() ()		
Engineering & Environmental Studies Survey					C		]
Geotechnical studies Phase I & II Reports CEQA / Environmental Review consultants					(		_
NEPA / 106 Review CNA/PNA (rehab only)							-
Other environmental consultants  Total Engineering & Environmental Studies	0 0	0	0	0	(	Name consultants & contract amounts	
Financing Costs Construction Financing Costs							-
Construction Loan Origination Fee Construction Loan Interest Title & Recording					(		-
CDLAC & CDIAC fees Bond Issuer Fees					(		
Other Bond Cost of Issuance Other Lender Costs (specify)					(		
Sub-total Const. Financing Costs  Permanent Financing Costs  Permanent Loan Origination Fee	0 0	0	0	0	0		7
Credit Enhance. & Appl. Fee Title & Recording					(		
Commercial Loan Origination Fee Sub-total Perm. Financing Costs		0	0	0	0		
Total Financing Costs Legal Costs	0 0	0	0	0	0		1
Borrower Legal fees Land Use / CEQA Attorney fees Tax Credit Counsel					(		-
Bond Counsel Construction Lender Counsel					(		
Permanent Lender Counsel  Other Legal (specify)  Total Legal Costs	0 0	0	0	0	() ()		
Other Development Costs  Appraisal		,					1
Market Study Insurance					(		
Property Taxes Accounting / Audit					(		
Organizational Costs Entitlement / Permit Fees Marketing / Lease-up					(		- -
Furnishings PGE / Utility Fees					(		
TCAC App / Alloc / Monitor Fees Financial Consultant fees					(		
Construction Management fees / Owner's Rep Security during Construction Relocation					(		
Other (specify) Other (specify)					(		Tatal Oaft
Other (specify)  Total Other Development Costs	0 0	0	0	0	0		Total Soft Cost Contingency
Soft Cost Contingency Contingency (Arch, Eng, Fin, Legal & Other Dev)					(	5%	as % of Total Soft Costs
TOTAL SOFT COSTS	0 0	0	0	0	C		
RESERVES Operating Reserves					C		]
Replacement Reserves Tenant Improvements Reserves Commercial Lease Un Reserves					(		
Other (specify)  TOTAL RESERVES	0 0	0	0	0	() ()		1
DEVELOPER COSTS							
Commercial Developer Fee - Cash-out Paid at Milestones Other (specify)					(		1
Other (specify)  TOTAL DEVELOPER COSTS	0 0	0	0	0	(		
TOTAL DEVELOPMENT COST  Development Cost/SF by Source	0 0	0	0	0	C		]
Development Cost/Unit as % of TDC by Source							<u>]</u> -
Acquisition Cost/SF by Source							<u> </u>  -
Construction Cost (inc Const Contingency)/SF By Source Construction Cost (inc Const Contingency)/SF					0.00		_
Commercial Loan Amount:	Fill in with val	ue or 'N/A' if no	t applicable				

# Commercial Spaces:

6/22/2022

**Application Date:** 

629 Post	Small Sites	: <b>F</b>																				
Drop down menu to the right controls how much Net Commerical Revenue is contributed to the Residential Operating Budget. (100% is default, selections)		_																				
another choice only if allowed by MOHCD policy.,	)		Year 1	Year 2 2026	Year 3	Year 4	Year 5 2029	Year 6 2030	Year 7	Year 8 2032	Year 9 2033	Year 10 2034	Year 11 2035	Year 12	Year 13	Year 14 2038	Year 15 2039	Year 16	Year 17	Year 18	Year 19	Year 20
Total # Units	% annual		2025	2026	2027	2028	2029	2030	2031	2032	2033	2034	2035	2036	2037	2036	2039	2040	2041	2042	2043	2044
COMMERCIAL INCOME Commercial Space 1	increase 2.5%	Comments	36,000	36,900	37,823	38,768	39,737	40,731	41,749	42,793	43,863	44,959	46,083	47,235	48,416	49,626	50,867	52,139	53,442	54,778	56,148	57,55
Commercial Space 2 Commercial Space 3	2.5% 2.5%																					
Commercial Space 4 Commercial Space 5	2.5% 2.5%																					
Other Commercial Income  Gross Potential Income	2.5%		- 36,000	36,900	37,823	38,768	39,737	40,731	41,749	42,793	43,863	44,959	46,083	47,235	48,416	49,626	50,867	52,139	53,442	54,778	56,148	57,5
Cross rotential income	•	Rent/SF/Month:	\$3.34	\$3.43	\$3.51	\$3.60	\$3.69	\$3.78	\$3.88	\$3.98	\$4.07	\$4.18	\$4.28	\$4.39	\$4.50	\$4.61	\$4.73	\$4.84	\$4.96	·	\$5.22	\$5.3
		First Year assumes 50%; enter negative # if need to	ψο.σ τ	ψο. 10	Ψ0.07	ψο.σσ 	1	ψοσ	ψο.σσ	φσ.σσ	ψ 1.57	<i>ψ1.10</i>	ψ 7.23	Ψ 1.00	ψ1.00	<b>V</b> 1.01	ψσ	Ψ1.01	ψ1.00	1	φο.22	φο.σ
		override. For out years, manually enter per MOHCD policy; annual incrementing usually not appropriate.																				
Vacanay Long Commercial	2/2	Indicate if market study or other source if using "actual projected vacancy."	(0,000)	(0.005)	(0.450)	(0.000)	(0.024)	(40, 402)	(40, 427)	(40,000)	(40,000)	(44.040)	(44.504)	(44,000)	(40.404)	(40, 407)	(40.747)	(42.025)	(42.204)	(42.605)	(44.027)	(4.4.00
Vacancy Loss - Commercial  EFFECTIVE GROSS INCOME	n/a E	actual projected vacancy.	(9,000) <b>27,000</b>	(9,225) 27,675	(9,456) <b>28,367</b>		(9,934) <b>29,803</b>	(10,183) 30,548	(10,437) 31,312	(10,698) 32,095	(10,966) 32,897	(11,240) 33,719	(11,521) 34,562	(11,809) 35,426	(12,104) 36,312	, , ,	(12,717) 38,150	(13,035) 39,104		(13,695) 41,084	(14,037) 42,111	(14,3 43,1
COMMERCIAL OPERATING EXPENSES																						
Management		Fee to be based on recommendation of current		1		<u> </u>							1									
Commercial Management Fee Sub-total Management Expenses		market study.	-	-	<u>-</u>	-			-	<u>-</u>	-		-	<u>-</u>	-	-		<u>-</u>	-	-	-	-
Itilities Electricity	3.5%			- 1			- 1		_ [								- 1					
Vater Gas	3.5%				<u>-</u>	-	-	-	-	-	-	-	-	<u>-</u> -	-	-	-	-	-	-	-	-
ewer	3.5%			-	-	-	-	-	-		-	-	-	-	-	-	-	-	-	-	-	-
Sub-total Utilities  Taxes and Licenses			-	-	-	<u>-</u>	-	-	<u>-</u>	-	-	-	-	-	<u>-</u>	-	-	-	-	<u>-</u>	-	
Real Estate Taxes Payroll Taxes	3.5% 3.5%			-	-	-	-	-	-	-	-	-	-	-	-	-	-	-	-	-	-	-
Miscellaneous Taxes, Licenses and Permits  Sub-total Taxes and Licenses	3.5% s		-	-	-	-	-	-	-	-	-	-	-	-	-	-	-	-	-	-	-	-
nsurance Property and Liability Insurance	3.5%			- 1			- 1	-	-			-	- 1		_	- 1	- 1		_	_	_ [	
Fidelity Bond Insurance Vorker's Compensation	3.5% 3.5%			-	-	-	-	-	-	-	-	-	-	-	-	-	-	-	-	-	-	-
Director's & Officers' Liability Insurance	3.5%			-	-	-	-	-	-	-	-	-	-	-	-	-	-	-	-	-	-	-
Sub-total Insurance			-	-	-	<u>-</u>	-	-	-	-	-	-	-	-	-	-	-	-	-	<u>-</u>	-	
Payroll Supplies	3.5% 3.5%			-	-	-	-	-	-	-	-	-	-	-	-	-	-	-	-	-	-	-
Contracts Garbage and Trash Removal	3.5% 3.5%			-	-	-	-	-	-	-	-	-	-	-	-	-	-	-	-	-	-	-
Security Payroll/Contract  IVAC Repairs and Maintenance	3.5% 3.5%			-	-	-	-	-	-	-	-	-	-	-		-	-	-	-	-	-	-
/ehicle and Maintenance Equipment Operation and Repairs /liscellaneous Operating and Maintenance Expenses	3.5% 3.5%			-	-	-	-	-	-	-	-	-	-	-	-	-	-	-	-	-	-	-
Sub-total Maintenance & Repair Expenses			-	-	-	-	-		-	-	-	-		-	-	-	-	-	-	-	-	-
Reserves/Ground Lease Base Rent/Bond Fees	_					_																
Replacement Reserve Deposit  Operating Reserve Deposit																						
Other Required Reserve 1 Deposit Other Required Reserve 2 Deposit																						
Sub-total Reserves/Ground Lease Base Rent/Bond Fees	s		-	-	-	-	-	-	-	-	-	-	-	-	-	-	-	-	-	-	-	-
TOTAL COMMERCIAL OPERATING EXPENSES  NET OPERATING INCOME (INCOME minus OP EXPENSES)			- 27,000	- 27,675	- 28,367	- 29,076	- 29,803	- 30,548	- 31,312	- 32,095	- 32,897	- 33,719	- 34,562	- 35,426	- 36,312	- 37,220	- 38,150	- 39,104	- 40,082	- 41,084	- 42,111	- 43,10
DEBT SERVICE/MUST PAY PAYMENTS ("hard debt"/amortized loans)	_		21,000	21,010	20,001	20,010	20,000	00,010	01,012	02,000	02,001	00,110	01,002	33,123	00,012	01,220	33,133	33,134	10,002	11,001	12,	-10,11
Hard Debt - First Lender Hard Debt - Second Lender																						
Hard Debt - Third Lender Hard Debt - Fourth Lender	7																					
TOTAL HARD DEBT SERVICE	Ē		-	-	-	-	-		-	-	-	-	-	-	-	-	-	-	-	-	-	-
CASH FLOW (NOI minus DEBT SERVICE)			27,000	27,675	28,367	29,076	29,803	30,548	31,312	32,095	32,897	33,719	34,562	35,426	36,312	37,220	38,150	39,104	40,082	41,084	42,111	43,16
REPLACEMENT RESERVE - RUNNING BALANCE	_						1 1				<del> </del>					1				_		
Replacement Reserve Starting Balance Replacement Reserve Deposits			-	-	-	-	-	-	-	-	-	-	-	-	-	-	-	-	-	-	-	
Replacement Reserve Withdrawals (ideally tied to CNA) Replacement Reserve Interest	$\exists$																					
RR Running Balance PPERATING RESERVE - RUNNING BALANCE	<b>e</b>		-	-	-	-	-	-			-	-	-	-		-	-		-	-	-	-
Operating Reserve Starting Balance Operating Reserve Deposits	7		-		-	-	-	-	-	-	-	-		-	-	-	-	-		-	-	-
perating Reserve Withdrawals perating Reserve Interest																						
OR Running Balance	e e		-	-	-	-	-	-	-	-	-	-	-	-	-	-	-	-	-	-	-	-
THER REQUIRED RESERVE 1 - RUNNING BALANCE	7					T	1				<del>,</del>					<u>,                                      </u>	1		_	1	<del> </del>	
other Reserve 1 Starting Balance Other Reserve 1 Deposits	_		-	-	-	-	-	-	-	-	-	-	-	-		-	-	-	-	-	-	-
other Reserve 1 Withdrawals Other Reserve 1 Interest	$\exists$																					
Other Required Reserve 1 Running Balance	е		-	-	-	-	-	-	-	-	-	-	-	-	-	-	-	-	-	-	-	-
OTHER RESERVE 2 - RUNNING BALANCE Other Reserve 2 Starting Balance				- 1			- 1	<u>.</u>	- 1			<u>-</u>	- 1		_	- 1	- 1		_		_ [	
other Reserve 2 Deposits Other Reserve 2 Withdrawals	1		-	-	-	-	-	-	-	-	-	-	-	-	-	-	-	-	-	-	-	
Other Reserve 2 Interest	╛																					
Other Required Reserve 2 Running Balance	e		-	-	-	-	-	-	-	-	-	-	-	-	-	-	-	-	-	-	-	-

Total # Units: 6 First Year of Operations (provide data assuming that	/22/2022 4 025		Project Name: Project Address: Project Sponsor:	629 Post 629 Post Street Swords to Plowshares Veterans Rights Organization
Small Sites Project INCOME		Total	. reject openion:	#N/A Comments
Residential - Tenant Rents		74,016	Links from 'Existing Proj - Re	nt Info' Worksheet
Residential - Tenant Assistance Payments (Non-LOSP) Commercial Space		36,000		et' Worksheet; Commercial to Residential allocation: 100%
Residential Parking Miscellaneous Rent Income			Links from 'Utilities & Other In Links from 'Utilities & Other In	
Supportive Services Income Interest Income - Project Operations		0	Links from 'Utilities & Other In	ncome' Worksheet
Laundry and Vending Tenant Charges			Links from 'Utilities & Other In Links from 'Utilities & Other In	ncome' Worksheet
Miscellaneous Residential Income		0	Links from 'Utilities & Other In	ncome' Worksheet
Other Commercial Income Withdrawal from Capitalized Reserve (deposit to operating		142,746	from 'Commercial Op. Budge	et' Worksheet; Commercial to Residential allocation: 100%
Vacancy Loss - Residential - Tenant Rents	tial Income	252,762 (7,402)	Vacancy loss is 10% of Tena	int Rents.
Vacancy Loss - Residential - Tenant Assistance Payments Vacancy Loss - Commercial			#DIV/0! from 'Commercial Op. Budge	et' Worksheet; Commercial to Residential allocation: 100%
EFFECTIVE GROS	SS INCOME	236,360		3,693
OPERATING EXPENSES				
Management Management Fee			1st Year to be set according	to HUD schedule.
Asset Management Fee Sub-total Management	t Expenses	0	PUPA:	· 0
Salaries/Benefits Office Salaries				
Manager's Salary Health Insurance and Other Benefits			1/3 time manager	
Other Salaries/Benefits		11,520 0		
Administrative Rent-Free Unit Sub-total Salario	es/Benefits	32,520	PUPA:	508
Administration Advertising and Marketing				
Office Expenses Office Rent				
Legal Expense - Property		3,000		
Audit Expense Bookkeeping/Accounting Services		3,000		
Bad Debts Miscellaneous				
Sub-total Administration Utilities	Expenses	6,000	PUPA:	94
Electricity		22,500		
Water Gas		15,000 7,500		
Sewer Sub-to	otal Utilities	15,000 60,000	PUPA:	938
Taxes and Licenses				
Real Estate Taxes		80,240		
Payroll Taxes Miscellaneous Taxes, Licenses and Permits				
Sub-total Taxes an Insurance	d Licenses	80,240	PUPA:	1,254
Property and Liability Insurance Fidelity Bond Insurance		57,600		
Worker's Compensation Director's & Officers' Liability Insurance				
Sub-tota	I Insurance	57,600	PUPA:	900
Maintenance & Repair Payroll				
Supplies Contracts				
Garbage and Trash Removal Security Payroll/Contract				
HVAC Repairs and Maintenance Vehicle and Maintenance Equipment Operation and Repai	re			
Miscellaneous Operating and Maintenance Expenses		0	DUDA	. 0
Sub-total Maintenance & Repair	rExpenses	0	PUPA:	
Supportive Services Commercial Expenses		0	from 'Commercial Op. Budge	et' Worksheet; Commercial to Residential allocation: 100%
TOTAL OPERATING EXPENSES		236,360	PUPA:	3,693
Reserves/Ground Lease Base Rent/Bond Fees		_00,000		
Ground Lease Base Rent		0		Provide additional comments here, if needed.
Bond Monitoring Fee Replacement Reserve Deposit			Annual PASS monitoring fee	
Operating Reserve Deposit Other Required Reserve 1 Deposit				
Other Required Reserve 2 Deposit Required Reserve Deposit/s, Commercial		Ω	from 'Commercial On, Budge	et' Worksheet; Commercial to Residential allocation: 100%
Sub-total Reserves/Ground Lease Base Rent/	Bond Fees		PUPA:	Min DSCR: 1.1
TOTAL OPERATING EXPENSES (w/ Reserves/GL Base	Rent/ Bond	226 260	DUDA - 2 CO2	Mortgage Rate:
Fees)		•	PUPA: 3,693	Term (Years): 40 Supportable 1st Mortgage Pmt: 0
NET OPERATING INCOME (INCOME minus OP EXPEN	SES)	0	PUPA:	Supportable 1st Mortgage Amt: #VALUE!  Proposed 1st Mortgage Amt: \$30,385,225
<b>DEBT SERVICE/MUST PAY PAYMENTS</b> ("hard debt"/an	nortized loans I	•	Market Rate	Provide additional comments here, if needed.
Hard Debt - Second Lender (HCD Program 0.42% pymt, c		#N/A	Below Market	Provide additional comments here, if needed.
Hard Debt - Third Lender (Other HCD Program, or other 3 Hard Debt - Fourth Lender	ra Lender)	0		Provide additional comments here, if needed.  Provide additional comments here, if needed.
Commercial Hard Debt Service  TOTAL HARD DEB	T SERVICE	0 <b>#N/A</b>		et' Worksheet; Commercial to Residential allocation: 100% #N/A
CASH FLOW (NOI minus DEBT SERVICE)		#N/A		
USES OF CASH FLOW BELOW (This row also shows DUSES THAT PRECEDE MOHCD DEBT SERVICE IN WA	•	#N/A		
"Below-the-line" Asset Mgt fee (uncommon in new projects	1			
Partnership Management Fee (see policy for limits) Investor Service Fee (aka "LP Asset Mgt Fee") (see policy "	for limits)			
Other Payments  Non-amortizing Loan Pmnt - Lender 1 (select lender in comm	ents field)			Provide additional comments here, if needed.
Non-amortizing Loan Pmnt - Lender 2 (select lender in community Deferred Developer Fee (Enter amt <= Max Fee from cell I	ents field)		#N/A	Provide additional comments here, if needed.  Provide additional comments here, if needed.
·	,	_		· · · · · · · · · · · · · · · · · · ·
TOTAL PAYMENTS PRECEDING RESIDUAL RECEIPTS (CASH FLOW minus PAYMENTS)		<u>0</u>	PUPA:	
PRECEDING MOHCD)		#N/A		
Residual Receipts Calculation	_			

Residual Receipts Calculation

Does Project have a MOHCD Residual Receipt Obligation?

No Project has MOHCD ground lease?

No

### MOHCD Proforma - Year 1 Operating Budget

Organization

6/22/2022 **Application Date:** 64 Total # Units: First Year of Operations (provide data assuming that

Project Name: 629 Post

Project Address: 629 Post Street Swords to Plowshares Veterans Rights

Year 1 is a full year, i.e. 12 months of operations): Small Sites Project

Project Sponsor: 2025

#N/A

Will Project Defer Developer Fee? No Max **Deferred Developer Fee/Borrower** % of Residual Receipts in Yr

100% % of Residual Receipts available for distribution to soft debt lenders 0%

#N/A

			Distrib. of Soft
Soft Debt Lenders with Residual Receipts Obligations	(Select lender name/program from drop down)	Total Principal Amt	Debt Loans
MOHCD/OCII - Soft Debt Loans	All MOHCD/OCII Loans payable from res. rects	\$30,125,225	100.00%
MOHCD/OCII - Ground Lease Value or Land Acq Cost	Ground Lease Value		0.00%
HCD (soft debt loan) - Lender 3			0.00%
Other Soft Debt Lender - Lender 4			0.00%
Other Soft Debt Lender - Lender 5			0.00%

MOHCD RESIDUAL RECEIPTS DEBT SERVICE
MONOD REGIDORE RECEIL TO DEDT CERVICE

MOHCD Residual Receipts Amount Due	#N/A	0% of residual receipts, multiplied by 100% MOHCD's pro rata share of all soft debt
Proposed MOHCD Residual Receipts Amount to Loan Repayment	507,031	Enter/override amount of residual receipts proposed for loan repayment.
Proposed MOHCD Residual Receipts Amount to Residual Ground Lea	0	If applicable, MOHCD residual receipts amt due LESS amt proposed for loan repymt.
Proposed MOHCD Residual Receipts Amount to Replacement Reserv	#N/A	MOHCD res rects to Rep Res (RR) until RR balance >= 1.5 Original Capitalized RR amt.

### REMAINING BALANCE AFTER MOHCD RESIDUAL RECEIPTS DEBT SERVICE

#N/A #N/A

|--|

HCD Residual Receipts Amount Due	#N/A	
Lender 4 Residual Receipts Due	#N/A	
Lender 5 Residual Receipts Due	#N/A	
Total Non-MOHCD Residual Receipts Debt Service	#N/A	

## REMAINDER (Should be zero unless there are

distributions	below)

distributions below)	#N/A	
Owner Distributions/Incentive Management Fee	#N/A	A #N/A
Other Distributions/Uses	0	
Final Balance (should be zero)	#N/A	#N/A

st

Total # Units:	: 64	r											V 44 I	)/ 40 l		N 44	\	\ \ \ \ \ \ \ \ \ \ \ \ \ \ \ \ \ \ \
Small Sites Project			Year 1	Year 2	Year 3	Year 4	Year 5	Year 6	Year 7	Year 8	Year 9	Year 10	Year 11	Year 12	Year 13	Year 14	Year 15	Year 16
			2025	2026	2027	2028	2029	2030	2031	2032	2033	2034	2035	2036	2037	2038	2039	2040
	% annual	Comments																
INCOME	increase	(related to annual inc assumptions)	Total	Total	Total	Total	Total	Total	Total	Total	Total	Total	Total	Total	Total	Total	Total	Total
Residential - Tenant Rents	2.5%		74,016	75,866	77,763	79,707	81,700	83,742	85,836	87,982	90,181	92,436	94,747	97,115	99,543	102,032	104,583	107,197
Residential - Tenant Assistance Payments (Non-LOSP)	2.5%	form 10 and a sixt 10 and a si	-	-	-	-	-	-	-	-	-	-	-	-	-	-	-	-
Commercial Space	2.5%	from 'Commercial Op. Budget' Worksheet; Commercial to Residential allocation: 100%	36,000	36,900	37,823	38,768	39,737	40,731	41,749	42,793	43,863	44,959	46,083	47,235	48,416	49,626	50,867	52,139
Residential Parking	2.5%		-	-	-	-	-	-	-	-	-	-	-	-	-	-	-	-
Miscellaneous Rent Income	2.5%		-	-	-	-	-	-	-	-	-	-	-	-	-	-	-	-
Supportive Services Income	2.5%		-	-	-	-	-	-	-	-	-	-	-		-	-	-	-
Interest Income - Project Operations	2.5%		-	-	-	-	-	-	-	- +	-	-	-	- +	- +	-	-	-
Laundry and Vending Tenant Charges	2.5%		-	-	-	-	-	-	-	-	-	-	-	-	-	-	-	-
Miscellaneous Residential Income	2.5%			-						<del> </del>		-				-		
		from 'Commercial Op. Budget' Worksheet;																
Other Commercial Income	2.5%	Commercial to Residential allocation: 100%	-	-	-	-	-	-	-	-	-	-	-	-	-	-	-	-
Withdrawal from Capitalized Reserve (deposit to operating account)	n/a	Link from Reserve Section below, as applicable	142,746	148,678														
Gross Potential Income			252,762	261,445	115,586	118,475	121,437	124,473	127,585	130,774	134,044	137,395	140,830	144,351	147,959	151,658	155,450	159,336
Vacancy Loss - Residential - Tenant Rents	n/a	Enter formulas manually per relevant MOH	(7,402)	(7,587)	(7,776)	(7,971)	(8,170)	(8,374)	(8,584)	(8,798)	(9,018)	(9,244)	(9,475)	(9,712)	(9,954)	(10,203)	(10,458)	(10,720)
Vacancy Loss - Residential - Tenant Assistance Payments	n/a	policy; annual incrementing usually not	- (0.000)	- (0.005)	- (0.450)	-	- (0.004)	- (40.400)	- (40.407)	- (40,000)	- (40,000)	- (44.040)	- (44.504)	- (44.000)	- (40.404)	- (40, 407)	- (40.747)	- (40.005)
Vacancy Loss - Commercial EFFECTIVE GROSS INCOME		appropriate	(9,000) <b>236,360</b>	(9,225) <b>244,633</b>	(9,456) <b>98,354</b>	(9,692) <b>100,812</b>	(9,934) <b>103,333</b>	(10,183) <b>105,916</b>	(10,437) <b>108,564</b>	(10,698) <b>111,278</b>	(10,966) <b>114,060</b>	(11,240) <b>116,912</b>	(11,521) <b>119,834</b>	(11,809) <b>122,830</b>	(12,104) <b>125,901</b>	(12,407) <b>129,048</b>	(12,717) <b>132,275</b>	(13,035) <b>135,582</b>
	-		230,300	244,033	90,334	100,012	103,333	105,510	100,304	111,270	114,000	110,312	119,034	122,030	123,301	123,040	132,273	133,302
OPERATING EXPENSES  Management																		
Management		1st Year to be set according to HUD	<u> </u>	I	I				I	I	I	I	Ī		1			
Management Fee	3.5%	schedule.	-	-	-	-	-	-	-	-	-	-	-	-	-	-	-	-
Asset Management Fee		per MOHCD policy	-	-	-	-	-	-	-	-	-	-	-	-	-	-	-	-
Sub-total Management Expenses	š		-	-	-	-	-	-	-	-	-	-	-	-	-	-	-	-
Salaries/Benefits	0.50/		T	Т	Т		Γ			Г	Т	Т	Т	Т	T	1	Г	1
Office Salaries  Manager's Salary	3.5%		21,000	21,735	22,496	23,283	24,098	24,941	- 25,814	26,718	27,653	28,621	29,623	30,659	31,732	32,843	33,993	- 35,182
Health Insurance and Other Benefits	3.5%		11,520	11,923	12,341	12,772	13,219	13,682	25,814 14,161	14,657	15,170	15,701	29,623 16,250	16,819	17,408	32,843 18,017	18,647	19,300
Other Salaries/Benefits	3.5%		-	- 11,923	- 12,341	- 12,772	13,219	-	- 14,101	- 14,657	-	-	-	-	-	-	10,047	19,300
Administrative Rent-Free Unit	3.5%		-	-	-	-	-	-	-	-	-	-	-	-	-	-	-	-
Sub-total Salaries/Benefits	3		32,520	33,658	34,836	36,056	37,317	38,624	39,975	41,375	42,823	44,321	45,873	47,478	49,140	50,860	52,640	54,482
Administration																		
Advertising and Marketing	3.5%		-	-	-	-	-	-	-	-	-	-	-	-	-	-	-	-
Office Expenses	3.5%		-	-	-	-	-	-	-	-	-	-	-	-	-	-	-	-
Office Rent	3.5%		-	-	-	-	-		-	-	-	-	-	-	-	-	-	-
Legal Expense - Property Audit Expense	3.5%		3,000	3,105	3,214	3,326 3,326	3,443 3,443	3,563	3,688 3,688	3,817 3,817	3,950 3,950	4,089	4,232	4,380	4,533	4,692 4,692	4,856 4,856	5,026 5,026
Bookkeeping/Accounting Services	3.5%		3,000	3,105	3,214	3,326	3,443	3,563	3,688	3,817	3,950	4,089	4,232	4,380	4,533	4,692	4,856	5,026
Bad Debts	3.5%		-			-				<del></del>						-		
Miscellaneous	3.5%		-	-	-	_	-	-	_	-	-	-	-	-	-	-	-	_
Sub-total Administration Expenses			6,000	6,210	6,427	6,652	6,885	7,126	7,376	7,634	7,901	8,177	8,464	8,760	9,066	9,384	9,712	10,052
Utilities																		
Electricity	3.5%		22,500	23,288	24,103	24,946	25,819	26,723	27,658	28,626	29,628	30,665	31,738	32,849	33,999	35,189	36,421	37,695
Water	3.5%		15,000	15,525	16,068	16,631	17,213	17,815	18,439	19,084	19,752	20,443	21,159	21,900	22,666	23,459	24,280	25,130
Gas	3.5%		7,500	7,763	8,034	8,315	8,606	8,908	9,219	9,542	9,876	10,222	10,579	10,950	11,333	11,730	12,140	12,565
Sewer Sub-total Utilities	3.5%		15,000 <b>60,000</b>	15,525 <b>62,100</b>	16,068 <b>64,274</b>	16,631 <b>66,523</b>	17,213 <b>68,851</b>	17,815 <b>71,261</b>	18,439 <b>73,755</b>	19,084 <b>76,337</b>	19,752 <b>79,009</b>	20,443 <b>81,774</b>	21,159 <b>84,636</b>	21,900 <b>87,598</b>	22,666 <b>90,664</b>	23,459 <b>93,837</b>	24,280 <b>97,122</b>	25,130 <b>100,521</b>
Taxes and Licenses	,		00,000	02,100	04,274	00,323	00,031	71,201	73,733	10,331	79,009	01,774	04,030	07,390	90,004	33,031	91,122	100,321
Real Estate Taxes			ı		1	00.004	00.077	95,300	98,635	102,088	105,661	109,359	113,186					
	3.5%		80.240	83.048 I	85.955 I	88.964 1	92.077 [	95.500		TUZ.UOO T				117.148 I	121,248	125,492	129.884 I	134.430
Payroll Taxes	3.5% 3.5%		80,240	83,048	85,955 -	88,964	92,077	95,300	-	-	-	-	-	117,148	121,248	125,492 -	129,884	134,430
Miscellaneous Taxes, Licenses and Permits	3.5% 3.5%		,	,	· ·	,	í	,				-	,		,	,	,	•
	3.5% 3.5%		-	-	-	-	-	-		-			-	-	-	-	-	-
Miscellaneous Taxes, Licenses and Permits  Sub-total Taxes and Licenses Insurance	3.5% 3.5% s		- - 80,240	- - 83,048	- - 85,955	- 88,964	92,077	- 95,300	98,635	- - 102,088	- - 105,661	109,359	- - 113,186	- - 117,148	121,248	- 125,492	- 129,884	- - 134,430
Miscellaneous Taxes, Licenses and Permits  Sub-total Taxes and Licenses Insurance  Property and Liability Insurance	3.5% 3.5% s		- - <b>80,240</b> 57,600	- 83,048 59,616	-	- -	-	-	- -	- 102,088 73,283	-	-	-	- 117,148 84,094	- 121,248 87,038	- 125,492 90,084	- 1 <b>29,884</b> 93,237	- - 134,430 96,500
Miscellaneous Taxes, Licenses and Permits  Sub-total Taxes and Licenses Insurance  Property and Liability Insurance Fidelity Bond Insurance	3.5% 3.5% s 3.5% 3.5%		57,600 -	- 83,048 59,616	- - 85,955	- 88,964	92,077	- 95,300	98,635	- - 102,088	- - 105,661	109,359	- 113,186 81,250	- 117,148 84,094	- 121,248 87,038	- 125,492 90,084	- 129,884	- - 134,430
Miscellaneous Taxes, Licenses and Permits  Sub-total Taxes and Licenses Insurance  Property and Liability Insurance Fidelity Bond Insurance Worker's Compensation	3.5% 3.5% s 3.5% 3.5% 3.5%		- - <b>80,240</b> 57,600	- 83,048 59,616	- - 85,955	- 88,964 63,862	92,077	- 95,300	98,635	- 102,088 73,283	- - 105,661	- <b>109,359</b> 78,503	- - 113,186	- 117,148 84,094	- 121,248 87,038	- 125,492 90,084	- 1 <b>29,884</b> 93,237	- - 134,430 96,500
Miscellaneous Taxes, Licenses and Permits  Sub-total Taxes and Licenses Insurance  Property and Liability Insurance Fidelity Bond Insurance	3.5% 3.5% s 3.5% 3.5% 3.5% 3.5%		57,600 - -	- 83,048 59,616	61,703 - - -	63,862 - -	66,097 - - -	- 95,300 68,411 - -	70,805 - - -	73,283 - -	- 105,661 75,848 - -	78,503 - -	- 113,186 81,250 - - -	- 117,148 84,094 - -	- 121,248 87,038 - -	- 125,492 90,084	93,237 - - -	96,500 - - -
Miscellaneous Taxes, Licenses and Permits  Sub-total Taxes and Licenses Insurance  Property and Liability Insurance Fidelity Bond Insurance Worker's Compensation Director's & Officers' Liability Insurance	3.5% 3.5% s 3.5% 3.5% 3.5% 3.5%		57,600 - - -	59,616 - -	- - 85,955	- 88,964 63,862	92,077	9 <b>5,300</b> 68,411 -	98,635	- 102,088 73,283	- - 105,661	- <b>109,359</b> 78,503	- 113,186 81,250	- 117,148 84,094	- 121,248 87,038 - -	90,084 - - - -	93,237 -	- 134,430 96,500 - -
Miscellaneous Taxes, Licenses and Permits  Sub-total Taxes and Licenses Insurance  Property and Liability Insurance Fidelity Bond Insurance Worker's Compensation Director's & Officers' Liability Insurance  Sub-total Insurance	3.5% 3.5% s 3.5% 3.5% 3.5% 3.5%		57,600 - - -	59,616 - -	61,703 - - -	63,862 - -	66,097 - - -	- 95,300 68,411 - -	70,805 - - -	73,283 - -	- 105,661 75,848 - -	78,503 - -	- 113,186 81,250 - - -	- 117,148 84,094 - -	- 121,248 87,038 - -	90,084 - - - -	93,237 - - -	96,500 - - -
Miscellaneous Taxes, Licenses and Permits  Sub-total Taxes and Licenses Insurance Property and Liability Insurance Fidelity Bond Insurance Worker's Compensation Director's & Officers' Liability Insurance  Sub-total Insurance Maintenance & Repair Payroll Supplies	3.5% 3.5% 3.5% 3.5% 3.5% 3.5% 9		57,600 - - - - 57,600	59,616 - - - 59,616	- 85,955 61,703 - - - 61,703	63,862 - -	66,097 - - -	- 95,300 68,411 - -	70,805 - - -	73,283 - - - - 73,283	- 105,661 75,848 - -	78,503 - -	- 113,186 81,250 - - - - 81,250	- 117,148 84,094 - - - 84,094	- 121,248 87,038 - - - 87,038	90,084 - - - - 90,084	93,237 - - - - 93,237	96,500 - - -
Miscellaneous Taxes, Licenses and Permits  Sub-total Taxes and Licenses Insurance Property and Liability Insurance Fidelity Bond Insurance Worker's Compensation Director's & Officers' Liability Insurance  Sub-total Insurance  Maintenance & Repair  Payroll Supplies Contracts	3.5% 3.5% 3.5% 3.5% 3.5% 3.5% 9		57,600 - - - - 57,600	59,616 - - - - 59,616	- 85,955 61,703 - - - 61,703	63,862 - - 63,862	- 92,077 66,097 - - - 66,097	- 95,300 68,411 - - - 68,411	70,805 - - -	73,283 - - - 73,283	- 105,661 75,848 - -	78,503 - -	- 113,186 81,250 - - - - 81,250	- 117,148 84,094 - - - 84,094	- 121,248 87,038 - - - 87,038	90,084 - - - - 90,084	93,237 - - - - 93,237	96,500 - - -
Miscellaneous Taxes, Licenses and Permits  Sub-total Taxes and Licenses Insurance Property and Liability Insurance Fidelity Bond Insurance Worker's Compensation Director's & Officers' Liability Insurance  Sub-total Insurance Maintenance & Repair Payroll Supplies Contracts Garbage and Trash Removal	3.5% 3.5% 3.5% 3.5% 3.5% 3.5% 3.5% 3.5%		57,600 57,600 - - 57,600	59,616 - - - - - 59,616	- 85,955 61,703 - - - 61,703	- 88,964 63,862 - - - 63,862 - - -	- 92,077 66,097 - - - 66,097	- 95,300 68,411 - - - 68,411 - - -	70,805 - - -	73,283 	- 105,661 75,848 - -	- 109,359 78,503 - - - 78,503	- 113,186 81,250 - - - 81,250	- 117,148 84,094 - - - 84,094 - - - -	- 121,248 87,038 - - - 87,038	90,084 - - - - - 90,084 - - - - -	93,237 - - - 93,237 - - 93,237	96,500 - - -
Miscellaneous Taxes, Licenses and Permits  Sub-total Taxes and Licenses Insurance Property and Liability Insurance Fidelity Bond Insurance Worker's Compensation Director's & Officers' Liability Insurance  Sub-total Insurance  Maintenance & Repair  Payroll Supplies Contracts Garbage and Trash Removal Security Payroll/Contract	3.5% 3.5% 3.5% 3.5% 3.5% 3.5% 3.5% 3.5%		57,600   57,600        	59,616 - - - - 59,616 - - - - - - - -	61,703 	- 88,964 63,862 - - - 63,862 - - - -	- 92,077 66,097 - - - 66,097	- 95,300 68,411 - - 68,411	70,805 - - -	73,283 	- 105,661 75,848 - -	- 109,359 78,503 78,503	- 113,186 81,250 - - - 81,250	84,094 - - - - 84,094 - - - - - - - -	87,038 	90,084 - - - - 90,084 - - - - - - - -	93,237 - - - - - 93,237 - - - - - - - - - - - - - - - - - - -	96,500 - - -
Miscellaneous Taxes, Licenses and Permits  Sub-total Taxes and Licenses Insurance  Property and Liability Insurance Fidelity Bond Insurance Worker's Compensation Director's & Officers' Liability Insurance  Sub-total Insurance  Maintenance & Repair  Payroll Supplies Contracts Garbage and Trash Removal Security Payroll/Contract HVAC Repairs and Maintenance	3.5% 3.5% 3.5% 3.5% 3.5% 3.5% 3.5% 3.5%		- 80,240 57,600 - - - 57,600	- 83,048 59,616 - - - 59,616 - - - - - -	- 85,955 61,703 - - - 61,703	- 88,964 63,862 - - - 63,862 - - -	- 92,077 66,097 - - - 66,097	- 95,300 68,411 - - - 68,411 - - - -	- 98,635 70,805 	- 102,088  73,283	- 105,661 75,848 - - - 75,848 - - - - - - -	- 109,359 78,503 - - - 78,503	- 113,186 81,250 - - - 81,250 - - - - - - -	- 117,148 84,094 - - - 84,094 - - - - - -	- 121,248  87,038	90,084 90,084	- - 129,884 93,237 - - - 93,237 - - - - - -	96,500 - - -
Miscellaneous Taxes, Licenses and Permits  Sub-total Taxes and Licenses Insurance Property and Liability Insurance Fidelity Bond Insurance Worker's Compensation Director's & Officers' Liability Insurance  Sub-total Insurance  Maintenance & Repair  Payroll Supplies Contracts Garbage and Trash Removal Security Payroll/Contract HVAC Repairs and Maintenance Vehicle and Maintenance Equipment Operation and Repairs	3.5% 3.5% 3.5% 3.5% 3.5% 3.5% 3.5% 3.5%		57,600   57,600        	59,616 - - - - 59,616 - - - - - - - -	61,703 	- 88,964 63,862 - - - 63,862 - - - -	- 92,077 66,097 - - - 66,097	- 95,300 68,411 - - 68,411	70,805 - - -	73,283 	- 105,661 75,848 - -	- 109,359 78,503 78,503	- 113,186 81,250 - - - 81,250	84,094 - - - - 84,094 - - - - - - - -	87,038 	90,084 - - - - 90,084 - - - - - - - -	93,237 - - - - - 93,237 - - - - - - - - - - - - - - - - - - -	96,500 - - -
Miscellaneous Taxes, Licenses and Permits  Sub-total Taxes and Licenses Insurance  Property and Liability Insurance Fidelity Bond Insurance Worker's Compensation Director's & Officers' Liability Insurance  Sub-total Insurance  Maintenance & Repair  Payroll Supplies Contracts Garbage and Trash Removal Security Payroll/Contract HVAC Repairs and Maintenance	3.5% 3.5% 3.5% 3.5% 3.5% 3.5% 3.5% 3.5%		57,600 57,600 - - 57,600	- 83,048 59,616 - - - 59,616 - - - - - -	- 85,955 61,703 - - - 61,703	- 88,964 63,862 - - - 63,862 - - - -	- 92,077 66,097 - - - 66,097	- 95,300 68,411 - - - 68,411 - - - -	- 98,635 70,805 	- 102,088  73,283	- 105,661 75,848 - - - 75,848 - - - - - - -	- 109,359 78,503 78,503	- 113,186 81,250 - - - 81,250 - - - - - - -	- 117,148 84,094 - - - 84,094 - - - - - -	- 121,248  87,038	90,084 90,084	93,237	96,500 - - -
Miscellaneous Taxes, Licenses and Permits  Sub-total Taxes and Licenses Insurance  Property and Liability Insurance Fidelity Bond Insurance Worker's Compensation Director's & Officers' Liability Insurance  Sub-total Insurance  Maintenance & Repair  Payroll Supplies Contracts Garbage and Trash Removal Security Payroll/Contract HVAC Repairs and Maintenance Vehicle and Maintenance Equipment Operation and Repairs Miscellaneous Operating and Maintenance Expenses  Sub-total Maintenance & Repair Expenses	3.5% 3.5% 3.5% 3.5% 3.5% 3.5% 3.5% 3.5%		57,600 57,600 - - 57,600	- 83,048 59,616 - - - 59,616 - - - - - - - - -	- 85,955 61,703 - - - 61,703	- 88,964 63,862 - - - 63,862 - - - - - - -	- 92,077 66,097 - - - 66,097	- 95,300 68,411 - - - 68,411 - - - - - -	- 98,635 70,805	73,283 73,283 73,283	- 105,661  75,848	- 109,359  78,503  78,503	- 113,186 81,250 - - - 81,250 - - - - - - - - -	- 117,148  84,094	- 121,248  87,038	90,084 90,084 90,084	- - 129,884 93,237 - - - 93,237 - - - - - - - -	96,500 - - -
Miscellaneous Taxes, Licenses and Permits  Sub-total Taxes and Licenses Insurance Property and Liability Insurance Fidelity Bond Insurance Worker's Compensation Director's & Officers' Liability Insurance  Sub-total Insurance  Maintenance & Repair  Payroll Supplies Contracts Garbage and Trash Removal Security Payroll/Contract HVAC Repairs and Maintenance Vehicle and Maintenance Equipment Operation and Repairs Miscellaneous Operating and Maintenance Expenses	3.5% 3.5% 3.5% 3.5% 3.5% 3.5% 3.5% 3.5%	from 'Commercial Op. Budget' Worksheet:	57,600 - 57,600 - - 57,600	59,616    59,616         	- 85,955 61,703 - - - 61,703	- 88,964 63,862 - - - 63,862 - - - - - - -	- 92,077  66,097	- 95,300 68,411 - - 68,411 - - - - - -	- 98,635 70,805 	- 102,088  73,283	- 105,661 75,848 - - - 75,848 - - - - - - -	- 109,359  78,503  78,503	- 113,186 81,250 - - - 81,250	- 117,148 84,094 84,094 	87,038 	90,084 - - - - 90,084 - - - - - - - - -	93,237 - - - - - 93,237 - - - - - - - - - - - - - - - - - - -	96,500 - - -
Miscellaneous Taxes, Licenses and Permits  Sub-total Taxes and Licenses Insurance  Property and Liability Insurance Fidelity Bond Insurance Worker's Compensation Director's & Officers' Liability Insurance  Sub-total Insurance  Maintenance & Repair  Payroll Supplies Contracts Garbage and Trash Removal Security Payroll/Contract HVAC Repairs and Maintenance Vehicle and Maintenance Equipment Operation and Repairs Miscellaneous Operating and Maintenance Expenses  Sub-total Maintenance & Repair Expenses	3.5% 3.5% 3.5% 3.5% 3.5% 3.5% 3.5% 3.5%	from 'Commercial Op. Budget' Worksheet; Commercial to Residential allocation: 100%	57,600 57,600 - - 57,600	- 83,048 59,616 - - - 59,616 - - - - - - - - -	- 85,955 61,703 - - - 61,703	- 88,964 63,862 - - - 63,862 - - - - - - -	- 92,077 66,097 - - - 66,097	- 95,300 68,411 - - - 68,411 - - - - - -	- 98,635 70,805	73,283 73,283 73,283	- 105,661  75,848	- 109,359  78,503  78,503	- 113,186 81,250 - - - 81,250 - - - - - - - - -	- 117,148  84,094	- 121,248  87,038	90,084 90,084 90,084	- - 129,884 93,237 - - - 93,237 - - - - - - - -	96,500 - - -
Miscellaneous Taxes, Licenses and Permits  Sub-total Taxes and Licenses Insurance Property and Liability Insurance Fidelity Bond Insurance Worker's Compensation Director's & Officers' Liability Insurance  Sub-total Insurance  Maintenance & Repair Payroll Supplies Contracts Garbage and Trash Removal Security Payroll/Contract HVAC Repairs and Maintenance Vehicle and Maintenance Equipment Operation and Repairs Miscellaneous Operating and Maintenance Expenses  Sub-total Maintenance & Repair Expenses  Supportive Services  Commercial Expenses	3.5% 3.5% 3.5% 3.5% 3.5% 3.5% 3.5% 3.5%	· · ·	- 80,240  57,600	83,048 59,616	- 85,955  61,703	- 88,964 63,862 - - - 63,862 - - - - - - -	- 92,077  66,097	- 95,300 68,411 - - - 68,411 - - - - - - -	- 98,635  70,805	73,283 73,283 73,283 73,283	- 105,661  75,848	- 109,359  78,503 78,503	- 113,186  81,250	- 117,148  84,094	- 121,248  87,038	90,084	- - 129,884 93,237 - - - 93,237 - - - - - - - - - -	- 134,430 96,500 - - - - 96,500 - - - - - - - - - - -
Miscellaneous Taxes, Licenses and Permits  Sub-total Taxes and Licenses Insurance Property and Liability Insurance Fidelity Bond Insurance Worker's Compensation Director's & Officers' Liability Insurance  Sub-total Insurance Maintenance & Repair Payroll Supplies Contracts Garbage and Trash Removal Security Payroll/Contract HVAC Repairs and Maintenance Vehicle and Maintenance Equipment Operation and Repairs Miscellaneous Operating and Maintenance Expenses Sub-total Maintenance & Repair Expenses  Supportive Services Commercial Expenses  TOTAL OPERATING EXPENSES	3.5% 3.5% 3.5% 3.5% 3.5% 3.5% 3.5% 3.5%	· · ·	57,600 57,600  57,600         	- 83,048 59,616 - - - 59,616 - - - - - - - - -	- 85,955 61,703 - - - 61,703	- 88,964 63,862 - - - 63,862 - - - - - - -	- 92,077 66,097 - - - 66,097	- 95,300 68,411 - - - 68,411 - - - - - -	- 98,635 70,805	73,283 73,283 73,283	- 105,661  75,848	- 109,359  78,503  78,503	- 113,186 81,250 - - - 81,250 - - - - - - - - -	- 117,148  84,094	- 121,248  87,038	90,084 90,084 90,084	- - 129,884 93,237 - - - 93,237 - - - - - - - -	96,500 - - -
Miscellaneous Taxes, Licenses and Permits  Sub-total Taxes and Licenses Insurance  Property and Liability Insurance Fidelity Bond Insurance Worker's Compensation Director's & Officers' Liability Insurance  Sub-total Insurance  Maintenance & Repair  Payroll Supplies Contracts Garbage and Trash Removal Security Payroll/Contract HVAC Repairs and Maintenance Vehicle and Maintenance Equipment Operation and Repairs Miscellaneous Operating and Maintenance Expenses  Sub-total Maintenance & Repair Expenses  Supportive Services  Commercial Expenses  TOTAL OPERATING EXPENSES PUPA (w/o Reserves/GL Base Rent/Bond Fees)	3.5% 3.5% 3.5% 3.5% 3.5% 3.5% 3.5% 3.5%	· · ·	57,600 57,600  57,600         	- 83,048 59,616 - - - 59,616 - - - - - - - - - - - - - - - - - -	85,955  61,703	- 88,964 63,862 63,862 	- 92,077  66,097	- 95,300 68,411 - - - 68,411 - - - - - - - - - - - -	- 98,635  70,805	73,283 73,283 73,283 73,283 73,283 73,283 73,283 73,283 73,283	- 105,661  75,848	- 109,359  78,503  78,503	- 113,186 81,250 - - - 81,250 - - - - - - - - - - - - - - - - - - -	- 117,148  84,094	- 121,248  87,038	90,084	- - 129,884 93,237 - - - 93,237 - - - - - - - - - -	- 134,430 96,500 - - - - 96,500 - - - - - - - - - - -
Miscellaneous Taxes, Licenses and Permits  Sub-total Taxes and Licenses Insurance Property and Liability Insurance Fidelity Bond Insurance Worker's Compensation Director's & Officers' Liability Insurance  Sub-total Insurance  Maintenance & Repair Payroll Supplies Contracts Garbage and Trash Removal Security Payroll/Contract HVAC Repairs and Maintenance Vehicle and Maintenance Equipment Operation and Repairs Miscellaneous Operating and Maintenance Expenses Sub-total Maintenance & Repair Expenses  Supportive Services Commercial Expenses  TOTAL OPERATING EXPENSES PUPA (w/o Reserves/GL Base Rent/Bond Fees) Reserves/Ground Lease Base Rent/Bond Fees	3.5% 3.5% 3.5% 3.5% 3.5% 3.5% 3.5% 3.5%	· · ·	57,600 57,600  57,600         	- 83,048 59,616 - - - 59,616 - - - - - - - - - - - - - - - - - -	85,955  61,703	- 88,964 63,862 63,862 	- 92,077  66,097	- 95,300 68,411 - - - 68,411 - - - - - - - - - - - -	- 98,635  70,805	73,283 73,283 73,283 73,283 73,283 73,283 73,283 73,283 73,283	- 105,661  75,848	- 109,359  78,503  78,503	- 113,186  81,250	- 117,148  84,094	- 121,248  87,038	90,084 90,084 90,084 90,084	- 129,884 93,237 - - - 93,237 - - - - - - - - - - - - - - - - - - -	- 134,430 96,500 - - - - 96,500 - - - - - - - - - - -
Miscellaneous Taxes, Licenses and Permits  Sub-total Taxes and Licenses Insurance Property and Liability Insurance Fidelity Bond Insurance Worker's Compensation Director's & Officers' Liability Insurance  Sub-total Insurance  Maintenance & Repair Payroll Supplies Contracts Garbage and Trash Removal Security Payroll/Contract HVAC Repairs and Maintenance Vehicle and Maintenance Equipment Operation and Repairs Miscellaneous Operating and Maintenance Expenses Sub-total Maintenance & Repair Expenses  Supportive Services Commercial Expenses  TOTAL OPERATING EXPENSES PUPA (w/o Reserves/GL Base Rent/Bond Fees) Reserves/Ground Lease Base Rent/Bond Fees Ground Lease Base Rent	3.5% 3.5% 3.5% 3.5% 3.5% 3.5% 3.5% 3.5%	· · ·	57,600 57,600  57,600         	59,616  59,616  59,616  59,616	85,955  61,703	- 88,964 63,862 - - 63,862 - - - - - - - - - - - - - - - - - -	- 92,077  66,097	- 95,300 68,411 - - - 68,411 - - - - - - - - - - - -	- 98,635  70,805	73,283 73,283 73,283 73,283 73,283 73,283 73,283 73,283 73,283	- 105,661  75,848	- 109,359  78,503  78,503	- 113,186 81,250 - - - 81,250 - - - - - - - - - - - - - - - - - - -	- 117,148  84,094	- 121,248  87,038	90,084	- - 129,884 93,237 - - - 93,237 - - - - - - - - - -	- 134,430 96,500 - - - - 96,500 - - - - - - - - - - -
Miscellaneous Taxes, Licenses and Permits  Sub-total Taxes and Licenses Insurance Property and Liability Insurance Fidelity Bond Insurance Worker's Compensation Director's & Officers' Liability Insurance  Sub-total Insurance  Maintenance & Repair Payroll Supplies Contracts Garbage and Trash Removal Security Payroll/Contract HVAC Repairs and Maintenance Vehicle and Maintenance Equipment Operation and Repairs Miscellaneous Operating and Maintenance Expenses Sub-total Maintenance & Repair Expenses  Supportive Services Commercial Expenses  TOTAL OPERATING EXPENSES PUPA (w/o Reserves/GL Base Rent/Bond Fees) Reserves/Ground Lease Base Rent/Bond Fees	3.5% 3.5% 3.5% 3.5% 3.5% 3.5% 3.5% 3.5%	· · ·	57,600 57,600  57,600  57,600         	- 83,048 59,616	85,955  61,703	- 88,964 63,862 - - 63,862 - - - - - - - - - - - - - - - - - -	- 92,077  66,097	- 95,300 68,411 - - - 68,411 - - - - - - - - - - - -	- 98,635  70,805	73,283 73,283 73,283 73,283 73,283 73,283 73,283 73,283 73,283	- 105,661  75,848	- 109,359  78,503  78,503	- 113,186  81,250	- 117,148  84,094	- 121,248  87,038	90,084 90,084 90,084 90,084	- 129,884  93,237	- 134,430 96,500 - - - - 96,500 - - - - - - - - - - -
Miscellaneous Taxes, Licenses and Permits  Sub-total Taxes and Licenses  Insurance  Property and Liability Insurance Fidelity Bond Insurance Worker's Compensation Director's & Officers' Liability Insurance  Sub-total Insurance  Maintenance & Repair  Payroll Supplies Contracts Garbage and Trash Removal Security Payroll/Contract HVAC Repairs and Maintenance Vehicle and Maintenance Equipment Operation and Repairs Miscellaneous Operating and Maintenance Expenses Sub-total Maintenance & Repair Expenses  Supportive Services  Commercial Expenses  TOTAL OPERATING EXPENSES PUPA (w/o Reserves/GL Base Rent/Bond Fees) Reserves/Ground Lease Base Rent/Bond Fees Ground Lease Base Rent Bond Monitoring Fee	3.5% 3.5% 3.5% 3.5% 3.5% 3.5% 3.5% 3.5%	· · ·	57,600 57,600 57,600 	59,616  59,616  59,616  59,616	85,955  61,703	- 88,964 63,862 - - 63,862 - - - - - - - - - - - - - - - - - -	- 92,077  66,097	- 95,300 68,411 - - - 68,411 - - - - - - - - - - - -	- 98,635  70,805	73,283 73,283 73,283 73,283 73,283 73,283 73,283 73,283 73,283	- 105,661  75,848	- 109,359  78,503  78,503	- 113,186  81,250	- 117,148  84,094	- 121,248  87,038	90,084 90,084 90,084	93,237	- 134,430 96,500 - - - - 96,500 - - - - - - - - - - -
Miscellaneous Taxes, Licenses and Permits  Sub-total Taxes and Licenses Insurance Property and Liability Insurance Fidelity Bond Insurance Worker's Compensation Director's & Officers' Liability Insurance  Maintenance & Repair Payroll Supplies Contracts Garbage and Trash Removal Security Payroll/Contract HVAC Repairs and Maintenance Vehicle and Maintenance Equipment Operation and Repairs Miscellaneous Operating and Maintenance Expenses Sub-total Maintenance & Repair Expenses  Supportive Services  Commercial Expenses  TOTAL OPERATING EXPENSES PUPA (w/o Reserves/GL Base Rent/Bond Fees) Reserves/Ground Lease Base Rent/Bond Fees Ground Lease Base Rent Bond Monitoring Fee Replacement Reserve Deposit Operating Reserve Deposit Other Required Reserve 1 Deposit	3.5% 3.5% 3.5% 3.5% 3.5% 3.5% 3.5% 3.5%	· · ·	57,600 57,600  57,600         	59,616  59,616  59,616  59,616	85,955  61,703	- 88,964 63,862 - - 63,862 - - - - - - - - - - - - - - - - - -	- 92,077  66,097	- 95,300 68,411 - - - 68,411 - - - - - - - - - - - -	- 98,635  70,805	73,283 73,283 73,283 73,283 73,283 73,283 73,283 73,283 73,283	- 105,661  75,848	- 109,359  78,503	- 113,186  81,250	- 117,148  84,094	- 121,248  87,038	90,084 90,084 90,084	- 129,884  93,237	- 134,430 96,500 - - - - 96,500 - - - - - - - - - - -
Miscellaneous Taxes, Licenses and Permits  Sub-total Taxes and Licenses Insurance Property and Liability Insurance Fidelity Bond Insurance Worker's Compensation Director's & Officers' Liability Insurance  Sub-total Insurance Maintenance & Repair Payroll Supplies Contracts Garbage and Trash Removal Security Payroll/Contract HVAC Repairs and Maintenance Vehicle and Maintenance Equipment Operation and Repairs Miscellaneous Operating and Maintenance Expenses Sub-total Maintenance & Repair Expenses  Supportive Services  Commercial Expenses  TOTAL OPERATING EXPENSES PUPA (w/o Reserves/GL Base Rent/Bond Fees) Reserves/Ground Lease Base Rent/Bond Fees Ground Lease Base Rent Bond Monitoring Fee Replacement Reserve Deposit Operating Reserve Deposit	3.5% 3.5% 3.5% 3.5% 3.5% 3.5% 3.5% 3.5%	Commercial to Residential allocation: 100%	57,600  57,600  57,600  57,600	59,616  59,616  59,616  59,616	85,955  61,703	- 88,964 63,862 63,862 	- 92,077  66,097	- 95,300 68,411 - - - 68,411 - - - - - - - - - - - -	- 98,635  70,805	73,283 73,283 73,283 73,283 73,283 73,283 73,283 73,283 73,283	- 105,661  75,848	- 109,359  78,503	- 113,186  81,250	- 117,148  84,094	- 121,248  87,038	90,084 90,084 90,084	- 129,884  93,237	- 134,430 96,500 - - - - 96,500 - - - - - - - - - - -
Miscellaneous Taxes, Licenses and Permits  Sub-total Taxes and Licenses Insurance Property and Liability Insurance Fidelity Bond Insurance Worker's Compensation Director's & Officers' Liability Insurance  Sub-total Insurance  Maintenance & Repair Payroll Supplies Contracts Garbage and Trash Removal Security Payroll/Contract HVAC Repairs and Maintenance Vehicle and Maintenance Equipment Operation and Repairs Miscellaneous Operating and Maintenance Expenses Sub-total Maintenance & Repair Expenses  Supportive Services Commercial Expenses  TOTAL OPERATING EXPENSES PUPA (w/o Reserves/GL Base Rent/Bond Fees) Reserves/Ground Lease Base Rent/Bond Fees Ground Lease Base Rent Bond Monitoring Fee Replacement Reserve Deposit Operating Reserve Deposit Other Required Reserve 2 Deposit Other Required Reserve 2 Deposit	3.5% 3.5% 3.5% 3.5% 3.5% 3.5% 3.5% 3.5%	from 'Commercial Op. Budget' Worksheet;	57,600  57,600  57,600	59,616  59,616  59,616  59,616	85,955  61,703	- 88,964 63,862 63,862 	- 92,077  66,097	- 95,300 68,411 - - - 68,411 - - - - - - - - - - - -	- 98,635  70,805	73,283 73,283 73,283 73,283 73,283 73,283 73,283 73,283 73,283	- 105,661  75,848	- 109,359  78,503	- 113,186  81,250	- 117,148  84,094	- 121,248  87,038	90,084 90,084 90,084 369,657	- 129,884  93,237	- 134,430 96,500 - - - - 96,500 - - - - - - - - - - -
Miscellaneous Taxes, Licenses and Permits  Sub-total Taxes and Licenses  Insurance  Property and Liability Insurance Fidelity Bond Insurance Worker's Compensation Director's & Officers' Liability Insurance  Sub-total Insurance  Maintenance & Repair  Payroll Supplies Contracts Garbage and Trash Removal Security Payroll/Contract HVAC Repairs and Maintenance Vehicle and Maintenance Equipment Operation and Repairs Miscellaneous Operating and Maintenance Expenses  Sub-total Maintenance & Repair Expenses  Supportive Services  Commercial Expenses  TOTAL OPERATING EXPENSES PUPA (w/o Reserves/GL Base Rent/Bond Fees) Reserves/Ground Lease Base Rent/Bond Fees Ground Lease Base Rent Bond Monitoring Fee Replacement Reserve Deposit Operating Reserve Deposit Other Required Reserve 1 Deposit	3.5% 3.5% 3.5% 3.5% 3.5% 3.5% 3.5% 3.5%	Commercial to Residential allocation: 100%	57,600  57,600  57,600	59,616  59,616  59,616  59,616	85,955  61,703	- 88,964 63,862 63,862 	- 92,077  66,097		- 98,635  70,805	73,283 73,283 73,283 73,283 73,283 73,283 73,283 73,283 73,283	- 105,661  75,848	- 109,359  78,503	- 113,186  81,250	- 117,148  84,094	- 121,248  87,038	90,084 90,084 90,084 369,657	- 129,884  93,237	- 134,430 96,500 - - - - 96,500 - - - - - - - - - - -

Small Sites Project			Year 1	Year 2	Year 3	Year 4	Year 5	Year 6	Year 7	Year 8	Year 9	Year 10	Year 11	Year 12	Year 13	Year 14	Year 15	Year 16
			2025	2026	2027	2028	2029	2030	2031	2032	2033	2034	2035	2036	2037	2038	2039	2040
	% annual	Comments	2020	2020								200 :	2000	2000				
INCOME TOTAL OPERATING EXPENSES (w/ Reserves/GL Base Rent/ Bond	increase	(related to annual inc assumptions)	Total 236,360	Total 244,633	Total 253,195	Total 262,057	Total 271,229	Total 280,722	Total 290,547	Total 300,716	Total 311,241	Total 322,134	Total 333,409	Total   345,078	Total 357,156	Total 369,657	Total 382,595	Total 395,985
PUPA (w/ Reserves/GL Base Rent/Bond Fees)	-		3,693	244,000	200,100	202,007	27 1,223	200,122	230,341	300,710	311,241	322, 134	333,403	343,070	337,130	303,037	302,333	333,303
NET OPERATING INCOME (INCOME minus OP EXPENSES)			0	0	(154,841)	(161,244)	(167,896)	(174,805)	(181,983)	(189,438)	(197,181)	(205,223)	(213,575)	(222,248)	(231,255)	(240,608)	(250,320)	(260,404)
DEBT SERVICE/MUST PAY PAYMENTS ("hard debt"/amortized load Hard Debt - First Lender	<del>-</del>	Enter comments re: annual increase, etc.	#N/A	Note: Hidden co	olumns are in be #N/A	etween total colu #N/A	mns. To update, #N/A	/delete values in #N/A	yellow cells, mar #N/A	nipulate each ce #N/A	ll rather than drag	gging across mu #N/A	ltiple cells. #N/A	#N/A	#N/A	#N/A	#N/A	#N/A
Hard Debt - Second Lender (HCD Program 0.42% pymt, or other 2nd		Enter comments re: annual increase, etc.	#N/A	#N/A	#N/A	#N/A	#N/A	#N/A	#N/A	#N/A	#N/A	#N/A	#N/A	#N/A	#N/A	#N/A	#N/A	#N/A
Hard Debt - Third Lender (Other HCD Program, or other 3rd Lender) Hard Debt - Fourth Lender	<b>⊣</b>	Enter comments re: annual increase, etc.  Enter comments re: annual increase, etc.	-	-	-	-	-	-	-	-	-	-	-	-	-	-	-	-
	1	from 'Commercial Op. Budget' Worksheet;	-	-	-	-	-	-	-	-	-	-	-	-				-
Commercial Hard Debt Service  TOTAL HARD DEBT SERVICE		Commercial to Residential allocation: 100%	- <u> </u> #N/A	- <u> </u> #N/A	#N/A	- #N/A	#N/A	#N/A	- #N/A	#N/A	 #N/A	- #N/A	- <u> </u> #N/A	- <u> </u> #N/A	- <u> </u> #N/A	- <u> </u> #N/A	- <u> </u> #N/A	- #N/A
CASH FLOW (NOI minus DEBT SERVICE)			#N/A	#N/A	#N/A	#N/A	#N/A	#N/A	#N/A	#N/A	#N/A	#N/A	#N/A	#N/A	#N/A	#N/A	#N/A	#N/A
USES OF CASH FLOW BELOW (This row also shows DSCR.)		DSCR:	#N/A	#N/A	#N/A	#N/A	#N/A	#N/A	#N/A	#N/A	#N/A	#N/A	#N/A	#N/A	#N/A	#N/A	#N/A	#N/A
"Below-the-line" Asset Mgt fee (uncommon in new projects, see police	3.5%	per MOHCD policy		Note: Hidden co	olumns are in be	etween total colu	mns. To update	/delete values in	yellow cells, mar	nipulate each ce	ll rather than drag	gging across mu	Itiple cells.					
Partnership Management Fee (see policy for limits)	3.5%	per MOHCD policy	-															
Investor Service Fee (aka "LP Asset Mgt Fee") (see policy for limits)		per MOHCD policy no annual increase	-															
Other Payments Non-amortizing Loan Pmnt - Lender 1	1	Enter comments re: annual increase, etc.	-															
Non-amortizing Loan Pmnt - Lender 2	]	Enter comments re: annual increase, etc.	-															
Deferred Developer Fee (Enter amt <= Max Fee from row 131)			-								20,000	20,000						
TOTAL PAYMENTS PRECEDING MOHCD			-	-	-	-	-	-	-	-	20,000	20,000	-	-	-	-	-	-
RESIDUAL RECEIPTS (CASH FLOW minus PAYMENTS PRECEDIN			#N/A	#N/A	#N/A	#N/A	#N/A	#N/A	#N/A	#N/A	#N/A	#N/A	#N/A	#N/A	#N/A	#N/A	#N/A	#N/A
Does Project have a MOHCD Residual Receipt Obligation? Will Project Defer Developer Fee?	No No																	
Residual Receipts split for all years Lender/Owner	0% / 100%																	
			#N/A	#N/A	#N/A													# <i>N/A</i> #N/A
	Dist. Soft	1	m <b>u</b> r.	mur	mun													111 <b>4</b> 77
MOHCD RESIDUAL RECEIPTS DEBT SERVICE	Debt Loans					Ι		1	1		1		1					
	400 000/	Allocation per pro rata share of all soft debt	*****	*****	<b>#2.1/2</b>		*****			<b>(2.1/4</b> )		<b>***</b> *********************************	<b>***</b>	<b>""</b>	*****			<b>***</b>
MOHCD Residual Receipts Amount Due Proposed MOHCD Residual Receipts Amount to Loan Repayment	100.00%	loans, and MOHCD residual receipts policy	#N/A 507,031	#N/A #N/A	#N/A #N/A	#N/A #N/A	#N/A #N/A	#N/A #N/A	#N/A #N/A	#N/A #N/A	#N/A #N/A	#N/A #N/A	#N/A #N/A	#N/A #N/A	#N/A #N/A	#N/A #N/A	#N/A #N/A	#N/A #N/A
Proposed MOHCD Residual Receipts Amount to Residual Ground		Proposed Total MOHCD Amt Due less Loan	001,001	m q r	77.47.4		<b>.</b>	ni q/ t		771471	71.47.	714/73	71.47.	77.				<i></i>
Lease Proposed MOHCD Residual Receipts Amount to Replacement	1	Repayment	-	-	-	-	-	-	-	-	-	-	-	-	-	-	-	-
Reserve			#N/A	#N/A	#N/A	#N/A	#N/A	#N/A	#N/A	#N/A	#N/A	#N/A	#N/A	#N/A	#N/A	#N/A	#N/A	#N/A
NON-MOHCD RESIDUAL RECEIPTS DEBT SERVICE																		
HCD Residual Receipts Amount Due		No HCD Financing	#N/A	#N/A	#N/A	#N/A	#N/A	#N/A	#N/A	#N/A	#N/A	#N/A	#N/A	#N/A	#N/A	#N/A	#N/A	#N/A
Lender 4 Residual Receipts Due Lender 5 Residual Receipts Due	0.00% 0.00%		#N/A #N/A	#N/A #N/A	#N/A #N/A	#N/A #N/A	#N/A #N/A	#N/A #N/A	#N/A #N/A	#N/A #N/A	#N/A #N/A	#N/A #N/A	#N/A #N/A	#N/A #N/A	#N/A #N/A	#N/A #N/A	#N/A #N/A	#N/A #N/A
Total Non-MOHCD Residual Receipts Debt Service			#N/A	#N/A	#N/A	#N/A	#N/A	#N/A	#N/A	#N/A	#N/A	#N/A	#N/A	#N/A	#N/A	#N/A	#N/A	#N/A
REMAINDER (Should be zero unless there are distributions																		
below)	7		#N/A	#N/A	#N/A	#N/A	#N/A	#N/A	#N/A	#N/A	#N/A	#N/A	#N/A	#N/A	#N/A	#N/A	#N/A	#N/A
Owner Distributions/Incentive Management Fee Other Distributions/Uses	1		#N/A -	#N/A	#N/A	#N/A	#N/A	#N/A	#N/A	#N/A	#N/A	#N/A	#N/A	#N/A	#N/A	#N/A	#N/A	#N/A
Final Balance (should be zero)	-		#N/A	#N/A	#N/A	#N/A	#N/A	#N/A	#N/A	#N/A	#N/A	#N/A	#N/A	#N/A	#N/A	#N/A	#N/A	#N/A
REPLACEMENT RESERVE - RUNNING BALANCE	_	1.5x Original Capitalized RR = \$914,672																
Replacement Reserve Starting Balance Replacement Reserve Deposits	-		609,782	601,182	#N/A	#N/A	#N/A	#N/A	#N/A	#N/A	#N/A	#N/A	#N/A	#N/A	#N/A	#N/A	#N/A	#N/A
City Share Replacement Reserve Deposit (Small Sites Only)			-	#N/A	- #N/A	#N/A	#N/A	#N/A	- #N/A	#N/A	- #N/A	#N/A	#N/A	#N/A	- #N/A	- #N/A	- #N/A	#N/A
Repayment of City Loan from Cash Out (Small Sites Only)																		
Replacement Reserve Deposits (Non-Operating Account) Replacement Reserve Withdrawals (ideally tied to CNA)	-		8,600	10,504	8,773	26,170	12,071	14,084	25,052	40,098	38,550	425,881	40,429	14,950	68,849	25,493	97,246	17,879
Replacement Reserve Interest	]													·				
RR Running Balance	1	RR Balance/Unit	<b>601,182</b> \$9,393	#N/A	#N/A	#N/A	#N/A	#N/A	#N/A	#N/A	#N/A	#N/A	#N/A	#N/A	#N/A	#N/A	#N/A	#N/A
OPERATING RESERVE - RUNNING BALANCE	_	TAIX Datatice/Offic	ψσ,υσυ															
Operating Reserve Starting Balance	4		-	-	-	-	-	-	-	-	-	-	-	-	-	-	-	
Operating Reserve Deposits Operating Reserve Withdrawals	1		-	-	-	-	-	-	-	-	-	-	-	-	-	-	-	-
Operating Reserve Interest	]																	
OR Running Balance		s a % of Prior Yr Op Exps + Debt Service	-	- #N/A	- #N/A	- #N/A	- #N/A	- #N/A	- #N/A	- #N/A	- #N/A	- #N/A	- #N/A	- #N/A	- #N/A	- #N/A	- #N/A	- #N/A
OTHER REQUIRED RESERVE 1 - RUNNING BALANCE				111 1/11	,,, <b>v</b> , t	// <b>4/ /</b> 1	11.14.13	111/77	/// W// \	// <b>*//</b> 1	//· 4// \	,,,, v, t	(11 W/ 1	111 W/T	,,,,,,,	,,, v, r	(11 4/ 1	111 11/11
Other Reserve 1 Starting Balance Other Reserve 1 Deposits	-			-	-	-	-	-	-	-	-	-	-	-	-	-	-	-
Other Reserve 1 Deposits Other Reserve 1 Withdrawals	1		-	-	-	-	-	-	-	-	-	-	-	-	-	-	-	-
Other Reserve 1 Interest	]																	
Other Required Reserve 1 Running Balance	1		-	-	-	-	-	-	-	-	-	-	-	-	-	-	-	-
OTHER RESERVE 2 - RUNNING BALANCE Other Reserve 2 Starting Balance	7			Γ				1					Ι	Ι			·	
Other Reserve 2 Starting Balance Other Reserve 2 Deposits	1		-	-	-	-	-	-	-	-	-	-	-	-	-	-	-	-
Other Reserve 2 Withdrawals	]																	
Other Reserve 2 Interest  Other Required Reserve 2 Running Balance			-	-	-	-	-	-	-	-	-	-	-	-	-	-	_	-
2 Jan en 1.000110 2 Maining Balanoo																		

## 629 Post

Small Sites Project	64	1	Year 17	Year 18	Year 19	Year 20
·			2041	2042	2043	2044
NO.445	% annual	Comments	T. (.)	T . ( . )	T. (-)	<b>T</b>
NCOME Residential - Tenant Rents	increase 2.5%	(related to annual inc assumptions)	<b>Total</b> 109,877	<b>Total</b> 112,624	<b>Total</b> 115,440	<b>Total</b> 118,326
Residential - Tenant Assistance Payments (Non-LOSP)	2.5%		-	-	-	-
Commercial Space	2.5%	from 'Commercial Op. Budget' Worksheet; Commercial to Residential allocation: 100%	53,442	54,778	56,148	57,551
Residential Parking	2.5%		-	-	-	-
discellaneous Rent Income Supportive Services Income	2.5% 2.5%		-		-	-
nterest Income - Project Operations	2.5%		-	-	-	-
aundry and Vending	2.5%		-	-	-	-
enant Charges	2.5%		-	-		-
liscellaneous Residential Income	2.5%	from 'Commercial Op. Budget' Worksheet;	-	-	-	-
ther Commercial Income	2.5%	Commercial to Residential allocation: 100%  Link from Reserve Section below, as	-	-	-	-
/ithdrawal from Capitalized Reserve (deposit to operating account)	n/a	applicable				
Gross Potential Income		5	163,319	167,402	171,587	175,877
acancy Loss - Residential - Tenant Rents acancy Loss - Residential - Tenant Assistance Payments	n/a n/a	Enter formulas manually per relevant MOH policy; annual incrementing usually not	(10,988)	(11,262)	(11,544)	(11,833
acancy Loss - Commercial	n/a	appropriate	(13,361)	(13,695)	(14,037)	(14,388
PERATING EXPENSES			138,971	142,445	146,007	149,657
lanagement		1st Year to be set according to HUD		I		
lanagement Fee	3.5%	schedule.	-	-	-	-
sset Management Fee Sub-total Management Expenses	3.5%	per MOHCD policy	-	<u>-  </u>	<u>-  </u>	-
alaries/Benefits			-	-	-	-
ffice Salaries	3.5%		-	-	- ]	-
lanager's Salary	3.5%		36,414	37,688	39,007	40,373
lealth Insurance and Other Benefits Other Salaries/Benefits	3.5% 3.5%		19,976	20,675	21,398	22,147
dministrative Rent-Free Unit	3.5%		-	-	-	-
Sub-total Salaries/Benefits			56,389	58,363	60,406	62,520
dministration dvertising and Marketing	3.5%					
Office Expenses	3.5%		-	-		-
office Rent	3.5%		-	-	-	-
egal Expense - Property	3.5%		5,202	5,384	5,572	5,768
udit Expense sookkeeping/Accounting Services	3.5% 3.5%		5,202	5,384	5,572	5,768
ad Debts	3.5%		-	-	-	-
1iscellaneous	3.5%		-	-	-	-
Sub-total Administration Expenses			10,404	10,768	11,145	11,535
Electricity	3.5%		39,015	40,380	41,794	43,256
Vater	3.5%		26,010	26,920	27,862	28,838
Sas	3.5%		13,005	13,460	13,931	14,419
ewer Sub-total Utilities	3.5%		26,010 <b>104,039</b>	26,920 <b>107,681</b>	27,862 <b>111,449</b>	28,838 <b>115,350</b>
axes and Licenses			104,000	101,001	111,440	110,000
	3.5%		139,135	144,005	149,045	154,262
				-		
ayroll Taxes	3.5%				<del></del>	
ayroll Taxes discellaneous Taxes, Licenses and Permits	3.5% 3.5%		139.135	- 144.005	149.045	154.262
Payroll Taxes  Miscellaneous Taxes, Licenses and Permits  Sub-total Taxes and Licenses	3.5% 3.5%		139,135	- 144,005	149,045	- 154,262
Payroll Taxes  Miscellaneous Taxes, Licenses and Permits  Sub-total Taxes and Licenses  Insurance  Property and Liability Insurance	3.5% 3.5% 3.5%		- 139,135 99,878		149,045 106,991	
ayroll Taxes liscellaneous Taxes, Licenses and Permits Sub-total Taxes and Licenses Insurance Insurance Insurance Insurance Insurance Insurance Insurance Insurance	3.5% 3.5% 3.5% 3.5%		99,878	144,005 103,373	106,991	154,262 110,736
ayroll Taxes  discellaneous Taxes, Licenses and Permits  Sub-total Taxes and Licenses  nsurance roperty and Liability Insurance idelity Bond Insurance Vorker's Compensation	3.5% 3.5% 3.5% 3.5% 3.5%			144,005	· .	154,262
ayroll Taxes  discellaneous Taxes, Licenses and Permits  Sub-total Taxes and Licenses  nsurance roperty and Liability Insurance idelity Bond Insurance Vorker's Compensation	3.5% 3.5% 3.5% 3.5% 3.5% 3.5%		99,878	144,005 103,373	106,991	154,262 110,736
ayroll Taxes liscellaneous Taxes, Licenses and Permits  Sub-total Taxes and Licenses nsurance roperty and Liability Insurance idelity Bond Insurance /orker's Compensation irector's & Officers' Liability Insurance Sub-total Insurance laintenance & Repair	3.5% 3.5% 3.5% 3.5% 3.5% 3.5%		99,878	144,005 103,373 - - -	106,991 - - -	154,262 110,736 - -
ayroll Taxes liscellaneous Taxes, Licenses and Permits  Sub-total Taxes and Licenses asurance roperty and Liability Insurance idelity Bond Insurance Vorker's Compensation irector's & Officers' Liability Insurance  Sub-total Insurance laintenance & Repair ayroll	3.5% 3.5% 3.5% 3.5% 3.5% 3.5%		99,878 - - - 99,878	144,005 103,373 - - -	106,991 - - -	154,262 110,736 - -
Payroll Taxes Miscellaneous Taxes, Licenses and Permits  Sub-total Taxes and Licenses Insurance Property and Liability Insurance Morker's Compensation Director's & Officers' Liability Insurance  Sub-total Insurance Payroll Payroll Payroll Payroll Payroll Payroll	3.5% 3.5% 3.5% 3.5% 3.5% 3.5% 3.5%		99,878	144,005 103,373 - - - - 103,373	106,991 - - - - 106,991	154,262 110,736 - - - 110,736
discellaneous Taxes, Licenses and Permits  Sub-total Taxes and Licenses asurance roperty and Liability Insurance idelity Bond Insurance Vorker's Compensation Pirector's & Officers' Liability Insurance  Sub-total Insurance laintenance & Repair ayroll supplies contracts Garbage and Trash Removal	3.5% 3.5% 3.5% 3.5% 3.5% 3.5% 3.5% 3.5%		99,878 - - - 99,878	144,005  103,373  103,373  103,373	106,991 - - - - 106,991	154,262 110,736 - - - 110,736
discellaneous Taxes, Licenses and Permits  Sub-total Taxes and Licenses asurance roperty and Liability Insurance idelity Bond Insurance Vorker's Compensation Pirector's & Officers' Liability Insurance  Sub-total Insurance laintenance & Repair ayroll supplies contracts arbage and Trash Removal ecurity Payroll/Contract	3.5% 3.5% 3.5% 3.5% 3.5% 3.5% 3.5% 3.5%		99,878 - - - 99,878 - - - -	144,005  103,373  103,373	106,991 - - - 106,991 - - - - - -	154,262  110,736  110,736
ayroll Taxes discellaneous Taxes, Licenses and Permits  Sub-total Taxes and Licenses asurance roperty and Liability Insurance idelity Bond Insurance /orker's Compensation irector's & Officers' Liability Insurance  Sub-total Insurance laintenance & Repair ayroll upplies contracts arbage and Trash Removal ecurity Payroll/Contract VAC Repairs and Maintenance	3.5% 3.5% 3.5% 3.5% 3.5% 3.5% 3.5% 3.5%		99,878 - - - 99,878 - - - - -	144,005  103,373  103,373	106,991 106,991	154,262  110,736  110,736
ayroll Taxes liscellaneous Taxes, Licenses and Permits  Sub-total Taxes and Licenses asurance roperty and Liability Insurance idelity Bond Insurance /orker's Compensation irector's & Officers' Liability Insurance Sub-total Insurance laintenance & Repair ayroll upplies ontracts arbage and Trash Removal ecurity Payroll/Contract VAC Repairs and Maintenance ehicle and Maintenance Equipment Operation and Repairs	3.5% 3.5% 3.5% 3.5% 3.5% 3.5% 3.5% 3.5%		99,878 - - - 99,878 - - - -	144,005  103,373  103,373	106,991 - - - 106,991 - - - - - -	154,262  110,736  110,736
ayroll Taxes liscellaneous Taxes, Licenses and Permits  Sub-total Taxes and Licenses asurance roperty and Liability Insurance idelity Bond Insurance /orker's Compensation irector's & Officers' Liability Insurance  Sub-total Insurance aintenance & Repair ayroll upplies ontracts arbage and Trash Removal ecurity Payroll/Contract VAC Repairs and Maintenance ehicle and Maintenance Equipment Operation and Repairs	3.5% 3.5% 3.5% 3.5% 3.5% 3.5% 3.5% 3.5%		99,878 99,878	144,005  103,373  103,373	106,991 106,991	154,262  110,736  110,736
ayroll Taxes iscellaneous Taxes, Licenses and Permits  Sub-total Taxes and Licenses isurance roperty and Liability Insurance delity Bond Insurance /orker's Compensation irector's & Officers' Liability Insurance  Sub-total Insurance aintenance & Repair ayroll upplies ontracts arbage and Trash Removal ecurity Payroll/Contract VAC Repairs and Maintenance ehicle and Maintenance Equipment Operation and Repairs iscellaneous Operating and Maintenance Expenses  Sub-total Maintenance & Repair Expenses	3.5% 3.5% 3.5% 3.5% 3.5% 3.5% 3.5% 3.5%		99,878 99,878	144,005  103,373  103,373	106,991 106,991	154,262  110,736  110,736
Sub-total Taxes and Licenses and Permits  Sub-total Taxes and Licenses surance roperty and Liability Insurance delity Bond Insurance rorker's Compensation irector's & Officers' Liability Insurance  Sub-total Insurance aintenance & Repair ayroll upplies ontracts arbage and Trash Removal ecurity Payroll/Contract VAC Repairs and Maintenance enhicle and Maintenance Equipment Operation and Repairs iscellaneous Operating and Maintenance Expenses  Sub-total Maintenance & Repair Expenses  Supportive Services	3.5% 3.5% 3.5% 3.5% 3.5% 3.5% 3.5% 3.5%	from 'Commercial Op. Budget' Worksheet; Commercial to Residential allocation: 100%	99,878 99,878	144,005  103,373  103,373	106,991 106,991	154,262  110,736  110,736
ayroll Taxes liscellaneous Taxes, Licenses and Permits  Sub-total Taxes and Licenses nsurance roperty and Liability Insurance idelity Bond Insurance /orker's Compensation irector's & Officers' Liability Insurance  Sub-total Insurance laintenance & Repair ayroll upplies ontracts larbage and Trash Removal ecurity Payroll/Contract VAC Repairs and Maintenance ehicle and Maintenance Equipment Operation and Repairs liscellaneous Operating and Maintenance Expenses Sub-total Maintenance & Repair Expenses  upportive Services  OTAL OPERATING EXPENSES	3.5% 3.5% 3.5% 3.5% 3.5% 3.5% 3.5% 3.5%	from 'Commercial Op. Budget' Worksheet; Commercial to Residential allocation: 100%	99,878 99,878	144,005  103,373  103,373	106,991 106,991	154,262  110,736  110,736
ayroll Taxes liscellaneous Taxes, Licenses and Permits  Sub-total Taxes and Licenses asurance roperty and Liability Insurance idelity Bond Insurance /orker's Compensation irector's & Officers' Liability Insurance  Sub-total Insurance laintenance & Repair ayroll upplies ontracts arbage and Trash Removal ecurity Payroll/Contract VAC Repairs and Maintenance ehicle and Maintenance Equipment Operation and Repairs liscellaneous Operating and Maintenance Expenses Sub-total Maintenance & Repair Expenses  upportive Services  OTAL OPERATING EXPENSES PUPA (w/o Reserves/GL Base Rent/Bond Fees)	3.5% 3.5% 3.5% 3.5% 3.5% 3.5% 3.5% 3.5%		99,878	144,005  103,373  103,373	106,991	154,262  110,736  110,736
ayroll Taxes liscellaneous Taxes, Licenses and Permits  Sub-total Taxes and Licenses asurance roperty and Liability Insurance idelity Bond Insurance /orker's Compensation irector's & Officers' Liability Insurance  Sub-total Insurance  laintenance & Repair ayroll upplies ontracts farbage and Trash Removal ecurity Payroll/Contract VAC Repairs and Maintenance ehicle and Maintenance Equipment Operation and Repairs liscellaneous Operating and Maintenance Expenses Sub-total Maintenance & Repair Expenses  upportive Services ommercial Expenses  OTAL OPERATING EXPENSES PUPA (w/o Reserves/GL Base Rent/Bond Fees) eserves/Ground Lease Base Rent/Bond Fees)	3.5% 3.5% 3.5% 3.5% 3.5% 3.5% 3.5% 3.5%		99,878	144,005  103,373  103,373	106,991	154,262  110,736  110,736
ayroll Taxes discellaneous Taxes, Licenses and Permits  Sub-total Taxes and Licenses asurance roperty and Liability Insurance idelity Bond Insurance vorker's Compensation director's & Officers' Liability Insurance  Sub-total Insurance  ayroll dupplies contracts directed and Trash Removal decurity Payroll/Contract VAC Repairs and Maintenance dehicle and Maintenance Equipment Operation and Repairs discellaneous Operating and Maintenance Expenses Sub-total Maintenance & Repair Expenses  commercial Expenses  OTAL OPERATING EXPENSES PUPA (w/o Reserves/GL Base Rent/Bond Fees) deserves/Ground Lease Base Rent/Bond Fees  round Lease Base Rent fond Monitoring Fee	3.5% 3.5% 3.5% 3.5% 3.5% 3.5% 3.5% 3.5%		99,878	144,005  103,373  103,373	106,991	154,262  110,736  110,736
Autoral Taxes Autoral Taxes and Licenses Autoral Insurance Autoral Insuranc	3.5% 3.5% 3.5% 3.5% 3.5% 3.5% 3.5% 3.5%		99,878	144,005  103,373  103,373	106,991 106,991	154,262  110,736  110,736
ayroll Taxes discellaneous Taxes, Licenses and Permits  Sub-total Taxes and Licenses asurance droperty and Liability Insurance idelity Bond Insurance drorker's Compensation director's & Officers' Liability Insurance  Sub-total Insurance  Sub-total Insurance diaintenance & Repair drayroll drayroll drayplies dontracts drabage and Trash Removal decurity Payroll/Contract decurity Payroll/Contract decurity Payroll/Contract decurity Payroll Admintenance dehicle and Maintenance Equipment Operation and Repairs discellaneous Operating and Maintenance Expenses Sub-total Maintenance & Repair Expenses  supportive Services  COTAL OPERATING EXPENSES PUPA (w/o Reserves/GL Base Rent/Bond Fees) deserves/Ground Lease Base Rent/Bond Fees deplacement Reserve Deposit deperating Reserve Deposit	3.5% 3.5% 3.5% 3.5% 3.5% 3.5% 3.5% 3.5%		99,878	144,005  103,373  103,373	106,991 106,991	154,262  110,736  110,736
Property and Liability Insurance Fidelity Bond Insurance Vorker's Compensation Director's & Officers' Liability Insurance  Sub-total Insurance  Maintenance & Repair Payroll Supplies Contracts Carbage and Trash Removal Security Payroll/Contract MVAC Repairs and Maintenance Mehicle and Maintenance Equipment Operation and Repairs Miscellaneous Operating and Maintenance Expenses  Sub-total Maintenance & Repair Expenses  Supportive Services  Commercial Expenses	3.5% 3.5% 3.5% 3.5% 3.5% 3.5% 3.5% 3.5%		99,878 99,878	144,005  103,373  103,373	106,991 106,991	154,262  110,736

MOHCD Proforma - 20 Year Cash Flow

Small Sites Project			Year 17	Year 18	Year 19	Year
			2041	2042	2043	2044
INCOME	% annual	Comments (related to annual inc assumptions)	Total	Total	Total	Tota
INCOME TOTAL OPERATING EXPENSES (w/ Reserves/GL Base Rent/ Bon	increase nd Fees)	(related to annual inc assumptions)	Total 409,845	Total 424,190	Total   439,036	Tota 454,
PUPA (w/ Reserves/GL Base Rent/Bond Fees NET OPERATING INCOME (INCOME minus OP EXPENSES)	<b>i)</b>		(270,874)	(281,744)	(293,030)	(304,
DEBT SERVICE/MUST PAY PAYMENTS ("hard debt"/amortized lo	oans)		(=: 0,0: 1)	(201,111)	(200,000)	(001,
Hard Debt - First Lender		Enter comments re: annual increase, etc.	#N/A	#N/A	#N/A	#N/A
Hard Debt - Second Lender (HCD Program 0.42% pymt, or other 2nd		Enter comments re: annual increase, etc.	#N/A	#N/A	#N/A	#N/A
Hard Debt - Third Lender (Other HCD Program, or other 3rd Lender)	_	Enter comments re: annual increase, etc.	-	-	-	
Hard Debt - Fourth Lender	4	Enter comments re: annual increase, etc.  from 'Commercial Op. Budget' Worksheet;	-	-	-	
Commercial Hard Debt Service		Commercial to Residential allocation: 100%	-	-	-	
TOTAL HARD DEBT SERVICE	Ē		#N/A	#N/A	#N/A	#N/A
CASH FLOW (NOI minus DEBT SERVICE)			#N/A	#N/A	#N/A	#N/A
USES OF CASH FLOW BELOW (This row also shows DSCR.)		DSCR:	#N/A	#N/A	#N/A	#
USES THAT PRECEDE MOHCD DEBT SERVICE IN WATERFALL 'Below-the-line" Asset Mgt fee (uncommon in new projects, see polic	3.5%	per MOHCD policy				
Partnership Management Fee (see policy for limits)	3.5%	per MOHCD policy per MOHCD policy				
nvestor Service Fee (aka "LP Asset Mgt Fee") (see policy for limits)	3.376	per MOHCD policy no annual increase				
Other Payments		por morroz ponej ne annaan mercaec				
Non-amortizing Loan Pmnt - Lender 1		Enter comments re: annual increase, etc.				
Non-amortizing Loan Pmnt - Lender 2	_	Enter comments re: annual increase, etc.				
Deferred Developer Fee (Enter amt <= Max Fee from row 131)	╛					
TOTAL PAYMENTS PRECEDING MOHCE						
RESIDUAL RECEIPTS (CASH FLOW minus PAYMENTS PRECEDI	,		#N/A	#N/A	#N/A	#N/A
Does Project have a MOHCD Residual Receipt Obligation?	No					
Will Project Defer Developer Fee?	<b>No</b>					
Residual Receipts split for all years Lender/Owner	0% / 100%		#1//	#11/4	#61/4	#N/A
			#N/A #N/A	# <i>N/A</i> #N/A	# <i>N/A</i> #N/A	#N/# #N/#
	Dist. Soft	1	77.47.4	,,,,,,,,,,,,,,,,,,,,,,,,,,,,,,,,,,,,,,	<i></i>	
MOHCD RESIDUAL RECEIPTS DEBT SERVICE	Debt Loans					
	7	All and the second an				
MOHCD Residual Receipts Amount Due	100.00%	Allocation per pro rata share of all soft debt loans, and MOHCD residual receipts policy	#N/A	#N/A	#N/A	#N/
Proposed MOHCD Residual Receipts Amount to Loan Repayment		ionio, and morros roomani roompto ponoj	#N/A	#N/A	#N/A	#N//
Proposed MOHCD Residual Receipts Amount to Residual Ground	7	Proposed Total MOHCD Amt Due less Loan				
Lease	_	Repayment	-	-	-	
Proposed MOHCD Residual Receipts Amount to Replacement			//N.1./.A	//N.1/A	((8.1/4)	// <b>N</b> 1//
Reserve	4	<u> </u>	#N/A	#N/A	#N/A	#N/ <i>I</i>
NON-MOHCD RESIDUAL RECEIPTS DEBT SERVICE		No LIOD Financia a	#N1/A	//N1/A	//N1/A	// <b>N</b> 1//
HCD Residual Receipts Amount Due Lender 4 Residual Receipts Due	0.00%	No HCD Financing	#N/A #N/A	#N/A #N/A	#N/A #N/A	#N/# #N/#
Lender 5 Residual Receipts Due	0.00%		#N/A	#N/A	#N/A	#N/
Total Non-MOHCD Residual Receipts Debt Service	e		#N/A	#N/A	#N/A	#N//
REMAINDER (Should be zero unless there are distributions						
pelow)	_		#N/A	#N/A	#N/A	#N/
Owner Distributions/Incentive Management Fee					πIV/A	
Other Distributions/Uses	7		#N/A	#N/A	#N/A	#N/
Final Ralanco (chould be zero)					#N/A	
,	]		#N/A #N/A	#N/A #N/A		
REPLACEMENT RESERVE - RUNNING BALANCE	]	1.5x Original Capitalized RR = \$914,672	#N/A	#N/A	#N/A #N/A	#N/.
REPLACEMENT RESERVE - RUNNING BALANCE Replacement Reserve Starting Balance	]	1.5x Original Capitalized RR = \$914,672			#N/A	#N/
REPLACEMENT RESERVE - RUNNING BALANCE Replacement Reserve Starting Balance Replacement Reserve Deposits	]	1.5x Original Capitalized RR = \$914,672	#N/A #N/A	#N/A #N/A -	#N/A #N/A #N/A	#N/
REPLACEMENT RESERVE - RUNNING BALANCE Replacement Reserve Starting Balance Replacement Reserve Deposits City Share Replacement Reserve Deposit (Small Sites Only)		1.5x Original Capitalized RR = \$914,672	#N/A	#N/A	#N/A #N/A	#N/
REPLACEMENT RESERVE - RUNNING BALANCE Replacement Reserve Starting Balance Replacement Reserve Deposits City Share Replacement Reserve Deposit (Small Sites Only) Repayment of City Loan from Cash Out (Small Sites Only)		1.5x Original Capitalized RR = \$914,672	#N/A #N/A	#N/A #N/A -	#N/A #N/A #N/A	#N/
REPLACEMENT RESERVE - RUNNING BALANCE Replacement Reserve Starting Balance Replacement Reserve Deposits City Share Replacement Reserve Deposit (Small Sites Only) Repayment of City Loan from Cash Out (Small Sites Only) Replacement Reserve Deposits (Non-Operating Account) Replacement Reserve Withdrawals (ideally tied to CNA)		1.5x Original Capitalized RR = \$914,672	#N/A #N/A	#N/A #N/A -	#N/A #N/A #N/A	#N/ #N/ #N/
REPLACEMENT RESERVE - RUNNING BALANCE Replacement Reserve Starting Balance Replacement Reserve Deposits City Share Replacement Reserve Deposit (Small Sites Only) Repayment of City Loan from Cash Out (Small Sites Only) Replacement Reserve Deposits (Non-Operating Account) Replacement Reserve Withdrawals (ideally tied to CNA) Replacement Reserve Interest		1.5x Original Capitalized RR = \$914,672	#N/A #N/A - #N/A	#N/A #N/A - #N/A	#N/A #N/A #N/A - #N/A 12,440	#N/ #N/ #N/
REPLACEMENT RESERVE - RUNNING BALANCE Replacement Reserve Starting Balance Replacement Reserve Deposits City Share Replacement Reserve Deposit (Small Sites Only) Repayment of City Loan from Cash Out (Small Sites Only) Replacement Reserve Deposits (Non-Operating Account) Replacement Reserve Withdrawals (ideally tied to CNA) Replacement Reserve Interest  RR Running Balance		1.5x Original Capitalized RR = \$914,672  RR Balance/Unit	#N/A #N/A - #N/A	#N/A #N/A - #N/A	#N/A #N/A #N/A - #N/A	#N/ #N/ #N/
REPLACEMENT RESERVE - RUNNING BALANCE Replacement Reserve Starting Balance Replacement Reserve Deposits City Share Replacement Reserve Deposit (Small Sites Only) Repayment of City Loan from Cash Out (Small Sites Only) Replacement Reserve Deposits (Non-Operating Account) Replacement Reserve Withdrawals (ideally tied to CNA) Replacement Reserve Interest  RR Running Balance OPERATING RESERVE - RUNNING BALANCE	]		#N/A #N/A - #N/A 32,715 #N/A	#N/A #N/A - #N/A	#N/A #N/A #N/A - #N/A 12,440	#N/ #N/ #N/
REPLACEMENT RESERVE - RUNNING BALANCE Replacement Reserve Starting Balance Replacement Reserve Deposits City Share Replacement Reserve Deposit (Small Sites Only) Repayment of City Loan from Cash Out (Small Sites Only) Replacement Reserve Deposits (Non-Operating Account) Replacement Reserve Withdrawals (ideally tied to CNA) Replacement Reserve Interest  RR Running Balance  OPERATING RESERVE - RUNNING BALANCE  Operating Reserve Starting Balance			#N/A #N/A - #N/A 32,715 #N/A	#N/A #N/A - #N/A	#N/A #N/A #N/A - #N/A 12,440	#N/ #N/
REPLACEMENT RESERVE - RUNNING BALANCE Replacement Reserve Starting Balance Replacement Reserve Deposits City Share Replacement Reserve Deposit (Small Sites Only) Repayment of City Loan from Cash Out (Small Sites Only) Replacement Reserve Deposits (Non-Operating Account) Replacement Reserve Withdrawals (ideally tied to CNA) Replacement Reserve Interest  RR Running Balance Deperating Reserve Starting Balance Deperating Reserve Deposits			#N/A #N/A - #N/A 32,715 #N/A	#N/A #N/A - #N/A	#N/A #N/A #N/A - #N/A 12,440	#N/ #N/
REPLACEMENT RESERVE - RUNNING BALANCE Replacement Reserve Starting Balance Replacement Reserve Deposits City Share Replacement Reserve Deposit (Small Sites Only) Repayment of City Loan from Cash Out (Small Sites Only) Replacement Reserve Deposits (Non-Operating Account) Replacement Reserve Withdrawals (ideally tied to CNA) Replacement Reserve Interest  RR Running Balance Deperating Reserve Starting Balance Deperating Reserve Deposits Deperating Reserve Deposits Deperating Reserve Withdrawals			#N/A #N/A - #N/A 32,715 #N/A	#N/A #N/A - #N/A	#N/A #N/A #N/A - #N/A 12,440	#N/ #N/
REPLACEMENT RESERVE - RUNNING BALANCE Replacement Reserve Starting Balance Replacement Reserve Deposits City Share Replacement Reserve Deposit (Small Sites Only) Repayment of City Loan from Cash Out (Small Sites Only) Replacement Reserve Deposits (Non-Operating Account) Replacement Reserve Withdrawals (ideally tied to CNA) Replacement Reserve Interest  RR Running Balance Departing Reserve Starting Balance Departing Reserve Deposits Departing Reserve Withdrawals Departing Reserve Withdrawals Departing Reserve Withdrawals Departing Reserve Interest  OR Running Balance	e	RR Balance/Unit	#N/A #N/A - #N/A 32,715 #N/A	#N/A  #N/A  - #N/A  12,317  #N/A	#N/A #N/A #N/A	#N/ #N/ 12
REPLACEMENT RESERVE - RUNNING BALANCE Replacement Reserve Starting Balance Replacement Reserve Deposits City Share Replacement Reserve Deposit (Small Sites Only) Repayment of City Loan from Cash Out (Small Sites Only) Replacement Reserve Deposits (Non-Operating Account) Replacement Reserve Withdrawals (ideally tied to CNA) Replacement Reserve Interest  RR Running Balance Operating Reserve Starting Balance Operating Reserve Deposits Operating Reserve Withdrawals Operating Reserve Withdrawals Operating Reserve Interest  OR Running Balance Operating Reserve Interest  OR Running Balance	e		#N/A #N/A - #N/A 32,715 #N/A	#N/A #N/A - #N/A	#N/A #N/A #N/A - #N/A 12,440	#N/ #N/ 12
REPLACEMENT RESERVE - RUNNING BALANCE Replacement Reserve Starting Balance Replacement Reserve Deposits City Share Replacement Reserve Deposit (Small Sites Only) Repayment of City Loan from Cash Out (Small Sites Only) Replacement Reserve Deposits (Non-Operating Account) Replacement Reserve Withdrawals (ideally tied to CNA) Replacement Reserve Interest  RR Running Balance Departing Reserve Starting Balance Departing Reserve Deposits Departing Reserve Withdrawals Departing Reserve Withdrawals Departing Reserve Interest  OR Running Balance OTHER REQUIRED RESERVE 1 - RUNNING BALANCE	e	RR Balance/Unit	#N/A #N/A - #N/A 32,715 #N/A	#N/A  #N/A  - #N/A  12,317  #N/A	#N/A #N/A #N/A	#N/
REPLACEMENT RESERVE - RUNNING BALANCE Replacement Reserve Starting Balance Replacement Reserve Deposits City Share Replacement Reserve Deposit (Small Sites Only) Repayment of City Loan from Cash Out (Small Sites Only) Replacement Reserve Deposits (Non-Operating Account) Replacement Reserve Withdrawals (ideally tied to CNA) Replacement Reserve Interest  RR Running Balance  Departing Reserve Starting Balance Departing Reserve Deposits Departing Reserve Withdrawals Departing Reserve Withdrawals Departing Reserve Interest  OR Running Balance  OTHER REQUIRED RESERVE 1 - RUNNING BALANCE Departing Reserve 1 Starting Balance Other Reserve 1 Deposits	e	RR Balance/Unit	#N/A  #N/A  - #N/A  32,715  #N/A  #/\//A	#N/A  #N/A  - #N/A  12,317  #N/A	#N/A #N/A #N/A	#N/ #N/ 12
REPLACEMENT RESERVE - RUNNING BALANCE Replacement Reserve Starting Balance Replacement Reserve Deposits City Share Replacement Reserve Deposit (Small Sites Only) Repayment of City Loan from Cash Out (Small Sites Only) Replacement Reserve Deposits (Non-Operating Account) Replacement Reserve Withdrawals (ideally tied to CNA) Replacement Reserve Interest  RR Running Balance  DPERATING RESERVE - RUNNING BALANCE Deprating Reserve Starting Balance Deprating Reserve Deposits Deprating Reserve Withdrawals Deprating Reserve Interest  OR Running Balance  OTHER REQUIRED RESERVE 1 - RUNNING BALANCE Deprating Reserve 1 Starting Balance Other Reserve 1 Deposits Other Reserve 1 Deposits Other Reserve 1 Withdrawals	e	RR Balance/Unit	#N/A  #N/A  - #N/A  32,715  #N/A  #N/A	#N/A  #N/A  - #N/A  12,317  #N/A	#N/A #N/A #N/A	#N/ #N/ 12
REPLACEMENT RESERVE - RUNNING BALANCE Replacement Reserve Starting Balance Replacement Reserve Deposits City Share Replacement Reserve Deposit (Small Sites Only) Repayment of City Loan from Cash Out (Small Sites Only) Replacement Reserve Deposits (Non-Operating Account) Replacement Reserve Withdrawals (ideally tied to CNA) Replacement Reserve Interest  RR Running Balance  DPERATING RESERVE - RUNNING BALANCE Deparating Reserve Starting Balance Deparating Reserve Deposits Deparating Reserve Withdrawals Deparating Reserve Interest  OR Running Balance  OTHER REQUIRED RESERVE 1 - RUNNING BALANCE Deparating Reserve 1 Starting Balance OTHER RESERVE 1 Deposits Other Reserve 1 Deposits Other Reserve 1 Withdrawals Other Reserve 1 Withdrawals Other Reserve 1 Interest	e OR Balance as	RR Balance/Unit	#N/A  #N/A  - #N/A  32,715  #N/A  #N/A	#N/A  #N/A  - #N/A  12,317  #N/A	#N/A #N/A #N/A	#N/ #N/ 12
REPLACEMENT RESERVE - RUNNING BALANCE Replacement Reserve Starting Balance Replacement Reserve Deposits City Share Replacement Reserve Deposit (Small Sites Only) Repayment of City Loan from Cash Out (Small Sites Only) Replacement Reserve Deposits (Non-Operating Account) Replacement Reserve Withdrawals (ideally tied to CNA) Replacement Reserve Interest  RR Running Balance  DPERATING RESERVE - RUNNING BALANCE Deparating Reserve Starting Balance Deparating Reserve Withdrawals Deparating Reserve Withdrawals Deparating Reserve Interest  OR Running Balance Dther Reserve 1 Starting Balance Dther Reserve 1 Deposits Dther Reserve 1 Withdrawals Dther Reserve 1 Withdrawals Dther Reserve 1 Withdrawals Dther Reserve 1 Interest  Other Required Reserve 1 Running Balance	e OR Balance as	RR Balance/Unit	#N/A  #N/A  - #N/A  32,715  #N/A  #N/A	#N/A  #N/A  - #N/A  12,317  #N/A	#N/A #N/A #N/A	#N/ #N/ 12 #N/
REPLACEMENT RESERVE - RUNNING BALANCE Replacement Reserve Starting Balance Replacement Reserve Deposits City Share Replacement Reserve Deposit (Small Sites Only) Repayment of City Loan from Cash Out (Small Sites Only) Replacement Reserve Deposits (Non-Operating Account) Replacement Reserve Withdrawals (ideally tied to CNA) Replacement Reserve Interest  RR Running Balance  DPERATING RESERVE - RUNNING BALANCE Deprating Reserve Starting Balance Deprating Reserve Deposits Deprating Reserve Withdrawals Deprating Reserve Interest  OR Running Balance  OTHER REQUIRED RESERVE 1 - RUNNING BALANCE Dither Reserve 1 Starting Balance Other Reserve 1 Deposits Other Reserve 1 Withdrawals Other Reserve 1 Interest  Other Required Reserve 1 Running Balance OTHER RESERVE 2 - RUNNING BALANCE	e OR Balance as	RR Balance/Unit	#N/A  #N/A  - #N/A  32,715  #N/A	#N/A  #N/A  - #N/A  12,317  #N/A	#N/A #N/A #N/A  #N/A  12,440  #N/A	#N/
REPLACEMENT RESERVE - RUNNING BALANCE Replacement Reserve Starting Balance Replacement Reserve Deposits City Share Replacement Reserve Deposit (Small Sites Only) Repayment of City Loan from Cash Out (Small Sites Only) Replacement Reserve Deposits (Non-Operating Account) Replacement Reserve Withdrawals (ideally tied to CNA) Replacement Reserve Interest  RR Running Balance DPERATING RESERVE - RUNNING BALANCE Deprating Reserve Starting Balance Deprating Reserve Deposits Deprating Reserve Withdrawals Deprating Reserve Unterest  OR Running Balance DTHER REQUIRED RESERVE 1 - RUNNING BALANCE Dther Reserve 1 Starting Balance Dther Reserve 1 Deposits Dther Reserve 1 Withdrawals Dther Reserve 1 Interest  Other Required Reserve 1 Running Balance DTHER RESERVE 2 - RUNNING BALANCE Dther Reserve 2 Starting Balance	e OR Balance as	RR Balance/Unit	#N/A  #N/A  - #N/A  32,715  #N/A	#N/A  #N/A  - #N/A  12,317  #N/A	#N/A #N/A #N/A	#N/
OPERATING RESERVE - RUNNING BALANCE Operating Reserve Starting Balance Operating Reserve Deposits Operating Reserve Withdrawals Operating Reserve Interest  OR Running Balance OTHER REQUIRED RESERVE 1 - RUNNING BALANCE Other Reserve 1 Starting Balance Other Reserve 1 Deposits Other Reserve 1 Withdrawals Other Reserve 1 Interest	e OR Balance as	RR Balance/Unit	#N/A  #N/A  - #N/A  32,715  #N/A	#N/A  #N/A  - #N/A  12,317  #N/A	#N/A #N/A #N/A  #N/A  12,440  #N/A	#N// #N// #N// 12 #N//

4 of 4

Total # Units	Small Site : <i>64</i>	s Project																		
Total # Offits	. 04	Year 1	Year 2	Year 3	Year 4	Year 5	Year 6	Year 7	Year 8	Year 9	Year 10	Year 11	Year 12	Year 13	Year 14	Year 15	Year 16	Year 17	Year 18	Year 19
		0005	0000	0007	0000	0000	0000	0004	0000	0000	0004	0005	0000	0007	0000	0000	0040	00.44	00.40	0040
	% annual	2025	2026	2027	2028	2029	2030	2031	2032	2033	2034	2035	2036	2037	2038	2039	2040	2041	2042	2043
INCOME	increase	Total	Total	Total	Total	Total	Total	Total	Total	Total	Total	Total	Total	Total	Total	Total	Total	Total	Total	Total
Residential - Tenant Rents Residential - Tenant Assistance Payments (Non-LOSP)	2.5% 2.5%	74,016 -	75,866	77,763	79,707	81,700	83,742	85,836 -	87,982 -	90,181	92,436	94,747	97,115 -	99,543	102,032	104,583	107,197 -	109,877	112,624 -	115,440 -
Commercial Space	2.5%	36,000	36,900	37,823	38,768	39,737	40,731	41,749	42,793	43,863	44,959	46,083	47,235	48,416	49,626	50,867	52,139	53,442	54,778	56,148
Other Income		-	-	-	-	-	-		-	-	•	-	-			-		-	-	-
Vacancy Loss - Residential - Tenant Rents  Gross Potential Income	e n/a	<b>252,762</b> (7,402)	<b>261,445</b> (7,587)	<b>115,586</b> (7,776)	<b>118,475</b> (7,971)	<b>121,437</b> (8,170)	<b>124,473</b> (8,374)	<b>127,585</b> (8,584)	<b>130,774</b> (8,798)	<b>134,044</b> (9,018)	<b>137,395</b> (9,244)	<b>140,830</b> (9,475)	<b>144,351</b> (9,712)	<b>147,959</b> (9,954)	<b>151,658</b> (10,203)	<b>155,450</b> (10,458)	<b>159,336</b> (10,720)	<b>163,319</b> (10,988)	<b>167,402</b> (11,262)	<b>171,587</b> (11,544)
Vacancy Loss - Residential - Tenant Assistance Payments	n/a	- (1,402)	-	-	- (7,571)	-	- (0,37 4)	(0,304)	-	- (5,610)	(5,244)	(3,473)	- (3,712)	- (3,334)	- (10,200)	-	-	- (10,300)	-	-
Vacancy Loss - Commercial	n/a	(9,000)	(9,225)	(9,456)	(9,692)	(9,934)	(10,183)	(10,437)	(10,698)	(10,966)	(11,240)	(11,521)	(11,809)	(12,104)	(12,407)	(12,717)	(13,035)	(13,361)	(13,695)	(14,037)
EFFECTIVE GROSS INCOME		236,360	244,633	98,354	100,812	103,333	105,916	108,564	111,278	114,060	116,912	119,834	122,830	125,901	129,048	132,275	135,582	138,971	142,445	146,007
OPERATING EXPENSES																				
Management	3.5%	-		-		-	-	-	-	-	-	-		-		-		-	-	-
Salaries/Benefits Administration	3.5% 3.5%	32,520 6,000	33,658 6,210	34,836 6,427	36,056 6,652	37,317 6,885	38,624 7,126	39,975 7,376	41,375 7,634	42,823 7,901	44,321 8,177	45,873 8,464	47,478 8,760	49,140 9,066	50,860 9,384	52,640 9,712	54,482 10,052	56,389 10,404	58,363 10,768	60,406 11,145
Utilities	3.5%	60,000	62,100	64,274	66,523	68,851	71,261	73,755	76,337	79,009	81,774	84,636	87,598	90,664	93,837	97,122	100,521	104,039	107,681	111,449
Taxes and Licenses	3.5%	80,240	83,048	85,955	88,964	92,077	95,300	98,635	102,088	105,661	109,359	113,186	117,148	121,248	125,492	129,884	134,430	139,135	144,005	149,045
Insurance Maintenance & Repair	3.5% 3.5%	57,600	59,616	61,703	63,862	66,097	68,411	70,805	73,283	75,848	78,503	81,250	84,094	87,038	90,084	93,237	96,500	99,878	103,373	106,991
Supportive Services	3.5%	-			-	-	-	-	-	-	-	-	-		-	-	-	-	-	<del>-</del>
Commercial Expenses		-	-	-	-	-	-	-	-	-	-	-	-	-	-	-	-	-	-	-
TOTAL OPERATING EXPENSES		236,360	244,633	253,195	262,057	271,229	280,722	290,547	300,716	311,241	322,134	333,409	345,078	357,156	369,657	382,595	395,985	409,845	424,190	439,036
PUPA (w/o Reserves/GL Base Rent/Bond Fees	)	236,360 3,693	<b>∠44,</b> 033	<b>2</b> 00, 190	∠U∠,U3 <i>1</i>	211,229	20U,1 ZZ	∠ <del>3</del> U,34 <i>I</i>	300,710	311,241	3 <b>22</b> ,134	JJJ,4U9	J4J,U/ 8	337,13 <b>0</b>	309,03 <i>1</i>	J0Z,393	<b>333,36</b> 5	403,043	444, I <del>9</del> U	+33,030
Reserves/Ground Lease Base Rent/Bond Fees		-,,,,,,																		
Ground Lease Base Rent		0	0	0	0	0	0	0	0	0	0	0	0	0	0	0	0	0	0	0
Bond Monitoring Fee Replacement Reserve Deposit		0	0	0	0	0	0	<u> </u>	0	0	0	0	0	0	0	<u> </u>	0	0	0	<u> </u>
Operating Reserve Deposit		0	0	0	0	0	0	0	0	0	0	0	0	0	0	0	0	0	0	0
Other Required Reserve 1 Deposit		0	0	0	0	0	0	0	0	0	0	0	0	0	0	0	0	0	0	0
Other Required Reserve 2 Deposit Required Reserve Deposit/s, Commercial	_	0	0	0	0	0	0	0	0	0	<u> </u>	0	0	0	0	0	0	0	0	0
Sub-total Reserves/Ground Lease Base Rent/Bond Fees		0	0	0	0	0	0	0	0	0	0	0	0	0	0	0	0	0	0	0
TOTAL OPERATING EXPENSES (vd B		222 222	044.000	050 405	000.057	074 000	000 700	000 5 47	000 740	044.044	000 404	000 400	0.45.070	057.450	000 057	000 505	005 005	400.045	101 100	400.000
TOTAL OPERATING EXPENSES (w/ Reserves/GL Base Rent/ Bond Fees) PUPA (w/ Reserves/GL Base Rent/Bond Fees	<b>)</b>	236,360 <i>3,6</i> 93	244,633	253,195	262,057	271,229	280,722	290,547	300,716	311,241	322,134	333,409	345,078	357,156	369,657	382,595	395,985	409,845	424,190	439,036
NET OPERATING INCOME (INCOME minus OP EXPENSES)	,	0	0	(154,841)	(161,244)	(167,896)	(174,805)	(181,983)	(189,438)	(197,181)	(205,223)	(213,575)	(222,248)	(231,255)	(240,608)	(250,320)	(260,404)	(270,874)	(281,744)	(293,030)
DEBT SERVICE/MUST PAY PAYMENTS ("hard debt"/amortized loans) Hard Debt - First Lender	٦.	#N/A	#N/A	#N/A	#N/A	#N/A	#N/A	#N/A	#N/A	#N/A	#N/A	#N/A	#N/A	#N/A	#N/A	#N/A	#N/A	#N/A	#N/A	#N/A
Hard Debt - First Lender Hard Debt - Second Lender (HCD Program 0.42% pymt, or other 2nd Lender)		#N/A #N/A	#N/A #N/A	#N/A #N/A	#N/A #N/A	#N/A #N/A	#N/A #N/A	#N/A #N/A	#N/A #N/A	#N/A #N/A	#N/A #N/A	#N/A #N/A	#N/A #N/A	#N/A #N/A	#N/A #N/A	#N/A #N/A	#N/A #N/A	#N/A #N/A	#N/A #N/A	#N/A #N/A
Hard Debt - Third Lender (Other HCD Program, or other 3rd Lender)		-						-		-	-		-		-	<u>-</u>	-	- · · · · - · - · - · · - · · · - ·	-	-
Hard Debt - Fourth Lender		-	-	-	-	-	-	-	-	-	-	-	-	-	-	-	-	-	-	-
Commercial Hard Debt Service  TOTAL HARD DEBT SERVICE	<b>」</b> . <u></u>	- #N/A	- #N/A	#N/A	- #N/A	#N/A	#N/A	- #N/A	#N/A	- #N/A	- #N/A	- #N/A	#N/A	- #N/A	- #N/A	#N/A	#N/A	#N/A	- #N/A	 #N/A
CASH FLOW (NOI minus DEBT SERVICE)	=	#N/A	#N/A	#N/A	#N/A	#N/A	#N/A	#N/A	#N/A	#N/A	#N/A	#N/A	#N/A	#N/A	#N/A	#N/A	#N/A	#N/A	#N/A	#N/A
CASH FLOW (NOT HIRIDS DEBT SERVICE)		#IN/A	#IN/A	#11/74	#11/74	#11/74	#IN/A	#IV/A	#IN/ <i>F</i> A	#IN/ <i>F</i> A	#IN/A	#IN/ <i>P</i> A	#IN/ <i>F</i> A	#IN/ <i>F</i> A	#IN/A	#IN/A	#11/74	#IN/ <i>F</i> A	#IN/ <i>F</i> A	#IN/ <i>F</i> A
USES OF CASH FLOW BELOW (This row also shows DSCR.)	DSCR:	#N/A	11A1/A	#N/A	#N/A	#N/A	#N/A	#N/A	#N/A	#N/A	#N/A	#N/A	#N/A	#N/A	#N/A	#N/A	HAI/A			#N/A
USES THAT PRECEDE MOHCD DEBT SERVICE IN WATERFALL		1114/74	#N/A	#14/74	#IV/A				-							## W/ #4	#N/A	#N/A	#N/A	#1V/A
Deferred Developer Fee (Enter amt a May Fee from row 121)			#N/A		#IV/A					20.000	20,000									#IV/A
Deferred Developer Fee (Enter amt <= Max Fee from row 131) "Below-the-line" Asset Mat fee (uncommon in new projects, see policy)	3.5%	-	#N/A - -	- -	##V/A - -	-	<u>-</u>	<u>-</u>	-	20,000	20,000	-	-	-	-	- -	#N/A - -	#N/A - -	#N/A - -	- -
"Below-the-line" Asset Mgt fee (uncommon in new projects, see policy) Partnership Management Fee (see policy for limits)	3.5% 3.5%		#N/A - - -		- - -	- - -	- - -	- - -	-	20,000	· · · · · · · · · · · · · · · · · · ·			- - -	- - -		-	-	-	- - -
"Below-the-line" Asset Mgt fee (uncommon in new projects, see policy) Partnership Management Fee (see policy for limits) Investor Service Fee (aka "LP Asset Mgt Fee") (see policy for limits)		-	-	-	- - -	-	- - - -	- - - -	- - -	-	-	-	- - -	-	- - - -	-	- -	-	-	<u>-</u>
"Below-the-line" Asset Mgt fee (uncommon in new projects, see policy) Partnership Management Fee (see policy for limits) Investor Service Fee (aka "LP Asset Mgt Fee") (see policy for limits) Other Payments		- - - -	- - - -	- - -	- - - -	- - -	- - - - -	-	- - - -	-	- - -	- - -	- - - -	- - - -		- - - - -	- - - - -	- - - -	- - - -	- - - - -
"Below-the-line" Asset Mgt fee (uncommon in new projects, see policy) Partnership Management Fee (see policy for limits) Investor Service Fee (aka "LP Asset Mgt Fee") (see policy for limits)		- - - -	- - -	- - - -	- - -	- - - -		-	- - -		- - -	- - -	- - -		-	- - - -		- - - -	- - - -	- - - -
"Below-the-line" Asset Mgt fee (uncommon in new projects, see policy)  Partnership Management Fee (see policy for limits)  Investor Service Fee (aka "LP Asset Mgt Fee") (see policy for limits)  Other Payments  Non-amortizing Loan Pmnt - Lender 1	3.5%	- - - - -	- - - - -	- - - -	- - - - -	- - - -	- -	- - -	- - - - -	- - - -	- - - -	- - - -	- - - -	- - - -		- - - - -	- - - - -	- - - - -	- - - - -	- - - - - -
"Below-the-line" Asset Mgt fee (uncommon in new projects, see policy) Partnership Management Fee (see policy for limits) Investor Service Fee (aka "LP Asset Mgt Fee") (see policy for limits) Other Payments Non-amortizing Loan Pmnt - Lender 1 Non-amortizing Loan Pmnt - Lender 2  **TOTAL PAYMENTS PRECEDING MOHCE**	3.5%	- - - - - - -	- - - - - - -	- - - - - - -	- - - - - - -	- - - - - - -	- -	- - - -	- - - - - -	- - - - - 20,000	- - - - - 20,000	- - - - -	- - - - - -	- - - - - -	- - - -	- - - - - - -	- - - - - - -	- - - - - - -	- - - - - - -	- - - - - - - -
"Below-the-line" Asset Mgt fee (uncommon in new projects, see policy) Partnership Management Fee (see policy for limits) Investor Service Fee (aka "LP Asset Mgt Fee") (see policy for limits) Other Payments Non-amortizing Loan Pmnt - Lender 1 Non-amortizing Loan Pmnt - Lender 2	3.5%	- - - - -	- - - - -	- - - -	- - - - -	- - - -	- -	- - -	- - - - -	- - - -	- - - -	- - - - -	- - - - -	- - - -		- - - - -	- - - - -	- - - - -	- - - - -	- - - - - -
"Below-the-line" Asset Mgt fee (uncommon in new projects, see policy)  Partnership Management Fee (see policy for limits)  Investor Service Fee (aka "LP Asset Mgt Fee") (see policy for limits)  Other Payments  Non-amortizing Loan Pmnt - Lender 1  Non-amortizing Loan Pmnt - Lender 2  TOTAL PAYMENTS PRECEDING MOHCD  RESIDUAL RECEIPTS (CASH FLOW minus PAYMENTS PRECEDING MOHCD)  Does Project have a MOHCD Residual Receipt Obligation?	3.5% No	- - - - - - - - - - - - - - - - - - -	- - - - - - -	- - - - - - -	- - - - - - -	- - - - - - -	- -	- - - -	- - - - - -	- - - - - 20,000	- - - - - 20,000	- - - - -	- - - - - -	- - - - - -	- - - -	- - - - - - -	- - - - - - -	- - - - - - -	- - - - - - -	- - - - - - - -
"Below-the-line" Asset Mgt fee (uncommon in new projects, see policy)  Partnership Management Fee (see policy for limits)  Investor Service Fee (aka "LP Asset Mgt Fee") (see policy for limits)  Other Payments  Non-amortizing Loan Pmnt - Lender 1  Non-amortizing Loan Pmnt - Lender 2  TOTAL PAYMENTS PRECEDING MOHCD  RESIDUAL RECEIPTS (CASH FLOW minus PAYMENTS PRECEDING MOHCD)  Does Project have a MOHCD Residual Receipt Obligation?  Will Project Defer Developer Fee?	3.5% No No	- - - - - - - - - - - - - - - - - - -	- - - - - - -	- - - - - - -	- - - - - - -	- - - - - - -	- -	- - - -	- - - - - -	- - - - - 20,000	- - - - - 20,000	- - - - -	- - - - - -	- - - - - -	- - - -	- - - - - - -	- - - - - - -	- - - - - - -	- - - - - - -	- - - - - - - -
"Below-the-line" Asset Mgt fee (uncommon in new projects, see policy)  Partnership Management Fee (see policy for limits)  Investor Service Fee (aka "LP Asset Mgt Fee") (see policy for limits)  Other Payments  Non-amortizing Loan Pmnt - Lender 1  Non-amortizing Loan Pmnt - Lender 2  TOTAL PAYMENTS PRECEDING MOHCD  RESIDUAL RECEIPTS (CASH FLOW minus PAYMENTS PRECEDING MOHCD)  Does Project have a MOHCD Residual Receipt Obligation?	3.5% No No 0% / 100%	- - - - - - - - - - - - - - - - - - -	- - - - - - -	- - - - - - -	- - - - - - -	- - - - - - -	- -	- - - -	- - - - - -	- - - - - 20,000	- - - - - 20,000	- - - - -	- - - - - -	- - - - - -	- - - -	- - - - - - -	- - - - - - -	- - - - - - -	- - - - - - -	- - - - - - - -
"Below-the-line" Asset Mgt fee (uncommon in new projects, see policy)  Partnership Management Fee (see policy for limits)  Investor Service Fee (aka "LP Asset Mgt Fee") (see policy for limits)  Other Payments  Non-amortizing Loan Pmnt - Lender 1  Non-amortizing Loan Pmnt - Lender 2  **TOTAL PAYMENTS PRECEDING MOHCD**  RESIDUAL RECEIPTS (CASH FLOW minus PAYMENTS PRECEDING MOHCD)  Does Project have a MOHCD Residual Receipt Obligation?  Will Project Defer Developer Fee?  Residual Receipts split for all years Lender/Owner  **MOHCD RESIDUAL RECEIPTS DEBT SERVICE**	3.5%  No No No 7% / 100%  Dist. Soft Debt Loans	- - - - - - - - #N/A	- - - - - - -	- - - - - - -	- - - - - - - - - #N/A	- - - - - - -	- -	- - - -	- - - - - - - - - #N/A	- - - - - 20,000 #N/A	20,000 #N/A	- - - - - - - #N/A	- - - - - - - #N/A	- - - - - - - #N/A	- - - - - - #N/A	- - - - - - - - - #N/A	- - - - - - - - #N/A	- - - - - - - - - #N/A	- - - - - - - #N/A	- - - - - - - - - #N/A
"Below-the-line" Asset Mgt fee (uncommon in new projects, see policy) Partnership Management Fee (see policy for limits) Investor Service Fee (aka "LP Asset Mgt Fee") (see policy for limits) Other Payments Non-amortizing Loan Pmnt - Lender 1 Non-amortizing Loan Pmnt - Lender 2  **TOTAL PAYMENTS PRECEDING MOHCD**  RESIDUAL RECEIPTS (CASH FLOW minus PAYMENTS PRECEDING MOHCD)  Does Project have a MOHCD Residual Receipt Obligation? Will Project Defer Developer Fee? Residual Receipts split for all years Lender/Owner  **MOHCD RESIDUAL RECEIPTS DEBT SERVICE** MOHCD Residual Receipts Amount Due	3.5% No No No 0% / 100% Dist. Soft		- - - - - - - #N/A	- - - - - - - - #N/A	- - - - - - - #N/A	- - - - - - - - - #N/A	- - - - #N/A	- - - - - #N/A	- - - - - - - #N/A	- - - - - 20,000 #N/A	- - - - - 20,000 #N/A	- - - - - - - #N/A	- - - - - - - #N/A	- - - - - - - #N/A	- - - - - #N/A	- - - - - - - - #N/A	- - - - - - - #N/A	- - - - - - - - #N/A	- - - - - - - - #N/A	- - - - - - - - #N/A
"Below-the-line" Asset Mgt fee (uncommon in new projects, see policy) Partnership Management Fee (see policy for limits) Investor Service Fee (aka "LP Asset Mgt Fee") (see policy for limits) Other Payments Non-amortizing Loan Pmnt - Lender 1 Non-amortizing Loan Pmnt - Lender 2  **TOTAL PAYMENTS PRECEDING MOHCD**  RESIDUAL RECEIPTS (CASH FLOW minus PAYMENTS PRECEDING MOHCD)  Does Project have a MOHCD Residual Receipt Obligation? Will Project Defer Developer Fee? Residual Receipts split for all years Lender/Owner  **MOHCD Residual Receipts Amount Due" Proposed MOHCD Residual Receipts Amount to Loan Repayment	3.5%  No No No 7% / 100%  Dist. Soft Debt Loans	- - - - - - - - - #N/A	- - - - - - - - #N/A	- - - - - - - - - - - - - - - - - - -	- - - - - - - - - #N/A	- - - - - - - - - - #N/A	- - - - #N/A	- - - - - #N/A	- - - - - - - - - #N/A	- - - - - 20,000 #N/A	20,000 #N/A	- - - - - - - #N/A	- - - - - - - #N/A	- - - - - - - #N/A	- - - - - - #N/A	- - - - - - - - - #N/A	- - - - - - - - #N/A	- - - - - - - - - #N/A	- - - - - - - #N/A	- - - - - - - - #N/A
"Below-the-line" Asset Mgt fee (uncommon in new projects, see policy) Partnership Management Fee (see policy for limits) Investor Service Fee (aka "LP Asset Mgt Fee") (see policy for limits) Other Payments Non-amortizing Loan Pmnt - Lender 1 Non-amortizing Loan Pmnt - Lender 2  **TOTAL PAYMENTS PRECEDING MOHCD**  RESIDUAL RECEIPTS (CASH FLOW minus PAYMENTS PRECEDING MOHCD)  Does Project have a MOHCD Residual Receipt Obligation? Will Project Defer Developer Fee? Residual Receipts split for all years Lender/Owner  **MOHCD Residual Receipts Amount Due** Proposed MOHCD Residual Receipts Amount to Loan Repayment Proposed MOHCD Residual Receipts Amount to Residual Ground Lease Proposed MOHCD Residual Receipts Amount to Replacement Reserve	3.5%  No No No 7% / 100%  Dist. Soft Debt Loans						#N/A #N/A #N/A #N/A	- - - - - #N/A #N/A #N/A			- - - - 20,000 #N/A #N/A #N/A	- - - - - - #N/A #N/A #N/A	- - - - - - - #N/A #N/A #N/A	- - - - - - - #N/A	- - - - - #N/A #N/A #N/A		- - - - - - - - - #N/A #N/A #N/A			
"Below-the-line" Asset Mgt fee (uncommon in new projects, see policy) Partnership Management Fee (see policy for limits) Investor Service Fee (aka "LP Asset Mgt Fee") (see policy for limits) Other Payments Non-amortizing Loan Pmnt - Lender 1 Non-amortizing Loan Pmnt - Lender 2  **TOTAL PAYMENTS PRECEDING MOHCD**  RESIDUAL RECEIPTS (CASH FLOW minus PAYMENTS PRECEDING MOHCD)  Does Project have a MOHCD Residual Receipt Obligation? Will Project Defer Developer Fee? Residual Receipts split for all years Lender/Owner  **MOHCD RESIDUAL RECEIPTS DEBT SERVICE** MOHCD Residual Receipts Amount Due Proposed MOHCD Residual Receipts Amount to Loan Repayment Proposed MOHCD Residual Receipts Amount to Residual Ground Lease	3.5%  No No No 7% / 100%  Dist. Soft Debt Loans	- - - - - - - - #N/A 507,031		- - - - - - - #N/A #N/A	- - - - - - - - #N/A #N/A	- - - - - - - - #N/A #N/A	#N/A #N/A	- - - - - #N/A #N/A #N/A			- - - - 20,000 #N/A #N/A #N/A	- - - - - - - #N/A #N/A #N/A	- - - - - - - #N/A #N/A #N/A	- - - - - - - #N/A #N/A #N/A	- - - - #N/A #N/A #N/A	- - - - - - - - #N/A #N/A	- - - - - - - - #N/A #N/A		- - - - - - - #N/A #N/A #N/A	- - - - - - - #N/A #N/A #N/A
"Below-the-line" Asset Mgt fee (uncommon in new projects, see policy) Partnership Management Fee (see policy for limits) Investor Service Fee (aka "LP Asset Mgt Fee") (see policy for limits) Other Payments Non-amortizing Loan Pmnt - Lender 1 Non-amortizing Loan Pmnt - Lender 2  **TOTAL PAYMENTS PRECEDING MOHCD**  RESIDUAL RECEIPTS (CASH FLOW minus PAYMENTS PRECEDING MOHCD)  Does Project have a MOHCD Residual Receipt Obligation? Will Project Defer Developer Fee? Residual Receipts split for all years Lender/Owner  **MOHCD RESIDUAL RECEIPTS DEBT SERVICE** MOHCD Residual Receipts Amount Due Proposed MOHCD Residual Receipts Amount to Loan Repayment Proposed MOHCD Residual Receipts Amount to Residual Ground Lease Proposed MOHCD Residual Receipts Amount to Replacement Reserve REMAINING BALANCE AFTER MOHCD RESIDUAL RECEIPTS DEBT SERVICE	3.5%  No No No 7% / 100%  Dist. Soft Debt Loans						#N/A #N/A #N/A #N/A	- - - - - #N/A #N/A #N/A			- - - - 20,000 #N/A #N/A #N/A	- - - - - - #N/A #N/A #N/A	- - - - - - - #N/A #N/A #N/A	- - - - - - - #N/A	- - - - - #N/A #N/A #N/A		- - - - - - - - - #N/A #N/A #N/A			
"Below-the-line" Asset Mgt fee (uncommon in new projects, see policy) Partnership Management Fee (see policy for limits) Investor Service Fee (aka "LP Asset Mgt Fee") (see policy for limits) Other Payments Non-amortizing Loan Pmnt - Lender 1 Non-amortizing Loan Pmnt - Lender 2  **TOTAL PAYMENTS PRECEDING MOHCD**  RESIDUAL RECEIPTS (CASH FLOW minus PAYMENTS PRECEDING MOHCD)  Does Project have a MOHCD Residual Receipt Obligation? Will Project Defer Developer Fee? Residual Receipts split for all years Lender/Owner  **MOHCD Residual Receipts Amount Due** Proposed MOHCD Residual Receipts Amount to Loan Repayment Proposed MOHCD Residual Receipts Amount to Residual Ground Lease Proposed MOHCD Residual Receipts Amount to Replacement Reserve	3.5%  No No No 7% / 100%  Dist. Soft Debt Loans						#N/A #N/A #N/A #N/A	- - - - - #N/A #N/A #N/A			- - - - 20,000 #N/A #N/A #N/A	- - - - - - #N/A #N/A #N/A	- - - - - - - #N/A #N/A #N/A	- - - - - - - #N/A	- - - - - #N/A #N/A #N/A		- - - - - - - - - #N/A #N/A #N/A			
"Below-the-line" Asset Mgt fee (uncommon in new projects, see policy) Partnership Management Fee (see policy for limits) Investor Service Fee (aka "LP Asset Mgt Fee") (see policy for limits) Other Payments Non-amortizing Loan Pmnt - Lender 1 Non-amortizing Loan Pmnt - Lender 2  **TOTAL PAYMENTS PRECEDING MOHCD**  RESIDUAL RECEIPTS (CASH FLOW minus PAYMENTS PRECEDING MOHCD)  Does Project have a MOHCD Residual Receipt Obligation? Will Project Defer Developer Fee? Residual Receipts split for all years Lender/Owner  **MOHCD RESIDUAL RECEIPTS DEBT SERVICE** MOHCD Residual Receipts Amount Due Proposed MOHCD Residual Receipts Amount to Loan Repayment Proposed MOHCD Residual Receipts Amount to Residual Ground Lease Proposed MOHCD Residual Receipts Amount to Replacement Reserve REMAINING BALANCE AFTER MOHCD RESIDUAL RECEIPTS DEBT SERVICE  **NON-MOHCD RESIDUAL RECEIPTS DEBT SERVICE**  **NON	3.5%  No No No No J% / 100%  Dist. Soft Debt Loans 100.00%  0.00% 0.00%					#N/A #N/A #N/A #N/A #N/A #N/A	#N/A #N/A #N/A #N/A #N/A #N/A	#N/A #N/A #N/A #N/A #N/A #N/A	#N/A #N/A #N/A #N/A #N/A #N/A	#N/A #N/A #N/A #N/A #N/A					- - - - - #N/A #N/A #N/A #N/A #N/A			#N/A #N/A #N/A #N/A #N/A #N/A		
"Below-the-line" Asset Mgt fee (uncommon in new projects, see policy) Partnership Management Fee (see policy for limits) Investor Service Fee (aka "LP Asset Mgt Fee") (see policy for limits) Other Payments Non-amortizing Loan Pmnt - Lender 1 Non-amortizing Loan Pmnt - Lender 2  **TOTAL PAYMENTS PRECEDING MOHCD**  RESIDUAL RECEIPTS (CASH FLOW minus PAYMENTS PRECEDING MOHCD)  Does Project have a MOHCD Residual Receipt Obligation? Will Project Defer Developer Fee? Residual Receipts split for all years Lender/Owner  **MOHCD RESIDUAL RECEIPTS DEBT SERVICE** MOHCD Residual Receipts Amount Due Proposed MOHCD Residual Receipts Amount to Loan Repayment Proposed MOHCD Residual Receipts Amount to Residual Ground Lease Proposed MOHCD Residual Receipts Amount to Replacement Reserve REMAINING BALANCE AFTER MOHCD RESIDUAL RECEIPTS DEBT SERVICE  **NON-MOHCD RESIDUAL RECEIPTS DEBT SERVICE**  **NON	3.5%  No No No J% / 100%  Dist. Soft Debt Loans 100.00%	#N/A #N/A #N/A #N/A #N/A #N/A		#N/A #N/A #N/A #N/A #N/A #N/A		#N/A #N/A #N/A #N/A #N/A #N/A	#N/A #N/A #N/A #N/A #N/A #N/A #N/A		#N/A #N/A #N/A #N/A #N/A #N/A #N/A	#N/A #N/A #N/A #N/A #N/A #N/A #N/A				#N/A #N/A #N/A #N/A #N/A #N/A #N/A		#N/A #N/A #N/A #N/A #N/A #N/A	#N/A #N/A #N/A #N/A #N/A #N/A	#N/A #N/A #N/A #N/A #N/A #N/A #N/A		
"Below-the-line" Asset Mgt fee (uncommon in new projects, see policy) Partnership Management Fee (see policy for limits) Investor Service Fee (aka "LP Asset Mgt Fee") (see policy for limits) Other Payments Non-amortizing Loan Pmnt - Lender 1 Non-amortizing Loan Pmnt - Lender 2  **TOTAL PAYMENTS PRECEDING MOHCD**  RESIDUAL RECEIPTS (CASH FLOW minus PAYMENTS PRECEDING MOHCD)  Does Project have a MOHCD Residual Receipt Obligation? Will Project Defer Developer Fee? Residual Receipts split for all years Lender/Owner  **MOHCD RESIDUAL RECEIPTS DEBT SERVICE** MOHCD Residual Receipts Amount Due Proposed MOHCD Residual Receipts Amount to Loan Repayment Proposed MOHCD Residual Receipts Amount to Residual Ground Lease Proposed MOHCD Residual Receipts Amount to Replacement Reserve REMAINING BALANCE AFTER MOHCD RESIDUAL RECEIPTS DEBT SERVICE  **NON-MOHCD RESIDUAL RECEIPTS DEBT SERVICE**  **NON	3.5%  No No No No J% / 100%  Dist. Soft Debt Loans 100.00%  0.00% 0.00%					#N/A #N/A #N/A #N/A #N/A #N/A	#N/A #N/A #N/A #N/A #N/A #N/A	#N/A #N/A #N/A #N/A #N/A #N/A	#N/A #N/A #N/A #N/A #N/A #N/A	#N/A #N/A #N/A #N/A #N/A					- - - - - #N/A #N/A #N/A #N/A #N/A			#N/A #N/A #N/A #N/A #N/A #N/A		
"Below-the-line" Asset Mgt fee (uncommon in new projects, see policy) Partnership Management Fee (see policy for limits) Investor Service Fee (aka "LP Asset Mgt Fee") (see policy for limits) Other Payments Non-amortizing Loan Pmnt - Lender 1 Non-amortizing Loan Pmnt - Lender 2  **TOTAL PAYMENTS PRECEDING MOHCD**  RESIDUAL RECEIPTS (CASH FLOW minus PAYMENTS PRECEDING MOHCD)  Does Project have a MOHCD Residual Receipt Obligation? Will Project Defer Developer Fee? Residual Receipts split for all years Lender/Owner  **MOHCD RESIDUAL RECEIPTS DEBT SERVICE** MOHCD Residual Receipts Amount Due Proposed MOHCD Residual Receipts Amount to Loan Repayment Proposed MOHCD Residual Receipts Amount to Residual Ground Lease Proposed MOHCD Residual Receipts Amount to Replacement Reserve REMAINING BALANCE AFTER MOHCD RESIDUAL RECEIPTS DEBT SERVICE  **NON-MOHCD RESIDUAL RECEIPTS DEBT SERVICE**  **NON	3.5%  No No No No J% / 100%  Dist. Soft Debt Loans 100.00%  0.00% 0.00%			#N/A #N/A #N/A #N/A #N/A #N/A #N/A #N/A		#N/A #N/A #N/A #N/A #N/A #N/A #N/A #N/A	#N/A #N/A #N/A #N/A #N/A #N/A #N/A #N/A	#N/A #N/A #N/A #N/A #N/A #N/A #N/A #N/A	#N/A #N/A #N/A #N/A #N/A #N/A #N/A #N/A	#N/A #N/A #N/A #N/A #N/A #N/A #N/A #N/A		#N/A #N/A #N/A #N/A #N/A #N/A #N/A #N/A	#N/A #N/A #N/A #N/A #N/A #N/A #N/A #N/A	#N/A #N/A #N/A #N/A #N/A #N/A #N/A #N/A		#N/A #N/A #N/A #N/A #N/A #N/A #N/A #N/A		#N/A #N/A #N/A #N/A #N/A #N/A #N/A #N/A		
"Below-the-line" Asset Mgt fee (uncommon in new projects, see policy) Partnership Management Fee (see policy for limits) Investor Service Fee (aka "LP Asset Mgt Fee") (see policy for limits) Other Payments Non-amortizing Loan Pmnt - Lender 1 Non-amortizing Loan Pmnt - Lender 2  **TOTAL PAYMENTS PRECEDING MOHCD**  RESIDUAL RECEIPTS (CASH FLOW minus PAYMENTS PRECEDING MOHCD)  Does Project have a MOHCD Residual Receipt Obligation? Will Project Defer Developer Fee? Residual Receipts split for all years Lender/Owner  **MOHCD Residual Receipts Amount Due** Proposed MOHCD Residual Receipts Amount to Loan Repayment Proposed MOHCD Residual Receipts Amount to Residual Ground Lease Proposed MOHCD Residual Receipts Amount to Replacement Reserve REMAINING BALANCE AFTER MOHCD RESIDUAL RECEIPTS DEBT SERVICE  **NON-MOHCD RESIDUAL RECEIPTS DEBT SERVICE**  **NON-MOHCD RESIDUAL RECEIPTS DEBT SERVICE	3.5%  No No No No J% / 100%  Dist. Soft Debt Loans 100.00%  0.00% 0.00%	#N/A #N/A #N/A #N/A #N/A #N/A #N/A #N/A		#N/A #N/A #N/A #N/A #N/A #N/A #N/A #N/A		#N/A #N/A #N/A #N/A #N/A #N/A #N/A #N/A	#N/A #N/A #N/A #N/A #N/A #N/A #N/A #N/A	#N/A #N/A #N/A #N/A #N/A #N/A #N/A #N/A	#N/A #N/A #N/A #N/A #N/A #N/A #N/A #N/A	#N/A #N/A #N/A #N/A #N/A #N/A #N/A #N/A	#N/A #N/A #N/A #N/A #N/A #N/A #N/A #N/A	#N/A #N/A #N/A #N/A #N/A #N/A #N/A #N/A	#N/A #N/A #N/A #N/A #N/A #N/A #N/A #N/A	#N/A #N/A #N/A #N/A #N/A #N/A #N/A #N/A	#N/A #N/A #N/A #N/A #N/A #N/A #N/A #N/A	#N/A #N/A #N/A #N/A #N/A #N/A #N/A #N/A	#N/A #N/A #N/A #N/A #N/A #N/A #N/A #N/A	#N/A #N/A #N/A #N/A #N/A #N/A #N/A #N/A		
"Below-the-line" Asset Mgt fee (uncommon in new projects, see policy) Partnership Management Fee (see policy for limits) Investor Service Fee (aka "LP Asset Mgt Fee") (see policy for limits) Other Payments Non-amortizing Loan Pmnt - Lender 1 Non-amortizing Loan Pmnt - Lender 2  **TOTAL PAYMENTS PRECEDING MOHCD**  RESIDUAL RECEIPTS (CASH FLOW minus PAYMENTS PRECEDING MOHCD)  Does Project have a MOHCD Residual Receipt Obligation? Will Project Defer Developer Fee? Residual Receipts split for all years Lender/Owner  **MOHCD RESIDUAL RECEIPTS DEBT SERVICE** MOHCD Residual Receipts Amount Due Proposed MOHCD Residual Receipts Amount to Loan Repayment Proposed MOHCD Residual Receipts Amount to Residual Ground Lease Proposed MOHCD Residual Receipts Amount to Replacement Reserve REMAINING BALANCE AFTER MOHCD RESIDUAL RECEIPTS DEBT SERVICE  **NON-MOHCD RESIDUAL RECEIPTS DEBT SERVICE**  **NON	3.5%  No No No No J% / 100%  Dist. Soft Debt Loans 100.00%  0.00% 0.00%			#N/A #N/A #N/A #N/A #N/A #N/A #N/A #N/A		#N/A #N/A #N/A #N/A #N/A #N/A #N/A #N/A	#N/A #N/A #N/A #N/A #N/A #N/A #N/A #N/A	#N/A #N/A #N/A #N/A #N/A #N/A #N/A #N/A	#N/A #N/A #N/A #N/A #N/A #N/A #N/A #N/A	#N/A #N/A #N/A #N/A #N/A #N/A #N/A #N/A		#N/A #N/A #N/A #N/A #N/A #N/A #N/A #N/A	#N/A #N/A #N/A #N/A #N/A #N/A #N/A #N/A	#N/A #N/A #N/A #N/A #N/A #N/A #N/A #N/A		#N/A #N/A #N/A #N/A #N/A #N/A #N/A #N/A		#N/A #N/A #N/A #N/A #N/A #N/A #N/A #N/A		
"Below-the-line" Asset Mgt fee (uncommon in new projects, see policy) Partnership Management Fee (see policy for limits) Investor Service Fee (aka "LP Asset Mgt Fee") (see policy for limits) Other Payments Non-amortizing Loan Pmnt - Lender 1 Non-amortizing Loan Pmnt - Lender 2  **TOTAL PAYMENTS PRECEDING MOHCD**  RESIDUAL RECEIPTS (CASH FLOW minus PAYMENTS PRECEDING MOHCD)  Does Project have a MOHCD Residual Receipt Obligation? Will Project Defer Developer Fee? Residual Receipts split for all years Lender/Owner  **MOHCD Residual Receipts Amount Due** Proposed MOHCD Residual Receipts Amount to Loan Repayment Proposed MOHCD Residual Receipts Amount to Residual Ground Lease Proposed MOHCD Residual Receipts Amount to Replacement Reserve REMAINING BALANCE AFTER MOHCD RESIDUAL RECEIPTS DEBT SERVICE  **NON-MOHCD RESIDUAL RECEIPTS DEBT SERVICE**  **NON-MOHCD RESIDUAL RECEIPTS DEBT SERVICE	3.5%  No No No No Y/ 100%  Dist. Soft Debt Loans 100.00%  0.00% 0.00% 0.00%	#N/A #N/A #N/A #N/A #N/A #N/A #N/A #N/A		#N/A #N/A #N/A #N/A #N/A #N/A #N/A #N/A		#N/A #N/A #N/A #N/A #N/A #N/A #N/A #N/A	#N/A #N/A #N/A #N/A #N/A #N/A #N/A #N/A	#N/A #N/A #N/A #N/A #N/A #N/A #N/A #N/A	#N/A #N/A #N/A #N/A #N/A #N/A #N/A #N/A	#N/A #N/A #N/A #N/A #N/A #N/A #N/A #N/A		#N/A #N/A #N/A #N/A #N/A #N/A #N/A #N/A	#N/A #N/A #N/A #N/A #N/A #N/A #N/A #N/A	#N/A #N/A #N/A #N/A #N/A #N/A #N/A #N/A	#N/A #N/A #N/A #N/A #N/A #N/A #N/A #N/A	#N/A #N/A #N/A #N/A #N/A #N/A #N/A #N/A	#N/A #N/A #N/A #N/A #N/A #N/A #N/A #N/A	#N/A #N/A #N/A #N/A #N/A #N/A #N/A #N/A	#N/A #N/A #N/A #N/A #N/A #N/A #N/A #N/A	#N/A #N/A #N/A #N/A #N/A #N/A #N/A #N/A
"Below-the-line" Asset Mgt fee (uncommon in new projects, see policy) Partnership Management Fee (see policy for limits) Investor Service Fee (aka "LP Asset Mgt Fee") (see policy for limits) Other Payments Non-amortizing Loan Pmnt - Lender 1 Non-amortizing Loan Pmnt - Lender 2  **TOTAL PAYMENTS PRECEDING MOHCD**  RESIDUAL RECEIPTS (CASH FLOW minus PAYMENTS PRECEDING MOHCD)  Does Project have a MOHCD Residual Receipt Obligation? Will Project Defer Developer Fee? Residual Receipts split for all years Lender/Owner  **MOHCD RESIDUAL RECEIPTS DEBT SERVICE** MOHCD Residual Receipts Amount Due Proposed MOHCD Residual Receipts Amount to Loan Repayment Proposed MOHCD Residual Receipts Amount to Residual Ground Lease Proposed MOHCD Residual Receipts Amount to Replacement Reserve REMAINING BALANCE AFTER MOHCD RESIDUAL RECEIPTS DEBT SERVICE  **NON-MOHCD RESIDUAL RECEIPTS DEBT SERVICE**  **NON	3.5%  No No No No Y / 100%  Dist. Soft Debt Loans 100.00%  0.00% 0.00% 0.00%			#N/A #N/A #N/A #N/A #N/A #N/A #N/A #N/A		#N/A #N/A #N/A #N/A #N/A #N/A #N/A #N/A	#N/A #N/A #N/A #N/A #N/A #N/A #N/A #N/A	#N/A #N/A #N/A #N/A #N/A #N/A #N/A #N/A	#N/A #N/A #N/A #N/A #N/A #N/A #N/A #N/A	#N/A #N/A #N/A #N/A #N/A #N/A #N/A #N/A		#N/A #N/A #N/A #N/A #N/A #N/A #N/A #N/A	#N/A #N/A #N/A #N/A #N/A #N/A #N/A #N/A	#N/A #N/A #N/A #N/A #N/A #N/A #N/A #N/A	#N/A #N/A #N/A #N/A #N/A #N/A #N/A #N/A	#N/A #N/A #N/A #N/A #N/A #N/A #N/A #N/A	#N/A #N/A #N/A #N/A #N/A #N/A #N/A #N/A	#N/A #N/A #N/A #N/A #N/A #N/A #N/A #N/A	#N/A #N/A #N/A #N/A #N/A #N/A #N/A #N/A	
"Below-the-line" Asset Mgt fee (uncommon in new projects, see policy) Partnership Management Fee (see policy for limits) Investor Service Fee (aka "LP Asset Mgt Fee") (see policy for limits) Other Payments Non-amortizing Loan Pmnt - Lender 1 Non-amortizing Loan Pmnt - Lender 2  **TOTAL PAYMENTS PRECEDING MOHCD**  RESIDUAL RECEIPTS (CASH FLOW minus PAYMENTS PRECEDING MOHCD)  Does Project have a MOHCD Residual Receipt Obligation? Will Project Defer Developer Fee? Residual Receipts split for all years Lender/Owner  **MOHCD Residual Receipts Amount Due** Proposed MOHCD Residual Receipts Amount to Loan Repayment Proposed MOHCD Residual Receipts Amount to Residual Ground Lease Proposed MOHCD Residual Receipts Amount to Replacement Reserve REMAINING BALANCE AFTER MOHCD RESIDUAL RECEIPTS DEBT SERVICE  **NON-MOHCD RESIDUAL RECEIPTS DEBT SERVICE**  **TOTAL Non-MOHCD Residual Receipts Due** Lender 4 Residual Receipts Due** Lender 5 Residual Receipts Due**  Total Non-MOHCD Residual Receipts Debt Service**  **REMAINDER** (Should be zero unless there are distributions below)*  Owner Distributions/Incentive Management Fee** Other Distributions/Joses**  Final Balance (should be zero)**	3.5% No N	#N/A #N/A #N/A #N/A #N/A #N/A #N/A #N/A		#N/A #N/A #N/A #N/A #N/A #N/A #N/A #N/A		#N/A #N/A #N/A #N/A #N/A #N/A #N/A #N/A	#N/A #N/A #N/A #N/A #N/A #N/A #N/A #N/A	#N/A #N/A #N/A #N/A #N/A #N/A #N/A #N/A	#N/A #N/A #N/A #N/A #N/A #N/A #N/A #N/A	#N/A #N/A #N/A #N/A #N/A #N/A #N/A #N/A		#N/A #N/A #N/A #N/A #N/A #N/A #N/A #N/A	#N/A #N/A #N/A #N/A #N/A #N/A #N/A #N/A	#N/A #N/A #N/A #N/A #N/A #N/A #N/A #N/A	#N/A #N/A #N/A #N/A #N/A #N/A #N/A #N/A	#N/A #N/A #N/A #N/A #N/A #N/A #N/A #N/A	#N/A #N/A #N/A #N/A #N/A #N/A #N/A #N/A	#N/A #N/A #N/A #N/A #N/A #N/A #N/A #N/A	#N/A #N/A #N/A #N/A #N/A #N/A #N/A #N/A	#N/A #N/A #N/A #N/A #N/A #N/A #N/A #N/A
"Below-the-line" Asset Mgt fee (uncommon in new projects, see policy) Partnership Management Fee (see policy for limits) Investor Service Fee (aka "LP Asset Mgt Fee") (see policy for limits) Other Payments Non-amortizing Loan Pmnt - Lender 1 Non-amortizing Loan Pmnt - Lender 2  **TOTAL PAYMENTS PRECEDING MOHCD**  RESIDUAL RECEIPTS (CASH FLOW minus PAYMENTS PRECEDING MOHCD)  Does Project have a MOHCD Residual Receipt Obligation? Will Project Defer Developer Fee? Residual Receipts split for all years Lender/Owner  **MOHCD RESIDUAL RECEIPTS DEBT SERVICE** MOHCD Residual Receipts Amount Due Proposed MOHCD Residual Receipts Amount to Loan Repayment Proposed MOHCD Residual Receipts Amount to Residual Ground Lease Proposed MOHCD Residual Receipts Amount to Replacement Reserve REMAINING BALANCE AFTER MOHCD RESIDUAL RECEIPTS DEBT SERVICE  **NON-MOHCD RESIDUAL RECEIPTS DEBT SERVICE**  **NON	3.5% No No No No J% / 100% Dist. Soft Debt Loans 100.00% 0.00% 0.00%	#N/A #N/A #N/A #N/A #N/A #N/A #N/A #N/A		#N/A #N/A #N/A #N/A #N/A #N/A #N/A #N/A		#N/A #N/A #N/A #N/A #N/A #N/A #N/A #N/A	#N/A #N/A #N/A #N/A #N/A #N/A #N/A #N/A	#N/A #N/A #N/A #N/A #N/A #N/A #N/A #N/A	#N/A #N/A #N/A #N/A #N/A #N/A #N/A #N/A	#N/A #N/A #N/A #N/A #N/A #N/A #N/A #N/A		#N/A #N/A #N/A #N/A #N/A #N/A #N/A #N/A	#N/A #N/A #N/A #N/A #N/A #N/A #N/A #N/A	#N/A #N/A #N/A #N/A #N/A #N/A #N/A #N/A	#N/A #N/A #N/A #N/A #N/A #N/A #N/A #N/A	#N/A #N/A #N/A #N/A #N/A #N/A #N/A #N/A	#N/A #N/A #N/A #N/A #N/A #N/A #N/A #N/A	#N/A #N/A #N/A #N/A #N/A #N/A #N/A #N/A	#N/A #N/A #N/A #N/A #N/A #N/A #N/A #N/A	#N/A #N/A #N/A #N/A #N/A #N/A #N/A #N/A
"Below-the-line" Asset Mgt fee (uncommon in new projects, see policy) Partnership Management Fee (see policy for limits) Investor Service Fee (aka "LP Asset Mgt Fee") (see policy for limits) Other Payments Non-amortizing Loan Pmnt - Lender 1 Non-amortizing Loan Pmnt - Lender 2  **TOTAL PAYMENTS PRECEDING MOHCD**  RESIDUAL RECEIPTS (CASH FLOW minus PAYMENTS PRECEDING MOHCD)  Does Project have a MOHCD Residual Receipt Obligation? Will Project Defer Developer Fee? Residual Receipts split for all years Lender/Owner  **MOHCD RESIDUAL RECEIPTS DEBT SERVICE**  MOHCD Residual Receipts Amount Due Proposed MOHCD Residual Receipts Amount to Loan Repayment Proposed MOHCD Residual Receipts Amount to Residual Ground Lease Proposed MOHCD Residual Receipts Amount to Replacement Reserve REMAINING BALANCE AFTER MOHCD RESIDUAL RECEIPTS DEBT SERVICE  **NON-MOHCD RESIDUAL RECEIPTS DEBT SERVICE**  **NO	3.5% No No No No J% / 100% Dist. Soft Debt Loans 100.00% 0.00% 0.00%	#N/A #N/A #N/A #N/A #N/A #N/A #N/A #N/A		#N/A #N/A #N/A #N/A #N/A #N/A #N/A #N/A		#N/A #N/A #N/A #N/A #N/A #N/A #N/A #N/A	#N/A #N/A #N/A #N/A #N/A #N/A #N/A #N/A	#N/A #N/A #N/A #N/A #N/A #N/A #N/A #N/A	#N/A #N/A #N/A #N/A #N/A #N/A #N/A #N/A	#N/A #N/A #N/A #N/A #N/A #N/A #N/A #N/A		#N/A #N/A #N/A #N/A #N/A #N/A #N/A #N/A	#N/A #N/A #N/A #N/A #N/A #N/A #N/A #N/A	#N/A #N/A #N/A #N/A #N/A #N/A #N/A #N/A	#N/A #N/A #N/A #N/A #N/A #N/A #N/A #N/A	#N/A #N/A #N/A #N/A #N/A #N/A #N/A #N/A	#N/A #N/A #N/A #N/A #N/A #N/A #N/A #N/A	#N/A #N/A #N/A #N/A #N/A #N/A #N/A #N/A	#N/A #N/A #N/A #N/A #N/A #N/A #N/A #N/A	#N/A #N/A #N/A #N/A #N/A #N/A #N/A #N/A
"Below-the-line" Asset Mgt fee (uncommon in new projects, see policy) Partnership Management Fee (see policy for limits) Investor Service Fee (aka "LP Asset Mgt Fee") (see policy for limits) Other Payments Non-amortizing Loan Pmnt - Lender 1 Non-amortizing Loan Pmnt - Lender 2  **TOTAL PAYMENTS PRECEDING MOHCD**  **RESIDUAL RECEIPTS (CASH FLOW minus PAYMENTS PRECEDING MOHCD)  Does Project have a MOHCD Residual Receipt Obligation? Will Project Defer Developer Fee? Residual Receipts split for all years Lender/Owner  **MOHCD RESIDUAL RECEIPTS DEBT SERVICE**  MOHCD Residual Receipts Amount Due Proposed MOHCD Residual Receipts Amount to Loan Repayment Proposed MOHCD Residual Receipts Amount to Residual Ground Lease Proposed MOHCD Residual Receipts Amount to Replacement Reserve REMAINING BALANCE AFTER MOHCD RESIDUAL RECEIPTS DEBT SERVICE  **NON-MOHCD RESIDUAL RECEIPTS DEBT SERVICE**  **	3.5% No No No No J% / 100% Dist. Soft Debt Loans 100.00% 0.00% 0.00%	#N/A #N/A #N/A #N/A #N/A #N/A #N/A #N/A		#N/A #N/A #N/A #N/A #N/A #N/A #N/A #N/A		#N/A #N/A #N/A #N/A #N/A #N/A #N/A #N/A	#N/A #N/A #N/A #N/A #N/A #N/A #N/A #N/A	#N/A #N/A #N/A #N/A #N/A #N/A #N/A #N/A	#N/A #N/A #N/A #N/A #N/A #N/A #N/A #N/A	#N/A #N/A #N/A #N/A #N/A #N/A #N/A #N/A	#N/A #N/A #N/A #N/A #N/A #N/A #N/A #N/A	#N/A #N/A #N/A #N/A #N/A #N/A #N/A #N/A	#N/A #N/A #N/A #N/A #N/A #N/A #N/A #N/A	#N/A #N/A #N/A #N/A #N/A #N/A #N/A #N/A	#N/A #N/A #N/A #N/A #N/A #N/A #N/A #N/A	#N/A #N/A #N/A #N/A #N/A #N/A #N/A #N/A	#N/A #N/A #N/A #N/A #N/A #N/A #N/A #N/A	#N/A #N/A #N/A #N/A #N/A #N/A #N/A #N/A	#N/A #N/A #N/A #N/A #N/A #N/A #N/A #N/A	
"Below-the-line" Asset Mgt fee (uncommon in new projects, see policy) Partnership Management Fee (see policy for limits) Investor Service Fee (aka "LP Asset Mgt Fee") (see policy for limits) Other Payments Non-amortizing Loan Pmnt - Lender 1 Non-amortizing Loan Pmnt - Lender 2  **TOTAL PAYMENTS PRECEDING MOHCD**  RESIDUAL RECEIPTS (CASH FLOW minus PAYMENTS PRECEDING MOHCD)  Does Project have a MOHCD Residual Receipt Obligation? Will Project Defer Developer Fee? Residual Receipts split for all years Lender/Owner  **MOHCD RESIDUAL RECEIPTS DEBT SERVICE** MOHCD Residual Receipts Amount Due Proposed MOHCD Residual Receipts Amount to Loan Repayment Proposed MOHCD Residual Receipts Amount to Residual Ground Lease Proposed MOHCD Residual Receipts Amount to Replacement Reserve REMAINING BALANCE AFTER MOHCD RESIDUAL RECEIPTS DEBT SERVICE  **NON-MOHCD RESIDUAL RECEIPTS DEBT SERVICE**  **NON	3.5% No No No No J% / 100% Dist. Soft Debt Loans 100.00% 0.00% 0.00%	#N/A #N/A #N/A #N/A #N/A #N/A #N/A #N/A		#N/A #N/A #N/A #N/A #N/A #N/A #N/A #N/A		#N/A #N/A #N/A #N/A #N/A #N/A #N/A #N/A	#N/A #N/A #N/A #N/A #N/A #N/A #N/A #N/A	#N/A #N/A #N/A #N/A #N/A #N/A #N/A #N/A	#N/A #N/A #N/A #N/A #N/A #N/A #N/A #N/A	#N/A #N/A #N/A #N/A #N/A #N/A #N/A #N/A		#N/A #N/A #N/A #N/A #N/A #N/A #N/A #N/A	#N/A #N/A #N/A #N/A #N/A #N/A #N/A #N/A	#N/A #N/A #N/A #N/A #N/A #N/A #N/A #N/A	#N/A #N/A #N/A #N/A #N/A #N/A #N/A #N/A	#N/A #N/A #N/A #N/A #N/A #N/A #N/A #N/A	#N/A #N/A #N/A #N/A #N/A #N/A #N/A #N/A	#N/A #N/A #N/A #N/A #N/A #N/A #N/A #N/A	#N/A #N/A #N/A #N/A #N/A #N/A #N/A #N/A	#N/A #N/A #N/A #N/A #N/A #N/A #N/A #N/A

629 Post Small Sites Project

INCOME

Total # Units: 64

		Year 1	Year 2	Year 3	Year 4	Year 5	Year 6	Year 7	Year 8	Year 9	Year 10	Year 11	Year 12	Year 13	Year 14	Year 15	Year 16	Year 17	Year 18	Year 19
		2025	2026	2027	2028	2029	2030	2031	2032	2033	2034	2035	2036	2037	2038	2039	2040	2041	2042	2043
·	% annual increase	Total	Total	Total	Total	Total	Total	Total	Total	Total	Total	Total								
lance	<u>.</u>	-	-	-	_	-	-	-	-	(20,000)	(40,000)	(40,000)	(40,000)	(40,000)	(40,000)	(40,000)	(40,000)	(40,000)	(40,000)	(40,000)

Developer Fee Remaining Balance

629 Post Small Site Total # Units: 64

INCOME Residential - Tenant Rants Vacancy Loss - Residential - Tenant Rants Vacancy Loss - Residential - Tenant Rants Vacancy Loss - Commercial Vacancy Loss - Commercial Vacancy Loss - Commercial Residential - Tenant Rants Vacancy Loss - Commercial Vacancy Loss - Comme	Total # Units:	64	
NCOME Residental - Tenant Rents Residental - Tenant Rents Residental - Tenant Resistance Payments (Non-LOSP) 2.5% 51 Commercial Space 2.5% 52 Commercial Space 3.5% 52 Comm			Year 20
NCOME Residential - Tenant Rents Residential - Tenant Rents Residential - Tenant Rents Residential - Tenant Rents Residential - Tenant Resistance Payments (Non-LOSP) 2.5% 5.70 Commercial Space 3.5% 5.70 Commercial Space 6.70 Commercial Space 7.70 Commercial Space			2044
Readerinal - Tenant Rents Readerinal - Tenant Assistance Psyments (Non-LOSP)		% annual	2044
Residential Tenant Assistance Payments (Non-LOSP) 2.5% 5 Commercial Space 2.5% 5 Collet Income 7.5% 5 Collet Incom		increase	Total
Commercial Space   Commercial Space   Commercial Commercial Space   Commercial Commercia			118,326
Other Income  Gross Potential Income  170  Gross Potential Income  170  Gross Potential Income  170  170  171  172  172  173  174  175  175  176  177  177  178  178  178  178  178			- E7 EE1
Vacancy Loss - Residential - Tenant Rents Vacancy Loss - Residential - Tenant Assistance Payments Vacancy Loss - Commercial  EFFECTIVE GROSS INCOME  OPERATING EXPENSES Management Statistics Benefits  April (14  Administration  United Statistics Benefits  Administration  United Statistics Statistics Statistics Benefits  Administration  United Statistics Statistics Statistics Statistics Statistics Benefits  Administration  United Statistics Statisti		2.5%	57,551
Vacancy Loss - Residential - Tenant Rents   Na   Vacancy Loss - Commercial   Na   Vacancy Loss - Vacancy Loss - Commercial   Na   Vacancy Loss -			175,877
Page   14   14   14   14   14   14   14   1			(11,833)
DEPERATING EXPENSES  Management  3.5%  Management 4.54  M			-
Management  3.5% Administration 4.5% Administr			(14,388) <b>149,657</b>
Salaries/Bonefits  3.5% 6.62 Administration  3.5% 3.5% 6.62 Administration  3.5% 115 Takes and Licenses  TOTAL OPERATING EXPENSES  PUPA (w/o Reserves/GL Base Rent/Bond Fees)  TOTAL OPERATING RESERVE Deposit  Other Required Reserve 1 Deposit  Other Required Reserve 2 Deposit  Other Required Reserve 2 Deposit  Other Required Reserve 2 Deposit  Other Roquired Reserve 2 Deposit  TOTAL OPERATING EXPENSES (w/ Reserves/GL Base Rent/Bond Fees)  PUPA (w/ Reserves/GL Base Rent/Bond Fees)  TOTAL OPERATING EXPENSES (w/ Reserves/GL Base Rent/Bond Fees)  PUPA (w/ Reserves/GL Base Rent/Bond Fees)  ASS  TOTAL OPERATING EXPENSES (w/ Reserves/GL Base Rent/Bond Fees)  PUPA (w/ Reserves/GL Base Rent/Bond Fees)  PUPA (w/ Reserves/GL Base Rent/Bond Fees)  ASS  TOTAL OPERATING EXPENSES (w/ Reserves/GL Base Rent/Bond Fees)  WR OPERATING INCOME (INCOME minus OP EXPENSES)  ASS  ASS  ASS  ASS  ASS  ASS  ASS			
Administration   3.5%   118 Taxes and Licenses   3.5%   118 Ta			
Utilitios Insurance Insura			62,520 11,535
Taxes and Licenses Insurance  3.5% 5/8 5/8 Molintenance & Repair 3.5% 5/8 5/8 Molintenance & Repair 3.5% 5/8 5/8 Molintenance & Repair 3.5% 5/8 5/8  TOTAL OPERATING EXPENSES PUPA (w/o Reserves/GL Base Rent/Bond Fees) Reserves/Ground Lease Base Rent/Bond Fees Ground Lease Reserve Deposit Ground Lease Base Rent/Bond Fees Ground Lease Reserve Deposit Ground Lease Base Rent/Bond Fees Ground Lease Reserve Deposit Ground Lease Base Rent/Bond Fees Ground Lease Reserve Sepair Ground Lease Base Rent/Bond Fees Ground Lease Reserve Sepair Ground Lease Michael Reserve Sepair Ground Lease Michael Reserve Sepair Ground Lease Date Reserve Ground Lease Ground Lease Date Ground Lease Ground Lease Date Ground Lease Ground Lease Ground Lease Ground Lease Reserve Sepair Ground Lease Reserve Sepa			115,350
Mointenance & Repair Supportive Services Commercial Expenses  TOTAL OPERATING EXPENSES  PUPA (w/o Reserves/GL Base Rent/Bond Fees) Reserves/Ground Lease Base Rent/Bond Fees Reserves/Ground Lease Base Rent/Bond Fees Ground Lease Ground Lease Ground Lease TOTAL HARD DEBT SERVICE  BASE Ground Leader (HCD Program 0.42% pymt, or other 2nd Lender) Hard Debt - Frist Lender Ground Lease Ground Lease TOTAL HARD DEBT SERVICE  BASE Ground Lease Ground Lease TOTAL HARD DEBT SERVICE  BASE Ground Lease Ground Lease TOTAL HARD DEBT SERVICE  BASE Ground Lease Ground Lease TOTAL HARD DEBT SERVICE  BASE Ground Lease Ground Lease TOTAL HARD DEBT SERVICE  BASE Ground Lease Ground Lease TOTAL HARD DEBT SERVICE  BASE Ground Lease Ground Lease TOTAL HARD DEBT SERVICE  BASE Ground Lease Ground Lease TOTAL HARD DEBT SERVICE  BASE Ground Lease Ground Lease TOTAL HARD DEBT SERVICE  BASE Ground Lease Ground Lease TOTAL HARD DEBT SERVICE  BASE Ground Lease Ground Lease TOTAL HARD DEBT SERVICE  BASE Ground Lease			154,262
Supportive Services Commercial Expenses  TOTAL OPERATING EXPENSES PUPA (w/o Reserves/GL Base Rent/Bond Fees) Reserves/Ground Lease Base Rent/Bond Fees Ground Lease Base Rent/Bond Fees Ground Lease Base Rent Bond Fees Ground Lease Base Rent Bond Fees Replacement Reserve Deposit Other Required Reserve 1 Deposit Other Required Reserve 2 Deposit Other Required Reserve 1 Deposit Other Required Reserve 2 Deposit Required Reserve 2 Deposit Required Reserve 2 Deposit Required Reserve 2 Deposit Other Required Reserve 2 Deposit Required Reserve 2 Deposit Required Reserve 2 Deposit Required Reserve 2 Deposit Other Required Reserve 2 Deposit Required Reserve 3 Deposit Required Reserve 2 Deposit Required Reserve 3 Deposit Required Reserve 3 Deposit Required Reserve 3 Deposit Required Reserve 3 Deposit Registration			110,736
TOTAL OPERATING EXPENSES  PUPA (w/o Reserves/GL Base Rent/Bond Fees) Reserves/Ground Lease Base Rent/Bond Fees Ground Lease Base Rent/Bond Fees Operating Reserve Deposit Other Required Reserve Deposit Other Sequired Reserve Deposit Other Paymert Deposit Other Deposit North Deposit Dup Other Deposit North Deposit Dup Other Deposit North Deposit Dup Other Deposit North Deposition Deposit			-
TOTAL OPERATING EXPENSES  Reserves/Ground Lease Base Rent/Bond Fees Ground Lease Base Rent Bond Monitoring Fee Replacement Reserve Deposit Other Required Reserve Deposits Required Reserve Deposits Other Required Reserve Deposits Required Reserve Deposits Other Required Reserve Deposits Other Required Reserve Deposits Other Deposits Other Deposits Required Reserve Deposits Other Deposits Deposit		3.5%	
Reserves/Ground Lease Base Rent/Bond Fees Ground Lease Base Rent Band Fees Replacement Reserve Deposit Other Required Reserve 10 paposit Other Required Reserve 10 paposit Other Required Reserve 10 paposit Other Required Reserve 20 paposits Required Reserve Deposits, Commercial Sub-total Reserves/Ground Lease Base Rent/Bond Fees  TOTAL OPERATING EXPENSES (w/ Reserves/GL Base Rent/Bond Fees) NET OPERATING INCOME (INCOME minus OP EXPENSES)  DEBT SERVICE/MUST PAY PAYMENTS ("hard debt"/amortized loans) Hard Debt - First Lender Hard Debt - First Lender Hard Debt - First Lender Hard Debt - Forouth Lender Commercial Hard Debt Service  TOTAL HARD DEBT SERVICE  #No.  Hard Debt - First Lender Commercial Hard Debt Service  TOTAL HARD DEBT SERVICE  #No.  #	·		
Ground Lease Base Rent Bond Monitoring Fee Replacement Reserve Deposit Other Required Reserve Deposit Other Required Reserve 1 Deposit Other Required Reserve 1 Deposit Other Required Reserve 2 Deposit Other Required Reserve 2 Deposit Required Reserve Deposits. Commercial Sub-total Reserves/Ground Lease Base Rent/Bond Fees TOTAL OPERATING EXPENSES (W. Reserves/GL Base Rent/Bond Fees) PUPA (W. Reserves/GL Base Rent/Bond Fees) PUPA (W. Reserves/GL Base Rent/Bond Fees) NET OPERATING INCOME (INCOME minus OP EXPENSES)  DEBT SERVICE/MUST PAY PAYMENTS ("hard debt"amortized loans) Hard Debt - First Lender Hard Debt - Ferit Lender Hard Debt - Fourth Lender (HCD Program, or other 3rd Lender) Hard Debt - Fourth Lender (Direct Hold Debt Hard Debt Ha	PUPA (w/o Reserves/GL Base Rent/Bond Fees)	, -	454,402
Bond Monitoring Fee Replacement Reserve Deposit Operating Reserve Deposit Other Required Reserve 2 Deposit Other Required Reserve 2 Deposit Other Required Reserve 2 Deposit Other Required Reserve 3 Deposit Sub-total Reserves/Ground Lease Base Rent/Bond Fees  TOTAL OPERATING EXPENSES (w/ Reserves/GL Base Rent/ Bond Fees) NET OPERATING INCOME (INCOME minus OP EXPENSES) NET OPERATING INCOME (INCOME MINUS OP INCOME OP I			0
Replacement Reserve Deposit Other Required Reserve 1 Deposit Other Required Reserve 1 Deposit Other Required Reserve 2 Deposit Debugged Reserve 2 Deposits Commercial Sub-total Reserves/Ground Lease Base Rent/Bond Fees  TOTAL OPERATING EXPENSES (w/ Reserves/GL Base Rent/Bond Fees) NET OPERATING INCOME (INCOME minus OP EXPENSES)  #No EXPENSES OP EXPENSES (INCOME MINUS OP EXPENSES)  #No EXPENSES OP EXPENSES (INCOME MINUS OP EXPENSES)  #No EXPENSES OP EXPENSES (INCOME MATERIAL OP EXPENSES OP INCOME OP EXPENSES OP INCOME OP EXPENSES OP INCOME OP EXPENSES OP INCOME OP		-	0
Operating Reserve Deposit Other Required Reserve 1 Deposit Other Required Reserve 2 Deposit Other Required Reserve 2 Deposit Sub-total Reserves/Ground Lease Base Rent/Bond Fees TOTAL OPERATING EXPENSES (w. Reserves/Gl. Base Rent/Bond Fees) NET OPERATING INCOME (INCOME minus OP EXPENSES) NET OPERATING INCOME (INCOME minus OP EXPENSES) NET OPERATING INCOME (INCOME minus OP EXPENSES)  DEBT SERVICE/MUST PAY PAYMENTS ("hard debt"/amortized loans) Hard Debt - First Lender Hard Debt - First Lender Hard Debt - Second Lender (HCD Program 0 .42% pymt, or other 2nd Lender) Hard Debt - Trind Lender (Other HCD Program, or other 3rd Lender) Hard Debt - Trind Lender (Other HCD Program, or other 3rd Lender) Hard Debt - Trind Lender (Other HCD Program, or other 3rd Lender) Hard Debt - Trind Lender (Other HCD Program, or other 3rd Lender) Hard Debt - Trind Lender (Other HCD Program, or other 3rd Lender) Hard Debt - Trind Lender (Other HCD Program, or other 3rd Lender) Hard Debt - Second Lender (HCD Program, or other 3rd Lender) Hard Debt - Second Lender (HCD Program, or other 3rd Lender) Hard Debt - Second Lender (HCD Program, or other 3rd Lender) Hard Debt - Second Lender (HCD Program, or other 3rd Lender) Hard Debt - Second Lender (HCD Program, or other 3rd Lender)  #No Second Lender (HCD Program, or other 3rd Lender)  #No Second Lender (HCD Program, or other 3rd Lender)  #No Second Lender (HCD Program, or other 3rd Lender)  #No Second Lender (HCD Program, or other 3rd Lender)  #No Second Lender (HCD Program, or other 3rd Lender)  #No Hard Debt - Second Lender (HCD Program, or other 3rd Lender)  #No Hard Debt - First Lender (HCD Program, or other 3rd Lender)  #No Hard Debt - First Lender (HCD Program, or other 3rd Lender)  #No Hard Debt - First Lender (HCD Program, or other 3rd Lender)  #No Hard Debt - First Lender (HCD Program, or other 3rd Lender)  #No Hard Debt - First Lender (HCD Program, or other 3rd Lender)  #No Hard Debt - First Lender (HCD Program, or other 3rd Lender)  #No Hard Debt - First Lender (HCD Program, or oth	ů		0
Cither Required Reserve 2 Deposit Required Reserve Deposits, Commercial Sub-total Reserves/Ground Lease Base Rent/Bond Fees TOTAL OPERATING EXPENSES (w/ Reserves/GL Base Rent/Bond Fees) NET OPERATING INCOME (INCOME minus OP EXPENSES)  DEBT SERVICE/MUST PAY PAYMENTS ("hard debt"/amortized loans) Hard Debt - First Lender Hard Debt - Second Lender (HCD Program 0.42% pymt, or other 2nd Lender) Hard Debt - Third Lender (Other HCD Program, or other 3rd Lender) Hard Debt - Third Lender (PCD Program, or other 3rd Lender) Hard Debt - Third Lender (PCD Program, or other 3rd Lender) Hard Debt - Second Lender (PCD Program, or other 3rd Lender) Hard Debt - Third Lender (PCD Program, or other 3rd Lender) Hard Debt - Third Lender (PCD Program, or other 3rd Lender) Hard Debt - Third Lender (PCD Program, or other 3rd Lender) Hard Debt - Third Lender (PCD Program, or other 3rd Lender) Hard Debt - Third Lender (PCD Program, or other 3rd Lender) Hard Debt - Third Lender (PCD Program, or other 3rd Lender)  USES OF CASH FLOW BELOW (This row also shows DSCR.) USES			0
Required Reserve Deposit/s, Commercial Sub-total Reserves/Ground Lease Base Rent/Bond Fees TOTAL OPERATING EXPENSES (w/ Reserves/GL Base Rent/Bond Fees) PUPA (w/ Reserves/GL Base Rent/Bond Fees) NET OPERATING INCOME (INCOME minus OP EXPENSES)  DEBT SERVICE/MUST PAY PAYMENTS ("hard debt"/amortized loans) Hard Debt - First Lender Hard Debt - First Lender (HCD Program 0.42% pymt, or other 2nd Lender) Hard Debt - Fourth Lender (Other HCD Program, or other 3rd Lender) Hard Debt - Fourth Lender (Other HCD Program, or other 3rd Lender) Hard Debt - Fourth Lender Commercial Hard Debt Service  CASH FLOW (NOI minus DEBT SERVICE)  USES OF CASH FLOW BELOW (This row also shows DSCR.) USES THAT PRECEDE MOHOD DEBT SERVICE in WATERFALL Deferred Developer Fee (Enter amit -s. Max Fee from row 131)  Bislow-the-line* Asset Mgit red (uncommon in new projects, see policy) Partnership Management Fee (see policy for limits) Other Payments Other Payments Non-amortizing Loan Pmnt - Lender 1 Non-amortizing Loan Pmnt - Lender 2  TOTAL PAYMENTS PRECEDING MOHCD  Dees Project have a MOHCD Residual Receipt Obligation?  MOHCD Residual Receipts Amount to Lender Repayment Proposed MOHCD Residual Receipts Amount to Residual Ground Lease Proposed MOHCD Residual Receipts Amount to Residual Ground Lease Proposed MOHCD Residual Receipts Amount to Residual Ground Lease Proposed MOHCD Residual Receipts Amount to Residual Ground Lease Proposed MOHCD Residual Receipts Amount to Residual Ground Lease Proposed MOHCD Residual Receipts Debt Service  Non-MOHCD Residual Receipts Debt Service  REMAINING BALANCE AFTER MOHCD Residual Ground Lease Proposed MOHCD Residual Receipts Debt Service  Non-MOHCD Residual Receipts Debt Service  Non-MOHCD Residual Receipts Debt Service  REMAINING BALANCE AFTER MOHCD Residual Receipts Debt Service  Non-MOHCD Residual Rec	Other Required Reserve 1 Deposit		0
Sub-total Reserves/Grund Lease Base Rent/Bond Fees) TOTAL OPERATING EXPENSES (W Reserves/GL Base Rent/Bond Fees) PUPA (W Reserves/GL Base Rent/Bond Fees) NET OPERATING INCOME (INCOME minus OP EXPENSES)  DEBT SERVICE/MUST PAY PAYMENTS ("hard debt"/amortized loans) Hard Debt - First Lender Hard Debt - Third Lender (HCD Program 0.42% pymt, or other 2nd Lender) Hard Debt - Third Lender (HCD Program, or other 3rd Lender) Hard Debt - Third Lender (HCD Program, or other 3rd Lender) Hard Debt - Toruth Lender Commercial Hard Debt Service  TOTAL HARD DEBT SERVICE  USES OF CASH FLOW BELOW (This row also shows DSCR.) USES THAT PRECEDE MOHCD DEBT SERVICE IN WATERFALL Deferred Developer Fee (Enter ant) <a href="Market Minus 12">Market Market Minus 12"&gt;Market Market Minus 12"&gt;Market Minus 12"</a> USES OF CASH FLOW BELOW (This row also shows DSCR.)  USES OF CASH FLOW BELOW (This row also shows DSCR.)  USES OF CASH FLOW BELOW (This row also shows DSCR.)  USES OF CASH FLOW BELOW (This row also shows DSCR.)  USES OF CASH FLOW BELOW (This row also shows DSCR.)  USES OF CASH FLOW BELOW (This row also shows DSCR.)  USES OF CASH FLOW BELOW (This row also shows DSCR.)  USES OF CASH FLOW BELOW (This row also shows DSCR.)  USES OF CASH FLOW BELOW (This row also shows DSCR.)  USES OF CASH FLOW BELOW (This row also shows DSCR.)  USES OF CASH FLOW BELOW (This row also shows DSCR.)  USES OF CASH FLOW BELOW (This row also shows DSCR.)  USES OF CASH FLOW BELOW (This row also shows DSCR.)  USES OF CASH FLOW BELOW (This row also shows DSCR.)  USES OF CASH FLOW BELOW (This row also shows DSCR.)  USES OF CASH FLOW BELOW (This row also shows DSCR.)  USES OF CASH FLOW BELOW (This row also shows DSCR.)  USES OF CASH FLOW BELO			0
TOTAL OPERATING EXPENSES (w/ Reserves/GL Base Rent/ Bond Fees) PUPA (w/ Reserves/GL Base Rent/Bond Fees) PUPA (w/ Reserves/GL Base Rent/Bond Fees) NET OPERATING INCOME (INCOME minus OP EXPENSES) NET OPERATING INCOME (INCOME minus OP EXPENSES) NET OPERATING INCOME (INCOME minus OP EXPENSES)  (304  DEBT SERVICE/MUST PAY PAYMENTS ("hard debt"/amortized loans) Hard Debt - First Lender (HCD Program, or other 3rd Lender) Hard Debt - Fourth Lender Commercial Hard Debt Service  TOTAL HARD DEBT SERVICE  WING USES OF CASH FLOW BELOW (This row also shows DSCR.) USES OF CASH FLOW BELOW (This row also shows DSCR.) USES OF CASH FLOW BELOW (This row also shows DSCR.) USES OF CASH FLOW BELOW (This row also shows DSCR.) USES OF CASH FLOW BELOW (This row also shows DSCR.) USES OF CASH FLOW BELOW (This row also shows DSCR.) USES OF CASH FLOW BELOW (This row also shows DSCR.) USES OF CASH FLOW BELOW (This row also shows DSCR.) USES OF CASH FLOW BELOW (This row also shows DSCR.) USES OF CASH FLOW BELOW (This row also shows DSCR.) USES OF CASH FLOW BELOW (This row also shows DSCR.) USES OF CASH FLOW BELOW (This row also shows DSCR.) USES OF CASH FLOW BELOW (This row also shows DSCR.) USES OF CASH FLOW BELOW (This row also shows DSCR.) USES OF CASH FLOW BELOW (This row also shows DSCR.) USES OF CASH FLOW MINUS PROJECT (This row also shows DSCR.) USES OF CASH FLOW MINUS PROJECT (This row also shows DSCR.) USES OF CASH FLOW MINUS PROJECT (This row also shows DSCR.) USES OF CASH FLOW MINUS PROJECT (This row also shows DSCR.) USES OF CASH FLOW MINUS PROJECT (This row also shows DSCR.) USES OF CASH FLOW MINUS PROJECT (This row also shows DSCR.) USES OF CASH FLOW MINUS PROJECT (This row also shows DSCR.) USES OF CASH FLOW MINUS PROJECT (This row also shows DSCR.) USES OF CASH FLOW MINUS PROJECT (This row also shows DSCR.) USES OF CASH FLOW MINUS PROJECT (This row also shows DSCR.) USES OF CASH FLOW MINUS PROJECT (This row also shows DSCR.)  USES OF CASH FLOW MINUS PROJECT (This row also shows DSCR.)  USES OF CASH FLOW MINUS PROJECT (This r			0
PUPA (w/ Reserves/GL Base Rent/Bond Fees)  (304)  DEBT SERVICE/MUST PAY PAYMENTS ("hard debt"/amortized loans)  Hard Debt - First Lender Hard Debt - Second Lender (HCD Program 0.42% pymt, or other 2nd Lender) Hard Debt - Florith Lender (Other HCD Program, or other 3rd Lender) Hard Debt - Fourth Lender Commercial Hard Debt Service  TOTAL HARD DEBT SERVICE  WSES OF CASH FLOW BELOW (This row also shows DSCR.) USES OF CASH FLOW (This row also shows DSCR.) USES OF CASH FLOW (This row also shows DSCR.) USES OF CASH FLOW (This row also shows DSCR.) USES OF CASH FLOW (This row also shows DSCR.) USES OF CASH FLOW (This row also shows DSCR.) USES OF CASH FLOW (This row also shows DSCR.) USES OF CASH FLOW (This row also shows DSCR.) USES OF CASH F			454,402
DEBT SERVICE/MUST PAY PAYMENTS ("hard debt"/amortized loans) Hard Debt - First Lender Hard Debt - First Lender Hard Debt - Second Lender (HCD Program 0.42% pymt, or other 2nd Lender) Hard Debt - Fourth Lender Commercial Hard Debt Service  TOTAL HARD DEBT SERVICE  WILL SES OF CASH FLOW BELOW (This row also shows DSCR.) USES OF CASH FLOW BELOW (This row also shows DSCR.) USES OF CASH FLOW BELOW (This row also shows DSCR.) USES OF CASH FLOW BELOW (This row also shows DSCR.) USES OF CASH FLOW BELOW (This row also shows DSCR.) USES OF CASH FLOW BELOW (This row also shows DSCR.) USES OF CASH FLOW BELOW (This row also shows DSCR.) USES OF CASH FLOW BELOW (This row also shows DSCR.) USES OF CASH FLOW BELOW (This row also shows DSCR.) USES OF CASH FLOW BELOW (This row also shows DSCR.) USES OF CASH FLOW BELOW (This row also shows DSCR.) USES OF CASH FLOW BELOW (This row also shows DSCR.) USES OF CASH FLOW BELOW (This row also shows DSCR.) USES OF CASH FLOW BELOW (This row also shows DSCR.) USES OF CASH FLOW (This row also shows	PUPA (w/ Reserves/GL Base Rent/Bond Fees)		(304,746)
## Hard Debt - First Lender Hard Debt - Second Lender (HCD Program 0.42% pymt, or other 2nd Lender) Hard Debt - Second Lender (Other HCD Program, or other 3rd Lender) Hard Debt - Fourth Lender Commercial Hard Debt Service  **Notation of the Program of the Progr	·		(001,110)
Hard Debt - Fourth Lender (Other HCD Program, or other 3rd Lender) Hard Debt - Fourth Lender Commercial Hard Debt Service  TOTAL HARD DEBT SERVICE  #Nu USES OF CASH FLOW BELOW (This row also shows DSCR.) USES THAT PRECEDE MOHCD DEBT SERVICE in WATERFALL Deferred Developer Fee (Enter amt <= Max Fee from row 131)  **Below-the-liner* Asset Mgt fee (uncommon in new projects, see policy) Partnership Management Fee (see policy for limits)  Other Payments Non-amortizing Loan Pmnt - Lender 1 Non-amortizing Loan Pmnt - Lender 1 Non-amortizing Loan Pmnt - Lender 1  Non-amortizing Loan Pmnt - Lender 1  Non-amortizing Loan Pmnt - Lender 1  Non-Besidual Receipts Amount Due  MOHCD Residual Receipts Amount to Loan Repayment  Proposed MOHCD Residual Receipts Amount to Residual Ground Lease  Proposed MOHCD Residual Receipts Amount to Residual Ground Lease  **Non-MOHCD Residual Receipts Debt Service**  **Non-MOHCD Residual Receipts Debt Service*		] -	#N/A
Hard Debt - Fourth Lender Commercial Hard Debt Service  TOTAL HARD DEBT SERVICE  #Nu USES OF CASH FLOW BELOW (This row also shows DSCR.)  USES THAT PRECEDE MOHOD DEBT SERVICE IN WATERFALL  Deferred Developer Fee (Enter amt <= Max Fee from row 131)  Below-the-line" Asset Mgt fee (uncommon in new projects, see policy)  Partnership Management Fee (see policy for limits)  Investor Service Fee (aka "LP Asset Mgt Fee") (see policy for limits)  Investor Service Fee (aka "LP Asset Mgt Fee") (see policy for limits)  Other Payments  Non-amortizing Loan Pmnt - Lender 1 Non-amortizing Loan Pmnt - Lender 2  TOTAL PAYMENTS PRECEDING MOHCD  RESIDUAL RECEIPTS (CASH FLOW minus PAYMENTS PRECEDING MOHCD)  Does Project have a MOHCD Residual Receipt Obligation?  Will Project Defer Developer Fee?  Residual Receipts Amount Due  MOHCD Residual Receipts Amount to Loan Repayment  Proposed MOHCD Residual Receipts Amount to Residual Ground Lease  Proposed MOHCD Residual Receipts Amount to Replayment  Proposed MOHCD Residual Receipts Amount to Replayment  Non-MOHCD Residual Receipts Amount to Replayment  Non-MOHOD Residual Receipts Debt Service  REMAINING BALANCE AFTER MOHOD RESIDUAL RECEIPTS DEBT SERVICE  #Nu  RR Running Balance  Other Required Reserve 1 Running Balance  Other Required Reserve 2 Running Balance		_	#N/A
CASH FLOW (NOI minus DEBT SERVICE)  USES OF CASH FLOW BELOW (This row also shows DSCR.)  USES THAT PRECEDE MOHCD DEBT SERVICE IN WATERFALL  Deferred Developer Fee (Enter amt <= Max Fee from row 131)  Below-the-line" Asset Mgi fee (uncommon in new projects, see policy)  Partnership Management Fee (see policy for limits)  Investor Service Fee (aka "LP Asset Mgi Fee") (see policy for limits)  Other Payments  Non-amortizing Loan Pmnt - Lender 1  Non-amortizing Loan Pmnt - Lender 2  TOTAL PAYMENTS PRECEDING MOHCD  RESIDUAL RECEIPTS (CASH FLOW minus PAYMENTS PRECEDING MOHCD)  Will Project Defer Developer Fee?  Residual Receipts split for all years - Lender/Owner  MOHCD Residual Receipts Amount to Loan Repayment  Proposed MOHCD Residual Receipts Amount to Loan Repayment  Proposed MOHCD Residual Receipts Amount to Loan Replacement Reserve  REMAINING BALANCE AFTER MOHCD RESIDUAL RECEIPTS DEBT SERVICE  HOD Residual Receipts Amount Due  Lender 4 Residual Receipts Due  NON-MOHCD Residual Receipts Due  Lender 4 Residual Receipts Due  Lender 5 Residual Receipts Due  Lender 6 Residual Receipts Due  Conder 1 Residual Receipts Due  REMAINDER (Should be zero unless there are distributions below)  RREMAINDER (Should be zero unless there are distributions below)  RREMAINDER (Should be zero unless there are distributions below)  RREMAINDER (Should be zero)  RR Running Balance  Other Required Reserve 1 Running Balance  Other Required Reserve 2 Running Balance		_	-
TOTAL HARD DEBT SERVICE  #NJ USES OF CASH FLOW BELOW (This row also shows DSCR.) USES THAT PRECEDE MOHCD DEBT SERVICE IN WATERFALL Deferred Developer Fee (Enter ant <= Max Fee from row 131) "Below-the-line" Asset Mgt fee (uncommon in new projects, see policy) Investor Service Fee (aka "LP Asset Mgt Fee") (see policy for limits) Investor Service Fee (aka "LP Asset Mgt Fee") (see policy for limits) Investor Service Fee (aka "LP Asset Mgt Fee") (see policy for limits) Investor Service Fee (aka "LP Asset Mgt Fee") (see policy for limits) Investor Service Fee (aka "LP Asset Mgt Fee") (see policy for limits) Investor Service Fee (aka "LP Asset Mgt Fee") (see policy for limits) Investor Service Fee (aka "LP Asset Mgt Fee") (see policy for limits) Investor Service Fee (aka "LP Asset Mgt Fee") (see policy for limits) Investor Service Fee (aka "LP Asset Mgt Fee") (see policy for limits) Investor Service Fee (aka "LP Asset Mgt Fee") (see policy for limits) Investor Service Fee (aka "LP Asset Mgt Fee") (see policy for limits) Investor Service Fee (aka "LP Asset Mgt Fee") (see policy for limits) Investor Service Fee (aka "LP Asset Mgt Fee") (see policy for limits) Investor Service Fee (aka "LP Asset Mgt Fee") (see policy for limits) Investor Service Fee (aka "LP Asset Mgt Fee") (see policy for limits) Investor Service Fee (aka "LP Asset Mgt Fee") (see policy for limits) Investor Service Fee (aka "LP Asset Mgt Fee") (see policy for limits) Investor Service Fee (aka "LP Asset Mgt Fee") (see policy for limits) Investor Service Fee (aka "LP Asset Mgt Fee") (see policy for limits) Investor Service Fee (aka "LP Asset Mgt Fee") (see policy for limits) Investor Service Fee (aka "LP Asset Mgt Fee") (see policy for limits) Investor Service Fee (aka "LP Asset Mgt Fee") (see policy for limits) Investor Service Fee (aka "LP Asset Mgt Fee") (see policy for limits) Investor Service Fee (aka "LP Asset Mgt Fee") (see policy fee for limits for		-	
CASH FLOW (NOI minus DEBT SERVICE)  USES OF CASH FLOW BELOW (This row also shows DSCR.)  USES THAT PRECEDE MOHCD DEBT SERVICE IN WATERFALL  Deferred Developer Fee (Enter amt <= Max Fee from row 131)  "Below-the-line" Asset Migt fee (uncommon in new projects, see policy)  Partnership Management Fee (see policy for limits)  Unvestor Service Fee (aka "LP Asset Migt Fee") (see policy for limits)  Other Payments  Non-amortizing Loan Pmnt - Lender 1  Non-amortizing Loan Pmnt - Lender 2  TOTAL PAYMENTS PRECEDING MOHCD  RESIDUAL RECEIPTS (CASH FLOW minus PAYMENTS PRECEDING MOHCD)  Does Project have a MOHCD Residual Receipt Obligation?  Wolf Project Defer Developer Fee?  Residual Receipts amount Due  Proposed MOHCD Residual Receipts Amount to Loan Repayment  Proposed MOHCD Residual Receipts Amount to Loan Repayment  Proposed MOHCD Residual Receipts Amount to Replacement Reserve  REMAINING BALANCE AFTER MOHCD RESIDUAL RECEIPTS DEBT SERVICE    NON-MOHCD RESIDUAL RECEIPTS DEBT SERVICE		J _	#N/A
USES THAT PRECEDE MOHCD DEBT SERVICE IN WATERFALL Deferred Developer Fee (Enter amt <= Max Fee from row 131)  "Below-the-line" Asset Mgf fee (uncommon in new projects, see policy) 3.5%   Partnership Management Fee (see policy for limits) 3.5%     Investor Service Fee (aka "LP Asset Mgf Fee") (see policy for limits) 3.5%     Investor Service Fee (aka "LP Asset Mgf Fee") (see policy for limits)     Other Payments			#N/A
Deferred Developer Fee (Enter amt <= Max Fee from row 131)  "Below-the-line" Asset Mgf fee (uncommon in new projects, see policy)  "Below-the-line" Asset Mgf fee (uncommon in new projects, see policy)  January 19 January		DSCR:	#N/A
Partnership Management Fee (see policy for limits) Investor Service Fee (aka "LP Asset Mgt Fee") (see policy for limits) Other Payments Non-amortizing Loan Pmnt - Lender 1 Non-amortizing Loan Pmnt - Lender 2  **TOTAL PAYMENTS PRECEDING MOHCD**  **RESIDUAL RECEIPTS (CASH FLOW minus PAYMENTS PRECEDING MOHCD)  **TOTAL PAYMENTS PRECEDING MOHCD**  **RESIDUAL RECEIPTS (CASH FLOW minus PAYMENTS PRECEDING MOHCD)  **PROPOSED TO Person of MohCD Residual Receipt Obligation?**  **MOHCD Residual Receipts Service**  **MOHCD Residual Receipts Amount Due**  **Proposed MOHCD Residual Receipts Amount to Loan Repayment**  **Proposed MOHCD Residual Receipts Amount to Residual Ground Lease**  **Proposed MOHCD Residual Receipts Amount to Replacement Reserve**  **REMAINING BALANCE AFTER MOHCD RESIDUAL RECEIPTS DEBT SERVICE**  **NON-MOHCD RESIDUAL RECEIPTS DEBT SERVICE**  **NON-MOHCD RESIDUAL RECEIPTS DEBT SERVICE**  **HILD Residual Receipts Amount Due**  **NON-MOHCD RESIDUAL RECEIPTS DEBT SERVICE**  **HILD Residual Receipts Due**  **NON-MOHCD RESIDUAL RECEIPTS DEBT SERVICE**  **HILD Residual Receipts Due**  **Lender 4 Residual Receipts Due**  **Lender 5 Residual Receipts Due**  **Lender 5 Residual Receipts Due**  **INCOMPAINT OF THE PROPOSED OF THE		<u>-</u>	-
Investor Service Fee (aka "LP Asset Mgt Fee") (see policy for limits)  Other Payments  Non-amortizing Loan Pmnt - Lender 1  Non-amortizing Loan Pmnt - Lender 2  **TOTAL PAYMENTS PRECEDING MOHCD**  RESIDUAL RECEIPTS (CASH FLOW minus PAYMENTS PRECEDING MOHCD)  Does Project have a MOHCD Residual Receipt Obligation?  Will Project Defer Developer Fee? Residual Receipts split for all years Lender/Owner  MOHCD Residual Receipts Amount Due Proposed MOHCD Residual Receipts Amount to Loan Repayment Proposed MOHCD Residual Receipts Amount to Residual Ground Lease Proposed MOHCD Residual Receipts Amount to Residual Ground Lease Proposed MOHCD Residual Receipts Amount to Replacement Reserve  REMAINING BALANCE AFTER MOHCD RESIDUAL RECEIPTS DEBT SERVICE  **NoN-MOHCD RESIDUAL RECEIPTS DEBT SERVICE**  **NoN-MOHCD Residual Receipts Due**  **NoN-MOHCD Residual Receipts Debt Service**  **REMAINING RESIDUAL RECEIPTS DEBT SERVICE**  **NoN-MOHCD Residual Receipts Debt Service**  **REMAINING RESIDUAL RECEIPTS DEBT SERVICE**  **NoN-MOHCD RE	Below-the-line" Asset Mgt fee (uncommon in new projects, see policy)	3.5%	-
Other Payments Non-amortizing Loan Pmnt - Lender 1 Non-amortizing Loan Pmnt - Lender 2  **TOTAL PAYMENTS PRECEDING MOHCD**  **RESIDUAL RECEIPTS (CASH FLOW minus PAYMENTS PRECEDING MOHCD)**  **No		3.5%	-
Non-amortizing Loan Pmnt - Lender 1 Non-amortizing Loan Pmnt - Lender 2  **TOTAL PAYMENTS PRECEDING MOHCD**  **RESIDUAL RECEIPTS (CASH FLOW minus PAYMENTS PRECEDING MOHCD)**  **No Does Project have a MOHCD Residual Receipt Obligation?**  **No Will Project Defer Developer Fee?**  Residual Receipts split for all years Lender/Owner*  **MoHCD Residual Receipts Amount Due**  Proposed MOHCD Residual Receipts Amount to Loan Repayment*  Proposed MOHCD Residual Receipts Amount to Residual Ground Lease*  Proposed MOHCD Residual Receipts Amount to Replacement Reserve*  **REMAINING BALANCE AFTER MOHCD RESIDUAL RECEIPTS DEBT SERVICE**  **NON-MOHCD RESIDUAL RECEIPTS DE		  -	-
Non-amortizing Loan Pmnt - Lender 2   TOTAL PAYMENTS PRECEDING MOHCD		-	
RESIDUAL RECEIPTS (CASH FLOW minus PAYMENTS PRECEDING MOHCD)  #No Does Project have a MOHCD Residual Receipt Obligation? Residual Receipts split for all years Lender/Owner Residual Receipts split for all years Lender/Owner  MOHCD Residual Receipts SERVICE  MOHCD Residual Receipts Amount Due Proposed MOHCD Residual Receipts Amount to Loan Repayment Proposed MOHCD Residual Receipts Amount to Residual Ground Lease Proposed MOHCD Residual Receipts Amount to Replacement Reserve REMAINING BALANCE AFTER MOHCD RESIDUAL RECEIPTS DEBT SERVICE  HCD Residual Receipts Amount to Replacement Reserve  HND Lender 4 Residual Receipts Due Lender 5 Residual Receipts Due REMAINDER (Should be zero unless there are distributions below)  Whomer Distributions/Incentive Management Fee Other Distributions/Incentive Management Fee Other Required Reserve 1 Running Balance Other Required Reserve 2 Running Balance	Non-amortizing Loan Pmnt - Lender 1	-	<del></del> _
Does Project have a MOHCD Residual Receipt Obligation?  Will Project Defer Developer Fee? Residual Receipts split for all years Lender/Owner  MOHCD Residual Receipts Amount Due Proposed MOHCD Residual Receipts Amount to Loan Repayment Proposed MOHCD Residual Receipts Amount to Residual Ground Lease Proposed MOHCD Residual Receipts Amount to Residual Ground Lease Proposed MOHCD Residual Receipts Amount to Residual Receipts Service  #Non-MOHCD Residual Receipts Amount to Residual Receipts Service  #Non-MOHCD Residual Receipts Due		J _	
Does Project have a MOHCD Residual Receipt Obligation?  Will Project Defer Developer Fee? Residual Receipts split for all years Lender/Owner  MOHCD Residual Receipts Amount Due Proposed MOHCD Residual Receipts Amount to Loan Repayment Proposed MOHCD Residual Receipts Amount to Residual Ground Lease Proposed MOHCD Residual Receipts Amount to Residual Ground Lease Proposed MOHCD Residual Receipts Amount to Residual Ground Lease Proposed MOHCD Residual Receipts Amount to Residual Receipts Earvice    HCD Residual Receipts Amount Due	RESIDUAL RECEIPTS (CASH FLOW minus PAYMENTS PRECEDING MOHCD)		#N/A
Will Project Defer Developer Fee? Residual Receipts split for all years Lender/Owner    MohCD Residual Receipts Debt Service   Debt Loans	•	No	
MOHCD RESIDUAL RECEIPTS DEBT SERVICE  MOHCD Residual Receipts Amount Due Proposed MOHCD Residual Receipts Amount to Loan Repayment Proposed MOHCD Residual Receipts Amount to Residual Ground Lease Proposed MOHCD Residual Receipts Amount to Residual Ground Lease Proposed MOHCD Residual Receipts Amount to Replacement Reserve REMAINING BALANCE AFTER MOHCD RESIDUAL RECEIPTS DEBT SERVICE  HCD Residual Receipts Amount Due Lender 4 Residual Receipts Due Lender 5 Residual Receipts Due Total Non-MOHCD Residual Receipts Debt Service  REMAINDER (Should be zero unless there are distributions below) Owner Distributions/Incentive Management Fee Other Distributions/Uses Final Balance (should be zero)  RR Running Balance Other Required Reserve 1 Running Balance Other Required Reserve 2 Running Balance Other Required Reserve 2 Running Balance Other Required Reserve 2 Running Balance DEFERRED DEVELOPER FEE - RUNNING BALANCE  Developer Fee Starting Balance  (40)	Will Project Defer Developer Fee?		
MOHCD RESIDUAL RECEIPTS DEBT SERVICE  MOHCD Residual Receipts Amount Due Proposed MOHCD Residual Receipts Amount to Loan Repayment Proposed MOHCD Residual Receipts Amount to Residual Ground Lease Proposed MOHCD Residual Receipts Amount to Replacement Reserve REMAINING BALANCE AFTER MOHCD RESIDUAL RECEIPTS DEBT SERVICE  NON-MOHCD RESIDUAL RECEIPTS DEBT SERVICE  HCD Residual Receipts Amount Due Lender 4 Residual Receipts Due Lender 5 Residual Receipts Due Total Non-MOHCD Residual Receipts Debt Service  REMAINDER (Should be zero unless there are distributions below) Owner Distributions/Incentive Management Fee Other Distributions/Uses Final Balance (should be zero)  RR Running Balance Other Required Reserve 1 Running Balance Other Required Reserve 2 Running Balance Other Required Reserve 3 Running Balance Other Required Reserve 4 Running Balance Other Required Reserve 5 Running Balance Other Required Reserve 6 Running Balance Other Required Reserve 6 Running Balance Other Required Reserve 7 Running Balance Other Required Reserve 9 Running Balance Other Required Reserve 9 Running Balance Other Required Reserve 9 Running Balance	Residual Receipts split for all years Lender/Owner		
MOHCD Residual Receipts Amount Due Proposed MOHCD Residual Receipts Amount to Loan Repayment Proposed MOHCD Residual Receipts Amount to Residual Ground Lease Proposed MOHCD Residual Receipts Amount to Residual Ground Lease Proposed MOHCD Residual Receipts Amount to Replacement Reserve REMAINING BALANCE AFTER MOHCD RESIDUAL RECEIPTS DEBT SERVICE  NON-MOHCD RESIDUAL RECEIPTS DEBT SERVICE HCD Residual Receipts Due Lender 4 Residual Receipts Due Lender 5 Residual Receipts Due Londer 5 Residual Receipts Debt Service  REMAINDER (Should be zero unless there are distributions below) Owner Distributions/Incentive Management Fee Other Distributions/Uses Final Balance (should be zero)  RR Running Balance Other Required Reserve 1 Running Balance Other Required Reserve 2 Running Balance Other Required Reserve 3 Running Balance Other Required Reserve 5 Running Balance Other Required Reserve 6 Running Balance Other Required Reserve 7 Running Balance Other Required Reserve 8 Running Balance Other Required Reserve 9 Running Balance			
Proposed MOHCD Residual Receipts Amount to Loan Repayment Proposed MOHCD Residual Receipts Amount to Residual Ground Lease Proposed MOHCD Residual Receipts Amount to Replacement Reserve  REMAINING BALANCE AFTER MOHCD RESIDUAL RECEIPTS DEBT SERVICE  NON-MOHCD RESIDUAL RECEIPTS DEBT SERVICE  HCD Residual Receipts Amount Due Lender 4 Residual Receipts Due Lender 5 Residual Receipts Due Total Non-MOHCD Residual Receipts Debt Service  REMAINDER (Should be zero unless there are distributions below) Owner Distributions/Incentive Management Fee Other Distributions/Uses Final Balance (should be zero)  RR Running Balance OR Running Balance Other Required Reserve 1 Running Balance Other Required Reserve 2 Running Balance Other Required Reserve 2 Running Balance Other Required Reserve 2 Running Balance DEFERRED DEVELOPER FEE - RUNNING BALANCE  Developer Fee Starting Balance  (40)		_	//N.1/A
Proposed MOHCD Residual Receipts Amount to Residual Ground Lease Proposed MOHCD Residual Receipts Amount to Replacement Reserve  REMAINING BALANCE AFTER MOHCD RESIDUAL RECEIPTS DEBT SERVICE    NON-MOHCD RESIDUAL RECEIPTS DEBT SERVICE		100.00%	#N/A
Proposed MOHCD Residual Receipts Amount to Replacement Reserve  REMAINING BALANCE AFTER MOHCD RESIDUAL RECEIPTS DEBT SERVICE    NON-MOHCD RESIDUAL RECEIPTS DEBT SERVICE		l -	#IN/A
REMAINING BALANCE AFTER MOHCD RESIDUAL RECEIPTS DEBT SERVICE    NON-MOHCD RESIDUAL RECEIPTS DEBT SERVICE		l F	#N/A
HCD Residual Receipts Amount Due Lender 4 Residual Receipts Due Lender 5 Residual Receipts Due Total Non-MOHCD Residual Receipts Debt Service  REMAINDER (Should be zero unless there are distributions below) Owner Distributions/Incentive Management Fee Other Distributions/Uses Final Balance (should be zero)  RR Running Balance OR Running Balance Other Required Reserve 1 Running Balance Other Required Reserve 2 Running Balance Other Required Reserve 2 Running Balance DEFERRED DEVELOPER FEE - RUNNING BALANCE  Developer Fee Starting Balance  (40)		-	#N/A
HCD Residual Receipts Amount Due  Lender 4 Residual Receipts Due  Lender 5 Residual Receipts Due  Total Non-MOHCD Residual Receipts Debt Service  REMAINDER (Should be zero unless there are distributions below)  Owner Distributions/Incentive Management Fee  Other Distributions/Uses  Final Balance (should be zero)  RR Running Balance OR Running Balance Other Required Reserve 1 Running Balance Other Required Reserve 2 Running Balance Other Required Reserve 2 Running Balance  DEFERRED DEVELOPER FEE - RUNNING BALANCE  Developer Fee Starting Balance  (40)	NON MOUCH DESIDIAL DECEIPTS DEET SERVICE		
Lender 5 Residual Receipts Due 0.00% #N/  Total Non-MOHCD Residual Receipts Debt Service #N/  REMAINDER (Should be zero unless there are distributions below) #N/ Owner Distributions/Incentive Management Fee #N/ Other Distributions/Uses  Final Balance (should be zero) #N/  RR Running Balance OR Running Balance OR Running Balance Other Required Reserve 1 Running Balance Other Required Reserve 2 Running Balance Other Required Reserve 2 Running Balance  DEFERRED DEVELOPER FEE - RUNNING BALANCE  Developer Fee Starting Balance (40)		0.00%	#N/A
Total Non-MOHCD Residual Receipts Debt Service #N/  REMAINDER (Should be zero unless there are distributions below) #N/ Owner Distributions/Incentive Management Fee #N/ Other Distributions/Uses Final Balance (should be zero) #N/  RR Running Balance OR Running Balance OR Running Balance Other Required Reserve 1 Running Balance Other Required Reserve 2 Running Balance  DEFERRED DEVELOPER FEE - RUNNING BALANCE  Developer Fee Starting Balance (40)			#N/A
REMAINDER (Should be zero unless there are distributions below)  Owner Distributions/Incentive Management Fee  Other Distributions/Uses  Final Balance (should be zero)  RR Running Balance OR Running Balance Other Required Reserve 1 Running Balance Other Required Reserve 2 Running Balance Other Required Reserve 2 Running Balance  Other Required Reserve 2 Running Balance  DEFERRED DEVELOPER FEE - RUNNING BALANCE  Developer Fee Starting Balance  (40)		0.00%	#N/A
Owner Distributions/Incentive Management Fee #N/ Other Distributions/Uses  Final Balance (should be zero) #N/  RR Running Balance OR Running Balance Other Required Reserve 1 Running Balance Other Required Reserve 2 Running Balance  DEFERRED DEVELOPER FEE - RUNNING BALANCE  Developer Fee Starting Balance (40)	Total Non-MOHCD Residual Receipts Debt Service		#N/A
Other Distributions/Uses  Final Balance (should be zero)  RR Running Balance OR Running Balance Other Required Reserve 1 Running Balance Other Required Reserve 2 Running Balance  DEFERRED DEVELOPER FEE - RUNNING BALANCE  Developer Fee Starting Balance  (40)		, -	#N/A
Final Balance (should be zero)  RR Running Balance OR Running Balance Other Required Reserve 1 Running Balance Other Required Reserve 2 Running Balance  DEFERRED DEVELOPER FEE - RUNNING BALANCE  Developer Fee Starting Balance  (40)		-	#N/A -
OR Running Balance Other Required Reserve 1 Running Balance Other Required Reserve 2 Running Balance  DEFERRED DEVELOPER FEE - RUNNING BALANCE Developer Fee Starting Balance  (40)		· _	#N/A
Other Required Reserve 1 Running Balance Other Required Reserve 2 Running Balance  DEFERRED DEVELOPER FEE - RUNNING BALANCE  Developer Fee Starting Balance  (40)			#N/A
Other Required Reserve 2 Running Balance  DEFERRED DEVELOPER FEE - RUNNING BALANCE  Developer Fee Starting Balance (40)			-
DEFERRED DEVELOPER FEE - RUNNING BALANCE  Developer Fee Starting Balance (40)			-
Developer Fee Starting Balance (40	·		-
		, -	(40.000)
Dototion Dovolopor Foo Eutition in Todi		-	(40,000)
	Solomed Developer Fee Edition in Fedi	l –	<del>-</del>

MOHCD Proforma - 20 Year Cash Flow Summary

3 of 4

629 Post	Small Si	Small Site			
	Total # Units: 64	!			
		Year 20			
		2044			
INCOME	% annua increase				
	Developer Fee Remaining Balance	(40,000)			

TOAL DEVELOPER FEE BREAKDOWN					
ESIDENTIAL DEVELOPER FEE	Fee Percentage	Amount	Comments		
Project Management Fee available during predevelopment and construction:					
Project Management Fee available at risk (the "At Risk Fee"):					
Additional Project Management Fee that is available at risk (the "At Risk Fee") to large projects over 100			\$10K per unit over 100 units allowed. If taking + \$1.1MM at risk fee for large		
units:			projects, Sponsor to provide analysis that additional fee does not increase MOHCD loan.		
General Partner Equity			Minimum \$500K. +\$500k encouraged.		
Deferred Developer Fee			Deferred fee allowed when distribution changed to 50% and taking higher fee doesn't increase MOHCD's loan (see analysis below.)		
TOTAL RESIDENTIAL DEVELOPER FEE	0%	\$0			
TOTAL COMMERCIAL DEVELOPER FEE					
TOTAL DEVELOPER FEE IN DEVELOPMENT BUDGET		\$0			

DISBURSEMENT MILESTO	NES FOR CASH-O	UT DEVELOPER F	EE	
Milestones for Disbursement for Residential Developer Fee payable for Project Management and At- Risk Fee	Fee Percentage	Amount Paid at Milestone	Comments	
Project Management Fee: Acquisition/Predev	15%	\$0	Gray areas show the totals in the MOHCD Developer Fee Policy	
<b>Project Management Fee:</b> Predev with no more than 35% of total Project Management Fee to be disbursed prior to construction closing (see breakdown below)	35%		Gray areas show the totals in the MOHCD Developer Fee Policy	
Proj Mgt Fee portion 1 of 3: Predevelopment - Close of predevelopment financing	15%	\$0	This amount will be part of this predev request and in the Developer Fee Agreement.	
Proj Mgt Fee portion 2 of 3:Predevelopment - Submission of HCD funding application	10%	\$0	This amount will be part of this predev request and in the Developer Fee Agreement.	
Proj Mgt Fee portion 3 of 3: Predevelopment - Submission of joint CDLAC and TCAC application	10%	\$0	This amount will be part of this predev request and in the Developer Fee Agreement.	
Project Management Fee: At Construction Closing	20%	\$0	These amounts are shown for possible disbursement of the overall project developer fee.	
Project Management Fee: During Construction (disbursed upon request depending on % of construction completion) or Completion of Construction	20%	\$0	Same as above.	
<b>Project Management:</b> Project Close-Out - Placed-In-Service application; 100% lease-up; City approval of sponsor's project completion report and documents; and City acceptance of final cost certification.	10%	\$0	Same as above.	
TOTAL PROJECT MANAGEMENT FEE	100%	\$0		
At Risk Fee: 95% Leased Up and Draft Cost Certification	20%	\$0	These amounts are shown for possible disbursement of the overall project.	
At Risk Fee: Permanent Loan Closing/Conversion (Final Cost Certification)	50%	\$0		
At Risk Fee: Project Close Out (See Project Management Project Close-Out milestone activities)	30%	\$0		
TOTAL AT-RISK FEE	100%	\$0		
Milestones for Disbursement Payable for Commercial Developer Fee	Fee Percentage	Amount Paid at Milestone	Comments	
At completion of condominium subdivision mapping	25%	\$0		
Executed LOI with commercial tenant	25%	\$0		
Executed lease with commercial tenant	25%	\$0	Conditional and will not be paid no earlier than TCO.	
Occupancy by commercial tenant provider	25%	\$0		
TOTAL COMMERCIAL DEVELOPER FEE	100%	\$0	See MOHCD Commercial Underwriting Guidelines for Total Allowed Commercial Developer Fee: http://sfmohcd.org/documents-reports-and-forms	
TOTAL CASH-OUT DEVELOPER FEE		\$0		

#### ADDITIONAL DEVELOPER FEE ANALYSIS ON MOHCD/OCII GAP LOAN RESIDENTIAL DEVELOPER FEE Comments Amount Additional Project Management Fee that is available at risk (the "At Risk Fee") to large projects over 100 \$0 General Partner Equity \$0 Deferred Developer Fee \$0 \$0 SUBTOTAL OF RESIDENTIAL DEVELOPER FEE Credit Rate 4.00% Pay-In N/A QCT/DDA 100% Tax Credit Equity #VALUE! Tax Credit Delivery Years 10 #VALUE! ADDITIONAL EQUITY GENERATED NET PRESENT VALUE OF CASH FLOW LOSS Amount Comments 10 Year Surplus Cash (no developer fee) \$40,000 Developer fee Generated through Year 11 \$40,000 Upon Full Payment of Deferred Developer Fee - Surplus Cash Flow Split \$26,400 66% Deferred Developer Fee - Surplus Cash Flow Split 50% \$20,000 Loss of Residual Recelpts to MOHCD \$6,400 \$6,396 NET PRESENT VALUE OF CASH FLOW LOSS Additional Equity generated after paying for additional developer fee and loss of cash flow #VALUE!

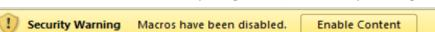
### **MOHCD - DEVELOPMENT & OPERATING BUDGET PROFORMA TEMPLATE -- INSTRUCTIONS**

Last Mod 5/27/2022 2.68

This file may open in Protected view. If the warning message below appears, click "Enable Editing" in order to proceed.



This file contains macros. When first opening the file, the Security Warning below may first appear. Click "Enable Content" in order to use macros.



This workbook contains worksheets colored red (Instructions), blue (data entry), and green (output only - no data entry). Data entry is allowed only in the yellow highlighted cells on the blue worksheets. Instructions are also provided in the data entry worksheets. Throughout the workbook, red error messages will appear if data has not been correctly entered. Once corrected, red error messages will disappear.

### DATA ENTRY WORKSHEETS

## Worksheet: 1.GeneralProjectInfo

Begin here. Input to this worksheet will flow into the other worksheets in this file. Therefore, *it is very important that this worksheet is completed with all errors fixed before moving onto the other blue worksheets*. This worksheet collects general project information, information about target populations, rental subsidies, as well as project financing information. *If applicable, be sure to select the local funding program* (Small Sites or LOSP) at the top of the page. This will ensure that the appropriate format of the following worksheets is displayed for data entry and printing.

Project Neighborhood Supervisorial District, and Real Estate Districts should be identified using the San Francisco Property Information Map here: https://sfplanninggis.org/PIM

#### Worksheet: 2.Utilities&OtherIncome

Next, enter assumptions about utilities and other project income here. Input to this worksheet will flow into the other worksheets in this file.

### Work sheets: 3a. New Proj-Rent & Unit Mix/3b. Existing Proj-Rent Roll

Fill out only one worksheet, not both. For new developments, provide rent and unit information on the worksheet "3a.New Proj-Rent&UnitMix".

For existing developments, provide rent and unit information on the worksheet "**3b.ExistingProj-RentRoll**". Input to these worksheets will flow into the other worksheets in this file.

### Worksheets: 4a.PredevS&U/4b.PermanentS&U

Complete either "4a.PredevS&U" or "4b.PermanentS&U" depending on the funding requested. Insert the number of bedrooms on the top right of the "Sources & Uses" worksheet. Then, insert the names of any Other Sources of funding besides MOHCD, in the yellow highlighted cells, to the right of the "MOHCD" column. If needed for a permanent financing request, insert additional columns for sources and uses.

Use the line items to describe all the uses of funds proposed to be paid by each identified Source. Use the "Comments" column to describe how the amounts are derived, i.e., whether the costs are estimated or bid and provide any other relevant information which justifies the budgeted expenses, such as cost per square foot, an applicable percentage of other costs (e.g. construction contingency as a percentage of construction costs), or an estimated number of work hours. Explain any costs that are not consistent with MOHCD underwriting guidelines.

### Worksheet: 4c.Commercial Sources and Uses

If the project does not have a commercial component, skip this worksheet. Insert the number of commercial spaces on the top right of the "Sources & Uses" worksheet. Then, insert the descriptions of each commercial space, the gross square footage, and the names of the commercial development srouces, in the yellow highlighted cells.

### Worksheet: 5.CommOp.Budget

If the project does not have a commercial component, skip this worksheet. If the project has a commercial component, enter a full year of budget data, annual increase assumptions, comments, and 20-year cashflow in the worksheet. Use the drop-down menu in cell C2 to control how much Net Commercial Revenue is contributed to the Residential Operating Budget. (100% is default, select another choice only if allowed by MOHCD policy.)

## Worksheet: 6.1stYrOpBudget

Enter a full year of budget data, regardless of the projected start month. Data flows automatically from this worksheet into the "20Yr-Details" worksheet. Note that some data will be pulled from the worksheets 1, 2, 3, and 5, if applicable. Red error messages will appear if debt service comments have not been provided. Once corrected, red error messages will disappear

Supply comments explain how proposed costs were estimated or derived, what assumptions were made, what other projects were the costs based on. Please also provide comments to explain any formulas used.

For LOSP projects, if Shelter+Care (S+C) subsidy is anticipated, 100% of S+C Subsidy should be allocated to LOSP units, per LOSP program guidelines.

## Worksheet: 7a.20YrDetails

Column F can be used to provide the rate of annual increase for bduget line items. Default rates have are autopopulated.

Reserves/Ground Lease Base Rent/Bond Fees and hard debt service autopopulate based on 1st Year data entry. Update as needed. *Note: Hidden columns are in between total columns. To update/delete values in yellow cells, manipulate each cell rather than dragging across multiple cells.*Enter uses of cash flow that preceded MOHCD debt service in water fall for years 2-20.

Lastly, be sure to provide the starting balance, withdrawals, and interest earnings for the Replacement Reserve, Operating Reserve, and any other required reserves.

Supply comments explain how proposed costs were estimated or derived, what assumptions were made, what other projects were the costs based on. Please also provide comments to explain any formulas used.

## Worksheet: 8.Developer Fee Calculation

This tab should be completed last. Input the developer fee amounts allowed under MOHCD's Developer Fee Policy in rows 1 through 7. If the project does not have a commercial component, clear contents in Cell D9 and rows 29-32.

In Cell D44, input the tax credit rate assumed in the proforma. Identify if the project is in a QCT/DDA in cell C45.

## Small Sites Program ONLY - Worksheet: CNA

The CNA worksheet is split into two main categories, "Common Area" and "Units." Input improvements in clearly delineated subcategories, e.g. Electrical, Structural, Plumbing, Exterior, Interior, Grounds and by individual unit numbers. These subcategories should be bolded and/or in CAPS to clarify the division between them. Use "Item" column to list proposed improvements. Use "Description" column to provide a more detailed description of items in the "Item" column, i.e. any details about the materials to be used, whether the item will be replaced or repaired, rationale for timing or treatment of individual scope items, etc. Use the "Add Comment" button to leave a comment anywhere in the document. Include the report name and page # of each scope item in the "Report Section #" column for reference. The worksheet will tabulate the immediate needs scope and 10-year total which can be linked to tab 4b.PermanentS&U and each subsequent year which are automatically included in tab 7.20YrDetails as withdrawals from the project's replacement reserves.

## PASS Program ONLY - Worksheets: 9a.PASS/9d.Refi

Worksheet **9a.PASS** is used to size a PASS loan and the associated fees. The resulting outputs (e.g. Loan Amount, Annual Payment Amount, Origination Fee, Compliance Montoring Fees, Loan Servicing Fees, etc.) should be subsequently input in **1.GeneralProjectInfo**, **4bPermS&U**, and **6.1stYrOpBudget** as necessary.

Worksheet **9d.Refi** is an analytical tool to evaluate a future refinancing and the capitalization of reserves over the next 20 years.

## OUTPUT WORKSHEETS

## Worksheet: 20YrSummary

Summarizes the worksheet "7.20YrDetails".

# LOSP Funding and Disbursement schedules.

LOSF Furnaling and Disbursement schedules.

# PASS Projects ONLY - Worksheets: 9b.MR\_Amort/9c.BMR\_Amort PASS Market Rate Note and Below Market Rate Note amortization schedules

17.05 Market Nate Note and Below Market Nate Note amortization schedules.

## OTHER NOTES

**Protection**: All of the worksheets in this workbook are "protected"; most of the cells are locked. The protection prevents users from overriding formulas and ensures that all projects are analyzed uniformly.

**Printing**: The worksheets have been formatted for optimal printing on MOHCD printers. Some worksheets are setup to print on legal-size paper. Please do not change the print settings without first conferring with the MOHCD staff with whom you are working. To avoid creating problems when MOHCD staff need to print, typically the best approach is to change the print settings on a copy of the file.

MOHCD's Annual Monitoring Report ("AMR") has been designed in parallel with this Operating Budget Proforma. Please review the latest version of the AMR if you have any questions or concerns about how your project's Operating Budget Actuals will be analyzed in the future.

				G	ENERAL I	PROJECT IN	IFORMATI	ON				
Applicat				6/22/2022					Current AMI/Rent Year: 2022			
•				2025 12								
15t MOIII	ili oi Operai	110115 (1-12)		12								
	lication for Construction	_	for (select only <u>c</u> Complete 'Exis			Financing is	-		Local Funding  Small Sites Pro			
_	ing Developr		Rent Roll' Shee	-		✓ Permanen	•	ment/construction	LOSP Program	-		
PROPOS	SED DEVEL	OPMENT										
Project Name Project St					eet #	Project Stree	t Name	Project Street Suf	fix (St/Ave/etc.)	Project Zip Co		
629 Post Project I	Neighborho	od	Supervisorial D	625-633 District	Real Estate	Post Street District	Building Ty	st pe	Gross SF		94109 # Floors	
Tenderlo	in		•	3			Midrise (40-8	85', or 4-6 stories)		18,056	6	
Total Un	its 64	# of Affordat		Occupancy SRO/MRO		Supportive H Yes	ousing?	Transitional Hous	ing?	If Transitional,	# Beds	
# Comm	Units	Comm SF	Project Sponso	r (parent er	ntit(ies), not L	P)	Ownership	Туре	Property Own			
2 Property	Owner Co	ntact Name	Swords to Plows Property Owne			Property Owi	Non Profit Cner Contact			<mark>vshares Veterans</mark> er Contact Pho		
Steve Cu	ılbertson		<b>Deputy Director</b>			<b>Deputy Directo</b>		ncisco Programs ar				
		ISTRIBUTION Inumber of unit				OPULATION rsons within each	n target propos	ed to be served:	Narrative: Plea	ase provide summa	ary of	
manager (	units, and unre	estricted units, if	f any.			hat qualify for mo				proposed to be se		
		Propos	ed # Units	% of	Families	e the individual ir	i each target po	opulation group.	· ·	es an existing bu t 420 Eddy Stree	•	
Unit Typ	es	•	// dr's Unit(s)		Persons with	h HIV/AIDS			· ·	9 Transitional SF Os for at-risk and		
SRO Studio			42 20		Homeless P	Persons Physically Disa	bled			rans. This combi	•	
1 BR			20	0%	Developmer	ntally Disabled	bica			ed at 629 Post St al and permanent		
2 BR 3 BR					Seniors Persons with	h Substance Al	huse			onically and at-ris	•	
4 BR				0%	Domestic Vi	iolence Survivo				rans. The Transit		
5 BR Total Un	ite		62		Veterans Formerly Inc	carcerated		62	are known as the Safe Haven and are low- barrier, housing-first units.			
			not match Total Units			ged Youth ("TA	AY")					
	T FINANCII e below, pleas		mation about all exis	sting and pro	posed project t	financing, includi	ng all hard and	l soft debt lenders. Ler	nders should be lis	sted in lien		
order with	the most seni	ior lender in the	first lien position ar	nd the most ju	inior lender in	the last lien posit	tion. Enter info	rmation for all columns	. If not applicable,			
Data entr	y below is re	quired! Drop d	own menus in the	1st Year Op	erating Budg	jet will not work	cif the Project	Financing Table is r	not completed. Annual			
					<b>-</b>			Repayment	Payment	Notes		
Lien	<b>Lender</b> (and	d Funding	Total Funding	Interest	First Repymt	Maturity	Hard Debt/Soft	Terms (select from drop	Amount (please note any anticip changes to repayment			
Order	Program if a	applicable)	Amount	Rate	Due Date	Date	Debt/Both	down)	applicable)	obligations)	.,	
	PASS Mark		7,763,532 4,283,328	3.87% 0.96%	2/1/2026 2/1/2026			Periodic Periodic	382,029 128,941			
	PASS Defer		701,140	0.96%	2/1/2026			Periodic	0		1,028,243.02	
<u>4</u> 5	MOHCD SS Deferred De	eveloper Fee	18,589,583 420,000	3.00% 0.00%	2/1/2027 N/A	1/1/2066 N/A		Residual receipts Deferred	N/A N/A			
6 7												
8												
9 10												
10	То	tal Funding:	\$31,757,583									
	he project		Acquisition cost m						Does the proje	ct have/will have		
	have HCD ncing?	No	rent payments. (The worksheet 6, I134-				receipts, see		Federal	Funding?	No	
	•	L SUBSIDIES						SE INFORMATION				
Enter # of u LOSP	ınits proposed t	o be supported by	each rental subsidy	type.	Does/Will th	e project have	a MOHCD/O	CII Residual Receip	ots loan repayme	ent obligation?	Yes	
Project-E	Based-Section						•	e Developer Fee, an				
•		on 8 (Mod Reh	,		l .	different Residu I Receipts Split	•	splits? (See Develor	per Fee Policy.)		Yes	
HAP Contract With (Select if any PB-Sec8 Units): Section 8-Voucher							•	distribution to all soft	debt lenders:		50%	
HOPWA					% of Residual Receipts available for distribution to Deferred Developer Fee:							
PRAC - 2 PRAC - 8						<u>al Receipts Spli</u> dual Receipts a	_	distribution to all soft	debt lenders:		67%	
S+C				20	1			distribution to Owner			33%	
VASH HOME T	BA			16	Total Develo	oper Fee					725,000	
	HCHV from	VA		21			oper Fee - Da	ata entry is required	for subsequent	worksheets.	420,000	
					Does/Will th	ne project have	a MOHCD/O	CII ground lease?			No	
								_				
					Does/Will th	ne project have	a non-MOHO	CD/OCII ground leas	se?		No	
					If yes, enter Lessor name:							

Must Pay	Residual		
Base Rent	Rent	Annual Rent	
Amount:	Amount:	Amount:	0

#### **UTILITIES AND OTHER PROJECT INCOME**

629 Post Small Sites Project
Application Date: 6/22/2022

#### **UTILITY ALLOWANCE**

For each utility type below, select either "Tenant" or "Owner" and the type of utility source, as applicable. The selections will automatically calculate the total utility allowance by unit type, and will be used in the calculation of "Max Tenant Paid Rent" in the "New Devt - Rent & Unit Mix" and "Existing Devt - Rent Roll" worksheets.

If using a engineer calculated utility allowance, select "Owner" for all utility types, and enter in calculated utility allowance directly in the row "Other".

Utility		Who Pays?	Туре							
Allowance Year:	2022	(select from drop	o down menu)	SRO	Studio	1BR	2BR	3BR	4BR	5BR
Heating*		Owner		0	0	0	0	0	0	0
Cooking*		Owner		0	0	0	0	0	0	0
Other Electric*		Owner		0	0	0	0	0	0	0
Water Heating*		Owner		0	0	0	0	0	0	0
Other: (please describe)										
Total Utility Allowance				0	0	0	0	0	0	0

Utility Allowances approved for the San Francisco Housing Authority, effective 8/31/2021:

#### OTHER PROJECT INCOME

Please use the tables below to provide detailed information about other projected <u>monthly</u> residential and commercial income. The information provided below will link to income line items in the 1st year Operating Budget worksheet.

#### Residential Parking

No. of Tenant Rental Spaces	
Monthly Income Per Space	
Monthly Residential Parking Income	0
Annual Residential Parking Income	0

#### Miscellaneous Rent Income

In the table below, enter each type of anticipated rent-related income not already included in the calculation of gross rental income.

Miscellaneous Rent Income Source	Amount
Monthly Miscellaneous Rent Income	0
Annual Miscellaneous Rent Income	0

#### Laundry

,	
Weekly Assumed Income Per Unit	2.00
No. of Units Using Central Laundry	62

#### Interest Income - Project Operations

Interest Income Source	Amount
Monthly Interest Income	0
Annual Interest Income - Project Operations	0

## **Tenant Charges**

Teriant Charges	
Tenant Charges Source	Amount
Monthly Tenant Charges	0
Annual Tenant Charges Income	0

## Miscellaneous Residential Income

In the table below, itemize other revenue proposed to be generated by the project and not already included in other income line items. Do not include misc. rent-related income below; enter those under Miscellaneous Rent Income.

Miscellaneous Residential Income Source	Amount
Monthly Misc Residential Income	0
Annual Misc Residential Income	0

#### **Other Commercial Income**

In the table below, enter each type of anticipated Other Monthly

Other Commercial Income Source	Amount
Monthly Other Commercial Income	0
Annual Commercial income	0

629 Post

Skip this worksheet!

Small Sites Project

Application Date: 6/22/2022
Current AMI/Rent Year: 2022
Utility Allowance Year: 2022

#### **RESTRICTED UNITS - NO RENTAL SUBSIDY**

In the four tables below, enter information for restricted units that will not receive any rental subsidy. Use one table for each AMI/rent limit level proposed for the project. First select the applicable income limit and corresponding regulatory agency that sets the Applicable Rent Limit. Enter the number of units at the selected AMI level. The table will automatically populate with the current Maximum Gross Rent and Utility Allowance. After reviewing the Maximum Gross Rent, then enter the Proposed Tenant Paid Rents based on the most restrictive funder that are at or below the MOHCD Maximum Tenant Paid Rent.

Note that TCAC is an available Applicable Rent Limit for analytical purposes only. The final version of the proforma must be based on MOHCD AMI/rent levels

levels.				· ·		<u> </u>				
Income Limit (% AMI) (select from drop down)	Applicable Rent Limit (select from drop down)	Unit Type	No. of Units	Max Gross Rent	Less Utility Allowance	Max Tenant Paid Rent	Proposed Tenant Paid Rent (most restrictive)	Monthly Income at Proposed Tenant Paid Rents	Monthly Income at Maximum Tenant Paid Rents	Name of Most Restrictive Funder
		SRO								
		Studio								
		1BR								
		2BR								
		3BR								
		4BR								
		5BR								
Subtotal:			0						0	
la a a mar I imit	Applicable						Proposed Tenant Paid	Monthly Income at	Monthly Income at	

Income Limit (% AMI)	Applicable Rent Limit (select from			Max Gross	Less Utility	Max Tenant	Proposed Tenant Paid Rent (most	Monthly Income at Proposed Tenant Paid	Monthly Income at Maximum Tenant Paid	Name of Most Restrictive
(select from drop down)	drop down)	Unit Type	No. of Units	Rent	Allowance	Paid Rent	restrictive)	Rents	Rents	Funder
		SRO								
		Studio								
		1BR								
		2BR								
		3BR								
		4BR								
		5BR								
Subtotal:			0					0	0	

Income Limit (% AMI) (select from drop down)	Applicable Rent Limit (select from drop down)	Unit Type SRO	No. of Units	Max Gross Rent	Less Utility Allowance	Max Tenant Paid Rent	Proposed Tenant Paid Rent (most restrictive)	Monthly Income at Proposed Tenant Paid Rents		Name of Most Restrictive Funder
	Ļ	Studio								
		1BR								
		2BR								
		3BR								
		4BR								
		5BR								
Subtotal:			0					0	0	

Income Limit (% AMI) (select from drop down)	Applicable Rent Limit (select from drop down)	Unit Type SRO	No. of Units	Max Gross Rent	Less Utility Allowance	Max Tenant Paid Rent	Proposed Tenant Paid Rent (most restrictive)	Monthly Income at Proposed Tenant Paid Rents		Name of Most Restrictive Funder
		Studio								
		1BR								
		2BR								
		3BR								
		4BR		·		·		·		
		5BR								
Subtotal:			0					0	0	

			-							
Income Limit (% AMI) (select from drop down)	Applicable Rent Limit (select from drop down)	Unit Type SRO	No. of Units	Max Gross Rent	Less Utility Allowance	Max Tenant Paid Rent	Proposed Tenant Paid Rent (most restrictive)	Monthly Income at Proposed Tenant Paid Rents	Monthly Income at Maximum Tenant Paid Rents	Name of Most Restrictive Funder
		Studio								
		1BR								
		2BR								
		3BR								
		4BR								
		5BR								
Subtotal:			0					0	0	
Income Limit (% AMI) (select from drop down)	Applicable Rent Limit (select from drop down)	Unit Type	No. of Units	Max Gross Rent	Less Utility Allowance	Max Tenant Paid Rent	Proposed Tenant Paid Rent (most restrictive)	Monthly Income at Proposed Tenant Paid Rents	Monthly Income at Maximum Tenant Paid Rents	Name of Most Restrictive Funder
		SRO								
		Studio								
		1BR								
		2BR								
		3BR								
		4BR								
		5BR								

0

MOHCD AMI equivalent

# **RENT AND UNIT MIX INFORMATION - NEW CONSTRUCTION PROJECTS ONLY**

Skip this worksheet!

Application Date: 6/22/2022

Current AMI/Rent Year: 2022

Utility Allowance Year: 2022 629 Post Small Sites Project

0

**Total Restricted Non-Subsidy Units:** 

Subtotal: 0 0 0 Total Monthly Tenant Paid Rent from Non-Rental Subsidy Units: **AVG Tenant Paid Rent expressed as** 

629 Post

Skip this worksheet!

2022

Utility Allowance Year:

Small Sites Project Application Date: 6/22/2022 Current AMI/Rent Year: 2022

# **RESTRICTED UNITS - WITH RENTAL SUBSIDY**

In the four tables below, only enter information for restricted units that <u>will receive rental subsidy</u>. Use one table for each AMI/rent limit level with subsidized units. First select the applicable income limit and Subsidy Program. Enter the Monthly Contract Rent set by the subsidy program selected. Then, enter the Estimated Tenant Paid Rent for the applicable unit size. Tenant Assistance Payment will automatically calculate as Monthly Contract Rent minus Estimated Tenant Paid Rent. Enter the number of units at the selected AMI level and subsidy program. Please also provide any notes to describe the calculation of the Tenant Assistance Payments.

<u>For LOSP Projects</u> - leave "Monthly Contract Rent" blank, and enter Estimated Tenant Paid Rent and Number of Units. The amount of LOSP subsidy is calculated on the 1st Year and 20-Year Operating Budget worksheets.

	Operating Bu									
							Monthly	Monthly		
			Monthly	Fatimated	Tenant		Income at	Income from		
Income Limit	Annliaghla		Contract	Estimated Tenant Paid	Assistance		Estimated Tenant Paid	Tenant Assistance	Monthly Income from	
(% AMI) (select from drop down)	Applicable Rent Limit	Unit Type	Rent (per unit)	Rent	Payment (per unit)	No. of Units	Rents	Payments		Tenant Assistance Payment Notes
(Select from drop down)	Kent Linit	SRO	(per unit)	Kent	(per arm)	NO. OF OTHER	Kents	0	<u> </u>	Terrant Assistance Layment Notes
		Studio			0			0		
Subsidy Program:		1BR			0			0		
(select from drop down)		2BR			0			0		
		3BR			0			0		
		4BR			0			0		
Subtotal		5BR			0	0	0	0 <b>0</b>		
Subtotal								<u> </u>		
							Monthly	Monthly		
			Monthly		Tenant		Income at	Income from		
Income Limit	Applical-I-		Contract	Estimated	Assistance		Estimated	Tenant	Monthly	
(% AMI) (select from drop down)	Applicable Rent Limit	Unit Type	Rent (per unit)	Tenant Paid Rent	Payment (per unit)	No. of Units	Tenant Paid Rents	Assistance Payments	Income from Contract	Tenant Assistance Payment Notes
(Select Horn Grop down)	Nem Limit	SRO	(per unit)	IVEIII	(per unit)	140. Of Office	I/GIII/2	Payments 0		Tonant Assistance Fayineilt Notes
	<u> </u>	Studio			0			0		
Subsidy Program:		1BR			0			0		
(select from drop down)		2BR			0			0		
		3BR			0			0		
		4BR			0			0		
2.14.4.1		5BR			0			0		
Subtotal						0	0	0	0	
			Gross				Monthly	Monthly		
			Monthly		Tenant		Income at	Income from		
Income Limit			Contract	Estimated	Assistance		Estimated	Tenant	Monthly	
(% AMI)	Applicable		Rent	Tenant Paid			Tenant Paid	Assistance	Income from	
(select from drop down)	Rent Limit	Unit Type SRO	(per unit)	Rent	(per unit)	No. of Units	Rents	Payments		Tenant Assistance Payment Notes
		Studio			U					
Subsidy Program:								0		
					0			0		
(select from drop down)		1BR 2BR								
		1BR 2BR 3BR			0 0 0			0 0 0		
		1BR 2BR 3BR 4BR			0 0 0 0			0 0 0 0		
(select from drop down)		1BR 2BR 3BR			0 0 0			0 0 0 0 0		
		1BR 2BR 3BR 4BR			0 0 0 0	0	0	0 0 0 0		
(select from drop down)		1BR 2BR 3BR 4BR			0 0 0 0	0	0	0 0 0 0 0		
(select from drop down)		1BR 2BR 3BR 4BR			0 0 0 0	0	0	0 0 0 0 0		
(select from drop down)		1BR 2BR 3BR 4BR			0 0 0 0	0	0 Monthly	0 0 0 0 0		
(select from drop down)		1BR 2BR 3BR 4BR	Monthly		0 0 0 0	0		0 0 0 0 0 0	0	
Subtotal  Income Limit		1BR 2BR 3BR 4BR	Monthly Contract	Estimated	0 0 0 0 0 0	0	Monthly Income at Estimated	0 0 0 0 0 0 0 0 Monthly Income from Tenant	Monthly	
Subtotal  Income Limit (% AMI)	Applicable	1BR 2BR 3BR 4BR 5BR	Contract Rent	<b>Tenant Paid</b>	O O O O O O O O O O O O O O O O O O O		Monthly Income at Estimated Tenant Paid	0 0 0 0 0 0 0 0 Monthly Income from Tenant Assistance	Monthly Income from	
Subtotal  Income Limit	Applicable Rent Limit	1BR 2BR 3BR 4BR 5BR	Contract		Tenant Assistance Payment (per unit)	0 No. of Units	Monthly Income at Estimated	Monthly Income from Tenant Assistance Payments	Monthly Income from Contract	Tenant Assistance Payment Notes
Subtotal  Income Limit (% AMI)		1BR 2BR 3BR 4BR 5BR	Contract Rent	<b>Tenant Paid</b>	Tenant Assistance Payment (per unit)		Monthly Income at Estimated Tenant Paid	Monthly Income from Tenant Assistance Payments	Monthly Income from Contract	Tenant Assistance Payment Notes
Subtotal  Income Limit (% AMI) (select from drop down)		1BR 2BR 3BR 4BR 5BR  Unit Type SRO Studio	Contract Rent	<b>Tenant Paid</b>	Tenant Assistance Payment (per unit)  0 0 0 0 0 0 0 0 0 0 0 0 0 0 0		Monthly Income at Estimated Tenant Paid	Monthly Income from Tenant Assistance Payments	Monthly Income from Contract	Tenant Assistance Payment Notes
Income Limit (% AMI) (select from drop down)  Subsidy Program:		1BR 2BR 3BR 4BR 5BR	Contract Rent	<b>Tenant Paid</b>	Tenant Assistance Payment (per unit)		Monthly Income at Estimated Tenant Paid	Monthly Income from Tenant Assistance Payments 0	Monthly Income from Contract	Tenant Assistance Payment Notes
Subtotal  Income Limit (% AMI) (select from drop down)		1BR 2BR 3BR 4BR 5BR  Unit Type SRO Studio 1BR 2BR 3BR	Contract Rent	<b>Tenant Paid</b>	Tenant Assistance Payment (per unit)  0 0 0 0 0 0 0 0 0 0 0 0 0		Monthly Income at Estimated Tenant Paid	Monthly Income from Tenant Assistance Payments	Monthly Income from Contract	Tenant Assistance Payment Notes
Income Limit (% AMI) (select from drop down)  Subsidy Program:		1BR 2BR 3BR 4BR 5BR  Unit Type SRO Studio 1BR 2BR 3BR 4BR	Contract Rent	<b>Tenant Paid</b>	Tenant Assistance Payment (per unit)  0 0 0 0 0 0 0 0 0 0 0 0 0 0 0		Monthly Income at Estimated Tenant Paid	0 0 0 0 0 0 0 0 0 Monthly Income from Tenant Assistance Payments 0 0 0	Monthly Income from Contract	Tenant Assistance Payment Notes
Income Limit (% AMI) (select from drop down)  Subsidy Program: (select from drop down)		1BR 2BR 3BR 4BR 5BR  Unit Type SRO Studio 1BR 2BR 3BR	Contract Rent	<b>Tenant Paid</b>	Tenant Assistance Payment (per unit)  0 0 0 0 0 0 0 0 0 0 0 0 0 0	No. of Units	Monthly Income at Estimated Tenant Paid Rents	0 0 0 0 0 0 0 0 0 Monthly Income from Tenant Assistance Payments 0 0 0	Monthly Income from Contract	
Income Limit (% AMI) (select from drop down)  Subsidy Program:		1BR 2BR 3BR 4BR 5BR  Unit Type SRO Studio 1BR 2BR 3BR 4BR	Contract Rent	<b>Tenant Paid</b>	Tenant Assistance Payment (per unit)  0 0 0 0 0 0 0 0 0 0 0 0 0 0 0		Monthly Income at Estimated Tenant Paid	0 0 0 0 0 0 0 0 0 Monthly Income from Tenant Assistance Payments 0 0 0	Monthly Income from Contract	
Income Limit (% AMI) (select from drop down)  Subsidy Program: (select from drop down)		1BR 2BR 3BR 4BR 5BR  Unit Type SRO Studio 1BR 2BR 3BR 4BR	Contract Rent	<b>Tenant Paid</b>	Tenant Assistance Payment (per unit)  0 0 0 0 0 0 0 0 0 0 0 0 0 0 0	No. of Units	Monthly Income at Estimated Tenant Paid Rents	0 0 0 0 0 0 0 0 0 Monthly Income from Tenant Assistance Payments 0 0 0	Monthly Income from Contract	
Income Limit (% AMI) (select from drop down)  Subsidy Program: (select from drop down)		1BR 2BR 3BR 4BR 5BR  Unit Type SRO Studio 1BR 2BR 3BR 4BR	Contract Rent	<b>Tenant Paid</b>	Tenant Assistance Payment (per unit)  0 0 0 0 0 0 0 0 0 0 0 0 0 0 0	No. of Units	Monthly Income at Estimated Tenant Paid Rents	0 0 0 0 0 0 0 0 0 Monthly Income from Tenant Assistance Payments 0 0 0	Monthly Income from Contract	
Income Limit (% AMI) (select from drop down)  Subsidy Program: (select from drop down)		1BR 2BR 3BR 4BR 5BR  Unit Type SRO Studio 1BR 2BR 3BR 4BR	Contract Rent	<b>Tenant Paid</b>	Tenant Assistance Payment (per unit)  0 0 0 0 0 0 0 0 0 0 0 0 0 0 0	No. of Units	Monthly Income at Estimated Tenant Paid Rents	0 0 0 0 0 0 0 0 0 Monthly Income from Tenant Assistance Payments 0 0 0 0 0	Monthly Income from Contract	
Income Limit (% AMI) (select from drop down)  Subsidy Program: (select from drop down)		1BR 2BR 3BR 4BR 5BR  Unit Type SRO Studio 1BR 2BR 3BR 4BR	Contract Rent (per unit)	<b>Tenant Paid</b>	Tenant Assistance Payment (per unit)  0 0 0 0 0 0 0 0 0 0 0 0 0 0	No. of Units	Monthly Income at Estimated Tenant Paid Rents	0 0 0 0 0 0 0 0 0 Monthly Income from Tenant Assistance Payments 0 0 0	Monthly Income from Contract	
Subtotal  Income Limit (% AMI) (select from drop down)  Subsidy Program: (select from drop down)  Subtotal		1BR 2BR 3BR 4BR 5BR  Unit Type SRO Studio 1BR 2BR 3BR 4BR	Contract Rent	<b>Tenant Paid</b>	Tenant Assistance Payment (per unit)  0 0 0 0 0 0 0 0 0 0 0 0 0 0 0	No. of Units	Monthly Income at Estimated Tenant Paid Rents  0	0   0   0   0   0   0   0   0   0   0	Monthly Income from Contract	
Income Limit (% AMI) (select from drop down)  Subsidy Program: (select from drop down)  Subtotal  Income Limit (% AMI)	Rent Limit	1BR 2BR 3BR 4BR 5BR  Unit Type SRO Studio 1BR 2BR 3BR 4BR 5BR	Contract Rent (per unit)  Monthly	Tenant Paid Rent  Estimated Tenant Paid	Tenant Assistance Payment (per unit)  0 0 0 Tenant Assistance Assistance	No. of Units	Monthly Income at Estimated Tenant Paid Rents  0  Monthly Income at Estimated Tenant Paid	Monthly Income from Control Co	Monthly Income from Contract  Monthly Income from Contract	
Subtotal  Income Limit (% AMI) (select from drop down)  Subsidy Program: (select from drop down)  Subtotal	Rent Limit	1BR 2BR 3BR 4BR 5BR  Unit Type SRO Studio 1BR 2BR 3BR 4BR 5BR	Contract Rent (per unit)  Monthly Contract	Tenant Paid Rent	Tenant Assistance Payment (per unit)  Tenant Assistance Payment (per unit)	No. of Units	Monthly Income at Estimated Tenant Paid Rents  0  Monthly Income at Estimated	Monthly Income from Continue C	Monthly Income from Contract  Monthly Income from Contract	
Income Limit (% AMI) (select from drop down)  Subsidy Program: (select from drop down)  Subtotal  Income Limit (% AMI)	Rent Limit	1BR 2BR 3BR 4BR 5BR  Unit Type SRO Studio 1BR 2BR 3BR 4BR 5BR  Unit Type SRO	Monthly Contract Rent	Tenant Paid Rent  Estimated Tenant Paid	Tenant Assistance Payment (per unit)  O  Tenant Assistance Payment (per unit)  O  O  O  O  O  O  O  O  O  O  O  O  O	No. of Units	Monthly Income at Estimated Tenant Paid Rents  0  Monthly Income at Estimated Tenant Paid	Monthly Income from O O O O O O O O O O O O O O O O O O O	Monthly Income from Contract  Monthly Income from Contract	
Subtotal  Income Limit (% AMI) (select from drop down)  Subsidy Program: (select from drop down)  Subtotal  Income Limit (% AMI) (select from drop down)	Rent Limit	1BR 2BR 3BR 4BR 5BR  Unit Type SRO Studio 1BR 2BR 3BR 4BR 5BR  5BR  Unit Type SRO Studio	Monthly Contract Rent	Tenant Paid Rent  Estimated Tenant Paid	Tenant Assistance Payment (per unit)  O  O  O  O  O  O  O  O  O  O  O  O  O	No. of Units	Monthly Income at Estimated Tenant Paid Rents  0  Monthly Income at Estimated Tenant Paid	Monthly Income from Tenant Assistance Payments  Monthly Income from Tenant Assistance Payments  Monthly Income from Tenant Assistance Payments	Monthly Income from Contract  Monthly Income from Contract	
Income Limit (% AMI) (select from drop down)  Subsidy Program: (select from drop down)  Subtotal  Income Limit (% AMI) (select from drop down)  Subsidy Program:	Rent Limit	1BR 2BR 3BR 4BR 5BR  Unit Type SRO Studio 1BR 2BR 3BR 4BR 5BR  SBR  Unit Type SRO Studio 1BR	Monthly Contract Rent	Tenant Paid Rent  Estimated Tenant Paid	Tenant Assistance Payment (per unit)  O  Tenant Assistance Payment (per unit)  O  O  O  O  O  O  O  O  O  O  O  O  O	No. of Units	Monthly Income at Estimated Tenant Paid Rents  0  Monthly Income at Estimated Tenant Paid	Monthly Income from Co	Monthly Income from Contract  Monthly Income from Contract	
Income Limit (% AMI) (select from drop down)  Subsidy Program: (select from drop down)  Subtotal  Income Limit (% AMI)	Rent Limit	1BR 2BR 3BR 4BR 5BR  Unit Type SRO Studio 1BR 2BR 3BR 4BR 5BR  Unit Type SRO Studio 1BR 2BR	Monthly Contract Rent	Tenant Paid Rent  Estimated Tenant Paid	Tenant Assistance Payment (per unit)  O  Tenant Assistance Payment  O  O  O  O  O  O  O  O  O  O  O  O  O	No. of Units	Monthly Income at Estimated Tenant Paid Rents  0  Monthly Income at Estimated Tenant Paid	Monthly Income from Tenant Assistance Payments  O O O O O O O O O O O O O O O O O O	Monthly Income from Contract  Monthly Income from Contract	
Income Limit (% AMI) (select from drop down)  Subsidy Program: (select from drop down)  Subtotal  Income Limit (% AMI) (select from drop down)  Subsidy Program:	Rent Limit	1BR 2BR 3BR 4BR 5BR  Unit Type SRO Studio 1BR 2BR 3BR 4BR 5BR  Unit Type SRO Studio 1BR 2BR 3BR 4BR 5BR	Monthly Contract Rent	Tenant Paid Rent  Estimated Tenant Paid	Tenant Assistance Payment (per unit)  O  O  O  O  O  O  O  O  O  O  O  O  O	No. of Units	Monthly Income at Estimated Tenant Paid Rents  0  Monthly Income at Estimated Tenant Paid	Monthly Income from Tenant Assistance Payments  0 0 0 0 0 0 0 0 0 0 0 0 0 0 0 0 0 0	Monthly Income from Contract  Monthly Income from Contract	
Subtotal  Income Limit (% AMI) (select from drop down)  Subsidy Program: (select from drop down)  Subtotal  Income Limit (% AMI) (select from drop down)	Rent Limit	1BR 2BR 3BR 4BR 5BR  Unit Type SRO Studio 1BR 2BR 3BR 4BR 5BR  Unit Type SRO Studio 1BR 2BR	Monthly Contract Rent	Tenant Paid Rent  Estimated Tenant Paid	Tenant Assistance Payment (per unit)  O  Tenant Assistance Payment  O  O  O  O  O  O  O  O  O  O  O  O  O	No. of Units	Monthly Income at Estimated Tenant Paid Rents  0  Monthly Income at Estimated Tenant Paid	Monthly Income from Tenant Assistance Payments  O O O O O O O O O O O O O O O O O O	Monthly Income from Contract  Monthly Income from Contract	
Subtotal  Income Limit (% AMI) (select from drop down)  Subsidy Program: (select from drop down)  Subtotal  Income Limit (% AMI) (select from drop down)	Rent Limit	1BR 2BR 3BR 4BR 5BR  Unit Type SRO Studio 1BR 2BR 3BR 4BR 5BR  Unit Type SRO Studio 1BR 2BR 3BR 4BR 5BR	Monthly Contract Rent	Tenant Paid Rent  Estimated Tenant Paid	Tenant Assistance Payment (per unit)  O  O  O  O  O  O  O  O  O  O  O  O  O	No. of Units	Monthly Income at Estimated Tenant Paid Rents  0  Monthly Income at Estimated Tenant Paid	Monthly Income from Tenant Assistance Payments  Monthly Income from Tenant Assistance Payments  O  O  O  O  O  O  O  O  O  O  O  O  O	Monthly Income from Contract  Monthly Income from Contract	Tenant Assistance Payment Notes

629 Post

Small Sites Project

Skip this worksheet!

Application Date: 6/22/2022

Current AMI/Rent Year: 2022

							Utility Al	lowance Year:	2022	
Income Limit (% AMI) (select from drop down)	Applicable Rent Limit	Unit Type	Monthly Contract Rent (per unit)	Estimated Tenant Paid Rent	Tenant Assistance Payment (per unit)	No. of Units	Monthly Income at Estimated Tenant Paid Rents	Monthly Income from Tenant Assistance Payments	Monthly Income from	Tenant Assistance Payment Notes
		SRO			0			0		,
		Studio			0			0		
Subsidy Program:		1BR			0			0		
(select from drop down)		2BR			0			0		
		3BR			0			0		
		4BR			0			0		
		5BR			0			0		
Subtotal						0	0	0	0	

0

**Total Restricted Units with Rent Subsidy:** 

Total Monthly Income From Rent-Subsidized Units:

Tenant Paid Tenant Asst. Rent Payments 0

AVG Tenant Paid Rent expressed as MOHCD AMI equivalent

629 Post

Skip this worksheet!

Small Sites Project

Application Date: 6/22/2022
Current AMI/Rent Year: 2022
Utility Allowance Year: 2022

					Utility Allowance Year: 2022
UNRESTRICTED UNITS					RENTAL INCOME SUMMARY
In the table below, enter in informati	ion for non-restr	icted units. Re	ents entered be	elow will	Monthly Tenant Paid Rental Income - Restricted Units
flow into the calculation of total Tena	ant Rents in the	1st Year Open	rating Budget.		Tenant Paid Rent from Restricted Non-Subsidy Units 0
				Monthly	Tenant Paid Rent from Restricted Subsidized Units
				Income at	Subtotal Monthly Tenant Paid Rent - Restricted Units
			Proposed	Proposed	Monthly Tenant Paid Rental Income - Unrestricted Units
Unrestricted Units			Tenant	Tenant	Tenant Paid Rent from Unrestricted Units 0
(indicate if Mgr's unit)	Unit Size	No. of Units	Paid Rent	Paid Rents	Total Monthly Tenant Paid Rental Income - Restricted and Unrestricted Units 0
Manager Unit				0	Total Annual Tenant Paid Rental Income - Restricted and Unrestricted Units (O138 x 12)
Manager Unit				0	Annual Tenant Paid Rent - Rent Adjustments:
Manager Unit					Rent adjustments are not typically applicable. If rent adjustment is entered, please provide description
Non-Mgr Unit	SRO			0	of rent adjustment here.
Non-Mgr Unit	Studio			0	
Non-Mgr Unit	1BR			0	Total Residential Tenant Paid Rents (Annual Rental Income + Rent Adjustments): 0
Non-Mgr Unit	2BR			0	(Number above will link to 1st Year Op. Budget, cell F9)
Non-Mgr Unit	3BR			0	Income from Tenant Assistance Payments
Non-Mgr Unit	4BR			0	Monthly Income from Tenant Assistance Payments 0
Non-Mgr Unit	5BR			0	Annual Income from Tenant Assistance Payments (O147 x 12)
Total for Unre	stricted Units:	0		0	(Number above will link to 1st Year Op. Budget, cell F10)

SUMMARY OF PROPOSED UN	NIT TYPES BY INCOME CATEG	DRIES		
match the total numbers provide	d in the Proposed Unit Distribution	rmation is entered above. No data entry is needed in the ta n table above, red error messages will appear. When unit i for an error message, please check with MOHCD asset m	information above has been corrected, red	
	Res	ricted Units - No Subsidy		
	Total Restricted Units - No			
Unit Types	Subsidy			
SRO	0			
Studio	0			
1BR	0			
2BR	0			
BBR	0			
IBR	0			
BR	0			
Total Units	0			

Restricted Units - With Rental Subsidy

Rent Roll I	Date:	629 Post								
Total Units	<b>S</b> :	<b>Small Sites Project</b>							Current AMI/Rent Year:	2022
		Summary of Current	and Propos	sed Affordabili	ty Limits				Rent Roll Date:	1/0/1900
Row Num	Unit No.		Total # Units (inc. Mgr's Unit)	Unrestricted/ Manager Units	Total Restricted Units		stricted/ ger Units	Total Restricted Units	MOHCD 80%	
1		SRO	42	5	0		2	7	7	
2		Studio	20	0	0		0	0		
3		1BR	0	0	0		0	0		
4		2BR	0	0	0		0	0		
5		3BR	0	0	0		0	0		
6		4BR	0	0	0		0	0		
7		5BR	0	0	0		0	0		
8		Total Units	62	5	0		2	7	7	
9			•		,	•	•			
10		Calculated Unadjuste	ed MOHCD	AMI per Curre	nt Rents:	67.8%				
11		Calculated Unadjuste	ed MOHCD	AMI per Propo	sed Rents:	48.4%				

# RENT AND UNIT MIX INFORMATION - EXISTING PROJECTS ONLY

629 Post
Application Date: 6/22/2022
Current AMI/Rent Year: 2022
Utility Allowance Year: 2022
Rent Roll Date: Avg Household AMI for at least 66% of Households: Avg AMI at 100% occupancy: (Number above links to 1st Year Op. Budget, cell F10)

Rent Roll D	Date:			Avg	Household AMI	for at least 66%	of Households:		Annual Rental Assistance:	\$1,596,576	
<b>Total Units</b>		0				Avg AMI at 10	00% occupancy:		(Number above links to 1st Year Op. Bu	dget, cell F10)	
Row Num	Unit No.	Current Unit Restriction (select below)	Unit Type (select below)	Unit Size (square feet)	Date Of Most Recent Income Recertification	Household Annual Income as of Most Recent Recertification	Household Size as of Most Recent Recertification (select below)	Household Income AMI	Rental Assistance Type (select below)	Amount of Monthly Rental Assistance	Utility Allowance
1		Restricted	SRO						Other	\$2,800	\$0
2		Restricted	SRO						Other	\$2,800	\$0
3		Restricted	SRO						Other	\$2,800	\$0
4		Restricted	SRO						Other	\$2,800	\$0
5		Restricted	SRO						Other	\$2,800	\$0
6 7		Restricted	SRO SRO						Other Other	\$2,800 \$2,800	\$0
8		Restricted Restricted	SRO						Other	\$2,800	\$0 02
9		Restricted	SRO						Other	\$2,800	\$0 \$0 \$0 \$0 \$0 \$0 \$0 \$0
10		Restricted	SRO						Other	\$2,800	\$0
11		Restricted	SRO						Other	\$2,800	\$0
12		Restricted	SRO						Other	\$2,800	\$0 \$0
13 14		Restricted Restricted	SRO SRO						Other Other	\$2,800 \$2,800	\$0 \$0
15		Restricted	SRO						Other	\$2,800	\$0
16		Restricted	SRO						Other	\$2,800	\$0
17		Restricted	SRO						Other	\$2,800	\$0
18		Restricted	SRO						Other	\$2,800	\$0
19 20		Restricted Restricted	SRO Studio						Other Other	\$2,800 \$2,800	\$0 \$0 \$0 \$0 \$0
21		Restricted	Studio						Other	\$2,800	\$0
22		Restricted	Studio						VASH	\$2,658	\$0
23		Restricted	Studio						VASH	\$2,658	\$0
24		Restricted	Studio						VASH	\$2,658	\$0
25		Restricted	Studio						VASH	\$2,658	\$0 \$0
26 27		Restricted Restricted	Studio Studio						VASH VASH	\$2,658 \$2,658	\$0 \$0
28		Restricted	Studio						VASH	\$2,658	\$0
29		Restricted	Studio						VASH	\$2,658	\$0 \$0 \$0 \$0 \$0
30		Restricted	Studio						VASH	\$2,658	\$0
31		Restricted	Studio						VASH	\$2,658	\$0
32 33		Restricted Restricted	Studio Studio						VASH VASH	\$2,658 \$2,658	\$0 \$0
34		Restricted	Studio						VASH	\$2,658	\$0
35		Restricted	Studio						VASH	\$2,658	\$0
36		Restricted	Studio						VASH	\$2,658	\$0
37 38		Restricted	Studio SRO						VASH S+C	\$2,658 \$1,586	\$0 \$0
39		Restricted Restricted	SRO						S+C	\$1,586	\$0 \$0 \$0 \$0 \$0 \$0
40		Restricted	SRO						S+C	\$1,586	\$0
41		Restricted	SRO						S+C	\$1,586	\$0
42		Restricted	SRO						S+C	\$1,586	\$0
43 44		Restricted	SRO SRO						S+C S+C	\$1,586	\$0
44		Restricted Restricted	SRO						S+C	\$1,586 \$1,586	\$0 \$0
46		Restricted	SRO						S+C	\$1,586	\$0
47		Restricted	SRO						S+C	\$1,586	\$0
48		Restricted	SRO						S+C	\$1,586	\$0
49 50		Restricted Restricted	SRO SRO						S+C S+C	\$1,586 \$1,586	\$0 \$0 \$0 \$0 \$0 \$0
50		Restricted	SRO						S+C	\$1,586	\$0 \$0
52		Restricted	SRO						S+C	\$1,586	\$0
53		Restricted	SRO						S+C	\$1,586	\$0
54 55		Restricted	SRO						S+C	\$1,586	\$0
55 56		Restricted Restricted	SRO SRO						S+C S+C	\$1,586 \$1,586	\$0 \$0
57		Restricted	SRO						S+C	\$1,586	\$0 \$0
58		Unrestricted	SRO						none	\$0	\$0
59		Unrestricted	SRO						none	\$0	\$0
60		Unrestricted	SRO						none	\$0 \$0	\$0
61 62		Unrestricted Unrestricted	SRO SRO						none none	\$0 \$0	\$0 \$0 \$0
63		J. Hootholdu	JIKO						Hone	ΨΟ	\$0
64											\$0
65											\$0
66											\$0 \$0
67 68											\$0 \$0
69											\$0
70											\$0
71											\$0
72											\$0

**Application Date:** 

**Current AMI/Rent Year:** 

**Utility Allowance Year:** 

**Small Sites Project** Application Date: 6/22/2022

Current AMI/Rent Year: 2022 Utility Allowance Year: 2022

> 0 \$6,808

1/0/1900 Rent Roll Date: Total Units:

Avg Pre-Acq Rent by AMI: **Monthly Proposed Tenant Rent:** 67.8% \$6,168 \$6,322 \$6,480 \$6,642 Avg 100% Occupied Rent by AMI: \$74,016 \$75,866 \$77,763 \$79,707 \$81,700 48.4% **Annual Proposed Tenant Rent:** (Annual Proposed Tenant Rent for Vrs 2-5 links to 20VrDetails row 0) ( Yr 1 links to 1stYrOpBudget\_row 9)

Utility Allo Rent Roll	owance Year: Date:				Ava	Avg Pre-Acc 100% Occupie	ղ Rent by AMI: d Rent bv AMI:							oosed Tenant Rent: oosed Tenant Rent:	\$6,168 \$74,016				\$6,808 \$81,700
Total Unit															YrOpBudget, row 9)			Yrs 2-5 links to 20Yr	
Row Num	Unit No.	Current Tenant Rent (monthly)	Unadjusted MOHCD AMI (Current Tenant Rent + Monthly Rental Assistance + Utility Allowance expressed as % of	Proposed Unit Restriction (select below) If no change from current, press button below to copy Col C.	Proposed Income Limit (% MOHCD AMI) If no change from current, press button below to copy Col O.	Household Income Relative to 2022 80% State AMI	Property Tax Payment (Small Sites) Enter "Exempt" if unit is exempt. Otherwise, provide Property Tax Payment Amount.	Increase in Tenant Rent (Small Sites) Enter additional amount tenant rent will increase.	Proposed Rent Type (Select from below)  Proposed Rent Types selected below will determine the amount of Tenant Rent in the 1st yr. Operating Budget.	Other Tenant Rent Amount (Enter only if proposing tenant rent different from Current Tenant Paid Rent, Current Max Tenant Rent, or Proposed Max Tenant Rent)		% Change (Proposed Tenant Rent vs. Current Tenant Rent)	Calculated Unadjusted MOHCD AMI (Proposed Tenant Rent + Monthly Renatl Assistance + Utility Allowance expressed as % of rent based on	Rent Burden @ Proposed Tenant Rent	Proposed Tenant Rent Amount (Year 1)	Proposed Tenant Rent Amount (Year 2)	Proposed Tenant Rent Amount (Year 3)	Proposed Tenant Rent Amount (Year 4)	Proposed Tenant Rent Amount (Year 5)
1			rent based on				1 aymont Amount.			Kent)			100% AMI )						
3																			
4																			
<u>5</u>																			
7																			
<u>8</u> 9																			
10																			
11 12																			
13																			
14 15																			
16																			
17 18																			
19																			
20 21																			
22																			
23 24																			
25																			
26 27																			
28																			
29 30																			
31																			
32 33																			
34																			
35 36																			
37 38																			
39																			
40 41																			
42																			
43 44																			
45																			
46 47																			
48																			
49 50																			
51																			
52 53																			
54																			
55 56		\$0		Unrestricted	80%				Other Tenant Rent Amount		\$0		0.0%		\$0	\$0	\$0	\$0	\$0
57		\$0		Unrestricted	80%				Other Tenant Rent Amount		\$0		0.0%		\$0	\$0	\$0	\$0	\$0
58 59		\$2,203 \$737		Restricted Restricted	80% 80%				Current Tenant Rent Current Tenant Rent		\$2,203 \$737				\$2,203 \$737				\$2,432 \$814
60		\$1,850	101.7%	Restricted	80%				Current Tenant Rent		\$1,850	0.0%	101.7%		\$1,850	\$1,896	\$1,944	\$1,992	\$2,432 \$814 \$2,042 \$708 \$814
61 62		\$641 \$737	35.2% 40.5%	Restricted Restricted	80% 80%				Current Tenant Rent Current Tenant Rent		\$641 \$737	0.0% 0.0%			\$641 \$737				\$708 \$814
63											Ŧ =								
64 65												<u> </u>	<u> </u>						
66																			
67 68												<u> </u>	<u> </u>						
69																			
70 71																			
72																			

**Application Date:** 

Current AMI/Rent Year: As-Restricted Rental IncomeUtility Allowance Year:Monthly:#N/ARent Roll Date:Annual:#N/A

Total Units:

Total Units	S: 	Con all	0:4
		Small	Sites
Row Num	Unit No.	Target AMI%	Target Tenant Rent (excludes Utility Allowance)
1		80%	\$1,455
2		80%	\$1,455
3		80%	\$1,455
4		80%	\$1,455
5		80%	\$1,455
6		80%	\$1,455
7			
		80%	\$1,455
8		80%	\$1,455
9		80%	\$1,455
10		80%	\$1,455
11		80%	\$1,455
12		80%	\$1,455
13		80%	\$1,455
14		80%	\$1,455
15		80%	\$1,455
16		80%	\$1,455
17		80%	\$1,455
18		80%	\$1,455
19		80%	\$1,455
20		80%	\$1,940
21		80%	\$1,940
22		80%	\$1,940
23		80%	\$1,940
24		80%	\$1,940
25		80%	\$1,940
26			#N/A
27			#N/A
28			#N/A
29			#N/A
30			#N/A
31			#N/A
32			#N/A
33			#N/A
34			#N/A
35			#N/A
36			#N/A
37			#N/A
38			#N/A
39			#N/A
40			#N/A #N/A
41			#N/A #N/A
42			#N/A #N/A
43			#N/A
44 45			#N/A
			#N/A
46			#N/A
47			#N/A
48			#N/A
49			#N/A
50			#N/A
51			
52			
53			
54			
55			
56			
57			
58			
59			
60			
61			
62			
63			
64			
65			
66			
67			
68			
69			
70			
71			
72			

6/22/2022 **Application Date:** # Units: **Small Sites Project Project Name:** 629 Post # Bedrooms: 625-633 Post Street St 30 **Project Address:** # Beds: Swords to Plowshares Veterans Rights Organization **Project Sponsor: Total Sources** Comments 30,125,225 **SOURCES** 60,000 200,000 952,358 420,000 31,757,583 -MOHCD Def Deferred Name of Sources: MOHCD/OCII STP SFHAF to Perm Developer Fee <u>USES</u> Is source a bridge loan? (select Yes/No) Bridge loans total: **ACQUISITION** 13,340,000 60,000 200,000 13,600,000 STP 50K equity, SFHAF predev loan Acquisition cost or value Legal / Closing costs / Broker's Fee 300,000 300,000 306000 **Holding Costs** 20,000 20,000 102,000 102,000 Transfer Tax TOTAL ACQUISITION 13,762,000 60,000 200,000 14,022,000 **CONSTRUCTION (HARD COSTS)** Unit Construction/Rehab 10,438,731 10,438,731 Include FF&E Commercial Shell Construction Demolition Environmental Remediation Onsight Improvements/Landscaping Construction Offsite Improvements 0 line item costs 0 HOPE SF/OCII costs for streets etc. Infrastructure Improvements as a % of hard Parking costs GC Bond Premium/GC Insurance/GC Taxes 0.0% 13.4% GC Overhead & Profit 1,618,003 1,618,003 0.0% CG General Conditions 12,056,735 Sub-total Construction Costs 12,056,735 0 Design Contingency (remove at DD) 0 \$45MM+ 0.0% 0 \$45MM+ 0.0% Bid Contingency (remove at bid) 0 \$45MM+ 0.0% Plan Check Contingency (remove/reduce during Plan Review) Hard Cost Construction Contingency 2,411,347 5% new construction / 15% rehab 20.0% 2,411,347 Sub-total Construction Contingencies 2,411,347 2,411,347 0 0 0 TOTAL CONSTRUCTION COSTS 14,468,082 14,468,082 **SOFT COSTS Architecture & Design** See MOHCD A&E Fee Guidelines: 129,000 129,000 http://sfmohcd.org/documents-reports-and-forms Architect design fees Design Subconsultants to the Architect (incl. Fees) 133,500 133,500 Architect Construction Admin 72,000 72,000 Reimbursables 20,000 20,000 Additional Services 20,000 20,000 Sub-total Architect Contract 374,500 0 374,500 0 Other Third Party design consultants (not included Consultants not covered under architect contract; under Architect contract) 0 name consultant type and contract amount **Total Architecture & Design Engineering & Environmental Studies** Survey 5,000 5,000 10,000 Geotechnical studies 10,000 Phase I & II Reports 3,000 3,000 AEW Engineering (7/20/2022) CEQA / Environmental Review consultants 10,000 10,000 NEPA / 106 Review 10,000 10,000 5,000 Elizabeth MacLaughlin (8/19/2022) CNA/PNA (rehab only) 5,000 Other environmental consultants 6,492 Hazmat Survey, SCA Environmental (8/19/2022) 6,492 **Total Engineering & Environmental Studies** 49,492 49,492 **Financing Costs Construction Financing Costs** 29,500 Construction Loan Origination Fee 29,500 SFHAF interest and origination fee Construction Loan Interest Title & Recording CDLAC & CDIAC fees Bond Issuer Fees Other Bond Cost of Issuance Other Lender Costs: Reports, Due Diligence 30,000 30,000 Sub-total Const. Financing Costs 59,500 0 59,500 **Permanent Financing Costs** Permanent Loan Origination Fee 159,350 159,350 Credit Enhance. & Appl. Fee Title & Recording 50,000 50,000 Sub-total Perm. Financing Costs 50,000 159,350 209,350 **Total Financing Costs** 109,500 159,350 268,850 **Legal Costs** Borrower Legal fees 20,000 20,000 40,000 Land Use / CEQA Attorney fees Tax Credit Counsel **Bond Counsel** Construction Lender Counsel 15,000 15,000 30,000 Permanent Lender Counsel Other Legal (specify) **Total Legal Costs** 35,000 0 0 35,000 70,000 **Other Development Costs** 10,000 10,000 Appraisal Market Study 250,000 250,000 Insurance **Property Taxes** 160,480 160,480 Accounting / Audit 15,000 15,000 Organizational Costs Entitlement / Permit Fees 35,000 35,000 Marketing / Rent-up \$2,000/unit; See MOHCD U/W Guidelines: Furnishings 120,000 120,000 http://sfmohcd.org/documents-reports-and-forms 50,000 PGE / Utility Fees 50,000 0 TCAC App / Alloc / Monitor Fees Financial Consultant fees 35,000 35,000 Construction Management fees / Owner's Rep 51,000 51,000 Security during Construction 67,500 67,500 Relocation PASS Monitoring & Servicing Fees 5,000 5,000 Total Soft Other (specify) Cost Other (specify) Contingency 793,980 798,980 **Total Other Development Costs** 0 5,000 as % of Total **Soft Cost Contingency** Soft Costs

### TOTAL SOFT COSTS	
* Operating Reserves         365,532         365,532           Replacement Reserves         147,540         147,540           * Tenant Improvements Reserves         0         0	
* Operating Reserves         365,532         365,532           Replacement Reserves         147,540         147,540           * Tenant Improvements Reserves         0         0	
Replacement Reserves         147,540         147,540           * Tenant Improvements Reserves         0         0	
* Tenant Improvements Reserves 0 0	
U 2000 LINGUARIA DE 2000 POR 1 1 1 1 1 1 1 1 1 1 1 1 1 1 1 1 1 1 1	
Capitalized Operating Reserves291,4240291,424Other (specify)00	
Other (specify)  0  0	
TOTAL RESERVES 291,424 0 0 513,073 0 0 804,497	
DEVELOPER COSTS	
Developer Fee - Cash-out Paid at Milestones 105,000 220,000 325,000	
Developer Fee - Cash-out At Risk 0 0	
Commercial Developer Fee 0	
Developer Fee - GP Equity (also show as source)	
Developer Fee - Deferred (also show as source)  0 420,000 420,000	
Need MOHCD approval for this cost	, N/A for most
Development Consultant Fees 0 projects	
Other (specify) 0 0	
TOTAL DEVELOPER COSTS 105,000 0 0 220,000 0 420,000 745,000	
TOTAL DEVELOPMENT COST 30,125,225 60,000 200,000 952,358 0 420,000 31,757,583	
Development Cost/Unit by Source       470,707       938       3,125       14,881       0       6,563       496,212         Development Cost/Unit as % of TDC by Source       94.9%       0.2%       0.6%       3.0%       0.0%       1.3%       100.0%	
Development Cost/Onit as % of TDC by Source 94.9% 0.2% 0.2% 5.0% 5.0% 5.0% 1.3% 100.0%	
Acquisition Cost/Unit by Source 208,438 938 3,125 0 0 0 212,500	
Construction Cost (inc Const Contingency)/Unit By Source 226,064 0 0 0 0 226,064	
Construction Cost (inc Const Contingency)/SF 801.29 0.00 0.00 0.00 0.00 801.29	
*Possible non-eligible GO Bond/COP Amount: 11,106,711	
City Subsidy/Unit 470,707	
Tax Credit Equity Pricing:  N/A	
Construction Bond Amount:  N/A	
Construction Bond Amount:  Construction Loan Term (in months):  N/A  N/A	
Construction Bond Amount:  N/A	
Construction Bond Amount:  Construction Loan Term (in months):  Construction Loan Interest Rate (as %):  N/A  N/A	
Construction Bond Amount:  Construction Loan Term (in months):  Construction Loan Interest Rate (as %):  Small Sites  N/A  N/A  N/A  N/A  Small Sites	
Construction Bond Amount:  Construction Loan Term (in months):  Construction Loan Interest Rate (as %):  Small Sites  Combined Loan to Value Ratio:  N/A  N/A  N/A  234%	
Construction Bond Amount:  Construction Loan Term (in months):  Construction Loan Interest Rate (as %):  Small Sites  N/A  N/A  N/A  N/A  N/A	

6/22/2022 **Application Date:** # Units: **Small Sites Project Project Name:** 629 Post # Bedrooms: **Project Address:** 625-633 Post Street St 30 # Beds: **Project Sponsor:** Swords to Plowshares Veterans Rights Organization **Total Sources** Comments 7,763,532 701,140 400,000 31,737,583 **SOURCES** 18,589,583 4,283,328 (20,000) -PASS Market PASS Below PASS Deferred Name of Sources: MOHCD/OCII Rate Market Deferred Developer Fee <u>USES</u> 26,353,115 Perm loans total: Perm loan amount is more than bridge loan(s) by: **ACQUISITION** 26353114.64 Acquisition cost or value 17,637,225 7,763,532 4,283,328 701,140 30,385,225 Legal / Closing costs / Broker's Fee Holding Costs Transfer Tax TOTAL ACQUISITION 17,637,225 7,763,532 4,283,328 701,140 30,385,225 **CONSTRUCTION (HARD COSTS)** 0 Include FF&E Unit Construction/Rehab **Commercial Shell Construction** Demolition **Environmental Remediation** Onsight Improvements/Landscaping Construction Offsite Improvements line item costs 0 HOPE SF/OCII costs for streets etc. Infrastructure Improvements as a % of hard Parking costs GC Bond Premium/GC Insurance/GC Taxes GC Overhead & Profit 0 CG General Conditions Sub-total Construction Costs 0 0 0 Design Contingency (remove at DD) 0 \$45MM+ 0 \$45MM+ Bid Contingency (remove at bid) 0 \$45MM+ Plan Check Contingency (remove/reduce during Plan Review) 0 5% new construction / 15% rehab Hard Cost Construction Contingency Sub-total Construction Contingencies 0 0 0 0 0 0 0 **TOTAL CONSTRUCTION COSTS SOFT COSTS Architecture & Design** See MOHCD A&E Fee Guidelines: 0 http://sfmohcd.org/documents-reports-and-forms Architect design fees Design Subconsultants to the Architect (incl. Fees) **Architect Construction Admin** Reimbursables Additional Services Sub-total Architect Contract Other Third Party design consultants (not included Consultants not covered under architect contract; under Architect contract) 0 name consultant type and contract amount **Total Architecture & Design Engineering & Environmental Studies** Survey Geotechnical studies 0 Phase I & II Reports CEQA / Environmental Review consultants NEPA / 106 Review CNA/PNA (rehab only) Other environmental consultants 0 Name consultants & contract amounts **Total Engineering & Environmental Studies Financing Costs Construction Financing Costs** Construction Loan Origination Fee Construction Loan Interest 0 Title & Recording CDLAC & CDIAC fees Bond Issuer Fees Other Bond Cost of Issuance Other Lender Costs (specify): Due Diligence Sub-total Const. Financing Costs **Permanent Financing Costs** 159,350 Permanent Loan Origination Fee 159,350 Credit Enhance. & Appl. Fee Title & Recording Sub-total Perm. Financing Costs 159,350 159,350 **Total Financing Costs** 159,350 159,350 **Legal Costs** Borrower Legal fees 20,000 20,000 Land Use / CEQA Attorney fees Tax Credit Counsel **Bond Counsel** Construction Lender Counsel Permanent Lender Counsel 15,000 15,000 Other Legal (specify) **Total Legal Costs** 35,000 35,000 0 **Other Development Costs** Appraisal Market Study Insurance Property Taxes Accounting / Audit 0 added to align with S2P proforma Organizational Costs Entitlement / Permit Fees Marketing / Rent-up 0 added to align with S2P proforma \$2,000/unit; See MOHCD U/W Guidelines on: Furnishings 0 http://sfmohcd.org/documents-reports-and-forms PGE / Utility Fees TCAC App / Alloc / Monitor Fees 0 added to align with S2P proforma Financial Consultant fees 0 added to align with S2P proforma Construction Management fees / Owner's Rep Security during Construction 0 added to align with S2P proforma Relocation PASS Monitoring & Servicing Fees 5,000 5,000 3% Simple Interest Total Soft Cost Other (specify) Contingency **Total Other Development Costs** 5,000 5,000 0 as % of Total

Contingency (Arch, Eng, Fin, Legal & Other Dev)	19,935	0	0	0	0	0	19,935	Should be either 10% or 5% of total soft costs.
TOTAL SOFT COSTS	219,285	0	0	0	0	0	219,285	
ERVES								_
Operating Reserves	365,532						365,532	
								Includes reimbursement of property taxes once
Replacement Reserves	147,540						147,540	receive welfare tax exemption
Tenant Improvements Reserves							0	
Other (specify)							0	
Other (specify)							0	
Other (specify)							0	
TOTAL RESERVES	513,073	0	0	0	0	0	513,073	
ELOPER COSTS								
Developer Fee - Cash-out Paid at Milestones	220,000						220,000	
Developer Fee - Cash-out At Risk	,						0	
Commercial Developer Fee							0	
Developer Fee - GP Equity (also show as source)							0	
Developer Fee - Deferred (also show as source)						400,000	400,000	
zerenega (alee enem de eeunee)						,	,	Need MOHCD approval for this cost, N/A for most
Development Consultant Fees							0	projects
Other (specify)							0	projects
TOTAL DEVELOPER COSTS	220,000	0	0	0	0	400,000	620,000	
_						·	·	
AL DEVELOPMENT COST	18,589,583	7,763,532	4,283,328	701,140	0	400,000	31,737,583	
Development Cost/Unit by Source	290,462	121,305	66,927	10,955	0	6,250	495,900	
Development Cost/Unit as % of TDC by Source	58.6%	24.5%	13.5%	2.2%	0.0%	1.3%	100.0%	
_								
isition Cost/Unit by Source	275,582	121,305	66,927	10,955	0		474,769	
_	•							
struction Cost (inc Const Contingency)/Unit By Source	0	0	0	0	0	0	0	
struction Cost (inc Const Contingency)/SF	0.00	0.00	0.00	0.00	0.00	0.00	0.00	
<u>-</u>								
sible non-eligible GO Bond/COP Amount:	365,532							
Subsidy/Unit	290,462							
Credit Equity Pricing:	N/A							
struction Bond Amount:	N/A							
<b>-</b>								
struction Loan Term (in months):	N/A							
struction Loan Interest Rate (as %):	N/A							
II Sites								
bined Loan to Value Ratio:							104%	
Acquisition Cost by Source	58%	26%	14%	2%	0%		100%	
Addition cost by course	3070	20 /0	1-7/0	2 /0	0 /0		100 /0	
l Sites Maximum Developer Fee	720,000							
Olics Maximum Developer Fee								

Application Date:
Date of CNA:

Sponsor:

Electrical

Communications

Project Name:

6/22/2022 8/19/2022

Swords to Plowshares Veterans Rights Organization EUL= Average Estimated Useful Life RUL= Remaining Useful Life

REPLACEMENT RESERVE STUDY

573,711

203,443

10-Year Inflated Total: \$ 608,260

- | \$ - | \$ - | \$ - | \$ - | \$ - | \$ - | \$ - | \$ - | \$ - | \$ - | \$ - | \$ - | \$ - | \$ - | \$ - | \$ - | \$

8,350,985 \$ 8,600 \$ 10,400 \$ 8,600 \$ 25,400 \$ 35,600 \$ 37,400 \$ 23,600 \$ 13,400 \$ 11,600 \$ 389,400 \$ 36,600 \$ 13,400 \$ 61,100 \$ 22,400 \$ 84,600 \$ 15,400 \$ 27,900 \$ 10,400 \$ 10,400 \$ 10,400 \$ 856,600 Required Expenditures from Reserves 64 Residential Units 2/ Commercial Units Inflated Expeditures from Reserves increase 1.0% \$ 8,600 \$ 10,504 \$ 8,773 \$ 26,170 \$ 37,046 \$ 39,308 \$ 25,052 \$ 14,367 \$ 12,561 \$ 425,881 \$ 40,429 \$ 14,950 \$ 68,849 \$ 25,493 \$ 97,246 \$ 17,879 \$ 32,715 \$ 12,317 \$ 12,440 \$ 12,564 \$ 943,142 TOTAL Replacement Cost AVG # of 2033 2034 2035 2036 2037 2038 2039 2040 2041 2042 2043 2026 COST 10 DESCRIPTION Section # EUL 12 13 17 ITEM High Years 1 - 20 (To add row for Common Area Improvements, click button to left. Be sure to keep row 63 blank. New rows will be inserted after row 63.) Common Area Hallway flooring, lighting, paint - | \$ 84,000 | \$ - | \$ - | \$ 2,500 | \$ 2,500 Laundry room Office/Lobby/Community/Front Desk 30,000 Staff kitchen / bath area 25,000 Building / Common /Enve<mark>lope</mark> Exterior Lighting 4,000 Exterior siding - repairs, se<mark>aling/paint</mark> \$ 135,000 145,000 Roof Systems Windows Mechanicals/Plumbing/HVAC Sanitary Sewer Lines Elevator (after modernizatio<mark>n)</mark> 27,000 Mechancial Vents (baths, offices, bsmnt) Boiler (DHW) Storage tank (DHW) 5,000 \$ 100,000 Boiler (Heating) - maint and conditioning Fire Suppression System Fire Alarm, Sounders, Fire Ext. Electrical Systems (panels, circuits) Unit radiators Exterior Improvements 411,464 259,391 **Electronic Safety and Security** 10,000 Taxes Debris Off Haul 36,000 Jobsite, Safety, Maintenance and Cleanup 170,880 534,039 Demolition 30,517 Concrete 406,887 Masonry 83,920 Metals Dry Rot Repair 100,000 2,034,434 Structural Upgrades 256,339 Rough Carpentry 91,041 Therman and Moisture Protection 62,305 Doors 189,711 Windows 18,310 **Door Operators** 1,093,988 Finishes Equipment Furnishings 272,106 Conveying Equipment 178,013 \$ Fire Suppression Plumbing HVAC 445,795 \$

Application Date: Date of CNA:

Sponsor:

Project Name:

6/22/2022 8/19/2022

Swords to Plowshares Veterans Rights Organization EUL= Average Estimated Useful Life 629 Post

RUL= Remaining Useful Life

REPLACEMENT RESERVE STUDY

10-Year Inflated Total: \$ 608,260

Required Expenditures from Reserves 64 Residential Units 2/ Commercial Units Inflated Expeditures from Reserves increase 1.0% \$ 8,600 \$ 10,504 \$ 8,773 \$ 26,170 \$ 37,046 \$ 39,308 \$ 25,052 \$ 14,367 \$ 12,561 \$ 425,881 \$ 40,429 \$ 14,950 \$ 68,849 \$ 25,493 \$ 97,246 \$ 17,879 \$ 32,715 \$ 12,317 \$ 12,440 \$ 12,564 \$ 943,142 TOTAL Replacement Cost AVG 2035 2036 2039 Section # | EUL COST 10 DESCRIPTION 12 ITEM High Years 1 - 20 (To add row for Unit Improvements, click button to left. Be sure to keep row 136 blank. New rows will be inserted after row 136.) **Units** (Group improvements by unit number below) **Unit Interiors** Furniture (NIC) Reslient Floor (LVP) Bathrooms Vanities Bathroom Flooring - Tile Shower Surround/Tub/ Valve 48,000

•	629 Post 625-633 Post St Swords to Plows	reet St shares Veterans Rights Orga <b>Don't forget to fill in D138</b>					
COMMERCIAL SPACE  Commercial Use - Description		Space 2 Space 3		Space 5		%age Total Building Costs in Commercial Budget	
Gross SF					Total Sources	Total Commercial SF  Comments	
SOURCES  Name of Sources:	-	-		-	-	Comments	
USES			<b>'</b>		•		
ACQUISITION  Acquisition cost or value							]
Legal / Closing costs / Broker's Fee Holding Costs Transfer Tax					(		
TOTAL ACQUISITION	0	0	0 0	0		)	ſ
CONSTRUCTION (HARD COSTS)							-
Unit Construction/Rehab  Commercial Warm Shell Construction						See MOHCD Commercial Underwriting Guidelines: http://sfmohcd.org/documents-reports-and-forms	_
Commercial Cold Shell Construction  Demolition					(	)	
Environmental Remediation Onsight Improvements/Landscaping					(		Construction
Offsite Improvements Infrastructure Improvements Parking					(		line item costs as a % of hard costs
GC Bond Premium/GC Insurance/GC Taxes GC Overhead & Profit					(		
CG General Conditions  Sub-total Construction Costs	0	0	0 0	0	(		
Design Contingency (remove at DD)  Bid Contingency (remove at bid)  Plan Check Contingency (remove/reduce during Plan Review)					(		_
Hard Cost Construction Contingency  Sub-total Construction Contingencies	0	0	0 0	0	(		
TOTAL CONSTRUCTION COSTS	0	0	0 0	0	(		
SOFT COSTS Architecture & Design	1				<u> </u>	See MOHCD A&E Fee Guidelines:	7
Architect design fees Architecture design fees for Schematic Drawings for tenant-paid					(	http://sfmohcd.org/documents-reports-and-forms	
tenant improvements  Design Subconsultants to the Architect (incl. Fees)							1
Architect Construction Admin Reimbursables					(	) )	
Additional Services  Sub-total Architect Contract  Other Third Party design consultants (not included under Architect	0	0	0 0	0	C		-
contract)  Total Architecture & Design	0	0	0 0	0	(		
Engineering & Environmental Studies Survey							]
Geotechnical studies Phase I & II Reports CEQA / Environmental Review consultants					(		
NEPA / 106 Review CNA/PNA (rehab only)					(		
Other environmental consultants  Total Engineering & Environmental Studies	0	0	0 0	0	(	Name consultants & contract amounts  Output  Description:	
Financing Costs Construction Financing Costs Construction Loan Origination Fee							7
Construction Loan Interest Title & Recording					(		
CDLAC & CDIAC fees Bond Issuer Fees					(		
Other Bond Cost of Issuance Other Lender Costs (specify) Sub-total Const. Financing Costs	0	0	0 0	0			
Permanent Financing Costs  Permanent Loan Origination Fee	Ŭ		ŭ ŭ	Ü	(		
Credit Enhance. & Appl. Fee Title & Recording					(		
Commercial Loan Origination Fee  Sub-total Perm. Financing Costs  Total Financing Costs		0	0 0	0	0		_
Legal Costs  Borrower Legal fees	9			•	(		
Land Use / CEQA Attorney fees Tax Credit Counsel					(		
Bond Counsel  Construction Lender Counsel  Permanent Lender Counsel							
Other Legal (specify)  Total Legal Costs	0	0	0 0	0	(		
Other Development Costs  Appraisal  Market Study							]
Insurance Property Taxes					(		
Accounting / Audit Organizational Costs					(		
Entitlement / Permit Fees  Marketing / Lease-up  Furnishings							
PGE / Utility Fees TCAC App / Alloc / Monitor Fees							
Financial Consultant fees  Construction Management fees / Owner's Rep					(		
Security during Construction Relocation Other (specify)							<u> </u>
Other (specify) Other (specify)					(		Total Soft Cost
Total Other Development Costs Soft Cost Contingency	0	0	0 0	0	(		Contingency as % of Total Soft Costs
Contingency (Arch, Eng, Fin, Legal & Other Dev)  TOTAL SOFT COSTS	0	0	0 0	0		) <mark>5%</mark>	GOIT GOSIS
RESERVES	1						7
Operating Reserves Replacement Reserves Tenant Improvements Reserves							
Commercial Lease-Up Reserves Other (specify)					(		
TOTAL RESERVES	0	0	0 0	0			
DEVELOPER COSTS  Commercial Developer Fee - Cash-out Paid at Milestones  Other (specify)							1
Other (specify) Other (specify) TOTAL DEVELOPER COSTS	0	0	0 0	0	(		1
TOTAL DEVELOPMENT COST	0		0 0				]
Development Cost/SF by Source Development Cost/Unit as % of TDC by Source							
Acquisition Cost/SF by Source							]
Construction Cost (inc Const Contingency)/SF By Source Construction Cost (inc Const Contingency)/SF					0.00		}
		len · · · ·					
Commercial Loan Amount:		Fill in with value or 'N/A' if	i not applicable.				

# Commercial Spaces:

6/22/2022

**Application Date:** 

629 Post	Small Sites	<b>F</b> ¬																				
Drop down menu to the right controls how much Net Commerical Revenue is contributed to the Residential Operating Budget. (100% is default, select	100%	_																				
another choice only if allowed by MOHCD policy.)			Year 1	Year 2	Year 3	Year 4	Year 5	Year 6	Year 7	Year 8	Year 9	Year 10	Year 11	Year 12	Year 13	Year 14	Year 15	Year 16	Year 17	Year 18	Year 19	Year 20
Total # Units:		Business Year	2025	2026	2027	2028	2029	2030	2031	2032	2033	2034	2035	2036	2037	2038	2039	2040	2041	2042	2043	2044
COMMERCIAL INCOME	% annual increase	Comments																				1
Commercial Space 1	2.5%	LA Post Cleaners, 625 Post Street	36,000	36,900	37,823	38,768	39,737	40,731	41,749	42,793	43,863	44,959	46,083	47,235	48,416	49,626	50,867	52,139	53,442	54,778	56,148	57,551
Commercial Space 2	2.5%	627 Post Street (Converted to Wheelchair Entry)					_	-				_		-						_	_	_
		633 Post Street (Swords 2 Plowshares Office						_								_			_			
Commercial Space 3 Commercial Space 4	2.5% 2.5%	Space)	12	12	13	13	13	14	14	14	15	15	15	16	16	17	17_	17	18	18	19	19
Commercial Space 5	2.5%																					
Other Commercial Income  Gross Potential Income	2.5%		- 36,012	36,912	37,835	38,781	39,751	40,744	41.763	42,807	43,877	44,974	46,098	47,251	48,432	49,643	50,884	52,156	53,460	54,797	56,166	57,571
					•	·		•	,,,,,,,,,,,,,,,,,,,,,,,,,,,,,,,,,,,,,,,	,	·	ŕ	•		·	,				·	·	•
		Rent/SF/Month:	#DIV/0!	#DIV/0!	#DIV/0!	#DIV/0!	#DIV/0!	#DIV/0!	#DIV/0!	#DIV/0!	#DIV/0!	#DIV/0!	#DIV/0!	#DIV/0!	#DIV/0!	#DIV/0!	#DIV/0!	#DIV/0!	#DIV/0!	#DIV/0!	#DIV/0!	#DIV/0!
		First Year assumes 50%; enter negative # if need to																				
		override. For out years, manually enter per MOHCD policy; annual incrementing usually not appropriate.																				
Vacancy Loss - Commercial	n/a	Indicate if market study or other source if using "actual projected vacancy."	(7,202)	(7.382)	(7,567)	(7.756)	(7.950)	(8.149)	(8.353)	(8,561)	(8 775)	(8.995)	(9.220)	(9,450)	(9.686)	(9,929)	(10.177)	(10,431)	(10.692)	(10,959)	(11,233)	(11,514)
EFFECTIVE GROSS INCOME		actual projected vacancy.	28,810	29,530	30,268	( , /	\ //	32,595	33,410	(-,,	(0,110)	35,979	36,879	37,801	38,746	( - , ,	40,707	41,725	42,768	( , /	( , )	
COMMERCIAL OPERATING EXPENSES																						
Management																						
	0.50/	Fee to be based on recommendation of current																			The state of the s	
Commercial Management Fee  Sub-total Management Expenses	3.5%	market study.	-	-	<u> </u>	-	-	-	-	-	-	-	-	-	-	-	<u> </u>	-	-	-	-	-
Utilities				<del> </del>			1	ı		T	1		ı			1			I			
Electricity Water	3.5% 3.5%			-	-	-	-	-	-	-	-	-	-	-	-	-	-	-	-	-	-	-
Gas	3.5%			-	-	-	-	-	-	-	-	-	-	-	-	-	-	-	-	-	-	-
Sewer Sub-total Utilities	3.5%		-	-	<u>-</u>	-	-	-	-	<u> </u>	-	-	-	-	-	-	-	-	-	-	-	-
Taxes and Licenses				<u> </u>			1	ı		I	T	<u> </u>	<b>T</b>			<u> </u>		Ι	ı			
Real Estate Taxes Payroll Taxes	3.5% 3.5%			-	-	-	-	-	-	-	-	-	-	-	-	-	<u> </u>	-	-	-	-	-
Miscellaneous Taxes, Licenses and Permits	3.5%			-	-	-	-	-	-	-	-	-	-	-	-	-	-	-	-	-	-	-
Sub-total Taxes and Licenses Insurance	i		-	•	-	-	•	-	-	-	-	-	•	-	-	-	-	•	-	-	•	•
Property and Liability Insurance	3.5%			-	-	-	-	-	-	-	-	-	-	-	-	-	-	-	-	-	-	
Fidelity Bond Insurance Worker's Compensation	3.5% 3.5%			-	-	-	-	-	-	-	-	-	-	-	-	-	-	-	-	-	-	-
Director's & Officers' Liability Insurance	3.5%			-	-	-	-	-	-	-	-	-	-	-	-	-	-	-	-	-	-	-
Sub-total Insurance Maintenance & Repair	•		-	-	-	-	-	-	-	-	-	-	-	-	-	-	-	-	-	-	-	-
Payroll	3.5%			-	-	-	-	-	-	-	-	-	-	-	-	-	-	-	-	-	-	-
Supplies Contracts	3.5% 3.5%			-	-	-	-	-	-	-	-	-	-	-	-	-		-	-	-	-	-
Garbage and Trash Removal	3.5%			-	-	-	-	-	-	-	-	-	-	-	-	-	-	-	-	-	-	-
Security Payroll/Contract HVAC Repairs and Maintenance	3.5% 3.5%			-	-	-	-	-	-	-	-	-	-	-	-	-	<u>-</u>	-	-	-	-	-
Vehicle and Maintenance Equipment Operation and Repairs	3.5%			-	-	-	-	-	-	-	-	-	-	-	-	-	-	-	-	-	-	-
Miscellaneous Operating and Maintenance Expenses  Sub-total Maintenance & Repair Expenses	3.5%		-	-	<u>-</u>	-	-	-	-	-	-	-	-	-	-	-	<u> </u>	-	-	-	-	-
Reserves/Ground Lease Base Rent/Bond Fees Replacement Reserve Deposit	1																					
Operating Reserve Deposit	]																					
Other Required Reserve 1 Deposit Other Required Reserve 2 Deposit	-																					
Sub-total Reserves/Ground Lease Base Rent/Bond Fees	<u>-</u>		-	-	-	-	-	-	-	-	-	-	-	-	-	-	-	-	-	-	-	-
TOTAL COMMERCIAL OPERATING EXPENSES			-	-	-	-	-	-	-	-	-	-	-	-	-	-	-	-	-	-	-	-
NET OPERATING INCOME (INCOME minus OP EXPENSES)			28,810	29,530	30,268	31,025	31,800	32,595	33,410	34,246	35,102	35,979	36,879	37,801	38,746	39,714	40,707	41,725	42,768	43,837	44,933	46,056
DEBT SERVICE/MUST PAY PAYMENTS ("hard debt"/amortized loans) Hard Debt - First Lender	7																					
Hard Debt - Second Lender	_																					
Hard Debt - Third Lender Hard Debt - Fourth Lender	1																					
TOTAL HARD DEBT SERVICE			-	-	-	-	-	-	-	-	-	-	-	-	-	-	-	-	-	_	-	-
CASH FLOW (NOI minus DEBT SERVICE)			28,810	29,530	30,268	31,025	31,800	32,595	33,410	34,246	35,102	35,979	36,879	37,801	38,746	39,714	40,707	41,725	42,768	43,837	44,933	46,056
REPLACEMENT RESERVE - RUNNING BALANCE Replacement Reserve Starting Balance	1						_	- 1				-	-	-	_	- 1		-		-		l -
Replacement Reserve Deposits	]		-	-	-	-	-	-	-	-	-	-	-	-	-	-	-	-	-	-	-	-
Replacement Reserve Withdrawals (ideally tied to CNA) Replacement Reserve Interest	-																					
RR Running Balance	<b>_</b>		-	-	-	-	-	-	-	-	-	-	-	-	-	-	-	-	-	-	-	-
OPERATING RESERVE - RUNNING BALANCE Operating Reserve Starting Balance	1						1 -	_				_		-	_			-				
Operating Reserve Deposits	_		-	-	-	-	-	-	-	-	-	-	-	-	-	-	-	-	-	-	-	-
Operating Reserve Withdrawals Operating Reserve Interest	4																					
OR Running Balance	<b>-</b>		-	-	-	-	-	-	-	-	-	-	-	-	-	-	-	-	-	-	-	-
OTHER REQUIRED RESERVE 1 - RUNNING BALANCE																						
Other Reserve 1 Starting Balance	]			-	-	-	-	-	-	-	-	-	-	-	-	-	-	-	-	-	-	-
Other Reserve 1 Deposits Other Reserve 1 Withdrawals	4		-	-	-	-	-	-	-	-	-	-	-	-	-	-	-	-	-	-	-	-
Other Reserve 1 Interest	]																					
Other Required Reserve 1 Running Balance	•		-	-	-	-	-	-	-	-	-	-	-	-	-	-	-	-	-	-	-	-
OTHER RESERVE 2 - RUNNING BALANCE	_																					
Other Reserve 2 Starting Balance Other Reserve 2 Deposits	_			-	-	-	-	-	-	-	-	-	-	-	-	-	-	-	-	-	-	-
Other Reserve 2 Deposits Other Reserve 2 Withdrawals	_		-	-	-	-	-	-	-	-	-	-	-	-	-	-	-	-	-	-	-	-
Other Reserve 2 Interest	_																					
Other Required Reserve 2 Running Balance	;		-	-	-	-	-	-	-	-	-	-	-	-	-	-	-	-	-	-	-	-

Small Sites F

625-633 Post Street St Total # Units: 64 **Project Address: Swords to Plowshares Veterans Rights** First Year of Operations (provide data assuming that Year 1 is a full year, i.e. 12 months of operations): 2025 **Project Sponsor:** Organization **Small Sites Project** INCOME **Total** Comments 74,016 Links from 'Existing Proj - Rent Info' Worksheet Residential - Tenant Rents Residential - Tenant Assistance Payments (Non-LOSP) 1,596,576 Links from 'Existing Proj - Rent Info' Worksheet 36,012 from 'Commercial Op. Budget' Worksheet; Commercial to Residential allocation: 100% Commercial Space Residential Parking 0 Links from 'Utilities & Other Income' Worksheet 0 Links from 'Utilities & Other Income' Worksheet Miscellaneous Rent Income Supportive Services Income Interest Income - Project Operations 0 Links from 'Utilities & Other Income' Worksheet Laundry and Vending 6,448 Links from 'Utilities & Other Income' Worksheet Tenant Charges 0 Links from 'Utilities & Other Income' Worksheet Miscellaneous Residential Income 0 Links from 'Utilities & Other Income' Worksheet 0 from 'Commercial Op. Budget' Worksheet; Commercial to Residential allocation: 100% Other Commercial Income Withdrawal from Capitalized Reserve (deposit to operating account) **Gross Potential Income** 1,713,052 Vacancy Loss - Residential - Tenant Rents (7,402) Vacancy loss is 10% of Tenant Rents. Vacancy Loss - Residential - Tenant Assistance Payments (159,658) Vacancy loss is 10% of Tenant Assistance Payments. (7,202) from 'Commercial Op. Budget' Worksheet; Commercial to Residential allocation: 100% Vacancy Loss - Commercial **EFFECTIVE GROSS INCOME** 1,538,790 PUPA: 24,044 **OPERATING EXPENSES** Management 78,120 1st Year to be set according to HUD schedule. Management Fee 78,120 (Need to verify AM fees for projects with Operating Subsidies ) Asset Management Fee PUPA: 2,441 156,240 **Sub-total Management Expenses** Salaries/Benefits Office Salaries 125,000 70,000 Manager's Salary Health Insurance and Other Benefits 62,400 Other Salaries/Benefits Administrative Rent-Free Unit **Sub-total Salaries/Benefits** 257,400 PUPA: 4,022 Administration Advertising and Marketing Office Expenses Office Rent Legal Expense - Property 10,000 10,000 Audit Expense Bookkeeping/Accounting Services **Bad Debts** Miscellaneous **Sub-total Administration Expenses PUPA: 313** 20,000 **Utilities** Electricity Based upon existing Fairfax program plus 22 units and adding elevator 60,000 Water 40,000 Gas 20,000 40,000 Sewer PUPA: 2,500 **Sub-total Utilities** 160,000 **Taxes and Licenses** Assumes 25% of building is not tax exempt (STP to provide update on commercial Real Estate Taxes 40,120 space) Payroll Taxes Miscellaneous Taxes, Licenses and Permits 10,000 Special assessment potential **Sub-total Taxes and Licenses** 50,120 PUPA: 783 Insurance 150,000 (Need Insurance Estimate) Property and Liability Insurance Fidelity Bond Insurance Worker's Compensation Director's & Officers' Liability Insurance **Sub-total Insurance** 150,000 PUPA: 2,344 Maintenance & Repair Payroll Supplies Contracts 90,000 Janitorial contract Garbage and Trash Removal 40,000 Security Payroll/Contract HVAC Repairs and Maintenance Vehicle and Maintenance Equipment Operation and Repairs Miscellaneous Operating and Maintenance Expenses **Sub-total Maintenance & Repair Expenses** 130,000 PUPA: 2,031 **Supportive Services Commercial Expenses** 0 | from 'Commercial Op. Budget' Worksheet; Commercial to Residential allocation: 100% **TOTAL OPERATING EXPENSES** 923,760 PUPA: 14,434 Reserves/Ground Lease Base Rent/Bond Fees Ground Lease Base Rent Provide additional comments here, if needed. 5,000 Annual PASS monitoring fee Bond Monitoring Fee 22,400 62\*350 Replacement Reserve Deposit Operating Reserve Deposit Other Required Reserve 1 Deposit Other Required Reserve 2 Deposit Required Reserve Deposit/s, Commercial 0 | from 'Commercial Op. Budget' Worksheet; Commercial to Residential allocation: 100% **Sub-total Reserves/Ground Lease Base Rent/Bond Fees** 27,400 PUPA: 428 Min DSCR: 1.15 2.74% Mortgage Rate: TOTAL OPERATING EXPENSES (w/ Reserves/GL Base Rent/ Bond 951,160 *PUPA: 14,862* Fees) Term (Years): 40 Supportable 1st Mortgage Pmt: 510,983 **NET OPERATING INCOME** (INCOME minus OP EXPENSES) 587,630 *PUPA: 9,182* Supportable 1st Mortgage Amt: \$12,404,528 Proposed 1st Mortgage Amt: \$7,763,532 DEBT SERVICE/MUST PAY PAYMENTS ("hard debt"/amortized loans) Hard Debt - First Lender 382,029 PASS Market Rate Provide additional comments here, if needed. Hard Debt - Second Lender (HCD Program 0.42% pymt, or other 2nd 128,941 PASS Below Market Provide additional comments here, if needed. Hard Debt - Third Lender (Other HCD Program, or other 3rd Lender) 0 Provide additional comments here, if needed. Hard Debt - Fourth Lender Provide additional comments here, if needed. Commercial Hard Debt Service 0 | from 'Commercial Op. Budget' Worksheet; Commercial to Residential allocation: 100% TOTAL HARD DEBT SERVICE 510,970 PUPA: 7,984 **CASH FLOW** (NOI minus DEBT SERVICE) 76,661 **USES OF CASH FLOW BELOW** (This row also shows DSCR.) 1.15 **USES THAT PRECEDE MOHCD DEBT SERVICE IN WATERFALL** "Below-the-line" Asset Mgt fee (uncommon in new projects, see policy) Partnership Management Fee (see policy for limits) Investor Service Fee (aka "LP Asset Mgt Fee") (see policy for limits) Other Payments Non-amortizing Loan Pmnt - Lender 1 (select lender in comments field) Provide additional comments here, if needed. Non-amortizing Loan Pmnt - Lender 2 (select lender in comments field) Provide additional comments here, if needed. 38,325 Def. Develop. Fee split: 50% Provide additional comments here, if needed. Deferred Developer Fee (Enter amt <= Max Fee from cell I130) PUPA: 599 TOTAL PAYMENTS PRECEDING MOHCD <u>38,325</u> **RESIDUAL RECEIPTS** (CASH FLOW minus PAYMENTS PRECEDING MOHCD) 38,336 Residual Receipts Calculation Does Project have a MOHCD Residual Receipt Obligation? Project has MOHCD ground lease? No Yes

6/22/2022

**Application Date:** 

**Project Name:** 

## MOHCD Proforma - Year 1 Operating Budget

Application Date: 6/22/2022 Project Name: 629 Post

Total # Units: 64 Project Address: 625-633 Post Street St

First Year of Operations (provide data assuming that Year 1 is a full year, i.e. 12 months of operations):

2025

Swords to Plowshares Veterans Rights
Organization

**Small Sites Project** 

Will Project Defer Developer Fee? Yes

Max **Deferred Developer Fee/Borrower** % of Residual Receipts in Yr 50% Max Deferred Developer Fee Amt (Use for data entry above. Do not 38,330

% of Residual Receipts available for distribution to soft debt lenders 50% link.):

			Distrib. of Soft
Soft Debt Lenders with Residual Receipts Obligations	(Select lender name/program from drop down)	Total Principal Amt	Debt Loans
MOHCD/OCII - Soft Debt Loans	All MOHCD/OCII Loans payable from res. rects	\$18,589,583	100.00%
MOHCD/OCII - Ground Lease Value or Land Acq Cost	Ground Lease Value		0.00%
HCD (soft debt loan) - Lender 3			0.00%
Other Soft Debt Lender - Lender 4			0.00%
Other Soft Debt Lender - Lender 5			0.00%

## MOHCD RESIDUAL RECEIPTS DEBT SERVICE

MOTIOD REGIDENCE REGENT TO DEDT GERVIOL		
MOHCD Residual Receipts Amount Due	38,336	50% of residual receipts, multiplied by 100% MOHCD's pro rata share of all soft debt
Proposed MOHCD Residual Receipts Amount to Loan Repayment	507,031	Enter/override amount of residual receipts proposed for loan repayment.
Proposed MOHCD Residual Receipts Amount to Residual Ground Lea	0	If applicable, MOHCD residual receipts amt due LESS amt proposed for loan repymt.
Proposed MOHCD Residual Receipts Amount to Replacement Reserv	38 336	MOHCD res rects to Rep Res (RR) until RR balance >= 1.5 Original Capitalized RR amt

# REMAINING BALANCE AFTER MOHCD RESIDUAL RECEIPTS DEBT SERVICE

JEBI SERVICE

0 Total Resid Receipts due not allocated, please revise F142

NON-MOHCD RESIDUAL RECEIPTS DEBT SERVICE	Ξ
--	---

HCD Residual Receipts Amount Due	0	
Lender 4 Residual Receipts Due	0	
Lender 5 Residual Receipts Due	0	
Total Non-MOHCD Residual Receipts Debt Service	0	

# REMAINDER (Should be zero unless there are

0	
0	
0	
0	
	0 0 0

629 Post																		
Total # Units	: 64								· 1								1	
Small Sites Project			Year 1	Year 2	Year 3	Year 4	Year 5	Year 6	Year 7	Year 8	Year 9	Year 10	Year 11	Year 12	Year 13	Year 14	Year 15	Year 16
			2025	2026	2027	2028	2029	2030	2031	2032	2033	2034	2035	2036	2037	2038	2039	2040
	% annual	Comments																
INCOME	increase	(related to annual inc assumptions)	Total	Total	Total	Total	Total	Total	Total	Total	Total	Total	Total	Total	Total	Total	Total	Total
Residential - Tenant Rents	2.5%		74,016	75,866	77,763	79,707	81,700	83,742	85,836	87,982	90,181	92,436	94,747	97,115	99,543	102,032	104,583	107,197
Residential - Tenant Assistance Payments (Non-LOSP)	2.5%		1,596,576	1,636,490	1,677,403	1,719,338	1,762,321	1,806,379	1,851,539	1,897,827	1,945,273	1,993,905	2,043,752	2,094,846	2,147,217	2,200,898	2,255,920	2,312,318
Commercial Space	2.5%	from 'Commercial Op. Budget' Worksheet; Commercial to Residential allocation: 100%	36,012	36,912	37,835	38,781	39,751	40,744	41,763	42,807	43,877	44,974	46,098	47,251	48,432	49,643	50,884	52,156
Residential Parking	2.5%		-	-	-	-	-	-	-	-	-	-	-	-	-	-	-	-
Miscellaneous Rent Income	2.5%		-	-	-	-	-	-	-	-	-	-	-	-	-	-	-	-
Supportive Services Income	2.5%		-	-	-	-	-	-	-	-	-	-	-	-	-	-	-	-
Interest Income - Project Operations	2.5%		-	-	-	-	-	-	-	-	-	-	-	-	-	-	-	-
Laundry and Vending	2.5%		6,448	6,609	6,774	6,944	7,117	7,295	7,478	7,665	7,856	8,053	8,254	8,460	8,672	8,889	9,111	9,339
Tenant Charges Miscellaneous Residential Income	2.5% 2.5%		-	-	- +	-	-	-	-	-	-	-	-	-	-	- +	-	-
IVIISCEIIANEOUS RESIDENTIAI INCOME	2.5%	from 'Commercial Op. Budget' Worksheet;	-	-	-	-	-	-	-	-	-		-	-	-	-	-	<del>-</del>
Other Commercial Income	2.5%	Commercial to Residential allocation: 100%	-	-	-	-	-	-	-	-	-	-	-	-	-	-	-	-
Withdrawal from Capitalized Reserve (deposit to operating account)	n/a	Link from Reserve Section below, as applicable	_															
Gross Potential Income		аррисалс	1,713,052	1,755,878	1,799,775	1,844,770	1,890,889	1,938,161	1,986,615	2,036,281	2,087,188	2,139,367	2,192,851	2,247,673	2,303,864	2,361,461	2,420,498	2,481,010
Vacancy Loss - Residential - Tenant Rents	n/a	Enter formulas manually per relevant MOH	(7,402)	(7,587)	(7,776)	(7,971)	(8,170)	(8,374)	(8,584)	(8,798)	(9,018)	(9,244)	(9,475)	(9,712)	(9,954)	(10,203)	(10,458)	(10,720)
Vacancy Loss - Residential - Tenant Assistance Payments	n/a	policy; annual incrementing usually not	(159,658)	(163,649)	(167,740)	(171,934)	(176,232)	(180,638)	(185,154)	(189,783)	(194,527)	(199,390)	(204,375)	(209,485)	(214,722)	(220,090)	(225,592)	(231,232)
Vacancy Loss - Commercial	n/a	appropriate	(7,202)	(7,382)	(7,567)	(7,756)	(7,950)	(8,149)	(8,353)	(8,561)	(8,775)	(8,995)	(9,220)	(9,450)	(9,686)	(9,929)	(10,177)	(10,431)
EFFECTIVE GROSS INCOME	=		1,538,790	1,577,260	1,616,692	1,657,109	1,698,537	1,741,000	1,784,525	1,829,138	1,874,867	1,921,738	1,969,782	2,019,026	2,069,502	2,121,240	2,174,271	2,228,627
OPERATING EXPENSES																		
Management		1st Year to be set according to LLID		Г	ı		ı			-		ı	T	<u> </u>	-	T	T	1
Management Fee	3.5%	1st Year to be set according to HUD schedule.	78,120	80,854	83,684	86,613	89,644	92,782	96,029	99,390	102,869	106,470	110,196	114,053	118,045	122,176	126,452	130,878
Asset Management Fee	3.5%	per MOHCD policy	78,120	80,854	83,684	86,613	89,644	92,782	96,029	99,390	102,869	106,470	110,196	114,053	118,045	122,176	126,452	130,878
Sub-total Management Expenses			156,240	161,708	167,368	173,226	179,289	185,564	192,059	198,781	205,738	212,939	220,392	228,106	236,089	244,352	252,905	261,757
Salaries/Benefits			, ·		,	-	,		<del>,</del>			-	•					
Office Salaries	3.5%		125,000	129,375	133,903	138,590	143,440	148,461	153,657	159,035	164,601	170,362	176,325	182,496	188,884	195,495	202,337	209,419
Manager's Salary Health Insurance and Other Benefits	3.5%		70,000 62,400	72,450 64,584	74,986 66,844	77,610 69,184	80,327 71,605	83,138 74,112	86,048 76,706	89,060 79,390	92,177 82,169	95,403 85,045	98,742 88,021	102,198 91,102	105,775 94,291	109,477 97,591	113,309 101,007	117,274 104,542
Other Salaries/Benefits	3.5%		- 02,400	- 04,364	- 00,044	09,104	71,005	- 14,112	76,706	79,390	02,109	65,045	-	91,102	94,291	-	-	104,542
Administrative Rent-Free Unit	3.5%		-	-	-	-	-		_	-	-	-	-	-	- 1	-	-	-
Sub-total Salaries/Benefits			257,400	266,409	275,733	285,384	295,372	305,710	316,410	327,485	338,947	350,810	363,088	375,796	388,949	402,562	416,652	431,235
Administration												*				•		·
Advertising and Marketing	3.5%		-	-	-	-	-	-	-	-	-	-	-	-	-	-	-	-
Office Expenses	3.5%		-	-	-	-	-	-	-	-	-	-	-	-	-	-	-	-
Office Rent	3.5%		-	-	-	-	-	-	-	-	-	-	-	-	-	-	-	-
Legal Expense - Property	3.5%		10,000	10,350	10,712	11,087	11,475	11,877	12,293	12,723	13,168	13,629	14,106	14,600	15,111	15,640	16,187	16,753
Audit Expense  Bookkeeping/Accounting Services	3.5% 3.5%		10,000	10,350	10,712	11,087	11,475	11,877	12,293	12,723	13,168	13,629	14,106	14,600	15,111	15,640	16,187	16,753
Bad Debts	3.5%		-	-	-	-	-	<u>-</u>	-	-	-	-	-	-	-	-	-	-
Miscellaneous	3.5%		-	-			-		_	_	-	-	-	-		-	_	-
Sub-total Administration Expenses		-	20,000	20,700	21,425	22,174	22,950	23,754	24,585	25,446	26,336	27,258	28,212	29,199	30,221	31,279	32,374	33,507
Utilities																		
Electricity	3.5%		60,000	62,100	64,274	66,523	68,851	71,261	73,755	76,337	79,009	81,774	84,636	87,598	90,664	93,837	97,122	100,521
Water	3.5%		40,000	41,400	42,849	44,349	45,901	47,507	49,170	50,891	52,672	54,516	56,424	58,399	60,443	62,558	64,748	67,014
Gas	3.5%		20,000	20,700	21,425	22,174	22,950	23,754	24,585	25,446	26,336	27,258	28,212	29,199	30,221	31,279	32,374	33,507
Sewer Sub-total Utilities	3.5%		40,000 <b>160,000</b>	41,400 <b>165,600</b>	42,849 <b>171,396</b>	44,349 <b>177,395</b>	45,901 <b>183,604</b>	47,507 <b>190,030</b>	49,170 <b>196,681</b>	50,891 <b>203,565</b>	52,672 <b>210,689</b>	54,516 <b>218,064</b>	56,424 <b>225,696</b>	58,399 <b>233,595</b>	60,443 <b>241,771</b>	62,558 <b>250,233</b>	64,748 <b>258,991</b>	67,014 <b>268,056</b>
Taxes and Licenses	•		100,000	105,000	171,390	177,393	103,004	190,030	190,001	203,365	210,009	210,004	225,696	233,595	241,771	250,233	230,991	200,050
Real Estate Taxes	3.5%		40,120	41,524	42,978	44,482	46,039	47,650	49,318	51,044	52,830	54,679	56,593	58,574	60,624	62,746	64,942	67,215
Payroll Taxes	3.5%		-	-	-	-	-	-	-	-	-	-	-	-	-	-	-	-
Miscellaneous Taxes, Licenses and Permits	3.5%		10,000	10,350	10,712	11,087	11,475	11,877	12,293	12,723	13,168	13,629	14,106	14,600	15,111	15,640	16,187	16,753
Sub-total Taxes and Licenses	S		50,120	51,874	53,690	55,569	57,514	59,527	61,610	63,767	65,998	68,308	70,699	73,174	75,735	78,385	81,129	83,968
Insurance	_															-		
Property and Liability Insurance	3.5%		150,000	155,250	160,684	166,308	172,128	178,153	184,388	190,842	197,521	204,435	211,590	218,995	226,660	234,593	242,804	251,302
Fidelity Bond Insurance	3.5%		-	-	-	-	-	-	-	-	-	-	-	-	-	-	-	-
Worker's Compensation Director's & Officers' Liability Insurance	3.5%		_	<u>-</u>	-	-	_	<u>-</u>	-	-	-	<u>-</u>	<u>-</u>	-	-	-	_	-
Sub-total Insurance			150,000	155,250	160,684	166,308	172,128	178,153	184,388	190,842	197,521	204,435	211,590	218,995	226,660	234,593	242,804	251,302
Maintenance & Repair			,	,	,	,	, · ·		,	, - ·=	, <del></del> ·	,	,	,	,-	,	,	,
Payroll	3.5%		-	-	-	-	-	-	-	-	-	-	-	-	-	-	-	-
Supplies	3.5%		-	-	-	-	-	-	-	-	-	-	-	-	-	-	-	-
Contracts	3.5%		90,000	93,150	96,410	99,785	103,277	106,892	110,633	114,505	118,513	122,661	126,954	131,397	135,996	140,756	145,683	150,781
Garbage and Trash Removal	3.5%		40,000	41,400	42,849	44,349	45,901	47,507	49,170	50,891	52,672	54,516	56,424	58,399	60,443	62,558	64,748	67,014
Security Payroll/Contract HVAC Repairs and Maintenance	3.5% 3.5%		-	-		-	-	<u>-</u>	-		-			-			-	
Vehicle and Maintenance Equipment Operation and Repairs	3.5%		-	-	-	-	-	-	-	-	-	-	-	-		-	-	-
Miscellaneous Operating and Maintenance Expenses	3.5%		-	-	- +		-		-	_	-	-	-	-		-	_	
Sub-total Maintenance & Repair Expenses		•	130,000	134,550	139,259	144,133	149,178	154,399	159,803	165,396	171,185	177,177	183,378	189,796	196,439	203,314	210,430	217,795
Supportive Services	3.5%	I	<u> </u>	Г	Г				<del>                                     </del>						Т			
Supportive Services		from 'Commercial Op. Budget' Worksheet;	-	-	-	-	-	-	-	-	-	-	-	-	-	-	-	-
Commercial Expenses		Commercial to Residential allocation: 100%	-	-	-	-	-	-	-	-	-	-	-	-	-	-	-	-
TOTAL OPERATING EXPENSES			022 700	056 000	000 FFF	1 024 400	1 000 000	1 007 407	4 425 527	1 175 004	1 246 446	4 250 000	1 202 055	1 2/0 000	1 205 005	1 444 700	1 405 005	1 E47 COC
PUPA (w/o Reserves/GL Base Rent/Bond Fees	)		923,760 14,434	956,092	989,555	1,024,189	1,060,036	1,097,137	1,135,537	1,175,281	1,216,416	1,258,990	1,303,055	1,348,662	1,395,865	1,444,720	1,495,285	1,547,620
Reserves/Ground Lease Base Rent/Bond Fees	,			Note: Hiddon or	olumne ara in ha	tween total col-	mns. To update/d	lelete valuos in	vellow cells man	inulate each coll	rather than dra-	naina seress mul	tinle cells					
Ground Lease Base Rent/Bond Fees  Ground Lease Base Rent			_	NOTE. FINARI CO	Juliilis ale III Dei	ween war cold	mms. 10 update/d	- values in	yenow cens, man	ipulate each cell	raurer uram drag	gung across mul	upie Cells.					
Bond Monitoring Fee			5,000	5,000	5,000	5,000	5,000	5,000	5,000	5,000	5,000	5,000	5,000	5,000	5,000	5,000	5,000	5,000
Replacement Reserve Deposit			22,400	22,400	22,400	22,400	22,400	22,400	22,400	22,400	22,400	22,400	22,400	22,400	22,400	22,400	22,400	22,400
Operating Reserve Deposit			-	-	-	-	-	-	-	-	-	-	-	-	-	-	-	-
Other Required Reserve 1 Deposit			-	-	-	-	-	-	-	-	-	-	-	-	-	-	-	-
Other Required Reserve 2 Deposit		from Commercial On Bushard M. J. J.	-	-	-	-	-	-	-	-	-	-	-	-	-	-	-	-
Required Reserve Deposit/s, Commercial		from 'Commercial Op. Budget' Worksheet; Commercial to Residential allocation: 100%		_	-	-	_	-	-	-	-	-	-	_	-	-	-	-
Sub-total Reserves/Ground Lease Base Rent/Bond Fees	<u> </u>		27,400	27,400	27,400	27,400	27,400	27,400	27,400	27,400	27,400	27,400	27,400	27,400	27,400	27,400	27,400	27,400

Small Sites Project			Year 1	Year 2	Year 3	Year 4	Year 5	Year 6	Year 7	Year 8	Year 9	Year 10	Year 11	Year 12	Year 13	Year 14	Year 15	Year 16
			2025	2026	2027	2028	2029	2030	2031	2032	2033	2034	2035	2036	2037	2038	2039	2040
	% annual	Comments						2000	2001	2002		2001	2000			2000		20:0
INCOME TOTAL OPERATING EXPENSES (w/ Reserves/GL Base Rent/ Bond	increase	(related to annual inc assumptions)	Total 951,160	Total 983,492	Total 1,016,955	Total 1,051,589	Total 1,087,436	Total 1,124,537	Total 1,162,937	Total 1,202,681	Total 1,243,816	Total 1,286,390	Total 1,330,455	Total 1,376,062	Total 1,423,265	Total 1,472,120	Total 1,522,685	Total 1,575,020
PUPA (w/ Reserves/GL Base Rent/Bond Fees)	-		951,160 14,862	903,492	1,010,955	1,051,569	1,067,436	1,124,537	1,102,937	1,202,001	1,243,010	1,200,390	1,330,455	1,376,062	1,423,265	1,472,120	1,522,665	1,575,020
NET OPERATING INCOME (INCOME minus OP EXPENSES)			587,630	593,769	599,737	605,520	611,101	616,463	621,588	626,458	631,051	635,348	639,327	642,965	646,237	649,120	651,585	653,607
DEBT SERVICE/MUST PAY PAYMENTS ("hard debt"/amortized lo	ans)					etween total colum			<u> </u>			, ,						
Hard Debt - First Lender Hard Debt - Second Lender (HCD Program 0.42% pymt, or other 2nd	] Lender)	Enter comments re: annual increase, etc.  Enter comments re: annual increase, etc.	382,029 128,941	382,029 128,941	382,029 128,941	382,029 128,941	382,029 128,941	382,029 128,941	382,029 128,941	382,029 128,941	382,029 128,941							
Hard Debt - Third Lender (Other HCD Program, or other 3rd Lender)		Enter comments re: annual increase, etc.	-	-	-	-	-	-	-	-	-	-	-	-	-	-	-	-
Hard Debt - Fourth Lender	<u> </u>	Enter comments re: annual increase, etc. from 'Commercial Op. Budget' Worksheet;	-	-	-	-	-	-	-	-	-	-	-	-	-	-	-	-
Commercial Hard Debt Service  TOTAL HARD DEBT SERVICE	_	Commercial to Residential allocation: 100%	- - 540.070	- 540.070	-	- 540.070	- 540.070	-	-		- 540.070	- 540,070	- 540,070		- 540.070		- E40.070	-
CASH FLOW (NOI minus DEBT SERVICE)	•		510,970 76,661	510,970 82,799	510,970 88,767	510,970 94,550	510,970 100,131	510,970 105,493	510,970 110,618	510,970 115,488	510,970 120,081	510,970 124,378	510,970 128,357	510,970 131,995	510,970 135,267	510,970 138,150	510,970 140,615	510,970 142,637
USES OF CASH FLOW BELOW (This row also shows DSCR.)		DSCR:	1.15	1.162	1.174	1.185	1.196	1.206	1.216	1.226	1.235	1.243	1.251	1.258	1.265	1.27	1.275	1.279
USES THAT PRECEDE MOHCD DEBT SERVICE IN WATERFALL	_	,	_			etween total colun												
"Below-the-line" Asset Mgt fee (uncommon in new projects, see policy Partnership Management Fee (see policy for limits)	3.5%	per MOHCD policy per MOHCD policy	-															
Investor Service Fee (aka "LP Asset Mgt Fee") (see policy for limits)	3.370	per MOHCD policy no annual increase	-															
Other Payments			-															
Non-amortizing Loan Pmnt - Lender 1 Non-amortizing Loan Pmnt - Lender 2	_	Enter comments re: annual increase, etc.  Enter comments re: annual increase, etc.	-															
Deferred Developer Fee (Enter amt <= Max Fee from row 131)			38,325	41,399	44,383	47,275	50,065	52,747	55,309	57,744	32,752				-	-		
TOTAL PAYMENTS PRECEDING MOHCD			38,325	41,399	44,383	47,275	50,065	52,747	55,309	57,744	32,752							
RESIDUAL RECEIPTS (CASH FLOW minus PAYMENTS PRECEDIN	•		38,336	41,399	44,383	47,275	50,065	52,747	55,309	57,744	87,329	124,378	128,357	131,995	135,267	138,150	140,615	142,637
Does Project have a MOHCD Residual Receipt Obligation? Will Project Defer Developer Fee?	Yes Yes	Year 15 is year indicated below: 2039																
1st Residual Receipts Split - Lender/Deferred Developer Fee		2nd Residual Receipts Split Begins:																
2nd Residual Receipts Split - Lender/Owner	67% / 33%		20.220	44.200	44.000													
Max Deferred Developer		se for data entry above. Do not link.): ive Deferred Developer Fee Earned	38,330	41,399	44,383													
MOHCD RESIDUAL RECEIPTS DEBT SERVICE	Debt Loans															T		
		Allocation per pro rata share of all soft debt																
MOHCD Residual Receipts Amount Due  Proposed MOHCD Residual Receipts Amount to Loan Repayment	100.00%	loans, and MOHCD residual receipts policy	38,336 507,031	41,399	44,383 44,383	47,275	50,065	52,747	55,309	57,744	87,329	82,919	85,571 -	87,997 87.997	90,178	92,100	93,744	95,091
Proposed MOHCD Residual Receipts Amount to Residual Ground	-	Proposed Total MOHCD Amt Due less Loan	007,001		11,000									01,001	00,170			
Lease Proposed MOHCD Residual Receipts Amount to Replacement	-	Repayment	-	-	-	-	-	-	-	-	-	-	-	-	-	-	-	-
Reserve			38,336	41,399	-	-	-	-	-	-	-	82,919	85,571	-	-	-	93,744	-
NON-MOHCD RESIDUAL RECEIPTS DEBT SERVICE																		
HCD Residual Receipts Amount Due Lender 4 Residual Receipts Due	0.00% 0.00%	No HCD Financing	-	-	-	-	-	-	-	-	-	-	-	-	-	-	-	-
Lender 5 Residual Receipts Due	0.00%		-	-	-	-	-	-	-	-	-	-	-	-	-	-		-
Total Non-MOHCD Residual Receipts Debt Service			-	-	-	-	-	-	-	-	-	-	-	-	-	-	-	-
REMAINDER (Should be zero unless there are distributions																		
below) Owner Distributions/Incentive Management Fee	7			-	-			-	-	<u>-</u>		<b>41,459</b> 41,459	<b>42,786</b> 42,786	<b>43,998</b> 43,998	<b>45,089</b> 45,089	<b>46,050</b> 46,050	<b>46,872</b> 46,872	<b>47,546</b> 47,546
Other Distributions/Uses	_		-									11,100	12,100	10,000	10,000	10,000	10,012	11,010
Final Balance (should be zero)			-	-	-	-	-	-	-	-	-	-	-	-	-	-	-	-
REPLACEMENT RESERVE - RUNNING BALANCE	7	1.5x Original Capitalized RR = \$221,311	447.540	400.040	045 500	F4C 4F0	540.075	500.004	407.000	400 700	542.020	500 000	400.057	407 500	000 570	050.000	040.000	477.004
Replacement Reserve Starting Balance Replacement Reserve Deposits	1		147,540 22,400	163,040 22,400	215,509 22,400	516,456 22,400	518,075 22,400	508,834 22,400	497,239 22,400	499,783 22,400	513,038 22,400	528,232 22,400	130,257 22,400	197,502 22,400	293,579 22,400	250,289 22,400	249,923 22,400	177,801 22,400
City Share Replacement Reserve Deposit (Small Sites Only)	1		-	38,336	41,399	-	-	-	-	-	-	-	82,919	85,571	-	-	-	93,744
Repayment of City Loan from Cash Out (Small Sites Only) Replacement Reserve Deposits (Non-Operating Account)	-				240,720													
Replacement Reserve Withdrawals (ideally tied to CNA)			8,600	10,504	8,773	26,170	37,046	39,308	25,052	14,367	12,561	425,881	40,429	14,950	68,849	25,493	97,246	17,879
Replacement Reserve Interest  RR Running Balance	_	1%	1,699.40 163,040	2,237.75 215,509	5,200.28 516,456	5,388.56 518,075	5,404.75 508,834	5,312.34 497,239	5,196.39 499,783	5,221.83 513,038	5,354.38 528,232	5,506.32 130,257	2,355.76 197,502	3,054.74 293,579	3,159.79 250,289	2,726.89 249,923	2,723.23 177,801	2,939.44 279,005
		RR Balance/Unit	\$2,547	\$3,367	\$8,070	\$8,095	\$7,951	\$7,769	\$7,809	\$8,016	\$8,254	\$2,035	\$3,086	\$4,587	\$3,911	\$3,905	\$2,778	\$4,359
OPERATING RESERVE - RUNNING BALANCE Operating Reserve Starting Balance	7		365,532	369,188	372,880	376,608	380,375	384,178	388,020	391,900	395,819	399,777	403,775	407,813	411,891	416,010	420,170	424,372
Operating Reserve Deposits	]		-	-	-	-	-	- 304,170	300,020	391,900	-	-	-	-	411,091	416,010	-	424,372
Operating Reserve Withdrawals Operating Reserve Interest	_	40/	3,655.32	3,691.88	3,728.80	3,766.08	3,803.75	3,841.78	3,880.20	3,919.00	3,958.19	3,997.77	4,037.75	4,078.13	4,118.91	4,160.10	4,201.70	4 242 72
OPERATING Reserve Interest  OR Running Balance	_	1%	3,655.32 369,188	3,691.88 372,880	3,728.80 376,608	380,375	3,803.75	3,841.78	3,880.20	3,919.00   395,819	3,958.19	403,775	4,037.75 407,813	4,078.13 411,891	4,118.91   416,010	4,160.10   420,170	4,201.70	4,243.72 428,616
OTHER REQUIRED RESERVE 1 - RUNNING BALANCE	OR Balance a	s a % of Prior Yr Op Exps + Debt Service		25.5%	25.2%	24.9%	24.6%	24.3%	24.0%	23.6%	23.3%	23.0%	22.7%	22.4%	22.0%	21.7%	21.4%	21.1%
Other Reserve 1 Starting Balance	]			-	-	-	-	-	-	-	-	-	-	-	-	-	-	-
Other Reserve 1 Deposits	]		-	-	-	-	-	-	-	-	-	-	-	-	-	-	-	-
Other Reserve 1 Withdrawals Other Reserve 1 Interest																		
Other Required Reserve 1 Running Balance			-	-	-	-	-	-	-	-	-	-	-	-	-	-	-	-
OTHER RESERVE 2 - RUNNING BALANCE	7					•									•			
Other Reserve 2 Starting Balance Other Reserve 2 Deposits	_			-	-	-	-	-	-	-	-	-	-	-	-	-	-	-
Other Reserve 2 Withdrawals			-	<u>-</u>	-	<u>-</u>	-	-	-	-	-	<u>-</u>	_	<u>-</u>	-	-	-	-
Other Reserve 2 Interest	_																	
Other Required Reserve 2 Running Balance			-	-	-	-	-	-	-	-	-	-	-	-	-	-	-	-

Total # Units: mall Sites Project	64		Year 17	Year 18	Year 19	Year 20
<b></b>			2041	2042	2043	2044
NCOME	% annual increase	Comments (related to annual inc assumptions)	Total	Total	Total	Total
esidential - Tenant Rents	2.5%		109,877	112,624	115,440	118,326
esidential - Tenant Assistance Payments (Non-LOSP)	2.5%		2,370,126	2,429,379	2,490,114	2,552,367
ommercial Space	2.5%	from 'Commercial Op. Budget' Worksheet; Commercial to Residential allocation: 100%	53,460	54,797	56,166	57,571
esidential Parking	2.5%		-	-	-	-
liscellaneous Rent Income	2.5%		-	-	-	-
upportive Services Income	2.5%		-	-	-	-
sterest Income - Project Operations	2.5%		- 0.570	- 0.044	- 10.057	- 40.200
aundry and Vending enant Charges	2.5% 2.5%		9,572	9,811	10,057	10,308
iscellaneous Residential Income	2.5%		-	-	-	
		from 'Commercial Op. Budget' Worksheet;				
ther Commercial Income	2.5%	Commercial to Residential allocation: 100%  Link from Reserve Section below, as	-	-	-	-
ithdrawal from Capitalized Reserve (deposit to operating account)  Gross Potential Income	n/a	applicable	2,543,035	2,606,611	2,671,776	2,738,571
acancy Loss - Residential - Tenant Rents	n/a	Enter formulas manually per relevant MOH	(10,988)	(11,262)	(11,544)	(11,833
acancy Loss - Residential - Tenant Assistance Payments	n/a	policy; annual incrementing usually not	(237,013)	(242,938)	(249,011)	(255,237
acancy Loss - Commercial	n/a	appropriate	(10,692)	(10,959)	(11,233)	(11,514
EFFECTIVE GROSS INCOME PERATING EXPENSES			2,284,343	2,341,452	2,399,988	2,459,988
anagement		1st Year to be set according to HUD	Ī	I		
lanagement Fee	3.5%	schedule.	135,459	140,200	145,107	150,186
sset Management Fee	3.5%	per MOHCD policy	135,459	140,200	145,107	150,180 300 37
Sub-total Management Expenses alaries/Benefits			270,918	280,400	290,214	300,37
ffice Salaries	3.5%		216,748	224,334	232,186	240,31
anager's Salary	3.5%		121,379	125,627	130,024	134,57
ealth Insurance and Other Benefits	3.5%		108,201	111,988	115,907	119,96
ther Salaries/Benefits	3.5%		-	-	-	-
dministrative Rent-Free Unit	3.5%		-	- 104.040	-	-
Sub-total Salaries/Benefits dministration			446,328	461,949	478,118	494,85
dvertising and Marketing	3.5%				. 1	
ffice Expenses	3.5%		-	-	-	
ffice Rent	3.5%		-	-	-	-
egal Expense - Property	3.5%		17,340	17,947	18,575	19,22
udit Expense	3.5%		17,340	17,947	18,575	19,22
ookkeeping/Accounting Services	3.5%		-	-	-	-
ad Debts iscellaneous	3.5% 3.5%		-	-	-	
Sub-total Administration Expenses	3.5 /6		34,680	35,894	37,150	38,45
tilities			0 1,000	33,33	01,100	00,10
lectricity	3.5%		104,039	107,681	111,449	115,350
/ater	3.5%		69,359	71,787	74,300	76,900
as	3.5%		34,680	35,894	37,150	38,450
ewer Sub-total Utilities	3.5%		69,359 <b>277,438</b>	71,787 <b>287,148</b>	74,300 <b>297,198</b>	76,900 <b>307,60</b> 0
axes and Licenses			211,430	201,140	291,190	307,000
eal Estate Taxes	3.5%		69,568	72,002	74,522	77,13
ayroll Taxes	3.5%		-	-	-	-
liscellaneous Taxes, Licenses and Permits	3.5%		17,340	17,947	18,575	19,225
Sub-total Taxes and Licenses			86,907	89,949	93,097	96,350
reporty and Liability Incurance	2 50/		000 000	000 004 1	070 000	000.07
roperty and Liability Insurance idelity Bond Insurance	3.5% 3.5%		260,098	269,201	278,623	288,37
/orker's Compensation	3.5%		_	-		
rector's & Officers' Liability Insurance	3.5%					
Sub-total Insurance			260,098	269,201	278,623	288,37
aintenance & Repair	2.50/		ı	-	Г	
ayroll upplies	3.5% 3.5%		-		-	<u> </u>
ontracts	3.5%		156,059	161,521	167,174	173,025
arbage and Trash Removal	3.5%		69,359	71,787	74,300	76,90
ecurity Payroll/Contract	3.5%		<u>-</u>	-	-	-
VAC Repairs and Maintenance	3.5%		-	-	-	-
ehicle and Maintenance Equipment Operation and Repairs	3.5%		-	-	-	-
iscellaneous Operating and Maintenance Expenses	3.5%		- 205 440		- 244 474	240.00
Sub-total Maintenance & Repair Expenses	2 E0/		225,418	233,308	241,474	249,92
upportive Services	3.5%	from 'Commercial Op. Budget' Worksheet;	-	-	-	-
ommercial Expenses		Commercial to Residential allocation: 100%	-	-	-	-
OTAL OPERATING EXPENSES  PUPA (w/o Reserves/GL Base Rent/Bond Fees)			1,601,787	1,657,849	1,715,874	1,775,930
eserves/Ground Lease Base Rent/Bond Fees						
round Lease Base Rent ond Monitoring Fee			5,000	5,000	5,000	5,00
eplacement Reserve Deposit			22,400	22,400	22,400	22,40
perating Reserve Deposit			-	-	-	-
ther Required Reserve 1 Deposit			-	-	-	-
ther Required Reserve 2 Deposit			-	-	-	-
ther Required Reserve 2 Deposit						
equired Reserve Deposit/s, Commercial		from 'Commercial Op. Budget' Worksheet; Commercial to Residential allocation: 100%	l			

MOHCD Proforma - 20 Year Cash Flow

Small Sites Project		Γ	Year 17	Year 18	Year 19	Year 20
Small Gilbs 1 1966.			rear 17	Teal 10	Teal 19	Teal 20
			2041	2042	2043	2044
INCOME	% annual increase	Comments (related to annual inc assumptions)	Total	Total	Total	Total
TOTAL OPERATING EXPENSES (w/ Reserves/GL Base Rent/ Bond		(related to annual inc assumptions)	1,629,187	1,685,249	1,743,274	1,803,330
PUPA (w/ Reserves/GL Base Rent/Bond Fees)	•		,, -	,,	, -,	,,
NET OPERATING INCOME (INCOME minus OP EXPENSES)			655,156	656,202	656,714	656,658
DEBT SERVICE/MUST PAY PAYMENTS ("hard debt"/amortized loa	ans)					
Hard Debt - First Lender	]	Enter comments re: annual increase, etc.	382,029	382,029	382,029	571,007
Hard Debt - Second Lender (HCD Program 0.42% pymt, or other 2nd Hard Debt - Third Lender (Other HCD Program, or other 3rd Lender)	Lender) 1	Enter comments re: annual increase, etc.  Enter comments re: annual increase, etc.	128,941	128,941	128,941	-
Hard Debt - Fourth Lender	1	Enter comments re: annual increase, etc.	-	-	-	-
Commercial Hard Debt Convine	=	from 'Commercial Op. Budget' Worksheet; Commercial to Residential allocation: 100%				
Commercial Hard Debt Service TOTAL HARD DEBT SERVICE	]	Commercial to Residential allocation. 100%	510,970	- 510,970	510,970	571,007
CASH FLOW (NOI minus DEBT SERVICE)			144,186	145,232	ŕ	•
,		DCCD.	,		145,744	85,651
USES OF CASH FLOW BELOW (This row also shows DSCR.) USES THAT PRECEDE MOHCD DEBT SERVICE IN WATERFALL		DSCR:	1.282	1.284	1.285	1.15
"Below-the-line" Asset Mgt fee (uncommon in new projects, see policy	3.5%	per MOHCD policy				
Partnership Management Fee (see policy for limits)	3.5%	per MOHCD policy				
Investor Service Fee (aka "LP Asset Mgt Fee") (see policy for limits)		per MOHCD policy no annual increase				
Other Payments Non-amortizing Loan Pmnt - Lender 1	-	Enter comments reconnecting reconnects				
Non-amortizing Loan Pmnt - Lender 1 Non-amortizing Loan Pmnt - Lender 2	1	Enter comments re: annual increase, etc.  Enter comments re: annual increase, etc.				
Deferred Developer Fee (Enter amt <= Max Fee from row 131)	1					
TOTAL PAYMENTS PRECEDING MOHCD			-	-	-	-
RESIDUAL RECEIPTS (CASH FLOW minus PAYMENTS PRECEDIN	IG MOHCD)		144,186	145,232	145,744	85,651
Does Project have a MOHCD Residual Receipt Obligation?	·	Year 15 is year indicated below:	,	,	,	33,001
Will Project Defer Developer Fee?	Yes	2039				
1st Residual Receipts Split - Lender/Deferred Developer Fee	50% / 50%	2nd Residual Receipts Split Begins:				
2nd Residual Receipts Split - Lender/Owner	67% / 33%					
Max Deferred Developer	· ·	e for data entry above. Do not link.): ive Deferred Developer Fee Earned				
MOHCD RESIDUAL RECEIPTS DEBT SERVICE	Debt Loans	•				
MOHCD Residual Receipts Amount Due	100.00%	Allocation per pro rata share of all soft debt loans, and MOHCD residual receipts policy	96,124	96,821	97,162	57,101
Proposed MOHCD Residual Receipts Amount to Loan Repayment	700.0070	roane, and merros residual receipte pency	-	-	-	-
Proposed MOHCD Residual Receipts Amount to Residual Ground		Proposed Total MOHCD Amt Due less Loan				
Lease Proposed MOHCD Residual Receipts Amount to Replacement		Repayment	-	-	-	-
Reserve			_	_	_	_
NON-MOHCD RESIDUAL RECEIPTS DEBT SERVICE		'				
HCD Residual Receipts Amount Due	0.00%	No HCD Financing	-	-	-	-
Lender 4 Residual Receipts Due	0.00%		-	-	-	-
Lender 5 Residual Receipts Due  Total Non-MOHCD Residual Receipts Debt Service	0.00%		-	-	-	-
			-	-	-	-
Total Non-Moriod Residual Receipts Debt Gervice						
REMAINDER (Should be zero unless there are distributions						
REMAINDER (Should be zero unless there are distributions below)	1		48,062	48,411	48,581	28,550
REMAINDER (Should be zero unless there are distributions below)  Owner Distributions/Incentive Management Fee	]		<b>48,062</b> 48,062	<b>48,411</b> 48,411	<b>48,581</b> 48,581	<b>28,550</b> 28,550
REMAINDER (Should be zero unless there are distributions below)  Owner Distributions/Incentive Management Fee  Other Distributions/Uses	]					-
REMAINDER (Should be zero unless there are distributions below)  Owner Distributions/Incentive Management Fee  Other Distributions/Uses  Final Balance (should be zero)	]	1.5v Original Capitalized PP = \$221.311				
REMAINDER (Should be zero unless there are distributions below)  Owner Distributions/Incentive Management Fee  Other Distributions/Uses  Final Balance (should be zero)  REPLACEMENT RESERVE - RUNNING BALANCE	]	1.5x Original Capitalized RR = \$221,311	48,062	48,411	48,581	28,550
REMAINDER (Should be zero unless there are distributions below)  Owner Distributions/Incentive Management Fee  Other Distributions/Uses  Final Balance (should be zero)  REPLACEMENT RESERVE - RUNNING BALANCE  Replacement Reserve Starting Balance		1.5x Original Capitalized RR = \$221,311				
REMAINDER (Should be zero unless there are distributions below)  Owner Distributions/Incentive Management Fee  Other Distributions/Uses  Final Balance (should be zero)  REPLACEMENT RESERVE - RUNNING BALANCE  Replacement Reserve Starting Balance  Replacement Reserve Deposits  City Share Replacement Reserve Deposit (Small Sites Only)		1.5x Original Capitalized RR = \$221,311	48,062 - 279,005	48,411 - <b>271,704</b>	48,581 - 284,728	28,550
REMAINDER (Should be zero unless there are distributions below)  Owner Distributions/Incentive Management Fee Other Distributions/Uses Final Balance (should be zero)  REPLACEMENT RESERVE - RUNNING BALANCE  Replacement Reserve Starting Balance  Replacement Reserve Deposits  City Share Replacement Reserve Deposit (Small Sites Only)  Repayment of City Loan from Cash Out (Small Sites Only)		1.5x Original Capitalized RR = \$221,311	48,062 - 279,005	48,411 - <b>271,704</b>	48,581 - 284,728	28,550 - 297,760 22,400 -
REMAINDER (Should be zero unless there are distributions below)  Owner Distributions/Incentive Management Fee  Other Distributions/Uses  Final Balance (should be zero)  REPLACEMENT RESERVE - RUNNING BALANCE  Replacement Reserve Starting Balance  Replacement Reserve Deposits  City Share Replacement Reserve Deposit (Small Sites Only)  Repayment of City Loan from Cash Out (Small Sites Only)  Replacement Reserve Deposits (Non-Operating Account)		1.5x Original Capitalized RR = \$221,311	279,005 22,400	48,411 - 271,704 22,400 -	48,581 - 284,728 22,400 -	28,550 - 297,760 22,400 - 223,784
REMAINDER (Should be zero unless there are distributions below)  Owner Distributions/Incentive Management Fee  Other Distributions/Uses  Final Balance (should be zero)  REPLACEMENT RESERVE - RUNNING BALANCE  Replacement Reserve Starting Balance  Replacement Reserve Deposits  City Share Replacement Reserve Deposit (Small Sites Only)  Repayment of City Loan from Cash Out (Small Sites Only)  Replacement Reserve Deposits (Non-Operating Account)  Replacement Reserve Withdrawals (ideally tied to CNA)		1.5x Original Capitalized RR = \$221,311	48,062 - 279,005	48,411 - <b>271,704</b>	48,581 - 284,728	28,550 - 297,760 22,400 - 223,784 12,564
REMAINDER (Should be zero unless there are distributions below)  Owner Distributions/Incentive Management Fee  Other Distributions/Uses  Final Balance (should be zero)  REPLACEMENT RESERVE - RUNNING BALANCE  Replacement Reserve Starting Balance  Replacement Reserve Deposits  City Share Replacement Reserve Deposit (Small Sites Only)  Repayment of City Loan from Cash Out (Small Sites Only)  Replacement Reserve Deposits (Non-Operating Account)  Replacement Reserve Withdrawals (ideally tied to CNA)			48,062 - 279,005 22,400 - 32,715	271,704 22,400 - 12,317	284,728 22,400 -	28,550 - 297,760 22,400
REMAINDER (Should be zero unless there are distributions below)  Owner Distributions/Incentive Management Fee  Other Distributions/Uses Final Balance (should be zero)  REPLACEMENT RESERVE - RUNNING BALANCE  Replacement Reserve Starting Balance  Replacement Reserve Deposits  City Share Replacement Reserve Deposit (Small Sites Only)  Repayment of City Loan from Cash Out (Small Sites Only)  Replacement Reserve Deposits (Non-Operating Account)  Replacement Reserve Withdrawals (ideally tied to CNA)  Replacement Reserve Interest  RR Running Balance			48,062 - 279,005 22,400 - 32,715 3,014.05	271,704 22,400 - 12,317 2,941.04	284,728 22,400 - 12,440 3,071.28	28,550 - 297,760 22,400 - 223,784 12,564 3,201.60
REMAINDER (Should be zero unless there are distributions below)  Owner Distributions/Incentive Management Fee  Other Distributions/Uses Final Balance (should be zero)  REPLACEMENT RESERVE - RUNNING BALANCE  Replacement Reserve Starting Balance  Replacement Reserve Deposits  City Share Replacement Reserve Deposit (Small Sites Only)  Repayment of City Loan from Cash Out (Small Sites Only)  Replacement Reserve Deposits (Non-Operating Account)  Replacement Reserve Withdrawals (ideally tied to CNA)  Replacement Reserve Interest  RR Running Balance  OPERATING RESERVE - RUNNING BALANCE		1%	48,062 - 279,005 22,400 - 32,715 3,014.05 271,704 \$4,245	271,704 22,400 - 12,317 2,941.04 284,728 \$4,449	284,728 22,400 - 12,440 3,071.28 297,760 \$4,652	28,550 - 297,760 22,400 - 223,784 12,564 3,201.60 534,581 \$8,353
REMAINDER (Should be zero unless there are distributions below)  Owner Distributions/Incentive Management Fee  Other Distributions/Uses Final Balance (should be zero)  REPLACEMENT RESERVE - RUNNING BALANCE  Replacement Reserve Starting Balance  Replacement Reserve Deposits  City Share Replacement Reserve Deposit (Small Sites Only)  Repayment of City Loan from Cash Out (Small Sites Only)  Replacement Reserve Deposits (Non-Operating Account)  Replacement Reserve Withdrawals (ideally tied to CNA)  Replacement Reserve Interest  RR Running Balance  OPERATING RESERVE - RUNNING BALANCE  Operating Reserve Starting Balance		1%	48,062 - 279,005 22,400 - 32,715 3,014.05 271,704	271,704 22,400 - 12,317 2,941.04 284,728	284,728 22,400 - 12,440 3,071.28 297,760	28,550 - 297,760 22,400 - 223,784 12,564 3,201.60 534,581
REMAINDER (Should be zero unless there are distributions below)  Owner Distributions/Incentive Management Fee Other Distributions/Uses Final Balance (should be zero)  REPLACEMENT RESERVE - RUNNING BALANCE  Replacement Reserve Starting Balance Replacement Reserve Deposits City Share Replacement Reserve Deposit (Small Sites Only) Repayment of City Loan from Cash Out (Small Sites Only) Replacement Reserve Deposits (Non-Operating Account) Replacement Reserve Withdrawals (ideally tied to CNA) Replacement Reserve Interest  RR Running Balance  OPERATING RESERVE - RUNNING BALANCE Operating Reserve Starting Balance Operating Reserve Deposits Operating Reserve Withdrawals		1%  RR Balance/Unit	48,062 - 279,005 22,400 - 32,715 3,014.05 271,704 \$4,245  428,616 -	48,411  - 271,704 22,400 - 12,317 2,941.04 284,728 \$4,449 432,902 -	48,581  - 284,728 22,400 - 12,440 3,071.28 297,760 \$4,652  437,231 -	28,550 - 297,760 22,400 - 223,784 12,564 3,201.60 534,581 \$8,353 441,603 -
REMAINDER (Should be zero unless there are distributions below)  Owner Distributions/Incentive Management Fee  Other Distributions/Uses  Final Balance (should be zero)  REPLACEMENT RESERVE - RUNNING BALANCE  Replacement Reserve Starting Balance  Replacement Reserve Deposits  City Share Replacement Reserve Deposit (Small Sites Only)  Repayment of City Loan from Cash Out (Small Sites Only)  Replacement Reserve Deposits (Non-Operating Account)  Replacement Reserve Withdrawals (ideally tied to CNA)  Replacement Reserve Interest  RR Running Balance  OPERATING RESERVE - RUNNING BALANCE  Operating Reserve Starting Balance  Operating Reserve Deposits  Operating Reserve Withdrawals  Operating Reserve Withdrawals		1%	48,062 - 279,005 22,400 - 32,715 3,014.05 271,704 \$4,245  428,616 - 4,286.16	48,411  - 271,704 22,400 - 12,317 2,941.04 284,728 \$4,449  432,902 - 4,329.02	48,581  - 284,728 22,400 - 12,440 3,071.28 297,760 \$4,652  437,231 - 4,372.31	28,550  - 297,760 22,400 - 223,784 12,564 3,201.60 534,581 \$8,353 441,603 - 4,416.03
REMAINDER (Should be zero unless there are distributions below)  Owner Distributions/Incentive Management Fee  Other Distributions/Uses  Final Balance (should be zero)  REPLACEMENT RESERVE - RUNNING BALANCE  Replacement Reserve Starting Balance  Replacement Reserve Deposits  City Share Replacement Reserve Deposit (Small Sites Only)  Repayment of City Loan from Cash Out (Small Sites Only)  Replacement Reserve Deposits (Non-Operating Account)  Replacement Reserve Withdrawals (ideally tied to CNA)  Replacement Reserve Interest  RR Running Balance  OPERATING RESERVE - RUNNING BALANCE  Operating Reserve Starting Balance  Operating Reserve Withdrawals  Operating Reserve Withdrawals  Operating Reserve Withdrawals  Operating Reserve Interest		1%  RR Balance/Unit	48,062  - 279,005 22,400 - 32,715 3,014.05 271,704 \$4,245  428,616 - 4,286.16 432,902	48,411  - 271,704 22,400 - 12,317 2,941.04 284,728 \$4,449  432,902 - 4,329.02 437,231	48,581  - 284,728 22,400 - 12,440 3,071.28 297,760 \$4,652  437,231 - 4,372.31 441,603	28,550  - 297,760 22,400 - 223,784 12,564 3,201.60 534,581 \$8,353 441,603 - 4,416.03 446,019
REMAINDER (Should be zero unless there are distributions below)  Owner Distributions/Incentive Management Fee  Other Distributions/Uses  Final Balance (should be zero)  REPLACEMENT RESERVE - RUNNING BALANCE  Replacement Reserve Starting Balance  Replacement Reserve Deposits  City Share Replacement Reserve Deposit (Small Sites Only)  Repayment of City Loan from Cash Out (Small Sites Only)  Replacement Reserve Deposits (Non-Operating Account)  Replacement Reserve Withdrawals (ideally tied to CNA)  Replacement Reserve Interest  RR Running Balance  OPERATING RESERVE - RUNNING BALANCE  Operating Reserve Starting Balance  Operating Reserve Withdrawals  Operating Reserve Withdrawals  Operating Reserve Interest		1%  RR Balance/Unit	48,062 - 279,005 22,400 - 32,715 3,014.05 271,704 \$4,245  428,616 - 4,286.16	48,411  - 271,704 22,400 - 12,317 2,941.04 284,728 \$4,449  432,902 - 4,329.02	48,581  - 284,728 22,400 - 12,440 3,071.28 297,760 \$4,652  437,231 - 4,372.31	28,550  - 297,760 22,400 - 223,784 12,564 3,201.60 534,581 \$8,353 441,603 - 4,416.03
REMAINDER (Should be zero unless there are distributions below)  Owner Distributions/Incentive Management Fee  Other Distributions/Uses Final Balance (should be zero)  REPLACEMENT RESERVE - RUNNING BALANCE  Replacement Reserve Starting Balance  Replacement Reserve Deposits  City Share Replacement Reserve Deposit (Small Sites Only)  Repayment of City Loan from Cash Out (Small Sites Only)  Replacement Reserve Deposits (Non-Operating Account)  Replacement Reserve Withdrawals (ideally tied to CNA)  Replacement Reserve Interest  RR Running Balance  OPERATING RESERVE - RUNNING BALANCE  Operating Reserve Starting Balance  Operating Reserve Withdrawals  Operating Reserve Withdrawals  Operating Reserve Interest  OR Running Balance  OTHER REQUIRED RESERVE 1 - RUNNING BALANCE		1%  RR Balance/Unit	48,062  - 279,005 22,400 - 32,715 3,014.05 271,704 \$4,245  428,616 - 4,286.16 432,902	48,411  - 271,704 22,400 - 12,317 2,941.04 284,728 \$4,449  432,902 - 4,329.02 437,231	48,581  - 284,728 22,400 - 12,440 3,071.28 297,760 \$4,652  437,231 - 4,372.31 441,603	28,550  - 297,760 22,400 - 223,784 12,564 3,201.60 534,581 \$8,353 441,603 - 4,416.03 446,019
REMAINDER (Should be zero unless there are distributions below)  Owner Distributions/Incentive Management Fee Other Distributions/Uses Final Balance (should be zero)  REPLACEMENT RESERVE - RUNNING BALANCE  Replacement Reserve Starting Balance Replacement Reserve Deposits City Share Replacement Reserve Deposit (Small Sites Only) Repayment of City Loan from Cash Out (Small Sites Only) Replacement Reserve Deposits (Non-Operating Account) Replacement Reserve Withdrawals (ideally tied to CNA) Replacement Reserve Interest  RR Running Balance  OPERATING RESERVE - RUNNING BALANCE  Operating Reserve Deposits Operating Reserve Withdrawals Operating Reserve Unterest  OR Running Balance  OTHER REQUIRED RESERVE 1 - RUNNING BALANCE Other Reserve 1 Starting Balance Other Reserve 1 Deposits		1%  RR Balance/Unit	48,062  - 279,005 22,400 - 32,715 3,014.05 271,704 \$4,245  428,616 - 4,286.16 432,902	48,411  - 271,704 22,400 - 12,317 2,941.04 284,728 \$4,449  432,902 - 4,329.02 437,231	48,581  - 284,728 22,400 - 12,440 3,071.28 297,760 \$4,652  437,231 - 4,372.31 441,603	28,550  - 297,760 22,400 - 223,784 12,564 3,201.60 534,581 \$8,353 441,603 - 4,416.03 446,019
REMAINDER (Should be zero unless there are distributions below)  Owner Distributions/Incentive Management Fee Other Distributions/Uses Final Balance (should be zero)  REPLACEMENT RESERVE - RUNNING BALANCE  Replacement Reserve Starting Balance Replacement Reserve Deposits City Share Replacement Reserve Deposit (Small Sites Only) Repayment of City Loan from Cash Out (Small Sites Only) Replacement Reserve Deposits (Non-Operating Account) Replacement Reserve Withdrawals (ideally tied to CNA) Replacement Reserve Interest  RR Running Balance  OPERATING RESERVE - RUNNING BALANCE  Operating Reserve Starting Balance  Operating Reserve Withdrawals Operating Reserve Unterest  OR Running Balance  OTHER REQUIRED RESERVE 1 - RUNNING BALANCE  Other Reserve 1 Starting Balance  Other Reserve 1 Deposits  Other Reserve 1 Withdrawals		1%  RR Balance/Unit	48,062  - 279,005 22,400 - 32,715 3,014.05 271,704 \$4,245  428,616 - 4,286.16 432,902	48,411  - 271,704 22,400 - 12,317 2,941.04 284,728 \$4,449  432,902 - 4,329.02 437,231	48,581  - 284,728 22,400 - 12,440 3,071.28 297,760 \$4,652  437,231 - 4,372.31 441,603	28,550  - 297,760 22,400 - 223,784 12,564 3,201.60 534,581 \$8,353 441,603 - 4,416.03 446,019
REMAINDER (Should be zero unless there are distributions below)  Owner Distributions/Incentive Management Fee Other Distributions/Uses Final Balance (should be zero)  REPLACEMENT RESERVE - RUNNING BALANCE Replacement Reserve Starting Balance Replacement Reserve Deposits City Share Replacement Reserve Deposit (Small Sites Only) Repayment of City Loan from Cash Out (Small Sites Only) Replacement Reserve Deposits (Non-Operating Account) Replacement Reserve Withdrawals (ideally tied to CNA) Replacement Reserve Interest  RR Running Balance  OPERATING RESERVE - RUNNING BALANCE Operating Reserve Starting Balance Operating Reserve Withdrawals Operating Reserve Unterest  OR Running Balance  OTHER REQUIRED RESERVE 1 - RUNNING BALANCE Other Reserve 1 Starting Balance Other Reserve 1 Deposits Other Reserve 1 Withdrawals Other Reserve 1 Withdrawals Other Reserve 1 Interest	DR Balance as	1%  RR Balance/Unit	48,062  - 279,005 22,400 - 32,715 3,014.05 271,704 \$4,245  428,616 - 4,286.16 432,902	48,411  - 271,704 22,400 - 12,317 2,941.04 284,728 \$4,449  432,902 - 4,329.02 437,231	48,581  - 284,728 22,400 - 12,440 3,071.28 297,760 \$4,652  437,231 - 4,372.31 441,603	28,550  - 297,760 22,400 - 223,784 12,564 3,201.60 534,581 \$8,353 441,603 - 4,416.03 446,019
REMAINDER (Should be zero unless there are distributions below)  Owner Distributions/Incentive Management Fee Other Distributions/Uses Final Balance (should be zero)  REPLACEMENT RESERVE - RUNNING BALANCE  Replacement Reserve Starting Balance Replacement Reserve Deposits City Share Replacement Reserve Deposit (Small Sites Only) Repayment of City Loan from Cash Out (Small Sites Only) Replacement Reserve Deposits (Non-Operating Account) Replacement Reserve Withdrawals (ideally tied to CNA) Replacement Reserve Interest  RR Running Balance  OPERATING RESERVE - RUNNING BALANCE Operating Reserve Starting Balance Operating Reserve Withdrawals Operating Reserve Unterest  OR Running Balance  OTHER REQUIRED RESERVE 1 - RUNNING BALANCE Other Reserve 1 Starting Balance Other Reserve 1 Deposits Other Reserve 1 Withdrawals Other Reserve 1 Interest  Other Required Reserve 1 Running Balance	DR Balance as	1%  RR Balance/Unit	48,062  - 279,005 22,400 - 32,715 3,014.05 271,704 \$4,245  428,616 - 4,286.16 432,902	48,411  - 271,704 22,400 - 12,317 2,941.04 284,728 \$4,449  432,902 - 4,329.02 437,231	48,581  - 284,728 22,400 - 12,440 3,071.28 297,760 \$4,652  437,231 - 4,372.31 441,603	28,550  - 297,760 22,400 - 223,784 12,564 3,201.60 534,581 \$8,353 441,603 - 4,416.03 446,019
REMAINDER (Should be zero unless there are distributions below)  Owner Distributions/Incentive Management Fee Other Distributions/Uses Final Balance (should be zero)  REPLACEMENT RESERVE - RUNNING BALANCE  Replacement Reserve Starting Balance Replacement Reserve Deposits City Share Replacement Reserve Deposit (Small Sites Only) Replacement Reserve Deposits (Non-Operating Account) Replacement Reserve Deposits (Non-Operating Account) Replacement Reserve Withdrawals (ideally tied to CNA) Replacement Reserve Interest  RR Running Balance  OPERATING RESERVE - RUNNING BALANCE  Operating Reserve Starting Balance  Operating Reserve Withdrawals Operating Reserve Interest  OR Running Balance  OTHER REQUIRED RESERVE 1 - RUNNING BALANCE  Other Reserve 1 Deposits Other Reserve 1 Deposits Other Reserve 1 Interest  Other Reserve 1 Interest  Other Reserve 1 Interest  Other Reserve 1 Running Balance  Other Reserve 1 Interest  Other Reserve 1 Running Balance	DR Balance as	1%  RR Balance/Unit	48,062  - 279,005 22,400 - 32,715 3,014.05 271,704 \$4,245  428,616 - 4,286.16 432,902	48,411  - 271,704 22,400 - 12,317 2,941.04 284,728 \$4,449  432,902 - 4,329.02 437,231	48,581  - 284,728 22,400 - 12,440 3,071.28 297,760 \$4,652  437,231 - 4,372.31 441,603	28,550  - 297,760 22,400 - 223,784 12,564 3,201.60 534,581 \$8,353 441,603 - 4,416.03 446,019
REMAINDER (Should be zero unless there are distributions below)  Owner Distributions/Incentive Management Fee Other Distributions/Uses Final Balance (should be zero)  REPLACEMENT RESERVE - RUNNING BALANCE  Replacement Reserve Starting Balance Replacement Reserve Deposits City Share Replacement Reserve Deposit (Small Sites Only) Replacement Reserve Deposits (Non-Operating Account) Replacement Reserve Withdrawals (ideally tied to CNA) Replacement Reserve Interest  RR Running Balance  OPERATING RESERVE - RUNNING BALANCE Operating Reserve Starting Balance Operating Reserve Withdrawals Operating Reserve Interest  OR Running Balance  OTHER REQUIRED RESERVE 1 - RUNNING BALANCE Other Reserve 1 Deposits Other Reserve 1 Deposits Other Reserve 1 Interest  Other Reserve 1 Interest  Other Reserve 1 Interest  Other Reserve 1 Interest  Other Reserve 2 Starting Balance  OTHER RESERVE 2 - RUNNING BALANCE Other Reserve 2 Starting Balance	DR Balance as	1%  RR Balance/Unit	48,062  - 279,005 22,400 - 32,715 3,014.05 271,704 \$4,245  428,616 - 4,286.16 432,902	48,411  - 271,704 22,400 - 12,317 2,941.04 284,728 \$4,449  432,902 - 4,329.02 437,231	48,581  - 284,728 22,400 - 12,440 3,071.28 297,760 \$4,652  437,231 - 4,372.31 441,603	28,550  - 297,760 22,400 - 223,784 12,564 3,201.60 534,581 \$8,353 441,603 - 4,416.03 446,019
REMAINDER (Should be zero unless there are distributions below)  Owner Distributions/Incentive Management Fee Other Distributions/Uses Final Balance (should be zero)  REPLACEMENT RESERVE - RUNNING BALANCE  Replacement Reserve Starting Balance Replacement Reserve Deposits City Share Replacement Reserve Deposit (Small Sites Only) Replacement Reserve Deposits (Non-Operating Account) Replacement Reserve Deposits (Non-Operating Account) Replacement Reserve Withdrawals (ideally tied to CNA) Replacement Reserve Interest  RR Running Balance  OPERATING RESERVE - RUNNING BALANCE  Operating Reserve Starting Balance  Operating Reserve Withdrawals Operating Reserve Interest  OR Running Balance  OTHER REQUIRED RESERVE 1 - RUNNING BALANCE  Other Reserve 1 Deposits Other Reserve 1 Deposits Other Reserve 1 Interest  Other Reserve 1 Interest  Other Reserve 1 Interest  Other Reserve 1 Running Balance  Other Reserve 1 Interest  Other Reserve 1 Running Balance	DR Balance as	1%  RR Balance/Unit	48,062  - 279,005 22,400 - 32,715 3,014.05 271,704 \$4,245  428,616 - 4,286.16 432,902	48,411  - 271,704 22,400 - 12,317 2,941.04 284,728 \$4,449  432,902 - 4,329.02 437,231	48,581  - 284,728 22,400 - 12,440 3,071.28 297,760 \$4,652  437,231 - 4,372.31 441,603	28,550  - 297,760 22,400 - 223,784 12,564 3,201.60 534,581 \$8,353 441,603 - 4,416.03 446,019
REMAINDER (Should be zero unless there are distributions below)  Owner Distributions/Incentive Management Fee Other Distributions/Uses Final Balance (should be zero)  REPLACEMENT RESERVE - RUNNING BALANCE  Replacement Reserve Starting Balance Replacement Reserve Deposits City Share Replacement Reserve Deposit (Small Sites Only) Repayment of City Loan from Cash Out (Small Sites Only) Replacement Reserve Deposits (Non-Operating Account) Replacement Reserve Withdrawals (ideally tied to CNA) Replacement Reserve Interest  RR Running Balance  OPERATING RESERVE - RUNNING BALANCE Operating Reserve Starting Balance Operating Reserve Deposits Operating Reserve Withdrawals Operating Reserve Interest  OR Running Balance  OTHER REQUIRED RESERVE 1 - RUNNING BALANCE Other Reserve 1 Deposits Other Reserve 1 Deposits Other Reserve 1 Interest  Other Reserve 1 Interest  Other Reserve 1 Interest  Other Reserve 2 Starting Balance OTHER RESERVE 2 - RUNNING BALANCE Other Reserve 2 Starting Balance	DR Balance as	1%  RR Balance/Unit	48,062  - 279,005 22,400 - 32,715 3,014.05 271,704 \$4,245  428,616 - 4,286.16 432,902	48,411  - 271,704 22,400 - 12,317 2,941.04 284,728 \$4,449  432,902 - 4,329.02 437,231	48,581  - 284,728 22,400 - 12,440 3,071.28 297,760 \$4,652  437,231 - 4,372.31 441,603	28,550  - 297,760 22,400 - 223,784 12,564 3,201.60 534,581 \$8,353 441,603 - 4,416.03 446,019

4 of 4

629 Post	Small Site	s Project																		
Total # Units:	: <b>64</b>	Year 1	Year 2	Year 3	Year 4	Year 5	Year 6	Year 7	Year 8	Year 9	Year 10	Year 11	Year 12	Year 13	Year 14	Year 15	Year 16	Year 17	Year 18	Year 19
		rear r	Tour 2	rear o	rear +	rear o	rear o	rour r	Tour o	rear 5	rear ro	Tour TT	Tour 12	1001 10	Tour 14	1001 10	l rear ro	rear 17	1001 10	1001 10
		2025	2026	2027	2028	2029	2030	2031	2032	2033	2034	2035	2036	2037	2038	2039	2040	2041	2042	2043
	% annual																			
INCOME Residential - Tenant Rents	increase 2.5%	<b>Total</b> 74,016	<b>Total</b> 75,866	<b>Total</b> 77,763	<b>Total</b> 79,707	<b>Total</b> 81,700	<b>Total</b> 83,742	<b>Total</b> 85,836	<b>Total</b> 87,982	<b>Total</b> 90,181	<b>Total</b> 92,436	<b>Total</b> 94,747	<b>Total</b> 97,115	<b>Total</b> 99,543	<b>Total</b> 102,032	<b>Total</b> 104,583	<b>Total</b> 107,197	<b>Total</b> 109,877	<b>Total</b> 112,624	<b>Total</b> 115,440
Residential - Tenant Assistance Payments (Non-LOSP)	2.5%	1,596,576	1,636,490	1,677,403	1,719,338	1,762,321	1,806,379	1,851,539	1,897,827	1,945,273	1,993,905	2,043,752	2,094,846	2,147,217	2,200,898	2,255,920	2,312,318	2,370,126	2,429,379	2,490,114
Commercial Space Other Income	2.5%	36,012	36,912	37,835	38,781	39,751	40,744	41,763	42,807	43,877	44,974	46,098	47,251	48,432	49,643	50,884	52,156 -	53,460	54,797 -	56,166
Vacancy Loss - Residential - Tenant Rents  Gross Potential Income	n/a	<b>1,713,052</b> (7,402)	<b>1,755,878</b> (7,587)	<b>1,799,775</b> (7,776)	<b>1,844,770</b> (7,971)	<b>1,890,889</b> (8,170)	<b>1,938,161</b> (8,374)	<b>1,986,615</b> (8,584)	<b>2,036,281</b> (8,798)	<b>2,087,188</b> (9,018)	<b>2,139,367</b> (9,244)	<b>2,192,851</b> (9,475)	<b>2,247,673</b> (9,712)	<b>2,303,864</b> (9,954)	<b>2,361,461</b> (10,203)	<b>2,420,498</b> (10,458)	<b>2,481,010</b> (10,720)	<b>2,543,035</b> (10,988)	<b>2,606,611</b> (11,262)	<b>2,671,776</b> (11,544)
Vacancy Loss - Residential - Tenant Assistance Payments	n/a	(159,658)	(163,649)	(167,740)	(171,934)	(176,232)	(180,638)	(185,154)	(189,783)	(194,527)	(199,390)	(204,375)	(209,485)	(214,722)	(220,090)	(225,592)	(231,232)	(237,013)	(242,938)	(249,011)
Vacancy Loss - Commercial EFFECTIVE GROSS INCOME	n/a	(7,202) <b>1,538,790</b>	(7,382) <b>1,577,260</b>	(7,567) <b>1,616,692</b>	(7,756) <b>1,657,109</b>	(7,950) <b>1,698,537</b>	(8,149) <b>1,741,000</b>	(8,353) <b>1,784,525</b>	(8,561) <b>1,829,138</b>	(8,775) <b>1,874,867</b>	(8,995) <b>1,921,738</b>	(9,220) <b>1,969,782</b>	(9,450) <b>2,019,026</b>	(9,686) <b>2,069,502</b>	(9,929) <b>2,121,240</b>	(10,177) <b>2,174,271</b>	(10,431) <b>2,228,627</b>	(10,692) <b>2,284,343</b>	(10,959) <b>2,341,452</b>	(11,233) <b>2,399,988</b>
OPERATING EXPENSES																				
Management	3.5%	156,240	161,708	167,368	173,226	179,289	185,564	192,059	198,781	205,738	212,939	220,392	228,106	236,089	244,352	252,905	261,757	270,918	280,400	290,214
Salaries/Benefits Administration	3.5% 3.5%	257,400 20,000	266,409 20,700	275,733 21,425	285,384 22,174	295,372 22,950	305,710 23,754	316,410 24,585	327,485 25,446	338,947 26,336	350,810 27,258	363,088 28,212	375,796 29,199	388,949 30,221	402,562 31,279	416,652 32,374	431,235 33,507	446,328 34,680	461,949 35,894	478,118 37,150
Utilities Taxes and Licenses	3.5% 3.5%	160,000 50,120	165,600 51,874	171,396 53,690	177,395 55,569	183,604 57,514	190,030 59,527	196,681 61,610	203,565 63,767	210,689 65,998	218,064 68,308	225,696 70,699	233,595 73,174	241,771 75,735	250,233 78,385	258,991 81,129	268,056 83,968	277,438 86,907	287,148 89,949	297,198 93,097
Insurance	3.5%	150,000	155,250	160,684	166,308	172,128	178,153	184,388	190,842	197,521	204,435	211,590	218,995	226,660	234,593	242,804	251,302	260,098	269,201	278,623
Maintenance & Repair Supportive Services	3.5% 3.5%	130,000	134,550	139,259	144,133	149,178	154,399	159,803	165,396	171,185 -	177,177 -	183,378	189,796 -	196,439	203,314	210,430	217,795	225,418	233,308	241,474
Commercial Expenses		-	-	-	-	-	-	-	-	-	-	-	-	-	-	-	-	-	-	
TOTAL OPERATING EXPENSES  PUPA (w/o Reserves/GL Base Rent/Bond Fees)	<u>)</u> , .	923,760 <i>14,434</i>	956,092	989,555	1,024,189	1,060,036	1,097,137	1,135,537	1,175,281	1,216,416	1,258,990	1,303,055	1,348,662	1,395,865	1,444,720	1,495,285	1,547,620	1,601,787	1,657,849	1,715,874
Reserves/Ground Lease Base Rent/Bond Fees Ground Lease Base Rent		0	0	0	0	0	0	0	0	0	0	0	0	0	0	0	0	0	0	0
Bond Monitoring Fee Replacement Reserve Deposit	-	5,000 22,400	5,000 22,400	5,000 22,400	5,000 22,400	5,000 22,400	5,000 22,400	5,000 22,400	5,000 22,400											
Operating Reserve Deposit	1	0	0	0	0	0	0	0	0	0	0	0	0	0	0	0	0	0	0	0
Other Required Reserve 1 Deposit Other Required Reserve 2 Deposit	-	0	0	0	0	0	0	0	0	0	0	0	0	0	0	0	0	0	0	0
Required Reserve Deposit/s, Commercial Sub-total Reserves/Ground Lease Base Rent/Bond Fees		27,400	0 <b>27,400</b>	27,400	27,400	27,400	27,400	27,400	27,400	27,400	0 <b>27,400</b>	0 <b>27,400</b>	<u>0</u> <b>27,400</b>							
TOTAL OPERATING EXPENSES (w/ Reserves/GL Base Rent/ Bond Fees)		951,160	983,492	1,016,955	1,051,589	1,087,436	1.124.537	1.162.937	1,202,681	1.243.816	1,286,390	1.330.455	1.376.062	1,423,265	•	1,522,685	1.575.020	1,629,187	1,685,249	1,743,274
PUPA (w/ Reserves/GL Base Rent/Bond Fees) NET OPERATING INCOME (INCOME minus OP EXPENSES)	)	<i>14,862</i> 587,630	593,769	599,737	605,520	611,101	616,463	621,588	626,458	631,051	635,348	639,327	642,965	646,237	649,120	651,585	653,607	655,156	656,202	656,714
DEBT SERVICE/MUST PAY PAYMENTS ("hard debt"/amortized loans) Hard Debt - First Lender	] .	382,029	382,029	382,029	382,029	382,029	382,029	382,029	382,029	382,029	382,029	382,029	382,029	382,029	382,029	382,029	382,029	382,029	382,029	382,029
Hard Debt - Second Lender (HCD Program 0.42% pymt, or other 2nd Lender) Hard Debt - Third Lender (Other HCD Program, or other 3rd Lender)	]	128,941	128,941	128,941	128,941	128,941	128,941	128,941	128,941	128,941	128,941	128,941	128,941	128,941	128,941	128,941	128,941	128,941	128,941	128,941
Hard Debt - Fourth Lender	] :	-	-	-	-	-	-	-	-	-	-	-	-	-	-	-	-	-	-	-
Commercial Hard Debt Service  TOTAL HARD DEBT SERVICE		510,970	510,970	510,970	510,970	510,970	510,970	510,970	510,970	510,970	510,970	510,970	510,970	510,970	510,970	510,970	510,970	510,970	510,970	510,970
CASH FLOW (NOI minus DEBT SERVICE)		76,661	82,799	88,767	94,550	100,131	105,493	110,618	115,488	120,081	124,378	128,357	131,995	135,267	138,150	140,615	142,637	144,186	145,232	145,744
USES OF CASH FLOW BELOW (This row also shows DSCR.) USES THAT PRECEDE MOHCD DEBT SERVICE IN WATERFALL	DSCR:	1.15	1.162	1.174	1.185	1.196	1.206	1.216	1.226	1.235	1.243	1.251	1.258	1.265	1.27	1.275	1.279	1.282	1.284	1.285
Deferred Developer Fee (Enter amt <= Max Fee from row 131)		38,325	41,399	44,383	47,275	50,065	52,747	55,309	57,744	32,752	-	-	-	-	-	-	-	-	-	-
"Below-the-line" Asset Mgt fee (uncommon in new projects, see policy)  Partnership Management Fee (see policy for limits)	3.5% 3.5%	<u>-</u>	-	-	-	-	-	-	-	-	-	-	-	-	<u>-</u>	-	-	-	-	
Investor Service Fee (aka "LP Asset Mgt Fee") (see policy for limits)  Other Payments			-	-	-	-	-	-	-	-		-		-	-	-	-	-	-	-
Non-amortizing Loan Pmnt - Lender 1	] :	-	-	-	-	-	-	-	-	-	-	-	-	-	-	-	-	-	-	-
Non-amortizing Loan Pmnt - Lender 2  TOTAL PAYMENTS PRECEDING MOHCD	」 . `	38,325	41,399	44,383	47,275	50,065	52,747	55,309	57,744	32,752	-	-	-	-	-	-	-	-	-	<del>-</del>
RESIDUAL RECEIPTS (CASH FLOW minus PAYMENTS PRECEDING MOHCD)		38,336	41,399	44,383	47,275	50,065	52,747	55,309	57,744	87,329	124,378	128,357	131,995	135,267	138,150	140,615	142,637	144,186	145,232	145,744
Does Project have a MOHCD Residual Receipt Obligation?	Yes	,	,	,	, -	,	,	,	- ,	,	,	7.	,,,,,,,,,,,,,,,,,,,,,,,,,,,,,,,,,,,,,,,		,	2,2	,	,	, ,	-,
Will Project Defer Developer Fee?	Yes																			
	50% / 50% Dist. Soft																			
MOHCD RESIDUAL RECEIPTS DEBT SERVICE  MOHCD Residual Receipts Amount Due	Debt Loans 100.00%	38,336	41,399	44,383	47,275	50,065	52,747	55,309	57,744	87,329	82,919	85,571	87,997	90,178	92,100	93,744	95,091	96,124	96,821	97,162
Proposed MOHCD Residual Receipts Amount to Loan Repayment	33.3370	507,031	-	44,383		-	J=,1 T1	-	·-	-	· <b>-</b>	-	87,997	90,178	-	-	´-	-	-	-
Proposed MOHCD Residual Receipts Amount to Residual Ground Lease Proposed MOHCD Residual Receipts Amount to Replacement Reserve		38,336	41,399	-	-	-	-	-	-	-	- 82,919	- 85,571	-	-	-	93,744	-	-	-	<u>-</u>
REMAINING BALANCE AFTER MOHCD RESIDUAL RECEIPTS DEBT SERVICE		-	-	-	-	-	-	-	-	-	41,459	42,786	43,998	45,089	46,050	46,872	47,546	48,062	48,411	48,581
NON-MOHCD RESIDUAL RECEIPTS DEBT SERVICE HCD Residual Receipts Amount Due	0.000/																			
Lender 4 Residual Receipts Due	0.00% 0.00%	-	-	-	-	-	-	-	-	-	-	-	-	-	-	-	-	-	-	<u>-</u>
Lender 5 Residual Receipts Due  Total Non-MOHCD Residual Receipts Debt Service	0.00%	-	-	-	-	-	-	-	-	-	-	-	-	-	-	-	-	-	-	- <u>-</u>
·											44 450	40 700	40.000	45.000	40.050	40.070	47 F 40	40.000	40 444	40 504
REMAINDER (Should be zero unless there are distributions below)  Owner Distributions/Incentive Management Fee	] .	-	<u>-</u>	<u> </u>	<u> </u>	<u> </u>	<u>-</u>	<u>-</u>	<u>-</u>	<u>-</u>	<b>41,459</b> 41,459	<b>42,786</b> 42,786	<b>43,998</b> 43,998	<b>45,089</b> 45,089	<b>46,050</b> 46,050	<b>46,872</b> 46,872	<b>47,546</b> 47,546	<b>48,062</b> 48,062	<b>48,411</b> 48,411	<b>48,581</b> 48,581
Other Distributions/Uses Final Balance (should be zero)	]	-	-	-		-	-	-	-	-	-	-	-	-	-	-	-	-	-	-
· · · · · · · · · · · · · · · · · · ·		402.040	245 500	E40 450	E40 075	E00 004		400 700	E40.000	E00 000		407 500	202 572	250 200	240.000		270 005	074 704	204 700	207 700
RR Running Balance OR Running Balance	•	163,040 369,188	215,509 372,880	516,456 376,608	518,075 380,375	508,834 384,178	497,239 388,020	499,783 391,900	513,038 395,819	528,232 399,777	130,257 403,775	197,502 407,813	293,579 411,891	250,289 416,010	249,923 420,170	177,801 424,372	279,005 428,616	271,704 432,902	284,728 437,231	297,760 441,603
Other Required Reserve 1 Running Balance Other Required Reserve 2 Running Balance		-	-	-	-	-	-	-	-	-	-	-	-	-	-	-	-	-	-	-
· ·	-																			
Developer Fee Starting Balance	]	420,000	381,675	340,276	295,892	248,617	198,552	145,805	90,496	32,752	0	0	0	0	0	0	0	0	0	0
Deferred Developer Fee Earned in Year	]	38,325	41,399	44,383	47,275	50,065	52,747	55,309	57,744	32,752	-	-	-	-	-	-	-	-	-	

629 Post Small Sites Project

Total # Units: 64

		Year 1	Year 2	Year 3	Year 4	Year 5	Year 6	Year 7	Year 8	Year 9	Year 10	Year 11	Year 12	Year 13	Year 14	Year 15	Year 16	Year 17	Year 18	Year 19
																			1	
		2025	2026	2027	2028	2029	2030	2031	2032	2033	2034	2035	2036	2037	2038	2039	2040	2041	2042	2043
	% annu	al																	1	
INCOME	increas	e Total	Total	Total	Total	Total	Total	Total	Total	Total	Total	Total	Total	Total	Total	Total	Total	Total	Total	Total
	Developer Fee Remaining Balance	381,675	340,276	295,892	248,617	198,552	145,805	90,496	32,752	0	0	0	0	0	0	0	0	0	0	0

629 Post Small Site Total # Units: 64

Total # Units:	64	
		Year 20
		2044
	% annual	2011
INCOME	increase	Total
Residential - Tenant Rents	2.5%	118,326
Residential - Tenant Assistance Payments (Non-LOSP)  Commercial Space	2.5% 2.5%	2,552,367 57,571
Other Income	2.576	-
Gross Potential Income		2,738,571
Vacancy Loss - Residential - Tenant Rents	n/a	(11,833)
Vacancy Loss - Residential - Tenant Assistance Payments Vacancy Loss - Commercial	n/a n/a	(255,237) (11,514)
EFFECTIVE GROSS INCOME	.,,	2,459,988
ODED ATING EVENING		
Management	3.5%	300,372
Salaries/Benefits	3.5%	494,852
Administration	3.5%	38,450
Utilities Taxes and Licenses	3.5% 3.5%	307,600 96,356
Insurance	3.5%	288,375
Maintenance & Repair	3.5%	249,925
Supportive Services	3.5%	-
Commercial Expenses		-
TOTAL OPERATING EXPENSES		1,775,930
PUPA (w/o Reserves/GL Base Rent/Bond Fees)	· -	
Reserves/Ground Lease Base Rent/Bond Fees Ground Lease Base Rent		0
Bond Monitoring Fee		5,000
Replacement Reserve Deposit		22,400
Operating Reserve Deposit Other Required Reserve 1 Deposit		0
Other Required Reserve 2 Deposit		0
Required Reserve Deposit/s, Commercial		0
Sub-total Reserves/Ground Lease Base Rent/Bond Fees		27,400
TOTAL OPERATING EXPENSES (w/ Reserves/GL Base Rent/ Bond Fees)		1,803,330
PUPA (w/ Reserves/GL Base Rent/Bond Fees)		
NET OPERATING INCOME (INCOME minus OP EXPENSES)		656,658
DEBT SERVICE/MUST PAY PAYMENTS ("hard debt"/amortized loans)		
Hard Debt - First Lender		571,007
Hard Debt - Second Lender (HCD Program 0.42% pymt, or other 2nd Lender)	-	-
Hard Debt - Third Lender (Other HCD Program, or other 3rd Lender) Hard Debt - Fourth Lender	-	
Commercial Hard Debt Service	-	-
TOTAL HARD DEBT SERVICE		571,007
CASH FLOW (NOI minus DEBT SERVICE)		85,651
USES OF CASH FLOW BELOW (This row also shows DSCR.)	DSCR:	1.15
USES THAT PRECEDE MOHCD DEBT SERVICE IN WATERFALL	DSCR:	1.15
Deferred Developer Fee (Enter amt <= Max Fee from row 131)	•	-
"Below-the-line" Asset Mgt fee (uncommon in new projects, see policy)	3.5%	-
Partnership Management Fee (see policy for limits) Investor Service Fee (aka "LP Asset Mgt Fee") (see policy for limits)	3.5%	<u>-</u>
Other Payments		-
Non-amortizing Loan Pmnt - Lender 1	-	-
Non-amortizing Loan Pmnt - Lender 2  TOTAL PAYMENTS PRECEDING MOHCD	·	<u> </u>
TOTAL LA IMENTO L'ACCEDING MONOD		
RESIDUAL RECEIPTS (CASH FLOW minus PAYMENTS PRECEDING MOHCD)		85,651
D. D. C. MOUOD D. C. LD. C. COLE. C. O.		
Does Project have a MOHCD Residual Receipt Obligation? Will Project Defer Developer Fee?	Yes Yes	
	50% / 50%	
	Dist. Soft	
MOHCD RESIDUAL RECEIPTS DEBT SERVICE  MOHCD Residual Receipts Amount Due	Debt Loans 100.00%	57,101
Proposed MOHCD Residual Receipts Amount to Loan Repayment	100.0076	-
Proposed MOHCD Residual Receipts Amount to Residual Ground Lease		-
Proposed MOHCD Residual Receipts Amount to Replacement Reserve  REMAINING BALANCE AFTER MOHCD RESIDUAL RECEIPTS DEBT SERVICE		- 20 EEO
REMAINING BALANCE AFTER MONCO RESIDUAL RECEIFTS DEBT SERVICE		28,550
NON-MOHCD RESIDUAL RECEIPTS DEBT SERVICE		
HCD Residual Receipts Amount Due	0.00% 0.00%	-
Lender 4 Residual Receipts Due Lender 5 Residual Receipts Due	0.00%	-
Total Non-MOHCD Residual Receipts Debt Service	0.0070	-
DEMAINDED (Charlette and a series of the ser		00 ===
REMAINDER (Should be zero unless there are distributions below)  Owner Distributions/Incentive Management Fee	-	<b>28,550</b> 28,550
Other Distributions/Uses	-	-
Final Balance (should be zero)	•	-
DD Domina Deleve		E24 E04
RR Running Balance OR Running Balance		534,581 446,019
Other Required Reserve 1 Running Balance		-
Other Required Reserve 2 Running Balance		-
DEFERRED DEVELOPER FEE - RUNNING BALANCE		
Developer Fee Starting Balance	_	0
Deferred Developer Fee Earned in Year	١ .	-

MOHCD Proforma - 20 Year Cash Flow Summary

3 of 4

629 Post	Small Site
	Total # Units: 64
	Year 20
	2044
INCOME	% annual increase <b>Total</b>

Developer Fee Remaining Balance


TOAL DEVEL	OPER FEE BREAK	DOWN	
RESIDENTIAL DEVELOPER FEE	Fee Percentage	Amount	Comments
Project Management Fee available during predevelopment and construction:			
Project Management Fee available at risk (the "At Risk Fee"):			
Additional Project Management Fee that is available at risk (the "At Risk Fee") to large projects over 100			\$10K per unit over 100 units allowed. If taking + \$1.1MM at risk fee for large
units:			projects, Sponsor to provide analysis that additional fee does not increase MOHCD loan.
General Partner Equity			Minimum \$500K. +\$500k encouraged.
Deferred Developer Fee			Deferred fee allowed when distribution changed to 50% and taking higher fee
			doesn't increase MOHCD's loan (see analysis below.)
TOTAL RESIDENTIAL DEVELOPER FEE	0%	\$0	
TOTAL COMMERCIAL DEVELOPER FEE			
TOTAL DEVELOPER FEE IN DEVELOPMENT BUDGET			
		0.2	

DISBURSEMENT MILESTON	NES FOR CASH-O		EE
Milestones for Disbursement for Residential Developer Fee payable for Project Management and At- Risk Fee	Fee Percentage	Amount Paid at Milestone	Comments
Project Management Fee: Acquisition/Predev	15%	\$0	Gray areas show the totals in the MOHCD Developer Fee Policy
Project Management Fee: Predev with no more than 35% of total Project Management Fee to be disbursed prior to construction closing (see breakdown below)	35%		Gray areas show the totals in the MOHCD Developer Fee Policy
Proj Mgt Fee portion 1 of 3: Predevelopment - Close of predevelopment financing	15%	\$0	This amount will be part of this predev request and in the Developer Fee Agreement.
Proj Mgt Fee portion 2 of 3:Predevelopment - Submission of HCD funding application	10%	\$0	This amount will be part of this predev request and in the Developer Fee Agreement.
Proj Mgt Fee portion 3 of 3: Predevelopment - Submission of joint CDLAC and TCAC application	10%	\$0	This amount will be part of this predev request and in the Developer Fee Agreement.
Project Management Fee: At Construction Closing	20%	\$0	These amounts are shown for possible disbursement of the overall project developer fee.
Project Management Fee: During Construction (disbursed upon request depending on % of construction completion) or Completion of Construction	20%	\$0	Same as above.
<b>Project Management:</b> Project Close-Out - Placed-In-Service application; 100% lease-up; City approval of sponsor's project completion report and documents; and City acceptance of final cost certification.	10%	\$0	Same as above.
TOTAL PROJECT MANAGEMENT FEE	100%	\$0	
At Risk Fee: 95% Leased Up and Draft Cost Certification	20%	\$0	
At Risk Fee: Permanent Loan Closing/Conversion (Final Cost Certification)	50%	\$0	These amounts are shown for possible disbursement of the overall project.
At Risk Fee: Project Close Out (See Project Management Project Close-Out milestone activities)	30%	\$0	
TOTAL AT-RISK FEE	100%	\$0	
Milestones for Disbursement Payable for Commercial Developer Fee	Fee Percentage	Amount Paid at Milestone	Comments
At completion of condominium subdivision mapping	25%	\$0	
Executed LOI with commercial tenant	25%	\$0	
Executed lease with commercial tenant	25%	\$0	Conditional and will not be paid no earlier than TCO.
Occupancy by commercial tenant provider	25%	\$0	
TOTAL COMMERCIAL DEVELOPER FEE	100%	\$0	See MOHCD Commercial Underwriting Guidelines for Total Allowed Commercial Developer Fee: http://sfmohcd.org/documents-reports-and-forms

#### ADDITIONAL DEVELOPER FEE ANALYSIS ON MOHCD/OCII GAP LOAN RESIDENTIAL DEVELOPER FEE Comments Amount Additional Project Management Fee that is available at risk (the "At Risk Fee") to large projects over 100 \$0 General Partner Equity \$0 Deferred Developer Fee \$0 \$0 SUBTOTAL OF RESIDENTIAL DEVELOPER FEE Credit Rate 4.00% Pay-In N/A QCT/DDA 100% Tax Credit Equity #VALUE! Tax Credit Delivery Years 10 #VALUE! ADDITIONAL EQUITY GENERATED NET PRESENT VALUE OF CASH FLOW LOSS Amount Comments \$420,000 10 Year Surplus Cash (no developer fee) Developer fee Generated through Year 11 \$420,000 Upon Full Payment of Deferred Developer Fee - Surplus Cash Flow Split 66% \$277,200 Deferred Developer Fee - Surplus Cash Flow Split 50% \$210,000 Loss of Residual Recelpts to MOHCD \$67,200 \$67,177 NET PRESENT VALUE OF CASH FLOW LOSS Additional Equity generated after paying for additional developer fee and loss of cash flow #VALUE!

# PASS LOAN SCHEDULE & FEES

PROJECT INFO										
Project Name:	629 Post				C	losing Date:	12/15/2025			
Sponsor:	Swords to Plo	wshares Veterans Rights	Organization		F	irst Payment Date:	2/1/2026			
Total # Units:		64			N	laturity Date:	1/1/2066			
LOAN SIZING									<u> </u>	
Net Operating Income (NOI)			587,630					Below		
Total Development Cost (TDC)			31,737,583				Market Rate	Market Rate	Deferred	PASS
Appraised Value			24,038,731				Note	Note	Note	Loan
						Allocation %	60.90%	33.60%	5.50%	100.00%
Maximum Loan based on DSCF	R, <u>LTV and LTC s</u>				L	oan Amount	7,763,532.00	4,283,328.00	701,140.00	12,748,000.00
Minimum DSCR		1.150	12,748,000.00		Т	erm	40	40	40	
Maximum LTV		90.00%	21,634,000.00		Α	mort	40	40	40	
Maximum LTC		80.00%	25,390,000.00		R	ate	3.87289%	0.95763%	0.95763%	2.74201%
		Maximum PASS Loan	12,748,000.00		А	nnual Payment	382,029.12	128,940.78	-	510,969.89
U/W	/ PASS Loan (\$1	,000 denominations)	12,748,000		M	Ionthly Payment	31,835.76	10,745.06	-	42,580.82
					А	mortized	7,763,532.00	4,283,328.00	(327,103.02)	11,719,756.98
CCSF TIC		2020 Series C	2.87289%		В	alloon	-	-	1,028,243.02	1,028,243.02
PASS Sizing TIC	<u> </u>		2.57661%		D	SCR	1.538	1.150	1.150	1.150
Loan Term (years)			40.00		р	er unit	121,305.19	66,927.00	10,955.31	199,187.50
Loan Amortization (years)			40.00							
LOAN FEES AND FEE ALLOC	ATION					_				
<u>Upfront Fees</u> (capitalize in 4b.	.PermS&U)					Allocation %	0.00%	100.00%	0.00%	100.00%
Origination	a)	1.25% of PASS Loan b)	15,000.00	greater of a) or b)			-	159,350.00	-	159,350.00
City Attorney			15,000.00				-	15,000.00	-	15,000.00
Initial Compliance Monitoring	a)	0.05% of PASS Loan b)	2,500.00	greater of a) or b)			-	6,374.00	-	6,374.00
First Year Loan Servicing			2,500.00					2,500.00		2,500.00
							-	183,224.00	-	183,224.00
Ongoing Fees (include in 6.1s	stYrOpBudget)					Allocation %	0.00%	100.00%	0.00%	100.00%
Compliance Monitoring			2,500.00	per annum			-	2,500.00	-	2,500.00
Loan Servicing			2,500.00	per annum			-	2,500.00		2,500.00
							-	5,000.00	-	5,000.00
INTERIM INTEREST DUE AT C	CLOSING									
Start Date		12/15/2025								
End Date		12/31/2025								
# Days Interest		16								
								Interest	Interest	
		Note Amount	Rate		Pier Diem	# Days Interest	Amount Due	(Cost of Funds)	(Admin Fees)	Principal
Market Rate Note		7,763,532.00	3.87289%		835.20	16	13,363.20	9,912.80	3,450.40	-
Below Market Rate Note		4,283,328.00	0.95763%		113.94	16	1,823.04	1,823.04	-	-
Deferred Note		701,140.00	0.95763%		-	16			<u> </u>	
Totals		12,748,000.00			949.14		15,186.24	11,735.84	3,450.40	-



Project Name: 629 Post

Sponsor: Swords to Plowshares Veterans Rights Organization

Loan Amount	7,763,532.00
Rate	3.87289%
Term	40
Amortization	40
Monthly Payment	31,835.76

#### MARKET RATE LOAN AMORTIZATION SCHEDULE

1 21/2026 7,768,352.00 31,835.76 18,570.25 64,839.6 8,805.55 7,748,950.78 3 41/2026 7,744,950.78 31,835.76 18,570.25 64,830.9 6,801.55 7,749,950.78 4 51/2026 7,744,950.78 31,835.76 18,553.96 64,583.00 6,825.50 7,743,950.78 6 64,740.00 18,740.79 1	Period	Date	Beginning Balance	Monthly Pavment	Interest (Cost of Funds)	Interest (Admin Fees)	Principal	Endin Baland
2 91/2026 7,766,752.33 31,835.76 18,570.25 6,468.96 6,801.55 7,743,972 4 51/2026 7,743,127.28 31,835.76 18,553.96 6,458.30 6,825.53 7,743,127.28 6 61/2026 7,736,281.75 31,835.76 18,537.63 6,452.60 6,845.53 7,726,241 6 67/2026 7,726,241.41 3 31,835.76 18,531.00 6,454.41 9,912.20 7,726,743.12 7 9 101/2026 7,726,543 51,835.76 18,458.30 6,454.44 6,912.20 7,726,743.12 7 9 101/2026 7,715,612.33 31,835.76 18,451.51 6,429.86 6,934.33 7,708,676 9 101/2026 7,708,678.00 31,835.76 18,451.51 6,429.90 6,956.71 7,701,721.21 10 111/2026 7,701,721.29 31,835.76 18,438.50 6,418.10 6,979.16 7,687,744 11 121/2026 7,698.740.44 31,835.76 18,438.50 6,406.45 7,024.28 7,008.67 8,742.74 11 121/2027 7,687,740.44 31,835.76 18,438.50 6,406.45 7,024.28 7,008.67 6,744.74 13 13,855.76 18,438.40 6,344.72 7,069.70 7,665.74 14 31/2027 7,686,766.51 31,835.76 18,331.44 6,388.84 7,092.51 6,569.74 14 31/2027 7,686,766.51 31,835.76 18,331.44 6,388.84 7,092.51 6,669.76 14 31/2027 7,686,766.51 31,835.76 18,331.44 6,388.84 7,092.51 6,669.76 16 7,102.77 7,665,509.50 31,835.76 18,331.44 6,388.84 7,092.51 6,669.76 17 61/2027 7,685,507.00 31,835.76 18,331.44 6,388.84 7,092.51 6,669.76 19 81/2027 7,685,509.00 31,835.76 18,331.44 6,388.84 7,092.51 6,669.76 19 81/2027 7,685,609.90 31,835.76 18,331.44 6,388.84 7,092.51 6,669.76 19 81/2027 7,685,609.90 31,835.76 18,331.44 6,388.84 7,092.51 6,669.76 19 81/2027 7,685,609.90 31,835.76 18,331.40 6,347.05 7,716.14 7,662.29 11 11/2027 7,686,468.62 31,835.76 18,284.40 6,347.05 7,716.14 7,662.29 11 11/2027 7,686,468.62 31,835.76 18,284.40 6,347.05 7,716.76 1,762	1							
3 4/1/2026 7,749,95078 31,835.76 18,553.96 6,459.30 6,823.50 7,736,281.95 6 6/1/2026 7,729,414.13 31,835.76 18,521.24 6,446.90 6,867.62 7,729,414 6 7/1/2026 7,729,414.13 31,835.76 18,604.80 6,441.18 6,867.62 7,729,414 7 8/1/2026 7,729,541.33 31,835.76 18,604.80 6,441.18 6,912.02 7,715,612 8 9/1/2026 7,716,612.33 31,835.76 18,488.30 6,435.44 6,912.02 7,715,612 9 10/1/2026 7,708,678.00 31,835.76 18,465.16 6,429.88 6,942.90 6,965.71 7,701,721 11 12/1/2026 7,701,721.99 31,835.76 18,465.16 6,429.80 6,965.71 7,701,721 11 12/1/2026 7,701,721.99 31,835.76 18,465.16 6,429.80 6,965.71 7,701,721 11 12/1/2026 7,768,774.44 31,835.76 18,465.16 6,429.80 7,701,879 11 1/1/2027 7,687,744.43 31,835.76 18,465.16 6,402.80 7,001.69 7,766,744 11 12/1/2027 7,680,716.16 31,835.76 18,460.03 6,406.45 7,042.82 7,800,716 14 31/2027 7,676,6596.21 31,835.76 18,361.31 6,400.60 7,046.95 7,666,599 11 31,835.76 18,361.31 6,400.80 7,046.95 7,666,599 11 31,835.76 18,361.31 6,400.80 7,046.95 7,666,599 11 31,835.76 18,361.31 6,400.80 7,046.95 7,666,599 11 31,835.76 18,361.31 6,400.80 7,046.95 7,666,599 11 31,835.76 18,300.31 6,376.99 7,183.87 7,665.90 11 6,51/2027 7,685,699.51 31,835.76 18,300.31 6,376.99 7,183.87 7,665.90 11 6,51/2027 7,685,291.60 31,835.76 18,300.31 6,376.99 7,183.37 7,665.90 11 6,51/2027 7,685,291.60 31,835.76 18,300.31 6,376.99 7,183.37 7,665.90 11 6,51/2027 7,685,900 31,835.76 18,300.31 6,376.99 7,184.52 7,680.21 11 6,760.20 7,680.80 8,300.80 8,300.31 6,376.99 7,184.52 7,680.21 11 6,760.20 7,680.80 8,300.80 8,300.31 6,376.99 7,184.52 7,680.21 11 6,760.20 7,680.80 8,300	2			•	•	•		
4         5/1/2026         7,743,127.28         31,835.76         18,527.23         6,446.90         6,845.53         7,736,281           6         7/1/2026         7,729,414.13         31,835.76         18,604.80         6,441.18         6,889.78         7,729,414.13           8         9/1/2026         7,715,612.33         31,835.76         18,483.30         6,445.44         6,949.88         6,949.20         7,715,612.33           9         101/2026         7,715,612.33         31,835.76         18,485.15         6,429.98         6,994.17         7,708,772           10         111/2026         7,701,771.29         31,835.76         18,485.15         6,429.90         6,966.71         7,701,772           11         211/2026         7,601,741.33         31,835.76         18,485.10         6,406.46         7,042.82         7,864.742           12         111/2027         7,887,740.44         31,835.76         18,305.33         6,406.46         7,042.82         7,880.716           13         32/2027         7,867,368.21         31,835.76         18,371.34         6,394.72         7,682.93         7,686.595         7,736.628           14         31/2027         7,666,396.07         31,835.76         18,391.43         6,386.84				•	•		•	
5 6/1/2026 7,736,281.75 31,835.76 18,904.80 6,867.62 7,729,414.6 6 71/1/2026 7,729,514.13 31,835.76 18,048.80 6,445.18 6,897.87 7,722,524.75 8 11,000 7,715.612 8 11,				•				
6 77/12026 7,729,414.13 31,835.76 18,948.30 6,441.18 6,889.78 7,722.524 7 88/12026 7,725,624.35 31,835.76 18,488.30 6,445.44 6,912.02 7,715,612.8 8 91/12026 7,715,612.33 31,835.76 18,471.75 6,429.86 6,934.33 7,708,727 10 11/1/2026 7,694.742 31 31,835.76 18,485.15 6,429.80 6,934.33 7,708,727 11 12/1/2026 7,694.742 31 31,835.76 18,485.15 6,412.87 7,012.72 12 11/12027 7,687,740.44 31,835.76 18,495.03 6,406.45 7,024.28 7,680.718 13 21/12027 7,687,740.44 31,835.76 18,495.03 6,406.45 7,024.28 7,680.718 13 21/12027 7,680.716 61 31,835.76 18,361.41 6,384.22 7,089.70 7,686.598 14 31/12027 7,680.969.11 31,835.76 18,337.34 6,394.72 7,089.70 7,686.598 15 41/12027 7,680.950.0 31,835.76 18,337.34 6,394.72 7,089.70 7,686.598 16 51/12027 7,680.950.0 31,835.76 18,337.43 6,394.72 7,089.70 7,686.598 17 61/12027 7,682.391.63 31,835.76 18,320.40 6,376.99 7,138.37 7,645.233 18 7/12027 7,682.391.83 31,835.76 18,320.40 6,376.99 7,138.37 7,645.233 19 81/12027 7,683.091.83 31,835.76 18,268.13 6,386.84 7,102.27 7,683.091.83 18,357.6 18,268.13 6,386.89 7,104 7,164.24 7,680.291 21 11/12027 7,683.091.83 31,835.76 18,268.16 6,385.09 7,207.71 7,683.091.82 11 10/12027 7,683.091.83 18,357.6 18,268.16 6,385.09 7,207.71 7,683.091.82 11 10/12027 7,693.091.83 18,357.6 18,268.16 6,385.09 7,207.71 7,683.091.82 11 10/12027 7,694.635.83 31,385.76 18,241.40 6,343.09 7,207.71 7,683.091.82 12 11/12027 7,694.635.83 31,385.76 18,241.40 6,341.01 7,277.72 7,691.936 12 11/12028 7,699.936.93 31,385.76 18,241.93 6,341.01 7,277.72 7,691.936 12 12 12 12 12 12 7,694.635.93 31,385.76 18,241.93 6,341.01 7,277.72 7,691.936 12 12 12 7,694.635.93 31,385.76 18,241.93 6,341.01 7,277.72 7,691.936 12 12 12 12 12 7,694.635.93 31,385.76 18,241.93 6,341.01 7,277.72 7,691.936 12 12 12 12 12 12 12 12 12 12 12 12 12							<u>-</u>	
8 8/1/2026 7,715,612.33 31,835.76 18,471.75 6,429.68 6,912.02 7,715,612 8 10/1/2026 7,710,6121.33 31,835.76 18,471.75 6,429.68 6,912.02 7,701,721 9 13,835.76 18,455.15 6,429.68 6,956.71 7,701,721 10 11/1/2026 7,701,721.29 31,835.76 18,455.15 6,429.30 6,956.71 7,701,721 11 12/1/2026 7,504,742.13 31,835.76 18,421.79 6,412.18 7,001.69 7,701,721 11 12/1/2027 7,687,404 31,835.76 18,460.50 3 6,406.45 7,024.28 7,601.61 11 12/1/2027 7,687,404 31,835.76 18,460.50 3 6,406.45 7,024.28 7,600.71 11 12/1/2027 7,680,916.16 31,835.76 18,368.21 6,400.60 7,046.95 7,673,666.51 14 3/1/2027 7,669,99.51 31,835.76 18,337.43 6,388.24 7,082.21 7,089.70 16 51/1/2027 7,669,99.51 31,835.76 18,337.43 6,382.83 7,115.40 7,882.30 17 6/1/2027 7,669,99.51 31,835.76 18,332.40 6,370.94 7,115.40 7,882.30 17 6/1/2027 7,669,99.50 31,835.76 18,303.31 6,371.04 7,1161.41 7,683.09 19 8/1/2027 7,630,907.30 31,835.76 18,303.31 6,371.04 7,1161.41 7,683.09 19 8/1/2027 7,630,907.30 31,835.76 18,268.96 6,359.09 7,207.71 7,623.69 21 10/1/2027 7,630,907.30 31,835.76 18,268.96 6,359.09 7,207.71 7,623.69 21 10/1/2027 7,630,909.59 31,835.76 18,268.96 6,359.09 7,207.71 7,623.69 22 11/1/2027 7,630,909.59 31,835.76 18,268.96 6,359.09 7,207.71 7,639.69 22 11/1/2027 7,630,909.59 31,835.76 18,268.96 6,359.09 7,207.71 7,639,693.21 7,694.63 22 14/1/2028 7,594.636.83 31,835.76 18,268.96 6,359.09 7,207.77 7,777 7,780,909.73 24 11/1/2028 7,501,936.83 31,835.76 18,268.96 6,339.04 7,301.21 7,594.63 25 21/1/2028 7,594.636 83 31,835.76 18,141.10 4,341.01 7,377.77 7,780,136 25 21/1/2028 7,594.636 83 31,835.76 18,141.10 4,341.01 7,377.77 7,780,136 25 21/1/2028 7,594.536 31 31,835.76 18,141.10 4,341.01 7,377.77 7,780,136 25 21/1/2028 7,597.71 36 31,835.76 18,141.10 4,341.01 7,377.77 7,780,136 25 21/1/2028 7,597.71 36 31,835.76 18,040.40 4,347.05 7,344.41 7,447.77 7,587.31 36 31,442.20 7,597.54.31 31,835.76 18,040.40 4,347.05 7,344.41 7,447.77 7,587.31 36 31,442.20 7,597.54.31 31,835.76 18,040.40 4,347.05 7,344.41 7,447.77 7,599.33 31 31,442.20 7,597.54.31 31,445.20 7,599.30 31,445.					•		<u>-</u>	
8 9/1/2026 7,716,612,33 31,835.76 18,455.15 6,429.89 6,934.33 7,708,672 1 1 1 1/1/2026 7,701,721.29 31,835.76 18,435.50 6,418.10 6,979.16 7,694.742 1 1 12/1/2027 7,687,740.44 31,835.76 18,421.79 6,412.28 7,001.69 7,687.740 1 1 1 1/1/2027 7,687,740.44 31,835.76 18,405.03 6,406.45 7,024.28 7,680,716.16 31,835.76 18,385.21 6,400.60 7,046.95 7,673.668 1 3/1/2027 7,678.069.21 31,835.76 18,385.21 6,400.60 7,046.95 7,6765.695 1 1 3/1/2027 7,666.595.70 31,835.76 18,354.41 6,388.84 7,092.51 7,665.595 1 31,835.76 18,354.41 6,388.84 7,092.51 7,665.595 1 31,835.76 18,354.41 6,388.84 7,092.51 7,665.395 1 7 6/1/2027 7,652,391.60 31,835.76 18,354.41 6,388.84 7,092.51 7,655.395 1 7 6/1/2027 7,652,391.60 31,835.76 18,354.41 6,388.84 7,092.51 7,655.395 1 7 6/1/2027 7,652,391.60 31,835.76 18,354.41 6,388.84 7,092.51 7,655.395 1 7 6/1/2027 7,652,391.60 31,835.76 18,320.40 6,376.99 7,138.37 7,645.25 1 7 6/1/2027 7,652,391.60 31,835.76 18,320.40 6,376.99 7,138.37 7,645.25 1 7 6/1/2027 7,638.091.82 31,835.76 18,266.16 6,365.09 7,184.52 7,639.09 1 9 8/1/2027 7,638.091.82 31,835.76 18,266.16 6,365.09 7,184.52 7,639.09 1 1 1 1 1 1 1 1 1 1 1 1 1 1 1 1 1 1 1				•	•		•	
9 101/1/2026 7,708,678.00 31,835.76 18,435.15 6,423.90 6,956.71 7,701,721 10 11/1/2026 7,708,678.00 31,835.76 18,436.50 6,418.10 6,979.16 7,687,744 11 12/1/2027 7,689,742.13 31,835.76 18,436.50 6,418.10 6,979.16 7,687,744 12 1/1/2027 7,680,716.16 31,835.76 18,388.21 6,406.45 7,024.28 7,680,716 13 2/1/2027 7,680,716.16 31,835.76 18,371.34 6,342.72 7,069.70 7,685,659 14 3/1/2027 7,669,595.1 31,835.76 18,371.34 6,382.47 7,069.70 7,685,659 15 4/1/2027 7,659,507.00 31,835.76 18,337.34 6,382.93 7,115.40 7,659,507.00 31,835.76 18,320.40 6,376.99 7,115.40 7,659,507.00 31,835.76 18,320.40 6,376.99 7,115.40 7,652.31 18 7/1/2027 7,645,253.23 31,835.76 18,303.31 6,371.04 7,161.41 7,633.091 19 81/2027 7,630,907.30 31,835.76 18,268.60 6,369.09 7,207.71 7,623.69 21 10/1/2027 7,630,907.30 31,835.76 18,268.96 6,369.09 7,207.71 7,623.69 21 10/1/2027 7,686,486.82 31,835.76 18,268.96 6,369.09 7,207.71 7,623.69 21 10/1/2027 7,669,595.93 31,835.76 18,268.96 6,369.09 7,207.71 7,623.69 21 10/1/2027 7,686,486.82 31,835.76 18,244.00 6,347.05 7,254.31 7,609,214.31 31,835.76 18,247.03 6,341.01 7,277.72 7,609,214.31 31,835.76 18,247.03 6,341.01 7,277.72 7,609,214.31 31,835.76 18,247.03 6,341.01 7,277.72 7,609,214.31 31,835.76 18,162.13 6,332.88 7,332.47 7,789,731.62 34 1/1/2028 7,699,948.33 31,835.76 18,162.13 6,332.88 7,332.47 7,789,731.62 34 1/1/2028 7,599,692.20 31,835.76 18,162.13 6,332.88 7,332.47 7,789,731.21 7,594,633 31 8,447.00 6,316.63 7,372.13 7,672.590 8,672.60 8,772.73 8,783.93 31,835.76 18,164.59 6,282.76 7,444.41 7,457.60 7,462.84 8,672.84	· · · · · · · · · · · · · · · · · · ·			•			<u>-</u>	
10 11/1/2026 7.984.742.13 31.835.76 18.438.50 6.4.818.10 6.979.16 7.894.742 11 12/1/2027 7.687.740.44 31.835.76 18.385.21 6.400.60 7.046.52 7.687.742 12 11/1/2027 7.687.740.44 31.835.76 18.388.21 6.400.60 7.046.52 7.687.742 13 2/1/2027 7.687.689.21 31.835.76 18.388.21 6.400.60 7.046.55 7.673.685 14 3/1/2027 7.685.99.51 31.835.76 18.388.21 6.400.60 7.046.55 7.673.685 15 4/1/2027 7.695.99.570 31.835.76 18.357.43 6.394.72 7.089.70 7.686.595 16 5/1/2027 7.695.99.570 31.835.76 18.327.40 6.394.72 7.7687.7685.99 17 6/1/2027 7.652.391.60 31.835.76 18.320.40 6.376.99 7.138.37 7.645.253 18 7/1/2027 7.658.293.23 31.835.76 18.320.40 6.376.99 7.138.37 7.645.253 19 8/1/2027 7.638.091.82 31.835.76 18.286.16 6.365.08 7.184.52 7.639.90 20 9/1/2027 7.638.091.82 31.835.76 18.286.16 6.365.08 7.184.52 7.639.90 21 10/1/2027 7.623.699.59 31.835.76 18.286.16 6.365.08 7.184.52 7.639.90 21 10/1/2027 7.609.214.31 31.835.76 18.241.70 6.341.01 7.277.72 7.601.938 22 11/1/2027 7.609.214.31 31.835.76 18.234.40 6.347.05 7.245.31 7.609.214 23 12/1/2027 7.609.214.31 31.835.76 18.241.70 6.341.01 7.277.72 7.601.938 24 1/1/2028 7.594.635.38 31.835.76 18.1821.33 6.328.88 7.324.77 7.873.18 26 3/1/2028 7.579.962.20 31.835.76 18.182.13 6.328.88 7.324.77 7.873.18 26 3/1/2028 7.579.962.20 31.835.76 18.147.00 6.316.63 7.372.13 7.572.590 27 4/1/2028 7.577.590.07 31.835.76 18.147.00 6.316.63 7.372.13 7.572.590 31 1/1/2028 7.557.774.36 31.835.76 18.147.00 6.316.63 7.372.13 7.572.590 31 1/1/2028 7.557.774.36 31.835.76 18.147.00 6.316.63 7.372.13 7.572.590 31 1/1/2028 7.557.774.36 31.835.76 18.147.00 6.316.63 7.372.13 7.572.590 31 1/1/2028 7.557.774.36 31.835.76 18.147.00 6.241.60 7.767.76 7.642.862 31 1/1/2028 7.557.759.00 31.835.76 18.199.88 6.298.14 7.443.74 7.550.330 31 1/1/2028 7.557.759.00 31.835.76 18.199.88 6.298.14 7.443.74 7.550.330 31 1/1/2028 7.557.759.00 31.835.76 17.989.60 6.294.89 7.788.17 7.789.30 7.744.599.00 7.744.599.00 7.744.599.00 7.744.599.00 7.744.599.00 7.744.599.00 7.744.599.00 7.744.599.00 7.744.599.00 7.744.599.00 7.744.599.00 7.744.					•		<u>-</u>	
11         12/1/2026         7,694,742.13         31,835.76         18,421.79         6,412.28         7,001.69         7,687,740.44         31,835.76         18,405.03         6,406.48         7,024.28         7,680,716.16         31,835.76         18,384.21         6,400.60         7,046.95         7,673,669.21         31,835.76         18,381.41         6,400.60         7,046.95         7,666,599.51         31,835.76         18,337.43         6,394.72         7,080.77         7,666,599.51         31,835.76         18,337.43         6,382.93         7,115.40         7,665,293.13         7,158.95         18,337.43         6,382.93         7,115.40         7,665,293.13         31,835.76         18,320.40         6,376.99         7,115.40         7,665,283.13         31,835.76         18,302.40         6,376.99         7,115.40         7,665,283.13         31,835.76         18,204.41         6,376.99         7,115.40         7,665,283.13         31,835.76         18,206.16         6,376.99         7,207.71         7,663,983.93         31,835.76         18,206.16         6,376.99         7,207.71         7,663,983.93         31,835.76         18,268.16         6,359.09         7,207.71         7,623.99         20         11,716.72         7,664.68.62         31,835.76         18,268.16         6,359.09         7,207.71         7				•	•	·	•	
12 11/1/2027 7,687,740.44 31,835.76 18,405.03 6,406.55 7,024.28 7,680.716 13 21/1/2027 7,673.665.913 13,835.76 18,387.134 6,394.72 7,069.70 7,666.591 14 3/1/2027 7,666.591 31,835.76 18,371.34 6,394.72 7,069.70 7,666.591 16 51/1/2027 7,666.591 31,835.76 18,371.34 6,394.72 7,069.70 7,666.591 17 61/1/2027 7,652,391.60 31,835.76 18,337.43 6,382.93 7,115.40 7,662.391 17 61/1/2027 7,652,391.60 31,835.76 18,202.04 6,376.99 7,138.37 7,645,253 18 71/1/2027 7,638.091.82 31,835.76 18,202.04 6,376.99 7,138.37 7,645,253 18 18,202.07 7,662.991 19 81/1/2027 7,638.091.82 31,835.76 18,280.16 6,355.09 7,104.52 7,638.091 19 81/1/2027 7,638.091.82 31,835.76 18,280.16 6,355.09 7,207.71 7,623.699 11/1/2027 7,623.699.59 31,835.76 18,281.11 6,353.08 7,230.97 7,616.46 22 11/1/2027 7,616.468.62 31,835.76 18,281.11 6,353.08 7,230.97 7,616.46 22 11/1/2027 7,616.468.62 31,835.76 18,281.11 6,353.08 7,230.97 7,616.46 22 11/1/2027 7,609.214.31 31,835.76 18,217.03 6,341.01 7,277.72 7,601,936 24 11/1/2028 7,601,936.59 31,835.76 18,195.61 6,341.01 7,277.72 7,601,936 25 21/1/2028 7,594,635.38 31,835.76 18,195.61 6,334.94 7,301.21 7,594,635 25 21/1/2028 7,594,635.38 31,835.76 18,195.61 6,334.94 7,301.21 7,594,635 26 31/1/2028 7,569.799.22 03 1,835.76 18,195.61 6,334.94 7,301.21 7,594,635 31 6,341.01 7,277.72 7,601,936 27 41/1/2028 7,569.902 03 1,835.76 18,195.35 6,310.49 7,395.92 7,585.194 29 61/1/2028 7,559.302 31,835.76 18,195.35 6,310.49 7,395.92 7,585.194 29 61/1/2028 7,559.303.02 31,835.76 18,195.35 6,310.49 7,395.92 7,585.194 29 61/1/2028 7,559.303.02 31,835.76 18,093.88 6,298.14 7,443.74 7,550.330 7/1/2028 7,559.303.02 31,835.76 18,093.88 6,298.14 7,443.74 7,550.330 7/1/2028 7,557.743.06 31,835.76 18,093.88 6,298.14 7,443.74 7,550.330 31 8,195.20 8,				•	•		•	
13							•	
14 3/1/2027 7,673,669,21 31,835.76 18,371.34 6,394.72 7,069.70 7,685,507 15 41/2027 7,685,699.51 31,835.76 18,354.41 6,388.84 7,092.51 7,685,507 16 5/1/2027 7,685,507.00 31,835.76 18,337.43 6,382.93 7,115.40 7,652,391 17 6/1/2027 7,652,391.60 31,835.76 18,202.40 6,376.99 7,138.37 7,645,252 18 7/1/2027 7,638,091.82 31,835.76 18,202.40 6,376.99 7,138.37 7,645,252 19 19 8/1/2027 7,638,091.82 31,835.76 18,208.61 6,365.08 7,184.52 7,639.091 19 8/1/2027 7,639,091.30 31,835.76 18,268.61 6,365.08 7,184.52 7,639.097 20 91/2027 7,623,699.59 31,835.76 18,268.61 6,365.08 7,207.71 7,623,699 21 10/1/2027 7,623,699.59 31,835.76 18,251.71 6,353.08 7,230.97 7,616.46 22 11/1/2027 7,609,214.31 31,835.76 18,217.03 6,341.01 7,277.72 7,609.214 22 12/1/2027 7,609,214.31 31,835.76 18,217.03 6,341.01 7,277.72 7,609.214 21 1/1/2028 7,601,936.59 31,835.76 18,198.61 6,334.94 7,301.21 7,594.635 22 1/2028 7,554,635.38 31,835.76 18,198.61 6,334.94 7,301.21 7,594.635 22 1/2028 7,554,635.38 31,835.76 18,164.59 6,322.76 7,348.41 7,759.962 27 4/1/2028 7,579,902.20 31,835.76 18,147.00 6,316.63 7,372.13 7,752.590 27 4/1/2028 7,579,902.20 31,835.76 18,147.00 6,316.63 7,372.13 7,752.590 6,61/2028 7,556,194.15 31,835.76 18,199.58 6,310.49 7,395.92 7,565.194 29 6/1/2028 7,556.914.15 31,835.76 18,095.88 6,298.14 7,443.74 7,550.333 31 8/1/2028 7,557,774.36 31,835.76 18,095.88 6,298.14 7,443.74 7,550.333 31 8/1/2028 7,550,330.62 31,835.76 18,095.88 6,298.14 7,443.74 7,550.333 31 8/1/2028 7,550,330.62 31,835.76 18,095.88 6,298.14 7,443.74 7,550.333 31 8/1/2028 7,556,371.00 31,835.76 18,095.88 6,298.14 7,443.74 7,550.333 31 8/1/2028 7,550,330.62 31,835.76 18,095.88 6,298.14 7,443.74 7,550.333 31 8/1/2028 7,550,330.62 31,835.76 18,095.88 6,298.14 7,443.74 7,550.333 31 8/1/2028 7,550,330.62 31,835.76 18,090.24 6,279.48 7,560.47 7,527.86 31 31,835.76 18,090.24 6,279.48 7,560.47 7,527.86 31 31,835.76 18,090.24 6,279.48 7,560.47 7,529.36 31 31,835.76 18,090.24 6,279.48 7,560.47 7,529.36 31 31,835.76 18,090.24 6,279.48 7,560.47 7,560.47 7,560.47 7,560.47 7,560.4				•	•			
15				•	•		•	
16							•	7,666,599.5
17 6/1/2027 7,652,391.60 31,835.76 18,320.40 6,376.99 7,138.37 7,645,253.23 31,835.76 18,206.16 6,365.08 7,164.52 7,630.901.90 8/1/2027 7,638,091.82 31,835.76 18,268.16 6,365.08 7,164.52 7,630.901.90 9/1/2027 7,639,091.82 31,835.76 18,268.16 6,365.08 7,164.52 7,630.901.90 9/1/2027 7,636,995.99 31,835.76 18,268.16 6,369.09 7,207.71 7,202.699.50 11/1/2027 7,616,366.2 31,835.76 18,226.96 6,359.09 7,207.71 7,202.699.50 11/1/2027 7,616,468.62 31,835.76 18,224.40 6,347.05 7,254.31 7,600.214 23 12/1/2028 7,601.936.59 31,835.76 18,217.03 6,341.01 7,277.72 7,601.936 24 11/2028 7,601.936.59 31,835.76 18,199.61 6,334.94 7,301.21 7,594.635 25 21/2028 7,594,635.38 31,835.76 18,182.13 6,328.86 7,324.77 7,878.310 25 27 4/1/2028 7,579,962.20 31,835.76 18,147.00 6,316.63 7,372.13 7,572.590 61/2028 7,557,310.61 31,835.76 18,147.00 6,316.63 7,372.13 7,572.590 61/2028 7,557,310.61 31,835.76 18,147.00 6,316.63 7,372.13 7,572.590 61/2028 7,557,314.36 31,835.76 18,147.00 6,316.63 7,372.13 7,572.590 61/2028 7,557,344.31 31,835.76 18,147.00 6,316.63 7,372.13 7,572.590 31 8,353.76 18,147.00 6,316.63 7,372.13 7,572.590 31 8,353.76 18,147.00 6,316.63 7,372.13 7,572.590 31 8,147.00 8			7,666,599.51	•	•		•	7,659,507.0
18	16		7,659,507.00	31,835.76	18,337.43	6,382.93	7,115.40	7,652,391.6
19	17	6/1/2027	7,652,391.60	31,835.76	18,320.40	6,376.99	7,138.37	7,645,253.2
20 94/1/2027 7,630,907.30 31,835.76 18,268.96 6,359.09 7,207.71 7,623,699. 21 10/1/2027 7,603,699.59 31,835.76 18,251.71 6,353.08 7,230.97 7,616,468.62 31,835.76 18,251.71 6,353.08 7,230.97 7,616,468.62 21,11/1/2027 7,609,214.31 31,835.76 18,217.03 6,341.01 7,277.72 7,601,936.24 11/1/2028 7,601,936.59 31,835.76 18,199.61 6,334.94 7,301.21 7,594,635 25 2/1/2028 7,594,635.38 31,835.76 18,189.61 6,334.94 7,301.21 7,594,635 25 2/1/2028 7,594,635.38 31,835.76 18,182.13 6,328.86 7,324.77 7,587,310 26 3/1/2028 7,557,310.61 31,835.76 18,164.59 6,322.76 7,348.41 7,579,962 27 41/1/2028 7,579,962.20 31,835.76 18,141.00 6,316.63 7,372.13 7,572,590 28 5/1/2028 7,565,194.15 31,835.76 18,141.64 6,304.33 7,419.79 7,557,774 30 7/1/2028 7,557,774.36 31,835.76 18,093.88 6,298.14 7,443.74 7,550,330 7/1/2028 7,557,774.36 31,835.76 18,076.06 6,291.94 7,467.76 7,542,865 32 91/2028 7,552,590.07 31,835.76 18,076.06 6,291.94 7,467.76 7,542,865 32 91/2028 7,552,330.62 31,835.76 18,076.06 6,291.94 7,467.76 7,542,865 32 91/2028 7,523,591.00 31,835.76 18,076.06 6,291.94 7,447.76 7,542,865 32 91/2028 7,552,854.96 31,835.76 18,058.18 6,285.72 7,491.86 7,532,874 31 11/1/2028 7,557,754.39 31,835.76 18,058.18 6,285.72 7,491.86 7,532,874 31 11/1/2028 7,552,854.99 31,835.76 18,002.25 6,273.21 7,540.30 7,520,314 66 11/1/2029 7,505,160.98 31,835.76 18,002.25 6,273.21 7,540.30 7,520,314 64 5/1/2029 7,505,160.98 31,835.76 17,986.09 6,260.62 7,589.05 7,505,160 37 2/1/2029 7,482,246.57 31,835.76 17,986.09 6,260.62 7,589.05 7,505,160 47/2029 7,482,246.57 31,835.76 17,987.99 6,224.02 7,763.21 7,443,560 7,443,560 7,444,559.07 31,835.76 17,987.99 6,224.02 7,763.21 7,443,560 7,443,560 7,442,545 49 31,835.76 17,981.90 6,226.79 7,712.31 7,466.84 51 1/1/2029 7,443,560.17 31,835.76 17,983.90 6,209.46 7,767.22 7,443,560 7,442,545 49 2/1/2029 7,443,560.17 31,835.76 17,981.90 6,226.79 7,712.31 7,466.84 51 1/1/2029 7,443,560.17 31,835.76 17,839.08 6,209.46 7,787.22 7,443,560 41 1/1/2029 7,443,560.17 31,835.76 17,839.09 6,209.46 7,787.22 7,443,560 41 1/1/2029 7,443,5	18	7/1/2027	7,645,253.23	31,835.76	18,303.31	6,371.04	7,161.41	7,638,091.8
21 10/1/2027 7,623,699.59 31,835.76 18,231.40 6,347.05 7,254.31 7,609.214 23 12/1/2027 7,616,468.62 31,835.76 18,231.40 6,347.05 7,254.31 7,609.214 23 12/1/2027 7,609.214.31 31,835.76 18,217.03 6,341.01 7,277.72 7,601,936 24 11/1/2028 7,601,936.59 31,835.76 18,199.61 6,334.94 7,301.21 7,594,635 25 21/2028 7,594,635.38 31,835.76 18,189.61 6,334.94 7,301.21 7,594,635 26 31/1/2028 7,587,310.61 31,835.76 18,164.59 6,322.76 7,348.41 7,579,962 27 41/1/2028 7,579,962.20 31,835.76 18,164.59 6,322.76 7,348.41 7,579,962 28 51/2028 7,572,590.07 31,835.76 18,129.35 6,310.49 7,395.92 7,566,194 29 61/1/2028 7,566,194.15 31,835.76 18,129.35 6,310.49 7,395.92 7,566,194 30 7/1/2028 7,566,194.15 31,835.76 18,033.88 6,298.14 7,443.74 7,550.330 31 8/1/2028 7,550,330.62 31,835.76 18,093.88 6,298.14 7,443.74 7,550.330 31 8/1/2028 7,542,862.86 31,835.76 18,093.88 6,298.14 7,443.74 7,550.330 31 01/1/2028 7,553,371.00 31,835.76 18,093.88 6,298.14 7,443.74 7,550.330 31 01/1/2028 7,527,854.96 31,835.76 18,004.24 6,279.48 7,516.04 7,527,854 34 11/1/2028 7,527,854.96 31,835.76 18,004.24 6,279.48 7,516.04 7,527,854 34 11/1/2028 7,527,854.96 31,835.76 18,004.24 6,279.48 7,516.04 7,527,854 34 11/1/2028 7,527,854.96 31,835.76 18,004.20 6,269.93 7,564.63 7,512,750 36 11/1/2029 7,505,160.98 31,835.76 17,986.09 6,260.62 7,589.05 7,505,160 37 21/1/2029 7,505,160.98 31,835.76 17,986.09 6,260.62 7,589.05 7,505,160 47,475,590 31,835.76 17,986.09 6,226.79 7,581.34 7,497,547 41 61/2029 7,489,909.33 31,835.76 17,984.66 6,228.79 7,712.31 7,468.846 42 7/1/2029 7,469,846.76 31,835.76 17,984.66 6,228.79 7,712.31 7,468.846 42 7/1/2029 7,466,846.76 31,835.76 17,984.66 6,228.79 7,712.31 7,468.846 42 7/1/2029 7,459,109.56 31,835.76 17,876.19 6,222.37 7,737.20 7,451,347 44 9/1/2029 7,459,109.56 31,835.76 17,876.19 6,222.37 7,737.20 7,451,347 44 9/1/2029 7,459,109.56 31,835.76 17,876.19 6,222.37 7,737.20 7,451,347 44 9/1/2029 7,459,109.56 31,835.76 17,860.94 6,228.79 7,712.31 7,468.846 11/1/2029 7,459,109.56 31,835.76 17,860.94 6,228.79 7,712.31 7,443.560 50 3/1/	19	8/1/2027	7,638,091.82	31,835.76	18,286.16	6,365.08	7,184.52	7,630,907.3
22 11/1/2027 7,616,468.62 31,835.76 18,234.40 6,347.05 7,254.31 7,609,214.31 31,835.76 18,217.03 6,341.01 7,277.72 7,601,936.24 11/1/2028 7,509,136.59 31,835.76 18,199.61 6,334.94 7,301.21 7,594,635 25 21/1/2028 7,594,635.38 31,835.76 18,199.61 6,334.94 7,301.21 7,594,635 26 31/1/2028 7,594,635.38 31,835.76 18,164.59 6,332.276 7,348.41 7,579,962 27 4/1/2028 7,579,962.20 31,835.76 18,164.59 6,322.76 7,348.41 7,579,962 29 61/1/2028 7,572,590.07 31,835.76 18,1147.00 6,3616.63 7,372.13 7,572,590 29 61/1/2028 7,557,774.36 31,835.76 18,111.64 6,304.33 7,419.79 7,557,774 30 7/1/2028 7,557,774.36 31,835.76 18,093.88 6,298.14 7,443.74 7,550,330 7/1/2028 7,550,330.62 31,835.76 18,093.88 6,298.14 7,443.74 7,550,330 31 8/1/2028 7,550,330.62 31,835.76 18,093.88 6,298.14 7,443.74 7,550,330 31 8/1/2028 7,553,371.00 31,835.76 18,068.18 6,285.72 7,491.86 7,526,374 33 10/1/2028 7,535,371.00 31,835.76 18,068.18 6,285.72 7,491.86 7,526,341 35 12/1/2028 7,520,314.66 31,835.76 18,004.20 6,266.93 7,564.63 7,512,750.03 31,835.76 18,004.20 6,266.93 7,564.63 7,512,750.03 31,835.76 18,004.20 6,266.93 7,564.63 7,512,750.03 31,835.76 18,004.20 6,266.93 7,564.63 7,512,750.03 31,835.76 18,004.20 6,266.93 7,564.63 7,512,750.03 31,835.76 18,004.20 6,266.93 7,564.63 7,512,750.03 31,835.76 18,004.20 6,266.93 7,564.63 7,512,750.03 31,835.76 17,997.99 6,224.30 7,613,54 7,497,547 38 3/1/2029 7,497,547.44 31,835.76 17,997.99 6,224.30 7,613,54 7,497,547 38 3/1/2029 7,497,547.44 31,835.76 17,997.99 6,224.30 7,613,54 7,497,547 38 3/1/2029 7,497,547.44 31,835.76 17,997.99 6,224.30 7,613,54 7,497,547 34 4 9/1/2029 7,495,910.95 31,835.76 17,997.99 6,224.30 7,613,54 7,497,547 34 4 9/1/2029 7,495,910.95 31,835.76 17,997.99 6,224.30 7,613,54 7,497,547 44 9/1/2029 7,495,910.95 31,835.76 17,997.99 6,224.30 7,712.31 7,466.846 7,472.29 7,445,590.07 31,835.76 17,894.66 6,235.20 7,687.50 7,731.20 7,495,103 44 9/1/2029 7,495,103.95 31,835.76 17,997.99 6,149.99 7,497.547 31 31,835.76 17,894.66 6,225.20 7,791.23 7,731.20 7,495,104 49 2/1/2030 7,399,306.21 31,835.76 1	20	9/1/2027	7,630,907.30	31,835.76	18,268.96	6,359.09	7,207.71	7,623,699.5
22 111/1/2027 7,616,468,62 31,835,76 18,234,40 6,347,05 7,254,31 7,609,214 23 12/1/2027 7,609,214,31 31,835,76 18,199,61 6,334,94 7,301,21 7,594,635 24 11/1/2028 7,691,936,59 31,835,76 18,199,61 6,334,94 7,301,21 7,594,635 25 21/1/2028 7,594,635,38 31,835,76 18,182,13 6,328,86 7,324,77 7,587,310,61 26 31/2028 7,573,962,20 31,835,76 18,164,59 6,322,76 7,348,41 7,579,962 27 41/1/2028 7,572,590,07 31,835,76 18,147,00 6,316,63 7,372,13 7,572,590 28 51/1/2028 7,572,590,07 31,835,76 18,147,00 6,361,663 7,372,13 7,572,590 29 61/1/2028 7,557,774,36 31,835,76 18,111,64 6,304,33 7,419,79 7,557,774 30 7/1/2028 7,557,774,36 31,835,76 18,093,88 6,298,14 7,443,74 7,550,330 31 81/1/2028 7,550,330,62 31,835,76 18,093,88 6,298,14 7,443,74 7,550,330 32 91/1/2028 7,542,862,86 31,835,76 18,068,18 6,285,72 7,491,86 7,536,371 33 101/1/2028 7,535,371,00 31,835,76 18,004,20 6,266,93 7,564,63 7,512,750,03 31,835,76 18,004,20 6,266,93 7,564,63 7,512,750,03 31,835,76 18,004,20 6,266,93 7,564,63 7,512,750,03 31,835,76 18,004,20 6,266,69 7,589,05 7,505,160 37 21/1/2029 7,512,750,03 31,835,76 18,004,20 6,266,69 7,589,05 7,505,160 37 21/1/2029 7,512,750,03 31,835,76 18,004,20 6,266,69 7,589,05 7,505,160 37 21/1/2029 7,497,547,44 31,835,76 17,946,99 6,247,96 7,638,11 7,489,909 39 41/1/2029 7,497,547,44 31,835,76 17,949,69 6,247,96 7,638,11 7,489,909 39 41/1/2029 7,497,547,44 31,835,76 17,949,69 6,247,96 7,638,11 7,489,909 4/1/2029 7,497,547,44 31,835,76 17,949,69 6,247,96 7,638,11 7,489,909 7,497,547,44 31,835,76 17,949,69 6,247,96 7,638,11 7,489,909 7,497,547,44 31,835,76 17,894,66 6,235,20 7,887,50 7,747,455 44 9/1/2029 7,445,590,07 31,835,76 17,894,66 6,235,20 7,887,50 7,474,559 44 9/1/2029 7,445,590,07 31,835,76 17,894,66 6,235,20 7,887,50 7,474,559 44 9/1/2029 7,445,590,07 31,835,76 17,894,66 6,235,20 7,887,50 7,474,559 44 9/1/2029 7,445,590,07 31,835,76 17,894,66 6,235,20 7,887,50 7,474,559 44 9/1/2029 7,445,590,07 31,835,76 17,894,66 6,235,20 7,887,50 7,474,559 44 9/1/2029 7,445,590,07 31,835,76 17,894,66 6,235,20 7,889,50 7,395,747,82	21	10/1/2027	7,623,699.59	31,835.76	18,251.71	6,353.08	7,230.97	7,616,468.6
23				•	•	·	•	7,609,214.3
24				•				
25 2/1/2028 7,594,635.38 31,835.76 18,182.13 6,328.86 7,324.77 7,587,310 26 31/12028 7,587,310.61 31,835.76 18,164.59 6,322.76 7,348.41 7,579,962 27 4/1/2028 7,579,962 20 31,835.76 18,147.00 6,316.63 7,372.13 7,572,590 28 5/1/2028 7,565,194.15 31,835.76 18,129.35 6,310.49 7,395.92 7,565,194 29 6/1/2028 7,565,194.15 31,835.76 18,111.64 6,304.33 7,419.79 7,557,774 30 31,835.76 18,093.88 6,298.14 7,443.74 7,550,330 31 8/1/2028 7,557,774 36 31,835.76 18,093.88 6,298.14 7,467.76 7,542.862 32 9/1/2028 7,550,330.62 31,835.76 18,093.88 6,298.14 7,467.76 7,542.862 32 9/1/2028 7,552,864.96 31,835.76 18,040.24 6,285.72 7,491.86 7,527,854 34 11/1/2028 7,527,854.96 31,835.76 18,040.24 6,266.93 7,564.63 7,512.750 31 8,355.76 18,040.24 6,266.93 7,564.63 7,512.750 31 8,355.76 18,040.24 6,266.93 7,564.63 7,512.750 36 11/1/2029 7,512.750.03 31,835.76 18,040.20 6,266.93 7,564.63 7,512.750 36 11/1/2029 7,505,160.98 31,835.76 17,967.92 6,254.30 7,613.54 7,497,547 38 3/1/2029 7,497,547.44 31,835.76 17,967.92 6,254.30 7,613.54 7,497,547 38 3/1/2029 7,497,547.44 31,835.76 17,949.69 6,247.96 7,638.11 7,489,909 39 4/1/2029 7,489,909.33 31,835.76 17,931.40 6,235.20 7,687.50 7,474,559.07 31,835.76 17,931.40 6,235.20 7,687.50 7,474,559.07 31,835.76 17,931.40 6,235.20 7,687.50 7,474,559.07 31,835.76 17,876.19 6,222.37 7,737.20 7,459,109 44 9/1/2029 7,445,147.39 31,835.76 17,876.19 6,222.37 7,737.20 7,459,109 44 9/1/2029 7,445,147.39 31,835.76 17,876.19 6,222.37 7,737.20 7,459,109 44 9/1/2029 7,445,147.39 31,835.76 17,876.19 6,222.37 7,737.20 7,459,109 44 9/1/2029 7,445,147.39 31,835.76 17,876.19 6,222.37 7,737.20 7,459,109 44 9/1/2029 7,445,147.39 31,835.76 17,876.19 6,222.37 7,737.20 7,459,109 56 31,835.76 17,876.19 6,222.37 7,737.20 7,459,109 56 31,835.76 17,876.19 6,222.37 7,737.20 7,459,109 56 31,835.76 17,876.19 6,222.37 7,737.20 7,459,109 56 31,835.76 17,876.19 6,222.37 7,737.20 7,459,109 56 31,835.76 17,876.19 6,222.37 7,737.20 7,459,109 56 31,835.76 17,876.19 6,100.49 7,999.24 7,366.86 7,383,341 55 17,764.15 6,166.95 7,990.57 7,380,				•			•	
26 3/1/2028 7,587,310.61 31,835.76 18,164.59 6,322.76 7,348.41 7,579,962 27 4/1/2028 7,579,962.20 31,835.76 18,147.00 6,316.63 7,372.13 7,572,590 28 5/1/2028 7,572,590.07 31,835.76 18,129.35 6,310.49 7,395.92 7,565,194 29 6/1/2028 7,565,194.15 31,835.76 18,111.64 6,304.33 7,419.79 7,557,774 30 7/1/2028 7,557,774.36 31,835.76 18,076.06 6,291.94 7,467.76 7,542.86 31 8/1/2028 7,550,330.62 31,835.76 18,076.06 6,291.94 7,467.76 7,542.86 32 9/1/2028 7,542,862.86 31,835.76 18,058.18 6,285.72 7,491.86 7,535,371 33 10/1/2028 7,535,371.00 31,835.76 18,040.24 6,279.48 7,516.04 7,527,854 34 11/1/2028 7,527,854.96 31,835.76 18,004.24 6,279.48 7,516.04 7,527,854 35 12/1/2028 7,520,314.66 31,835.76 18,004.20 6,266.93 7,564.63 7,512,750 36 1/1/2029 7,550,160.98 31,835.76 17,986.09 6,260.62 7,589.05 7,505,160 37 2/1/2029 7,505,160.98 31,835.76 17,948.69 6,247.96 7,638.11 7,489,909 39 4/1/2029 7,497,547.44 31,835.76 17,949.69 6,247.96 7,638.11 7,489,909 39 4/1/2029 7,489,909.33 31,835.76 17,941.00 6,241.60 7,662.76 7,482,246 40 5/1/2029 7,482,246.57 31,835.76 17,931.40 6,241.60 7,662.76 7,482,246 41 6/1/2029 7,474,559.07 31,835.76 17,876.19 6,222.37 7,737.20 7,495,104 43 8/1/2029 7,466,846.76 31,835.76 17,876.19 6,222.37 7,737.20 7,459,102 43 8/1/2029 7,459,109.56 31,835.76 17,876.19 6,222.37 7,737.20 7,459,102 44 9/1/2029 7,445,560.17 31,835.76 17,876.19 6,222.37 7,737.20 7,459,102 45 10/1/2029 7,443,560.17 31,835.76 17,857.67 6,215.92 7,762.17 7,451,347 46 11/1/2029 7,443,560.17 31,835.76 17,801.74 6,196.45 7,837.57 7,427,910.25 31,835.76 17,801.74 6,196.45 7,837.57 7,427,910.25 31,835.76 17,762.16 6,183.37 7,888.24 7,412,159 49 2/1/2003 7,427,910.25 31,835.76 17,764.15 6,183.37 7,888.24 7,412,159 50 3/1/2003 7,342,047.39 31,835.76 17,764.15 6,183.37 7,888.24 7,412,159 51 4/1/203 7,396,306.21 31,835.76 17,764.15 6,183.37 7,888.24 7,412,159 52 5/1/2003 7,342,047.39 31,835.76 17,641.5 6,180.39 7,964.86 7,322,345 51 4/1/203 7,396,306.21 31,835.76 17,641.5 6,180.39 7,964.86 7,388,341 52 5/1/2030 7,346,429.20 31,835.76 17,649.92 6,					•		•	
27 4/1/2028 7,579,962.20 31,835.76 18,147.00 6,316.63 7,372.13 7,572,590 28 5/1/2028 7,572,590.07 31,835.76 18,129.35 6,310.49 7,395.92 7,565,194 29 6/1/2028 7,565,194.15 31,835.76 18,191.64 6,304.33 7,419.79 7,557,774 30 7/1/2028 7,557,774.36 31,835.76 18,093.88 6,298.14 7,443.74 7,550,330 31 8/1/2028 7,550,330.62 31,835.76 18,095.81 6,299.194 7,467.76 7,542,862 32 9/1/2028 7,542,862.86 31,835.76 18,060.66 6,291.94 7,467.66 7,535,371 33 10/1/2028 7,535,371.00 31,835.76 18,040.24 6,279.48 7,516.04 7,527,854 34 11/1/2028 7,520,314.66 31,835.76 18,040.24 6,279.48 7,516.04 7,527,854 35 12/1/2028 7,520,314.66 31,835.76 18,004.20 6,266.93 7,564.63 7,512,750 36 1/1/2029 7,512,750.03 31,835.76 18,004.20 6,266.93 7,564.63 7,512,750 37 2/1/2029 7,505,160.98 31,835.76 17,986.09 6,247.96 7,638.11 7,489,909 39 4/1/2029 7,489,909.33 31,835.76 17,940.89 6,247.96 7,638.11 7,489,909 39 4/1/2029 7,489,909.33 31,835.76 17,931.40 6,235.20 7,687.50 7,474,559 41 6/1/2029 7,466,846.76 31,835.76 17,894.66 6,228.79 7,712.31 7,466,846 42 7/1/2029 7,459,109.56 31,835.76 17,894.66 6,228.79 7,712.31 7,466,846 42 7/1/2029 7,459,109.56 31,835.76 17,894.09 6,202.37 7,737.20 7,459,109 43 8/1/2029 7,459,109.56 31,835.76 17,894.09 6,202.37 7,737.20 7,459,109 43 8/1/2029 7,459,109.56 31,835.76 17,894.04 6,202.97 7,812.35 7,445,500 44 9/1/2029 7,459,109.56 31,835.76 17,894.04 6,202.97 7,762.17 7,451,347 46 11/1/2029 7,445,60.17 31,835.76 17,804.04 6,202.97 7,781.23 7,435,604 47 12/1/2029 7,427,910.25 31,835.76 17,804.04 6,202.97 7,812.35 7,435,744 48 1/1/2030 7,420,447.39 31,835.76 17,762.97 6,189.93 7,862.86 7,420,047 48 1/1/2030 7,420,447.39 31,835.76 17,762.97 6,189.93 7,862.86 7,420,047 48 1/1/2030 7,345,436.31 31,835.76 17,762.97 6,189.93 7,862.86 7,420,047 48 1/1/2030 7,345,436 31,835.76 17,762.97 6,189.93 7,862.86 7,420,047 48 1/1/2030 7,345,436 31,835.76 17,680.24 6,166.95 7,990.57 7,386,306 51 4/1/2030 7,345,436 31,835.76 17,690.06 6,136.99 8,042.23 7,364,292 55 8/1/2030 7,364,292.20 31,835.76 17,649.92 6,143.61 8,042.23 7,364,292 55 8/1				•			•	
28 5/1/2028 7,572,590.07 31,835,76 18,129.35 6,310.49 7,395.92 7,565,194 29 6/1/2028 7,565,194.15 31,835.76 18,111.64 6,304.33 7,419.79 7,557,774 30 7/1/2028 7,557,774.36 31,835.76 18,076.06 6,291.94 7,467.76 7,542,862 31 8/1/2028 7,550,330.62 31,835.76 18,076.06 6,291.94 7,467.76 7,542,862 32 9/1/2028 7,552,862.86 31,835.76 18,058.18 6,285.72 7,491.86 7,553,371 33 10/1/2028 7,527,854.96 31,835.76 18,024.25 6,273.21 7,540.30 7,520,314 35 12/1/2028 7,527,854.96 31,835.76 18,042.25 6,273.21 7,540.30 7,520,314 35 12/1/2029 7,512,750.03 31,835.76 18,004.20 6,266.93 7,564.63 7,512,756 36 1/1/2029 7,512,750.03 31,835.76 17,986.09 6,260.62 7,589.05 7,505,160 37 2/1/2029 7,507,547.44 31,835.76 17,949.89 6,247.96 7,638.11 7,489.90 39 4/1/2029 7,489,909.33 31,835.76 17,949.89 6,247.96 7,638.11 7,489.90 39 4/1/2029 7,489,909.33 31,835.76 17,949.89 6,247.96 7,638.11 7,489.90 39 4/1/2029 7,489,648.76 31,835.76 17,949.89 6,241.60 7,662.76 7,482,246.57 31,835.76 17,949.89 6,241.60 7,662.76 7,482,246.57 31,835.76 17,894.66 6,228.79 7,712.31 7,466,846 40 5/1/2029 7,486,846.76 31,835.76 17,894.66 6,228.79 7,712.31 7,466,846 42 7/1/2029 7,456,846.76 31,835.76 17,894.66 6,228.79 7,712.31 7,466,846 43 8/1/2029 7,459,109.56 31,835.76 17,894.66 6,228.79 7,712.31 7,466,846 44 9/1/2029 7,459,109.56 31,835.76 17,850.94 6,229.37 7,737.20 7,459,109 43 8/1/2029 7,451,347.39 31,835.76 17,850.44 6,202.97 7,812.35 7,437,7910 44 9/1/2029 7,451,347.39 31,835.76 17,850.44 6,202.97 7,812.35 7,437,7910 45 10/1/2029 7,443,560.17 31,835.76 17,850.44 6,202.97 7,812.35 7,427,910 47 12/1/2029 7,427,910.25 31,835.76 17,764.15 6,183.37 7,882.24 7,412,158 49 2/1/2030 7,412,159.15 31,835.76 17,764.15 6,183.37 7,882.24 7,412,158 49 2/1/2030 7,342,454.54 31,835.76 17,764.15 6,183.37 7,888.24 7,412,158 49 2/1/2030 7,396,306.21 31,835.76 17,764.15 6,183.37 7,888.24 7,412,159 51 8/1/2030 7,396,306.21 31,835.76 17,764.15 6,183.37 7,990.57 7,330,356 53 8/1/2030 7,396,306.21 31,835.76 17,64.92 6,143.61 8,042.23 7,364,292 55 8/1/2030 7,396,306.21 31,835.76 17,64.99				•			•	
29 6/1/2028 7,565,194.15 31,835.76 18,111.64 6,304.33 7,419.79 7,557,774 30 7/1/2028 7,557,774.36 31,835.76 18,093.88 6,298.14 7,443.74 7,550,330 31 8/1/2028 7,550,330.62 31,835.76 18,076.06 6,291.94 7,467.76 7,542,862 32 9/1/2028 7,542,862.86 31,835.76 18,040.24 6,279.48 7,516.04 7,527,854 34 11/1/2028 7,527,854.96 31,835.76 18,040.24 6,279.48 7,516.04 7,527,854 34 11/1/2028 7,527,854.96 31,835.76 18,040.24 6,279.48 7,516.04 7,527,854 35 12/1/2028 7,520,314.66 31,835.76 18,040.24 6,279.48 7,516.04 7,527,854 36 1/1/2029 7,550,160.93 31,835.76 17,986.09 6,260.62 7,589.05 7,505,160 37 2/1/2029 7,505,160.98 31,835.76 17,967.92 6,254.30 7,613.54 7,497,547 38 3/1/2029 7,497,547.44 31,835.76 17,946.69 6,247.96 7,638.11 7,489,903 39 4/1/2029 7,489,909.33 31,835.76 17,931.40 6,241.60 7,662.76 7,482,246 40 5/1/2029 7,489,909.33 31,835.76 17,931.40 6,241.60 7,662.76 7,482,246 41 6/1/2029 7,474,559.07 31,835.76 17,931.40 6,241.60 7,662.76 7,482,246 42 7/1/2029 7,466,846.76 31,835.76 17,876.19 6,222.37 7,737.20 7,459,103 43 8/1/2029 7,459,109.56 31,835.76 17,857.67 6,215.92 7,762.17 7,451,347 44 9/1/2029 7,459,109.56 31,835.76 17,857.67 6,215.92 7,762.17 7,451,347 44 9/1/2029 7,459,109.56 31,835.76 17,857.67 6,215.92 7,762.17 7,451,347 45 10/1/2029 7,445,560.17 31,835.76 17,809.80 6,209.46 7,787.22 7,443,560 45 10/1/2029 7,427,910.25 31,835.76 17,809.44 6,209.97 7,812.35 7,435,747 46 11/1/2029 7,427,910.25 31,835.76 17,809.44 6,209.97 7,812.35 7,435,747 47 12/1/2029 7,427,910.25 31,835.76 17,764.15 6,189.93 7,862.86 7,420,047 48 1/1/2030 7,340,4245.45 31,835.76 17,764.15 6,189.93 7,862.86 7,420,047 49 2/1/2030 7,383,341.35 31,835.76 17,764.15 6,189.93 7,862.86 7,420,047 50 3/1/2030 7,340,245.45 31,835.76 17,764.15 6,180.93 7,990.57 7,383,341 52 5/1/2030 7,383,341.35 31,835.76 17,764.15 6,180.93 7,990.57 7,383,341 52 5/1/2030 7,383,341.35 31,835.76 17,764.15 6,180.93 7,990.57 7,383,341 52 5/1/2030 7,383,341.35 31,835.76 17,764.15 6,180.90 7,999.24 7,396,306 53 6/1/2030 7,366,224.02 31,835.76 17,690.92 6,143.61 8,042.23 7,36								
30 7/1/2028 7,557,774.36 31,835.76 18,093.88 6,298.14 7,443.74 7,550,330 31 8/1/2028 7,550,330.62 31,835.76 18,076.06 6,291.94 7,467.76 7,542,862 32 9/1/2028 7,542,862.86 31,835.76 18,058.18 6,285.72 7,491.86 7,535,371 33 10/1/2028 7,535,371.00 31,835.76 18,058.18 6,285.72 7,491.86 7,527,854 34 11/1/2028 7,527,854.96 31,835.76 18,004.24 6,279.48 7,516.04 7,527,854 34 11/1/2028 7,527,854.96 31,835.76 18,004.25 6,266.93 7,564.63 7,512,750 36 11/1/2029 7,550,314.66 31,835.76 17,986.09 6,266.93 7,564.63 7,512,750 37 2/1/2029 7,505,160.98 31,835.76 17,986.09 6,266.62 7,589.05 7,505,160 37 2/1/2029 7,505,160.98 31,835.76 17,949.69 6,247.96 7,638.11 7,489,909 39 4/1/2029 7,489,909.33 31,835.76 17,949.69 6,247.96 7,638.11 7,489,909 39 4/1/2029 7,482,246.57 31,835.76 17,931.40 6,241.60 7,662.76 7,482,246 40 5/1/2029 7,474,559.07 31,835.76 17,894.66 6,228.79 7,712.31 7,466,846 42 7/1/2029 7,466,846.76 31,835.76 17,857.67 6,215.92 7,762.17 7,451,347 44 9/1/2029 7,459,109.56 31,835.76 17,857.67 6,215.92 7,762.17 7,451,347 44 9/1/2029 7,443,560.17 31,835.76 17,857.67 6,215.92 7,762.17 7,451,347 44 9/1/2029 7,443,560.17 31,835.76 17,857.67 6,209.46 7,787.22 7,443,560 45 10/1/2029 7,443,560.17 31,835.76 17,857.67 6,209.46 7,787.22 7,443,560 45 10/1/2029 7,443,560.17 31,835.76 17,857.67 6,189.93 7,862.86 7,420,047 48 1/1/2030 7,420,047.39 31,835.76 17,820.44 6,202.97 7,812.35 7,457.910 47 12/1/2029 7,443,560.17 31,835.76 17,857.67 6,189.93 7,862.86 7,420,047 48 1/1/2030 7,420,047.39 31,835.76 17,782.97 6,189.93 7,862.86 7,420,047 48 1/1/2030 7,396,306.21 31,835.76 17,765.32 6,170.20 7,939.24 7,396,306 51 4/1/2030 7,396,306.21 31,835.76 17,766.91 6,150.30 8,016.35 7,372,334 54 7/1/2030 7,380,341.35 31,835.76 17,766.91 6,150.30 8,016.35 7,372,334 54 7/1/2030 7,380,341.35 31,835.76 17,766.91 6,150.30 8,016.35 7,372,334 54 7/1/2030 7,380,341.35 31,835.76 17,766.91 6,150.30 8,016.35 7,372,334 54 7/1/2030 7,380,341.35 31,835.76 17,669.11 6,150.30 8,016.35 7,372,334 54 7/1/2030 7,380,341.35 31,835.76 17,669.91 6,143.61 8,042.23 7,364								
31 8/1/2028 7,550,330.62 31,835.76 18,076.06 6,291.94 7,467.76 7,542,862 32 9/1/2028 7,542,862.86 31,835.76 18,058.18 6,285.72 7,491.86 7,535,371 33 10/1/2028 7,527,854.96 31,835.76 18,002.25 6,273.21 7,540.30 7,527,854 34 11/1/2028 7,527,854.96 31,835.76 18,022.25 6,273.21 7,540.30 7,520,314 35 12/1/2028 7,520,314.66 31,835.76 18,004.20 6,266.93 7,564.63 7,512,750 36 1/1/2029 7,505,160.98 31,835.76 17,986.09 6,260.62 7,589.05 7,505,160 37 2/1/2029 7,497,547.44 31,835.76 17,949.69 6,247.96 7,638.11 7,489,909 39 4/1/2029 7,489,909.33 31,835.76 17,931.40 6,241.60 7,662.76 7,482,246 40 5/1/2029 7,482,246.57 31,835.76 17,913.06 6,235.20 7,687.50 7,474,559 41 6/1/2029 7,466,846.76 31,835.76 17,876.19 6,222.37 7,737.20 7,459,109 43 8/1/2029 7,459,109.56 31,835.76 17,857.67 6,215.92 7,762.17 7,451,347 44 9/1/2029 7,451,347.39 31,835.76 17,857.67 6,215.92 7,762.17 7,451,347 44 9/1/2029 7,443,560.17 31,835.76 17,820.44 6,202.97 7,812.35 7,435,747 46 11/1/2029 7,435,747.82 31,835.76 17,801.44 6,202.97 7,812.35 7,435,747 46 11/1/2029 7,435,747.82 31,835.76 17,820.44 6,202.97 7,812.35 7,435,747 46 11/1/2029 7,435,747.82 31,835.76 17,801.74 6,196.45 7,837.57 7,427,910 47 12/1/2029 7,435,747.82 31,835.76 17,801.74 6,196.45 7,837.57 7,427,910 48 1/1/2030 7,420,047.39 31,835.76 17,782.97 6,189.93 7,862.86 7,420,047 48 1/1/2030 7,420,047.39 31,835.76 17,762.32 6,170.20 7,939.24 7,396,306 51 4/1/2030 7,412,159.15 31,835.76 17,765.32 6,170.20 7,939.24 7,396,306 51 4/1/2030 7,398,341.35 31,835.76 17,764.92 6,176.80 7,913.70 7,404,245 50 3/1/2030 7,388,341.35 31,835.76 17,764.99 6,143.61 8,042.23 7,364,292 55 8/1/2030 7,388,341.35 31,835.76 17,669.11 6,150.30 8,016.35 7,372,334 54 7/1/2030 7,388,341.35 31,835.76 17,669.91 6,150.30 8,016.35 7,372,334 54 7/1/2030 7,388,341.35 31,835.76 17,669.91 6,150.30 8,016.35 7,372,334 54 7/1/2030 7,388,341.35 31,835.76 17,669.91 6,150.30 8,016.35 7,372,334 54 7/1/2030 7,388,341.35 31,835.76 17,669.91 6,150.30 8,016.35 7,372,334 54 7/1/2030 7,388,240.20 31,835.76 17,669.91 6,150.30 8,016.35 7,372				•	•	•		
32 9/1/2028 7,542,862.86 31,835.76 18,058.18 6,285.72 7,491.86 7,535,371 33 10/1/2028 7,535,371.00 31,835.76 18,040.24 6,279.48 7,516.04 7,527,854 34 11/1/2028 7,527,854.96 31,835.76 18,004.20 6,266.93 7,564.63 7,512,750 36 12/1/2029 7,512,750.03 31,835.76 17,986.09 6,266.93 7,564.63 7,512,750 36 1/1/2029 7,505,160.98 31,835.76 17,986.09 6,260.62 7,589.05 7,505,160 37 2/1/2029 7,505,160.98 31,835.76 17,987.92 6,254.30 7,613.54 7,497,547 38 3/1/2029 7,497,547.44 31,835.76 17,949.69 6,247.96 7,638.11 7,489,909 39 4/1/2029 7,489,909.33 31,835.76 17,931.40 6,241.60 7,662.76 7,482,246 40 5/1/2029 7,482,246.57 31,835.76 17,913.06 6,235.20 7,687.50 7,474,559 41 6/1/2029 7,474,559.07 31,835.76 17,894.66 6,228.79 7,712.31 7,466,846 42 7/1/2029 7,456,846.76 31,835.76 17,876.19 6,222.37 7,737.20 7,459,109 43 8/1/2029 7,459,109.56 31,835.76 17,876.19 6,221.37 7,737.20 7,459,109 43 8/1/2029 7,459,109.56 31,835.76 17,839.08 6,209.46 7,787.22 7,443,560 45 10/1/2029 7,435,747.82 31,835.76 17,820.44 6,202.97 7,812.35 7,435,747 46 11/1/2029 7,427,910.25 31,835.76 17,820.44 6,202.97 7,812.35 7,435,747 46 11/1/2029 7,427,910.25 31,835.76 17,764.15 6,183.37 7,888.24 7,412,159 49 2/1/2030 7,420,047.39 31,835.76 17,764.15 6,183.37 7,888.24 7,412,159 49 2/1/2030 7,402,245.45 31,835.76 17,764.15 6,183.37 7,888.24 7,412,159 49 2/1/2030 7,402,245.45 31,835.76 17,764.15 6,183.37 7,888.24 7,412,159 49 2/1/2030 7,388,341.35 31,835.76 17,764.15 6,183.37 7,888.24 7,412,159 49 2/1/2030 7,396,306.21 31,835.76 17,764.15 6,183.37 7,888.24 7,412,159 49 2/1/2030 7,396,306.21 31,835.76 17,764.15 6,163.59 7,905.57 7,338,340 51 4/1/2030 7,396,306.21 31,835.76 17,764.15 6,163.59 7,905.57 7,338,340 52 5/1/2030 7,388,341.33 31,835.76 17,764.15 6,163.59 7,905.57 7,338,340 53 6/1/2030 7,388,341.33 31,835.76 17,764.15 6,163.59 7,905.57 7,380,350 53 6/1/2030 7,388,341.33 31,835.76 17,764.15 6,163.59 7,905.57 7,380,350 53 6/1/2030 7,388,341.33 31,835.76 17,764.15 6,163.59 7,905.57 7,380,350 54 7/1/2030 7,388,341.33 31,835.76 17,764.15 6,163.59 7,905.57 7,380,								
33				•	•		•	
34         11/1/2028         7,527,854.96         31,835.76         18,022.25         6,273.21         7,540.30         7,520,314.65           35         12/1/2028         7,520,314.66         31,835.76         18,004.20         6,266.93         7,564.63         7,512,750.36           36         1/1/2029         7,512,750.03         31,835.76         17,986.09         6,266.62         7,589.05         7,505,160.36           37         2/1/2029         7,597,547.44         31,835.76         17,996.99         6,247.96         7,638.11         7,489,909.33           39         4/1/2029         7,489,909.33         31,835.76         17,991.69         6,247.96         7,638.11         7,489,909.33           40         5/1/2029         7,482,246.57         31,835.76         17,913.06         6,235.20         7,687.50         7,474.559.07           41         6/1/2029         7,465,90.77         31,835.76         17,876.19         6,222.37         7,737.20         7,459,109.44           42         7/1/2029         7,465,146.76         31,835.76         17,876.19         6,222.37         7,737.20         7,459,109.44           43         8/1/2029         7,459,109.56         31,835.76         17,876.19         6,222.37         7,737.20								
35         12/1/2028         7,520,314.66         31,835.76         18,004.20         6,266.93         7,564.63         7,512,750.33           36         11/1/2029         7,512,750.03         31,835.76         17,986.09         6,260.62         7,589.05         7,505,160.37           37         21/2029         7,505,160.98         31,835.76         17,949.69         6,254.30         7,613.54         7,497,547.43           38         3/1/2029         7,497,547.44         31,835.76         17,949.69         6,247.96         7,638.11         7,489,909.33           39         4/1/2029         7,489,909.33         31,835.76         17,931.40         6,241.60         7,662.76         7,482,246.40           40         5/1/2029         7,482,246.57         31,835.76         17,913.06         6,235.20         7,687.50         7,474,559           41         6/1/2029         7,447,559.07         31,835.76         17,876.19         6,222.37         7,737.20         7,459,109           43         8/1/2029         7,459,109.56         31,835.76         17,857.67         6,215.92         7,762.17         7,451,347           44         9/1/2029         7,459,109.56         31,835.76         17,870.19         6,222.37         7,737.20         7								
36         1/1/2029         7,512,750.03         31,835.76         17,986.09         6,260.62         7,589.05         7,505,160           37         2/1/2029         7,505,160.98         31,835.76         17,967.92         6,254.30         7,613.54         7,497,547           38         3/1/2029         7,489,909.33         31,835.76         17,949.69         6,247.96         7,638.11         7,489,909           39         4/1/2029         7,489,909.33         31,835.76         17,913.06         6,235.20         7,687.50         7,474,559           40         5/1/2029         7,474,559.07         31,835.76         17,894.66         6,228.79         7,712.31         7,466,846           42         7/1/2029         7,466,846.76         31,835.76         17,876.19         6,222.37         7,737.20         7,459,108           43         8/1/2029         7,459,109.56         31,835.76         17,876.19         6,222.37         7,737.20         7,459,108           45         10/1/2029         7,451,347.39         31,835.76         17,851.67         6,215.92         7,762.17         7,443,560           45         10/1/2029         7,443,560.17         31,835.76         17,801.44         6,202.97         7,812.35         7,435,747.82 <td></td> <td></td> <td></td> <td></td> <td></td> <td></td> <td>•</td> <td></td>							•	
37 2/1/2029 7,505,160.98 31,835.76 17,967.92 6,254.30 7,613.54 7,497,547 38 3/1/2029 7,497,547.44 31,835.76 17,949.69 6,247.96 7,638.11 7,489,908 39 4/1/2029 7,489,909.33 31,835.76 17,931.40 6,241.60 7,662.76 7,482,246 40 5/1/2029 7,482,246.57 31,835.76 17,913.06 6,235.20 7,687.50 7,474,559 41 6/1/2029 7,474,559.07 31,835.76 17,894.66 6,228.79 7,712.31 7,466,846 42 7/1/2029 7,466,846.76 31,835.76 17,876.19 6,222.37 7,737.20 7,459,109 43 8/1/2029 7,459,109.56 31,835.76 17,857.67 6,215.92 7,762.17 7,451,347 44 9/1/2029 7,451,347.39 31,835.76 17,839.08 6,209.46 7,787.22 7,443,560 45 10/1/2029 7,435,747.82 31,835.76 17,820.44 6,202.97 7,812.35 7,435,747 46 11/1/2029 7,435,747.82 31,835.76 17,801.74 6,196.45 7,837.57 7,427,910 47 12/1/2029 7,427,910.25 31,835.76 17,782.97 6,189.93 7,862.86 7,420,047 48 1/1/2030 7,420,047.39 31,835.76 17,764.15 6,183.37 7,888.24 7,412,159 49 2/1/2030 7,412,159.15 31,835.76 17,764.15 6,183.37 7,888.24 7,412,159 49 2/1/2030 7,404,245.45 31,835.76 17,765.22 6,170.20 7,939.24 7,396,306 51 4/1/2030 7,396,306.21 31,835.76 17,763.2 6,170.20 7,939.24 7,396,306 51 4/1/2030 7,386,350.78 31,835.76 17,688.24 6,156.95 7,990.57 7,380,350 53 6/1/2030 7,388,341.35 31,835.76 17,669.11 6,150.30 8,016.35 7,372,334 54 7/1/2030 7,372,334.43 31,835.76 17,669.92 6,136.91 8,068.18 7,356,224 55 8/1/2030 7,364,292.20 31,835.76 17,669.92 6,136.91 8,068.18 7,356,224 56 9/1/2030 7,364,292.20 31,835.76 17,699.92 6,136.91 8,068.18 7,356,224 56 9/1/2030 7,364,292.20 31,835.76 17,699.92 6,130.19 8,094.22 7,348,129 57 10/1/2030 7,348,129.80 31,835.76 17,591.97 6,123.45 8,120.34 7,340,009								
38								
39         4/1/2029         7,489,909.33         31,835.76         17,931.40         6,241.60         7,662.76         7,482,246.40           40         5/1/2029         7,482,246.57         31,835.76         17,913.06         6,235.20         7,687.50         7,474,559           41         6/1/2029         7,474,559.07         31,835.76         17,894.66         6,228.79         7,712.31         7,466,846           42         7/1/2029         7,466,846.76         31,835.76         17,876.19         6,222.37         7,737.20         7,459,109           43         8/1/2029         7,459,109.56         31,835.76         17,857.67         6,215.92         7,762.17         7,451,347           44         9/1/2029         7,459,109.56         31,835.76         17,839.08         6,209.46         7,787.22         7,443,560           45         10/1/2029         7,443,560.17         31,835.76         17,820.44         6,202.97         7,812.35         7,435,747           46         11/1/2029         7,427,910.25         31,835.76         17,820.44         6,202.97         7,862.86         7,427,910           47         12/1/2029         7,427,910.25         31,835.76         17,764.15         6,189.93         7,862.86         7,420,047 </td <td>37</td> <td>2/1/2029</td> <td>7,505,160.98</td> <td>31,835.76</td> <td>17,967.92</td> <td>6,254.30</td> <td>7,613.54</td> <td>7,497,547.</td>	37	2/1/2029	7,505,160.98	31,835.76	17,967.92	6,254.30	7,613.54	7,497,547.
40       5/1/2029       7,482,246.57       31,835.76       17,913.06       6,235.20       7,687.50       7,474,559         41       6/1/2029       7,474,559.07       31,835.76       17,894.66       6,228.79       7,712.31       7,466,846         42       7/1/2029       7,466,846.76       31,835.76       17,876.19       6,222.37       7,737.20       7,459,109         43       8/1/2029       7,459,109.56       31,835.76       17,857.67       6,215.92       7,762.17       7,451,347         44       9/1/2029       7,451,347.39       31,835.76       17,839.08       6,209.46       7,787.22       7,435,747         45       10/1/2029       7,435,747.82       31,835.76       17,820.44       6,202.97       7,812.35       7,427,910         47       12/1/2029       7,427,910.25       31,835.76       17,782.97       6,189.93       7,862.86       7,420,047         48       1/1/2030       7,420,047.39       31,835.76       17,745.26       6,176.80       7,913.70       7,404,245         50       3/1/2030       7,412,159.15       31,835.76       17,745.26       6,176.80       7,913.70       7,404,245         51       4/1/2030       7,396,306.21       31,835.76       17,763.2 </td <td>38</td> <td>3/1/2029</td> <td>7,497,547.44</td> <td>31,835.76</td> <td>17,949.69</td> <td>6,247.96</td> <td>7,638.11</td> <td>7,489,909.</td>	38	3/1/2029	7,497,547.44	31,835.76	17,949.69	6,247.96	7,638.11	7,489,909.
41       6/1/2029       7,474,559.07       31,835.76       17,894.66       6,228.79       7,712.31       7,466,846         42       7/1/2029       7,466,846.76       31,835.76       17,876.19       6,222.37       7,737.20       7,459,109         43       8/1/2029       7,459,109.56       31,835.76       17,857.67       6,215.92       7,762.17       7,451,347         44       9/1/2029       7,451,347.39       31,835.76       17,839.08       6,209.46       7,787.22       7,443,560         45       10/1/2029       7,443,560.17       31,835.76       17,820.44       6,202.97       7,812.35       7,435,747         46       11/1/2029       7,427,910.25       31,835.76       17,782.97       6,189.93       7,862.86       7,420,047         47       12/1/2029       7,427,910.25       31,835.76       17,764.15       6,183.37       7,888.24       7,412,159         49       2/1/2030       7,412,159.15       31,835.76       17,745.26       6,176.80       7,913.70       7,404,245         50       3/1/2030       7,396,306.21       31,835.76       17,726.32       6,170.20       7,939.24       7,396,306         51       4/1/2030       7,396,306.21       31,835.76       17,707.31	39	4/1/2029	7,489,909.33	31,835.76	17,931.40	6,241.60	7,662.76	7,482,246.
42       7/1/2029       7,466,846.76       31,835.76       17,876.19       6,222.37       7,737.20       7,459,109         43       8/1/2029       7,459,109.56       31,835.76       17,857.67       6,215.92       7,762.17       7,451,347         44       9/1/2029       7,451,347.39       31,835.76       17,839.08       6,209.46       7,787.22       7,443,560         45       10/1/2029       7,435,747.82       31,835.76       17,820.44       6,202.97       7,812.35       7,435,747         46       11/1/2029       7,427,910.25       31,835.76       17,782.97       6,189.93       7,862.86       7,420,047         47       12/1/2030       7,420,047.39       31,835.76       17,764.15       6,183.37       7,888.24       7,412,159         49       2/1/2030       7,412,159.15       31,835.76       17,745.26       6,176.80       7,913.70       7,404,245         50       3/1/2030       7,404,245.45       31,835.76       17,707.31       6,163.59       7,964.86       7,388,341         52       5/1/2030       7,388,341.35       31,835.76       17,669.11       6,150.95       7,990.57       7,380,350         53       6/1/2030       7,386,350.78       31,835.76       17,669.11	40	5/1/2029	7,482,246.57	31,835.76	17,913.06	6,235.20	7,687.50	7,474,559.
43       8/1/2029       7,459,109.56       31,835.76       17,857.67       6,215.92       7,762.17       7,451,347         44       9/1/2029       7,451,347.39       31,835.76       17,839.08       6,209.46       7,787.22       7,443,560         45       10/1/2029       7,443,560.17       31,835.76       17,820.44       6,202.97       7,812.35       7,435,747         46       11/1/2029       7,427,910.25       31,835.76       17,782.97       6,189.93       7,862.86       7,420,047         47       12/1/2029       7,427,910.25       31,835.76       17,764.15       6,183.37       7,888.24       7,412,159         49       2/1/2030       7,412,159.15       31,835.76       17,745.26       6,176.80       7,913.70       7,404,245         50       3/1/2030       7,404,245.45       31,835.76       17,726.32       6,170.20       7,939.24       7,396,306         51       4/1/2030       7,388,341.35       31,835.76       17,707.31       6,163.59       7,964.86       7,388,341         52       5/1/2030       7,388,341.35       31,835.76       17,688.24       6,156.95       7,990.57       7,380,350         53       6/1/2030       7,380,350.78       31,835.76       17,649.92	41	6/1/2029	7,474,559.07	31,835.76	17,894.66	6,228.79	7,712.31	7,466,846.
44       9/1/2029       7,451,347.39       31,835.76       17,839.08       6,209.46       7,787.22       7,443,560         45       10/1/2029       7,443,560.17       31,835.76       17,820.44       6,202.97       7,812.35       7,435,747         46       11/1/2029       7,435,747.82       31,835.76       17,801.74       6,196.45       7,837.57       7,427,910         47       12/1/2029       7,427,910.25       31,835.76       17,782.97       6,189.93       7,862.86       7,420,047         48       1/1/2030       7,420,047.39       31,835.76       17,764.15       6,183.37       7,888.24       7,412,159         49       2/1/2030       7,412,159.15       31,835.76       17,745.26       6,176.80       7,913.70       7,404,245         50       3/1/2030       7,404,245.45       31,835.76       17,726.32       6,170.20       7,939.24       7,396,306         51       4/1/2030       7,386,306.21       31,835.76       17,707.31       6,163.59       7,964.86       7,380,350         53       6/1/2030       7,380,350.78       31,835.76       17,669.11       6,150.30       8,016.35       7,372,334         54       7/1/2030       7,364,292.20       31,835.76       17,649.92	42	7/1/2029	7,466,846.76	31,835.76	17,876.19	6,222.37	7,737.20	7,459,109.
45       10/1/2029       7,443,560.17       31,835.76       17,820.44       6,202.97       7,812.35       7,435,747.47         46       11/1/2029       7,435,747.82       31,835.76       17,801.74       6,196.45       7,837.57       7,427,910         47       12/1/2029       7,427,910.25       31,835.76       17,782.97       6,189.93       7,862.86       7,420,047         48       1/1/2030       7,420,047.39       31,835.76       17,764.15       6,183.37       7,888.24       7,412,159         49       2/1/2030       7,412,159.15       31,835.76       17,745.26       6,176.80       7,913.70       7,404,245         50       3/1/2030       7,404,245.45       31,835.76       17,726.32       6,170.20       7,939.24       7,396,306         51       4/1/2030       7,396,306.21       31,835.76       17,707.31       6,163.59       7,964.86       7,380,350         52       5/1/2030       7,388,341.35       31,835.76       17,688.24       6,156.95       7,990.57       7,380,350         53       6/1/2030       7,372,334.43       31,835.76       17,649.92       6,143.61       8,042.23       7,364,292         55       8/1/2030       7,364,292.20       31,835.76       17,630	43	8/1/2029	7,459,109.56	31,835.76	17,857.67	6,215.92	7,762.17	7,451,347.
45       10/1/2029       7,443,560.17       31,835.76       17,820.44       6,202.97       7,812.35       7,435,747         46       11/1/2029       7,435,747.82       31,835.76       17,801.74       6,196.45       7,837.57       7,427,910         47       12/1/2029       7,427,910.25       31,835.76       17,782.97       6,189.93       7,862.86       7,420,047         48       1/1/2030       7,420,047.39       31,835.76       17,764.15       6,183.37       7,888.24       7,412,159         49       2/1/2030       7,412,159.15       31,835.76       17,745.26       6,176.80       7,913.70       7,404,245         50       3/1/2030       7,404,245.45       31,835.76       17,726.32       6,170.20       7,939.24       7,396,306         51       4/1/2030       7,396,306.21       31,835.76       17,707.31       6,163.59       7,964.86       7,380,350         53       6/1/2030       7,380,350.78       31,835.76       17,669.11       6,150.30       8,016.35       7,372,334         54       7/1/2030       7,372,334.43       31,835.76       17,649.92       6,143.61       8,042.23       7,364,292         55       8/1/2030       7,364,292.20       31,835.76       17,611.35	44	9/1/2029	7,451,347.39	31,835.76	17,839.08	6,209.46	7,787.22	7,443,560.
46       11/1/2029       7,435,747.82       31,835.76       17,801.74       6,196.45       7,837.57       7,427,910.47         47       12/1/2029       7,427,910.25       31,835.76       17,782.97       6,189.93       7,862.86       7,420,047         48       1/1/2030       7,420,047.39       31,835.76       17,764.15       6,183.37       7,888.24       7,412,159         49       2/1/2030       7,412,159.15       31,835.76       17,745.26       6,176.80       7,913.70       7,404,245         50       3/1/2030       7,404,245.45       31,835.76       17,726.32       6,170.20       7,939.24       7,396,306         51       4/1/2030       7,396,306.21       31,835.76       17,707.31       6,163.59       7,964.86       7,388,341         52       5/1/2030       7,388,341.35       31,835.76       17,688.24       6,156.95       7,990.57       7,380,350         53       6/1/2030       7,380,350.78       31,835.76       17,669.11       6,150.30       8,016.35       7,372,334         54       7/1/2030       7,364,292.20       31,835.76       17,649.92       6,143.61       8,042.23       7,364,292         55       8/1/2030       7,356,224.02       31,835.76       17,611.								7,435,747.
47       12/1/2029       7,427,910.25       31,835.76       17,782.97       6,189.93       7,862.86       7,420,047         48       1/1/2030       7,420,047.39       31,835.76       17,764.15       6,183.37       7,888.24       7,412,159         49       2/1/2030       7,412,159.15       31,835.76       17,745.26       6,176.80       7,913.70       7,404,245         50       3/1/2030       7,404,245.45       31,835.76       17,726.32       6,170.20       7,939.24       7,396,306         51       4/1/2030       7,396,306.21       31,835.76       17,707.31       6,163.59       7,964.86       7,388,341         52       5/1/2030       7,388,341.35       31,835.76       17,688.24       6,156.95       7,990.57       7,380,350         53       6/1/2030       7,380,350.78       31,835.76       17,669.11       6,150.30       8,016.35       7,372,334         54       7/1/2030       7,372,334.43       31,835.76       17,649.92       6,143.61       8,042.23       7,364,292         55       8/1/2030       7,364,292.20       31,835.76       17,630.67       6,136.91       8,068.18       7,356,224         56       9/1/2030       7,348,129.80       31,835.76       17,591.97 </td <td></td> <td></td> <td></td> <td></td> <td></td> <td></td> <td></td> <td></td>								
48       1/1/2030       7,420,047.39       31,835.76       17,764.15       6,183.37       7,888.24       7,412,159         49       2/1/2030       7,412,159.15       31,835.76       17,745.26       6,176.80       7,913.70       7,404,245         50       3/1/2030       7,404,245.45       31,835.76       17,726.32       6,170.20       7,939.24       7,396,306         51       4/1/2030       7,396,306.21       31,835.76       17,707.31       6,163.59       7,964.86       7,388,341         52       5/1/2030       7,388,341.35       31,835.76       17,688.24       6,156.95       7,990.57       7,380,350         53       6/1/2030       7,380,350.78       31,835.76       17,669.11       6,150.30       8,016.35       7,372,334         54       7/1/2030       7,372,334.43       31,835.76       17,649.92       6,143.61       8,042.23       7,364,292         55       8/1/2030       7,364,292.20       31,835.76       17,630.67       6,136.91       8,068.18       7,356,224         56       9/1/2030       7,348,129.80       31,835.76       17,591.97       6,123.45       8,120.34       7,340,009					•			
49       2/1/2030       7,412,159.15       31,835.76       17,745.26       6,176.80       7,913.70       7,404,245.55         50       3/1/2030       7,404,245.45       31,835.76       17,726.32       6,170.20       7,939.24       7,396,306.65         51       4/1/2030       7,396,306.21       31,835.76       17,707.31       6,163.59       7,964.86       7,388,341         52       5/1/2030       7,388,341.35       31,835.76       17,688.24       6,156.95       7,990.57       7,380,350         53       6/1/2030       7,380,350.78       31,835.76       17,669.11       6,150.30       8,016.35       7,372,334         54       7/1/2030       7,372,334.43       31,835.76       17,649.92       6,143.61       8,042.23       7,364,292         55       8/1/2030       7,364,292.20       31,835.76       17,630.67       6,136.91       8,068.18       7,356,224         56       9/1/2030       7,356,224.02       31,835.76       17,611.35       6,130.19       8,094.22       7,348,129         57       10/1/2030       7,348,129.80       31,835.76       17,591.97       6,123.45       8,120.34       7,340,009								
50       3/1/2030       7,404,245.45       31,835.76       17,726.32       6,170.20       7,939.24       7,396,306.50         51       4/1/2030       7,396,306.21       31,835.76       17,707.31       6,163.59       7,964.86       7,388,341         52       5/1/2030       7,388,341.35       31,835.76       17,688.24       6,156.95       7,990.57       7,380,350         53       6/1/2030       7,380,350.78       31,835.76       17,669.11       6,150.30       8,016.35       7,372,334         54       7/1/2030       7,372,334.43       31,835.76       17,649.92       6,143.61       8,042.23       7,364,292         55       8/1/2030       7,364,292.20       31,835.76       17,630.67       6,136.91       8,068.18       7,356,224         56       9/1/2030       7,356,224.02       31,835.76       17,611.35       6,130.19       8,094.22       7,348,129         57       10/1/2030       7,348,129.80       31,835.76       17,591.97       6,123.45       8,120.34       7,340,009								
51       4/1/2030       7,396,306.21       31,835.76       17,707.31       6,163.59       7,964.86       7,388,341         52       5/1/2030       7,388,341.35       31,835.76       17,688.24       6,156.95       7,990.57       7,380,350         53       6/1/2030       7,380,350.78       31,835.76       17,669.11       6,150.30       8,016.35       7,372,334         54       7/1/2030       7,372,334.43       31,835.76       17,649.92       6,143.61       8,042.23       7,364,292         55       8/1/2030       7,364,292.20       31,835.76       17,630.67       6,136.91       8,068.18       7,356,224         56       9/1/2030       7,356,224.02       31,835.76       17,611.35       6,130.19       8,094.22       7,348,129         57       10/1/2030       7,348,129.80       31,835.76       17,591.97       6,123.45       8,120.34       7,340,009								
52       5/1/2030       7,388,341.35       31,835.76       17,688.24       6,156.95       7,990.57       7,380,350         53       6/1/2030       7,380,350.78       31,835.76       17,669.11       6,150.30       8,016.35       7,372,334         54       7/1/2030       7,372,334.43       31,835.76       17,649.92       6,143.61       8,042.23       7,364,292         55       8/1/2030       7,364,292.20       31,835.76       17,630.67       6,136.91       8,068.18       7,356,224         56       9/1/2030       7,356,224.02       31,835.76       17,611.35       6,130.19       8,094.22       7,348,129         57       10/1/2030       7,348,129.80       31,835.76       17,591.97       6,123.45       8,120.34       7,340,009								
53       6/1/2030       7,380,350.78       31,835.76       17,669.11       6,150.30       8,016.35       7,372,334         54       7/1/2030       7,372,334.43       31,835.76       17,649.92       6,143.61       8,042.23       7,364,292         55       8/1/2030       7,364,292.20       31,835.76       17,630.67       6,136.91       8,068.18       7,356,224         56       9/1/2030       7,356,224.02       31,835.76       17,611.35       6,130.19       8,094.22       7,348,129         57       10/1/2030       7,348,129.80       31,835.76       17,591.97       6,123.45       8,120.34       7,340,009								
54       7/1/2030       7,372,334.43       31,835.76       17,649.92       6,143.61       8,042.23       7,364,292         55       8/1/2030       7,364,292.20       31,835.76       17,630.67       6,136.91       8,068.18       7,356,224         56       9/1/2030       7,356,224.02       31,835.76       17,611.35       6,130.19       8,094.22       7,348,129         57       10/1/2030       7,348,129.80       31,835.76       17,591.97       6,123.45       8,120.34       7,340,009								
55       8/1/2030       7,364,292.20       31,835.76       17,630.67       6,136.91       8,068.18       7,356,224         56       9/1/2030       7,356,224.02       31,835.76       17,611.35       6,130.19       8,094.22       7,348,129         57       10/1/2030       7,348,129.80       31,835.76       17,591.97       6,123.45       8,120.34       7,340,009							•	
56 9/1/2030 7,356,224.02 31,835.76 17,611.35 6,130.19 8,094.22 7,348,129 57 10/1/2030 7,348,129.80 31,835.76 17,591.97 6,123.45 8,120.34 7,340,009								
57 10/1/2030 7,348,129.80 31,835.76 17,591.97 6,123.45 8,120.34 7,340,009							•	
							•	7,348,129.8
58 11/1/2030 7,340.009.46 31.835.76 17.572.53 6.116.68 8.146.55 7.331.862								7,340,009.4
1,01,000 0,110,000 1,001,000	58	11/1/2030	7,340,009.46	31,835.76	17,572.53	6,116.68	8,146.55	7,331,862.9

1

## MARKET RATE LOAN AMORTIZATION SCHEDULE

	59 12/1	Date	Balance	Payment	(Cost of Funds)	(Admin Fees)	Principal	Balance
		/2030	7,331,862.91	31,835.76	17,553.03	6,109.89	8,172.84	7,323,690.07
	60 1/1		7,323,690.07	31,835.76	17,533.46	6,103.08	8,199.22	7,315,490.85
	61 2/1	/2031	7,315,490.85	31,835.76	17,513.83	6,096.25	8,225.68	7,307,265.17
			7,307,265.17	31,835.76	17,494.14	6,089.39	8,252.23	7,299,012.94
			7,299,012.94	31,835.76	17,474.38	6,082.52	8,278.86	7,290,734.08
			7,290,734.08	31,835.76	17,454.56	6,075.62	8,305.58	7,282,428.50
			7,282,428.50	31,835.76 31,835.76	17,434.68 17,414.73	6,068.69 6,061.75	8,332.39 8,359.28	7,274,096.11
			7,274,096.11 7,265,736.83	31,835.76	17,394.72	6,054.78	8,386.26	7,265,736.83 7,257,350.57
			7,257,350.57	31,835.76	17,374.64	6,047.79	8,413.33	7,248,937.24
			7,248,937.24	31,835.76	17,354.50	6,040.78	8,440.48	7,240,496.76
			7,240,496.76	31,835.76	17,334.29	6,033.75	8,467.72	7,232,029.04
	71 12/1	/2031	7,232,029.04	31,835.76	17,314.02	6,026.69	8,495.05	7,223,533.99
			7,223,533.99	31,835.76	17,293.68	6,019.61	8,522.47	7,215,011.52
			7,215,011.52	31,835.76	17,273.28	6,012.51	8,549.97	7,206,461.55
			7,206,461.55	31,835.76	17,252.81	6,005.38	8,577.57	7,197,883.98
			7,197,883.98	31,835.76	17,232.27	5,998.24	8,605.25	7,189,278.73
			7,189,278.73 7,180,645.71	31,835.76	17,211.67	5,991.07	8,633.02	7,180,645.71
			7,171,984.83	31,835.76 31,835.76	17,191.00 17,170.27	5,983.88 5,976.65	8,660.88 8,688.84	7,171,984.83 7,163,295.99
			7,163,295.99	31,835.76	17,149.47	5,969.41	8,716.88	7,154,579.11
			7,154,579.11	31,835.76	17,128.60	5,962.15	8,745.01	7,145,834.10
			7,145,834.10	31,835.76	17,107.66	5,954.86	8,773.24	7,137,060.86
	82 11/1	/2032	7,137,060.86	31,835.76	17,086.66	5,947.55	8,801.55	7,128,259.31
	83 12/1	/2032	7,128,259.31	31,835.76	17,065.59	5,940.21	8,829.96	7,119,429.35
			7,119,429.35	31,835.76	17,044.45	5,932.86	8,858.45	7,110,570.90
			7,110,570.90	31,835.76	17,023.24	5,925.48	8,887.04	7,101,683.86
			7,101,683.86	31,835.76	17,001.96	5,918.07	8,915.73	7,092,768.13
			7,092,768.13	31,835.76	16,980.62 16,050.31	5,910.64 5,003.18	8,944.50 9,073.37	7,083,823.63
			7,083,823.63 7,074,850.26	31,835.76 31,835.76	16,959.21 16,937.72	5,903.18 5,895.71	8,973.37 9,002.33	7,074,850.26 7,065,847.93
			7,065,847.93	31,835.76	16,916.17	5,888.21	9,031.38	7,056,816.55
			7,056,816.55	31,835.76	16,894.55	5,880.68	9,060.53	7,047,756.02
			7,047,756.02	31,835.76	16,872.86	5,873.13	9,089.77	7,038,666.25
	93 10/1	/2033	7,038,666.25	31,835.76	16,851.09	5,865.56	9,119.11	7,029,547.14
			7,029,547.14	31,835.76	16,829.26	5,857.96	9,148.54	7,020,398.60
			7,020,398.60	31,835.76	16,807.36	5,850.33	9,178.07	7,011,220.53
			7,011,220.53	31,835.76	16,785.39	5,842.68	9,207.69	7,002,012.84
			7,002,012.84	31,835.76	16,763.34	5,835.01	9,237.41	6,992,775.43
			6,992,775.43 6,983,508.21	31,835.76 31,835.76	16,741.23 16,719.04	5,827.31 5,819.59	9,267.22 9,297.13	6,983,508.21 6,974,211.08
			6,974,211.08	31,835.76	16,696.78	5,811.85	9,327.13	6,964,883.95
			6,964,883.95	31,835.76	16,674.45	5,804.07	9,357.24	6,955,526.71
			6,955,526.71	31,835.76	16,652.05	5,796.27	9,387.44	6,946,139.27
1	03 8/1	/2034	6,946,139.27	31,835.76	16,629.58	5,788.45	9,417.73	6,936,721.54
1	04 9/1	/2034	6,936,721.54	31,835.76	16,607.03	5,780.60	9,448.13	6,927,273.41
			6,927,273.41	31,835.76	16,584.41	5,772.73	9,478.62	6,917,794.79
			6,917,794.79	31,835.76	16,561.72	5,764.83	9,509.21	6,908,285.58
			6,908,285.58	31,835.76	16,538.95	5,756.91	9,539.90	6,898,745.68
			6,898,745.68 6,889,174.99	31,835.76 31,835.76	16,516.11 16,493.20	5,748.96 5,740.98	9,570.69 9,601.58	6,889,174.99 6,879,573.41
			6,879,573.41	31,835.76	16,470.21	5,732.98	9,632.57	6,869,940.84
			6,869,940.84	31,835.76	16,447.15	5,724.95	9,663.66	6,860,277.18
			6,860,277.18	31,835.76	16,424.02	5,716.90	9,694.84	6,850,582.34
1			6,850,582.34	31,835.76	16,400.81	5,708.82	9,726.13	6,840,856.21
1	14 7/1	/2035	6,840,856.21	31,835.76	16,377.52	5,700.72	9,757.52	6,831,098.69
			6,831,098.69	31,835.76	16,354.16	5,692.58	9,789.02	6,821,309.67
			6,821,309.67	31,835.76	16,330.73	5,684.42	9,820.61	6,811,489.06
			6,811,489.06	31,835.76	16,307.22	5,676.24	9,852.30	6,801,636.76
			6,801,636.76	31,835.76	16,283.63	5,668.03	9,884.10	6,791,752.66
			6,791,752.66	31,835.76	16,259.97	5,659.79 5,651.53	9,916.00	6,781,836.66
			6,781,836.66 6,771,888.66	31,835.76 31,835.76	16,236.23 16,212.41	5,651.53 5,643.24	9,948.00 9,980.11	6,771,888.66 6,761,908.55
			6,761,908.55	31,835.76	16,212.41	5,634.92	10,012.32	6,751,896.23
			6,751,896.23	31,835.76	16,164.55	5,626.58	10,044.63	6,741,851.60
			6,741,851.60	31,835.76	16,140.50	5,618.21	10,077.05	6,731,774.55
			6,731,774.55	31,835.76	16,116.37	5,609.82	10,109.57	6,721,664.98

## MARKET RATE LOAN AMORTIZATION SCHEDULE

Period 126	Date	Balance		(Cost of Funds)	(Admin Fees)	Principal	Balance
• = •	7/1/2036	6,721,664.98	31,835.76	16,092.17	5,601.39	10,142.20	6,711,522.78
127	8/1/2036	6,711,522.78	31,835.76	16,067.89	5,592.93	10,174.94	6,701,347.84
128	9/1/2036	6,701,347.84	31,835.76	16,043.53	5,584.46	10,207.77	6,691,140.07
129	10/1/2036	6,691,140.07	31,835.76	16,019.09	5,575.95	10,240.72	6,680,899.35
130	11/1/2036	6,680,899.35	31,835.76	15,994.57	5,567.42	10,273.77	6,670,625.58
131	12/1/2036	6,670,625.58	31,835.76	15,969.98	5,558.85	10,306.93	6,660,318.65
132	1/1/2037	6,660,318.65	31,835.76	15,945.30	5,550.27	10,340.19	6,649,978.46
133	2/1/2037	6,649,978.46	31,835.76	15,920.55	5,541.65	10,373.56	6,639,604.90
134	3/1/2037	6,639,604.90	31,835.76	15,895.71	5,533.01	10,407.04	6,629,197.86
135 136	4/1/2037 5/1/2037	6,629,197.86 6,618,757.23	31,835.76 31,835.76	15,870.80 15,845.80	5,524.33 5,515.63	10,440.63 10,474.33	6,618,757.23 6,608,282.90
137	6/1/2037	6,608,282.90	31,835.76	15,820.72	5,506.91	10,474.33	6,597,774.77
138	7/1/2037	6,597,774.77	31,835.76	15,795.57	5,498.14	10,542.05	6,587,232.72
139	8/1/2037	6,587,232.72	31,835.76	15,770.33	5,489.36	10,576.07	6,576,656.65
140	9/1/2037	6,576,656.65	31,835.76	15,745.01	5,480.55	10,610.20	6,566,046.45
141	10/1/2037	6,566,046.45	31,835.76	15,719.61	5,471.70	10,644.45	6,555,402.00
142	11/1/2037	6,555,402.00	31,835.76	15,694.12	5,462.84	10,678.80	6,544,723.20
143	12/1/2037	6,544,723.20	31,835.76	15,668.56	5,453.93	10,713.27	6,534,009.93
144	1/1/2038	6,534,009.93	31,835.76	15,642.91	5,445.01	10,747.84	6,523,262.09
145	2/1/2038	6,523,262.09	31,835.76	15,617.18	5,436.05	10,782.53	6,512,479.56
146	3/1/2038	6,512,479.56	31,835.76	15,591.36	5,427.07	10,817.33	6,501,662.23
147	4/1/2038	6,501,662.23	31,835.76	15,565.47	5,418.05	10,852.24	6,490,809.99
148	5/1/2038	6,490,809.99	31,835.76	15,539.49	5,409.00	10,887.27	6,479,922.72
149	6/1/2038	6,479,922.72	31,835.76	15,513.42	5,399.94	10,922.40	6,469,000.32
150	7/1/2038	6,469,000.32	31,835.76	15,487.27	5,390.84	10,957.65	6,458,042.67
151	8/1/2038	6,458,042.67	31,835.76	15,461.04	5,381.70	10,993.02	6,447,049.65
152	9/1/2038	6,447,049.65	31,835.76	15,434.72	5,372.54	11,028.50	6,436,021.15
153	10/1/2038	6,436,021.15	31,835.76	15,408.32	5,363.35	11,064.09	6,424,957.06
154	11/1/2038	6,424,957.06	31,835.76	15,381.83	5,354.13	11,099.80	6,413,857.26
155	12/1/2038	6,413,857.26	31,835.76	15,355.26	5,344.88	11,135.62	6,402,721.64
156	1/1/2039	6,402,721.64	31,835.76	15,328.60	5,335.60	11,171.56	6,391,550.08
157	2/1/2039	6,391,550.08	31,835.76	15,301.85	5,326.29	11,207.62	6,380,342.46
158	3/1/2039	6,380,342.46	31,835.76	15,275.02	5,316.95	11,243.79	6,369,098.67
159	4/1/2039	6,369,098.67	31,835.76	15,248.10	5,307.58	11,280.08	6,357,818.59
160	5/1/2039	6,357,818.59	31,835.76	15,221.09	5,298.19	11,316.48	6,346,502.11
161	6/1/2039	6,346,502.11	31,835.76	15,194.00	5,288.75	11,353.01	6,335,149.10
162 163	7/1/2039 8/1/2039	6,335,149.10 6,323,759.45	31,835.76	15,166.82	5,279.29	11,389.65	6,323,759.45
164	9/1/2039	6,312,333.04	31,835.76 31,835.76	15,139.55 15,112.20	5,269.80 5,260.28	11,426.41 11,463.28	6,312,333.04 6,300,869.76
165	10/1/2039	6,300,869.76	31,835.76	15,112.20	5,250.73	11,500.28	6,289,369.48
166	11/1/2039	6,289,369.48	31,835.76	15,057.22	5,241.14	11,537.40	6,277,832.08
167	12/1/2039	6,277,832.08	31,835.76	15,029.60	5,231.53	11,574.63	6,266,257.45
168	1/1/2040	6,266,257.45	31,835.76	15,001.89	5,221.88	11,611.99	6,254,645.46
169	2/1/2040	6,254,645.46	31,835.76	14,974.09	5,212.20	11,649.47	6,242,995.99
170	3/1/2040	6,242,995.99	31,835.76	14,946.20	5,202.50	11,687.06	6,231,308.93
171	4/1/2040	6,231,308.93	31,835.76	14,918.22	5,192.76	11,724.78	6,219,584.15
172	5/1/2040	6,219,584.15	31,835.76	14,890.15	5,182.99	11,762.62	6,207,821.53
173	6/1/2040	6,207,821.53	31,835.76	14,861.99	5,173.18	11,800.59	6,196,020.94
174	7/1/2040	6,196,020.94	31,835.76	14,833.74	5,163.35	11,838.67	6,184,182.27
175	8/1/2040	6,184,182.27	31,835.76	14,805.40	5,153.48	11,876.88	6,172,305.39
176	9/1/2040	6,172,305.39	31,835.76	14,776.96	5,143.59	11,915.21	6,160,390.18
177	10/1/2040	6,160,390.18	31,835.76	14,748.44	5,133.65	11,953.67	6,148,436.51
178	11/1/2040	6,148,436.51	31,835.76	14,719.82	5,123.70	11,992.24	6,136,444.27
179	12/1/2040	6,136,444.27	31,835.76	14,691.11	5,113.70	12,030.95	6,124,413.32
180	1/1/2041	6,124,413.32	31,835.76	14,662.30	5,103.68	12,069.78	6,112,343.54
181	2/1/2041	6,112,343.54	31,835.76	14,633.41	5,093.62	12,108.73	6,100,234.81
182	3/1/2041	6,100,234.81	31,835.76	14,604.42	5,083.53	12,147.81	6,088,087.00
183	4/1/2041	6,088,087.00	31,835.76	14,575.34	5,073.40	12,187.02	6,075,899.98
184	5/1/2041	6,075,899.98	31,835.76	14,546.16	5,063.25	12,226.35	6,063,673.63
185	6/1/2041	6,063,673.63	31,835.76	14,516.89	5,053.06	12,265.81	6,051,407.82
186	7/1/2041	6,051,407.82	31,835.76	14,487.52	5,042.84	12,305.40	6,039,102.42
187	8/1/2041	6,039,102.42	31,835.76	14,458.06	5,032.59	12,345.11	6,026,757.31
188	9/1/2041	6,026,757.31	31,835.76	14,428.51	5,022.30	12,384.95	6,014,372.36
189	10/1/2041	6,014,372.36	31,835.76	14,398.86	5,011.98	12,424.92	6,001,947.44
190	11/1/2041	6,001,947.44	31,835.76	14,369.11	5,001.63	12,465.02	5,989,482.42
191	12/1/2041	5,989,482.42	31,835.76	14,339.27	4,991.24	12,505.25	5,976,977.17
192	1/1/2042	5,976,977.17	31,835.76	14,309.33	4,980.82	12,545.61	5,964,431.5

Period	Date	Beginning Balance	Monthly Payment	Interest (Cost of Funds)	Interest (Admin Fees)	Principal	Ending Balance
193	2/1/2042	5,964,431.56	31,835.76	14,279.30	4,970.36	12,586.10	5,951,845.46
194	3/1/2042	5,951,845.46	31,835.76	14,249.16	4,959.88	12,626.72	5,939,218.74
195	4/1/2042	5,939,218.74	31,835.76	14,218.94	4,949.34	12,667.48	5,926,551.26
196	5/1/2042	5,926,551.26	31,835.76	14,188.61	4,938.79	12,708.36	5,913,842.90
197	6/1/2042	5,913,842.90	31,835.76	14,158.18	4,928.21	12,749.37	5,901,093.53
198 199	7/1/2042	5,901,093.53 5,888,303.01	31,835.76	14,127.66	4,917.58	12,790.52	5,888,303.01
200	8/1/2042 9/1/2042	5,875,471.21	31,835.76 31,835.76	14,097.04 14,066.32	4,906.92 4,896.22	12,831.80 12,873.22	5,875,471.21 5,862,597.99
201	10/1/2042	5,862,597.99	31,835.76	14,035.50	4,885.50	12,914.76	5,849,683.23
202	11/1/2042	5,849,683.23	31,835.76	14,004.58	4,874.74	12,956.44	5,836,726.79
203	12/1/2042	5,836,726.79	31,835.76	13,973.56	4,863.94	12,998.26	5,823,728.53
204	1/1/2043	5,823,728.53	31,835.76	13,942.44	4,853.11	13,040.21	5,810,688.32
205	2/1/2043	5,810,688.32	31,835.76	13,911.22	4,842.24	13,082.30	5,797,606.02
206	3/1/2043	5,797,606.02	31,835.76	13,879.90	4,831.34	13,124.52	5,784,481.50
207	4/1/2043	5,784,481.50	31,835.76	13,848.48	4,820.40	13,166.88	5,771,314.62
208 209	5/1/2043 6/1/2043	5,771,314.62 5,758,105.25	31,835.76 31,835.76	13,816.96 13,785.34	4,809.43 4,798.42	13,209.37 13,252.00	5,758,105.25
210	7/1/2043	5,744,853.25	31,835.76	13,753.61	4,787.38	13,294.77	5,744,853.25 5,731,558.48
211	8/1/2043	5,731,558.48	31,835.76	13,721.78	4,776.30	13,337.68	5,718,220.80
212	9/1/2043	5,718,220.80	31,835.76	13,689.85	4,765.18	13,380.73	5,704,840.07
213	10/1/2043	5,704,840.07	31,835.76	13,657.81	4,754.04	13,423.91	5,691,416.16
214	11/1/2043	5,691,416.16	31,835.76	13,625.68	4,742.84	13,467.24	5,677,948.92
215	12/1/2043	5,677,948.92	31,835.76	13,593.44	4,731.62	13,510.70	5,664,438.22
216	1/1/2044	5,664,438.22	31,835.76	13,561.09	4,720.37	13,554.30	5,650,883.92
217	2/1/2044	5,650,883.92	31,835.76	13,528.64	4,709.07	13,598.05	5,637,285.87
218	3/1/2044	5,637,285.87	31,835.76	13,496.09	4,697.73	13,641.94	5,623,643.93
219 220	4/1/2044 5/1/2044	5,623,643.93 5,609,957.97	31,835.76 31,835.76	13,463.43 13,430.66	4,686.37 4,674.97	13,685.96 13,730.13	5,609,957.97 5,596,227.84
221	6/1/2044	5,596,227.84	31,835.76	13,397.79	4,663.52	13,774.45	5,582,453.39
222	7/1/2044	5,582,453.39	31,835.76	13,364.81	4,652.05	13,818.90	5,568,634.49
223	8/1/2044	5,568,634.49	31,835.76	13,331.73	4,640.53	13,863.50	5,554,770.99
224	9/1/2044	5,554,770.99	31,835.76	13,298.54	4,628.97	13,908.25	5,540,862.74
225	10/1/2044	5,540,862.74	31,835.76	13,265.24	4,617.39	13,953.13	5,526,909.61
226	11/1/2044	5,526,909.61	31,835.76	13,231.84	4,605.75	13,998.17	5,512,911.44
227	12/1/2044	5,512,911.44	31,835.76	13,198.32	4,594.10	14,043.34	5,498,868.10
228 229	1/1/2045 2/1/2045	5,498,868.10 5,484,779.43	31,835.76 31,835.76	13,164.70 13,130.97	4,582.39 4,570.65	14,088.67 14,134.14	5,484,779.43 5,470,645.29
230	3/1/2045	5,470,645.29	31,835.76	13,097.14	4,558.87	14,179.75	5,456,465.54
231	4/1/2045	5,456,465.54	31,835.76	13,063.19	4,547.05	14,225.52	5,442,240.02
232	5/1/2045	5,442,240.02	31,835.76	13,029.13	4,535.20	14,271.43	5,427,968.59
233	6/1/2045	5,427,968.59	31,835.76	12,994.96	4,523.31	14,317.49	5,413,651.10
234	7/1/2045	5,413,651.10	31,835.76	12,960.69	4,511.37	14,363.70	5,399,287.40
235	8/1/2045	5,399,287.40	31,835.76	12,926.30	4,499.41	14,410.05	5,384,877.35
236	9/1/2045	5,384,877.35	31,835.76	12,891.80	4,487.40	14,456.56	5,370,420.79
237 238	10/1/2045 11/1/2045	5,370,420.79 5,355,917.57	31,835.76 31,835.76	12,857.19 12,822.47	4,475.35 4,463.26	14,503.22 14,550.03	5,355,917.57 5,341,367.54
239	12/1/2045	5,341,367.54	31,835.76	12,787.63	4,451.14	14,596.99	5,326,770.55
240	1/1/2046	5,326,770.55	31,835.76	12,752.69	4,438.97	14,644.10	5,312,126.45
241	2/1/2046	5,312,126.45	31,835.76	12,717.63	4,426.77	14,691.36	5,297,435.09
242	3/1/2046	5,297,435.09	31,835.76	12,682.46	4,414.53	14,738.77	5,282,696.32
243	4/1/2046	5,282,696.32	31,835.76	12,647.17	4,402.25	14,786.34	5,267,909.98
244	5/1/2046	5,267,909.98	31,835.76	12,611.77	4,389.93	14,834.06	5,253,075.92
245	6/1/2046	5,253,075.92	31,835.76	12,576.26	4,377.56	14,881.94	5,238,193.98
246 247	7/1/2046 8/1/2046	5,238,193.98 5,223,264.01	31,835.76 31,835.76	12,540.63 12,504.89	4,365.16 4,352.72	14,929.97 14,978.15	5,223,264.01 5,208,285.86
248	9/1/2046	5,208,285.86	31,835.76	12,469.03	4,340.24	15,026.49	5,193,259.37
249	10/1/2046	5,193,259.37	31,835.76	12,433.05	4,327.72	15,074.99	5,178,184.38
250	11/1/2046	5,178,184.38	31,835.76	12,396.96	4,315.16	15,123.64	5,163,060.74
251	12/1/2046	5,163,060.74	31,835.76	12,360.75	4,302.56	15,172.45	5,147,888.29
252	1/1/2047	5,147,888.29	31,835.76	12,324.43	4,289.91	15,221.42	5,132,666.87
253	2/1/2047	5,132,666.87	31,835.76	12,287.99	4,277.22	15,270.55	5,117,396.32
254	3/1/2047	5,117,396.32	31,835.76	12,251.43	4,264.50	15,319.83	5,102,076.49
255 256	4/1/2047 5/1/2047	5,102,076.49 5,086,707,31	31,835.76	12,214.75	4,251.73	15,369.28	5,086,707.21
256 257	5/1/2047 6/1/2047	5,086,707.21 5,071,288.33	31,835.76 31,835.76	12,177.96 12,141.04	4,238.92 4,226.08	15,418.88 15,468.64	5,071,288.33 5,055,819.69
257 258	6/1/2047 7/1/2047	5,055,819.69	31,835.76	12,141.04	4,220.06	15,466.64	5,040,301.12
259	8/1/2047	5,040,301.12	31,835.76	12,066.86	4,200.25	15,568.65	5,024,732.47
200	0/1/2041	0,0 +0,00 1.12	01,000.70	12,000.00	7,200.20	10,000.00	0,027,102.41

Period	Date	Beginning Balance	Monthly Payment	Interest (Cost of Funds)	Interest (Admin Fees)	Principal	Ending Balance
260	9/1/2047	5,024,732.47	31,835.76	12,029.59	4,187.27	15,618.90	5,009,113.57
261	10/1/2047	5,009,113.57	31,835.76	11,992.19	4,174.26	15,669.31	4,993,444.26
262	11/1/2047	4,993,444.26	31,835.76	11,954.68	4,161.20	15,719.88	4,977,724.38
263	12/1/2047	4,977,724.38	31,835.76	11,917.05	4,148.10	15,770.61	4,961,953.77
264	1/1/2048	4,961,953.77	31,835.76	11,879.29	4,134.96	15,821.51	4,946,132.26
265	2/1/2048	4,946,132.26	31,835.76	11,841.41	4,121.78	15,872.57	4,930,259.69
266	3/1/2048	4,930,259.69	31,835.76	11,803.41	4,108.55	15,923.80	4,914,335.89
267	4/1/2048	4,914,335.89	31,835.76	11,765.29	4,095.28	15,975.19	4,898,360.70
268	5/1/2048	4,898,360.70	31,835.76	11,727.04	4,081.97	16,026.75	4,882,333.95
269 270	6/1/2048 7/1/2048	4,882,333.95 4,866,255.48	31,835.76 31,835.76	11,688.67 11,650.18	4,068.62 4,055.21	16,078.47 16,130.37	4,866,255.48 4,850,125.11
270 271	8/1/2048	4,850,125.11	31,835.76	11,611.56	4,033.21	16,130.37	4,833,942.68
272	9/1/2048	4,833,942.68	31,835.76	11,572.82	4,028.29	16,132.43	4,817,708.03
273	10/1/2048	4,817,708.03	31,835.76	11,533.95	4,014.76	16,287.05	4,801,420.98
274	11/1/2048	4,801,420.98	31,835.76	11,494.96	4,001.19	16,339.61	4,785,081.37
275	12/1/2048	4,785,081.37	31,835.76	11,455.84	3,987.57	16,392.35	4,768,689.02
276	1/1/2049	4,768,689.02	31,835.76	11,416.60	3,973.91	16,445.25	4,752,243.77
277	2/1/2049	4,752,243.77	31,835.76	11,377.23	3,960.20	16,498.33	4,735,745.44
278	3/1/2049	4,735,745.44	31,835.76	11,337.73	3,946.45	16,551.58	4,719,193.86
279	4/1/2049	4,719,193.86	31,835.76	11,298.10	3,932.67	16,604.99	4,702,588.87
280	5/1/2049	4,702,588.87	31,835.76	11,258.35	3,918.82	16,658.59	4,685,930.28
281	6/1/2049	4,685,930.28	31,835.76	11,218.47	3,904.94	16,712.35	4,669,217.93
282	7/1/2049	4,669,217.93	31,835.76	11,178.46	3,891.01	16,766.29	4,652,451.64
283	8/1/2049	4,652,451.64	31,835.76	11,138.32	3,877.04	16,820.40	4,635,631.24
284 285	9/1/2049 10/1/2049	4,635,631.24	31,835.76 31,835.76	11,098.05 11,057.65	3,863.02	16,874.69 16,929.15	4,618,756.55
286	11/1/2049	4,618,756.55 4,601,827.40	31,835.76	11,017.12	3,848.96 3,834.86	16,929.15	4,601,827.40 4,584,843.62
287	12/1/2049	4,584,843.62	31,835.76	10,976.46	3,820.70	17,038.60	4,567,805.02
288	1/1/2050	4,567,805.02	31,835.76	10,935.67	3,806.50	17,093.59	4,550,711.43
289	2/1/2050	4,550,711.43	31,835.76	10,894.74	3,792.26	17,148.76	4,533,562.67
290	3/1/2050	4,533,562.67	31,835.76	10,853.69	3,777.97	17,204.10	4,516,358.57
291	4/1/2050	4,516,358.57	31,835.76	10,812.50	3,763.63	17,259.63	4,499,098.94
292	5/1/2050	4,499,098.94	31,835.76	10,771.18	3,749.25	17,315.33	4,481,783.61
293	6/1/2050	4,481,783.61	31,835.76	10,729.73	3,734.82	17,371.21	4,464,412.40
294	7/1/2050	4,464,412.40	31,835.76	10,688.14	3,720.34	17,427.28	4,446,985.12
295	8/1/2050	4,446,985.12	31,835.76	10,646.42	3,705.82	17,483.52	4,429,501.60
296	9/1/2050	4,429,501.60	31,835.76	10,604.56	3,691.25	17,539.95	4,411,961.65
297	10/1/2050	4,411,961.65	31,835.76	10,562.57 10,520.44	3,676.63	17,596.56	4,394,365.09
298 299	11/1/2050 12/1/2050	4,394,365.09 4,376,711.74	31,835.76 31,835.76	10,520.44	3,661.97 3,647.26	17,653.35 17,710.32	4,376,711.74 4,359,001.42
300	1/1/2051	4,359,001.42	31,835.76	10,435.78	3,632.50	17,710.32	4,341,233.94
301	2/1/2051	4,341,233.94	31,835.76	10,393.24	3,617.69	17,824.83	4,323,409.11
302	3/1/2051	4,323,409.11	31,835.76	10,350.57	3,602.84	17,882.35	4,305,526.76
303	4/1/2051	4,305,526.76	31,835.76	10,307.75	3,587.94	17,940.07	4,287,586.69
304	5/1/2051	4,287,586.69	31,835.76	10,264.80	3,572.99	17,997.97	4,269,588.72
305	6/1/2051	4,269,588.72	31,835.76	10,221.72	3,557.99	18,056.05	4,251,532.67
306	7/1/2051	4,251,532.67	31,835.76	10,178.49	3,542.94	18,114.33	4,233,418.34
307	8/1/2051	4,233,418.34	31,835.76	10,135.12	3,527.85	18,172.79	4,215,245.55
308	9/1/2051	4,215,245.55	31,835.76	10,091.61	3,512.71	18,231.44	4,197,014.11
309 310	10/1/2051 11/1/2051	4,197,014.11 4,178,723.83	31,835.76 31,835.76	10,047.97 10,004.18	3,497.51 3,482.27	18,290.28 18,349.31	4,178,723.83 4,160,374.52
310	12/1/2051	4,176,723.63	31,835.76	9,960.25	3,466.98	18,408.53	4,141,965.99
312	1/1/2052	4,141,965.99	31,835.76	9,916.18	3,451.64	18,467.94	4,123,498.05
313	2/1/2052	4,123,498.05	31,835.76	9,871.96	3,436.25	18,527.55	4,104,970.50
314	3/1/2052	4,104,970.50	31,835.76	9,827.61	3,420.81	18,587.34	4,086,383.16
315	4/1/2052	4,086,383.16	31,835.76	9,783.11	3,405.32	18,647.33	4,067,735.83
316	5/1/2052	4,067,735.83	31,835.76	9,738.46	3,389.78	18,707.52	4,049,028.31
317	6/1/2052	4,049,028.31	31,835.76	9,693.68	3,374.19	18,767.89	4,030,260.42
318	7/1/2052	4,030,260.42	31,835.76	9,648.75	3,358.55	18,828.46	4,011,431.96
319	8/1/2052	4,011,431.96	31,835.76	9,603.67	3,342.86	18,889.23	3,992,542.73
320	9/1/2052	3,992,542.73	31,835.76	9,558.45	3,327.12	18,950.19	3,973,592.54
321	10/1/2052	3,973,592.54	31,835.76	9,513.08	3,311.33	19,011.35	3,954,581.19
322 323	11/1/2052 12/1/2052	3,954,581.19 3,935,508.48	31,835.76 31,835.76	9,467.56 9,421.90	3,295.49 3,279.59	19,072.71 19,134.27	3,935,508.48 3,916,374.21
323 324	1/1/2052	3,916,374.21	31,835.76	9,376.09	3,263.65	19,134.27 19,196.02	3,897,178.19
325	2/1/2053	3,897,178.19	31,835.76	9,330.14	3,247.65	19,257.97	3,877,920.22
326	3/1/2053	3,877,920.22	31,835.76	9,284.03	3,231.60	19,320.13	3,858,600.09
		•	*	•	-	•	-

Period	Date	Beginning Balance	Monthly Payment	Interest (Cost of Funds)	Interest (Admin Fees)	Principal	Endin Balanc
327	4/1/2053	3,858,600.09	31,835.76	9,237.78	3,215.50	19,382.48	3,839,217.61
328	5/1/2053	3,839,217.61	31,835.76	9,191.37	3,199.35	19,445.04	3,819,772.57
329	6/1/2053	3,819,772.57	31,835.76	9,144.82	3,183.15	19,507.79	3,800,264.78
330	7/1/2053	3,800,264.78	31,835.76	9,098.12	3,166.89	19,570.75	3,780,694.03
331	8/1/2053	3,780,694.03	31,835.76	9,051.27	3,150.57	19,633.92	3,761,060.11
332 333	9/1/2053 10/1/2053	3,761,060.11 3,741,362.83	31,835.76 31,835.76	9,004.26 8,957.10	3,134.22 3,117.81	19,697.28 19,760.85	3,741,362.83 3,721,601.98
334	11/1/2053	3,721,601.98	31,835.76	8,909.79	3,101.34	19,760.83	3,721,001.90
335	12/1/2053	3,701,777.35	31,835.76	8,862.33	3,084.82	19,888.61	3,681,888.74
336	1/1/2054	3,681,888.74	31,835.76	8,814.72	3,068.24	19,952.80	3,661,935.94
337	2/1/2054	3,661,935.94	31,835.76	8,766.95	3,051.61	20,017.20	3,641,918.74
338	3/1/2054	3,641,918.74	31,835.76	8,719.03	3,034.93	20,081.80	3,621,836.94
339	4/1/2054	3,621,836.94	31,835.76	8,670.95	3,018.20	20,146.61	3,601,690.33
340	5/1/2054	3,601,690.33	31,835.76	8,622.72	3,001.41	20,211.63	3,581,478.70
341	6/1/2054	3,581,478.70	31,835.76	8,574.33	2,984.56	20,276.87	3,561,201.83
342	7/1/2054	3,561,201.83	31,835.76	8,525.78	2,967.67	20,342.31	3,540,859.52
343	8/1/2054	3,540,859.52	31,835.76	8,477.08	2,950.72	20,407.96	3,520,451.56
344	9/1/2054	3,520,451.56	31,835.76	8,428.23	2,933.70	20,473.83	3,499,977.73
345	10/1/2054	3,499,977.73	31,835.76	8,379.21	2,916.65	20,539.90	3,479,437.83
346	11/1/2054	3,479,437.83	31,835.76	8,330.04	2,899.53	20,606.19	3,458,831.64
347	12/1/2054	3,458,831.64	31,835.76	8,280.70	2,882.36	20,672.70	3,438,158.94
348	1/1/2055	3,438,158.94	31,835.76	8,231.21	2,865.13	20,739.42	3,417,419.52
349	2/1/2055	3,417,419.52	31,835.76	8,181.56 9 121.75	2,847.85	20,806.35	3,396,613.17
350 351	3/1/2055 4/1/2055	3,396,613.17 3,375,739.67	31,835.76 31,835.76	8,131.75 8,081.77	2,830.51 2,813.12	20,873.50 20,940.87	3,375,739.67 3,354,798.80
352	5/1/2055	3,354,798.80	31,835.76	8,031.64	2,795.67	21,008.45	3,333,790.35
353	6/1/2055	3,333,790.35	31,835.76	7,981.34	2,778.16	21,006.45	3,312,714.09
354	7/1/2055	3,312,714.09	31,835.76	7,930.89	2,760.59	21,144.28	3,291,569.8
355	8/1/2055	3,291,569.81	31,835.76	7,880.26	2,742.98	21,212.52	3,270,357.29
356	9/1/2055	3,270,357.29	31,835.76	7,829.48	2,725.30	21,280.98	3,249,076.3
357	10/1/2055	3,249,076.31	31,835.76	7,778.53	2,707.57	21,349.66	3,227,726.65
358	11/1/2055	3,227,726.65	31,835.76	7,727.42	2,689.77	21,418.57	3,206,308.08
359	12/1/2055	3,206,308.08	31,835.76	7,676.14	2,671.93	21,487.69	3,184,820.39
360	1/1/2056	3,184,820.39	31,835.76	7,624.70	2,654.02	21,557.04	3,163,263.35
361	2/1/2056	3,163,263.35	31,835.76	7,573.09	2,636.05	21,626.62	3,141,636.73
362	3/1/2056	3,141,636.73	31,835.76	7,521.31	2,618.03	21,696.42	3,119,940.3
363	4/1/2056	3,119,940.31	31,835.76	7,469.37	2,599.95	21,766.44	3,098,173.87
364	5/1/2056	3,098,173.87	31,835.76	7,417.26	2,581.81	21,836.69	3,076,337.18
365	6/1/2056	3,076,337.18	31,835.76	7,364.98	2,563.62	21,907.16	3,054,430.02
366	7/1/2056	3,054,430.02	31,835.76	7,312.53	2,545.36	21,977.87	3,032,452.15
367	8/1/2056	3,032,452.15	31,835.76	7,259.92	2,527.04	22,048.80	3,010,403.35
368 369	9/1/2056 10/1/2056	3,010,403.35 2,988,283.39	31,835.76 31,835.76	7,207.13 7,154.17	2,508.67 2,490.24	22,119.96 22,191.35	2,988,283.39 2,966,092.04
370	11/1/2056	2,966,092.04	31,835.76	7,101.05	2,490.24	22,191.33	2,943,829.07
371	12/1/2056	2,943,829.07	31,835.76	7,101.05	2,453.19	22,334.82	2,921,494.2
372	1/1/2057	2,921,494.25	31,835.76	6,994.28	2,434.57	22,406.91	2,899,087.34
373	2/1/2057	2,899,087.34	31,835.76	6,940.63	2,415.91	22,479.22	2,876,608.12
374	3/1/2057	2,876,608.12	31,835.76	6,886.82	2,397.17	22,551.77	2,854,056.35
375	4/1/2057	2,854,056.35	31,835.76	6,832.82	2,378.39	22,624.55	2,831,431.80
376	5/1/2057	2,831,431.80	31,835.76	6,778.66	2,359.53	22,697.57	2,808,734.23
377	6/1/2057	2,808,734.23	31,835.76	6,724.32	2,340.61	22,770.83	2,785,963.40
378	7/1/2057	2,785,963.40	31,835.76	6,669.81	2,321.63	22,844.32	2,763,119.08
379	8/1/2057	2,763,119.08	31,835.76	6,615.11	2,302.60	22,918.05	2,740,201.03
380	9/1/2057	2,740,201.03	31,835.76	6,560.25	2,283.50	22,992.01	2,717,209.02
381	10/1/2057	2,717,209.02	31,835.76	6,505.20	2,264.34	23,066.22	2,694,142.80
382	11/1/2057	2,694,142.80	31,835.76	6,449.98	2,245.12	23,140.66	2,671,002.14
383	12/1/2057	2,671,002.14	31,835.76	6,394.58	2,225.83	23,215.35	2,647,786.79
384	1/1/2058	2,647,786.79	31,835.76	6,339.00	2,206.49	23,290.27	2,624,496.52
385	2/1/2058	2,624,496.52	31,835.76	6,283.24	2,187.08	23,365.44	2,601,131.0
386	3/1/2058	2,601,131.08	31,835.76	6,227.30 6 171 18	2,167.61	23,440.85	2,577,690.23
387 388	4/1/2058 5/1/2058	2,577,690.23 2,554,173,73	31,835.76 31,835.76	6,171.18 6.114.88	2,148.08 2.128.48	23,516.50 23,592.40	2,554,173.73 2,530,581.33
388 389		2,554,173.73 2,530,581,33	31,835.76 31,835,76	6,114.88 6,058.40	2,128.48 2 108 82	•	
390	6/1/2058 7/1/2058	2,530,581.33 2,506,912.79	31,835.76 31,835.76	6,058.40 6,001.74	2,108.82 2,089.09	23,668.54 23,744.93	2,506,912.79 2,483,167.86
390 391	8/1/2058	2,483,167.86	31,835.76	5,944.89	2,069.09	23,744.93 23,821.56	2,463,167.60
J 🖰 I		·				•	
392	9/1/2058	2,459,346.30	31,835.76	5,887.86	2,049.45	23,898.45	2,435,447.85

Period	Date	Beginning Balance	Monthly Payment	Interest (Cost of Funds)	Interest (Admin Fees)	Principal	Ending Balance
394	11/1/2058	2,411,472.27	31,835.76	5,773.25	2,009.56	24,052.95	2,387,419.32
395	12/1/2058	2,387,419.32	31,835.76	5,715.66	1,989.52	24,130.58	2,363,288.74
396	1/1/2059	2,363,288.74	31,835.76	5,657.89	1,969.41	24,208.46	2,339,080.28
397	2/1/2059	2,339,080.28	31,835.76	5,599.93	1,949.24	24,286.59	2,314,793.69
398	3/1/2059	2,314,793.69	31,835.76	5,541.79	1,928.99	24,364.98	2,290,428.71
399	4/1/2059	2,290,428.71	31,835.76	5,483.46	1,908.69	24,443.61	2,265,985.10
400	5/1/2059	2,265,985.10	31,835.76	5,424.94	1,888.32	24,522.50	2,241,462.60
401	6/1/2059	2,241,462.60	31,835.76	5,366.23	1,867.89	24,601.64	2,216,860.96
402	7/1/2059	2,216,860.96	31,835.76	5,307.33	1,847.39	24,681.04	2,192,179.92
403 404	8/1/2059 9/1/2059	2,192,179.92	31,835.76 31,835.76	5,248.24 5,188.96	1,826.82 1,806.19	24,760.70 24,840.61	2,167,419.22
404	10/1/2059	2,167,419.22 2,142,578.61	31,835.76	5,129.49	1,785.49	24,920.78	2,142,578.61 2,117,657.83
406	11/1/2059	2,117,657.83	31,835.76	5,069.83	1,764.72	25,001.21	2,092,656.62
407	12/1/2059	2,092,656.62	31,835.76	5,009.98	1,743.88	25,081.90	2,067,574.72
408	1/1/2060	2,067,574.72	31,835.76	4,949.93	1,722.98	25,162.85	2,042,411.87
409	2/1/2060	2,042,411.87	31,835.76	4,889.69	1,702.01	25,244.06	2,017,167.81
410	3/1/2060	2,017,167.81	31,835.76	4,829.25	1,680.97	25,325.54	1,991,842.27
411	4/1/2060	1,991,842.27	31,835.76	4,768.62	1,659.87	25,407.27	1,966,435.00
412	5/1/2060	1,966,435.00	31,835.76	4,707.79	1,638.70	25,489.27	1,940,945.73
413	6/1/2060	1,940,945.73	31,835.76	4,646.77	1,617.45	25,571.54	1,915,374.19
414	7/1/2060	1,915,374.19	31,835.76	4,585.55	1,596.14	25,654.07	1,889,720.12
415	8/1/2060	1,889,720.12	31,835.76	4,524.13	1,574.77	25,736.86	1,863,983.26
416	9/1/2060	1,863,983.26	31,835.76	4,462.52	1,553.32	25,819.92	1,838,163.34
417	10/1/2060	1,838,163.34	31,835.76	4,400.70	1,531.80	25,903.26	1,812,260.08
418 419	11/1/2060 12/1/2060	1,812,260.08	31,835.76	4,338.69 4,276.47	1,510.21	25,986.86 26,070.73	1,786,273.22 1,760,202.49
420	1/1/2060	1,786,273.22 1,760,202.49	31,835.76 31,835.76	4,214.06	1,488.56 1,466.83	26,154.87	1,780,202.49
421	2/1/2061	1,734,047.62	31,835.76	4,151.44	1,445.04	26,239.28	1,707,808.34
422	3/1/2061	1,707,808.34	31,835.76	4,088.62	1,423.17	26,323.97	1,681,484.37
423	4/1/2061	1,681,484.37	31,835.76	4,025.60	1,401.24	26,408.92	1,655,075.45
424	5/1/2061	1,655,075.45	31,835.76	3,962.37	1,379.23	26,494.16	1,628,581.29
425	6/1/2061	1,628,581.29	31,835.76	3,898.95	1,357.15	26,579.66	1,602,001.63
426	7/1/2061	1,602,001.63	31,835.76	3,835.31	1,335.00	26,665.45	1,575,336.18
427	8/1/2061	1,575,336.18	31,835.76	3,771.47	1,312.78	26,751.51	1,548,584.67
428	9/1/2061	1,548,584.67	31,835.76	3,707.43	1,290.49	26,837.84	1,521,746.83
429	10/1/2061	1,521,746.83	31,835.76	3,643.18	1,268.12	26,924.46	1,494,822.37
430	11/1/2061	1,494,822.37	31,835.76	3,578.72	1,245.68	27,011.36	1,467,811.01
431	12/1/2061	1,467,811.01	31,835.76	3,514.05	1,223.18	27,098.53	1,440,712.48
432 433	1/1/2062 2/1/2062	1,440,712.48 1,413,526.49	31,835.76 31,835.76	3,449.17 3,384.09	1,200.60 1,177.94	27,185.99 27,273.73	1,413,526.49 1,386,252.76
434	3/1/2062	1,386,252.76	31,835.76	3,318.79	1,155.21	27,361.76	1,358,891.00
435	4/1/2062	1,358,891.00	31,835.76	3,253.29	1,132.41	27,450.06	1,331,440.94
436	5/1/2062	1,331,440.94	31,835.76	3,187.57	1,109.53	27,538.66	1,303,902.28
437	6/1/2062	1,303,902.28	31,835.76	3,121.64	1,086.59	27,627.53	1,276,274.75
438	7/1/2062	1,276,274.75	31,835.76	3,055.50	1,063.56	27,716.70	1,248,558.05
439	8/1/2062	1,248,558.05	31,835.76	2,989.14	1,040.47	27,806.15	1,220,751.90
440	9/1/2062	1,220,751.90	31,835.76	2,922.57	1,017.29	27,895.90	1,192,856.00
441	10/1/2062	1,192,856.00	31,835.76	2,855.79	994.04	27,985.93	1,164,870.07
442	11/1/2062	1,164,870.07	31,835.76	2,788.79	970.72	28,076.25	1,136,793.82
443 444	12/1/2062	1,136,793.82	31,835.76 31,835.76	2,721.57	947.33 923.85	28,166.86	1,108,626.96
444	1/1/2063 2/1/2063	1,108,626.96 1,080,369.19	31,835.76	2,654.14 2,586.48	923.83	28,257.77 28,348.97	1,080,369.19 1,052,020.22
446	3/1/2063	1,052,020.22	31,835.76	2,518.62	876.68	28,440.46	1,023,579.76
447	4/1/2063	1,023,579.76	31,835.76	2,450.53	852.98	28,532.25	995,047.51
448	5/1/2063	995,047.51	31,835.76	2,382.22	829.20	28,624.34	966,423.17
449	6/1/2063	966,423.17	31,835.76	2,313.69	805.35	28,716.72	937,706.45
450	7/1/2063	937,706.45	31,835.76	2,244.94	781.42	28,809.40	908,897.05
451	8/1/2063	908,897.05	31,835.76	2,175.97	757.41	28,902.38	879,994.67
452	9/1/2063	879,994.67	31,835.76	2,106.77	733.33	28,995.66	850,999.01
453	10/1/2063	850,999.01	31,835.76	2,037.36	709.16	29,089.24	821,909.77
454	11/1/2063	821,909.77	31,835.76	1,967.71	684.93	29,183.12	792,726.65
455 450	12/1/2063	792,726.65	31,835.76	1,897.85	660.60	29,277.31	763,449.34
456 457	1/1/2064	763,449.34	31,835.76	1,827.75	636.21	29,371.80	734,077.54
457 458	2/1/2064 3/1/2064	734,077.54 704,610.95	31,835.76 31,835.76	1,757.44 1,686.89	611.73 587.18	29,466.59 29,561.69	704,610.95 675,049.26
456 459	3/1/2004 4/1/2064	675,049.26	31,835.76	1,616.12	562.54	29,657.10	645,392.16
460	5/1/2064	645,392.16	31,835.76	1,545.12	537.82	29,752.82	615,639.34
700	J, 1/2007	5 10,00Z. IU	01,000.10	1,070.12	301.02	20,102.02	J 10,000.0 <del>1</del>

			Beginning	Monthly	Interest	Interest		Ending
P	eriod	Date	Balance	Payment	(Cost of Funds)	(Admin Fees)	Principal	Balance
	461	6/1/2064	615,639.34	31,835.76	1,473.89	513.03	29,848.84	585,790.50
	462	7/1/2064	585,790.50	31,835.76	1,402.43	488.16	29,945.17	555,845.33
	463	8/1/2064	555,845.33	31,835.76	1,330.74	463.20	30,041.82	525,803.51
	464	9/1/2064	525,803.51	31,835.76	1,258.81	438.17	30,138.78	495,664.73
	465	10/1/2064	495,664.73	31,835.76	1,186.66	413.05	30,236.05	465,428.68
	466	11/1/2064	465,428.68	31,835.76	1,114.27	387.86	30,333.63	435,095.05
	467	12/1/2064	435,095.05	31,835.76	1,041.65	362.58	30,431.53	404,663.52
	468	1/1/2065	404,663.52	31,835.76	968.79	337.22	30,529.75	374,133.77
	469	2/1/2065	374,133.77	31,835.76	895.70	311.78	30,628.28	343,505.49
	470	3/1/2065	343,505.49	31,835.76	822.38	286.25	30,727.13	312,778.36
	471	4/1/2065	312,778.36	31,835.76	748.81	260.65	30,826.30	281,952.06
	472	5/1/2065	281,952.06	31,835.76	675.01	234.96	30,925.79	251,026.27
	473	6/1/2065	251,026.27	31,835.76	600.98	209.18	31,025.60	220,000.67
	474	7/1/2065	220,000.67	31,835.76	526.70	183.33	31,125.73	188,874.94
	475	8/1/2065	188,874.94	31,835.76	452.18	157.40	31,226.18	157,648.76
	476	9/1/2065	157,648.76	31,835.76	377.42	131.38	31,326.96	126,321.80
	477	10/1/2065	126,321.80	31,835.76	302.42	105.27	31,428.07	94,893.73
	478	11/1/2065	94,893.73	31,835.76	227.18	79.08	31,529.50	63,364.23
	479	12/1/2065	63,364.23	31,835.76	151.70	52.80	31,631.26	31,732.97
	480	1/1/2066	31,732.97	31,835.39	75.97	26.45	31,732.97	(0.00)

Project Name: 629 Post

Sponsor: Swords to Plowshares Veterans Rights Organization

Loan Amount	4,283,328.00
Rate	0.95763%
Term	40
Amortization	40
Monthly Payment	10,745.06

# BELOW MARKET RATE LOAN AMORTIZATION SCHEDULE

		Beginning	Monthly			Endin
Period	Date	Balance	Payment	Interest	Principal	Baland
1	2/1/2026	4,283,328.00	10,745.06	3,418.20	7,326.86	4,276,001.14
2	3/1/2026	4,276,001.14	10,745.06	3,412.36	7,332.70	4,268,668.44
3	4/1/2026	4,268,668.44	10,745.06	3,406.50	7,338.56	4,261,329.88
4	5/1/2026	4,261,329.88	10,745.06	3,400.65	7,344.41	4,253,985.47
5	6/1/2026	4,253,985.47	10,745.06	3,394.79	7,350.27	4,246,635.20
6	7/1/2026	4,246,635.20	10,745.06	3,388.92	7,356.14	4,239,279.06
7	8/1/2026	4,239,279.06	10,745.06	3,383.05	7,362.01	4,231,917.05
8	9/1/2026	4,231,917.05	10,745.06	3,377.18	7,367.88	4,224,549.17
9	10/1/2026	4,224,549.17	10,745.06	3,371.30	7,373.76	4,217,175.4
10	11/1/2026	4,217,175.41	10,745.06	3,365.41	7,379.65	4,209,795.76
11	12/1/2026		10,745.06	•	7,385.54	
		4,209,795.76	•	3,359.52		4,202,410.22
12	1/1/2027	4,202,410.22	10,745.06	3,353.63	7,391.43	4,195,018.79
13	2/1/2027	4,195,018.79	10,745.06	3,347.73	7,397.33	4,187,621.46
14	3/1/2027	4,187,621.46	10,745.06	3,341.83	7,403.23	4,180,218.23
15	4/1/2027	4,180,218.23	10,745.06	3,335.92	7,409.14	4,172,809.09
16	5/1/2027	4,172,809.09	10,745.06	3,330.01	7,415.05	4,165,394.0
17	6/1/2027	4,165,394.04	10,745.06	3,324.09	7,420.97	4,157,973.0
18	7/1/2027	4,157,973.07	10,745.06	3,318.17	7,426.89	4,150,546.1
19	8/1/2027	4,150,546.18	10,745.06	3,312.24	7,432.82	4,143,113.3
20	9/1/2027	4,143,113.36	10,745.06	3,306.31	7,438.75	4,135,674.6
21	10/1/2027	4,135,674.61	10,745.06	3,300.37	7,444.69	4,128,229.9
22	11/1/2027	4,128,229.92	10,745.06	3,294.43	7,450.63	4,120,779.2
23	12/1/2027	4,120,779.29	10,745.06	3,288.48	7,456.58	4,113,322.7
24	1/1/2028	4,113,322.71	10,745.06	3,282.53	7,462.53	4,105,860.1
25	2/1/2028	4,105,860.18	10,745.06	3,276.58	7,468.48	4,098,391.7
26	3/1/2028	4,098,391.70	10,745.06	3,270.62	7,474.44	4,090,917.2
27	4/1/2028	4,090,917.26	10,745.06	3,264.65	7,480.41	4,083,436.8
28	5/1/2028	4,083,436.85	10,745.06	3,258.68	7,486.38	4,075,950.4
29	6/1/2028	4,075,950.47	10,745.06	3,252.71	7,492.35	4,068,458.1
30	7/1/2028	4,068,458.12	10,745.06	3,246.73	7,498.33	4,060,959.7
31	8/1/2028	4,060,959.79	10,745.06	3,240.75	7,504.31	4,053,455.4
32	9/1/2028	4,053,455.48	10,745.06	3,234.76	7,510.30	4,045,945.1
33	10/1/2028	4,045,945.18	10,745.06	3,228.77	7,516.29	4,038,428.8
34	11/1/2028	4,038,428.89	10,745.06	3,222.77	7,522.29	4,030,906.6
35	12/1/2028	4,030,906.60	10,745.06	3,216.76	7,528.30	4,023,378.3
36	1/1/2029	4,023,378.30	10,745.06	3,210.76	7,534.30	4,015,844.0
37	2/1/2029	4,015,844.00	10,745.06	3,204.74	7,540.32	4,008,303.6
38	3/1/2029	4,008,303.68	10,745.06	3,198.73	7,546.33	4,000,757.3
39	4/1/2029	4,000,757.35	10,745.06	3,192.70	7,552.36	3,993,204.9
40	5/1/2029	3,993,204.99	10,745.06	3,186.68	7,558.38	3,985,646.6
41	6/1/2029	3,985,646.61	10,745.06	3,180.65	7,564.41	3,978,082.2
42	7/1/2029	3,978,082.20	10,745.06	3,174.61	7,570.45	3,970,511.7
43	8/1/2029	3,970,511.75	10,745.06	3,168.57	7,576.49	3,962,935.2
44	9/1/2029	3,962,935.26	10,745.06	3,162.52	7,582.54	3,955,352.7
45	10/1/2029	3,955,352.72	10,745.06	3,156.47	7,588.59	3,947,764.1
46	11/1/2029	3,947,764.13	10,745.06	3,150.41	7,594.65	3,940,169.4
47	12/1/2029	3,940,169.48	10,745.06	3,144.35	7,600.71	3,932,568.7
48	1/1/2030	3,932,568.77	10,745.06	3,138.29	7,606.77	3,924,962.0
49	2/1/2030	3,924,962.00	10,745.06	3,132.22	7,612.84	3,917,349.1
50	3/1/2030	3,917,349.16	10,745.06	3,126.14	7,618.92	3,909,730.2
51	4/1/2030	3,909,730.24	10,745.06	3,120.06	7,625.00	3,902,105.2
52	5/1/2030	3,902,105.24	10,745.06	3,113.98	7,631.08	3,894,474.1
53	6/1/2030	3,894,474.16	10,745.06	3,107.89	7,637.17	3,886,836.9
54	7/1/2030	3,886,836.99	10,745.06	3,101.79	7,643.27	3,879,193.7
		0 0-0 100 -0	40 745 00	0.005.00	7 0 40 07	0.074.544.0
55	8/1/2030	3,879,193.72	10,745.06	3,095.69	7,649.37	3,871,544.3

1

Period	Date	Beginning Balance	Monthly Payment	Interest	Principal	Ending Balance
57	10/1/2030	3,863,888.88	10,745.06	3,083.48	7,661.58	3,856,227.30
58	11/1/2030	3,856,227.30	10,745.06	3,077.37	7,667.69	3,848,559.61
59	12/1/2030	3,848,559.61	10,745.06	3,071.25	7,673.81	3,840,885.80
60	1/1/2031	3,840,885.80	10,745.06	3,065.12	7,679.94	3,833,205.86
61	2/1/2031	3,833,205.86	10,745.06	3,058.99	7,686.07	3,825,519.79
62	3/1/2031	3,825,519.79	10,745.06	3,052.86	7,692.20	3,817,827.59
63	4/1/2031	3,817,827.59	10,745.06	3,046.72	7,698.34	3,810,129.25
64 65	5/1/2031	3,810,129.25	10,745.06 10,745.06	3,040.58	7,704.48	3,802,424.77
65 66	6/1/2031 7/1/2031	3,802,424.77 3,794,714.14	10,745.06	3,034.43 3,028.28	7,710.63 7,716.78	3,794,714.14 3,786,997.36
67	8/1/2031	3,786,997.36	10,745.06	3,022.12	7,710.76	3,779,274.42
68	9/1/2031	3,779,274.42	10,745.06	3,015.96	7,722.94	3,771,545.32
69	10/1/2031	3,771,545.32	10,745.06	3,009.79	7,735.27	3,763,810.05
70	11/1/2031	3,763,810.05	10,745.06	3,003.61	7,741.45	3,756,068.60
71	12/1/2031	3,756,068.60	10,745.06	2,997.44	7,747.62	3,748,320.98
72	1/1/2032	3,748,320.98	10,745.06	2,991.25	7,753.81	3,740,567.17
73	2/1/2032	3,740,567.17	10,745.06	2,985.07	7,759.99	3,732,807.18
74	3/1/2032	3,732,807.18	10,745.06	2,978.87	7,766.19	3,725,040.99
75	4/1/2032	3,725,040.99	10,745.06	2,972.68	7,772.38	3,717,268.61
76	5/1/2032	3,717,268.61	10,745.06	2,966.47	7,778.59	3,709,490.02
77	6/1/2032	3,709,490.02	10,745.06	2,960.27	7,784.79	3,701,705.23
78	7/1/2032	3,701,705.23	10,745.06	2,954.05	7,791.01	3,693,914.22
79	8/1/2032	3,693,914.22	10,745.06	2,947.84	7,797.22	3,686,117.00
80	9/1/2032	3,686,117.00	10,745.06	2,941.61	7,803.45	3,678,313.55
81	10/1/2032	3,678,313.55	10,745.06	2,935.39	7,809.67	3,670,503.88
82	11/1/2032	3,670,503.88	10,745.06	2,929.15	7,815.91	3,662,687.97
83	12/1/2032	3,662,687.97	10,745.06	2,922.92	7,822.14	3,654,865.83
84	1/1/2033	3,654,865.83	10,745.06	2,916.67	7,828.39	3,647,037.44
85 86	2/1/2033	3,647,037.44	10,745.06	2,910.43	7,834.63	3,639,202.81
86 87	3/1/2033 4/1/2033	3,639,202.81 3,631,361.92	10,745.06 10,745.06	2,904.17 2,897.92	7,840.89 7,847.14	3,631,361.92 3,623,514.78
88	5/1/2033	3,623,514.78	10,745.06	2,891.66	7,853.40	3,625,514.78
89	6/1/2033	3,615,661.38	10,745.06	2,885.39	7,859.67	3,607,801.71
90	7/1/2033	3,607,801.71	10,745.06	2,879.12	7,865.94	3,599,935.77
91	8/1/2033	3,599,935.77	10,745.06	2,872.84	7,872.22	3,592,063.55
92	9/1/2033	3,592,063.55	10,745.06	2,866.56	7,878.50	3,584,185.05
93	10/1/2033	3,584,185.05	10,745.06	2,860.27	7,884.79	3,576,300.26
94	11/1/2033	3,576,300.26	10,745.06	2,853.98	7,891.08	3,568,409.18
95	12/1/2033	3,568,409.18	10,745.06	2,847.68	7,897.38	3,560,511.80
96	1/1/2034	3,560,511.80	10,745.06	2,841.38	7,903.68	3,552,608.12
97	2/1/2034	3,552,608.12	10,745.06	2,835.07	7,909.99	3,544,698.13
98	3/1/2034	3,544,698.13	10,745.06	2,828.76	7,916.30	3,536,781.83
99	4/1/2034	3,536,781.83	10,745.06	2,822.44	7,922.62	3,528,859.21
100	5/1/2034	3,528,859.21	10,745.06	2,816.12	7,928.94	3,520,930.27
101 102	6/1/2034 7/1/2034	3,520,930.27 3,512,995.00	10,745.06 10,745.06	2,809.79	7,935.27	3,512,995.00
102	8/1/2034	3,505,053.40	10,745.06	2,803.46 2,797.12	7,941.60 7,947.94	3,505,053.40 3,497,105.46
103	9/1/2034	3,497,105.46	10,745.06	2,790.78	7,954.28	3,489,151.18
105	10/1/2034	3,489,151.18	10,745.06	2,784.43	7,960.63	3,481,190.55
106	11/1/2034	3,481,190.55	10,745.06	2,778.08	7,966.98	3,473,223.57
107	12/1/2034	3,473,223.57	10,745.06	2,771.72	7,973.34	3,465,250.23
108	1/1/2035	3,465,250.23	10,745.06	2,765.36	7,979.70	3,457,270.53
109	2/1/2035	3,457,270.53	10,745.06	2,758.99	7,986.07	3,449,284.46
110	3/1/2035	3,449,284.46	10,745.06	2,752.62	7,992.44	3,441,292.02
111	4/1/2035	3,441,292.02	10,745.06	2,746.24	7,998.82	3,433,293.20
112	5/1/2035	3,433,293.20	10,745.06	2,739.85	8,005.21	3,425,287.99
113	6/1/2035	3,425,287.99	10,745.06	2,733.47	8,011.59	3,417,276.40
114	7/1/2035	3,417,276.40	10,745.06	2,727.07	8,017.99	3,409,258.41
115	8/1/2035	3,409,258.41	10,745.06	2,720.67	8,024.39	3,401,234.02
110	9/1/2035	3,401,234.02	10,745.06	2,714.27	8,030.79	3,393,203.23
116	10/1/2035	3,393,203.23	10,745.06	2,707.86	8,037.20	3,385,166.03
117		0.005.400.00	40 745 00	0 704 45	0 0 40 0 4	0 077 400 40
117 118	11/1/2035	3,385,166.03	10,745.06	2,701.45	8,043.61	
117 118 119	11/1/2035 12/1/2035	3,377,122.42	10,745.06	2,695.03	8,050.03	3,377,122.42 3,369,072.39
117 118	11/1/2035	·	•	•	•	

Period	Date	Beginning Balance	Monthly Payment	Interest	Principal	Ending Balance
122	3/1/2036	3,352,953.04	10,745.06	2,675.74	8,069.32	3,344,883.72
123	4/1/2036	3,344,883.72	10,745.06	2,669.30	8,075.76	3,336,807.96
124	5/1/2036	3,336,807.96	10,745.06	2,662.86	8,082.20	3,328,725.76
125	6/1/2036	3,328,725.76	10,745.06	2,656.41	8,088.65	3,320,637.11
126	7/1/2036	3,320,637.11	10,745.06	2,649.95	8,095.11	3,312,542.00
127	8/1/2036	3,312,542.00	10,745.06	2,643.49	8,101.57	3,304,440.43
128	9/1/2036	3,304,440.43	10,745.06	2,637.03	8,108.03	3,296,332.40
129	10/1/2036	3,296,332.40	10,745.06	2,630.56	8,114.50	3,288,217.90
130	11/1/2036	3,288,217.90	10,745.06	2,624.08	8,120.98	3,280,096.92
131	12/1/2036	3,280,096.92	10,745.06	2,617.60	8,127.46	3,271,969.46
132	1/1/2037	3,271,969.46	10,745.06	2,611.11	8,133.95	3,263,835.51
133	2/1/2037	3,263,835.51	10,745.06	2,604.62	8,140.44	3,255,695.07
134 135	3/1/2037 4/1/2037	3,255,695.07	10,745.06	2,598.13	8,146.93	3,247,548.14
136	5/1/2037	3,247,548.14 3,239,394.70	10,745.06 10,745.06	2,591.62 2,585.12	8,153.44 8,159.94	3,239,394.70 3,231,234.76
137	6/1/2037	3,231,234.76	10,745.06	2,565.12	8,166.45	3,223,068.31
138	7/1/2037	3,223,068.31	10,745.06	2,572.09	8,172.97	3,214,895.34
139	8/1/2037	3,214,895.34	10,745.06	2,565.57	8,179.49	3,206,715.85
140	9/1/2037	3,206,715.85	10,745.06	2,559.04	8,186.02	3,198,529.83
141	10/1/2037	3,198,529.83	10,745.06	2,552.51	8,192.55	3,190,337.28
142	11/1/2037	3,190,337.28	10,745.06	2,545.97	8,199.09	3,182,138.19
143	12/1/2037	3,182,138.19	10,745.06	2,539.43	8,205.63	3,173,932.56
144	1/1/2038	3,173,932.56	10,745.06	2,532.88	8,212.18	3,165,720.38
145	2/1/2038	3,165,720.38	10,745.06	2,526.32	8,218.74	3,157,501.64
146	3/1/2038	3,157,501.64	10,745.06	2,519.77	8,225.29	3,149,276.35
147	4/1/2038	3,149,276.35	10,745.06	2,513.20	8,231.86	3,141,044.49
148	5/1/2038	3,141,044.49	10,745.06	2,506.63	8,238.43	3,132,806.06
149	6/1/2038	3,132,806.06	10,745.06	2,500.06	8,245.00	3,124,561.06
150	7/1/2038	3,124,561.06	10,745.06	2,493.48	8,251.58	3,116,309.48
151	8/1/2038	3,116,309.48	10,745.06	2,486.89	8,258.17	3,108,051.31
152 153	9/1/2038 10/1/2038	3,108,051.31 3,099,786.55	10,745.06 10,745.06	2,480.30 2,473.71	8,264.76 8,271.35	3,099,786.55 3,091,515.20
153	11/1/2038	3,091,515.20	10,745.06	2,473.71	8,277.95	3,083,237.25
155	12/1/2038	3,083,237.25	10,745.06	2,460.50	8,284.56	3,074,952.69
156	1/1/2039	3,074,952.69	10,745.06	2,453.89	8,291.17	3,066,661.52
157	2/1/2039	3,066,661.52	10,745.06	2,447.27	8,297.79	3,058,363.73
158	3/1/2039	3,058,363.73	10,745.06	2,440.65	8,304.41	3,050,059.32
159	4/1/2039	3,050,059.32	10,745.06	2,434.02	8,311.04	3,041,748.28
160	5/1/2039	3,041,748.28	10,745.06	2,427.39	8,317.67	3,033,430.61
161	6/1/2039	3,033,430.61	10,745.06	2,420.75	8,324.31	3,025,106.30
162	7/1/2039	3,025,106.30	10,745.06	2,414.11	8,330.95	3,016,775.35
163	8/1/2039	3,016,775.35	10,745.06	2,407.46	8,337.60	3,008,437.75
164	9/1/2039	3,008,437.75	10,745.06	2,400.81	8,344.25	3,000,093.50
165	10/1/2039	3,000,093.50	10,745.06	2,394.15	8,350.91	2,991,742.59
166	11/1/2039	2,991,742.59	10,745.06	2,387.49	8,357.57	2,983,385.02
167	12/1/2039	2,983,385.02	10,745.06	2,380.82	8,364.24	2,975,020.78
168 169	1/1/2040 2/1/2040	2,975,020.78 2,966,649.86	10,745.06 10,745.06	2,374.14 2,367.46	8,370.92 8,377.60	2,966,649.86 2,958,272.26
170	3/1/2040	2,958,272.26	10,745.06	2,360.78	8,384.28	2,949,887.98
170	4/1/2040	2,949,887.98	10,745.06	2,354.08	8,390.98	2,941,497.00
172	5/1/2040	2,941,497.00	10,745.06	2,347.39	8,397.67	2,933,099.33
173	6/1/2040	2,933,099.33	10,745.06	2,340.69	8,404.37	2,924,694.96
174	7/1/2040	2,924,694.96	10,745.06	2,333.98	8,411.08	2,916,283.88
175	8/1/2040	2,916,283.88	10,745.06	2,327.27	8,417.79	2,907,866.09
176	9/1/2040	2,907,866.09	10,745.06	2,320.55	8,424.51	2,899,441.58
177	10/1/2040	2,899,441.58	10,745.06	2,313.83	8,431.23	2,891,010.35
178	11/1/2040	2,891,010.35	10,745.06	2,307.10	8,437.96	2,882,572.39
179	12/1/2040	2,882,572.39	10,745.06	2,300.36	8,444.70	2,874,127.69
180	1/1/2041	2,874,127.69	10,745.06	2,293.63	8,451.43	2,865,676.26
181	2/1/2041	2,865,676.26	10,745.06	2,286.88	8,458.18	2,857,218.08
182	3/1/2041	2,857,218.08	10,745.06	2,280.13	8,464.93	2,848,753.15
183	4/1/2041	2,848,753.15	10,745.06	2,273.38	8,471.68	2,840,281.47
184	5/1/2041	2,840,281.47	10,745.06	2,266.62	8,478.44	2,831,803.03
185	6/1/2041	2,831,803.03	10,745.06	2,259.85	8,485.21	2,823,317.82
186	7/1/2041	2,823,317.82	10,745.06	2,253.08	8,491.98	2,814,825.84

BELOW MARKET RATE LOAN AMORTIZATION SCHEDULE

Period	Date	Balance	Payment	Interest	Principal	Balanc
187	8/1/2041	2,814,825.84	10,745.06	2,246.30	8,498.76	2,806,327.08
188	9/1/2041	2,806,327.08	10,745.06	2,239.52	8,505.54	2,797,821.54
189	10/1/2041	2,797,821.54	10,745.06	2,232.73	8,512.33	2,789,309.21
190	11/1/2041	2,789,309.21	10,745.06	2,225.94	8,519.12	2,780,790.09
191	12/1/2041	2,780,790.09	10,745.06	2,219.14	8,525.92	2,772,264.17
192	1/1/2042	2,772,264.17	10,745.06	2,212.34	8,532.72	2,763,731.45
193	2/1/2042	2,763,731.45	10,745.06	2,205.53	8,539.53	2,755,191.92
194	3/1/2042	2,755,191.92	10,745.06	2,198.71	8,546.35	2,746,645.57
195	4/1/2042	2,746,645.57	10,745.06	2,191.89	8,553.17	2,738,092.40
196	5/1/2042	2,738,092.40	10,745.06	2,185.07	8,559.99	2,729,532.41
197	6/1/2042	2,729,532.41	10,745.06	2,178.24	8,566.82	2,720,965.59
198	7/1/2042	2,720,965.59	10,745.06	2,171.40	8,573.66	2,712,391.93
199	8/1/2042	2,712,391.93	10,745.06	2,164.56	8,580.50	2,703,811.43
200	9/1/2042	2,703,811.43	10,745.06	2,157.71	8,587.35	2,695,224.08
201	10/1/2042	2,695,224.08	10,745.06	2,150.86	8,594.20	2,686,629.88
202	11/1/2042	2,686,629.88	10,745.06	2,144.00	8,601.06	2,678,028.82
203	12/1/2042	2,678,028.82	10,745.06	2,137.13	8,607.93	2,669,420.89
204	1/1/2043	2,669,420.89	10,745.06	2,130.26	8,614.80	2,660,806.09
205	2/1/2043	2,660,806.09	10,745.06	2,123.39	8,621.67	2,652,184.42
206	3/1/2043	2,652,184.42	10,745.06	2,116.51	8,628.55	2,643,555.8
207	4/1/2043	2,643,555.87	10,745.06	2,109.62	8,635.44	2,634,920.43
208	5/1/2043	2,634,920.43	10,745.06	2,102.73	8,642.33	2,626,278.10
209	6/1/2043	2,626,278.10	10,745.06	2,095.84	8,649.22	2,617,628.8
210	7/1/2043	2,617,628.88	10,745.06	2,088.93	8,656.13	2,608,972.7
211	8/1/2043	2,608,972.75	10,745.06	2,082.03	8,663.03	2,600,309.7
212	9/1/2043	2,600,309.72	10,745.06	2,075.11	8,669.95	2,591,639.7
213	10/1/2043	2,591,639.77	10,745.06	2,068.19	8,676.87	2,582,962.9
214	11/1/2043	2,582,962.90	10,745.06	2,061.27	8,683.79	2,574,279.1
215	12/1/2043	2,574,279.11	10,745.06	2,054.34	8,690.72	2,565,588.3
216	1/1/2044	2,565,588.39	10,745.06	2,047.40	8,697.66	2,556,890.7
217	2/1/2044	2,556,890.73	10,745.06	2,040.46	8,704.60	2,548,186.1
218	3/1/2044	2,548,186.13	10,745.06	2,033.52	8,711.54	2,539,474.5
219	4/1/2044	2,539,474.59	10,745.06	2,026.56	8,718.50	2,530,756.0
220	5/1/2044	2,530,756.09	10,745.06	2,019.61	8,725.45	2,522,030.6
221	6/1/2044	2,522,030.64	10,745.06	2,012.64	8,732.42	2,513,298.2
222	7/1/2044	2,513,298.22	10,745.06	2,005.67	8,739.39	2,504,558.8
223	8/1/2044	2,504,558.83	10,745.06	1,998.70	8,746.36	2,495,812.4
224	9/1/2044	2,495,812.47	10,745.06	1,991.72	8,753.34	2,487,059.1
225	10/1/2044	2,487,059.13	10,745.06	1,984.74	8,760.32	2,478,298.8
226	11/1/2044	2,478,298.81	10,745.06	1,977.74	8,767.32	2,469,531.4
227	12/1/2044	2,469,531.49	10,745.06	1,970.75	8,774.31	2,460,757.1
228	1/1/2045	2,460,757.18	10,745.06	1,963.75	8,781.31	2,451,975.8
229	2/1/2045	2,451,975.87	10,745.06	1,956.74	8,788.32	2,443,187.5
230	3/1/2045	2,443,187.55	10,745.06	1,949.72	8,795.34	2,434,392.2
231	4/1/2045	2,434,392.21	10,745.06	1,942.71	8,802.35	2,425,589.8
232	5/1/2045	2,425,589.86	10,745.06	1,935.68	8,809.38	2,416,780.4
233	6/1/2045	2,416,780.48	10,745.06	1,928.65	8,816.41	2,407,964.0
234	7/1/2045	2,407,964.07	10,745.06	1,921.62	8,823.44	2,399,140.6
235	8/1/2045	2,399,140.63	10,745.06	1,914.57	8,830.49	2,390,310.1
236	9/1/2045	2,390,310.14	10,745.06	1,907.53	8,837.53	2,381,472.6
237	10/1/2045	2,381,472.61	10,745.06	1,900.47	8,844.59	2,372,628.0
238	11/1/2045	2,372,628.02	10,745.06	1,893.42	8,851.64	2,363,776.3
239	12/1/2045	2,363,776.38	10,745.06	1,886.35	8,858.71	2,354,917.6
240	1/1/2046	2,354,917.67	10,745.06	1,879.28	8,865.78	2,346,051.8
241	2/1/2046	2,346,051.89	10,745.06	1,872.21	8,872.85	2,337,179.0
242	3/1/2046	2,337,179.04	10,745.06	1,865.13	8,879.93	2,328,299.1
243	4/1/2046	2,328,299.11	10,745.06	1,858.04	8,887.02	2,319,412.0
244	5/1/2046	2,319,412.09	10,745.06	1,850.95	8,894.11	2,310,517.9
245	6/1/2046	2,310,517.98	10,745.06	1,843.85	8,901.21	2,301,616.7
246	7/1/2046	2,301,616.77	10,745.06	1,836.75	8,908.31	2,292,708.4
247	8/1/2046	2,292,708.46	10,745.06	1,829.64	8,915.42	2,283,793.0
747						2,274,870.5
	9/1/2046	7.783.793.04	[[] / 4:5 UD	1 0// 3/	0.9// 04	Z.//# ()/!!
248	9/1/2046 10/1/2046	2,283,793.04 2 274 870 50	10,745.06 10,745.06	1,822.52 1 815 40	8,922.54 8 929 66	
	9/1/2046 10/1/2046 11/1/2046	2,283,793.04 2,274,870.50 2,265,940.84	10,745.06 10,745.06 10,745.06	1,822.32 1,815.40 1,808.28	8,929.66 8,936.78	2,265,940.8 2,257,004.0

BELOW MARKET RATE LOAN AMORTIZATION SCHEDULE

Period	Date	Beginning Balance	Monthly Payment	Interest	Principal	Endino Balance
252	1/1/2047	2,248,060.15	10,745.06	1,794.01	8,951.05	2,239,109.10
253	2/1/2047	2,239,109.10	10,745.06	1,786.87	8,958.19	2,230,150.91
254	3/1/2047	2,230,150.91	10,745.06	1,779.72	8,965.34	2,221,185.57
255	4/1/2047	2,221,185.57	10,745.06	1,772.56	8,972.50	2,212,213.07
256	5/1/2047	2,212,213.07	10,745.06	1,765.40	8,979.66	2,203,233.41
257	6/1/2047	2,203,233.41	10,745.06	1,758.24	8,986.82	2,194,246.59
258	7/1/2047	2,194,246.59	10,745.06	1,751.06	8,994.00	2,185,252.59
259	8/1/2047	2,185,252.59	10,745.06	1,743.89	9,001.17	2,176,251.42
260	9/1/2047	2,176,251.42	10,745.06	1,736.70	9,008.36	2,167,243.06
261	10/1/2047	2,167,243.06	10,745.06	1,729.51	9,015.55	2,158,227.51
262	11/1/2047	2,158,227.51	10,745.06	1,722.32	9,022.74	2,149,204.77
263 264	12/1/2047 1/1/2048	2,149,204.77 2,140,174.83	10,745.06 10,745.06	1,715.12 1,707.91	9,029.94 9,037.15	2,140,174.83 2,131,137.68
265	2/1/2048	2,131,137.68	10,745.06	1,707.91	9,037.13	2,131,137.00
266	3/1/2048	2,122,093.32	10,745.06	1,693.48	9,051.58	2,122,093.32
267	4/1/2048	2,113,041.74	10,745.06	1,686.26	9,058.80	2,103,982.94
268	5/1/2048	2,103,982.94	10,745.06	1,679.03	9,066.03	2,094,916.91
269	6/1/2048	2,094,916.91	10,745.06	1,671.80	9,073.26	2,085,843.65
270	7/1/2048	2,085,843.65	10,745.06	1,664.56	9,080.50	2,076,763.15
271	8/1/2048	2,076,763.15	10,745.06	1,657.31	9,087.75	2,067,675.40
272	9/1/2048	2,067,675.40	10,745.06	1,650.06	9,095.00	2,058,580.40
273	10/1/2048	2,058,580.40	10,745.06	1,642.80	9,102.26	2,049,478.14
274	11/1/2048	2,049,478.14	10,745.06	1,635.53	9,109.53	2,040,368.61
275	12/1/2048	2,040,368.61	10,745.06	1,628.27	9,116.79	2,031,251.82
276	1/1/2049	2,031,251.82	10,745.06	1,620.99	9,124.07	2,022,127.75
277	2/1/2049	2,022,127.75	10,745.06	1,613.71	9,131.35	2,012,996.40
278	3/1/2049	2,012,996.40	10,745.06	1,606.42	9,138.64	2,003,857.76
279	4/1/2049	2,003,857.76	10,745.06	1,599.13	9,145.93	1,994,711.83
280	5/1/2049	1,994,711.83	10,745.06	1,591.83	9,153.23	1,985,558.60
281	6/1/2049	1,985,558.60	10,745.06	1,584.53	9,160.53	1,976,398.07
282	7/1/2049	1,976,398.07	10,745.06	1,577.22	9,167.84	1,967,230.23
283	8/1/2049	1,967,230.23	10,745.06	1,569.90	9,175.16	1,958,055.07
284	9/1/2049	1,958,055.07	10,745.06	1,562.58	9,182.48	1,948,872.59
285	10/1/2049	1,948,872.59	10,745.06	1,555.25	9,189.81	1,939,682.78
286	11/1/2049	1,939,682.78	10,745.06	1,547.92	9,197.14	1,930,485.64
287 288	12/1/2049 1/1/2050	1,930,485.64 1,921,281.16	10,745.06 10,745.06	1,540.58	9,204.48 9,211.83	1,921,281.16 1,912,069.33
289	2/1/2050	1,912,069.33	10,745.06	1,533.23 1,525.88	9,211.03	1,912,069.33
290	3/1/2050	1,902,850.15	10,745.06	1,518.52	9,219.10	1,893,623.6
291	4/1/2050	1,893,623.61	10,745.06	1,511.16	9,233.90	1,884,389.71
292	5/1/2050	1,884,389.71	10,745.06	1,503.79	9,241.27	1,875,148.4
293	6/1/2050	1,875,148.44	10,745.06	1,496.42	9,248.64	1,865,899.80
294	7/1/2050	1,865,899.80	10,745.06	1,489.03	9,256.03	1,856,643.77
295	8/1/2050	1,856,643.77	10,745.06	1,481.65	9,263.41	1,847,380.36
296	9/1/2050	1,847,380.36	10,745.06	1,474.26	9,270.80	1,838,109.56
297	10/1/2050	1,838,109.56	10,745.06	1,466.86	9,278.20	1,828,831.36
298	11/1/2050	1,828,831.36	10,745.06	1,459.45	9,285.61	1,819,545.75
299	12/1/2050	1,819,545.75	10,745.06	1,452.04	9,293.02	1,810,252.73
300	1/1/2051	1,810,252.73	10,745.06	1,444.63	9,300.43	1,800,952.30
301	2/1/2051	1,800,952.30	10,745.06	1,437.20	9,307.86	1,791,644.44
302	3/1/2051	1,791,644.44	10,745.06	1,429.78	9,315.28	1,782,329.16
303	4/1/2051	1,782,329.16	10,745.06	1,422.34	9,322.72	1,773,006.4
304	5/1/2051	1,773,006.44	10,745.06	1,414.90	9,330.16	1,763,676.2
305	6/1/2051	1,763,676.28	10,745.06	1,407.46	9,337.60	1,754,338.68
306	7/1/2051	1,754,338.68	10,745.06	1,400.01	9,345.05	1,744,993.63
307	8/1/2051	1,744,993.63	10,745.06	1,392.55	9,352.51	1,735,641.12
308	9/1/2051	1,735,641.12	10,745.06	1,385.09	9,359.97	1,726,281.1
309	10/1/2051	1,726,281.15	10,745.06	1,377.62	9,367.44	1,716,913.7
310	11/1/2051	1,716,913.71	10,745.06	1,370.14	9,374.92	1,707,538.79
311	12/1/2051	1,707,538.79	10,745.06	1,362.66 1,355.17	9,382.40	1,698,156.39
312 313	1/1/2052	1,698,156.39	10,745.06	1,355.17 1,347.68	9,389.89	1,688,766.50
313 314	2/1/2052 3/1/2052	1,688,766.50 1,679,369,12	10,745.06 10,745.06	1,347.68 1,340.18	9,397.38 9,404.88	1,679,369.12 1,669,964.24
314 315	3/1/2052 4/1/2052	1,679,369.12 1,669,964.24	10,745.06	1,332.67	9,404.88 9,412.39	1,660,551.85
			•		9,412.39 9,419.90	1,651,131.95
316	5/1/2052	1,660,551.85	10,745.06	1,325.16	9,419.90	1,051,131.9

Period	Date	Beginning Balance	Monthly Payment	Interest	Principal	Ending Balance
317	6/1/2052	1,651,131.95	10,745.06	1,317.64	9,427.42	1,641,704.53
318	7/1/2052	1,641,704.53	10,745.06	1,310.12	9,434.94	1,632,269.59
319	8/1/2052	1,632,269.59	10,745.06	1,302.59	9,442.47	1,622,827.12
320	9/1/2052	1,622,827.12	10,745.06	1,295.06	9,450.00	1,613,377.12
321	10/1/2052	1,613,377.12	10,745.06	1,287.52	9,457.54	1,603,919.58
322	11/1/2052	1,603,919.58	10,745.06	1,279.97	9,465.09	1,594,454.49
323	12/1/2052	1,594,454.49	10,745.06	1,272.41	9,472.65	1,584,981.84
324	1/1/2053	1,584,981.84	10,745.06	1,264.86	9,480.20	1,575,501.64
325	2/1/2053	1,575,501.64	10,745.06	1,257.29	9,487.77	1,566,013.87
326	3/1/2053	1,566,013.87	10,745.06	1,249.72	9,495.34	1,556,518.53
327 328	4/1/2053	1,556,518.53	10,745.06 10,745.06	1,242.14	9,502.92	1,547,015.61
329	5/1/2053 6/1/2053	1,547,015.61 1,537,505.11	10,745.06	1,234.56 1,226.97	9,510.50 9,518.09	1,537,505.11 1,527,987.02
330	7/1/2053	1,527,987.02	10,745.06	1,219.37	9,525.69	1,518,461.33
331	8/1/2053	1,518,461.33	10,745.06	1,211.77	9,533.29	1,508,928.04
332	9/1/2053	1,508,928.04	10,745.06	1,204.16	9,540.90	1,499,387.14
333	10/1/2053	1,499,387.14	10,745.06	1,196.55	9,548.51	1,489,838.63
334	11/1/2053	1,489,838.63	10,745.06	1,188.93	9,556.13	1,480,282.50
335	12/1/2053	1,480,282.50	10,745.06	1,181.30	9,563.76	1,470,718.74
336	1/1/2054	1,470,718.74	10,745.06	1,173.67	9,571.39	1,461,147.35
337	2/1/2054	1,461,147.35	10,745.06	1,166.03	9,579.03	1,451,568.32
338	3/1/2054	1,451,568.32	10,745.06	1,158.39	9,586.67	1,441,981.65
339	4/1/2054	1,441,981.65	10,745.06	1,150.74	9,594.32	1,432,387.33
340	5/1/2054	1,432,387.33	10,745.06	1,143.08	9,601.98	1,422,785.35
341	6/1/2054	1,422,785.35	10,745.06	1,135.42	9,609.64	1,413,175.71
342	7/1/2054	1,413,175.71	10,745.06	1,127.75	9,617.31	1,403,558.40
343	8/1/2054	1,403,558.40	10,745.06	1,120.07	9,624.99	1,393,933.41
344	9/1/2054	1,393,933.41	10,745.06	1,112.39	9,632.67	1,384,300.74
345	10/1/2054	1,384,300.74	10,745.06	1,104.71	9,640.35	1,374,660.39
346	11/1/2054	1,374,660.39	10,745.06	1,097.01	9,648.05	1,365,012.34
347	12/1/2054	1,365,012.34	10,745.06	1,089.31	9,655.75	1,355,356.59
348 349	1/1/2055 2/1/2055	1,355,356.59 1,345,693.14	10,745.06 10,745.06	1,081.61 1,073.90	9,663.45 9,671.16	1,345,693.14 1,336,021.98
350	3/1/2055	1,336,021.98	10,745.06	1,066.18	9,678.88	1,326,343.10
351	4/1/2055	1,326,343.10	10,745.06	1,058.45	9,686.61	1,316,656.49
352	5/1/2055	1,316,656.49	10,745.06	1,050.72	9,694.34	1,306,962.15
353	6/1/2055	1,306,962.15	10,745.06	1,042.99	9,702.07	1,297,260.08
354	7/1/2055	1,297,260.08	10,745.06	1,035.25	9,709.81	1,287,550.27
355	8/1/2055	1,287,550.27	10,745.06	1,027.50	9,717.56	1,277,832.71
356	9/1/2055	1,277,832.71	10,745.06	1,019.74	9,725.32	1,268,107.39
357	10/1/2055	1,268,107.39	10,745.06	1,011.98	9,733.08	1,258,374.31
358	11/1/2055	1,258,374.31	10,745.06	1,004.21	9,740.85	1,248,633.46
359	12/1/2055	1,248,633.46	10,745.06	996.44	9,748.62	1,238,884.84
360	1/1/2056	1,238,884.84	10,745.06	988.66	9,756.40	1,229,128.44
361	2/1/2056	1,229,128.44	10,745.06	980.88	9,764.18	1,219,364.26
362	3/1/2056	1,219,364.26	10,745.06	973.08	9,771.98	1,209,592.28
363 364	4/1/2056 5/1/2056	1,209,592.28	10,745.06	965.28 957.48	9,779.78	1,199,812.50
365	6/1/2056	1,199,812.50 1,190,024.92	10,745.06 10,745.06	949.67	9,787.58 9,795.39	1,190,024.92 1,180,229.53
366	7/1/2056	1,180,229.53	10,745.06	949.07	9,803.21	1,170,426.32
367	8/1/2056	1,170,426.32	10,745.06	934.03	9,811.03	1,160,615.29
368	9/1/2056	1,160,615.29	10,745.06	926.20	9,818.86	1,150,796.43
369	10/1/2056	1,150,796.43	10,745.06	918.36	9,826.70	1,140,969.73
370	11/1/2056	1,140,969.73	10,745.06	910.52	9,834.54	1,131,135.19
371	12/1/2056	1,131,135.19	10,745.06	902.67	9,842.39	1,121,292.80
372	1/1/2057	1,121,292.80	10,745.06	894.82	9,850.24	1,111,442.56
373	2/1/2057	1,111,442.56	10,745.06	886.96	9,858.10	1,101,584.46
374	3/1/2057	1,101,584.46	10,745.06	879.09	9,865.97	1,091,718.49
375	4/1/2057	1,091,718.49	10,745.06	871.22	9,873.84	1,081,844.65
376	5/1/2057	1,081,844.65	10,745.06	863.34	9,881.72	1,071,962.93
377	6/1/2057	1,071,962.93	10,745.06	855.45	9,889.61	1,062,073.32
378	7/1/2057	1,062,073.32	10,745.06	847.56	9,897.50	1,052,175.82
379	8/1/2057	1,052,175.82	10,745.06	839.66	9,905.40	1,042,270.42
380	9/1/2057	1,042,270.42	10,745.06	831.76	9,913.30	1,032,357.12
381	10/1/2057	1,032,357.12	10,745.06	823.85	9,921.21	1,022,435.91

BELOW MARKET RATE LOAN AMORTIZATION SCHEDULE

DELOW MARKET RATE EX		Beginning	_ Monthly			Ending
Period	Date	Balance	Payment	Interest	Principal	Balance
382	11/1/2057	1,022,435.91	10,745.06	815.93	9,929.13	1,012,506.78
383	12/1/2057	1,012,506.78	10,745.06	808.01	9,937.05	1,002,569.73
384	1/1/2058	1,002,569.73	10,745.06	800.08	9,944.98	992,624.75
385	2/1/2058	992,624.75	10,745.06	792.14	9,952.92	982,671.83
386	3/1/2058	982,671.83	10,745.06	784.20	9,960.86	972,710.97
387	4/1/2058	972,710.97	10,745.06	776.25	9,968.81	962,742.16
388	5/1/2058	962,742.16	10,745.06 10,745.06	768.29	9,976.77	952,765.39
389 390	6/1/2058 7/1/2058	952,765.39 942,780.66	10,745.06	760.33 752.36	9,984.73 9,992.70	942,780.66 932,787.96
390	8/1/2058	932,787.96	10,745.06	744.39	10,000.67	922,787.29
392	9/1/2058	922,787.29	10,745.06	736.41	10,008.65	912,778.64
393	10/1/2058	912,778.64	10,745.06	728.42	10,016.64	902,762.00
394	11/1/2058	902,762.00	10,745.06	720.43	10,024.63	892,737.37
395	12/1/2058	892,737.37	10,745.06	712.43	10,032.63	882,704.74
396	1/1/2059	882,704.74	10,745.06	704.42	10,040.64	872,664.10
397	2/1/2059	872,664.10	10,745.06	696.41	10,048.65	862,615.45
398	3/1/2059	862,615.45	10,745.06	688.39	10,056.67	852,558.78
399	4/1/2059	852,558.78	10,745.06	680.36	10,064.70	842,494.08
400	5/1/2059	842,494.08	10,745.06	672.33	10,072.73	832,421.35
401	6/1/2059	832,421.35	10,745.06	664.29	10,080.77	822,340.58
402	7/1/2059	822,340.58	10,745.06	656.25	10,088.81	812,251.77
403	8/1/2059	812,251.77	10,745.06	648.20	10,096.86	802,154.91
404	9/1/2059	802,154.91	10,745.06	640.14	10,104.92	792,049.99
405	10/1/2059	792,049.99	10,745.06	632.08	10,112.98	781,937.01
406	11/1/2059	781,937.01	10,745.06	624.01	10,121.05	771,815.96
407	12/1/2059	771,815.96	10,745.06	615.93	10,129.13	761,686.83
408	1/1/2060	761,686.83	10,745.06	607.85	10,137.21	751,549.62
409	2/1/2060	751,549.62	10,745.06 10,745.06	599.76	10,145.30	741,404.32
410 411	3/1/2060 4/1/2060	741,404.32 731,250.92	10,745.06	591.66 583.56	10,153.40 10,161.50	731,250.92 721,089.42
412	5/1/2060	721,089.42	10,745.06	575.45	10,169.61	710,919.81
413	6/1/2060	710,919.81	10,745.06	567.33	10,177.73	700,742.08
414	7/1/2060	700,742.08	10,745.06	559.21	10,185.85	690,556.23
415	8/1/2060	690,556.23	10,745.06	551.08	10,193.98	680,362.25
416	9/1/2060	680,362.25	10,745.06	542.95	10,202.11	670,160.14
417	10/1/2060	670,160.14	10,745.06	534.80	10,210.26	659,949.88
418	11/1/2060	659,949.88	10,745.06	526.66	10,218.40	649,731.48
419	12/1/2060	649,731.48	10,745.06	518.50	10,226.56	639,504.92
420	1/1/2061	639,504.92	10,745.06	510.34	10,234.72	629,270.20
421	2/1/2061	629,270.20	10,745.06	502.17	10,242.89	619,027.31
422	3/1/2061	619,027.31	10,745.06	494.00	10,251.06	608,776.25
423	4/1/2061	608,776.25	10,745.06	485.82	10,259.24	598,517.01
424	5/1/2061	598,517.01	10,745.06	477.63	10,267.43	588,249.58
425	6/1/2061	588,249.58	10,745.06	469.44	10,275.62	577,973.96
426 427	7/1/2061 8/1/2061	577,973.96	10,745.06	461.24 453.03	10,283.82	567,690.14
427	9/1/2061	567,690.14 557,398.11	10,745.06 10,745.06	444.82	10,292.03 10,300.24	557,398.11 547,097.87
429	10/1/2061	547,097.87	10,745.06	436.60	10,308.46	536,789.41
430	11/1/2061	536,789.41	10,745.06	428.37	10,316.69	526,472.72
431	12/1/2061	526,472.72	10,745.06	420.14	10,324.92	516,147.80
432	1/1/2062	516,147.80	10,745.06	411.90	10,333.16	505,814.64
433	2/1/2062	505,814.64	10,745.06	403.65	10,341.41	495,473.23
434	3/1/2062	495,473.23	10,745.06	395.40	10,349.66	485,123.57
435	4/1/2062	485,123.57	10,745.06	387.14	10,357.92	474,765.65
436	5/1/2062	474,765.65	10,745.06	378.87	10,366.19	464,399.46
437	6/1/2062	464,399.46	10,745.06	370.60	10,374.46	454,025.00
438	7/1/2062	454,025.00	10,745.06	362.32	10,382.74	443,642.26
439	8/1/2062	443,642.26	10,745.06	354.04	10,391.02	433,251.24
440	9/1/2062	433,251.24	10,745.06	345.75	10,399.31	422,851.93
441	10/1/2062	422,851.93	10,745.06	337.45	10,407.61	412,444.32
442	11/1/2062	412,444.32	10,745.06	329.14	10,415.92	402,028.40
443	12/1/2062	402,028.40	10,745.06	320.83	10,424.23	391,604.17
444 445	1/1/2063 2/1/2063	391,604.17 381,171.62	10,745.06 10,745.06	312.51 304.18	10,432.55 10,440.88	381,171.62 370,730.74
445 446	3/1/2063	370,730.74	10,745.06	295.85	10,440.88	360,281.53
440	J/ 1/2003	010,100.14	10,170.00	200.00	ı∪, <del>⊤↑</del> ∂.∠ I	500,201.55

BELOW MARKET RATE LOAN AMORTIZATION SCHEDULE

		Beginning	Monthly			Ending
Period	Date	Balance	Payment	Interest	Principal	Balance
447	4/1/2063	360,281.53	10,745.06	287.51	10,457.55	349,823.98
448	5/1/2063	349,823.98	10,745.06	279.17	10,465.89	339,358.09
449	6/1/2063	339,358.09	10,745.06	270.82	10,474.24	328,883.85
450	7/1/2063	328,883.85	10,745.06	262.46	10,482.60	318,401.25
451	8/1/2063	318,401.25	10,745.06	254.09	10,490.97	307,910.28
452	9/1/2063	307,910.28	10,745.06	245.72	10,499.34	297,410.94
453	10/1/2063	297,410.94	10,745.06	237.34	10,507.72	286,903.22
454	11/1/2063	286,903.22	10,745.06	228.96	10,516.10	276,387.12
455	12/1/2063	276,387.12	10,745.06	220.56	10,524.50	265,862.62
456	1/1/2064	265,862.62	10,745.06	212.17	10,532.89	255,329.73
457	2/1/2064	255,329.73	10,745.06	203.76	10,541.30	244,788.43
458	3/1/2064	244,788.43	10,745.06	195.35	10,549.71	234,238.72
459	4/1/2064	234,238.72	10,745.06	186.93	10,558.13	223,680.59
460	5/1/2064	223,680.59	10,745.06	178.50	10,566.56	213,114.03
461	6/1/2064	213,114.03	10,745.06	170.07	10,574.99	202,539.04
462	7/1/2064	202,539.04	10,745.06	161.63	10,583.43	191,955.61
463	8/1/2064	191,955.61	10,745.06	153.19	10,591.87	181,363.74
464	9/1/2064	181,363.74	10,745.06	144.73	10,600.33	170,763.41
465	10/1/2064	170,763.41	10,745.06	136.27	10,608.79	160,154.62
466	11/1/2064	160,154.62	10,745.06	127.81	10,617.25	149,537.37
467	12/1/2064	149,537.37	10,745.06	119.33	10,625.73	138,911.64
468	1/1/2065	138,911.64	10,745.06	110.85	10,634.21	128,277.43
469	2/1/2065	128,277.43	10,745.06	102.37	10,642.69	117,634.74
470	3/1/2065	117,634.74	10,745.06	93.88	10,651.18	106,983.56
471	4/1/2065	106,983.56	10,745.06	85.38	10,659.68	96,323.88
472	5/1/2065	96,323.88	10,745.06	76.87	10,668.19	85,655.69
473	6/1/2065	85,655.69	10,745.06	68.36	10,676.70	74,978.99
474	7/1/2065	74,978.99	10,745.06	59.84	10,685.22	64,293.77
475	8/1/2065	64,293.77	10,745.06	51.31	10,693.75	53,600.02
476	9/1/2065	53,600.02	10,745.06	42.77	10,702.29	42,897.73
477	10/1/2065	42,897.73	10,745.06	34.23	10,710.83	32,186.90
478	11/1/2065	32,186.90	10,745.06	25.69	10,719.37	21,467.53
479	12/1/2065	21,467.53	10,745.06	17.13	10,727.93	10,739.60
480	1/1/2066	10,739.60	10,748.17	8.57	10,739.60	-

# PASS REFI ANALYSIS

# **Payments and Equity Balance**

PAS

Market F	Rate Loar
----------	-----------

PASS LOAN	
Market Rate Note	7,763,532.00
Below Market Rate Note	4,283,328.00
Deferred Note	701,140.00
Total PASS Loan	•
1000 1000 1000	1=,1 10,000100
Market Rate Interest Rate	3.87289%
Below Market Rate Interest Rate	0.95763%
Deferred Interest Rate	0.95763%
True Interest Cost	
Market Rate Note Payment	382,029.12
Below Market Rate Note Payment	128,940.78
Deferred Note Payment	-
Total PASS Annual Payment	510,969.89
REFI ASSUMPTIONS	
Refi Year	20
Refi Debt Service	571,007
Refi Proceeds	223,784
Trong Freedom	220,70
Replacement Reserve Starting Balance	388,260.46
10-year inflated CNA total	608,260
<u>SMALL SITES PROGRAM</u>	
SSP Loan	18,589,582.64
Total Subsidy Loans	18,589,582.64

	Market Nate Loai
Yr	Prin Bal
1	7,680,716
2	7,594,635
3	7,505,161
4	7,412,159
5	7,315,491
6	7,215,012
7	7,110,571
8	7,002,013
9	6,889,175
10	6,771,889
11	6,649,979
12	6,523,262
13	6,391,550
14	6,254,646
15	6,112,344
16	5,964,432
17	5,810,688
18	5,650,884
19	5,484,780
20	5,312,127
21	5,132,667
22	4,946,132
23	4,752,244
24	4,550,712
25	4,341,234
26	4,123,498
27	3,897,178
28	3,661,936
29	3,417,420
30	3,163,264
31	2,899,088
32	2,624,497
33	2,339,081
34	2,042,412
35	1,734,048
36	1,413,527
37	1,080,369
38	734,078
39	374,134
40	0
	· ·

SS Loan Amortization						
BMR Loan	Deferred Loan	Total PASS		Refi	Refi	Refi
Prin Bal	Prin Bal	Prin Bal	Equity	Rate	Term	DSCR
4,195,019	707,884	12,583,619	164,381	5.00000%	30.00	1.150
4,105,860	714,693	12,415,188	332,812	5.00000%	30.00	1.150
4,015,844	721,567	12,242,572	505,428	5.00000%	30.00	1.150
3,924,962	728,507	12,065,628	682,372	5.00000%	30.00	1.150
3,833,206	735,514	11,884,211	863,789	5.00000%	30.00	1.150
3,740,567	742,589	11,698,167	1,049,833	5.00000%	30.00	1.150
3,647,037	749,731	11,507,339	1,240,661	5.00000%	30.00	1.150
3,552,608	756,943	11,311,563	1,436,437	5.00000%	30.00	1.150
3,457,270	764,223	11,110,668	1,637,332	5.00000%	30.00	1.150
3,361,015	771,574	10,904,478	1,843,522	5.00000%	30.00	1.150
3,263,835	778,995	10,692,808	2,055,192	5.00000%	30.00	1.150
3,165,720	786,488	10,475,470	2,272,530	5.00000%	30.00	1.150
3,066,661	794,053	10,252,263	2,495,737	5.00000%	30.00	1.150
2,966,649	801,690	10,022,985	2,725,015	5.00000%	30.00	1.150
2,865,675	809,401	9,787,420	2,960,580	5.00000%	30.00	1.150
2,763,730	817,186	9,545,348	3,202,652	5.00000%	30.00	1.150
2,660,805	825,047	9,296,540	3,451,460	5.00000%	30.00	1.150
2,556,889	832,982	9,040,756	3,707,244	5.00000%	30.00	1.150
2,451,975	840,994	8,777,748	3,970,252	5.00000%	30.00	1.150
2,346,050	849,083	8,507,260	4,240,740	5.00000%	30.00	1.150
2,239,108	857,250	8,229,025	4,518,975			
2,131,136	865,495	7,942,764	4,805,236			
2,022,126	873,820	7,648,190	5,099,810			
1,912,068	882,225	7,345,004	5,402,996			
1,800,950	890,711	7,032,895	5,715,105			
1,688,765	899,278	6,711,541	6,036,459			
1,575,500	907,928	6,380,606	6,367,394			
1,461,145	916,660	6,039,742	6,708,258			
1,345,691	925,477	5,688,588	7,059,412			
1,229,126	934,379	5,326,769	7,421,231			
1,111,440	943,366	4,953,894	7,794,106			
992,622	952,440	4,569,559	8,178,441			
872,662	961,601	4,173,343	8,574,657			
751,547	970,850	3,764,809	8,983,191			
629,268	980,188	3,343,503	9,404,497			
505,812	989,616	2,908,955	9,839,045			
381,169	999,134	2,460,673	10,287,327			
255,327	1,008,745	1,998,149	10,749,851			
128,274	1,018,447	1,520,856	11,227,144			
0	1,028,243	1,028,243	11,719,757			

Refi		Refi		Refi	RFR
Prin		Costs		Proceeds	Balance/Unit
7	7,932,228		118,983	(4,770,375)	2,547
3	3,015,085		120,226	(4,520,330)	3,367
3	3,095,649		121,435	(4,268,358)	8,070
8	3,173,710		122,606	(4,014,524)	8,095
8	3,249,047		123,736	(3,758,899)	7,951
8	3,321,429		124,821	(3,501,559)	7,769
8	3,390,613		125,859	(3,242,586)	7,809
8	3,456,342		126,845	(2,982,066)	8,016
8	3,518,350		127,775	(2,720,093)	8,254
3	3,576,356		128,645	(2,456,768)	2,035
8	3,630,064		129,451	(2,192,195)	3,086
3	3,679,167		130,188	(1,926,490)	4,587
3	3,723,342		130,850	(1,659,772)	3,911
3	3,762,249		131,434	(1,392,170)	3,905
3	3,795,534		131,933	(1,123,820)	2,778
3	3,822,825		132,342	(854,866)	4,359
3	3,843,734		132,656	(585,462)	4,245
3	3,857,854		132,868	(315,769)	4,449
3	3,864,759		132,971	(45,960)	4,652
8	3,864,005		132,960	223,784	8,353

### from worksheet 4a

col D

source 2, col E

source 3, col F

source 4, col G

source 4, col H

source 5, col I

col J

### from worksheet 4b

col D

source 2, col E

source 3, col F

source 4, col G

source 4, col H

source 5, col I

col J

### from worksheet 4b

row 16

row 37

row 105

row 114

row 124

calculated: Building Total SF minus Commercial SF from worksheet 1, c19 from worksheet 1, j15

Rows 39-45: data entry needed Col C if a Unit Type is shown in Col B

-Answer Yes in C46 if #s in D39-D45 are all >= #s in C39 C45, or answer No and describe waiver requested

# Sources & Uses Summary (page 3 of Eval)

Predevelopment Sources	Amount
MOHCD/OCII	\$30,125,225
STP	\$60,000
SFHAF	\$200,000
MOHCD Def to Perm	\$952,358
0	\$0
Deferred Developer Fee	\$420,000
Total	\$31,757,583

Permanent Sources	Amount
MOHCD/OCII	\$18,589,583
PASS Market Rate	\$7,763,532
PASS Below Market	\$4,283,328
PASS Deferred	\$701,140
0	\$0
Deferred Developer Fee	\$400,000
Total	\$31,737,583

Permanent Uses	Amount
Acquisition	\$30,385,225
Hard Costs	\$0
Soft Costs	\$219,285
Reserves	\$513,073
Developer Fee	\$620,000
Total	\$31,737,583

# **Square Footage Summary (Section 4.2 of Eval)**

Residential SF:	18,056
Commercial SF:	-
Building Total SF:	18,056

UNIT TYPES	Avg Unit SF - This Project	
SRO:		
Studio:		
Do all units meet CTCAC minimum SF?	Y/N [If N, describe the wavier being re	

The table below is setup so that it can be populated and then copy/pasted into the Loan Eval. P

- 1. Ask any of the Asset Managers to run this query in the AMdb: q\_CityFundingSummaryForL
- 2. You may be able to paste the data that you receive from an AM directly into the chart. If that of
- 3. When you are doing pasting work, it will often be best to use the Excel option to "Paste Speci
- 4. If you need to show the total Accrued Interest for any loans, you should also request that data
- 5. The AM Team currently uses Excel templates to calculate Accrued Interest. The AM may give
- 6. Once you have received the Accrued Interest tally/ies or workbook(s), copy & paste the Accru
- 7. After populating the chart below, you can delete extra/blank rows and tinker with formatting a
- 8. In most cases, it will not be appropriate or necessary to include the columnn with the LoanKe

	CITY FUNDING SUMMARY
LoanKey (do not print this column)	Loan Source

### Sample (10th & Mission)

Loan_Key	Loan_Source_ID
	1996 GO Bond - Tax exempt (old
1093	Prop A)
1092	1996 GO Bond - Taxable (old Prop A)
1777	General Funds - LOSP - HSH
1432	Tax Increment

Per Unit	Terms	Status
\$470,707	XX yrs/mth @ XX% Def	Committed/Not Com
\$938	XX yrs/mth @ XX% Def	Committed/Not Com
\$3,125	XX yrs/mth @ XX% Def	Committed/Not Com
\$14,881	XX yrs/mth @ XX% Def	Committed/Not Com
	XX yrs/mth @ XX% Def	Committed/Not Com
\$6,563	XX yrs/mth @ XX% Def	Committed/Not Com
\$496,212		

Per Unit	Terms	Status
\$290,462	XX yrs @ XX% / Res Rec	Committed/Not Com
\$121,305	XX yrs @ XX% / Res Rec	Committed/Not Com
\$66,927	XX yrs @ XX% / Res Rec	Committed/Not Com
\$10,955	XX yrs @ XX% / Res Rec	Committed/Not Com
	XX yrs @ XX% / Res Rec	Committed/Not Com
\$6,250	TC Equity: Price per credit	Committed/Not Com
\$495,900		

Per Unit	Per SF
\$474,769	\$1,682.83
\$0	\$0.00
\$3,426	\$12.14
\$8,017	\$28.42
\$9,688	\$34.34
\$495,900	\$1,757.73

CTCAC-Required
Minimum SF
200
200

equested of CTCAC.]

CTCAC unit size minimums found here: <a href="https://www.treasurer.ca.gov/ctcac/programreg/re">https://www.treasurer.ca.gov/ctcac/programreg/re</a>

lease see suggested steps below:

**.oanEval**. The data can be copied from the AMdb query into any other document - Excel, Word, Email, etc does not work on first try, paste the data below the chart, and then selectively paste the data from below int ial - Values".

a -- any Asset Manager can supply it, but it is best to request the Accrued Interest info from the AM assigne e you a simple tally, or provide you with one or more workbooks. Further instructions about use of the Accrued Interest tallies into the chart below. s needed.

y#.

Loan Date	Loan Amount	Interest Rate	Accrual Method
Total:	\$0		

Loan_Agreement Date	CurrentLoanAmount	intRate	AccrualMethod
20-Apr-07	\$746,356.00	0	
20-Apr-07	\$1,142,535.00	3	
15-Sep-09	\$5,270,757.00	0	
04-Oct-05	\$26,824,338.00	3	contingent interest

these are instructions, do not print or copy this data flows from ws4a delete any rows that do not show a source name and an amount if more columns were added to worksheet 4a

- insert one row for each additional column/source
- add formulas to pull the data from ws4a
- note: columns noted to the left of this chart may become inaccurate if any columns are

these are instructions, do not print or copy
this data flows from ws4b
For row showing TC Equity, Terms should = Price per credit
delete any rows that do not show a source name and an amount
if more columns were added to worksheet 4b

- insert one row for each additional column/source
- add formulas to pull the data from ws4b
- note: columns noted to the left of this chart may become inaccurate if any columns are

agulations.asp

;\_

to the chart.

ed to the project.

ued Interest Calculator Template workbooks will be provided as-needed.

Repayment Terms	Maturity Date	Outstanding Principal Balance
	Total:	\$0

Loan_Terms	Loan_Due Date	CurrentLoanBal
Grant	20-Apr-62	\$746,356.00
Deferred Pmt	20-Apr-62	\$1,108,730.00
Grant	15-Sep-18	\$4,834,580.00
Residual Receipts	04-Oct-60	\$26,030,697.00

Accrued Interest to Date	
	\$0
	7.

# Proj\_Project Name 10th & Mission Family Housing 
Total Subsidy Studio Unit Studio Unit Total Studi SRO Units SRO Unit (Total SRO Unit Subsidy pe 18589582.64 18 350000 6300000 44 300000 13200000 19500000 314516.1 20 350000 7000000 42 300000 12600000 19600000 316129

Comments
no prevailing wage
Deferred developer fee
negotiated price
more safe haven \$
assume 15% of building isn't tax exempt

r unit cap



# **GENERAL PLAN REFERRAL**

December 23, 2022

Case No.: 2022-012386GPR

Block/Lot No.: 0305/03

**Project Sponsor:** Mayor's Office of Housing and Community Development

**Applicant:** Amanda Fukutome Lopez

> amanda.fukutome-lope@sfgov.org 401 Van Ness Avenue, Suite 313

San Francisco, CA 94102

**Staff Contact:** Danielle Ngo - (628) 652-7591

danielle.ngo@sfgov.org

**Recommended By:** 

Jeremy Shaw Acting Citywide Director

AnMarie Bodgers, Director of Citywide Policy

For Rich Hillis, Director of Planning

**Recommendation:** Finding the project, on balance, is **in conformity** with the General Plan

# **Project Description**

The Project (629 Post Street) is located in the City's Lower Nob Hill neighborhood. It is on the block bounded by Taylor Street to the East, Geary Street to the South, Jones Street to the West, and Post Street to the North. It was constructed in 1925, out of brick and steel frame construction, and it's been known as the Sheldon Hotel. It is 18,056 square feet.

The Project proposes to convert 16 out of 62 single-room occupancy (SRO) units to studio apartments. The other 46 units will remain as SRO units. There will be no net loss or addition of residential units as a result of the renovations. The units will be converted to permanently affordable housing through deed restrictions placed on the units. There are 5 legacy tenants who are the only tenants in the building. The other 47 units are currently vacant. When these legacy tenants choose to depart, the units will be converted to permanently affordable housing.

The Project also proposes to renovate the basement, lobby, and mezzanine to accommodate an extensive support services program for homeless and formerly homeless veterans. Most of the work will involve converting the basement storage space to offices, a working commercial kitchen, cafeteria, and flex space for gatherings. The work will address general capital improvements, life safety, accessibility, and seismic issues on site.

A General Plan Referral is required, including CEQA findings, for upcoming review at the Board of Supervisors. The Project (629 Post) is categorized under the City's Small Sites Program and is going to receive permanent financing from the Mayor's Office of Housing and Community Development. As part of the Small Sites Program, the Project is changing ownership from privately-owned to nonprofit-owned (Swords to Plowshares Veterans Rights Organization). The recipients of Small Sites Program loans are required to go to the Board of Supervisors.

### **Environmental Review**

The project was determined to be categorically exempt under CEQA Guidelines Section 15301 on 12/23/2022 (Planning Case No. 2022-012386PRJ).

# **General Plan Compliance and Basis for Recommendation**

As described below, the Project is consistent with the Eight Priority Policies of Planning Code Section 101.1 and is, on balance, in conformity with the Objectives and Policies of the General Plan.

Note: General Plan Objectives are shown in **BOLD UPPER CASE** font; Policies are in **Bold** font; supporting text is indented in standard font; and staff comments are in *italic* font.

### **HOUSING ELEMENT**

### **OBJECTIVE 2**

RETAIN EXISTING HOUSING UNITS, AND PROMOTE SAFETY AND MAINTENANCE STANDARDS, WITHOUT JEOPARDIZING AFFORDABILITY.

### POLICY 2.4

Promote improvements and continued maintenance to existing units to ensure long term habitation and safety.

The Project was constructed in 1925, out of brick and steel frame construction, and the renovation work will address general capital improvements, life safety, accessibility, and seismic issues on site. The Project is converting 16 out of 62 single-room occupancy (SRO) units to studio apartments, with no net loss or addition of residential units as a result of the renovations. The other 46 units will remain as SRO units. There are five (5) legacy tenants in the building who will remain in the building. When they choose to depart, the five (5) legacy units will be converted to affordable housing.



### POLICY 2.5

Encourage and support the seismic retrofitting of the existing housing stock.

The Project was constructed in 1925, out of brick and steel frame construction, and the renovation work will address general capital improvements, life safety, accessibility, and seismic issues on site. While the Project does not meet the requirements of the City's Mandatory Soft Story Retrofit Program, the project scope includes voluntary seismic upgrades to mitigate any potential earthquake risk or damage.

### **OBJECTIVE 7**

SECURE FUNDING AND RESOURCES FOR PERMANENTLY AFFORDABLE HOUSING, INCLUDING INNOVATIVE PROGRAMS THAT ARE NOT SOLELY RELIANT ON TRADITIONAL MECHANISMS OR CAPITAL.

### POLICY 7.6

Acquire and rehabilitate existing housing to maximize effective use of affordable housing resources.

The Project is receiving permanent financing for affordable housing from the Mayor's Office of Housing and Community Development's Small Sites Program. The Project was constructed in 1925 and is known as the Shelton Hotel, a historic building. The Project is renovating SRO units and studio units to permanently affordable housing units through deed restrictions being placed upon the units. As part of the Small Sites Program, ownership is changing from privately-owned to nonprofit-owned (Swords to Plowshares Veterans Rights Organization).

### **OBJECTIVE 8**

BUILD PUBLIC AND PRIVATE SECTOR CAPACITY TO SUPPORT, FACILITATE, PROVIDE AND MAINTAIN AFFORDABLE HOUSING.

### POLICY 8.1

Support the production and management of permanently affordable housing.

The Project is receiving permanent financing for affordable housing from the Mayor's Office of Housing and Community Development's Small Sites Program. The Project is renovating SRO units and studio units to permanently affordable housing units. As part of the Small Sites Program, ownership is changing from privately owned to nonprofit-owned (Swords to Plowshares Veterans Rights Organization).

### **SAFETY & RESILIENCE ELEMENT**

### **OBJECTIVE 3.1.**

EXISTING BUILDINGS. ENSURE RETROFITS AND RENOVATIONS TO EXISTING STRUCTURES INCREASE BUILDING LONGEVITY AND MEET CURRENT BEST PRACTICES TO PROTECT OCCUPANTS AND STRUCTURES.

### POLICY 3.1.7.

Starting with properties associated with Environmental Justice Communities, expand life safety and functional recovery considerations to increase the likelihood that historically valuable architecture and structures will survive all hazards, and encourage the adaptive reuse of historic structures.



The Project is located in an Environmental Justice Community. The project scope includes voluntary seismic upgrades to mitigate any potential earthquake risk or damage, and much of the work addresses life safety, accessibility, and seismic issues. The Project is known as the Sheldon Hotel, a historic resource, which will continue to be preserved.

### **URBAN DESIGN ELEMENT**

### **OBJECTIVE 2**

CONSERVATION OF RESOURCES WHICH PROVIDE A SENSE OF NATURE, CONTINUITY WITH THE PAST, AND FREEDOM FROM OVERCROWDING.

### POLICY 2.4

Preserve notable landmarks and areas of historic, architectural, or aesthetic value, and promote the preservation of other buildings and features that provide continuity with past development.

The Project is known as the Sheldon Hotel, a historic resource that will continue to be preserved. The project scope does not include any external renovations.

### **Planning Code Section 101 Findings**

Planning Code Section 101.1 establishes Eight Priority Policies and requires review of discretionary approvals and permits for consistency with said policies. The Project is found to be consistent with the Eight Priority Policies as set forth in Planning Code Section 101.1 for the following reasons:

- 1. That existing neighborhood-serving retail uses be preserved and enhanced and future opportunities for resident employment in and ownership of such businesses enhanced;
  - The Project would not have a negative effect on existing neighborhood-serving retail uses and will not have a negative effect on opportunities for resident employment in and ownership of neighborhood-serving retail. Rather, the Project has an existing, long-term tenant on the ground floor, La Post Dry Cleaning. If the current business decides to move out in the future, the space will be preserved for commercial use.
- 2. That existing housing and neighborhood character be conserved and protected in order to preserve the cultural and economic diversity of our neighborhoods;
  - The Project would not have a negative effect on housing or neighborhood character. The exterior and interior of the building will not be significantly altered, with the exception of the basement space. The basement space will be converted to office, kitchen, cafeteria, and flex space.
- 3. That the City's supply of affordable housing be preserved and enhanced;



The Project would not have an adverse effect on the City's existing supply of affordable housing. Rather, all 62 housing units will be converted to permanently affordable housing units over time through deed restrictions being placed upon the units. At this time, 57 SRO and studio units will be converted to affordable housing. These units are currently vacant. There are 5 units with legacy tenants who will remain in the building. When they choose to depart, the 5 legacy units will be converted to affordable housing.

4. That commuter traffic not impede MUNI transit service or overburden our streets or neighborhood parking;

The Project would not result in commuter traffic impeding MUNI transit service or overburdening the streets or neighborhood parking. The Project is served by public transportation and is not associated with any parking spaces.

5. That a diverse economic base be maintained by protecting our industrial and service sectors from displacement due to commercial office development, and that future opportunities for resident employment and ownership in these sectors be enhanced;

The Project would not cause displacement of the industrial or service sectors due to office development, and future opportunities for resident employment or ownership in these sectors would not be impaired. The Project is not associated with any industrial or service sectors.

6. That the City achieve the greatest possible preparedness to protect against injury and loss of life in an earthquake;

The Project would not have an adverse effect on City's preparedness against injury and loss of life in an earthquake. The project scope includes voluntary seismic upgrades to mitigate any potential earthquake risk or damage.

7. That the landmarks and historic buildings be preserved;

The Project would not have an adverse effect on the City's Landmarks and historic buildings
The Project is a historic resource ("Sheldon Hotel") and will continue to be preserved. Any
proposed alterations to the storefront and/or contributory elements will be subject to required
historic preservation review as part of the building permitting related to the rehabilitation of
the Project. As such, the overall building and any contributory elements shall be preserved.

8. That our parks and open space and their access to sunlight and vistas be protected from development;

The Project would not have an adverse effect on the City's parks and open space and their



access to sunlight and vistas. The Project is not near any existing parks and no changes are being made to the exterior that would affect sunlight or vistas.

Recommendation: Finding the project, on balance, is in conformity with the General Plan

### **Attachments:**

None





### San Francisco Ethics Commission

25 Van Ness Avenue, Suite 220, San Francisco, CA 94102 Phone: 415.252.3100 . Fax: 415.252.3112 ethics.commission@sfgov.org . www.sfethics.org

Received On:

File #: 230173

1

Bid/RFP #:

# **Notification of Contract Approval**

SFEC Form 126(f)4
(S.F. Campaign and Governmental Conduct Code § 1.126(f)4)

A Public Document

Each City elective officer who approves a contract that has a total anticipated or actual value of \$100,000 or more must file this form with the Ethics Commission within five business days of approval by: (a) the City elective officer, (b) any board on which the City elective officer serves, or (c) the board of any state agency on which an appointee of the City elective officer serves. For more information, see: <a href="https://sfethics.org/compliance/city-officers/contract-approval-city-officers">https://sfethics.org/compliance/city-officers/contract-approval-city-officers</a>

1. FILING INFORMATION	7_
TYPE OF FILING	DATE OF ORIGINAL FILING (for amendment only)
Original	S.
AMENDMENT DESCRIPTION – Explain reason for amendment	0

2. CITY ELECTIVE OFFICE OR BOARD		
OFFICE OR BOARD NAME OF CITY ELECTIVE OFFICER		
Board of Supervisors	Members	

3. FILER'S CONTACT	
NAME OF FILER'S CONTACT	TELEPHONE NUMBER
Angela Calvillo	415-554-5184
FULL DEPARTMENT NAME	EMAIL
Office of the Clerk of the Board	Board.of.Supervisors@sfgov.org

4. CONTRACTING DEPARTMENT CONTACT			
NAME OF DEPARTMENTAL CONTACT		DEPARTMENT CONTACT TELEPHONE NUMBER	
Amanda Fukutome-Lopez		628-652-5845	
FULL DEPARTMENT NAME		DEPARTMENT CONTACT EMAIL	
MYR	Mayor's Office of Comm. Dev.	amanda.fukutome-lope@sfgov.org	

5. CONTRACTOR	
NAME OF CONTRACTOR	TELEPHONE NUMBER
629 Post, LLC	415-252-4788
STREET ADDRESS (including City, State and Zip Code)	EMAIL
401 Van Ness Ave., Suite 313, San Francisco, CA 94102	

6. CONTRACT		
DATE CONTRACT WAS APPROVED BY THE CITY ELECTIVE OFFICER(S)	ORIGINAL BID/RFP NUMBER	FILE NUMBER (If applicable)
		230173
DESCRIPTION OF AMOUNT OF CONTRACT		
\$30,385,225.00		
NATURE OF THE CONTRACT (Please describe)		
Small Sites loan for the acquisition and rehab CA 94109.	ilitation of 629 Post	Street, San Francisco,

CO		

Swords to Plowshares Veterans Rights Organization is the managing member of 629 Post, LLC.

8. C	ONTRACT APPROVAL
This	contract was approved by:
	THE CITY ELECTIVE OFFICER(S) IDENTIFIED ON THIS FORM
	A BOARD ON WHICH THE CITY ELECTIVE OFFICER(S) SERVES  Board of Supervisors
	THE BOARD OF A STATE AGENCY ON WHICH AN APPOINTEE OF THE CITY ELECTIVE OFFICER(S) IDENTIFIED ON THIS FORM SITS

### 9. AFFILIATES AND SUBCONTRACTORS

List the names of (A) members of the contractor's board of directors; (B) the contractor's principal officers, including chief executive officer, chief financial officer, chief operating officer, or other persons with similar titles; (C) any individual or entity who has an ownership interest of 10 percent or more in the contractor; and (D) any subcontractor listed in the bid or contract.

cont	contract.				
#	LAST NAME/ENTITY/SUBCONTRACTOR	FIRST NAME	ТҮРЕ		
1	Blecker	Michael	CEO		
2	Garner	Tramecia	C00		
3	Murakami	Colleen	Other Principal Officer		
4	Chen	Steven	Other Principal Officer		
5	Fairweather	Amy	Other Principal Officer		
6	Thomas	Janae	Other Principal Officer		
7	Young	Jerry	Other Principal Officer		
8	Sherrod	Joyce	Other Principal Officer		
9	Walker	Mark	Other Principal Officer		
10	Gregg	Matthew	Other Principal Officer		
11	Siedor	Maureen	Other Principal Officer		
12	Culbertson	Steven	Other Principal Officer		
13	DiRienzo	Tina	Other Principal Officer		
14	O'Toole	Clare	Other Principal Officer		
15	Hackett	Kesha	Other Principal Officer		
16	Lincoln	Mink	Other Principal Officer		
17	Thiel	Michael	Board of Directors		
18	Cane	Julie	Board of Directors		
19	Fassler	Michael	Board of Directors		

# 9. AFFILIATES AND SUBCONTRACTORS

List the names of (A) members of the contractor's board of directors; (B) the contractor's principal officers, including chief executive officer, chief financial officer, chief operating officer, or other persons with similar titles; (C) any individual or entity who has an ownership interest of 10 percent or more in the contractor; and (D) any subcontractor listed in the bid or contract.

cont	contract.				
#	LAST NAME/ENTITY/SUBCONTRACTOR	FIRST NAME	ТУРЕ		
20	Saavedra	Barbara	Board of Directors		
21	Seymour	Deleano	Board of Directors		
22	Williamson	Diane	Board of Directors		
23	Guy	Dottie	Board of Directors		
24	Edwards	Erik	Board of Directors		
25	Marquez	John	Board of Directors		
26	Richardson	Kate	Board of Directors		
27	Dekshenieks	Michael	Board of Directors		
28	Cox	Paul	Board of Directors		
29	Ordona	Placido	Board of Directors		
30	Trevorrow	Robert	Board of Directors		
31					
32					
33					
34					
35					
36					
37					
38					
	· · · · · · · · · · · · · · · · · · ·				

# 9. AFFILIATES AND SUBCONTRACTORS List the names of (A) members of the contractor's board of directors; (B) the contractor's principal officers, including chief executive officer, chief financial officer, chief operating officer, or other persons with similar titles; (C) any individual or entity who has an ownership interest of 10 percent or more in the contractor; and (D) any subcontractor listed in the bid or contract. LAST NAME/ENTITY/SUBCONTRACTOR **FIRST NAME** TYPE 39 40 41 42 43 44 45 46 47 48 49 50 Check this box if you need to include additional names. Please submit a separate form with complete information. Select "Supplemental" for filing type. **10. VERIFICATION** I have used all reasonable diligence in preparing this statement. I have reviewed this statement and to the best of my knowledge the information I have provided here is true and complete. I certify under penalty of perjury under the laws of the State of California that the foregoing is true and correct. SIGNATURE OF CITY ELECTIVE OFFICER OR BOARD SECRETARY OR

**DATE SIGNED** 

# SAN FRANCISCO ETHICS COMMISSION – SFEC Form 126(f)4 v.12.7.18

BOS Clerk of the Board

**CLERK** 

From: <u>Conine-Nakano, Susanna (MYR)</u>

To: BOS Legislation, (BOS)

Cc: Paulino, Tom (MYR); Nickolopoulos, Sheila (MYR); Geithman, Kyra (MYR); Gluckstein, Lisa (MYR); Fukutome-

Lopez, Amanda (MYR)

Subject:Mayor -- Resolution -- 629 PostDate:Tuesday, February 14, 2023 4:44:44 PMAttachments:Mayor -- Resolution -- 629 Post.zip

### Hello Clerks,

Attached for introduction to the Board of Supervisors is a Resolution approving and authorizing the Director of the Mayor's Office of Housing and Community Development to execute documents relating to a loan for the acquisition and rehabilitation of 629 Post Street pursuant to the Small Sites Program utilizing the Academy of Art University Settlement Fund for a total loan amount not to exceed \$30,385,225; confirming the Planning Department's determination under the California Environmental Quality Act; and finding that the Project loan is consistent with the General Plan, and the eight priority policies of Planning Code, Section 101.1.

Best, Susanna

Susanna Conine-Nakano Office of Mayor London N. Breed City & County of San Francisco 1 Dr. Carlton B. Goodlett Place, Room 200 San Francisco, CA 94102 415-554-6147