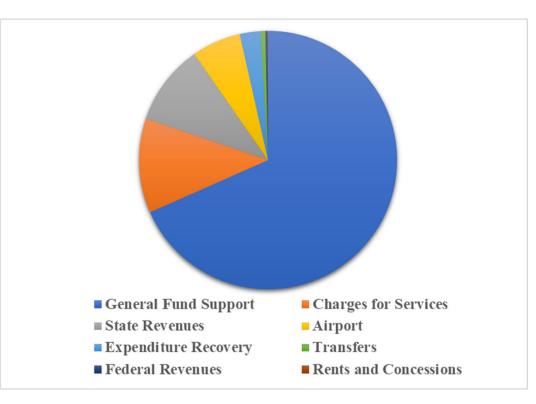


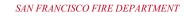
San Francisco Fire Department

Fiscal Year 2023-24 and 2024-25 Budget Overview

SFFD Budget - Sources



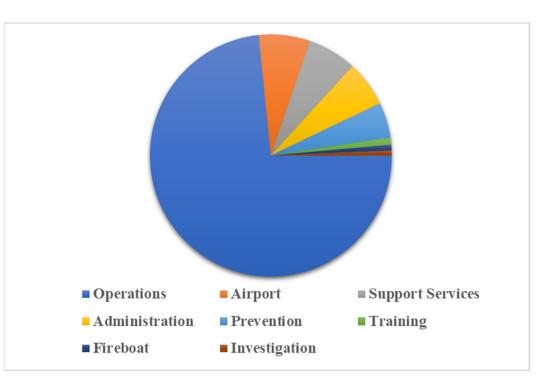
Category	Amount	%
General Fund Support	\$ 349,983,947	68.4%
Charges for Services	\$ 60,454,669	11.8%
State Revenues	\$ 51,710,000	10.1%
Airport	\$ 31,606,885	6.2%
Expenditure Recovery	\$ 13,183,066	2.6%
Transfers	\$ 3,155,811	0.6%
Federal Revenues	\$ 1,354,313	0.3%
Rents and Concessions	\$ 320,000	0.1%
Total:	\$ 511,768,691	100.0%







SFFD Budget – By Division



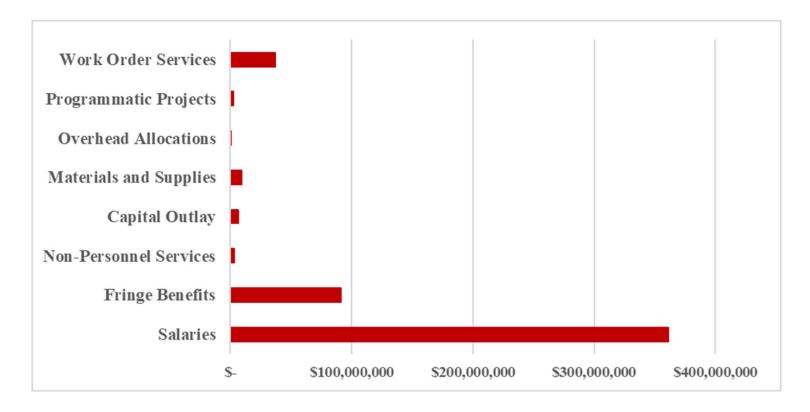
Category	Amount	%
Operations	\$ 373,817,138	73.0%
Airport	\$ 34,762,696	6.8%
Support Services	\$ 33,326,041	6.5%
Administration	\$ 31,278,344	6.1%
Prevention	\$ 24,062,265	4.7%
Training	\$ 4,761,195	0.9%
Fireboat	\$ 4,016,923	0.8%
Investigation	\$ 3,287,701	0.6%
Capital Projects	\$ 2,109,442	0.4%
NERT	\$ 346,946	0.1%
Total:	\$ 511,768,691	100.0%



Budget & Finance Committee - June 16, 2023



SFFD Budget – By Type



SAN FRANCISCO FIRE DEPARTMENT

Budget & Finance Committee - June 16, 2023



SFFD Budget Summary

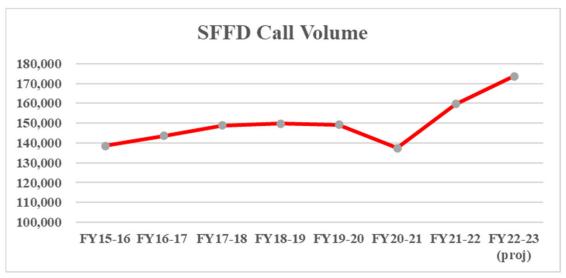
- SFFD Total budget Amounts:
 - FY23-24 **\$511.8** million
 - FY24-25 **\$526.7** million
- No new funded positions or initiatives included in the budget
- Largest change due to new MOU agreement with firefighters' union
- No budget reductions, but Department must stay within its budget to support additional services and functions
- Increase to Departmental line items for materials and supplies as well as equipment
- Significant EMS revenue increases (both one-time and on-going) to support proposed budget SAN FRANCISCO FIRE DEPARTMENT

SFFD Budget Summary

- Approximately 90% of the Department's budget is allocated to salary and fringe benefit personnel costs
- Those costs overwhelmingly focus on and directly support front-line Fire Suppression, Emergency Medical Services, and Community Paramedicine
- As a result, the Department has limited flexibility when it comes to moving personnel around or re-assigning for special projects
- The Fire Department must adhere to minimum daily staffing levels for Operations, as well as monitor call volume and response time metrics
- The Department has worked with the Controller's Office (EMS system analysis) as well as the BLA (CP Street Teams) on performance audits



SFFD Operational Summary



- As the City recovers from the pandemic, the SFFD has seen total call volume exceed pre-COVID levels, with the current fiscal year projecting to be 16% above pre-pandemic levels
- Not only has call volume increased but also the scope of services and the responsibilities of the Department have expanded

 SAN FRANCISCO FIRE DEPARTMENT

Equity and Diversity Initiatives

• The SFFD's proposed budget includes funding for the continuation of a number of Diversity, Equity, and Inclusion efforts

• This includes expansion of the extremely successful City EMT partnership, which has seen 12 graduates of the program transition into

full-time job opportunities with the SFFD

• Working closely with the Department of Human Resources, the SFFD has completed an overhaul



of its testing process, to provide a more diverse and local candidate pool





Budget Challenges

- Given the Department's budget concentration on front-line emergency operations costs, supporting Facility and Equipment infrastructure has been challenging
- Equipment costs have skyrocketed over the course of the pandemic, with rising inflation and supply chain issue disrupting a limited market
- Need exists for development of sustainable funding model



SFFD Equipment Allocation:

FY23-24	FY24-25		
\$ 4,547,912	\$	3,006,575	

SAN FRANCISCO FIRE DEPARTMENT
Budget & Finance Committee - June 16, 2023

Budget Challenges

\$5.0 million - 2019



























\$5.0 million - 2023





VS.









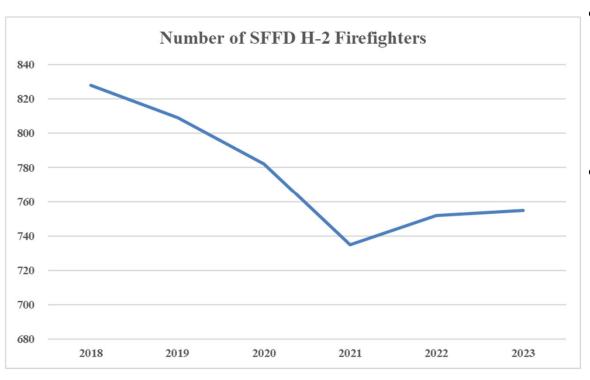






SAN FRANCISCO FIRE DEPARTMENT
Budget & Finance Committee - June 16, 2023

SFFD Hiring



- As the Department recovers from COVID, it has a hiring plan in place to recover positions lost to attrition during the pandemic
- The Department's budget includes two H-2 Firefighter Academies in each fiscal year as well as EMS academies to backfill and maintain current levels of EMS and Community Paramedicine funding. SAN FRANCISCO FIRE DEPARTMENT

Fire Commission **Organizational Chart** Chief of Department Deputy Chief, Administration Deputy Chief, EMS and Deputy Chief, Operations Deputy Director, Community Paramedicine Finance and Planning Division 2 Division 3 Emergency Medical Strategic Planning Battalion 1 Battalion 2 Services Support Services Stations 2, 13, 28, 41 Stations 1, 6, 29, 36 Human Resources Battalion 4 Battalion 3 Stations 3, 16, 38, 51 Stations 4, 8, 35, 48 Battalion 5 Battalion 6 Policy and Program Community Paramedicine Stations 5, 10, 12, 21 Stations 7, 11, 24, 26, 32 Development Homeland Security Health and Safety Battalion 7 Battalion 9 Stations 14, 22, 31,34 Stations 15, 19, 33, 39, 43 Battalion 8 Battalion 10 Information Stations 18, 20, 23, 40 Stations 9, 17, 25, 37, 42, 44 Technology Planning and Diversity, Equity, Research Training and Inclusion Emergency Communications Finance and Airport Division **ESER Projects** Accounting Fire Stations 1,2,3 Fire Prevention and Investigation

12

Questions/Discussion





