File No. 140121

Committee Item No. _____ Board Item No. ____//

COMMITTEE/BOARD OF SUPERVISORS

AGENDA PACKET CONTENTS LIST

Committee: Budget & Finance Committee

Date March 19, 2014				
Date 3/25/14				
Date <u>Propr</u>				

Board of Supervisors Meeting

Cmte Board

	Motion Resolution Ordinance Legislative Digest Budget and Legislative Analyst Report Youth Commission Report Introduction Form Department/Agency Cover Letter and/or Report MOU Grant Information Form Grant Budget Subcontract Budget Contract/Agreement Form 126 – Ethics Commission Award Letter Application Public Correspondence
OTHER	(Use back side if additional space is needed)
	Powerpoint Porsentation
Completed Completed	by: Linda Wong Date March 14, 2014 by:

AMENDED IN COMMITTEE 3/19/14

FILE NO. 140121

ORDINANCE NO.

RO# 14018 SA# 81-18

[Appropriation - General Fund Reserve - Homeless Outreach Services - \$1,387,500 - FY2013-2014]

Ordinance appropriating \$1,387,500 of General Fund Reserves to the Department of

Public Health to provide homeless outreach services in FY2013-2014 and placing the

\$1,387,500 of General Fund monies on Budget and Finance Committee Reserve.

Note:

Additions are <u>single-underline italics Times New Roman;</u> deletions are <u>strikethrough italics Times New Roman</u>. Board amendment additions are <u>double underlined</u>. Board amendment deletions are <u>strikethrough normal</u>.

Be it ordained by the People of the City and County of San Francisco:

Section 1. The sources of funding outlined below are herein appropriated to reflect the projected revenue for Fiscal Year 2013-2014.

SOURCES Appropriation

		•		
Fund	Index/Project Code	Subobject	Description	Amount
1G AGF ACP	GENRESERVE	098GR	098GR	\$1,387,500
GF – Continuing			· · · · ·	
Projects		•		
Total SOURCES Approp	priation			\$1,387,500
Section 2. Th	ne uses of funding outlin	ed below are he	rein appropriated	to reflect the
projected expenditure	es for Fiscal Year 2013-2	014.	•	•
Supervisors Farrell, Breed BOARD OF SUPERVISC				Page 1 of

1	USes Appropriation	1 .			
. 2	Fund	Index/Project Code	Subobject	Description	Amount
3	1G AGF AAA	HMHSCCRES227	02700	CSAS Community	\$1,387,500
4	GF – Non Project		• •	Ambulatory Care	
5	Controlled				- ·
6		•			
7	Total USES Appropriat	ion		-	\$1,387,500
8				•	
9	Section 3. T	he Controller is authorize	ed to record trar	nsfers between fund	s and adjust
10	the accounting treat	ment of sources and use	s appropriated i	۲ this Ordinance as ا	necessary to
11	conform with Genera	ally Accepted Accounting	Principles.		
12				· .	
13	Section 4. P	lacement of the \$1,387	.500 of Genera	I Fund monies on	Budget and
14	Finance Committee	Reserve, pending submi	ission to the Bu	dget and Finance C	<u>ommittee on</u>
15	the final project scor	<u>be, budget details, and im</u>	plementation pla	ans.	
16					
17					
. 18	APPROVED AS TO	FORM:	FUNDS	S AVAILABLE	
19	DENNIS J. HERREF	RA, City Attorney	BEN R	OSENFIELD, Contro	oller
20		1 -0		h	
21	By: Mr	1 Cara	By:	flt n_	·· <u>····</u>
22	Deputy City A	ttorney		February 11, 2014 March 20, 2014	
23			<u>-</u>	()	
24					
25					
· · · ·					

Uses Appropriation

1

Supervisor Farrell **BOARD OF SUPERVISORS**

FUNDS AVAILABLE

By:

> Page 2 of 2 2/11/2014 3/20/2014

Item 1 File 14-0121	Departments: Department of Public Health
EXECUTIVE SUMMARY	
· ·	Legislative Objective
	d appropriate \$1,387,500 of General Fund Reserve monies to the PH), to provide homeless outreach services in FY 2013-2014.
	Key Points
Mayor's Ten-Year Plan to Aboli management program, consi contractors, (1) performing ou substance abuse issues into DF and (2) case management to lin addition to street engagements	b Homeless Outreach Team (SFHOT) was established as part of the sh Chronic Homelessness. SFHOT is DPH's main outreach and case sting of 7 City employees and approximately 50 non-profit treach to bring homeless persons with health, mental health, and PH's Emergency Stabilization rooms and other transitional housing, nk them with appropriate treatment and housing opportunities. In 5, SFHOT currently case-manages 480 clients and provides 292 units sing at an annual cost of \$7,478,571.
Provided by the City and Cour persons as of January 2013 (7,3 expenditures of \$165,710,629	nalyst's July 26, 2013 report, "Homeless Services and Benefits nty of San Francisco", estimated a homeless population of 6,436 50 including 914 children and youth counted separately), and total 9 on homeless services in FY 2012-2013. Of this amount, bended on Outreach and Case Management, and \$9,925,013, or Housing.
SFHOT, to accomplish three ma the configuration of existing SFI to provide Affordable Care A	d supplemental will allow for the enhancement and expansion of ain goals: (1) strengthening program infrastructure and improving HOT units; (2) increasing the number and skill-level of SFHOT staff ct care coordination for homeless individuals; and (3) adding rary housing of additional engaged clients.
	Fiscal Impact
approved, the proposed supple	Id be allocated from General Fund Reserves for FY 2013-14. If emental appropriation would bring total SFHOT expenditures to rease of 18.6% over the current approved budget of \$7,478,571.
 Finalized project scope, budget DPH. Funding beyond FY 2013-1 	details, and implementation plans are still being determined by 14 is also still to be determined.
	Recommendations
and Finance Committee reserve	e to place all of the \$1,387,500 General Fund monies on Budget e, pending submission to the Budget and Finance Committee of ct scope, budget details, and implementation plans.
 Approval of the proposed or 	dinance, as amended, is a policy decision for the Board of
San Francisco Board of Supervisor	BUDGET AND LEGISLATIVE ANALYST
	1

Supervisors.

MANDATE STATEMENT / BACKGROUND

Mandate Statement

In accordance with Charter Section 9.105, amendments to the Annual Appropriation Ordinance are subject to Board of Supervisors approval by ordinance, subject to the Controller certifying the availability of funds.

Background

San Francisco Homeless Outreach Team

In May 2004, the San Francisco Homeless Outreach Team (SFHOT) was established as part of the Mayor's Ten-Year Plan to Abolish Chronic Homelessness. SFHOT is the Department of Public Health's (DPH) main outreach and case management program, providing two main lines of service, the Engagement Specialist Team (EST) and Stabilization Care Management (STCM).

- The Engagement Specialist Team performs targeted outreach to homeless individuals and also responds to requests to bring high-risk homeless persons with health, mental health, and substance abuse issues into DPH's Emergency Stabilization Rooms and other institutional care settings.
- Stabilization Care Management provides short-term case management for 480 high-risk homeless individuals, assisting with placement into transitional and permanent housing, and securing appropriate medical treatment. STCM currently offers 292 units of emergency stabilization housing (classified as Transitional Housing¹), provided at an annual cost of \$2,628,000 (see Table 1 below).

At present, SFHOT consists of 7 City employees, including 5 social workers, one physician, and one nurse practitioner, and approximately 50 contracted positions, including administrative support, engagement specialists, dispatchers, and three teams of paraprofessional case managers. The contract is managed by Community Awareness & Treatment Services Inc. (CATS), a San Francisco non-profit that provides homeless care services. SFHOT had a FY 2013-2014 budget of \$7,478,571 (see Table 1 below for further details), of which \$2,992,754, or 40%, was devoted to the CATS contract.

¹ Transitional housing is classified as temporary housing provided for up to two years designed to help homeless persons stabilize prior to moving into permanent housing. It includes shorter-term arrangements including medical respite and emergency stabilization rooms. SAN FRANCISCO BOARD OF SUPERVISORS BUDGET AND LEGISLATIVE ANALYST

Service Category	Position	FTE	# Pos	Allocation
	City Employees	0.85	1	\$279,056
Administration	Contractor	4.00	4	307,489
	Total	4.85	5	586,545
	City Employees	5.00	5	806,174
Case Management	Contractor	25.00	25	1,560,539
	Total	30.00	30	2,366,713
	City Employees	1.00	1	138,280
Engagement Specialists	Contractor	20.42	21	1,124,726
	Total	21.42	22	1,263,006
· · · · · · · · · · · · · · · · · · ·	City Employees	6.85	7	1,223,510
Subtotal	Contractor	49.42	50	2,992,754
	Subtotal	56.27	57	4,216,264
Expenses				634,307
Housing	Stabilization Units		292	2,628,000
Total Case Managed	Clients		480	
GRAND TOTAL				\$7,478,571

Table 1: FY 2013-2014 SFHOT Budget and Service Categories

Source: Department of Public Health

Recent 2013 Report on Homeless Services in San Francisco

The Budget and Legislative Analyst's July 26, 2013, report, "Homeless Services and Benefits Provided by the City and County of San Francisco", estimated a homeless population of 6,436 persons as of January 2013. As shown in Table 2 below, in 2013 there were a total of 7,350 homeless persons, which includes 914 children and youth that were counted separately.

Setting	Single Adults 25 Years +	Children and Youth Under 25	Persons in Families	Total	% of Homeless Population
Unsheltered	2,633	1,649	33	4,315	58.7%
Emergency Shelter	1,187	65	374	1,626	22.1%
Transitional Housing	262	186	272	720	9.8%
Resource Centers	112	0	0	112	1.5%
Stabilization Rooms	233	2	0	235	· 3.2%
Subtotal: HUD-defined Homeless Persons	4,427	1,902	679	7,008	95.3%
Rehabilitation Facilities	93	0	0	93	1.3%
Jails	126	0	0	126	1.7%
Hospitals	123	0	0	123	1.7%
Total	4,769	1,902	679	7,350	

Table 2: 2013 Homeless Count by Sheltered Status and Family Status

Source: 2013 Applied Survey Research. San Francisco Homeless Count.

SAN FRANCISCO BOARD OF SUPERVISORS

BUDGET AND LEGISLATIVE ANALYST

The report noted that the estimated homeless population is largely unchanged since 2005, when the homeless population was 6,455, despite the construction of an additional 3,071 new units of permanent supportive housing since FY 2004-05.

The City budgeted a total of \$165,710,629 on direct homeless services expenditures in FY 2012-13, the latest year for which comprehensive data is available. Of this amount, \$14,646,525, or 8.8%, was expended on Outreach and Case Management, and \$9,925,013, or 6.0%, was spent on Transitional Housing; these two service categories encompass the work provided by SFHOT. The remainder was spent on seven other service categories, including Permanent Supportive Housing, Emergency Shelters, and Primary Care. Table 3 below provides additional details for the \$165,710,629 expended for direct homeless services.

Service Category	Local Funding	Federal/State Funding	All Funding Sources
Outreach and Case Management	\$8,503,527	\$6,142,998	\$14,646,525
Transitional Housing	7,975,866	1,949,147	9,925,013
Other Direct Homeless Services ²	106,702,194	34,436,897	141,139,091
GRAND TOTAL	\$123,181,587	\$42,529,042	\$165,710,629

Table 3: FY 2012-13 Expenditures on Outreach Case Management, Transitional Housing, and Other Direct Homeless Services

Source: Budget and Legislative Analyst

According to data compiled from the Human Services Agency (HSA), DPH, and Department on the Status of Women, as of 2013 the City funded 341 total units of emergency stabilization housing, which represented 54% of the city's total 629 transitional housing units. The 292 units of emergency stabilization housing provided by SFHOT thus comprise 86% of the total emergency stabilization housing provided by the City, and 46% of the City's overall transitional housing units.

SFHOT Services FY 2005-06 to FY 2013-14

Table 4 below contains data from DPH detailing the services provided by SFHOT in assisting its homeless clients since its first full year of operation in FY 2005-06, including temporary housing, permanent housing, medical care, and financial aid.

SAN FRANCISCO BOARD OF SUPERVISORS

² Including: Permanent Supportive Housing, Emergency Shelters, Resource Centers and Drop-in Clinics, Substance Abuse and Mental Health, Primary Care, Education and Employment Services, and Eviction Prevention / Rapid Rehousing.

BUDGET AND FINANCE COMMITTEE MEETING

							<u>`</u>
		nar na pranari		Connected to Primary	Connected to		a -
		Secured		Medical	Behavioral	Engaged in	Secured in
	Cases	Financial	Secured SSI	Care	Health	Temporary	Permanent
Fiscal Year	Managed	Entitlement*	Entitlement*	Provider	Provider	Housing	Housing
			10	1			
FY05-06	334	49	13		- 29	143	82
FY06-07	587	168	- 51	125	103_	376	145
		•		-			
FY07-08	. 850	320		299	190	672	179
FY08-09	669	223	160	142	130	397	238
FY09-10	664	188	111	125	123	460	242
FY10-11	566	120	. 70	103	- 53	370	202
FY11-12	552	129	100	145	92	368	149
			100	145	<u>5</u> 2		
FY12-13	530	126	77	116	74	327	183
FY13-14 thru							-
Dec 2013	357	52	28	38	24	168	70
Unduplicated Jul 1 2005 to							
Dec 31 2013	3,188	1,275	725	1,196	887	2,746	1,572
Percent of			than the grant of the second s				N 1 1
Cases	100.0%	40.0%	22.7%	37.5%	27.8%	86.1%	49.3%

Table 4: SFHOT Services Provided since FY 2005-06

Source: Department of Public Health.

*Entitlements include County Adult Assistance Programs (CAAP), Food Stamps, Supplemental Security Income (SSI), Veteran's Benefits, State Disability, etc.

As shown in Table 4 above, the annual number of individual cases managed by SFHOT decreased by 320 or 37.6%, from 850 in FY 2007-08 to 530 in FY 2012-13. According to Ms. Maria Martinez, Acting Director of SFHOT, the number of individual cases managed by SFHOT decreased because the number of permanent housing slots decreased between 2008 and 2013, causing longer stays in SFHOT's stabilization rooms and longer periods of case management for each client; as a result, SFHOT was not able to accept as many new clients .

Ms. Martinez says SFHOT's services to clients have also been impacted by (1) new requirements imposed by the Affordable Care Act, and (2) operational limitations with current resources, organization, and infrastructure.

First, the implementation of the Affordable Care Act has increased requirements for the "care coordination"³ of complex clients, in order to improve services and increase cost savings.

³ The U.S. Department of Health and Human Services defines care coordination as: "the deliberate organization of patient care activities between two or more participants (including the patient) involved in a patient's care to facilitate the appropriate delivery of health care services. Organizing care involves the marshalling of personnel SAN FRANCISCO BOARD OF SUPERVISORS BUDGET AND LEGISLATIVE ANALYST

BUDGET AND FINANCE COMMITTEE MEETING

According to Ms. Martinez, this creates a need for increased expertise, clinical assessment, communication, documentation, supervision, resources, and quality assurance, from the on-site interactions of the outreach team with homeless clientele, to the care coordinators within service organizations, and for establishing priority for clients being served by SFHOT into permanent housing exits. According to Ms. Martinez, the current para-professional outreach and case management teams cannot provide this increased level of care coordination.

Additionally, Ms. Martinez says the current organization of SFHOT does not have sufficient staff resources to allow for comprehensive 24-hour coverage of homeless outreach and referral.

DETAILS OF PROPOSED LEGISLATION

The proposed ordinance would appropriate an additional \$1,387,500 of General Fund Reserve monies for the Department of Public Health's San Francisco Homeless Outreach Team (SFHOT), to provide additional homeless outreach services in FY 2013-2014, as shown in Table 5 below.

Source of Funds	
General Fund Reserve	\$1,387,500
Use of Funds	
Department of Public Health	
San Francisco Homeless Outreach Team (SFHOT)	\$1,387,500
SFHOT Current FY 2013-2014 Budget	\$7,478,571
SFHOT Revised FY 2013-2014 Budget	\$8,866,071

Table 5: Proposed Source and Use of \$1,387,500 General Fund Reserve

If approved, the proposed \$1,387,500 supplemental appropriation, together with the \$7,478,571 as previously appropriated by the Board of Supervisors in the DPH FY 2013-14 budget, would result in total SFHOT expenditures for FY 2013-2014 of \$8,866,071, representing an increase of 18.6%.

According to DPH and the Controller's Office, the requested additional \$1,387,500 would provide funding for up to an additional 120 stabilization beds, and augment the outreach services provided by the nonprofit contractor, CATS.

According to Ms. Jenny Louie, Budget Director for DPH, the proposed supplemental will allow for the enhancement and expansion of SFHOT, to accomplish three main programmatic goals:

- (1) strengthening program infrastructure and improving the configuration of existing SFHOT units;
- (2) increasing the number and skill-level of SFHOT staff; and
- (3) adding stabilization units for the temporary housing of additional engaged clients.

and other resources needed to carry out all required patient care activities and is often managed by the exchange of information among participants responsible for different aspects of care." SAN FRANCISCO BOARD OF SUPERVISORS BUDGET AND LEGISLATIVE ANALYST

5

405

Ms. Martinez says that DPH wants to increase the clinical skill level and capacity of the case management and outreach teams - currently comprised primarily of para-professionals - by bringing in more licensed medical staff, social workers, and master's and bachelor's level staff. DPH also wants to change their current outreach model by reorganizing internal staff. This will include more targeted outreach searching for high-risk, high-cost homeless clients, as well as added infrastructure such as transport vans.

FISCAL IMPACT

The proposed \$1,387,500 supplemental appropriation would be funded from the City's General Fund Reserve. According to Ms. Risa Sandler, Citywide Budget Manager in the Controller's Office, the City's General Fund Reserve has a current balance of \$44,663,143. If the proposed appropriation for homeless outreach services is approved, the General Fund balance would be \$44,275,643. Approval of the \$4,515,000 supplemental appropriation for Nonprofit Rent Stabilization currently pending before the Board of Supervisors as well as this subject request of \$1,387,500 would result in a remaining General Fund balance of \$38,760,643 as shown in Table 6 below.

	\$44,663,143
Homeless Outreach Services (subject of this request)	1,387,500
Nonprofit Rent Stabilization (pending before Board of Supervisors)	4,515,000
Remaining General Fund Reserve Balance	
	(subject of this request) Nonprofit Rent Stabilization (pending before Board of Supervisors)

Table 6: Impact on General Reserve Fund

POLICY CONSIDERATIONS

Finalized project scope, implementation plans, and budget details are still being determined by DPH. The Department has developed several proposed options for the enhancement and expansion of SFHOT, all of which are still under discussion.

Furthermore, funding beyond FY 2013-2014 for the proposed homeless outreach services supplemental appropriation is still to be determined. Although the supplemental appropriation is included in the Five-Year Budget projections developed by the Budget and Legislative Analyst's Office, Mayor's Budget Office, and Controller, it has not been confirmed at this time whether the appropriation will be included in the Mayor's recommended FY 2014-15 budget. According to Ms. Martinez, whether the proposed supplemental is a one-time appropriation, partially annualized, or fully annualized will have a significant effect on how the funds will be utilized by DPH. Therefore the requested \$1,387,500 should be placed on reserve.

SAN FRANCISCO BOARD OF SUPERVISORS

BUDGET AND LEGISLATIVE ANALYST

BUDGET AND FINANCE COMMITTEE MEETING

MARCH 19, 2014

RECOMMENDATIONS

- 1. Amend the proposed ordinance to place all of the \$1,387,500 General Fund monies on Budget and Finance Committee reserve, pending submission to the Budget and Finance Committee on the final project scope, budget details, and implementation plans.
- 2. Approval of the proposed ordinance, as amended, is a policy decision for the Board of Supervisors.

SAN FRANCISCO BOARD OF SUPERVISORS

BUDGET AND LEGISLATIVE ANALYST

407

San Francisco Homeless Outreach Team Gran Enhancement and Expansion



Barbara A. Garcia, MPA Director of Health San Francisco Department of Public Health

Presentation to the San Francisco Board of Supervisors Finance Committee March 19, 2014

SFHOT - Criteria

10 years of history of outreach, engagement, and case management of those who are:

- Homeless >3 years, chronic
- Tri-morbid: complex medical, psychiatric, and substance
- High users of urgent/emergent care services
- Unable to navigate systems on their own

SFHOT - Outcomes

Over 3,000 individuals served with case management:

- 40% Secured Financial Benefits
- 23% Secured SSI Entitlement
- 38% Connected to Primary Care Provider
- 28% Connected to Behavioral Health Provider
- 86% Engaged in Temporary Housing
- 49% Secured in Permanent Housing

SFHOT Enhancement & Expansion

Need capacity for Street Medicine.


- Assess and address, as appropriate, significant medical conditions
- Prioritize for housing placement

Need capacity to function as Street Health Home.

 Serve as ACA care coordinator until individual is able and willing to connect to medical or behavioral health home.

Need capacity to reach more homeless individuals.

First Response and Targeted Outreach



Requests for street outreach from 311, police, providers:

- Locate and assess
- Transport or call EMS if in need of urgent care
- Provide street medicine as appropriate
- Prioritize for housing
- Prioritize for stabilization case management

Requests for transports between EDs, Sobering Center, PES, hospitals and other urgent institutions

e

Stabilization Case Management

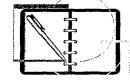


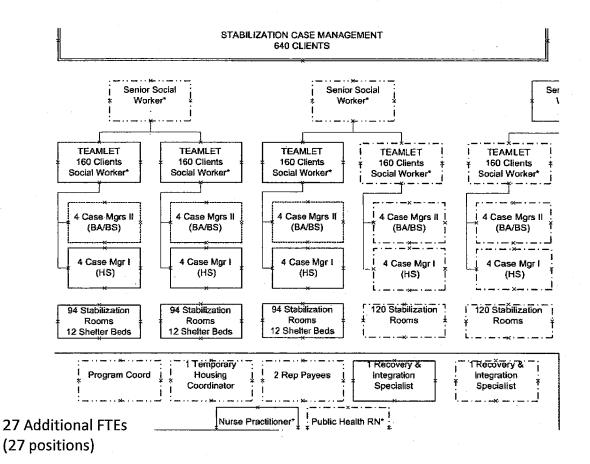
Stabilize: Remove barriers to getting and keeping permanent housing:

- Engage in stabilization unit (no fees)
- Secure cash benefits (CAAP, SSI, food stamps)
- Engage in primary care
- Engage in behavioral health care
- Engage in legal aid
- Secure permanent housing

Function as ACA Care Coordinator and provider until client is stabilized within primary care or behavioral health



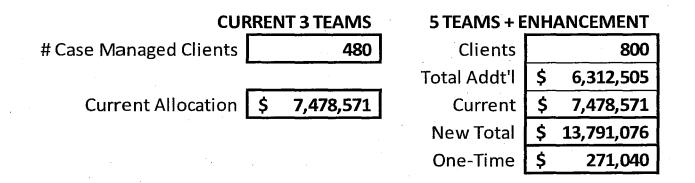




FIRST RESPONSE AND TARGETED OUTREACH ocial 5 (5 positions) Senior Engagement Dispatchers 2 (3 positions) Senior Engagement Dispatchers 2 (6 positions) 9.6 (12 positions) Transport Street Targeted Specialists Outreach Specialists PESTDORE 1 Therapeutic ransport Specialis - · - ·×-6 (8 positions) Sr. level Floats Program Nurse Practitioner* [Coordinator

9 Additional FTEs (16 positions)

SFHOT Budget



San Francisco Homeless Outreach Team – Proposal for Enhancement and Expansion from 3 Teams to 5 Teams

The San Francisco Homeless Outreach Team (SFHOT) was formed in May 2004 as part of a Mayor's Office, health, social services, and community initiative. Ten years later, SFHOT continues to evolve to meet various population needs. SFHOT has two lines of service: Stabilization Care Management and First Response / Targeted Outreach. The following is a description of these two lines, as well as our proposals for enhancement and expansion. Pages 3 and 4 include the proposal in org chart form and the detailed budget.

Stabilization Care Management	First Response and Targeted Outreach
Provides short-term stabilization care management (SCM) for 480 individuals high risk homeless individuals (homeless more than three years, experiencing complex medical, psychiatric, and substance abuse tri-morbidity, using a high number of urgent/emergent care services, and not able to navigate health and human services system on their own). SCM operates M-F, 8AM – 5PM and accepts referrals from EST and high user treatment programs.	Outreaches and provides warm-handoffs from the street to (or between) urgent/ emergent institutions. The Engagement Specialist Team (EST) operate 24/7 and responds to requests for outreach and intervention from 311, Care Coordinators, Police, Fire, and Urgent/Emergent facilities (hospitals, SF Sobering Center, Psych Emergency Services, and Dore Psych Urgent Care).
 Goals: In six to twelve months: Stabilize from the street into shelter/SRO Remove personal barriers to attaining permanent housing (e.g., attain benefits, primary care linkage, behavioral health care linkage, IDs, legal aid, etc.) Secure and place into permanent housing Assess and serve as care coordinators for SF Health Network members who are high risk / high cost individuals and are unable to engage into the system 	 Goal: Therapeutic Transportation: Within two hours, respond and determine if the individual can be cleared for transport and provide warm-handoff to and/or from urgent/emergent facilities. Goal: Targeted Outreach: Search for HUMS and other high-risk homeless individuals as identified by 311 (citizens) and health care coordinators, perform wellness checks, and attempt to engage individuals into services and other resources as identified by community care plans. Assess and refer the highest risk to the Stabilization Case Management Teams.
Currently:	Currently:
 7 civil service positions (6 DPH, 1 HSA) including social workers, a physician, and a nurse practitioner 50 CBO staff including administrative support and 3 teamlets of paraprofessional case managers 292 Stabilization Units 	 1 civil service position 5 Dispatchers 15 Engagement Specialists
 Enhancements: Adds staff: Director and 2 Senior Social Workers (for QM and system/ staff development of teamlets), Program Coordinator, 2 Rep Payee, Housing Coordinator (Stabilization Rooms), 2 Administrative Assistants Changes skill-mix of case managers to half bachelor level/work experience and half high school equivalent/life experience. 	 Enhancements: Adds staff: Nurse Practitioner to provide assessment, care on streets and help prioritize into housing, Reorganizes into two teams: Therapeutic Transports versus Targeted Outreach. Cross train for dispatch, transport, or targeted outreach to improve flexibility

Maria X Martinez, SFDPH, 415-554-2877, maria.x.martinez@sfdph.org

San Francisco Homeless Outreach Team – Proposal for Enhancement and Expansion from 3 Teams to 5 Teams

Stabilization Care Management	First Response and Targeted Outreach
 Scenario 2: Expansion Adds two teamlets (from 3 to 5), add 320 clients Adds staff: Add 2 social workers and 8 Case Manager II's (BA/BS) and 8 paraprofessionals. Add two senior social workers to do QM/Staff development of two teamlets. Add Public Health RN to help provide care to 640 clients in stabilization units. Adds one more Recovery and Integration Specialist. Adds 240 stabilization units and 8 cars 	 Scenario 2: Expansion Adds staff: Add 7 Outreach Specialists Hires part-timers and floats who can backup non-productive time for scheduled shifts Adds one van

The following shows the outcomes of SFHOT:

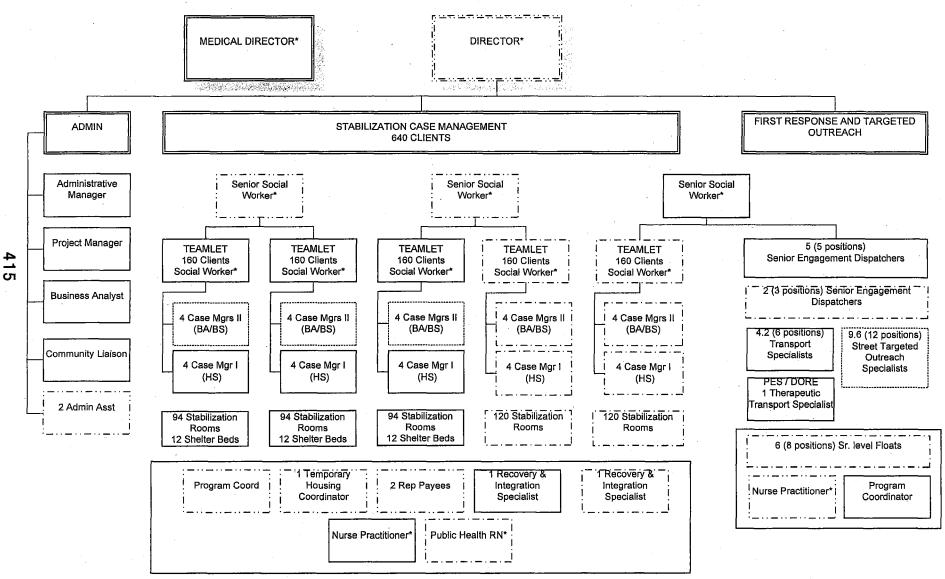
San Francisco Homeless Outreach Team - Removing Barriers to Permanent Housing Statistics since FY0506

Time Period	Cases Managed	Secured Financial Entitlement*	Secured SSI Entitlement	Connected to Primary Care Provider	Connected to Behavioral Health Provider	Engaged in Temporary Housing	Secured in Permanent Housing
FY0506	334	49	13	18	29	143	82
►FY0607	587	168	51	125	103	. 376	145
FY0708	850	320	111	299	190	672	179
FY0809	669	223	160	142	130	397	238
FY0910	664	188	111	125	123	460	242
FY1011	566	120	70	103	53	370	202
FY1112	552	129	100	145	92	368	149
FY1213	530	126	77	116	74	327	183
FY1314 thru Dec 2014	357	52	28	38	- 24	168	70
Undup 7-1-05 to 12-31 2013	3,188	1,275	725	1,196	887	2,746	1,57-
Percent of Cases	100.0%	40.0%	22.7%	37.5%	27.8%	86.1%	49.3%

*CAAP, Food Stamps, SSI, Veteran's Benefits, State Disability, etc.

SF Homeless Outreach Team Enhancement & Expand from 3 to 5 Teams

Additional Cost is \$6,312,505 Annually – Total Cost \$13,791,076 Annually



*denotes civil service, all other CBO - 031814 MXMartinez 415-554-2877 Maria X Martinez, SFDPH, 415-554-2877, maria.x.martinez@sfdph.org

San Francisco Homeless Outreach Team – Proposal for Enhancement and Expansion from 3 Teams to 5 Teams

MXMartinez 554-2877, revised 031814

Notes Change	es from previous scenario	CURRENT 3 TEAMS			··	5 TEAMS + ENHANCEMENT			
	:	FTE	# Pos		Allocation	FTE	# Pos		Allocatio
ADMIN	Director (HP Coord III)		-	\$	-	1.00	1	\$	139,65
	Medical Director	0.85	1	\$	279,056	1.00	1	\$	310,76
	Civil Service SubTotal	0.85	1	\$	279,056	2.00	2	\$	450,41
	Administrative Manager	1.00	1	\$	92,902	1.00	1	\$	100,46
	Community Liaison	1.00	1	\$	74,601	1.00	1	\$	74,60
	Project Manager	1.00	1	\$_	65,678	1.00	1	\$	68,89
	Business Analyst (CCMS)	1.00	1	\$	74,307	1.00	1	\$	86,11
	Administrative Assistant (per office)	-	-	\$	-	2.00	2	\$	103,33
	Contractor SubTotal	4.00	··· 4.	\$	307,489	6.00	6	\$	433,40
	Grand Total Adminstration	4.85	5	\$	586,545	8.00	8	\$	883,81
						+3	+3		+ 297,273
		CURRENT 3 TEAMS				5 TEAMS +	ENHA	NCE	MENT
CASE	Psych Nurse Practitioner	1.00	1	\$	277,210	1.00	1	\$	277,21
MANAGEMENT	Public Health Nurse	-	_	\$	-	1.00	1	\$	202,12
MODEL	Sr Social Worker	-	-	\$	-	2.00	2	\$	276,56
	Social Worker (280% SAMHSA, 1PATH)	3.00	3	\$	396,724	5.00	5	\$	661,20
	HSA Permanent Housing Coordinator	1.00	1	\$	132,241	1.00	1	\$	132,24
	Civil Service SubTotal	5.00	. 5	\$	806,174	10.00	10	\$	1,549,34
	Program Coordinator	_		\$		1.00	1	\$	81,57
	Rep Payee / Money Management Coordinat	-	_	\$		2.00	2	\$	142,75
<i>'</i>	Housing Coordinator - Temporary Housing		_	\$		1.00		\$	67,00
	Recovery and Community Integration	1.00	1	\$	62,422	2.00		\$	126,73
	Case Manager II (BA/BS)			\$	-	20.00	20	\$	1,340,19
	Case Manager I (HS)	23.00	23	\$	1,435,695	20.00	20	\$	1,267,35
	Case Manager I SPNS (pass thru \$\$s)	1.00	1	\$	62,422	1.00	1	\$	63,36
	Contractor SubTotal	25.00	25	\$	1,560,539	47.00	47	\$	3,088,99
	Grand Total Case Management	30.00	30	\$	2,366,713	57.00	57	\$	4,638,334
				T ·		+ 27	+ 27	<u> </u>	2,271,621
		CURRENT 3 TEAMS				5 TEAMS +			
FIRST RESPONSE	Nurse Practitioner	· _		\$		1.00		\$	277,210
AND TARGETED	Sr Social Worker Supervisor	1.00	1	\$	138,280	1.00	1		138,280
OUTREACH	Civil Service SubTotal	1.00	1	\$	138,280	2.00	2		415,49
	Program Coordinator	0.42		\$	47,291	1.00	1	\$	81,57
	(Dispatch) Sr Engagement Specialist		5	\$	319,422	7.00	8	ب \$	471,83
	Engagement Specialist Floats (at Senior leve			\$	515,422	6.00	8		424,83
	Engagement Specialist - Outreach	15.00	- 15	<u>\$</u>	758,013	9.60	12	\$	526,14
	Engagement Specialist - Therapeutic Transp	-	-	<u>\$</u> \$		4.20	<u>12</u> 6	\$	240,77
	Engagement Specialist - PES Therapeutic Transp		-	\$		1.00		\$	51,27
	Contractor SubTotal	20.42		\$		28.80	36	\$	
	Grand Total Engagement Team			-	1,124,726	30.80			1,796,447
	Grand Total Engagement Team	21.42	22	\$	1,263,006		38	\$	2,211,937
	Grand Total	e la constante de la constante La constante de la constante de		~	200 04-	+9	+16		+ 948,931
EXPENSES	Grand Total		<u> </u>	\$	299,917	1 ⁻¹		\$	617,372
	[1		<u>. 1</u> .		+ 317,455
IOUSING	STABILIZATION UNITS	292		\$.	2,628,000	532	-	ş	4,788,000
						+ 240			2,160,000
NUC TIME CTART	UP (Does not account for new office space OR	aning computers / yan	-) ·		24 - 14 - 14 - 14 - 14 - 14 - 14 - 14 -	11.15 A. 17	1.1.1.1.2.	Ś.	271,040

SF Homeless Outreach Team – Proposal for Enhancement and Expansion

5 TEAMS + ENHANCEMENT						
Clients		800				
Total Addt'l	\$	6,312,505				
Current	\$	7,478,571				
New Total	\$	13,791,076				
One-Time	\$	271,040				

Case Managed Clients 480

Current Allocation \$ 7,478,571

Maria X Martinez, SFDPH, 415-554-2877, maria.x.martinez@sfdph.org

Print Form

Introduction Form

	By a Member of the Board of Supervisors or the Mayor	
I he	reby submit the following item for introduction (select only one):	Time stamp or meeting date
\boxtimes	1. For reference to Committee.	
	An ordinance, resolution, motion, or charter amendment.	
	2. Request for next printed agenda without reference to Committee.	
	3. Request for hearing on a subject matter at Committee.	
	4. Request for letter beginning "Supervisor	inquires"
	5. City Attorney request.	
	6. Call File No. from Committee.	
	7. Budget Analyst request (attach written motion).	
	8. Substitute Legislation File No.	. <u>.</u>
	9. Request for Closed Session (attach written motion).	
	10. Board to Sit as A Committee of the Whole.	
	11. Question(s) submitted for Mayoral Appearance before the BOS on	
Plea	se check the appropriate boxes. The proposed legislation should be forwarded to the follow	
1 104	Section and a propriate coxes. The proposed registration should be forwarded to the follow Small Business Commission Small Business Commission	•
	Planning Commission Building Inspection Commission	on
Note:	For the Imperative Agenda (a resolution not on the printed agenda), use a Imperative	
Spons	sor(s):	
Mark	E. Farrell	
Subje	ect:	
	opriation - \$1,387,5000 from the general fund reserve for homeless outreach services to the c Health	Department of
The t	ext is listed below or attached:	<i>i</i>
Attac	hed.	
L	Signature of Sponsoring Supervisor:	L

For Clerk's Use Only: