

San Francisco International Airport

FY 14/15 & FY 15/16 Budget Overview Budget & Finance Committee

April 16, 2014



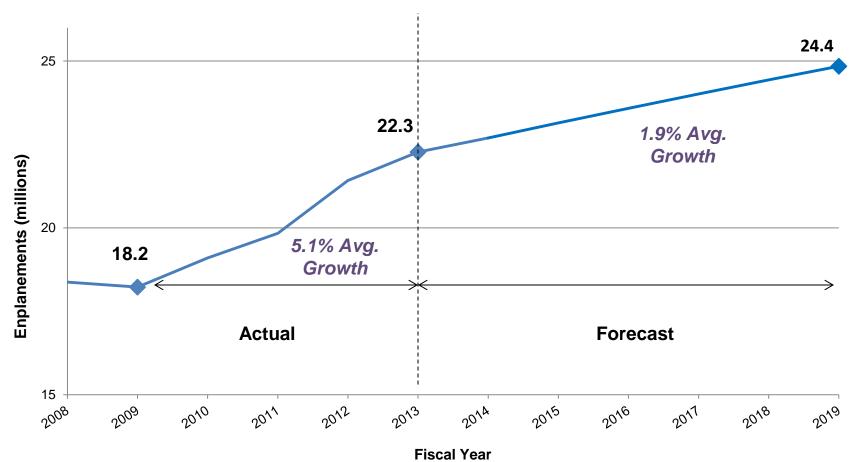
We provide an exceptional airport in service to our communities



SFO is Booming

Historical Traffic Growth Paves the Way for the Future

- Annual growth averaged 5.1% from 2009 2013
- Traffic continues to surpass forecasts
- Forecasts show increased traffic at a moderate pace





Strong Financial Performance

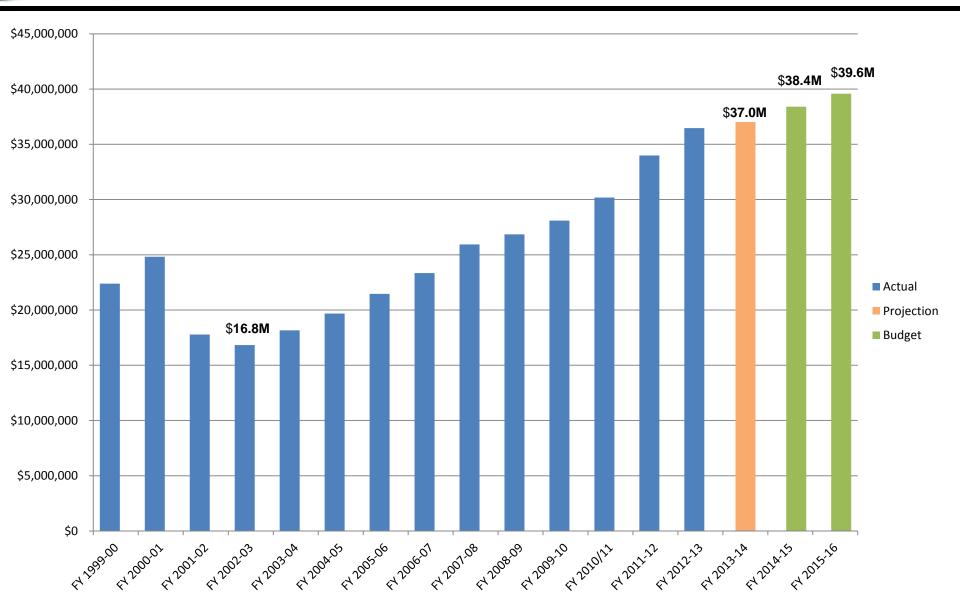
Traffic growth driving strong revenue growth

Non-Airline Revenue	FY 13/14	FY 14/15	FY 15/16
Ground Transportation	\$ 162.5M	\$ 168.5M	\$ 171.7M
Terminal Concessions	78.2	80.1	82.7
Nonairline Rentals	74.4	77.0	78.8

- SFO is the only hub United continues to expand
- Renewed long-term leases and exercised 10-year options
 - Total annual rent of \$103 million
- New Global Services Desk for premier travelers, second United Club
- Continued trans-pacific service growth Taipei, Chengdu
- New Airline Service
 - China Eastern, SAS, Aer Lingus
 - A380 Service Air France, Lufthansa, two existing carriers to start A380 service soon



Annual Service Payment (ASP)



→ The annual service payment has over doubled in the last ten years



FY 14/15 and FY 15/16 Budget

Budget Year	Amount (in millions)	Increase (in millions)	Percent
FY 13/14	858.8		
FY 14/15	937.1	78.3	9.1 %
FY 15/16	957.4	20.3	2.2 %

Major Budget Initiatives

- Budget increase reflects continued traffic growth
- Safety and Security is our top priority
- Local Business Opportunities
- Job Creation
- Capital Improvement Program



Benefiting Local Business

Small Business Affairs and External Outreach

- 2013 Disadvantaged Business Enterprise (DBE) Advocate and Partner Award
- Annual 30% goal for small business participation
- Awarded over 30% of contract dollars to LBEs and DBEs

Concessions

- Pop-up retail new opportunities for locally owned concession
- High-level of locally owned businesses
 - Food and Beverage 47% locally owned
 - Retail Concessionaires –20% locally owned
- Total gross sales for locally owned concessionaires
 - Food and Beverage \$62.1 million
 - Retail \$9.5 million



Workforce Development

Workforce Development

SFO staff collaborates with community based organizations in the City's most under-employed sectors in San Francisco.

Program	FY 14/15	FY 15/16
SFO Career Connect	28	28
CityBuild	10	10
Internship Programs	66	66
Total	104	104

- Internship programs include
 - Youth Works
 - SFO High School Interns
 - Project Pull
 - Engineering Interns



Capital Plan Drivers

- Aging and seismically vulnerable buildings and infrastructure
- Current security requirements
- Improve the passenger experience by bringing Terminal 2 amenities to the other terminals
- The Capital Plan
 positions SFO for
 continued traffic and
 revenue growth
 - Projects will be pursued if there is demand and stakeholder support

Cost Center	Five-Year Plan (in millions)	Perce nt
Terminal	\$ 1,477.9	58.0%
Groundside	408.2	16.0%
Airport Support	288.5	11.3%
Airfield	226.0	8.9%
Utilities	148.9	5.8%
Total	\$ 2,549.5	

- Accommodate airline passenger processing requirements
- Alleviate passenger congestion in departure lobby and reduce checkpoint queuing time
- Increase concession space and revenue
- Upgrade security and fire protection systems
- □ \$525 million project budget –
 In service 2019







Terminal 1

- □ Replace 18 gate Boarding Area B with new 24 gate boarding area
- □ Increase passenger amenities and grow passenger spend rate
- □ Provide international wide-body peak-time overflow gates
- □ \$2.3 billion project budget In service by 2019





Air Traffic Control Tower

- Project currently under construction
- Substantial completion in early 2015 with FAA fit out complete by early 2016

\$150.7 million budget, including \$25.5 million demo of existing tower





Runway Safety Area (RSA) Program

Congressional mandate to prevent runway overruns and increase

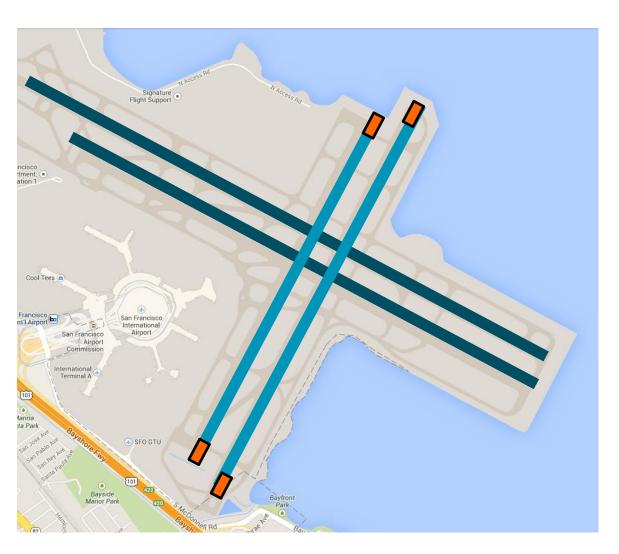
safety

Phase 1 R/W 10-28s completed in 2013

Phase 2
 R/W 1-19s
 Runways close
 May through
 September

Total project cost

\$214 million





Capital Plan Economic Benefits

→ Proposed CIP Job Creation

- 5-Year Job Impact
 - 12,932 Construction Jobs
 - □ 18,515 Total Jobs
- 10-Year Job Impact
 - 25,315 Construction Jobs
 - □ 36,246 Total Jobs



→ Local Hiring

- 35% combined goal for San Francisco and San Mateo County residents
 - □ 16% San Francisco residents
- 4,526 local jobs created over next 5-years
- 8,860 local jobs created over next 10-years

Airports Council International-North America (ACI-NA)

- Environmental Achievement Award
- Richard A. Griesbach Award of Excellence for Concessions

Federal Aviation Administration (FAA)

Disadvantaged Business Enterprise (DBE) Advocate and Partner Award

SkyTrax

- 2014 Best Airports Worldwide (40 million to 50 million passengers)
 - #1 in North America, 3rd Worldwide

Airport Revenue News

- Best Overall Concession Program, Large Airport
- Best Overall Concession Program, Single Terminal, T2
- Best Concession Management Team, Large Airport
- Most Unique Services, Single Terminal, T2