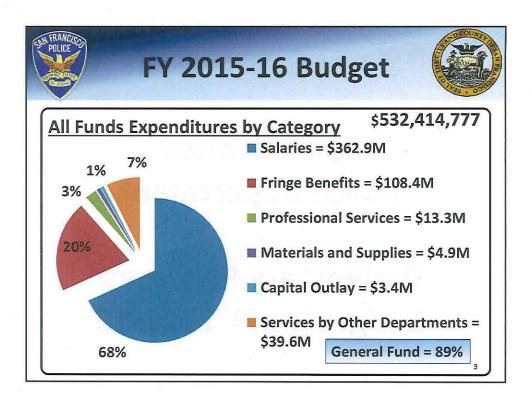


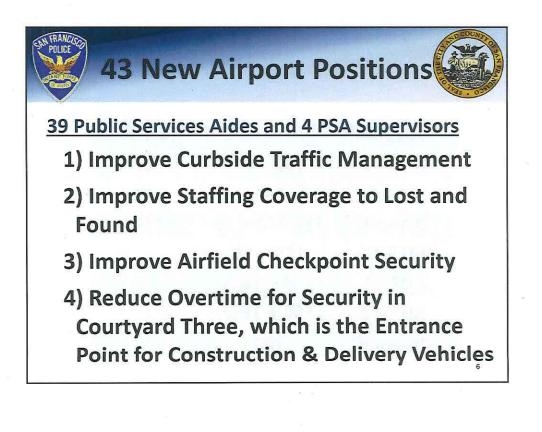
4/22/15

File# 150320



	FY 2015-16
Airport Police Bureau	\$53,026,300
Airport Funded Academy Recruits (15) and Airport Officers' Smart Phones	\$1,814,900
Municipal Transportation Agency (MTA)	\$3,065,667
Port of San Francisco	\$531,524
Public Utilities Commission	\$300,000
Library	\$313,469
Human Services Agency	\$175,189
Moscone Convention Center	\$85,000
Treasure Island	\$96,546
Public Works - Graffiti Abatement	\$60,000

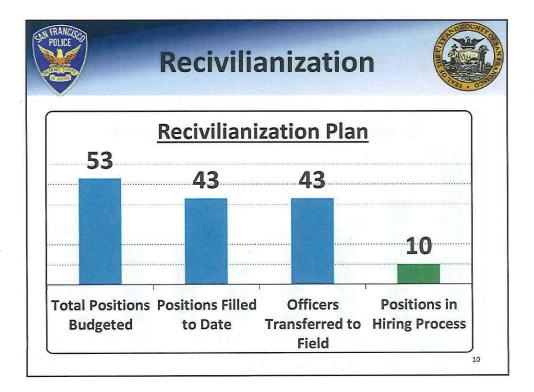
P				
	FY 2014-15 (Current)	FY 2015-16 Budget	FY 2016-17 Budget	
All Expenditures	\$528,843,173	\$532,414,777	\$547,792,941	
Sworn FTEs <u>Civilian FTEs</u> Total FTEs (Funded)	2,262 <u>495</u> 2,757	2,317 <u>526</u> 2,843	2,382 <u>538</u> 2,920	
Total Sworn FTEs				
Airport	179	179	179	
All Other	2,083	2,138	2,203	
Total Civilian FTEs				
Airport	140	171	18:	
All Other	355	355	355	
			5	

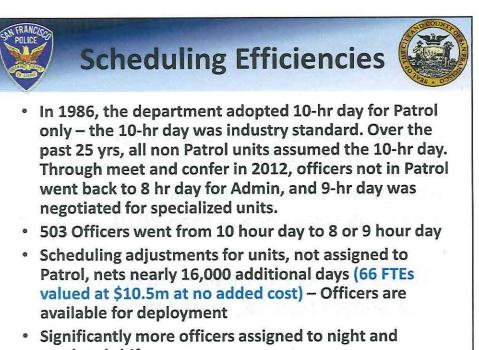




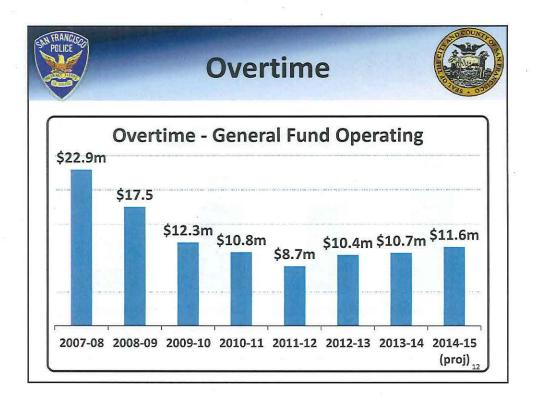
Sworn I	Hiring Plan	Update
Fiscal Year	Goal	Progress
2012-13	150 + 30	183
2013-14	150	157
2014-15	150 200 + 15	172
2015-16	150 + 15	
2016-17	150 + TBD	
2017-18	150 + TBD	
Ongoing	100	



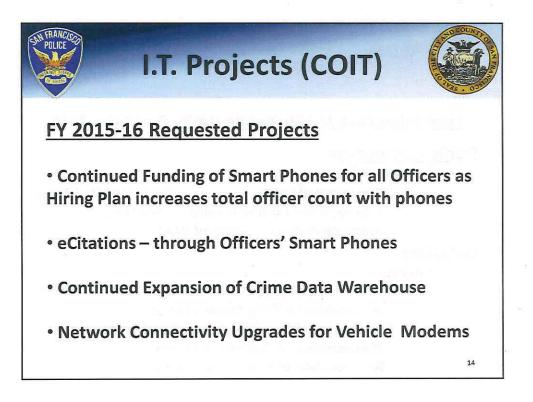


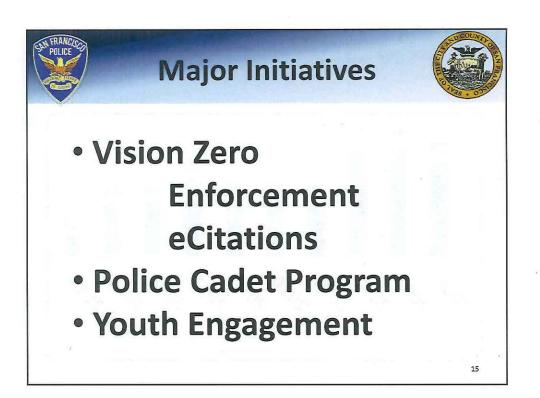


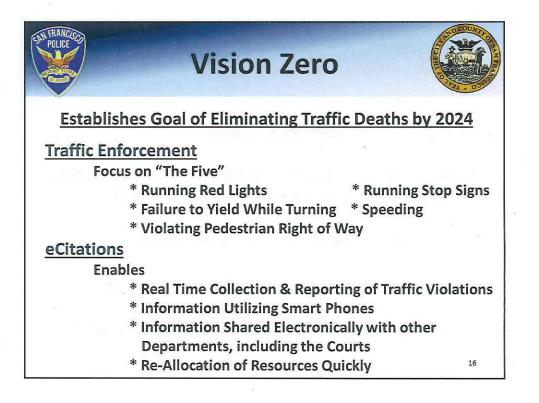
weekend shifts



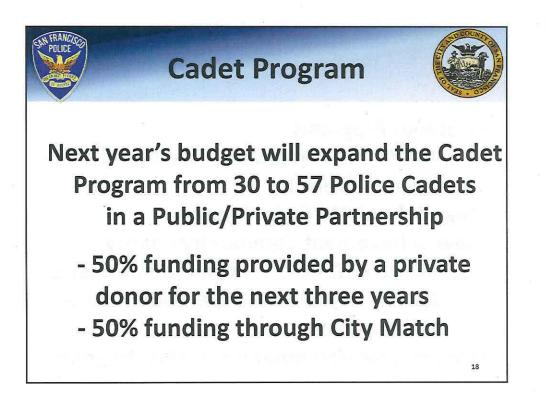












4/22/15

SAN FRANCISCO POLICE										6	ANDE	UNTYON
😸 Future Graduates Program 👹										0310		
We had sold	2010		2011		2012		2013		2014		Total	
AMERINDIAN/ ALASKAN NATIVE/ALEUT/ PACIFIC IS	1	3%	3	3%	4	3%	17	6%	22	6%	47	5%
ASIAN	0	0%	4	4%	27	18%	35	13%	50	15%	116	13%
BLACK	32	82%	88	81%	87	56%	160	58%	174	51%	541	59%
WHITE HISPANIC	4	10%	9	8%	20	13%	32	11%	44	13%	109	12%
WHITE NON HISPANIC	0	0%	0	0%	5	3%	13	5%	10	3%	28	3%
MULTI	2	5%	4	4%	10	6%	18	6%	30	9%	64	7%
OTHER	0	0%	0	0%	1	1%	2	1%	10	3%	13	1%
Total	39	100%	108	100%	154	100%	277	100%	340	100%	918	100%
												19



