File No		Committee It Board Item N	em No
C	OMMITTEE/BOARD AGENDA PACKET		
Committee: B	udget & Finance Sub-Cor	nmittee	Date <u>March 2, 2016</u>
Board of Supe	ervisors Meeting		Date
R C L B Y III D N G G S C F A A A	lotion lesolution lesolution lesolution legislative Digest legislative Digest ledget and Legislative Alfouth Commission Repolet lepartment/Agency Covers lou lepartment/Agency Covers lou lepartment/Agency Covers lou lepartment/Agency Covers lou lepartment/Agency Covers lepartment/Agency Covers lepartment/Agency Covers lepartment/Agency Covers lepartment/Agency Covers lepartment/Agreement lepartment/Agreeme	rt r Letter and/	
	Use back side if addition MTC Resolution		
Completed by	: Linda vvong	Date_	February 26, 2016

Infrastructure Project - \$2,797,0001

1 2

3

4

5 6

7

8

9

10 11

12

13

14

15

16 17

18

19

20

21 22

23

24

25

Resolution authorizing the San Francisco Department of Public Health to accept and expend a grant in the amount of \$2,797,000 in Active Transportation Program Funds through Metropolitan Transportation Commission's Safe Routes to School Grant Program for the period of September 1, 2017, through August 31, 2019, waiving indirect costs, stating assurance to complete the project, and to delegate authorization to execute these agreements and any amendments thereto to the Director of Health.

Accept and Expend Grant - San Francisco Safe Routes to School Program 2017-2019 Non-

WHEREAS, The San Francisco Department of Public Health (herein referred to as applicant) is submitting an application to the Metropolitan Transportation Commission (MTC)

for \$2,797,000 in funding assigned to MTC for programming discretion, which includes federal

funding administered by the Federal Highway Administration (FHWA) and federal or state

funding administered by the California Transportation Commission (CTC) such as Surface

Transportation Program (STP) funding, Congestion Mitigation and Air Quality Improvement

(CMAQ) funding. Transportation Alternatives Program (TAP)/Active Transportation Program

(ATP) funding, and Regional Transportation Improvement Program (RTIP) funding (herein

collectively referred to as regional discretionary funding) for the SF Safe Routes to School

Non-Infrastructure Project (herein referred to as project) for the Active Transportation Program

(herein referred to as program); and

WHEREAS, The Moving Ahead for Progress in the 21st Century Act (Public Law 112-141, July 6, 2012) and any extensions or successor legislation for continued funding (collectively, MAP 21) authorize various federal funding programs including, but not limited to the Surface Transportation Program (STP) (23 U.S.C., Section 133), the Congestion Mitigation and Air Quality Improvement Program (CMAQ) (23 U.S.C., Section 149), and the

Transportation Alternatives Program (TA) (23 U.S.C., Section 213); and

WHEREAS, State statutes, including California Streets and Highways Code, Sections 182.6, 182.7, and 2381(a)(1), and California Government Code, Section 14527, provide various funding programs for the programming discretion of the Metropolitan Planning Organization (MPO) and the Regional Transportation Planning Agency (RTPA); and

WHEREAS, Pursuant to MAP-21, and any regulations promulgated thereunder, eligible project sponsors wishing to receive federal or state funds for a regionally-significant project shall submit an application first with the appropriate MPO, or RTPA, as applicable, for review and inclusion in the federal Transportation Improvement Program (TIP); and

WHEREAS, MTC is the MPO and RTPA for the nine counties of the San Francisco Bay region; and

WHEREAS, MTC has adopted a Regional Project Funding Delivery Policy (MTC Resolution No. 3606, revised) that sets out procedures governing the application and use of regional discretionary funding; and

WHEREAS, Applicant is an eligible sponsor for regional discretionary funding; and WHEREAS, As part of the application for regional discretionary funding, MTC requires a resolution adopted by the responsible implementing agency stating the following: 1) the commitment of any required matching funds; and 2) that the sponsor understands that the regional discretionary funding is fixed at the programmed amount, and therefore any cost increase cannot be expected to be funded with additional regional discretionary funding; and 3) that the project will comply with the procedures, delivery milestones and funding deadlines specified in the Regional Project Funding Delivery Policy (MTC Resolution No. 3606, revised); and 4) the assurance of the sponsor to complete the PROJECT as described in the application, subject to environmental clearance, and if approved, as included in MTC's federal Transportation Improvement Program (TIP); and 5) that the PROJECT will have adequate

staffing resources to deliver and complete the project within the schedule submitted with the project application; and 6) that the project will comply with all project-specific requirements as set forth in the program; and 7) that applicant has assigned, and will maintain a single point of contact for all FHWA- and CTC-funded transportation projects to coordinate within the agency and with the respective Congestion Management Agency (CMA), MTC, Caltrans, FHWA, and CTC on all communications, inquires or issues that may arise during the federal programming and delivery process for all FHWA- and CTC-funded transportation and transit projects implemented by applicant; and 8) in the case of a transit project, the project will comply with MTC Resolution No. 3866, revised, which sets forth the requirements of MTC's Transit Coordination Implementation Plan to more efficiently deliver transit projects in the region; and 9) in the case of a highway project, the project will comply with MTC Resolution No. 4104, which sets forth MTC's Traffic Operations System (TOS) Policy to install and activate TOS elements on new major freeway projects; and 10) in the case of an RTIP project, state law requires PROJECT be included in a local congestion management plan, or be consistent with the capital improvement program adopted pursuant to MTC's funding agreement with the countywide transportation agency; and

WHEREAS, That applicant is authorized to submit an application for regional discretionary funding for the project; and

WHEREAS, There is no legal impediment to applicant making applications for the funds; and

WHEREAS, There is no pending or threatened litigation that might in any way adversely affect the proposed project, or the ability of applicant to deliver such project; and

WHEREAS, Applicant authorizes its Executive Director, General Manager, or designee to execute and file an application with MTC for regional discretionary funding for the project as referenced in this resolution; and

WHEREAS, MTC requires that a copy of this resolution be transmitted to the MTC in conjunction with the filing of the application; and

WHEREAS, The full project period of the grant starts on September 1, 2017 and ends on August 31, 2019; and

WHEREAS, The purpose of this project is to promote walking and biking to and from school in San Francisco; and

WHEREAS, The grant requires matching funds in the amount of \$133,370 from San Francisco Department of Health General Fund and San Francisco Unified School District; and

WHEREAS, Project does not contain indirect costs because applicant prohibits including indirect costs in the budget; and

WHEREAS, An Annual Salary Ordinance amendment is not required as the grant partially reimburses applicant for two existing positions, one Health Educator (Job Class No. 2822) at .50 FTE and one Health Program Planner (Job Class No. 2818) at 1.0 FTE for the period of September 1, 2017, through August 31, 2019; now, therefore, be it

RESOLVED, That applicant is hereby authorized to accept and expend a grant in the amount of \$2,797,000 from MTC; and, be it

FURTHER RESOLVED, That the Board of Supervisors hereby waives inclusion of indirect costs in the grant budget; and, be it

FURTHER RESOLVED, That the applicant is authorized to execute and file an application for funding for the project for regional discretionary funding under MAP-21 or continued funding; and, be it

FURTHER RESOLVED, That applicant will provide any required matching funds; and, be it

FURTHER RESOLVED, That applicant understands that the regional discretionary

funding for the project is fixed at the MTC approved programmed amount, and that any cost increases must be funded by the applicant from other funds, and that applicant does not expect any cost increases to be funded with additional regional discretionary funding; and, be it

FURTHER RESOLVED, That applicant understands the funding deadlines associated with these funds and will comply with the provisions and requirements of the Regional Project Funding Delivery Policy (MTC Resolution No. 3606, revised) and applicant has, and will retain the expertise, knowledge and resources necessary to deliver federally-funded transportation and transit projects, and has assigned, and will maintain a single point of contact for all FHWA-and CTC-funded transportation projects to coordinate within the agency and with the respective Congestion Management Agency (CMA), MTC, Caltrans. FHWA, and CTC on all communications, inquires or issues that may arise during the federal programming and delivery process for all FHWA- and CTC-funded transportation and transit projects implemented by applicant; and, be it

FURTHER RESOLVED, That project will be implemented as described in the complete application and in this resolution, subject to environmental clearance, and, if approved, for the amount approved by MTC and programmed in the federal TIP; and, be it

FURTHER RESOLVED, That applicant has reviewed the project and has adequate staffing resources to deliver and complete the project within the schedule submitted with the project application; and, be it

FURTHER RESOLVED, That project will comply with the requirements as set forth in MTC programming guidelines and project selection procedures for the program; and, be it

FURTHER RESOLVED, That, in the case of a transit project, applicant agrees to comply with the requirements of MTC's Transit Coordination Implementation Plan as set forth in MTC Resolution No. 3866, revised; and, be it

FURTHER RESOLVED, That, in the case of a highway project, applicant agrees to

comply with the requirements of MTC's Traffic Operations System (TOS) Policy as set forth in MTC Resolution No. 4104; and, be it

FURTHER RESOLVED That, in the case of an RTIP project, project is included in a local congestion management plan, or is consistent with the capital improvement program adopted pursuant to MTC's funding agreement with the countywide transportation agency; and, be it

FURTHER RESOLVED, That applicant is an eligible sponsor of regional discretionary funding funded projects; and, be it

FURTHER RESOLVED, That applicant is authorized to submit an application for regional discretionary funding for the project; and, be it

FURTHER RESOLVED, That there is no legal impediment to applicant making applications for the funds; and, be it

FURTHER RESOLVED, That there is no pending or threatened litigation that might in any way adversely affect the proposed project, or the ability of applicant to deliver such project; and, be it

FURTHER RESOLVED, That applicant authorizes its Executive Director, General Manager, City Manager, or designee to execute and file an application with MTC for regional discretionary funding for the project as referenced in this resolution; and, be it

FURTHER RESOLVED, That a copy of this resolution will be transmitted to the MTC in conjunction with the filing of the application; and, be it

FURTHER RESOLVED, That the MTC is requested to support the application for the project described in the resolution, and if approved, to include the project in MTC's federal TIP upon submittal by the project sponsor for TIP programming; and, be it

FURTHER RESOLVED, That applicant is hereby authorized to accept and expend the grant funds pursuant to San Francisco Administrative Code, Section 10.170-1; and, be it

FURTHER RESOLVED, That the Director of Health is authorized to enter into the agreement on behalf of the City.

RECOMMENDED:

Barbara A. Garcia. I

Barbara A. Garcia, MPA Director of Health APPROVED:

Office of the Mayor

Office of the Controller

File Number: /60/58
(Provided by Clerk of Board of Supervisors)

Grant Resolution Information Form

(Effective July 2011)

Purpose: Accompanies proposed Board of Supervisors resolutions authorizing a Department to accept and expend grant funds.

The following describes the grant referred to in the accompanying resolution:

1. Grant Title: SF Safe Routes to School 2017-2019 Non-Infrastructure Project

2. Department: SF Dept. of Public Health, Population Health Division, CHE&P Branch

3. Contact Person:

Ana Validzic

Telephone: (415) 581-2478

4. Grant Approval Status (check one):

[X] Approved by funding agency

[] Not yet approved

5. Amount of Grant Funding Approved or Applied for: \$2,797,000 (see below for breakdown)

Year	Grant
17-18	\$ 1,403,400
18-19	\$ 1,393,599
TOTAL	\$ 2,797,000

6a. Matching Funds Required: \$133,370.50 (see below for breakdown)

b. Source(s) of matching funds (if applicable): General Fund

Year	Matching Funds
17-18	\$ 66,685
18-19	\$ 66,685
TOTAL	\$ 133,370

7a. Grant Source Agency: Metropolitan Transportation Commission

b. Grant Pass-Through Agency (if applicable):

8. Proposed Grant Project Summary:

The overall purpose of the San Francisco Safe Routes to School (SF SRTS) program is to promote walking and biking to and from San Francisco schools. Specifically, SF SRTS will deliver an integrated set of services based on four of the five Es – Education, Encouragement, Engineering and Evaluation - to 29 elementary, 4 middle and 2 high SFUSD schools from September 2017 to August 2019.

SF SRTS began offering services at elementary schools in San Francisco in fiscal year 09-10, while also building capacity—at the school-site and district level—to provide ongoing services that promote safe walking and biking to school. SF SRTS utilizes the internationally accepted five Es of the SRTS model – Education, Encouragement, Engineering, Enforcement and Evaluation. In addition, the SF SRTS team has put into place an interagency system for prioritizing schools for future SRTS services and infrastructure projects, thus building the long-term capacity of San Francisco schools to promote walking and biking to school. The SF SRTS coalition includes a multi-disciplinary group of city agencies, non-profit organizations, and public schools working together to make San Francisco safer for all school-aged children to walk and bike safely to school.

Rev: 08-2014

Beginning in the 2017 school year, specific program deliverables will include:

- Expanding the focus on underserved communities, specifically schools with 75% or more of student population on free and reduced price meals;
- Creating SRTS neighborhood task forces;
- Hosting neighborhood skills building, encouragement and outreach events;
- Integrate Safe Passage into SRTS neighborhood project;
- Launch City Street Investigators curricula in afterschool programs;
- Offer bike physical education at 4 middle and 2 high schools;
- Conduct walk and bike audits and 4 schools;
- Implement SRTS elements of SFUSD Wellness and Vision Zero Resolutions; and
- Evaluating program activities through student travel tallies and parent surveys.
- 9. Grant Project Schedule, as allowed in approval documents, or as proposed:

Start-Date: September 1, 2017

End-Date: August 31, 2019

10a. Amount budgeted for contractual services: \$2,126,658

b. Will contractual services be put out to bid?

No, this will be a sole source contract. Agencies receiving contracts and subcontracts are active members of the SRTS-SF Partnership and helped write the grant application. They are the only agencies that can carry out the work required by the grant. Sole source contract will be established with the following agency and subcontractors for the following amounts:

	17-18	18-19	TOTAL		
Prime Contract					
SF Study Center (SFSC)	\$1,063,329	\$1,063,329	\$2,126,658		
SFSC Subcontractors					
SF Unified School District	\$122,940	\$122,940	\$245,880		
Presidio YMCA	\$190,703	\$190,703	\$381,406		
SF Bike Coalition	\$270,308	\$270,308	\$540,616		
Walk SF	\$250,740	\$250,740	\$501,480		
Safe Passage	\$123,206	\$123,206	\$246,412		
City Workorders					
SF MTA	\$24,942	\$24,942	\$49,884		
SF Environment	\$86,008	\$86,008	\$172,016		

- c. If so, will contract services help to further the goals of the Department's Local Business Enterprise (LBE) requirements? No, because this grant is derived from federal transportation dollars and must meet DBE requirements as mandated by the funder.
 - d. Is this likely to be a one-time or ongoing request for contracting out? It is likely this is a one-time request for contracting out.

11a. Does the budget include indirect costs	dget include indire	ct costs?
---	---------------------	-----------

[]Yes

IX1 No

- b1. If yes, how much? \$
- b2. How was the amount calculated?
- c1. If no, why are indirect costs not included?
 - [X] Not allowed by granting agency
 - [] Other (please explain):

[] To maximize use of grant funds on direct services

c2. If no indirect costs are included, what would have been the indirect costs? \$671,328

12. Any other significant grant requirements or comments:

GRANT CODE (Please include Grant Code and Detail in FAMIS): Grant code HCCH09. Grant detail 1700, 17AA. Index code HCHPHHLTEDGR.

Disability Access Checklist Mayor's Office of Disability)	*(Department must forward a	copy of all completed Grant Information Forms to the
13. This Grant is intended for a	ctivities at (check all that apply):	
[X] Existing Site(s) [] Rehabilitated Site(s) [] New Site(s)	[X] Existing Structure(s)[] Rehabilitated Structure(s)[] New Structure(s)	[X] Existing Program(s) or Service(s) [] New Program(s) or Service(s)
the project as proposed will be	in compliance with the American	n Disability have reviewed the proposal and concluded that is with Disabilities Act and all other Federal, State and inclusion of persons with disabilities. These requirements
1. Having staff trained in hove	v to provide reasonable modifica	tions in policies, practices and procedures;
2. Having auxiliary aids and	services available in a timely ma	nner in order to ensure communication access;
		to the public are architecturally accessible and have been icer or the Mayor's Office on Disability Compliance
If such access would be technic	cally infeasible, this is described	in the comments section below:
Comments:		
Departmental ADA Coordinator	or Mayor's Office of Disability R	eviewer:
Ron Weigelt		
(Name)		
<u>Director of Human Resources a</u> (Title)	and Interim Director, EEO, and C	Cultural Competency Programs
Date Reviewed:/2-29	-15	(Signature Required)
Department Head or Designe	e Approval of Grant Informatio	on Form:
Barbara A. Garcia, MPA (Name)		
Director of Health		
(Title) Date Reviewed: (2/30//	5	
Date Reviewed.	·····	(Signature Required)

Safe Routes to School-San Francisco (SRTS-SF		e Project	
Budget Period: September 1, 2017 -	August 31, 2018	1	
		Leveraged	
A. Positions and Salaries - DPH (lead agency)	SRTS - grant	Amount	Total
Health Educator: A. Validzic, MPH .50 FTE			\$49,618
Health Program Planner: To be hired fall 2015 1.0 FTE			\$96,595
Sr. Health Educator: P Erwin, MPH .05 FTE		\$5,360	\$5,360
Health Educator: To be hired fall 2015 .30 FTE		\$29,886	\$29,886
Jr. Administrative Analyst: T Whitney .05 FTE		\$3,532	\$3,532
TOTAL SALARY COS	TS \$146,214	\$38,778	\$184,991
		Leveraged	
3. Fringe Benefits estimated at 50%	SRTS - grant	Amount	Total
Health Educator: A. Validzic, MPH - grant management .40 FTE			\$24,809
Health Program Planner: To be hired fall 2015 1.0 FTE			\$48,298
Sr. Health Educator: P Erwin, MPH .05 FTE		\$2,680	\$2,680
Health Educator: To be hired fall 2015 .30 FTE		\$14,943	\$14,943
Jr. Administrative Analyst .05 FTE		\$1,766	\$1,766
TOTAL FRINGE BENEFIT COS	STS \$73,107	\$19,389	\$92,496
TOTAL PERSONNEL COS	· · · · · · · · · · · · · · · · · · ·	\$58,165	\$277,486
C. Consultants/Contractual Services (see attached separate budgets for each s	SRTS-SF partner)	Leveraged	
C. Consultants/Contractual Services (see attached separate budgets for each separate budgets for	SRTS-SF partner) SRTS - grant		\$277,486 Total
Item SF Study Center contract - fiscal sponsorship for SFUSD, Presidio YMCA	SRTS-SF partner) SRTS - grant	Leveraged	Total
Item SF Study Center contract - fiscal sponsorship for SFUSD, Presidio YMCA SF Bike Coalition, Safe Passage and Walk SF	SRTS-SF partner) SRTS - grant \$105,432	Leveraged Amount	Total \$105,432
Item SF Study Center contract - fiscal sponsorship for SFUSD, Presidio YMCA SF Bike Coalition, Safe Passage and Walk SF SF Unified School District subcontr	SRTS-SF partner) SRTS - grant \$105,432 act \$122,940	Leveraged	Total \$105,432 \$131,460
. Consultants/Contractual Services (see attached separate budgets for each stem SF Study Center contract - fiscal sponsorship for SFUSD, Presidio YMCA SF Bike Coalition, Safe Passage and Walk SF SF Unified School District subcontract - Presidio YMCA su	SRTS-SF partner) SRTS - grant \$105,432 act \$122,940 act \$190,703	Leveraged Amount	Total \$105,432 \$131,460 \$190,703
Item SF Study Center contract - fiscal sponsorship for SFUSD, Presidio YMCA SF Bike Coalition, Safe Passage and Walk SF SF Unified School District subcontract - Fiscal SF Bike Coalition SF SF Bike Coalition Security SF Bike Coalition Subcontract SF Bike Coalition SF Bike Coalitio	SRTS-SF partner) SRTS - grant \$105,432 act \$122,940 act \$190,703 act \$270,308	Leveraged Amount	Total \$105,432 \$131,460 \$190,703 \$270,308
Item SF Study Center contract - fiscal sponsorship for SFUSD, Presidio YMCA SF Bike Coalition, Safe Passage and Walk SF SF Unified School District subcontract - Fiscal SF Bike Coalition SF SF Unified School District Subcontract - SF Bike Coalition Subcontract - SF Bike Coalition Subcontract - SF Bike Coalition Subcontract - SF SF ST SF ST	SRTS-SF partner) SRTS - grant \$105,432 act \$122,940 act \$190,703 act \$270,308 act \$250,740	Leveraged Amount	Total \$105,432 \$131,460 \$190,703 \$270,308 \$250,740
Item SF Study Center contract - fiscal sponsorship for SFUSD, Presidio YMCA SF Bike Coalition, Safe Passage and Walk SF SF Unified School District subcontract - Fiscal Sponsorship for SFUSD, Presidio YMCA SF Bike Coalition Safe Passage and Walk SF SF Unified School District subcontract SF Bike Coalition subcontract SF Bike Coalition Subcontract Safe Passage Safe Passage Subcontract Safe Passage Safe	SRTS-SF partner) SRTS - grant \$105,432 act \$122,940 act \$190,703 act \$270,308 act \$250,740 act \$123,206	Leveraged Amount	Total \$105,432 \$131,460 \$190,703 \$270,308 \$250,740 \$123,206
Item SF Study Center contract - fiscal sponsorship for SFUSD, Presidio YMCA SF Bike Coalition, Safe Passage and Walk SF SF Unified School District subcontract - Fiscal SF Bike Coalition SF SF Unified School District Subcontract - SF Bike Coalition Subcontract - SF Bike Coalition Subcontract - SF Bike Coalition Subcontract - SF SF ST SF ST	SRTS-SF partner) SRTS - grant \$105,432 act \$122,940 act \$190,703 act \$270,308 act \$250,740	Leveraged Amount	Total \$105,432 \$131,460 \$190,703 \$270,308 \$250,740
Item SF Study Center contract - fiscal sponsorship for SFUSD, Presidio YMCA SF Bike Coalition, Safe Passage and Walk SF SF Unified School District subcontract - Fiscal sponsorship for SFUSD, Presidio YMCA SF Bike Coalition, Safe Passage and Walk SF SF Unified School District subcontract SF Bike Coalition subcontract SF Bike Coalition subcontract SF Bike Coalition subcontract Safe Passage subcontract SF MTA workorder SF Environment workorder	SRTS-SF partner) SRTS - grant \$105,432 act \$122,940 act \$190,703 act \$270,308 act \$250,740 act \$123,206 \$24,942 \$86,008	Leveraged Amount	Total \$105,432 \$131,460 \$190,703 \$270,308 \$250,740 \$123,206 \$24,942 \$86,008
Item SF Study Center contract - fiscal sponsorship for SFUSD, Presidio YMCA SF Bike Coalition, Safe Passage and Walk SF SF Unified School District subcontract - Fresidio YMCA SF Bike Coalition Subcontract - Fresidio YMCA SF Unified School District subcontract SF Bike Coalition subcontract SF Bike Coalition subcontract SF Bike Coalition Subcontract SF MTA workorder SF Environment workorder TOTAL CONSULTANT AND CONTRACTUAL SERVICE	SRTS-SF partner) SRTS - grant \$105,432 act \$122,940 act \$190,703 act \$270,308 act \$250,740 act \$123,206 \$24,942 \$86,008	Leveraged Amount	Total \$105,432 \$131,460 \$190,703 \$270,308 \$250,740 \$123,206 \$24,942 \$86,008
Item SF Study Center contract - fiscal sponsorship for SFUSD, Presidio YMCA SF Bike Coalition, Safe Passage and Walk SF SF Unified School District subcontract - Fresidio YMCA SF Bike Coalition Subcontract - Fresidio YMCA SF Unified School District subcontract SF Bike Coalition subcontract SF Bike Coalition subcontract SF Bike Coalition Subcontract SF MTA workorder SF Environment workorder TOTAL CONSULTANT AND CONTRACTUAL SERVICE	SRTS-SF partner) SRTS - grant \$105,432 act \$122,940 act \$190,703 act \$270,308 act \$250,740 act \$123,206 \$24,942 \$86,008	Leveraged Amount \$8,520	Total \$105,432 \$131,460 \$190,703 \$270,308 \$250,740 \$123,206 \$24,942 \$86,008
Item SF Study Center contract - fiscal sponsorship for SFUSD, Presidio YMCA SF Bike Coalition, Safe Passage and Walk SF SF Unified School District subcontract - SF Bike Coalition subcontract - SF Bike Coalition Struct Service SF Bike Coalition Subcontract SF Bike Coalition subcontract SF Bike Coalition subcontract SF MTA workorder SF Environment workorder TOTAL CONSULTANT AND CONTRACTUAL SERVICE Other Direct Costs	SRTS-SF partner) SRTS - grant \$105,432 act \$122,940 act \$190,703 act \$270,308 act \$250,740 act \$123,206 \$24,942 \$86,008 ES \$1,174,279	Leveraged Amount \$8,520 \$8,520 Leveraged	Total \$105,432 \$131,460 \$190,703 \$270,308 \$250,740 \$123,206 \$24,942 \$86,008 \$1,182,799
Item SF Study Center contract - fiscal sponsorship for SFUSD, Presidio YMCA SF Bike Coalition, Safe Passage and Walk SF SF Unified School District subcontract - Fiscal sponsorship for SFUSD, Presidio YMCA SF Bike Coalition, Safe Passage and Walk SF SF Unified School District subcontract SF Bike Coalition subcontract SF Bike Coalition subcontract SF Bike Coalition subcontract Safe Passage subcontract SF MTA workorder SF Environment workorder TOTAL CONSULTANT AND CONTRACTUAL SERVICE.	SRTS-SF partner) SRTS - grant \$105,432 act \$122,940 act \$190,703 act \$270,308 act \$250,740 act \$123,206 \$24,942 \$86,008 ES \$1,174,279 SRTS - grant	Leveraged Amount \$8,520	Total \$105,432 \$131,460 \$190,703 \$270,308 \$250,740 \$123,206 \$24,942 \$86,008
Item SF Study Center contract - fiscal sponsorship for SFUSD, Presidio YMCA SF Bike Coalition, Safe Passage and Walk SF SF Unified School District subcontract - SF Bike Coalition subcontract - SF Bike Coalition Section S	SRTS-SF partner) SRTS - grant \$105,432 act \$122,940 act \$190,703 act \$270,308 act \$250,740 act \$123,206 \$24,942 \$86,008 ES \$1,174,279 SRTS - grant \$7,000	Leveraged Amount \$8,520 \$8,520 Leveraged	Total \$105,432 \$131,460 \$190,703 \$270,308 \$250,740 \$123,206 \$24,942 \$86,008 \$1,182,799
Item SF Study Center contract - fiscal sponsorship for SFUSD, Presidio YMCA SF Bike Coalition, Safe Passage and Walk SF SF Unified School District subcontract - Fiscal sponsorship for SFUSD, Presidio YMCA SF Bike Coalition, Safe Passage and Walk SF SF Unified School District subcontract SF Bike Coalition subcontract SF Bike Coalition subcontract SF Bike Coalition subcontract Safe Passage subcontract SF MTA workorder SF Environment workorder TOTAL CONSULTANT AND CONTRACTUAL SERVICED. Other Direct Costs Item Training Consultant Training Supplies	SRTS-SF partner) SRTS - grant \$105,432 act \$122,940 act \$190,703 act \$270,308 act \$250,740 act \$123,206 \$24,942 \$86,008 ES \$1,174,279 SRTS - grant \$7,000 \$2,801	Leveraged Amount \$8,520 \$8,520 Leveraged Amount	Total \$105,432 \$131,460 \$190,703 \$270,308 \$250,740 \$123,206 \$24,942 \$86,008 \$1,182,799 Total \$2,801
Item SF Study Center contract - fiscal sponsorship for SFUSD, Presidio YMCA SF Bike Coalition, Safe Passage and Walk SF SF Unified School District subcontract - SF Bike Coalition subcontract - SF Bike Coalition SF SF Unified School District subcontract SF Bike Coalition subcontract SF Bike Coalition subcontract SF Bike Coalition subcontract SF MTA workorder SF Environment workorder TOTAL CONSULTANT AND CONTRACTUAL SERVICE Other Direct Costs Item Training Consultant	SRTS-SF partner) SRTS - grant \$105,432 act \$122,940 act \$190,703 act \$270,308 act \$250,740 act \$123,206 \$24,942 \$86,008 ES \$1,174,279 SRTS - grant \$7,000 \$2,801	Leveraged Amount \$8,520 \$8,520 Leveraged	Total \$105,432 \$131,460 \$190,703 \$270,308 \$250,740 \$123,206 \$24,942 \$86,008 \$1,182,799

Budget Period: September 1, 20	2404-200-22 A 455-240-25	on-Infrastructur	s i roject	
buuyet renou. September 1, 20.	0 - AL	igusi ə i, zu iə	l	
Desitions and Colorine DDH (lead account)		CDTC	Leveraged	Tatal
. Positions and Salaries - DPH (lead agency)		SRTS - grant	Amount	Total
	FTE	\$49,618		\$49,618
	FTE	\$96,595	45.000	\$96,595
	FTE		\$5,360	\$5,360
	FTE		\$29,886	\$29,886
	FTE	4444	\$3,532	\$3,532
TOTAL SALARY	OSTS	\$146,214	\$38,778	\$184,991
			Leveraged	
. Fringe Benefits estimated at 50%		SRTS - grant	Amount	Total
	FTE	\$24,809		\$24,809
	FTE	\$48,298		\$48,298
	FTE		\$2,680	\$2,680
Health Educator: To be hired fall 2015 .30	FTE		\$14,943	\$14,943
Jr. Administrative Analyst .05	FTE		\$1,766	\$1,766
TOTAL FRINGE BENEFIT	COSTS	\$73,107	\$19,389	\$92,496
TOTAL PERSONNEL C	octo!	4040.000		
			\$58,165	\$277,486
. Consultants/Contractual Services (see attached separate budgets for ea		S-SF partner)	Leveraged	
. Consultants/Contractual Services (see attached separate budgets for ea	ch SRT			\$277,486 Total
. Consultants/Contractual Services (see attached separate budgets for ea Item SF Study Center contract - fiscal sponsorship for SFUSD, Presidio YI	ch SRT	S-SF partner) SRTS - grant	Leveraged	Total
. Consultants/Contractual Services (see attached separate budgets for ea Item SF Study Center contract - fiscal sponsorship for SFUSD, Presidio YI SF Bike Coalition, Safe Passage and Walk SF	ch SRT	S-SF partner) SRTS - grant \$105,432	Leveraged Amount	Total \$105,432
Item SF Study Center contract - fiscal sponsorship for SFUSD, Presidio YI SF Bike Coalition, Safe Passage and Walk SF SF Unified School District subs	ch SRT ICA, ontract	SRTS - grant \$105,432 \$122,940	Leveraged	Total \$105,432 \$131,460
Item SF Study Center contract - fiscal sponsorship for SFUSD, Presidio YI SF Bike Coalition, Safe Passage and Walk SF SF Unified School District subception of SFUSD, Presidio YMCA subception	ch SRT ICA, ontract	SRTS - grant \$105,432 \$122,940 \$190,703	Leveraged Amount	Total \$105,432 \$131,460 \$190,703
Item SF Study Center contract - fiscal sponsorship for SFUSD, Presidio YI SF Bike Coalition, Safe Passage and Walk SF SF Unified School District subcompression of SFUSD, SF Bike Coalition subcompression of SF Bike Coalition subcompression subcompression of SF Bike Coalition subcompression of SF Bike Coalition subcompression subcompress	ch SRT ICA, ontract ontract	SRTS - grant \$105,432 \$122,940 \$190,703 \$270,308	Leveraged Amount	Total \$105,432 \$131,460 \$190,703 \$270,308
Item SF Study Center contract - fiscal sponsorship for SFUSD, Presidio YI SF Bike Coalition, Safe Passage and Walk SF SF Unified School District subcompression of the SFUSD	ch SRT ICA, ontract ontract ontract ontract	\$105,432 \$122,940 \$190,703 \$270,308 \$250,740	Leveraged Amount	\$105,432 \$131,460 \$190,703 \$270,308 \$250,740
Item SF Study Center contract - fiscal sponsorship for SFUSD, Presidio YI SF Bike Coalition, Safe Passage and Walk SF SF Unified School District subcompresidio YMCA subcompresidio YMCA subcompresidio SF Bike Coalition subcompresi	ch SRT ICA, ontract ontract ontract ontract	SRTS - grant \$105,432 \$122,940 \$190,703 \$270,308 \$250,740 \$123,206	Leveraged Amount	\$105,432 \$131,460 \$190,703 \$270,308 \$250,740 \$123,206
Item SF Study Center contract - fiscal sponsorship for SFUSD, Presidio YI SF Bike Coalition, Safe Passage and Walk SF SF Unified School District subcompression of the SFUSD	ch SRT ICA, ontract ontract ontract ontract	\$105,432 \$122,940 \$190,703 \$270,308 \$250,740	Leveraged Amount	\$105,432 \$131,460 \$190,703 \$270,308 \$250,740
Item SF Study Center contract - fiscal sponsorship for SFUSD, Presidio YI SF Bike Coalition, Safe Passage and Walk SF SF Unified School District subcompresidio YMCA subcompresidio YMCA subcompresidio SF Bike Coalition subcompresi	ch SRT ICA, ontract ontract ontract ontract	SRTS - grant \$105,432 \$122,940 \$190,703 \$270,308 \$250,740 \$123,206 \$24,942	Leveraged Amount	\$105,432 \$131,460 \$190,703 \$270,308 \$250,740 \$123,206 \$24,942
Item SF Study Center contract - fiscal sponsorship for SFUSD, Presidio YI SF Bike Coalition, Safe Passage and Walk SF SF Unified School District subcompresidio YMCA	ntract ontract ontract ontract ontract	SRTS - grant \$105,432 \$122,940 \$190,703 \$270,308 \$250,740 \$123,206 \$24,942 \$86,008	Leveraged Amount \$8,520	\$105,432 \$131,460 \$190,703 \$270,308 \$250,740 \$123,206 \$24,942 \$86,008
Item SF Study Center contract - fiscal sponsorship for SFUSD, Presidio YI SF Bike Coalition, Safe Passage and Walk SF SF Unified School District subcompresidio YMCA	ntract ontract ontract ontract ontract	SRTS - grant \$105,432 \$122,940 \$190,703 \$270,308 \$250,740 \$123,206 \$24,942 \$86,008	Leveraged Amount	\$105,432 \$131,460 \$190,703 \$270,308 \$250,740 \$123,206 \$24,942 \$86,008
Item SF Study Center contract - fiscal sponsorship for SFUSD, Presidio YI SF Bike Coalition, Safe Passage and Walk SF SF Unified School District substantial SF Bike Coalition substanti	ntract ontract ontract ontract ontract	SRTS - grant \$105,432 \$122,940 \$190,703 \$270,308 \$250,740 \$123,206 \$24,942 \$86,008 \$1,174,279	Leveraged Amount \$8,520 \$8,520 Leveraged	Total \$105,432 \$131,460 \$190,703 \$270,308 \$250,740 \$123,206 \$24,942 \$86,008 \$1,182,799
Item SF Study Center contract - fiscal sponsorship for SFUSD, Presidio YI SF Bike Coalition, Safe Passage and Walk SF SF Unified School District substantial SF Bike Coalition substanti	ntract ontract ontract ontract ontract	SRTS - grant \$105,432 \$122,940 \$190,703 \$270,308 \$250,740 \$123,206 \$24,942 \$86,008	Leveraged Amount \$8,520	\$105,432 \$131,460 \$190,703 \$270,308 \$250,740 \$123,206 \$24,942 \$86,008
Item SF Study Center contract - fiscal sponsorship for SFUSD, Presidio YI SF Bike Coalition, Safe Passage and Walk SF SF Unified School District subsequence of SF Bike Coalition subsequence of SF	ntract ontract ontract ontract ontract	SRTS - grant \$105,432 \$122,940 \$190,703 \$270,308 \$250,740 \$123,206 \$24,942 \$86,008 \$1,174,279	Leveraged Amount \$8,520 \$8,520 Leveraged	Total \$105,432 \$131,460 \$190,703 \$270,308 \$250,740 \$123,206 \$24,942 \$86,008 \$1,182,799
Item SF Study Center contract - fiscal sponsorship for SFUSD, Presidio YI SF Bike Coalition, Safe Passage and Walk SF SF Unified School District subcompresidio YMCA	ntract ontract ontract ontract ontract	SRTS - grant \$105,432 \$122,940 \$190,703 \$270,308 \$250,740 \$123,206 \$24,942 \$86,008 \$1,174,279 SRTS - grant	Leveraged Amount \$8,520 \$8,520 Leveraged Amount	Total \$105,432 \$131,460 \$190,703 \$270,308 \$250,740 \$123,206 \$24,942 \$86,008 \$1,182,799 Total
Item SF Study Center contract - fiscal sponsorship for SFUSD, Presidio YI SF Bike Coalition, Safe Passage and Walk SF SF Unified School District subsequence of SF Bike Coalition SEP	ntract ontract ontract ontract ontract	SRTS - grant \$105,432 \$122,940 \$190,703 \$270,308 \$250,740 \$123,206 \$24,942 \$86,008 \$1,174,279 SRTS - grant	Leveraged Amount \$8,520 \$8,520 Leveraged	Total \$105,432 \$131,460 \$190,703 \$270,308 \$250,740 \$123,206 \$24,942 \$86,008 \$1,182,799

Budget Period: Septembe	er 1, 2017 - Aud	gust 31, 2019		
			Leveraged	
A. Positions and Salaries - DPH (lead agency)		SRTS - grant	Amount	Total
Health Educator: A. Validzic, MPH	.50 FTE	\$99,237		\$99,237
Health Program Planner: To be hired fall 2015	1.0 FTE	\$193,190		\$193,190
Sr. Health Educator: P Erwin, MPH	.05 FTE		\$10,720	\$10,720
Health Educator: To be hired fall 2015	.30 FTE		\$59,771	\$59,771
Jr. Administrative Analyst: T Whitney	.05 FTE		\$7,064	\$7,064
TOTALS	SALARY COSTS	\$292,427	\$77,555	\$369,982
	Г		Leveraged	
Fringe Benefits estimated at 50%		SRTS - grant	Amount	Total
Health Educator: A. Validzic, MPH - grant management	.40 FTE	\$49,618	Amount	\$49,618
Health Program Planner: To be hired fall 2015	1.0 FTE	\$96,595		\$96,595
Sr. Health Educator: P Erwin, MPH	.05 FTE	ψου,ουο	\$5,360	\$5,360
Health Educator: To be hired fall 2015	.30 FTE		\$29,886	\$29,886
Jr. Administrative Analyst	.05 FTE		\$3,532	\$3,532
TOTAL FRINGE B		\$146,214	\$38,778	\$184,991
TOTAL DEDCOM				
TOTAL PERSON	NNEL COSTS	\$438,641	\$116,332	\$554,972
Consultants/Contractual Services (see attached separate budg			\$116,332 Leveraged	\$554,972
. Consultants/Contractual Services (see attached separate budg	ets for each SRTS			\$554,972 Total
. Consultants/Contractual Services (see attached separate budg Item SF Study Center contract - fiscal sponsorship for SFUSD, P	ets for each SRTS	S-SF partner) SRTS - grant	Leveraged	Total
. Consultants/Contractual Services (see attached separate budg Item SF Study Center contract - fiscal sponsorship for SFUSD, P SF Bike Coalition, Safe Passage and Walk SF	ets for each SRT	S-SF partner) SRTS - grant \$210,864	Leveraged Amount	Total \$210,864
. Consultants/Contractual Services (see attached separate budg Item SF Study Center contract - fiscal sponsorship for SFUSD, P	ets for each SRT	S-SF partner) SRTS - grant	Leveraged	Total \$210,864
Item SF Study Center contract - fiscal sponsorship for SFUSD, P SF Bike Coalition, Safe Passage and Walk SF SF Unified School Di	ets for each SRT	S-SF partner) SRTS - grant \$210,864	Leveraged Amount	Total \$210,864 \$262,920
Item SF Study Center contract - fiscal sponsorship for SFUSD, P SF Bike Coalition, Safe Passage and Walk SF SF Unified School Di Presidio YI SF Bike Coa	ets for each SRT3 residio YMCA, strict subcontract MCA subcontract lition subcontract	\$210,864 \$245,880 \$381,406 \$540,616	Leveraged Amount	Total \$210,864 \$262,920 \$381,406 \$540,616
Item SF Study Center contract - fiscal sponsorship for SFUSD, P SF Bike Coalition, Safe Passage and Walk SF SF Unified School Di Presidio YI SF Bike Coa Wal	ets for each SRTs residio YMCA, strict subcontract MCA subcontract lition subcontract k SF subcontract	\$210,864 \$245,880 \$381,406 \$540,616 \$501,480	Leveraged Amount	**Total \$210,864 \$262,920 \$381,406 \$540,616 \$501,480
Item SF Study Center contract - fiscal sponsorship for SFUSD, P SF Bike Coalition, Safe Passage and Walk SF SF Unified School Di Presidio YI SF Bike Coa Wal Safe Pass	ets for each SRT3 residio YMCA, strict subcontract MCA subcontract lition subcontract	\$210,864 \$245,880 \$381,406 \$540,616 \$501,480 \$246,412	Leveraged Amount	\$210,864 \$262,920 \$381,406 \$540,616 \$501,480 \$246,412
Item SF Study Center contract - fiscal sponsorship for SFUSD, P SF Bike Coalition, Safe Passage and Walk SF SF Unified School Di Presidio YI SF Bike Coa Wal	ets for each SRTs residio YMCA, strict subcontract MCA subcontract lition subcontract k SF subcontract	\$210,864 \$245,880 \$381,406 \$540,616 \$501,480	Leveraged Amount	**Total \$210,864 \$262,920 \$381,406 \$540,616 \$501,480
Item SF Study Center contract - fiscal sponsorship for SFUSD, P SF Bike Coalition, Safe Passage and Walk SF SF Unified School Di Presidio YI SF Bike Coa Wal Safe Pass	ets for each SRTs residio YMCA, strict subcontract MCA subcontract lition subcontract k SF subcontract	\$210,864 \$245,880 \$381,406 \$540,616 \$501,480 \$246,412 \$49,884	Leveraged Amount	Total \$210,864 \$262,920 \$381,406 \$540,616 \$501,480 \$246,412 \$49,884
Item SF Study Center contract - fiscal sponsorship for SFUSD, P SF Bike Coalition, Safe Passage and Walk SF SF Unified School Di Presidio YI SF Bike Coa Wal Safe Pass SF MTA workorder	residio YMCA, strict subcontract MCA subcontract lition subcontract k SF subcontract sage subcontract	\$210,864 \$245,880 \$381,406 \$540,616 \$501,480 \$246,412 \$49,884	Leveraged Amount \$17,040	\$210,864 \$262,920 \$381,406 \$540,616 \$501,480 \$246,412 \$49,884
Item SF Study Center contract - fiscal sponsorship for SFUSD, P SF Bike Coalition, Safe Passage and Walk SF SF Unified School Di Presidio Y SF Bike Coa Wal Safe Pass SF MTA workorder SF Environment workorder TOTAL CONSULTANT AND CONTRACT	residio YMCA, strict subcontract MCA subcontract lition subcontract k SF subcontract sage subcontract	\$210,864 \$245,880 \$381,406 \$540,616 \$501,480 \$246,412 \$49,884	Leveraged Amount	\$210,864 \$262,920 \$381,406 \$540,616 \$501,480 \$246,412 \$49,884
Item SF Study Center contract - fiscal sponsorship for SFUSD, P SF Bike Coalition, Safe Passage and Walk SF SF Unified School Di Presidio YI SF Bike Coa Wal Safe Pass SF MTA workorder SF Environment workorder TOTAL CONSULTANT AND CONTRACT	residio YMCA, strict subcontract MCA subcontract lition subcontract k SF subcontract sage subcontract	\$210,864 \$245,880 \$381,406 \$540,616 \$501,480 \$246,412 \$49,884 \$172,016 \$2,348,558	Leveraged Amount \$17,040 \$17,040 Leveraged	Total \$210,864 \$262,920 \$381,406 \$540,616 \$501,480 \$246,412 \$49,884 \$172,016 \$2,365,596
Item SF Study Center contract - fiscal sponsorship for SFUSD, P SF Bike Coalition, Safe Passage and Walk SF SF Unified School Di Presidio YI SF Bike Coa Wal Safe Pass SF MTA workorder SF Environment workorder TOTAL CONSULTANT AND CONTRACT Other Direct Costs Item	residio YMCA, strict subcontract MCA subcontract lition subcontract k SF subcontract sage subcontract	\$210,864 \$210,864 \$245,880 \$381,406 \$540,616 \$501,480 \$246,412 \$49,884 \$172,016 \$2,348,558	Leveraged Amount \$17,040	\$210,864 \$262,920 \$381,406 \$540,616 \$501,480 \$246,412 \$49,884
Item SF Study Center contract - fiscal sponsorship for SFUSD, P SF Bike Coalition, Safe Passage and Walk SF SF Unified School Di Presidio YI SF Bike Coa Wal Safe Pass SF MTA workorder SF Environment workorder TOTAL CONSULTANT AND CONTRACT Other Direct Costs Item Training Consultant	residio YMCA, strict subcontract MCA subcontract lition subcontract k SF subcontract sage subcontract	\$210,864 \$245,880 \$381,406 \$540,616 \$501,480 \$246,412 \$49,884 \$172,016 \$2,348,558 \$RTS - grant \$7,000	Leveraged Amount \$17,040 \$17,040 Leveraged	\$210,864 \$262,920 \$381,406 \$540,616 \$501,480 \$246,412 \$49,884 \$172,016 \$2,365,596
Item SF Study Center contract - fiscal sponsorship for SFUSD, P SF Bike Coalition, Safe Passage and Walk SF SF Unified School Di Presidio YI SF Bike Coa Wal Safe Pass SF MTA workorder SF Environment workorder TOTAL CONSULTANT AND CONTRACT Other Direct Costs Item Training Consultant Training Supplies	residio YMCA, strict subcontract MCA subcontract lition subcontract k SF subcontract sage subcontract	\$210,864 \$245,880 \$381,406 \$540,616 \$501,480 \$246,412 \$49,884 \$172,016 \$2,348,558 \$RTS - grant \$7,000 \$2,801	Leveraged Amount \$17,040 \$17,040 Leveraged Amount	Total \$210,864 \$262,920 \$381,406 \$540,616 \$501,480 \$246,412 \$49,884 \$172,016 \$2,365,598 Total
Item SF Study Center contract - fiscal sponsorship for SFUSD, P SF Bike Coalition, Safe Passage and Walk SF SF Unified School Di Presidio YI SF Bike Coa Wal Safe Pass SF MTA workorder SF Environment workorder TOTAL CONSULTANT AND CONTRACT O. Other Direct Costs Item Training Consultant	residio YMCA, strict subcontract MCA subcontract lition subcontract k SF subcontract sage subcontract	\$210,864 \$245,880 \$381,406 \$540,616 \$501,480 \$246,412 \$49,884 \$172,016 \$2,348,558 \$RTS - grant \$7,000	Leveraged Amount \$17,040 \$17,040 Leveraged	\$210,864 \$262,920 \$381,406 \$540,616 \$501,480 \$246,412 \$49,884 \$172,016 \$2,365,598

Exhibit 22-R ATP Non-Infrastructure Project Work Plan Fill in the following items:						
Project Number: (2)						
Project Location(s): (3a)	29 elementary, 4 middle and 2 high schools in San Francisco Unified School District					
"" (3b)						
"" (3c)						
Project Description: (4)	SFDPH will provide leadership on behalf of SF Safe Routes to School Partnership to implement a pilot proposal that includes innovative educational, encouragement, and evaluation activities and deliverables from school years 2017-2019.					

Proceed to enter information in each Task Tab, as applies (Task A, Task B, Task C, Task C, etc.)

For Department use only

You will not be able to fill in the following items. Items will auto-populate once you've entered all "Task" tabls that applies:

Task Summary:

Click the links below to navigate to

"Task Details" tabs:

Task	Task Name	Start Date	End Date	Cost
<u>Task "A"</u>	SFDPH - Grant administration and conduct pre and post evaluation	Sep-2017	Aug-2019	\$ 448,442
<u>Task "B"</u>	SF Environment - Create new neighborhood SRTS taskforces	Sep-2017	Aug-2019	\$ 172,016
Task "C"	SF Bicycle Coalition - Create new neighborhood SRTS taskforces	Sep-2017	Aug-2019	\$ 365,457
<u>Task "D"</u>	Walk SF - Create new neighborhood SRTS taskforces	Sep-2017	Aug-2019	\$ 154,179
<u>Task "E"</u>	SF Bicycle Coalition - Hold neighborhood skills building, encouragement, and outreach events	Sep-2017	Aug-2019	\$ 234,627
<u>Task "F"</u>	Walk SF - Hold neighborhood skills building, encouragement, and outreach events	Sep-2017	Aug-2019	\$ 262,331
<u>Task "G"</u>	YBike - Hold neighborhood skills building, encouragement, and outreach events	Sep-2017	Aug-2019	\$ 59,720
Task "H"	Safe Passage - Integrate "Safe Passage" into SRTS neighborhood project	Sep-2017	Aug-2019	\$ 273,517
<u> Task "l"</u>	Walk SF - Launch "City Street Investigators" curricula with afterschool programs	Sep-2017	Aug-2019	\$ 140,259
Task "J"	Ybike - Offer Bike PE in 4 middle and 2 high schools	Sep-2017	Aug-2019	\$ 363,641
<u>Task "K"</u>	SFMTA - Conduct walk/bike audits at 4 schools	Sep-2017	Aug-2019	\$ 49,884
<u> Task "L"</u>	SFUSD - Implement SRTS elements of SFUSD Wellness Policy and Vision Zero Resolutions	Sep-2017	Aug-2019	\$ 272,927
		GI	RAND TOTAL	\$ 2,797,000

		TASK "A"	DETAIL				
7	Task Name (5a):	SFDPH - Grant administration and pre/post evalu	ation				
		Manage all aspects of SRTS grant management and overa		ct before/after eva	luation of SRT	S grant.	
	k Schedule (5c):			: Aug-2019			
				<u> </u>		· · · · · · · · · · · · · · · · · · ·	
		Activities (6a):		Deliv	erables (6b):	· · · · · · · · · · · · · · · · · · ·	
1.	Manage grant	including invoices	Invoices				
2.	Complete all re	equired LAPM forms	LAPM forms,	LAPM forms, including close-out			
3.		dy Center contract and subcontracts with Presidio YMCA, S n, Walk SF, and SFUSD. Manage workorders with SFMTA i		Contracts, subcontracts, and workorders.			
4.	deliverables in travel tally dat	nt traver tallies from all classrooms participating in Si iclude pre- and post-program summary reports of stu a		tion report			
5.	Analyze comp	leted parent surveys from all schools participating in ables include pre- and post-program summary report	s of SRTS evalua	tion report		•	
6.	Track program p	progress on SRTS deliverables	SRTS evaluation	on report			
8.							
10.							
		Staff Co	sts:				
		Staff Title (7a):	Staff Hours (7b)	Rate Per Hour (7c)		Total \$	
Party 1 -	Health Educator	· · · · · · · · · · · · · · · · · · ·	2,080	\$47.71	\$	99,236.80	
Party 2 -	Health Program	Planner	4,160	\$46.44	\$	193,190.40	
Party 3 -					\$	-	
Party 4 -					\$	-	
Party 5 -					\$		
Party 6 -					\$	-	
			Subtotal	Party Costs (6d):	\$	292,427.20	
			Frir	nge Benefit Costs:	\$	146,213.60	
			Tota	Staff Costs (6f):	\$	438,640.80	
		Task Note	es (8):				
This task	and associated b	oudget will be included as contractual services with SF Study	y Center as fiscal intern	nediary.			
		Other Co					
You w	ill not be able to	o fill in the following items. The totals for each "Other C entered in the itemized o		below will autom	natically calcu	late from information	
	To fill	out an itemized cost for each "Other Cost",		Travel (9a):	\$	-	
	•••	click below:		Equipment (9b):		-	
	· [2	Itemized "Other Costs" Section	Suppl	ies/Materials (9c):	\$	2,801.00	
	L	Remized Other Costs Section		Incentives (9d):	\$		
			Other	Direct Costs (9e):	\$	7,000.00	
				"" (9f):	\$	_	
			Total (Other Costs (9g):	\$	9,801.00	
			TASK GRAI		\$		

			Task "A"
	Itemized Travel Cost	(9a)	
Please provide an item	ized "travel" cost estimate for all t		to each task
	Travel (9a)		
Type of Trave	el .	Expense/Quantity	Total \$
1.	,		\$ -
2.			\$ -
3.			\$ -
4.			\$ -
5.			- \$
6.			\$
7.			\$ -
8.			\$ -
9.			\$ -
10.			\$ -
11.			\$ -
12.			\$ -
13.			\$ -
14.			\$ -
15.			\$ -
16.			\$ -
17.			\$ -
18.			\$ -
19.			\$ -
20.			\$ -
	Total	0	\$ -
		Total Travel Cost:	\$ -

Itemized Eq	uipment Co	ost (9b)			
Please provide an itemized "equipment" cost e	stimate for all	equipment o	ost applic	able to each ta	sk
Equ	ipment (9b)				
Type of Equipment		Quantity	Units	Unit Cost \$	Total \$
1.					\$
2.					\$
3.					\$
4.					\$
5.					\$
6.					\$
7.					\$
8.					\$
9.					\$
10.					\$
11.					\$
12.					\$
13.					\$
14.					\$
15.					\$
16.					\$
17.					\$
18.					\$
19.					\$
20.					\$
	Total:	0		\$0	\$
		-	Total Equ	ipment Cost:	.\$

	Itemized Supplies/Material	s Cost (9)c)			
	Please provide an itemized "supplies/materials" cost estimate for	all equipme	ent cost ap	plicable to eac	h tasi	<
	Supplies/Materials (9c)				
	Type of Supplies/Materials	Quantity	Units	Unit Cost \$		Total \$
1.						
2.						
3.						
4.	Training supplies	30	10	\$100	\$	2,801.00
5.					.\$	
6.					\$	
7.					\$	
8.					\$	-
9.					\$	-
10.					\$	-
11.					\$	
12.					\$	
13.					\$	-
14.					\$	-
15.					\$	
16.					\$	-
17.					\$	
18,					\$	-
19.					\$	-
20.					\$	
	Total:	<u> </u>		\$100	\$	2,801.00
		Total Su	pplies/Ma	terials Cost:	\$	2,801.00

	Itemized Incentives Co	st (9d)				
	Please provide an itemized "incentives" cost estimate for all	ncentives c	ost applic	able to each ta	;k	
	Incentives (9d)					
	Type of Incentives	Quantity	Units	Unit Cost \$	Tota	al\$
1.					\$	
2.					\$	÷
3.					\$	-
4.			`		\$	-
5.					\$	-
6.					\$	
7.					\$	
8.					\$	-
9.					\$	-
10.					\$	-
11.					\$	-
12.					\$	-
13.		•			\$	-
14.					\$	-
15.					\$	
16.	-				\$	-
17.					\$	-
18.					\$	-
19.					\$	-
20.					\$	-
	Total:	0		\$0	\$	-
			Total Inc	entives Cost:	\$	

					sts (9e)	Itemized Other Direct Co	
			to each task	ipplicable t	ther costs a	Please provide an itemized "other" cost estimate for all o	
						Other Direct Costs (9e)	
	Total \$		Unit Cost \$	Units	Quantity	Type of Other Direct Costs	
1.		\$					1.
2.	7,000.00	\$	\$100	10	70	Performance measures consultant trainings	2.
3.	•	\$					3.
4.	· -	\$					4.
5.	-	\$					5.
6.	-	\$					6.
7.	-	\$					7.
8.		\$					8.
9.	•	\$					9,
10.	-	\$					10.
11.	-	\$					11.
12.	-	\$					12.
13.	- '	\$					13.
14.	-	\$					14,
15.	<u>-</u>	\$					15.
16.	-	\$					16.
17.		\$.					17.
18.		\$					18.
19.	-	\$					19.
20.	-	\$					20.
	7,000.00	\$	\$300		130	Total:	

T	Itemized Other Direct Co	osts (9f)				
\vdash	Please provide an itemized "other direct" cost estimate for a		ts applicat	le to each fasi		_
-	Other Direct Costs (9f)				`	
\vdash	Type of Other Direct Costs	Quantity	Units	Unit Cost \$	Total \$	
1.	Type of ballet bleat coals	quantity	Oilita	Onit oost \$	10141 4	
2					\$	_
3.					s	_
4.						
5.					\$	_
6.					\$	-
7.					\$	-
8.					\$	_
9.					\$	_
10.					\$	_
11.					\$	_
12.					\$	-
13.					\$	
14.		·			\$	
15.	<u> </u>				\$	_
16.					\$	-
17.					.\$	-
18.					\$	-
19.	·				\$	-
20.					\$	-
 	Total:	0 .		\$0	\$	-
		Т	otal Other	Direct Cost:	\$	-

		TASK "B" DET/	AIL			
7	Task Name (5a):	SF Environment - Create new neighborhood SRTS tas	kforces			
Task	Summary (5b):	Multilingual outreach staff will recruit families to participate in SR	S programs and	neighborhood tas	sk forces advocating for safer streets.	
Tasl	k Schedule (5c):	Start Date : Sep-2017	End Date:	Aug-2019		
		Activities and Deliver	ables:			
		Activities (6a):	Deliverables (6b):			
1.	Coordinate ou partnership or	treach efforts between SFE outreach workers and SRTS ganizations	Outreach project workplan			
2.		and train multilingual outreach workers	(Environmenta	al Outreach Ass		
3.	back-to-schoo	t and care-giver outreach at kindergarten orientations, I nights, PTA meetings, and other school events	Newsletter sig agendas, flyer		spoken with, events attended,	
4.	Wednesdays,	otion and logistical support for events such as Walking Walk to School Day, Bike to School Day, etc.	Events attend	ed, flyers, emai	is, phone calls	
5.		y and prioritize schools clustered by neighborhood for eighborhood task forces	List of schools	and correspon	ding neighborhoods	
6.	Recruit familie	es to participate in neighborhood task forces	Families recru	ited for task for	ce meetings	
7.	Assist with fac	silitation of task force workshops and meetings	Agendas, flye	rs, maps, partic	ipants	
8.						
9.						
10.						
		Staff Costs:				
		Staff Title (7a):	Staff Hours (7b)	Rate Per Hour (7c)	Total \$	
Party 1 -	Environmental /	Assistant Coordinator	400	\$56.65	\$ 22,660.00	
Party 2 -	Environmental (Outreach Associate	400	\$33.41	\$ 13,364.00	
Party 3 -	Environmental (Outreach Associate	400	\$33.41	\$ 13,364.00	
Party 4 -	Environmental (Dutreach Associate	400	\$33.41	\$ 13,364.00	
Party 5 -					-	
Party 6 -			<u></u>		-	
		Company to the compan		Party Costs (6d):	\$ 62,752.00	
				ge Benefit Costs:	\$ 49,264.00	
			Total	Staff Costs (6f):	\$ 112,016.00	
Environm	ental Outreah As	Task Notes (8): ant Coordinator will collaborate with other SRTS partners to coordinators will perform outreach at schools, provide logistical supposetings. The hourly rate includes base pay and benefits.		•	· ·	
		Other Costs:				
You w	ill not be able to	o fill in the following items. The totals for each "Other Costs" entered in the itemized other of		pelow will autom	natically calculate from information	
	To fill	out an itemized cost for each "Other Cost",		Travel (9a):	\$	
		click below:	Equipment (9b):		\$ -	
		Itemized "Other Costs" Section	Suppli	es/Materials (9c):	\$ 60,000.00	
l				Incentives (9d):	\$ -	
1			Other I	Direct Costs (9e):	\$ -	
				" " (9f):	\$ -	
			Total C	ther Costs (9g):	\$ 60,000.00	
			TASK GRAN	ID TOTAL (10g):	\$ 172,016.00	

			Task "B'
	Itemized Travel Cost	: (9a)	
	Please provide an itemized "travel" cost estimate for all tr	ravel costs applicable	to each task
	Travel (9a)		
	Type of Travel	Expense/Quantity	Total \$
1.			\$ -
2.			\$ -
3.			\$ -
4.			\$ -
5.			\$ -
6.			\$ -
7.			\$ -
8.			\$ -
9.			\$ -
10.			\$ -
11.			\$ -
12.			\$ -
13.			\$ -
14.			\$ -
15.			\$ -
16.			\$ -
17.	-		\$ -
18.			\$ -
19.			\$ -
20.			\$ -
	Total	0	\$ -
		Total Travel Cost:	\$ -

		Itemized Equipment C	ost (9b)				
	Please pi	ovide an itemized "equipment" cost estimate for al	i equipment o	ost applic	able to each ta	sk	
		Equipment (9b)					
		Type of Equipment	Quantity	Units	Unit Cost \$	Total	\$
	1.					\$	-
	2.					\$	-
	3.					\$	-
	4.					\$	-
2.	5.					\$	-
	6.					\$	-
	7.					\$	-
	8.					\$	-
	9.					\$	-
	10.					\$	-
	11.					\$	-
	12.					\$	-
	13.		1.			\$	
	14.					\$	
	15.					\$	-
	16.	`				\$	-
	17.					\$	-
	18.					\$	-
	19.					\$	-
	20.		1			\$	-
		Tota	: 0		\$0	\$	-
			-	Total Equ	ipment Cost;	\$	-

Itemized Supplies/M	laterial	s Cost (9	c)			
Please provide an itemized "supplies/materials" cost est	timate for	all equipme	nt cost ap	plicable to eac	h tasi	k
Supplies/Mate	erials (9c)					
Type of Supplies/Materials	Type of Supplies/Materials		Units	Unit Cost \$		Total \$
Maps and travel toolkits for parents		30000		\$2	\$	60,000.00
2.					\$	i.
3.					\$	·
4.					\$	
5.					\$	-
6.					\$	-
7.					\$	- '
8.					\$	
9.					\$	-
10.			•		\$	-
11.					\$	-
12.					\$	
13.					\$	-
14.					\$	
15.					\$	
16.					\$	-
17.					\$	
18.					\$	٠ -
19.					\$	
20.					\$	
	Total:	30000		\$2	\$	60,000.00
		Total Su	pplies/Ma	terials Cost:	\$	60,000.00

	Itemized Incentives Co	st (9d)			
	Please provide an itemized "incentives" cost estimate for all i	incentives o	ost applica	ble to each tas	k
	Incentives (9d)				
	Type of Incentives	Quantity	Units	Unit Cost \$	Total \$
1.					\$ -
2.					\$
3.	,				\$ -
4.					\$ -
5.					\$ -
6.					\$
7.					\$
8.					\$
9.					\$ -
10.					\$ -
11.					\$ -
12.					\$ -
13.					\$ · -
14.					\$ -
15.					\$ -
16.					\$ -
17.					\$ -
18.					\$ -
19.	·				\$ -
20.					\$
	Total:	0		\$0	\$ -
			Total Ince	entives Cost:	\$ -

Page 9 of 43

					Task "B'	' Oth	er Costs:
lte.	emized Other Direct Co	osts (9e)			 		
	"other" cost estimate for all o			to each task		1	-
	Other Direct Costs (9e)					1	
Type of Other Direct Co	osts	Quantity	Units	Unit Cost \$	Total \$		
1.					\$ -	1	1.
2.					\$ -	1	2.
3.					\$ -	1	3.
4.					\$ -		4.
5.				[\$ -	l	5.
6.					\$ _	İ	6.
7.					\$ -		7.
8.					\$ -	1	8.
9.					\$ -		9.
10.					\$ 		10.
11.					\$ -	1	11.
12.					\$ -		12.
13.					\$ -	1	13.
14.					\$ -		14.
15.					\$ _	1	15.
16.					\$ _	1	16.
17.					\$ -	l	17.
18.					\$ -		18.
19.					\$ -	1	19.
20.					\$ -		20.
	Total:	0		\$0	\$ -,		
		Т	otal Other	Direct Cost:	\$ -	1	

	Itemized Other Direct Co	osts (9f)				
	 Please provide an itemized "other direct" cost estimate for a 	ll other cos	ts applical	ble to each tasi	k	
	Other Direct Costs (9f)					
<u>L</u>	Type of Other Direct Costs	Quantity	Units	Unit Cost \$	Total	\$
1.					\$	-
2.				_	\$	
3.					\$	<u> </u>
4.					\$	-
5.					\$	-
6.					\$	
7.					\$	
8.					\$	
9.					\$	-
10.					\$	-
11.					\$	
12.					\$	-
13.					\$	
14.					\$	
15.	·				\$	
16.					\$	-
17.					\$	-
18.				1	\$	-
19.					\$	-
20.					\$	
	Total:	0		\$0	\$	
		T	otal Other	Direct Cost:	\$	-

		TASK "C" DETA	AIL.		
T	ask Name (5a):	SF Bicycle Coalition - Create new neighborhood SRTS	taskforces		
Task	Summary (5b):	Recruit, develop and support neighborhood task forces with supp participate in SRTS programs and neighborhood task forces adve			reach staff will recruit families to
Task	Schedule (5c):	Start Date : Sep-2017	End Date:		
	` ′	Activities and Delivera	bles:		
	* "	Activities (6a):		Delive	erables (6b):
1.	Train and man	age team of two outreach workers.			turally competant in strategies to San Francisco.
2.	Coordinate out	treach and strategy with Outreach Team team.	upcoming PTA	meetings, kind	workers coordinate team on dergarten orientations, SFUSD ild in SRTS messages and
3.	Neighborhood-b	ased outreach	Outreach to loca Task Forces.	il schools, commu	unities, PTAs to form Neighborhood
4.	Training and dev	velopment for Neighborhood Task Forces.		ngage parents an astructure chang	d caregivers on how to identify and es.
5.					
6.		•.			
7.					
8.					
9.				-	
10.					
		Staff Costs:		1	
		Staff Title (7a):	Staff Hours (7b)	Rate Per Hour (7c)	Total \$
Party 1 -	Executive Direct	or	65	\$108.36	\$ 7,043.40
Party 2 -	Program Directo	or .	210	\$80.41	\$ 16,886.10
Party 3 -	Operations Man	ager	80 ·	\$67.73	\$ 5,418.40
Party 4 -	Lead Outreach S	Staff	2,550	\$52.46	\$ 133,773.00
Party 5 -	Outreach Staff 2		2,550	\$46.53	\$ 118,651.50
Party 6 -	Communications	s Coordinator	30	\$45.00	\$ 1,350.00
Party 7 -	Graphic Designe	er .	20	\$50.00	\$ 1,000.00
				Party Costs (6d):	\$ 284,122.40
				ge Benefit Costs:	
			Total	Staff Costs (6f):	\$ 326,740.76
		Task Notes (8):			
This task	and associated b	udget will be included as contractual services with SF Study Cent	er as fiscal interm	ediary.	
		Other Costs:			
You w	ill not be able to	o fill in the following items. The totals for each "Other Costs" entered in the itemized other			
	To fill	out an itemized cost for each "Other Cost", click below:		Travel (9a): Equipment (9b):	
	lt.	emized "Other Costs" Section	Suppli	es/Materials (9c):	\$ 2,500.00
	~	•	Others	Incentives (9d):	
			Other	Direct Costs (9e): " " (9f):	
			Total O		
				ther Costs (9g):	
			I AON GRAN	ID TOTAL (10g):	\$ 365,457.24

			Tasi	k "C" (Other Cost	ts:
Iter	nized Travel Cost	: (9a)				
Please provide an itemized "travel	l" cost estimate for all t	ravel costs applicable	to each task			
	Travel (9a)					
Type of Travel		Expense/Quantity	Total \$			
1.			\$	-	1.	
2.			\$	-	2.	
3.			\$	-	3.	
4.	<u></u>		\$	-	4.	
5.			\$	-	5.	,
6.			\$		6.	
7.			\$	-	7.	
8.			\$	-	8,	
9.			\$	-	9.	
10.			\$	-	10.	
11.			\$	-	11.	
12.			\$	-	12.	
13.			\$	-	13.	
14.			\$	-	14.	
15.			\$	-	15.	
16.			\$	-	16.	
17.			\$	-	17.	
18.			\$	-	18.	
19.			\$	-	19.	
20.			\$	-	20.	
	Total	0	\$	-		
		Total Travel Cost:	\$	- 1		

	Itemized Equipment Co			-		
	Please provide an itemized "equipment" cost estimate for all	equipment c	ost applic	able to each ta	sk	
	Equipment (9b)					
	Type of Equipment	Quantity	Units	Unit Cost \$	7	otal \$
1.					\$	-
2.					\$	-
3.					\$	-
4.					\$	_
5.					\$	-
6.					\$	-
7.					\$	-
8.					\$	_
9.					\$	-
10.					\$	-
11.					\$	-
12.					\$	_
13.					\$	- -
14.					\$	
15.					\$	-
16.				·	\$	-
17.					\$	-
18.					\$	-
19.					\$	-
20.	Mary Company C		***************************************		\$	-
	Total:	0		\$0	\$	-
		1	otal Equ	ipment Cost:	\$	-

Itemized Supplies/Material Please provide an itemized "supplies/materials" cost estimate for			plicable to eac	h task	
Supplies/Materials (9c		•			
Type of Supplies/Materials	Quantity	Units	Unit Cost \$		Total \$
1. SRTS Outreach postcards	10,000		\$0.25	\$	2,500.00
2.				\$	-
3.				\$	-
4.				\$	-
5.				\$	-
6.				\$	-
7.				\$	-
8.				\$	-
9.				\$	-
10.				\$	-
11.				\$	-
12.				\$	
13.				\$	-
14.		· · · · · · · · · · · · · · · · · · ·		\$	-
15.				\$	-
16.				\$	-
17.				\$	- ···
18.				\$	-
19.				\$	-
20.				\$	-
Total:	10000		\$0	\$	2,500.00
	Total Su	pplies/Ma	aterials Cost:	\$	2,500,00

	Itemized Incentives Co	st (9d)				
	Please provide an itemized "Incentives" cost estimate for all	incentives c	ost applica	ible to each tas	sk	
	Incentives (9d)					
	Type of Incentives	Quantity	Units	Unit Cost \$	Total	\$
1.					\$	_
2.					\$	-
3.					\$	-
4.					\$	-
5.					\$	-
6.					\$	
7.					\$	
8.	·				\$	-
9.					\$	-
10.					\$	-
11.					\$	-
12.					\$	
13.					\$	-
14.					\$	_
15.					\$	_
16.					\$	
17.					\$	-
18.					\$	-
19.					\$	-
20.					\$	-
	Total:	0		\$0	\$	
			Total Ince	ntives Cost:	\$	_

					T	ask "(
ltemize	d Other Direct Co	osts (9e)				
Please provide an itemized "other	" cost estimate for all o	ther costs a	pplicable	to each task		
	Other Direct Costs (9e)					
Type of Other Direct Costs		Quantity	Units	Unit Cost \$	7	otal \$
1.					\$	
2.					\$	· -
3.					\$	
· 4.					\$	-
5.					\$	-
6.					\$	-
7.					\$	-
8.					\$	-
9.					\$	
10.					\$	-
11.					\$	-
12.					\$	-
13.					\$	-
14.					\$	-
15.					\$	-
16.					\$	-
17.					\$	
18.					\$	-
19.					\$	
20.					\$	-
	Total:	0		\$0	\$	
•		To	tal Other	Direct Cost:	\$	

	Itemized Other Direct C	osts (9f)				
	Please provide an itemized "other direct" cost estimate for a	all other cos	sts applical	ole to each tasi	(
	Other Direct Costs (9f)					
	Type of Other Direct Costs	Quantity	Units	Unit Cost \$		Total \$
1.	SF Study Center fiscal intermediary fee - 11% of total costs	1	1	\$36,216	\$	36,216.48
2.					\$	-
. 3.					\$	-
4.					\$	
5.					\$	-
6.		1			\$	-
7.					\$	-
8.					\$	-
9.					\$	-
10.					. \$	
11.					\$	-
12.					\$	-
13.					\$	
14.					\$	
15.					\$	-
16,					\$	-
17.					\$	-
18.					\$	-
19.					\$	-
20.					\$	-
	Total:	1		\$36,216	\$	36,216.48
		Т	otal Other	Direct Cost:	\$	36,216.48

		TASK "D" DETA	iL					
7	ask Name (5a):	Walk SF - Create new neighborhood SRTS taskforces						
Task	Summary (5b):	Recruit, develop and support neighborhood task forces with support participate in SRTS programs and neighborhood task forces advo		•	reach staff will recruit families to			
Task	Schedule (5c):	Start Date : Sep-2017	End Date:	Aug-2019				
		Activities and Delivera	bles:					
		Activities (6a):		Delive	erables (6b):			
1.	(promotion and	site individual outreach to parents and guardians i meetings at school events, drop off/pick up).		pion identied fo				
2.		afe Routes/Vision Zero community workshops over 3 years is (i.e. schools participating in '14-'17 program)	Workshop age total attendees		preakout activity, Sign-in sheet with			
3.	that plans enc	ouragement events, advocates for infrastructure	Sign in sheets of quarterly meetings, meeting minutes					
4.	Hire, train, and	i manage team	coordinators		has weekly hour check-ins with			
5.	Coordinate wit	h SRTS partnership		meetings with o RTS partnersh	outreach team, 2 hour monthly ip			
6.								
7.				-				
8.								
9.				······				
10.								
		Staff Costs:						
		Staff Title (7a):	Staff Hours (7b)	Rate Per Hour (7c)	Total \$			
Party 1 -	Family & School	s Program Coordinator #1	1,096	\$41.00	\$ 44,936.00			
Party 2 -	Family & School	s Program Coordinator #2	887	\$41.00	\$ 36,367.00			
Party 3 -	Executive Direct	or	104	\$70.50	\$ 7,356.68			
Party 4 -	Membership and	d Volunteer Director	104	\$54.00	\$ 5,634.90			
Party 5 -	Policy and Progr	am Manager	668	\$49.50	\$ 33,058.08			
Party 6 -					\$			
			Subtotal	Party Costs (6d):	\$ 127,352.66			
			Frin	ge Benefit Costs:				
			Total	Staff Costs (6f):	\$ 127,352.66			
		Task Notes (8):						
i his task i	and associated b	udget will be included as contractual services with SF Study Cente	r as tiscal interm	ediary.				
		Other Costs:						
You w	iii not be able to	fill in the following items. The totals for each "Other Costs" of entered in the itemized other o		elow will autom	atically calculate from information			
	To fill	out an itemized cost for each "Other Cost",		Travel (9a):				
		click below:		Equipment (9b):				
	lte	mized "Other Costs" Section	Supplie	es/Materials (9c):				
	<u> </u>	<u>na ngapagan ng Pangangan ng Panggan ng Panggangan</u>		Incentives (9d):				
			Other I	Direct Costs (9e):				
			L	" " (9f):				
				ther Costs (9g):				
			TASK GRAN	D TOTAL (10g):	\$ 154,178.62			

				Task "D"	Other	Costs:
	Itemized Travel Cost	t (9a)				
	Please provide an itemized "travel" cost estimate for all t		to each t	ask		Pleas
	Travel (9a)					
	Type of Travel	Expense/Quantity		Total \$		
1.	Monthly MUNI pass for travel to and from schools	\$68 each for 24 months for 2 staff	\$	3,264	1	32 pad Response
2.			\$	-	. 2	-
3.			\$		3	
4.			\$	-	4	
5.		1	\$	-	5	
6.			\$		6	
7.			\$	-	7	
8.			\$	-	8	
9.	·		\$	-	9	
10.			\$	-	10	
11.			\$	-	11	
12.			\$	-	12	
13.			\$	-	13	
14.			\$	-	14	
15.			\$	-	15	
16.			\$	-	16	
17.			\$	-	17	
18.			\$	-	18	
19.			\$	` -	19	
20.			\$	-	20	
	Total:	0	\$	3,264		
1		Total Travel Cost:	\$	3,264.00		

	Itemized Equipment Co	ost (9b)				
	Please provide an itemized "equipment" cost estimate for all	equipment	cost applic	able to each ta	sk	
-	Equipment (9b)					
	Type of Equipment	Quantity	Units	Unit Cost \$		Total \$
1.	32 pad ResponseCard RF Kit	1	32	\$1,483	69	1,483.00
2.					\$\$	-
3.					\$	-
4.					\$	-
5.					\$	
6.					\$	-
7.					\$	-
8.					\$	•
9.					\$	-
10.					\$	-
11.					\$	-
12.					\$	- ,
13.					\$	-
14.	•				\$	- '
15.					\$	-
16.					\$	
17.					\$	-
18.					\$	-
19.					\$	-
20.					\$	-
	Total:	1		\$1,483	\$	1,483.00
			Total Equ	ipment Cost:	\$	1,483.00

Itemized Supplies/Material	s Cost (9	C)				
Please provide an itemized "supplies/materials" cost estimate for	all equipme	ent cost ap	plicable to eac	h tasi	k	
Supplies/Materials (9c)						
Type of Supplies/Materials	Quantity	Units	Unit Cost \$		Total \$	
Printing cost for Arch D (24x36) maps	50	1	\$26	\$	1,300,00	
2. Materials and Supplies for workshops (printed agendas, hand outs, pens, mark	11	1	\$100	\$	1,100.00	
3.				\$	- 1	
4.				\$	-	
5.				\$		
6.				\$	-	
7.				\$	-	
8				\$		
9.				\$		
10.				\$	-	
11.				\$	_	
12.				\$		
13.				\$	-	
14.				\$	~	
15.				\$	· -	
16.				\$	-	
17.				\$	-	
18.				\$		
19.				\$		
20.				\$	-	
Total:	61		\$126	\$	2,400.00	
Total Supplies/Materials Cost:						

	Itemized Incentives Co	ost (9d)				
	Please provide an itemized "incentives" cost estimate for all	incentives o	ost applic	able to each ta	sk	
	Incentives (9d)					
	Type of Incentives	Quantity	Units	Unit Cost \$		Total \$
1.	Snacks for workshops	11	1	\$100	\$	1,100.00
2.	Childcare for workshops	11	1	\$300	\$	3,300,00
3.					\$	-
4.					\$	
5.	,				\$	-
6.					\$	-
7.					\$	-
8,					65	-
9.					\$	-
10.					\$	-
11.					\$	-
12.					\$	
13.					\$	-
14.					\$\$	-
15.					\$	-
16.			,		\$	-
17.					\$	-
18.					\$	-
19.					\$	-
20,					\$	-
	Total:	22		\$400	\$	4,400.00
40	•		Total ince	entives Cost:	\$	4,400.00

					sts (9e)	Itemized Other Direct Co	
			to each task			Please provide an itemized "other" cost estimate for all o	
						Other Direct Costs (9e)	
		al\$	Unit Cost \$	Units	Quantity	Type of Other Direct Costs	
. SF Study Ce	1.	-	\$				1.
	2.	-	\$				2.
	3.	-	\$				3.
	4.	-	\$				4.
i.	5.	-	\$				5.
i.	6.	-	\$				6.
:	7.	-	\$				7.
i.	8.	-	\$			•	8.
	9.	-	\$				9.
).	10.	-	\$				10.
	11.	-	\$				11.
	12.	-	\$				12.
	13.	-	\$				13.
	14.		\$	•			14.
	15.	-	\$				15.
	16.	-	\$				16.
	17.	-	\$				17.
	18.	-	\$				18.
).	19.	-	\$				19.
).	20.	-	\$				20.
-		_	\$ \$0		0	Total:	

	Itemized Other Direct Costs (9f)										
	Please provide an itemized "other direct" cost estimate for	all other co	sts applica	ble to each tas	k						
	Other Direct Costs (9f)	1									
	Type of Other Direct Costs	Quantity	Units	Unit Cost \$		Total \$					
1.	SF Study Center fiscal intermediary fee - 11% of total costs	1	1	\$15,279	\$	15,278.96					
2.					\$	-					
3.					\$	-					
4.				<u> </u>	\$	-					
5.					\$	-					
6.					\$	-					
7.					\$	-					
8.					\$	-					
9.					\$	-					
10.					\$\$	•					
11.					\$	-					
12.					\$	-					
13.			l		\$						
14.					\$						
15.					\$						
16.					\$	-					
17.					\$	-					
18.					\$	-					
19.					\$	-					
20.					\$	-					
	Total:	1		\$15,279	\$	15,278,96					
	Art and a second	T	otal Other	Direct Cost:	\$	15,278.96					

	TASK "E" DETAIL								
			alition - Hold neighborh						
Task	Summary (5b):	Train, support ar conduct SF Bike	nd enourage parents/guardia and Roll to School Week.	ns to lead groups of	kids to walk or bi	ke to school on a	regular basis. Organize, promote and		
Task	Schedule (5c):	Start Date :	Sep-2017		End Date:	Aug-2019			
				ivities and Delivera	bles:				
		Activ	rities (6a):				erables (6b):		
1.	Arrange logistics	with schools and	d parents for walk and roll eve	ents.	All participating schools host regularly recurring Walk & Roll to School events.				
2.	Deliver program	ming for walking	and biking encouragement ev	vents.	Train-the-trainer guardians.	r and leadership v	vorkshops for local parents and		
3.	Promote (before	and after) regula	r walk and roll events to incre	ease participation.			munity groups on the phone, via email nts and guardians.		
4.	Develop and exe	ecute all logistical	arrangements for the celebra	ation.	organize local e and high school	vents at pre-scho s.	rs, parents and community groups to ols, elementary schools, middle schools		
5.	Promote the cel	ebration.			encourage parti	cipation; organize			
6.	Follow up with p	articipants to help	ensure that they continue to	walk and bike.		and community st oing or recurring o	aff in person, via email and phone to events.		
7.									
8.			3						
9.									
10.									
				Staff Costs:					
		Staff	Title (7a):		Staff Hours (7b)	Rate Per Hour (7c)	Total \$		
Party 1 -	Lead Outreach S	Staff			1,610	\$52.46	\$ 84,460.60		
Party 2 -	Outreach Staff 2				1,610	\$46.53	\$ 74,913,30		
Party 3 -	Communications	s Coordinator			130	\$45.00	\$ 5,850.00		
Party 4 -	Executive Direct	or			15	\$108.36	\$ 1,625.40		
Party 5 ~	Program Directo	r			40	\$80.41	\$ 3,216.40		
Party 6 -	Graphic Design				40	\$50.00	\$ 2,000.00		
					Subtotal	Party Costs (6d):	\$ 172,065.70		
						ge Benefit Costs:			
	· · · · · · · · · · · · · · · · · · ·			Table N. (CC)	Total	Staff Costs (6f):	\$ 197,875.56		
This task a	and associated b	udget will be inclu	ided as contractual services	Task Notes (8): with SF Study Cente	er as fiscal interm	ediary.	1		
				Other Costs:					
You wi	ill not be able to	fill in the follow	•	nch "Other Costs" on the itemized other c		pelow will autom	atically calculate from information		
	To fill		cost for each "Other Cost", k below:	i		Travel (9a):	_		
	e Garage				Supplie	Equipment (9b): es/Materials (9c):	\$ 13,500.00		
	lte	mized "Othe	r Costs" Section		Саррію	Incentives (9d):			
					Other F	Direct Costs (9e):	<u> </u>		
					Julion	" " (9f):	\$ 23,251.31		
					Total O	ther Costs (9g):			
						ID TOTAL (10g):	\$ 234,626.87		
							1 - 207,020.01		

			Task "E'
	Itemized Travel Cos	(9a)	
	Please provide an itemized "travel" cost estimate for all t	ravel costs applicable	to each task
	Travel (9a)		
	Type of Travel	Expense/Quantity	Total \$
1.			\$ -
2.			\$ -
3.			\$ -
4.			\$ -
5,			\$ -
6.			\$ -
7.			\$ -
8.			\$ -
9.			\$ -
10.			\$ -
11.			\$
12.			\$
13.			\$ -
14.			\$ -
15.			\$ -
16.			\$ -
17.			-
18.			\$ -
19.			\$
20.			\$ -
	Total:	0	\$ -
		Total Travel Cost:	\$ -

Itemized Eq	uipment Co	st (9b)				
Please provide an itemized "equipment" cost e	stimate for all	equipment c	ost applic	able to each ta	sk	
Equi	ipment (9b)					
Type of Equipment		Quantity	Units	Unit Cost \$	Tot	tal \$
1.					\$	-
2.					\$	-
3.					\$	-
4.					\$	-
5.					\$	-
6.					\$	-
7.					\$	-
8.					\$	
9.					\$	-
10.				,,	\$	-
11.					\$	-
12.					\$	-
13.					\$	
14.					\$	- 1
15.			-		\$	-
16.					\$	_
17.					\$	-
18.					\$	-
19.					\$	-
20.					\$	
	Total:	0		\$0	\$	-
		T	otal Equ	ipment Cost:	\$	-

	. Itemized Supplies/Materials Cost (9c)								
	Please provide an itemized "supplies/materials" cost estimate for	all equipme	ent cost ap	plicable to eac	h task				
	Supplies/Materials (9c)							
•	Type of Supplies/Materials	Quantity	Units	Unit Cost \$	L	Total \$			
1.	Safe Routes to School stickers	15,000	. 1	\$0.10	\$	1,500.00			
2.	Encouragement Prizes w/ safety message	12,000	1	\$0.50	\$	6,000.00			
3,	Packing boxes	200	1	\$2.50	\$	500.00			
4.	Bike and Roll to School Week posters	2,000	1	\$2.00	\$	4,000.00			
5.	Street Safety handout	15,000	1	\$0.10	\$10° X	1500			
6.					\$	-			
7.					\$	-			
8.					\$	-			
9.					\$	-			
10.					\$	-			
11.					\$	-			
12.					\$	_			
13.					\$	-			
14.					\$	-			
15.					\$	-			
16.					\$	-			
17.					\$	-			
18.					\$				
19.					\$				
20.					\$	-			
	Total:	44200		\$5	\$	13,500.00			
		Total Su	pplies/Ma	aterials Cost:		13,500.00			

Itemized Incentives Co	st (9d)								
Please provide an itemized "incentives" cost estimate for all	incentives o	ost applica	ble to each tas	k					
Incentives (9d)									
Type of Incentives	Quantity	Units	Unit Cost \$	Total \$					
1				\$ -					
2.				\$ -					
3.				\$ -					
4.				\$ -					
5.				\$ -					
6.				\$					
7.				\$					
8.				\$ -					
9.				\$ -					
10.				\$ -					
11.				\$ -					
12.				\$ -					
13.				\$ -					
14.				\$ -					
15.				\$ -					
16.				\$ -					
17.				\$ -					
18.				\$ -					
19.				\$ -					
20.				\$ -					
Total:	0		\$0	\$ -					
		Total Ince	ntives Cost:	\$ -					

		•			Ta	ask "E'	Oth	er Cos	ts:	
	Itemized Other Direct Co	osts (9e)								
	Please provide an itemized "other" cost estimate for all o	other costs	applicable	to each task						
	Other Direct Costs (9e)									
	Type of Other Direct Costs	Quantity	Units	Unit Cost \$	To	otai \$				
1.					\$	-		1. SF SI	tudy C	
2.					\$	-		2.		
3.					\$	-		3.		
4.					\$	-		4.		
5.					\$	· -		5.		
6.					\$	-		6.		
7.					\$			7.		
8.					\$-	-		8.		
9.					\$			9.		
10.					\$	-		10.		
11.					\$	-		11.		
12.					\$	-		12.		
13.					\$	-		13.		
14.	,				\$	-		14.		
15.					\$			15.		
16.					\$	-		16.		
17.					\$	-		17.		
18.					\$	-		18.		
19.					\$			19.		
20.					\$	-		20.		
1	Total:	0		- \$0	\$	-				
		T	otal Other	r Direct Cost:	\$	-				

	Itemized Other Direct Costs (9f)									
	Please provide an itemized "other direct" cost estimate for a	ll other cos	ts applical	le to each tasi	•					
	Other Direct Costs (9f)									
	. Type of Other Direct Costs	Quantity	Units	Unit Cost \$		Total \$				
1.	SF Study Center fiscal intermediary fee - 11% of total costs	1	1	\$23,251	\$	23,251.31				
2.					\$	<u>-</u>				
3.					\$ \$	-				
4.	•				\$	-				
5.					\$	_				
6.					\$	-				
7.					\$	-				
8.					\$	-				
9.					\$	-				
10.					\$	-				
11.					\$	-				
12.					\$	-				
13.					\$					
14.					63					
15,					\$					
16.					\$	-				
17.					\$	· -				
18.					\$\$	-				
19.					\$	-				
20.					\$	-				
	Total:	1		\$23,251	\$	23,251.31				
		Te	otal Other	Direct Cost:	\$	23,251.31				

		TASK "F" DET.						
		Walk SF - Hold neighborhood skills building, encoura	gement, and or	utreach events				
Task		Train, support and enourage parents/guardians to lead groups o conduct SF Walk and Roll to School Day.			regular basis. Organize, promote and			
Task	Schedule (5c):	Start Date : Sep-2017	End Date:	Aug-2019				
		Activities and Deliver	ables:		·			
		Activities (6a):		Deliv	erables (6b):			
1.	Arrange logis events.	tics with schools and parents for walk and roll	1 monthly eve	nt per 30 partic	sipating schools			
2. ,	Deliver progr events.	amming for walking and biking encouragement	1 walking scho	ool bus training	per 30 schools			
3.	Promote regi	ular walk and roll events to increase participation.		o School Day, \	ates for all encouragement events Walking Wednesday, Bike & Roll to			
		es for children walking/rolling to school		articipating sch	ools with incentives for 16,000			
5.	Promote Walk website, poste	& Roll Day within school communities - newsletter, rs, etc	List at least 90) schools signe	d up for WR2S Day			
7.	Organize citywide media event at highlighted school for Walk and Roll Day 11 Supervisors attend celebration at SRTS host schools							
8.	8.							
9.								
10.			<u> </u>					
Ь—		Staff Costs:						
		Staff Title (7a):	Staff Hours (7b)	Rate Per Hour (7c)	Total \$			
Party 1 -	Family & School	s Program Coordinator #1	2,887	\$41.00	\$ 118,354.70			
		s Program Coordinator #2	491	\$41.00	\$ 20,118.70			
Party 3 -	Executive Direct	or	104	\$70.50	\$ 7,356.68			
Party 4 -	Membership and	d Volunteer Director	104	\$54.00	\$ 5,634.90			
Party 5 -	Policy and Progr	am Manager	167	\$49.50	\$ 8,264.52			
Party 6 -					\$ -			
			Subtotal	Party Costs (6d):	\$ 159,729.50			
				direct Costs (6e):				
				Staff Costs (6f):	\$ 159,729.50			
This task a	and associated b	Task Notes (8): udget will be included as contractual services with SF Study Cent		ediary.	·			
		Other Costs:						
You wi	Il not be able to	fill in the following items. The totals for each "Other Costs" entered in the itemized other		elow will auton	natically calculate from information			
	To fill o	out an itemized cost for each "Other Cost", click below:		Travel (9a): Equipment (9b):				
	(C) 14.	mired "Other Casts" Section	Supplies/Materials (9c):		\$ 1,591.07			
	Itemized "Other Costs" Section		Incentives (9d):					
			Other Direct Costs (9e):					
				" " (9f):				
			Total O	ther Costs (9g):				
				D TOTAL (10g):				

			Task	"F" Otl	ner Co	sts:
ltemiz	zed Travel Cost	t (9a)				
Please provide an itemized "travel" c	ost estimate for all t	ravel costs applicable	to each task			
	Travel (9a)			1		
Type of Travel		Expense/Quantity	Total \$			_
1.			\$	-1	1.	
2.			\$		2.	
3.			\$		3.	_
4.			\$.	-	4.	-
5.			\$	-	5.	
6.			\$	-	6.	
7.			\$	-	7.	
8.			\$	-	8.	
9.	-		\$	-	9.	
10.			\$	-	10.	
11.			\$	-	11.	
12.			\$		12.	
13.			\$	-	13.	
14.			\$	-	14.	
15.			\$	-	15.	_
16.			\$	-	16.	
17.	·		\$	-	17.	
18.			\$	-	18.	
19.			\$.	-	19.	
20.			\$	_	20.	
,	Total:	0	\$	· -		
		Total Travel Cost:	\$			

	Please provide an itemized "equipment" cost estimate for all	equipment c	ost applic	able to each ta	sk	
	Equipment (9b)					
	Type of Equipment	Quantity	Units	Unit Cost \$		Total \$
1.					\$	
2.					\$	
3.					\$	
4.					\$	
5.	,				\$	
6.					\$	
7.					\$	
8.					\$	
9.					\$	
0.					\$	
1.			•		\$	
2.					\$	
3.					\$	
4.			***************************************		\$	
5.					\$	
6.					\$	
7.					\$	
8.		,			\$	
9.					\$	
20.					\$	
	Total:	0		\$0	\$	
		T	otal Equ	ipment Cost:	\$	

	Itemized Supplies/Material	s Cost (9)c)	1		
	Please provide an itemized "supplies/materials" cost estimate for	all equipme	ent cost ap	plicable to eac	h tas	k
	Supplies/Materials (9c)				
	Type of Supplies/Materials	Quantity	Units	Unit Cost \$		Total \$
1.	20x30 Elmers foam board for 4 Fun Ways travel tally	60	1	\$8	\$	503,40
2.	Sharpies	8	1	\$2	\$	12.08
3.	Avery 5472 dots for 4 Fun Ways travel tally	40	1	\$5	\$	191.60
4.	18x24 newsprint paper, bundle of 833	1	1	\$34	\$	33.89
5.	walking school bus banner for media event school	2	1	\$90.05	\$	180.10
6.	1,000 promotional posters	1000	1	\$0.49	\$	490,00
7.	2,000 promotional postcards	2000	1	\$0.09	\$	180.00
8.					\$	
9.					\$	· -
10.					\$	-
11.				-	\$	-
12.					\$	-
13.					\$	-
14.					\$	-
15.					\$	-
16.					\$	-
17.					\$	·-
18.	·				\$	-
19,					\$	
20.					\$	-
	Total:	3111		\$139	\$	1,591.07
		Total Su	pplies/Ma	terials Cost:	\$	1.591.07

	Itemized Incentives Co	st (9d)			•	
	Please provide an itemized "incentives" cost estimate for all	incentives (cost applica	able to each ta	sk	
	Incentives (9d)					
	Type of Incentives	Quantity	Units	Unit Cost \$		Total \$
1.	Reflective belt straps	11250	1	\$2.82	\$	31,725.00
2.	Reflective zipper pulls	32000	1	\$1.29	\$	41,280.00
3.	Yellow Safety Vests	400	1	\$4.89	\$	1,956.00
4.					\$	-
5.					\$	-
6.					\$	
7.					\$	 -
8,					\$	-
9.					\$	-
10.					\$	-
11.					\$	-
12.					\$	-
13.					\$	-
14.					\$	-
15.					\$	-
16.					\$	-
17.					\$	-
18.					\$	-
19.					\$	-
20.					\$	
	Total:	43650	·	\$9	\$	74,961.00
			Total Ince	entives Cost:	\$	74,961.00

						Task "F	' Oth	er C	Costs:
	Itemized Other Direct Co	osts (9e)]		
	Please provide an itemized "other" cost estimate for all c	ther costs	applicable	to each task]		
	Other Direct Costs (9e)								
	Type of Other Direct Costs	Quantity	Units	Unit Cost \$		Total \$			
1.					\$	-]	1.	SF Study Ce
2.					\$			2.	
3.					\$			3.	
4.					\$	-		4.	
5.					\$	-]	5.	
6.	·				\$	-	1	6.	
7.					\$	-		7.	
8.					\$	-		8.	
9.				[\$	-	1	9.	
10.				i	\$	-]	10.	
11.					\$	-]	11.	
12.			-		\$	-]	12.	
13.					\$	-		13.	
14.					\$	-		14.	
15.					\$	-]	15.	
16,					\$		1	16.	
17.					\$	-]	17.	
18.					\$	-]	18.	
19.					\$	-	1	19.	
20.					\$	-	1	20.	
	Total:	0		\$0	\$	-	1		
		T	otal Other	Direct Cost:	1	-	1		

	Itemized Other Direct C	osts (9f)				
	Please provide an itemized "other direct" cost estimate for a	ill other cos	ts applical	ble to each tas	3	
	Other Direct Costs (9f)					
	Type of Other Direct Costs	Quantity	Units	Unit Cost \$		Total \$
1.	SF Study Center fiscal intermediary fee - 11% of total costs	1	1	\$26,050	\$	26,049.60
2.					\$	-
3.					\$	
4.	·				\$	
5.					\$	-
6.					\$	-
7.					\$	-
8.					\$	_
9.					\$	
10.					\$	-
11.					\$	-
12.					\$	-
13.					\$	
14.					\$	
15.					\$	<u>`-</u>
16.					\$	
17.					\$	_
18.					\$	
19.					\$	-
20.					\$	-
	Total:	1		\$26,050	\$	26,049.60
1		Т	otal Othe	r Direct Cost:	\$	26,049.60

		TASK "G'	' DETA	ıL.		
1	Task Name (5a):	YBike - Hold neighborhood skills building, enco	ouragen	nent, and outr	each events	
Task	Summary (5b):	24 Learn to ride and basic skill development for younger once/month for 24 months	riders to l	be hosted at eac	h of San Francisc	co's 16 Open Schoolyard sites.
Tasl	(Schedule (5c):	Start Date : Sep-2017		End Date:	Aug-2019	
		Activities and	Deliveral	bles:		
		Activities (6a):			Delive	erables (6b):
1.	Monthly Bike F	Rodeo at each of the 16 participating SS Sites		Sign-in Sheets	s, Flyers, Photo	s, Blog/Social Media Posts
2.						
3.						
4.						
5.						
6.						
7.						
8.						
9.						
10.						
		Staff C	osts:			
		Staff Title (7a):		Staff Hours (7b)	Rate Per Hour (7c)	Total \$
Party 1 -	YBike Director			400	\$37.00	\$ 14,800.00
Party 2 -	Rodeo Coordina	tor		312	\$29.83	\$ 9,306.96
Party 3 -	Lead Staff			192	\$20.77	\$ 3,987.84
Party 4 -	Staff			144	\$18.46	\$ 2,658.24
Party 5 -	Staff			144	\$18.46	\$ 2,658.24
Party 6 -	Operations Coor	dinator		320	\$29.83	\$ 9,545.60
					Party Costs (6d):	\$ 42,956.88
					direct Costs (6e):	
			. (2)	Total	Staff Costs (6f):	\$ 42,956.88
This task repeatedly	and associated b y while running pr	Task No udget will be included as contractual services with SF Stu ograms. 48 helmets in the "Incentives" category for the s	dy Cente	r as fiscal interm choolyard events	ediary. Helmets s- 2 per site for di	in the "Equipment" category are to use stribution.
		Other C	Costs:			
. You w	ill not be able to	fill in the following items. The totals for each "Other entered in the itemized	Costs" c		elow will autom	atically calculate from information
	To fill	out an itemized cost for each "Other Cost",			Travel (9a): Equipment (9b):	
	(k i da ta			Supplie	es/Materials (9c):	
	lte	mized "Other Costs" Section		Оцррне	incentives (9d):	<u> </u>
				Other F	Direct Costs (9e):	
					" " (9f):	
-				Total O	ther Costs (9g):	
					D TOTAL (10g):	

			Т	ask "G" O	ther (Costs:
	Itemized Travel Cost	: (9a)				
	Please provide an itemized "travel" cost estimate for all t	ravel costs applicable	to each task			
	Travel (9a)					
	Type of Travel	Expense/Quantity	Total \$			
1.	Van + Trailers dropoff/pickup at school sites — Mileage (60¢/mi)	175	49	105	1.	Bike Helmets
2.	Trailer Maintenance	250/year	\$	500	2.	Chalk
3.			\$	-	3.	Rodeo Suppl
4.			\$		4.	Bike Repair S
5.			\$	- 1	5.	Bike Repair T
6.			\$	-	6.	
7.			\$	-	7.	
8.			\$	-	8.	
9.			\$	-	9.	
10.			\$	-]	10.	
11.			\$		11.	
12.			\$	-	12.	
13.			\$		13.	
14.			\$	- 1	14.	
15.			\$	-	15.	
16.			\$	-	16.	
17.			\$	-	17.	
18.			\$	-	18.	
19.			\$	-	19.	
20.			\$	-	20.	
	Total	175	\$	605		
		Total Travel Cost:	\$	605.00		

	Itemized Equipment C	Cost (9b)				
	Please provide an itemized "equipment" cost estimate for a	l equipment	cost applic	able to each ta	sk	
	Equipment (9b)					
	Type of Equipment	Quantity	Units	Unit Cost \$		Total \$
1.	Bike Helmets	120	each	\$10	\$	1,200.00
2.	Chalk	12	Boxes	\$20	\$	240.00
3.	Rodeo Supplies (cones, signs, storage equipment, etc.)	1	NA	\$500	\$	500.00
4.	Bike Repair Stand	2	Each	\$150	\$	300.00
5.	Bike Repair Tool Kit	2	Each	\$250	\$	500.00
6.					\$	
7.					\$	
8,					\$	-
9,					\$	-
10.					\$	-
11.					\$	-
12.					\$	-
13.					\$	1
14,	_				\$	
15.					\$	-
16.					\$	-
17.					\$	
18.	•				\$	-
19.					\$	
20.					\$	-
	Tota	l: 137		\$930	\$	2,740.00
			Total Equ	ipment Cost:	\$	2,740.00

	Itemized Supplies/Material	s Cost (9	c)			
	Please provide an Itemized "supplies/materials" cost estimate for		nt cost ap	plicable to eac	h tasi	
	Supplies/Materials (9c)					
	Type of Supplies/Materials	Quantity	Units	Unit Cost \$		Total \$
1. SI	hop Supplies for Bike Fleet and Equipment Maintenance	1	NA	\$2,500	\$	2,500.00
2. Pr	inting for Banners and Flyers	1	NA	\$1,000	\$	1,000.00
3.		Ì		İ	\$	
4.					\$	
5.					\$	-
6.					\$	-
7.					\$	-
8.					\$	-
9.					\$	-
10.					\$	
11.					\$	-
12.	,				\$	-
13.					\$	-
14.					\$	-
15.					\$	-
16.					\$	-
17.					\$	-
18.					\$	-
19.					\$	-
20.					\$	
	Total:	2		\$3,500	\$	3,500.00
		Total Su	pplies/Ma	terials Cost:	\$	3,500.00

	Itemized Incentives Co					
	Please provide an itemized "incentives" cost estimate for all	incentives o	ost applic	able to each ta	sk	
	Incentives (9d)					
	Type of Incentives	Quantity	Units	Unit Cost \$		Total \$
1.	Bike Helmets	48	Ea	\$10	\$	480,00
2.					\$	
3.]	\$	+
4.					\$	<u>-</u>
5.					\$	
6.					\$!
7.					\$	-
8.					\$	-
9.					\$	-
10.					\$	-
11.				l	\$	-
12.					\$	-
13.					\$	-
14.					\$	-
15.					\$	_
16.					\$	-
17.					\$	-
18.					\$	-
19.					\$	
20.					\$	-
	Total:	48		\$10	\$	480.00
		······	Total Inc	entives Cost:	\$	480.00

					osts (9e)	Itemized Other Direct Co	
			to each task	applicable	ther costs a	Please provide an itemized "other" cost estimate for all	
			·			Other Direct Costs (9e	
		Total \$	Unit Cost \$	Units	Quantity	Type of Other Direct Costs	
1. SF Study Ce	L	3,519.73	\$ \$3,520	N/A	1	YMCA of San Francisco Association Fee	1.
2.		-	\$				2.
3.		-	\$ 1				3.
4.		_	\$				4.
5.	L		\$			·	5.
6.		· -	\$				6,
7.		. - .	\$				7.
8.		-	\$				8.
9.		- '	\$				9.
0.		-	\$				10.
1.		-	\$				11.
2.	7	,	\$				12.
3.		-	\$				13.
4.			\$				14.
5.		-	\$ 				15.
6.		-	\$				16.
7.	_	-	\$ 			The second secon	17.
8.	<u> </u>	-	\$				18.
9.	<u> </u>	-	\$			· · · · · · · · · · · · · · · · · · ·	19.
0.	_ 2	-	\$ 				20.
	L	3,519.73	\$ \$3,520		1	Total:	

	Itemized Other Direct Costs (9f)										
	Please provide an itemized "other direct" cost estimate for a	III other cos	sts applical	ole to each tasl	(
	Other Direct Costs (9f)										
	Type of Other Direct Costs	Quantity	Units	Unit Cost \$		Total \$					
1.	SF Study Center fiscal intermediary fee - 11% of total costs	1	1	\$5,918	\$	5,918.18					
2.					\$	-					
3.					\$	-					
4.					\$	-					
5.	•				\$	-					
6.					\$						
7.					\$	-					
8.					\$	-					
9,					\$	-					
10.					· \$	-					
11.					\$	-					
12.					\$	-					
13.					\$						
14.					\$						
15.					\$	-					
16.					\$						
17.					\$	-					
18.					\$	-					
19.	,				\$	•					
20.					\$	-					
<u></u>	Total:	1		\$5,918	\$	5,918.18					
		T	otal Other	Direct Cost:	\$	5,918.18					

			TASK "H" DETA	AIL.					
1	rask Name (5a):	Safe Passage - Integrate "S	afe Passage" into SRTS ne	ighborhood p	oject				
Task	Summary (5b):	Manage expansion of Safe Passa permanent morning shift of poste				nd Bayview neighborhoods. Implement ants are walking to school			
Tas	k Schedule (5c):	Start Date : Sep-2017		End Date:	Aug-2019				
			Activities and Delivera	bles:					
		Activities (6a):				erables (6b):			
1.	Coordinate init	ial meetings with interested ne	eighborhood leaders	meet with neighborhood leaders from at least 2 SF neighborhoods					
2.	Assist with dev	velopment of neighborhood mo	odel	Development of model will include outreach plan, how to implement 3-pronged approach, and execution of model plan					
3.	Provide techni	cal assistance for implementa	tion	Share best pra documents	actices, introdu	ce consultants, share relevant			
4.	Sponsor Perso	onal Safety Trainings		Sponsor 30 pe	ersonal safety t	rainings			
5.		data on morning shift needs, ongo erformance measures	oing data collection for program		ecute baseline da neasure program	ata survey, develop and execute ongoing performance			
6.	Recruit Voluntee	ers		Recruit 10 dally passage route	corner captains	for morning shifts along the safe			
7.	Train Volunteers	}	,	Provide at least	6 personal safet	y trainings to volunteers			
8.	Morning Shift Pr	ogram Development, Implementa	tion, and Execution	Staff will develop morning shift program, including coordination with partners and area schools, as well as execution of scheduled volunteers during the morning shifts.					
. 9,	9.								
10.									
			Staff Costs:						
	•	Staff Title (7a):		Staff Hours (7b)	Rate Per Hour (7c)	Total \$			
Party 1 -	Executive Direct	or	,-	1,764	\$36.10	\$ 63,680.40			
	Program Directo	······································		1,864	\$31.25	\$ 58,250.00			
	Volunteer Coord	inator		2,184	\$24.03	\$ 52,481.52			
Party 4 -						-			
Party 5 - Party 6 -	,					\$ - \$ -			
raity 6 -				Subtotal	L Party Costs (6d):	<u> </u>			
-					direct Costs (6e):				
					Staff Costs (6f):	1			
This task a	and associated b	udget will be included as contractu	Task Notes (8): ual services with SF Study Cente	er as fiscal interm	ediary.				
			Other Costs:						
You wi	ill not be able to		totals for each "Other Costs" o		elow will auton	natically calculate from information			
				Travel (9a): Equipment (9b):	<u> </u>				
	Supplies/Materials								
	Itemized "Other Costs" Section			Incentives (9d):					
				Other I	Direct Costs (9e):				
					" " (9f):				
	····			Total O	ther Costs (9g):	 			
				TASK GRAN	D TOTAL (10g):	\$ 273,517.23			

				Task "	<u>'H'</u>
	Itemized Trav	vel Cost	(9a)		
Please prov	ide an itemized "travel" cost estima	ite for all tr	avel costs applicable	to each task	
	Travel	(9a)			
T:	ype of Travel		Expense/Quantity	Total \$	
1.					
2.					
3,	•			\$	-
4.				\$	-
5.				\$	-
6,				\$	-
7.				\$	-
8.				\$	-
9.	•			\$	-
10.				\$	_
11.				\$	-
12.				\$	-
13.				\$	-
14.				\$	-
15.				\$	
16.				\$	-
17.				\$	-
18.				\$	-
19.				\$	-
20.				\$	-
		Total	0	\$	_
			Total Travel Cost:	.\$	-

J	Itemiz	zed Equipment Co	ost (9b)			_	
1	. Please provide an itemized "equipmer	nt" cost estimate for all e	equipment o	ost applic	able to each ta	sk _	
]		Equipment (9b)		_			
1	Type of Equipment		Quantity	Units	Unit Cost \$	Т	otal \$
	1.						
	2.						
1	3.					\$	-
1	4.					\$	
]	5.					\$	-
1	6.					\$	-
1	7.					\$	-
1	8.					\$	-
1	9.					\$	-
1	10.					\$	-
	11.					\$	-
	12.					\$	-
]	13.					\$	
	14.					\$	
	15.	_				\$.	-
1	16.					\$	-
	17.					\$	-
	18.					\$	
1	19.					\$	-
	20.					\$	-
]		Total:	0		-\$0	\$	-
1			7	otal Equ	ipment Cost:	\$	_

Itemized Supplies/Materials Cost (9c)										
Please provide an itemized "supplies/materials" cost	estimate for	all equipme	nt cost ap	plicable to eac	h task					
Supplies/N	lateriais (9c)									
Type of Supplies/Materials		Quantity	Units	Unit Cost \$	Total \$					
1.										
2.										
3.					\$	-				
4.					\$	~				
5.					\$	-				
6.				·	\$	-				
7.					\$	-				
8					\$	-				
9.					\$	-				
10.					\$	-				
11.					\$	-				
12.					\$	-				
13,					\$	-				
14.					\$	-				
15.					\$	-				
16.					\$	-				
17.					\$	-				
18.					\$	-				
19.		· .			\$	Ξ				
20.					\$	-				
	Total:	0		\$0	\$	-				
		Total Su	pplies/Ma	terials Cost:	\$	-				

	Itemized Incentives Co	st (9d)			
	Please provide an itemized "incentives" cost estimate for all	incentives c	ost applic	able to each ta	sk
	Incentives (9d)				
	Type of Incentives	Quantity	Units	Unit Cost \$	Total \$
1.					
2.					
3.					\$ -
4.					\$ -
5.					\$ -
6.					\$
7.					\$
8.	·				\$ -
9.					\$ -
10.					\$ -
11.					\$ -
12.					\$ -
13.					\$ -
14.					
15.					55
16.					\$ -
17.					\$ -
18.					\$ -
19.					\$ -
20.			****		\$ -
	Total:	0		\$0	\$ -
			Total Ince	entives Cost:	\$ -

-	Itemized Other Direct	Costs (9e)		**********	*******	···			
	Please provide an itemized "other" cost estimate for a			to each task			l t		
	Other Direct Costs (9e)					l		
	Type of Other Direct Costs	Quantity	Units	Unit Cost \$		Total \$] [
1.	Personal Safety Trainings	36		\$2,000	\$	72,000.00		1.	Study Center
2.					\$			2.	
3.					\$	-		3.	
4.					\$	-		4.	
5.					\$	-	[5.	
6.					\$			6.	
7.					\$			7.	
8.					\$			8.	
9.					\$			9.	
10.					\$	-		10.	
11.					\$	-		11.	
12.	·				\$	-		12.	
13.					\$	-	1 [13.	
14.					\$	-	l	14.	
15.					\$	-	l Î	15.	
16.					\$	-		16.	
17.					\$	-		17.	
18,					\$	-	1 [18,	
19.					\$	-	1 [19.	
20.					\$	-	i ſ	20.	
	Tot	al: 36		\$2,000	\$	72,000.00			
		T	otal Othe	r Direct Cost:	\$	72,000.00	ΙГ		

	Itemized Other Direct Costs (9f)										
	Please provide an itemized "other direct" cost estimate for a	all other cos	ts applical	ole to each tasl	,						
	Other Direct Costs (9f)	l									
	Type of Other Direct Costs	Quantity	Units	Unit Cost \$		Total \$					
1.	Study Center fiscal intermediary fee - 11% of subcontract	1	1	\$27,105	\$	27,105.31					
2.					\$	<u> </u>					
3.					\$	-					
4.					\$	-					
5.					\$	-					
6.					\$						
7.					\$	-					
8.					\$						
9.					\$	-					
10.					\$						
11.					\$	-					
12.					\$	-					
13.					\$	7					
14.					\$						
15.					\$						
16.					\$	-					
17.					\$						
18.					\$	-					
19.					\$	-					
20.					\$	-					
	Total:	1		\$27,105	\$	27,105.31					
		Т	otal Other	Direct Cost:	\$	27,105.31					

TASK "I" DETAIL									
T	ask Name (5a): Walk SF - Launch "City Street Investigators" curricula	a with aftersch	ool programs						
Task	Summary (5b): Incorporate City Street Investigators curricula with afterschool pr	ograms of particip	ating Safe Route	s schools					
Task	Schedule (5c): Start Date : Sep-2017	End Date:	Aug-2019						
	Activities and Deliver	ables:							
	Activities (6a):		Delive	erables (6b):					
1.	SRTS National Center and California SRTS Technical Assistance	Regularly updated curriculum with Vision Zero integrated, and shared publicly on SF SRTS website							
	Plan and coordinate curriculum implementation with leadership/site coordinators of SFUSD's after school programs	2 week curricu schools	ılum implement	ed at 35 participating SRTS					
	Use photo-voice to document implementation of curriculum conducted by each collaborating after school partner	30 completed	video-voice pro	jects					
4.	Evaluate curriculum by each collaborating after school partner			by every instructor, at least semi- feedback into curriculum					
5.									
6.									
7.									
8.									
9.	-								
10.									
	Staff Costs:								
Staff Title (7a): Staff Hours (7b)				Total \$					
Party 1 -	Family & Schools Program Coordinator #1	177	\$41.00	\$ 7,273.20					
Party 2 -	Family & Schools Program Coordinator #2	2,782	\$41.00	\$ 114,062.00					
Party 3 -				\$					
Party 4 -				\$ -					
Party 5 -				\$ -					
Party 6 -	100			\$ -					
		Subtotal	Party Costs (6d):	\$ 121,335.20					
		Inc	direct Costs (6e):						
		Total	Staff Costs (6f):	\$ 121,335.20					
	Task Notes (8):								
i nis task a	and associated budget will be included as contractual services with SF Study Cent	er as tiscal interm	ediary.						
	Other Costs:								
You wi	ll not be able to fill in the following items. The totals for each "Other Costs"		pelow will autom	atically calculate from information					
	entered in the itemized other	LUSIS SECTION:	Travel (9a):	\$					
	To fill out an itemized cost for each "Other Cost", click below:		Equipment (9b):						
		Supplie	es/Materials (9c):						
	Itemized "Other Costs" Section Incentives (9d): \$								
		Other I	Direct Costs (9e):						
			" " (9f):						
		ther Costs (9g):							
			ID TOTAL (10g):	\$ 140,259.42					
		I AUR UNAN	~ 1017F (108).	Ψ 140,239.42					

			Tas	k "I" Ot	her C	costs:
	Itemized Travel Cost		,			
Please provide an itemized "	travel" cost estimate for all t	ravel costs applicable	to each task			
	Travel (9a)					
Type of Travel		Expense/Quantity	Total \$			
1.			\$	-	1.	Bushnell Ve
2.			\$		2.	. Camera f
3.			\$		3.	
4.			\$	-	4.	.]
5.			\$	-	5.	
6.			\$	-	6.	
7.			\$		7.	
8.			\$		8.	
9.			\$	-	9.	
10.			\$	-	10.	
11.			\$		11.	
12.			\$		12.	
13.			\$		13.	
14.			\$.	-	14.	
15.			\$	-	15.	
16.			\$		16.	
17.			\$		17.	
18.			\$		18,	
19.			\$	-	19.	
20.			\$	-	20.	
	Total	0	\$	-		<u> </u>
	***************************************	Total Travel Cost:	\$	-		

	Itemized Equipment Co	ost (9b)				
	Please provide an Itemized "equipment" cost estimate for all	equipment (cost applic	able to each ta	sk	
	Equipment (9b)					
	Type of Equipment	Quantity	Units	Unit Cost \$		Total \$
1.	Bushnell Velocity Speed Gun	30	2	\$80	\$	2,400.00
2.	Camera for photovoice	2	1	\$500	\$	1,000.00
3.					\$	-
4.					\$	-
5.					\$	-
6.					\$	-
7.					\$	-
8.					\$	-
9.					\$	-
10.					\$	-
11.					\$	-
12.					\$	-
13.					\$	
14.					\$	
15.					\$	-
16.					\$	-
17.					\$	-
18.					\$	-
19.					\$	-
20.					\$	-
	Total:	32		\$580	\$	3,400.00
			Total Equ	ipment Cost:	\$	3,400.00

	Itemized Supplies/Material	s Cost (9	c)			
	Please provide an itemized "supplies/materials" cost estimate fo	r all equipme	nt cost ap	plicable to eac	h tasl	(
	Supplies/Materials (9c)				
	Type of Supplies/Materials	Quantity	Units	Unit Cost \$	<u></u>	Total \$
1.	clipboards	2	24	\$32	\$	63.7
2.	Prints for photovoice	300	1	\$5	\$	1,500.0
3.					\$	<u>-</u>
4.					\$	
5.					\$	-
6.					\$	-
. 7.					\$	-
8.					\$.	-
9.					\$	-
10.					\$	-
11.					\$	-
12.					\$	-
13.	·				\$	-
14.			***************************************	,,,,,,,,,,,,,,,,,,,,,,,,,,,,,,,,,,,,,,,	\$	-
15.					\$	-
16.					\$	-
17.					\$	-
18.					\$	_
19.					\$	-
20.					\$	· -
	Total:	302		\$37	\$	1,563.7
		Total Su	pplies/Ma	terials Cost:	\$	1,563.7

	Itemized Incentives Co	ost (9d)				
	Please provide an itemized "incentives" cost estimate for all	incentives o	ost applic	able to each tas	k	
	Incentives (9d)					
	Type of Incentives	Quantity	Units	Unit Cost \$	To	otal \$
1.					\$	-
2.					\$	
3.					\$	-
4.					\$	_
5.					\$	_
6.					\$	
7.					\$	
8.					\$	-
9.					\$	
10.				İ	\$	-
11.					\$	-
12.					\$	-
13.					\$	
14.					\$	
15.					\$	-
16.					\$	-
17.					\$	-
18.					\$	-
19.					\$	-
20.					\$	-
	Total:	0		\$0	\$	
			Total Inc	entives Cost:	\$	-

					 Task "I"	Otner	Costs:
	Itemized Other Direct C					L	
	Please provide an itemized "other" cost estimate for all		applicable	to each task			
	Other Direct Costs (9e				 		
	Type of Other Direct Costs	Quantity	Units	Unit Cost \$	Total \$	L	
1.					\$ -	L	1. Study Cente
2.					\$ -	L	2.
3.					\$ -		3.
4.					\$ -		4.
5.					\$ -		5.
6.					\$ 		6.
7.					\$ -	L	7.
8.					\$ _		8.
9.					\$ -		9.
10.					\$ -		10.
11.					\$ -		11.
12.					\$ -		12.
13.					\$ -		13.
14.					\$ -		14.
15.					\$ -		15.
16.					\$ 		16.
17.					\$ -		17.
18,					\$ 		18.
19.	· · · · · · · · · · · · · · · · · · ·				\$ -		19.
20.					\$ -		20.
	Total:	0			\$ -		
		T	otal Other	Direct Cost:	\$ _		

	Itemized Other Direct Costs (9f)								
	Please provide an itemized "other direct" cost estimate for a	III other cos	ts applical	ole to each tasi	(
	Other Direct Costs (9f)								
L	Type of Other Direct Costs	Quantity	Units	Unit Cost \$		Total \$			
1.	Study Center fiscal intermediary fee - 11% of subcontract	. 1	1	\$13,961	\$	13,960.53			
2.	•				\$	-			
3.					\$	-			
4.					\$				
5.					\$	-			
6.					\$	-			
7.					\$	-			
8.					\$	-			
9.					\$	-			
10.					\$	-			
11.					\$-	-			
12.					\$	-			
13.					\$	-			
14.					\$				
15.					\$	-			
16.					\$	-			
17.					\$	-			
18.					\$	-			
19.					\$	-			
20.					\$	-			
	Total:	- 1		\$13,961	\$	13,960,53			
		T-	otal Other	Direct Cost:	\$	13,960.53			

	TASK "J" DETAIL								
T	Task Name (5a):	Ybike - Offer Bike PE in 4 middle and	2 high schools						
Task	Summary (5b):	2 Week PE Programs at 4 Middle and 2 High	school Sites						
Tasi	k Schedule (5c):	Start Date : Sep-2017		End Date:	Aug-2019				
		Act	ivities and Delivera	bles:					
		Activities (6a):			Delive	erables (6b):			
1.	Lead PE Classe	s at Participating Schools		Attendance, Pre Neighborhood гі		s, Student Surveys, Inc	structor Surveys,		
2.	Lead Neighborh	ood Ride Days on School Site or in Presidio		Attendance, Nie	ghborhood Ride I	Мар			
3.	Maintain Bikes f	or School Sites that have their own fleet.		Maintenance Re	ecords				
4.									
5.									
6.									
7.									
8.									
9.		,							
10.									
	Staff Costs:								
		Staff Title (7a):		Staff Hours (7b)	Rate Per Hour (7c)	Total	\$		
Party 1 -	YBike Director			1,680	\$37.00	\$	62,160.00		
Party 2 -	P.E. Program C	oordinator		2,080	\$29.83	\$	62,046.40		
Party 3 -	Operations Coo	rdinator		2,080	\$29.83	\$	62,046.40		
Party 4 -	P.E. Lead Staff			1,760	\$25.06	\$	44,105.60		
Party 5 -	P.E. Staff			1,100	\$18.46	\$	20,306.00		
Party 6 -	P.E. Staff			1,100	\$18.46	\$	20,306.00		
Party 7 -	P.E. Staff			1,100	\$18.46	\$	20,306.00		
				Subtotal	Party Costs (6d):	\$	291,276.40		
				Fring	e Benefits Costs:				
				Total	Staff Costs (6f):	\$	291,276.40		
			Task Notes (8):						
This task	and associated b	udget will be included as contractual services	with SF Study Cente	r as fiscal interm	ediary.				
<u> </u>			Other Costs:						
You w	'iii not be able to	o fill in the following items. The totals for e entered in t	ach "Other Costs" o the Itemized other c						
	To fill	out an itemized cost for each "Other Cost" click below:	,		Travel (9a):		5,296.00		
		click below:			Equipment (9b):		4,600.00		
Itemized "Other Costs" Section Supplies/Materials (5,000.00		
					Incentives (9d):		-		
Other Direct Costs (9							21,432.07		
				L	" " (9f):		36,036.49		
					ther Costs (9g):		72,364.56		
		ID TOTAL (10g):	\$	363,640.96					

		Task "	J" Other (Costs:
Itemized Travel	Cost (9a)			
Please provide an itemized "travel" cost estimate fo		to each task		
Travel (9a)				
Type of Travel	Expense/Quantity	Total \$	-	,
1. Van + Trailers dropoff/pickup at school sites — Mileage (60¢/mi)	660	7		. Bike Helme
2. Van & Trailer Maintenance	1250/year	\$ 2,50)0 2	. Reflective V
3. Van & Bus Fuel	100/mo	\$ 2,40	0 3	. Chalk
4.		\$	- 4	. Bike Repair
5.		\$	- 5	. Bike Repair
6.		\$	- 6	· -
7.		\$	- 7	
8.		\$	- 8	
9.		\$	- 9	
10.		\$	- 10	
11.		\$	- 11	
12.		\$	- 12	
13.		\$.	- 13	
14.		\$	- 14	
15.		\$	- 15	
16.		\$	- 16	
17.		\$	- 17	
18.		\$	- 18	
19.		\$	- 19	
20.		\$	- 20	
	Total 660	\$ 5,29		
	Total Travel Cost	\$ 5,296.0	0	

	Itemized Equipment Co	ost (9b)				
	Please provide an itemized "equipment" cost estimate for all	equipment	cost applic	able to each ta	sk	
	Equipment (9b)					
L	Type of Equipment	Quantity	Units	Unit Cost \$		Total \$
1.	Bike_Helmets	200	Each	\$10	\$	2,000.00
2.	Reflective Vests	80	Each	\$20	\$	1,600.00
3.	Chalk	10	Boxes	\$20	\$	200,00
4.	Bike Repair Stand	2	Each	\$150	\$	300.00
5.	Bike Repair Tool Kit	2	Each	\$250	\$	500,00
6.					\$	-
7.					\$	-
8.					\$	-
9,					\$	-
10.					\$	-
11.					\$	-
12.					\$	_
13,			,		\$	
14.					\$	
15.					\$	-
16.					\$	-
17.					\$	_
18.					\$	-
19.					\$	-
20.					\$	-
	Total:	294		\$450	\$	4,600.00
			Total Equ	ipment Cost:	\$	4,600.00

Itemized Supplies/N	laterial	s Cost (9	c)			
Please provide an Itemized "supplies/materials" cost es	timate for	all equipme	nt cost ap	plicable to eac	h tas	k
Supplies/Mat	erials (9c)					
Type of Supplies/Materials		Quantity	Units	Unit Cost \$		Total \$
Shop Supplies for Bike Fleet and Equipment Maintenance		1	NA	\$4,500	\$	4,500.00
Printing - Curricula, Handouts, Tests, Surveys, etc.		1	NA	\$500	\$	500,00
3.					\$	· · · -
4.					\$	•
5.					\$	-
6.					\$	-
7.					\$	· -
8.					\$	-
9.					\$	-
10.					\$	· -
11.					\$	-
12.					\$	-
13.					\$	` -
14.				ļ	\$	-
15.					\$	-
16.					\$	-
17.					\$	-
18.					\$	-
19.					\$	-
20.					\$	· -
	Total:	2		\$5,000	\$	5,000.00
	aterials Cost:	\$	5,000.00			

	Itemized Incentives Co	st (9d)				
	Please provide an itemized "incentives" cost estimate for all i	ncentives o	ost applic	able to each tas	k	
	Incentives (9d)					
	Type of Incentives	Quantity	Units	Unit Cost \$	T	otal \$
1.					\$	-
2.					\$	-
3.					\$	-
4.					\$	-
5.					\$	-
6.					\$	
7.					\$	·
8.					\$	-
9.					\$	-
10.	·				\$	-
11.					\$	-
12.					\$	-
13.					\$	-
14.					\$	-
15.					\$	-
16.					\$	
17.					\$	-
18.					. \$	-
19.					\$	-
20.					\$	
	Total:	0		\$0	\$	-
40			Total Inc	entives Cost:	\$	-

Page 33 of 43

					Task "J"	Oth	er C	osts:
	Itemized Other Direct Co	osts (9e)						
	Please provide an Itemized "other" cost estimate for all o	ther costs	applicable	to each task				
	Other Direct Costs (9e))						
	Type of Other Direct Costs	Quantity	Units	Unit Cost \$	Total \$			
1.	YMCA of San Francisco Association Fee	1	NA	\$21,432	\$ 21,432.07		1.	Study Cente
2.					\$ -		2.	
3.					\$ 		3.	
4.					\$ -		4.	
5.					\$ 		5.	
6.	·				\$ -		6.	
7.					\$ -		7.	
8.					\$ -		8.	
9.					\$ -		9.	
10.					\$		10.	
11.					\$ 		11.	
12.					\$ -		12.	
13.					\$		13.	
14.					\$ -		14.	
15.					\$ -		15.	
16.					\$ -		16.	
17.					\$ -		17.	
18.	-				\$ -		18.	
19.					\$ -		19.	
20.					\$ -		20.	
	Total:	1		\$21,432	\$ 21,432.07			
		\$ 21,432,07						

	Itemized Other Direct Costs (9f)									
	Please provide an itemized "other direct" cost estimate for all other costs applicable to each task									
	Other Direct Costs (9f)									
	Type of Other Direct Costs	Quantity	Units	Unit Cost \$		Total \$				
1.	Study Center fiscal intermediary fee - 11% of subcontract	1	1	\$36,036	\$	36,036.49				
2.					\$	-				
3.					\$	-				
4.					\$					
5.					65	-				
6.					\$					
7.					\$	-				
8.					\$	-				
9.					\$	-				
10.					\$	-				
11.					\$	-				
12.		•			\$	-				
13.					\$	-				
14.					\$					
15.					\$	-				
16.	-				\$	-				
17.					\$	-				
18.					\$	-				
19.					\$	-				
20.					\$	-				
	Total;	1		\$36,036	\$	36,036.49				
		T	otal Other	Direct Cost:	\$	36,036.49				

	TASK "K" DETAIL								
Т	ask Name (5a):	SFMTA - Conduct walk/bike audits at 4 s	chools						
Task	Summary (5b):	This task shall complete up to 2 walking audits a or bicycle to school. These schools shall be ident Francisco's Safe Routes to Schools partnership. encourage students to walk and bicycle to schoo	tified in coordination This task shall ad	on with non-infra	structure progran	nming and in consultation with San			
Task	Schedule (5c):	Start Date : Sep-2017		End Date:	Aug-2017				
		Activit	ies and Deliveral	oles:					
		Activities (6a):				potential engineering			
1.	Perform four w	alking audits at selected schools		improvements	to improve sch	ool safety for children walking and			
2.		stribute four walk and roll to school maps at alk and Roll to School Day				aps and walking and bicycling t walking audit schools			
3.									
4.									
5.						:			
6.									
7.									
8.									
9.									
10.		and the second s	7.						
			Staff Costs:						
Staff Title (7a): Staff Title (7a): Hours (7b) Per Hour (7c)									
Party 1 -	Planner II			320	\$126.03	\$ 40,329.60			
Party 2 -	Planner III			65	\$146.99	\$ 9,554.35			
Party 3 -						\$ -			
Party 4 -						\$ -			
Party 5 -						\$ -			
Party 6 -						\$ -			
					Party Costs (6d):	\$ 49,883.95			
		·			direct Costs (6e):				
				Total	Staff Costs (6f):	\$ 49,883.95			
	Task Notes (8):								
			Other Costs:						
You w			"Other Costs" o itemized other o			atically calculate from information			
	To fill	out an itemized cost for each "Other Cost", click below:		·	Travel (9a): Equipment (9b):				
l	i/ lte	mized "Other Costs" Section		Suppli	es/Materials (9c):				
l	<u> </u>				Incentives (9d):				
l				Other I	Direct Costs (9e):				
1					" " (9f):				
				Total O	ther Costs (9g):	\$ -			
				TASK GRAN	ID TOTAL (10g):	\$ 49,883.95			

•				Task "K"
Itemized	Travel Cost	(9a)		
Please provide an itemized "travel" cost			to each task	
	Travel (9a)			•
Type of Travel		Expense/Quantity	Total	i \$
1.			\$	-
2.			\$	
3.			\$	_
4.			\$	-
5.			\$	-
6.			\$	-
7.			\$	_
8.			\$	
9.		-	\$	-
10.			\$	-
11.			\$	-
12.			\$	-
13.			\$	-
14.			\$	-
15.			\$	-
16.			\$	_
17.			\$	-
18.			\$	-
19.			\$	-
20.			\$	-
	Total	0	\$	-
		Total Travel Cost:	\$	-

1		Itemized Equipment Co	ost (9b)				
4		Please provide an itemized "equipment" cost estimate for all		ost applica	able to each ta	sk	
1		Equipment (9b)	equipment	- cot applied	able to each ta	···	
1		Type of Equipment	Quantity	Units	Unit Cost \$	Total \$	
1			Quantity	Units	Unit Cost 3	\$	
4		1.				\$	<u> </u>
4		2.				\$	
4		3.		-			
4	-	4.				\$	
4		5.				\$	<u> </u>
4		6.				\$	<u> </u>
4		7.				\$.	<u> </u>
4		8.			· · · · · · · · · · · · · · · · · · ·	\$	
1		9.				\$	
1		10.				\$.	
Ŀ		11.				\$	
l		12.				\$	
		13.				\$	_ 7
		14.				\$	_
		15.				\$	-
1		16.		_		\$	-
1		17.				\$	-
7		18.				\$	-
1		19.				\$	·
1		20.				\$	-
1		Total:	0		\$0	\$	-
1	,			Total Equi	ipment Cost:	\$	-

	Itemized Supplies/Materia				
Plea	se provide an Itemized "supplies/materials" cost estimate fo	r all equipme	ent cost ap	plicable to eac	h task
	Supplies/Materials (9c	}			
	Type of Supplies/Materials	Quantity	Units	Unit Cost \$	Total \$
1.					\$ -
2.					\$
3.					\$ -
4.					\$ -
5.					\$ -
6.					\$ -
7.					\$ -
8.					\$ -
9.					\$ -
10.					\$ -
11.		1			\$
12.					\$
13.					\$ -
14.					\$ -
15.					\$ -
16.					\$ -
17.					\$ -
18.					\$ -
19.					\$ -
20.					\$ -
	, Total:	0		\$0	\$ -
		Total Su	pplies/Ma	terials Cost:	\$ -

	Itemized Incentives Co				
	Please provide an itemized "incentives" cost estimate for all	ncentives c	ost applic	able to each tas	k
	Incentives (9d)				
	Type of Incentives	Quantity	Units	Unit Cost \$	Total \$
1.					\$ -
2.					\$ -
3.					\$ -
4.					\$
5.					\$ -
6.					\$
7.					\$
8.					\$
9.	•				\$
10.					\$
11.					\$
12.					\$.
13.					\$.
14.					\$ -
15.					\$
16.					\$
17.					s .
18.					\$ -
19.					\$ -
20.					\$
	Total:	0		\$0	\$ -
			Total Inc	entives Cost:	\$ -

					Tasl	ς "Κ'	' Othe	r C	osts:
	Itemized Other Direct C	osts (9e)							
	Please provide an Itemized "other" cost estimate for all	other costs	applicable	to each task			1 1		
	Other Direct Costs (9e)					1 1		
	Type of Other Direct Costs	Quantity	Units	Unit Cost \$	Total	\$	1 i		
1.					\$	-] [1.	
2.					\$	-] [2.	
3.					\$	-	1 [3.	
4.					\$.	-	1 [4.	
5.					\$	-	1 [5,	
6.					\$	-	1 [6.	
7.					\$	-	1 1	7.	
8.					\$	-	1 1	8.	
9.					\$	-	1 1	9.	
10.					\$	-	1 1	10.	
11.					\$.	-	1 [11.	
12.					\$	-	1 [12.	
13.					\$	-	1 [13.	
14.	·				\$	-] [14.	
15.					\$	-] [15.	
16.					\$	-	1 [16.	
17.					\$	-	1 [17.	
18.					\$	-	l	18,	
19.	·				\$	-	i i	19.	
20.					\$	-] [20.	
	Total:	0 -		\$0	*] [
		Т	otal Other	Direct Cost:	\$	-] [

	Itemized Other Direct C					
L	Please provide an Itemized "other direct" cost estimate for a		ts applica	ble to each tasi	ζ	
	Other Direct Costs (9f)	1				
L.,	Type of Other Direct Costs	Quantity	Units	Unit Cost \$	Total \$	
1.					\$	-
2.					\$	-
3.					\$	_
4.					\$	-
5,					\$	-
6.					\$	-
7.					\$	-
8.					\$	-
9.			-		.\$	-
10.		-			\$	-
11.					\$	-
12.					\$	-
13.					\$	-
14.					\$	
15.					\$	٠.
16.					\$	-
17.					\$	-
18,					\$	-
19.					\$	-
20.					\$	-
	Total:	0		\$0	\$	_
		To	tal Other	Direct Cost:	\$	-

		TASK "L" DETA	AIL						
7	Гask Name (5a):	SFUSD - Implement SRTS elements of SFUSD Wellner	s Policy and V	'ision Zero Re	solutions				
Task	s Summary (5b):	Coordinate expansion of SRTS programs and strategies to all SF	USD schools in s	upport of Vision 2	Zero and Wellness Policies.				
Tasl	k Schedule (5c):	Start Date : Sep-2017	End Date:	Aug-2019					
		Activities and Deliver							
		Activities (6a):		Deliv	erables (6b):				
1.	Serve as SFU	SD representative at Safe Routes & Vision Zero meetings	Meeting minut	es, sign-in she	ets				
2.		JSD departments to coordinate transportation efforts in with Safe Routes partners	Emails, meetir	ng minutes					
3.	Develop SFUS transportation	SD communications materials related to school	Calendar, website, handbook, newsletters						
4.	Manage the in	stallation of school bike racks	Photos, list of	installations					
5.	Coordinate ou	treach and enrollment in Free Muni for Youth	Registration n	umbers					
6,		cture and crossing guard requests	List of request	s and outcome	s ,				
7.		ursue opportunities to increase SFUSD support for <i>Safe</i> on <i>Zero</i> initiatives	Emails, meetii	ng minutes					
8.			<u>.</u>						
9.									
10.									
		Staff Costs:							
		Staff Title (7a):	Staff Hours (7b)	Rate Per Hour (7c)	Total \$				
Party 1 -	SRTS program	Coordinator at SFUSD	4,160	\$39.40	\$ 163,920.00				
Party 2 -	Fringe Benefits		50%	\$163,920	\$ 81,960.00				
Party 3 -	SF Study Cente	r fiscal intermediary fee - 11% of total costs	11%	\$245,880	\$ 27,046.80				
Party 4 -					-				
Party 5 -					-				
Party 6 -				<u> </u>	-				
				Party Costs (6d):					
				nge Benefit Rate:	l				
		. Task Notes (8):	lotai	Staff Costs (6f):	\$ 272,926.80				
This task	and associated b	udget will be included as contractual services with SF Study Cent	er as fiscal interm	ediary.					
		Other Costs:							
You w	ill not be able to	fill in the following items. The totals for each "Other Costs" entered in the itemized other							
	To fill	out an itemized cost for each "Other Cost", click below:		Travel (9a):					
			Compile.	Equipment (9b):					
	lte	mized "Other Costs" Section	Supplie	es/Materials (9c): Incentives (9d):					
			Other !	Direct Costs (9e):					
			Other I	" " (9f):					
			Total O	ther Costs (9g):	•				
		**							
l			I AON GRAN	D TOTAL (10g):	\$ 272,926.80				

			Task "L"
	. Itemized Travel Cost	(9a)	
	Please provide an itemized "travel" cost estimate for all t	ravel costs applicable	to each task
	Travel (9a)		
	Type of Travel	Expense/Quantity	Total \$
1.			\$ -
2.			\$ -
3.	·		\$ -
4.			\$ -
5.			\$ -
6.			\$ -
7.			\$ -
8.			\$ -
9.	·		\$ -
10.			\$ -
11.			\$ -
12.			\$ -
13.			\$ -
14.			\$ -
15.			\$ -
16.			\$ -
17.			\$ -
18.			\$ -
19.			-
20.			\$ -
	Total	. 0	\$ -
		Total Travel Cost:	\$ -

	Itemized Equipn	nent Co	st (9b)				
Please pr	ovide an itemized "equipment" cost estima	te for all e	equipment o	ost applic	able to each ta	sk	
* .	Equipmer	it (9b)					
	Type of Equipment		Quantity	Units	Unit Cost \$	Total	\$
1.						\$	-
2.	· · · · · · · · · · · · · · · · · · ·					\$	-
3.						\$	-
4.						\$	-
5.						\$	-
6.						\$	-
7.						\$	-
8.						\$	-
9.						\$	-
10.		-				\$	-
11.						\$	
12.						\$	-
13.	•					\$	
14.	-					\$	
15.						\$	
16.						\$	-
17.						\$\$	-
18.						\$	-
19.						\$	
20.						\$	-
		Total:	0		\$0	\$	
			٦	Total Equ	ipment Cost:	\$	-

	Itemized Supplies/Material					
	Please provide an itemized "supplies/materials" cost estimate for	all equipme	nt cost ap	plicable to eac	h task	
	Supplies/Materials (9c)					
	Type of Supplies/Materials	Quantity	Units	Unit Cost \$	Total \$	
1.						_
2.					\$	-
3.					\$	-
4.					\$	-
5.					\$	-
6.					\$	-
7.					\$	-
8.					\$	-
9.					\$	-
10.					\$	-
11.					\$	-
12.					\$	-
13.					\$	-
14.					\$	-
15.			,		\$	-
16.					\$	-
17.	'				\$	-
18.					\$	-
19.					\$	-
20.	•				\$	-
	Total:	0		\$0	\$	-
		Total Su	pplies/Ma	terials Cost;	\$ -	_

	Itemized Incentives Co Please provide an Itemized "incentives" cost estimate for all i		4		
	Incentives (9d)	ncenuves c	ost applica	able to each tas	<u> </u>
	Type of Incentives	Quantity	Units	Unit Cost \$	Total \$
1.					\$ -
2.					\$ -
3.	,	·			\$ -
4.					\$ -
5.					\$ -
6.					\$
7.					\$
8.					\$ -
9.					\$ -
10.					\$ -
11.					\$ -
12.					\$ -
13.					\$
14.					\$
15.					\$ -
16.					\$ -
17.					\$ -
18.					\$ -
19.					\$ -
20.					\$ -
	. Total:	0		\$0	\$ -
			Total Inc	entives Cost:	\$ -

						ıask	L'	Othe	er C	Costs:
	Itemized Other Direct Co	osts (9e)								
	Please provide an Itemized "other" cost estimate for all o	ther costs	applicable	to each task]		
	Other Direct Costs (9e)							1		
	Type of Other Direct Costs	Quantity	Units	Unit Cost \$		Total \$]		
1.				,	\$		-	i i	1.	
2.					\$		-]	2.	
3.					\$	3	-]	3.	
4.	•				\$		-		4.	
5.					\$		-	1 1	5.	
6.					\$		-	1 1	6.	
7.					\$		-	1 1	7.	
8.					\$		-	1 1	8.	
9.					\$		-	1	9.	
10.				,	\$		-	1	10.	
11.					\$		-	1	11.	
12.	•				\$		-	1	12.	
13.					\$		-	1 1	13.	
14.					\$		-]	14.	
15.					\$		-	i i	15.	
16,					\$.		-	1	16.	
17.	· · · · · · · · · · · · · · · · · · ·				\$	*	-	1	17.	
18.					\$		-	1 1	18.	
19.					\$		_	1	19.	
20.					\$			1	20.	
	Total:	0		\$0	\$		_	1		L
		Te	otal Other	Direct Cost:	\$			1		

	Itemized Other Direct Costs (9f)									
	Please provide an itemized "other direct" cost estimate for all other costs applicable to each task									
	Other Direct Costs (9f)									
	Type of Other Direct Costs	Quantity	Units	Unit Cost \$	Total \$					
1.					\$ -					
2.					\$ -					
3,					\$ -					
4.			_		\$ -					
5.					\$ -					
6.	·				\$ -					
7.			_		\$ -					
8.					\$ -					
9.					\$ -					
10.					\$ -					
11.					\$ -					
12.					\$ -					
13.					\$					
14.					\$					
15.					\$ -					
16.					\$ -					
17.					\$ -					
18.					\$ -					
19.	,				\$ -					
20.					\$ -					
	Total:	0		\$0	\$ -					
		To	otal Other	Direct Cost:	\$ -					

	TASK "M" DETAIL								
. 7	ask Name (5a):	7-0 - 0-0							
Task	Summary (5b):								
Tasl	Schedule (5c): Start Date : Sep-2017	End Date:	Aug-2017						
	Activities and Deliver								
	Activities (6a):		Delive	erables (6b):					
1.									
2.									
3.									
4.									
5.									
10.									
	Staff Costs:								
	Staff Title (7a):	Staff Hours (7b)	Rate Per Hour (7c)	Total \$					
Party 1 -	Health Educator	2,080	\$47.71	\$ 99,236.80					
Party 2 -	Health Program Planner	4,160	\$46.44	\$ 193,190.40					
Party 3 -				\$ -					
Party 4 -				\$ -					
Party 5 -				\$ -					
Party 6 -		<u> </u>		\$					
			Party Costs (6d):						
			direct Costs (6e):						
			Staff Costs (6f):	\$ 438,640.80					
	Task Notes (8):								
	Other Costs:	···,	, ,,,,,,,,,,,,,,,,,,,,,,,,,,,,,,,,,,,,,						
You w	ill not be able to fill in the following items. The totals for each "Other Costs' entered in the itemized other								
	To fill out an itemized cost for each "Other Cost",	<u> </u>	Travel (9a):						
	click below:	Comment	Equipment (9b):						
	Itemized "Other Costs" Section	Suppli	es/Materials (9c): Incentives (9d):						
		Other							
	Other Direct Costs (9e): " " (9f):								
		Total O	ther Costs (9g):						
			ID TOTAL (10g):						
		.,	(. vg).	430,040.00					

			Task	"M"	Other	Costs:
If	temized Travel Cost	(9a)				
Please provide an itemized "tra	avel" cost estimate for all t	ravel costs applicable	to each task			
	Travel (9a)					
Type of Travel		Expense/Quantity	Total \$			
1.			\$	- [· [1.
2.			\$	-		2.
3.			\$	-		3.
4.			\$	- 1		4.
5.			\$	-1		5.
6.			\$	-		6.
7.			\$	-		7.
8.			\$	-		8.
9.			\$	-1		9.
10.			\$	-	1	0.
11.			\$	-	1	1.
12.			\$	-	1	2.
13.			\$	-	1	3.
14.			\$	-	1	4.
15.		-	\$	-	1	5.
16.			\$	-	1	6.
17.			\$	-	1	7.
18.			\$	-	1	8.
19.			\$	-	1	9.
20.			\$		2	.0.
	Total	0	\$	-		
		Total Travel Cost:	\$	-		

					_
Please provide an itemized "equipment" cost estimate for all	equipment	cost applic	able to each ta	sk	
Equipment (9b)					
Type of Equipment	Quantity	Units	Unit Cost \$	Total \$	
				\$.	-
				\$	-
				\$	-
				<i>(</i> 5	-
				\$	-
				\$	-
				\$.	-
				\$ -	-
				\$ -	-
				\$.	-
				\$	-
				\$	-
				\$	-
				\$	
·				\$ -	-
				\$	-
				\$	-
				\$ -	-
				\$	-
				\$	-
Total:	0		\$0	\$ -	-
		Total Equi	ipment Cost:	\$ -	
	Please provide an itemized "equipment" cost estimate for all Equipment (9b) Type of Equipment	Equipment (9b) Type of Equipment Quantity	Please provide an itemized "equipment" cost estimate for all equipment cost applic Equipment (9b) Type of Equipment Quantity Units Units	Please provide an itemized "equipment" cost estimate for all equipment cost applicable to each ta Equipment (9b) Type of Equipment Quantity Units Unit Cost \$	Please provide an itemized "equipment" cost estimate for all equipment cost applicable to each task Equipment Quantity Units Unit Cost \$ Total \$

Itemized Supplies Please provide an Itemized "supplies/materials" cost				nlinable to see	h took	
	Materials (9c)		nt cost ap	pricable to eac	ii task	_
Type of Supplies/Materials	naterials (50)	Quantity	Units	Unit Cost \$	Total \$	_
1,		Quantity	Oints	Offic Cost 3	10tdi 4	_
2.				,	\$	
3.				<u> </u>	\$	_
4.					\$	
5.				<u> </u>	\$	_
6.					\$	_
7. 1	-				\$	_
8.					\$	_
9.					\$	
0.					\$	
1.					\$	
2.					\$	
3.					\$	
4.					\$	
5.					\$	
6.			_		\$	
17.					\$	_
8.					\$	
9.					\$	
20.					\$	_
	Total:	0		\$0	\$	

	Itemized Incentives Co					
	Please provide an itemized "incentives" cost estimate for all	incentives c	ost applica	able to each tas	şk .	
	Incentives (9d)					
	Type of Incentives	Quantity	Units	Unit Cost \$	Total \$	
1.					\$	
2.					\$	-
3.					\$	-
4.					\$	-
5.					\$	-
6.					\$	
7.					\$	
8.					\$	-
9.					\$	-
10.					\$	-
11.					\$	-
12.	100000000000000000000000000000000000000				\$	-
13.					\$	-
14.	′				\$	-
15.					\$	-
16.					\$	-
17.					\$	-
18.					\$	-
19.					\$	-
20.					\$	-
I.,,,,	Total:	0		\$0	\$	-
			Total Inc	entives Cost:	\$	-

·					Task	"M	" Othe	er C	osts:
	Itemized Other Direct Co	osts (9e)							
	Please provide an Itemized "other" cost estimate for all o	ther costs	applicable	to each task			1 1		
	Other Direct Costs (9e						1 1		
	Type of Other Direct Costs	Quantity	Units	Unit Cost \$	Total \$] [
1.					\$	-] [1.	
2.					\$	-	l [2.	
3.					\$	-	1 1	3.	
4.					\$	-	1 [4.	
5.					\$	-	l	5.	
6.					\$.	-	1 [6.	
7.	,				\$	-	1 [7.	
8.					\$	-] [8.	
9.					\$	-	l f	9.	
10.					\$.	-	1 [10.	
11.					\$	-	l [11.	
12.					\$	-	1 [12.	
13.					\$	-	1 [13.	
14.					\$	-	l f	14.	
15.					\$	-	1 [15.	
16.					\$	-	1 [16.	
17.					\$	-	1 [17.	
18.					\$	-] [18.	
19.					\$	-	l [19.	
20.					\$	-] [20.	
	Total:	0		\$0	\$	_] [
		Т	otal Other	Direct Cost:	\$	-	1 [

	Itemized Other Direct Co	osts (9f)				
	Please provide an itemized "other direct" cost estimate for a	II other cos	ts applical	ole to each tasl		
	Other Direct Costs (9f)					
	Type of Other Direct Costs	Quantity	Units	Unit Cost \$	Total \$	
1.					\$	-
2.				-	\$	-
3.	· ·				\$	-
4.					\$	-
5.					\$	-
6.					\$	-
7.					\$	-
8.					\$	-
9.					\$	-
10.					\$	-
11.	-				\$	-
12.	:				\$	-
13.					\$	
14.					\$	
15.					\$	-
16.					\$	-
17.					\$	-
18.					\$	-
19.					\$	-
20.					\$	
	Total:	. 0		\$0	\$	-
		Te	otal Other	Direct Cost:	\$ -	-

Metropolitan Transportation Commission Programming and Allocations Committee

October 14, 2015

Resolution No. 4172, Revised

Subject:

Cycle 2 Regional Active Transportation Program (ATP) of Projects

Background:

The State established the Active Transportation Program (ATP) in September 2013. The ATP funding is distributed as follows:

- 50% to the state for a statewide competitive program ("Statewide Competitive ATP");
- 10% to the small urban and rural area competitive program to be managed by the state; and
- 40% to the large urbanized area competitive program, with funding distributed by population and managed by the Metropolitan Planning Organization ("Regional ATP").

MTC is responsible for developing the region's guidelines for the Regional ATP, and for submitting the proposed projects to the California Transportation Commission (CTC) for adoption. CTC approved MTC's Regional ATP Guidelines in March 2015, and applications for the Regional Program were due to MTC on June 1, 2015. Roughly \$30 million is available for programming under the Cycle 2 Regional ATP.

MTC staff's recommended regional project awards and recommended contingency projects are listed in Attachment 1.

Statewide Competitive ATP Results

Concurrent with the Regional ATP process described below, the CTC released the staff recommendations for the Statewide Competitive ATP projects on September 15, 2015. The recommended projects are listed in Attachment 2. CTC proposes to fund eight projects in the MTC region for a total of \$20 million, out of a statewide program of \$180 million. Those projects that CTC recommended were removed from further Regional ATP evaluation. CTC will consider approving the statewide program at its meeting on October 21-22, 2015.

Regional Project Selection Process

MTC received 107 applications totaling about \$220 million in response to the Regional ATP Call for Projects. Of these, one project was withdrawn after submittal. MTC staff worked with a 21-member multi-disciplinary advisory committee to score and rank the remaining applications (see Attachment 3). The MTC review advisory committee used the same evaluation form and scoring criteria from Statewide Competitive ATP, plus an additional 10 maximum points for regional priorities.

Each application was assigned to a team of three members of the advisory committee, and in order to ensure an objective review, applications were assigned to evaluators from another county when possible, and not assigned to an evaluator from the sponsor agency. The team then met and agreed to a consensus score. Staff ranked all responsive applications from highest to lowest based on the consensus score.

Programming and Allocations Committee October 14, 2015 Page 2 of 2

Staff recommends fully funding 10 projects and partially funding 1 project for a total of \$30 million. Staff also recommends that MTC adopt a list of contingency projects, ranked in priority order based on the project's evaluation score, of \$29 million. MTC would fund projects on the contingency list should there be any project failures or savings in the Cycle 2 Regional ATP. The recommended projects are listed in Attachment 1. Note that 66% of regional ATP funding as proposed by staff would benefit Communities of Concern, greatly exceeding the 25% target. While there is no regional target for Safe Routes to Schools (SRTS) projects, 29% of regional ATP funding would benefit SRTS type projects.

Issues:

• Partial Funding:

The Lombard Street Vision Zero project sponsored by the San Francisco Department of Public Works requested \$3.8 million in ATP funds; however, only \$1.9 million of ATP remains after funding higher-scoring projects. Therefore, staff recommends partially funding the Lombard Street project at \$1.9 million. Should San Francisco not be able to scale the project or to fully fund the project using other funds, staff recommends going down the contingency list to fully program the remaining \$1.9 million.

• Improvements for Cycle 3 ATP:

Cycle 2 implemented suggested improvements from Cycle 1, including a role for the Congestion Management Agencies, and more evaluators reviewing each application. Potential improvements for Cycle 3 include revising the point structure for disadvantaged communities, and establishing a two-tier program based on size of funding request, in order to encourage more, smaller projects in the program (many projects funded in Cycle 2 requested large amounts of ATP funds, \$2-6 million, which presents challenges in a relatively small program). CTC will form a Technical Advisory Committee to review potential changes to Cycle 3.

Recommendation:

Refer MTC Resolution No. 4172, Revised to the Commission for approval, and direct staff to transmit the recommended project list to the CTC.

Attachments:

Attachment 1: Recommended 2015 Regional ATP Program of Projects and

Contingency Projects

Attachment 2: Approved Statewide ATP Projects in the Bay Area

Attachment 3: List of Project Evaluators

Attachment 4: 2015 ATP Regional Applications (List of Received Project

Applications)

MTC Resolution No. 4172, Revised

J:\SECTION\ALLSTAFF\Resolution\TEMP-RES\MTC\Oct PAC\tmp-4172.docx

Attachment 1: Recommended 2015 Regional ATP Program of Projects

County	Sponsor	Project	Amount (\$1,000s)	Project Description
Alameda	Alameda County Public Works Agency	Castro Valley Elementary Safe Routes to Schools (Design Only)	\$250	Install sidewalks, curbs, gutters and crosswalks along Anita Avenue between Castro Valley Boulevard and Somerset Avenue. The Castro Valley Elementary Safe Routes to School project will increase walking and biking, as well as reduce injuries.
Alameda	Alameda County Public Works Agency	Creekside Middle School Safe Routes to Schools	\$475	Installing sidewalks, curbs, gutters, crosswalks, and Class III bike routes along Center Street between Heyer Avenue and Paradise Knolls. The Creekside Middle School Safe Routes to School project will increase walking and biking, as well as reduce injuries.
Alameda	Alameda County Public Works Agency	Stanton Elementary School Safe Routes to Schools (Design and Right-of-Way Only)	\$300	Install sidewalks, curbs, gutters, crosswalks, and Class III bike routes along Stanton Avenue between Castro Valley Boulevard and Somerset Avenue. The Stanton Elementary School Safe Routes to Schools project will increase walking and biking, as well as reduce injuries along Stanton Avenue.
Alameda	City of Oakland	Telegraph Avenue Complete Street Improvements	\$4,554	Improve transportation safety and comfort on Telegraph Avenue (between 20th Street and 41st Street) through installation of dedicated bicycle facilities, safer and more frequent pedestrian crossings, and transit boarding islands. This project will provide direct connections to downtown Oakland, BART stations on both ends of the corridor, a major hospital center, and multiple commercial districts.
Contra Costa	City of San Pablo	Rumrill Boulevard Complete Streets Improvements	\$4,310	Implement complete streets improvements along Rumrill Boulevard in the City of San Pablo (between San Pablo Avenue to the North and Costa Avenue to the South). This project will provide directional cycletracks, sidewalk and crossing improvements, street trees, landscaping, lighting and transit shelters along the length of the corridor.
Marin	Marin County Transit District (Marin Transit)	Pedestrian Access and Safety Improvements for the Downtown Novato Bus Transit Facility	\$1,286	Reconstruct the existing Downtown Novato transit facility to improve pedestrian safety, bus operations, accessibility, and provide new bicycle racks. The Novato transit facility is located on Grant Avenue at Redwood Blvd, within Downtown, in the City of Novato.
Napa	Napa County Transportation Planning Agency	Napa Valley Vine Trail - St. Helena to Calistoga	\$6,106	Construct 9.4 miles of the Class I bicycle and pedestrian facility on the Napa Valley Vine Trail. The portion of the trail that will be constructed will be within Napa County from Pratt Avenue in the City of St. Helena to Lincoln Avenue in the City of Calistoga, generally along the SR 29 corridor.

County	Sponsor	Project	Amount (\$1,000s)	Project Description
San Francisco	San Francisco County Department of Public Health	SF Safe Routes to Schools 2017- 2019 Non-Infrastructure Project	\$2,797	Implement a pilot proposal that includes innovative educational, encouragement, and evaluation activities and deliverables from school years 2017-2019 at 29 elementary, 4 middle and 2 high schools in San Francisco Unified School District.
San Francisco	San Francisco Public Works	Lombard Street Vision Zero Project (Partial Funding)	\$1,854	Install curb extensions (pedestrian and transit bulbs), implement parking removal at intersections (daylighting), implement signal timing improvements, and potentially install advanced stop bars and high visibility crosswalks as part of the Lombard Street Vision Zero Project. This project will focus on the 1.1 mile section of Lombard Street (a section of California Highway 101) between Van Ness Avenue and Doyle Drive.
Santa Clara	City of San Jose	Coyote Creek Trail - Mabury to Empire	\$5,256	Close a 0.3-mile gap in the 25-mile regional Coyote Creek Trail system that has been recently master planned. This gap is located from Mabury Road to Empire Street, along the Coyote Creek channel.
Solano	Solano Transportation Authority	Solano Transportation Authority - Safe Routes to Schools Infrastructure and Non- infrastructure in the Cities of Benicia, Rio Vista & Vallejo	\$3,067	This combined infrastructure and non-infrastructure Safe Routes to Schools project, provides for infrastructure improvements at 7 schools, while providing education outreach to 26 schools throughout the Cities of Benicia, Rio Vista & Vallejo.
		Total	\$30,255	

Staff Recommendations for MTC 2015 Regional ATP – Contingency List

MTC				
Score	County	Sponsor	Project	Amount (\$1,000s)
91.7	San Francisco	San Francisco DPW	Lombard St Vision Zero *Remaining Amount*	\$1,946
91.6	Alameda	ACTC	East Bay Greenway (Design Only)	\$4,125

Attachment 1 Page 3

91.0	Contra Costa	Contra Costa Co	Pacheco Blvd Sidewalk Gap Closure Ph III	\$759
91.0	San Francisco	SFMTA	SE SF Multi-Modal Safety Upgrades	\$10,164
91.0	Alameda	Piedmont	Pedestrian Safety & Bike Lane Implementation	\$3,062
91.0	Santa Clara	San Jose	ATP Safety and Behavior Change Campaign	\$889
90.0	Alameda	Alameda Co PW	Somerset Ave School Corridor SRTS (Design Only)	\$330
90.0	Contra Costa	Richmond	Goodrick Ave Bay Trail Gap Closure	\$1,271
89.5	Solano	Solano TA	Bay /Napa Vine Trail Gap Closure (Vallejo/Amer Cyn)	\$6,208
	,		Total	\$28,754

Attachment 2 CTC-Recommended 2015 Statewide ATP Projects in the Bay Area

Country	Aganay	Description	Funded Amount
County	Agency	Description 9th Street Bicycle Blvd Pathway Extension,	(\$1,000s)
Alameda	Berkeley	Ph. 2	\$850
Alameda	Oakland	19 th Street BART to Lake Merritt Urban Greenway	\$4,583
Contra Costa	Contra Costa County	Rio Vista Elementary School Pedestrian Connection	\$600
Contra Costa	Contra Costa County	Bailey Rd/SR-4 Interchange Bicycle/Pedestrian Improvements	\$4,160
Contra Costa	Richmond	Yellow Brick Rd in Richmond's Iron Triangle	\$6,209
San Mateo	Daly City	Central Corridor Bicycle/Pedestrian Safety Improvements	\$2,019
San Mateo	San Mateo County	Redwood City 2020 Sustainable Transportation Encouragement Program (STEP)	\$966
San Mateo	South San Francisco	Linden/Spruce Ave Traffic Calming Improvements	\$868
		Total	\$20,255

Metropolitan Transportation Commission 2015 Regional Active Transportation Program - Cycle 2

List of Project Evaluators

Affiliation	Description
ABAG Bay Trail Project	Recreational Trails
Alameda County Transportation Commission	Congestion Management Agency
Bay Area Rapid Transit (BART) District	Transit
California Walks	Safe Routes to School/ Pedestrian Safety
ChangeLab Solutions	Public Health
City of Albany	City
City of Menlo Park	City
City of San Jose	City
City/County Ass'n of Gov'ts of San Mateo County	Congestion Management Agency
Metropolitan Transportation Commission (1)	Metropolitan Planning Organization
Metropolitan Transportation Commission (2)	Metropolitan Planning Organization
Napa County Transportation Planning Agency	Congestion Management Agency
Petaluma Transit	Transit
MTC Policy Advisory Council (1)	Policy Advisory Council/ Paratransit
MTC Policy Advisory Council (2)	Policy Advisory Council/ Public Health
San Francisco County Transportation Authority	Congestion Management Agency .
San Francisco Municipal Transportation Agency	Transit
Santa Clara Dept of Public Health	Public Health
Santa Clara Valley Transportation Authority	Congestion Management Agency
Sonoma County Bicycle Coalition	Bicycle Coalition
Transportation Authority of Marin	Congestion Management Agency

Metropolitan Transportation Commission 2015 Regional Active Transportation Program - Cycle 2

List of Applications Received

Со	Agency	Project Title	Total Project Cost (\$1,000s)	Total Fund Request (\$1,000s)	MTC Reg'l Score
ALA	ACTC	East Bay Greenway	145,872	4,125	91.6
ALA	Alameda Co PW	Castro Valley Elementary SRTS	2,530	250	92.8
ALA	Alameda Co PW	Creekside MS SRTS	647	-475	91.9
ALA	Alameda Co PW ·	CVHS SRTS	2,680	2,175	89.0
ALA	Alameda Co PW	D St SRTS	5,104	600	63.7
ALA	Alameda Co PW	Heyer Ave School Corridor SRTS	1,990	290	70.6
ALA	Alameda Co PW	Proctor ES SRTS	6,040	600	89.0
ALA	Alameda Co PW	Royal Ave SRTS	460	300	82.0
ALA	Alameda Co PW	Somerset Ave School Corridor SRTS	3,652	330	90.0
ALA	Alameda Co PW	Stanton ES SRTS	2,099	300	94.5
ALA	Alameda, City of	Clement Ave Complete Streets	5,783	5,120	79.0
ALA	Alameda, City of	Encinal HS Intersection Safety Improv	436	386	66.0
ALA	Berkeley	9th St Bicycle Blvd Ext Pathway Ph II	895	850	92.0
ALA	Berkeley	John Muir ES SRTS	382	363	84.8
ALA	Berkeley	Oxford/Jefferson ES SRTS	303	287	87.0
ALA	Berkeley	Sacramento St Pedestrian Improvement	1,766	1,678	89.0
ALA	Berkeley	San Pablo Ave Pedestrian Improvements	490	462	84.0
ALA	Berkeley	University Ave Pedestrian Improvements	824	783	79.8
ALA	EBRPD	Doolittle Dr Bay Trail - MLK, Jr Shoreline Oak	19,750	1,000	59.0
ALA	Emeryville	South Bayfront Bike/Ped Bridge	19,412	3,000	84.7
ALA	Hayward	Tennyson Bike/Ped Bridge	1,161	1,161	58.3
ALA	Oakland	19th St BART to Lake Merritt Urban Greenway	4,683	4,583	91.8
ALA	Oakland	27th St Gateway	3,293	2,913	87.4
ALA	Oakland	Park Blvd SRTS	1,760	1,448	89.0
ALA	Oakland	Telegraph Ave Complete Streets	4,914	4,554	100.0
ALA	Piedmont	Pedestrian Safety & Bike Lane Implementation	3,456	3,062	91.0

Со	Agency	• Project Title	Total Project Cost (\$1,000s)	Total Fund Request (\$1,000s)	MTC Reg'l Score
CCC	Antioch	Delta DeAnza Regional Trail Gap Closure	624	500	52.3
CCC	Antioch	Fitzuren Rd Sidewalk Gap Closure and Bike Lane	400	300	56.0
CCC	Antioch	John Marsh ES Pedestrian Improvements	1,650	1,400	63.3
ccc	ССТА	Mokelumne Pedestrian O/C	6,139	5,424	61.7
ccc	Contra Costa Co	Appian Wy Complete Streets	5,710	5,650	81.0
CCC	Contra Costa Co	Bailey Rd/SR 4 Interchange Bike/Ped Improv	5,195	4,160	86.0
CCC	Contra Costa Co	Fred Jackson Wy 1st Mile/Last Mile Connection	4,400	4,356	89.0
CCC	Contra Costa Co	Pacheco Blvd Sidewalk Gap Closure Ph III	1,235	759	91.0
CCC	Contra Costa Co	Rio Vista ES Pedestrian Connection	905	600	96.0
CCC	EBRPD	Lone Tree Pt Bay Trail - Hercules to Rodeo CCC	2,458	378	73.0
CCC	El Cerrito	SRTS for Summit K2	1,170	1,170	81.0
CCC	Lafayette	Pleasant Hill Rd. Complete Streets	3,967	3,480	84.0
CCC	Moraga, Town of	Moraga Way Bike/Ped Improv	892	800	88.0
CCC	Moraga, Town of	St. Mary's Rd Improvements: Rheem BlvdBollinger	4,890	440	70.0
CCC	Pittsburg	Railroad Ave Multi-Use Trail	1,765	1,545	66.8
CCC	Richmond	Goodrick Ave Bay Trail Gap Closure	1,462	1,271	90.0
CCC	Richmond	Regional Transit Connectivity Improv, Harbor Wy & 16th St	2,557	2,456	67.3
CCC	Richmond	Yellow Brick Rd in Richmond's Iron Triangle	6,452	6,209	96.4
CCC	San Pablo	Rumrill Blvd Complete Streets Improv	5,610	4,310	98.0
ccc	San Ramon	Street Smarts Traffic Safety Program	426	318	84.9
ccc	Walnut Creek	Crosswalk Safety Enhancement: 5 locations	628	. 555	50.0
CCC	Walnut Creek	SRTS Cedro Lane Improvements	987	874	63.1
MRN	Corte Madera	Central Marin Regional Pathways Gap Closure	2,797	2 <i>,</i> 475	84.0
MRN	Marin County	Mill Valley/Sausalito Multi-Use Path	1,090	872	57.7
MRN	Marin Transit	Novato Transit Facility: Pedestrian Access and Safety Improv	3,255	1,286	94.0
MRN	Novato	North Novato SMART	982	. 850	51.0
MRN	San Rafael	Francisco Blvd. E/Grand Ave Bridge Ped/Bike	5,628	3,040	89.0
MRN	SMART	SMART Pathway - San Rafael (McInnis to Smith Ranch)	2,468	2,050	70.0
NAP	Napa	SR 29 Bike/Ped Undercrossing	795	698	77.9
NAP	Napa Co (NCTPA)	Napa Valley Vine Trail - St. Helena to Calistoga	9,206	6,106	95.0
7-11-12-12-12-12-12-12-12-12-12-12-12-12-	St. Helena	New Sidewalk Construction	399	399	61.7

Со	Agency	Project Title	Total Project Cost (\$1,000s)	Total Fund Request (\$1,000s)	MTC Reg'l Score
SCL	Campbell	Eden Ave Sidewalk Improvements	520	460	70.9
SCL	Cupertino	iWalk/iBike Cupertino	2,554	2,554	66.6
SCL	Gilroy	Downtown Gilroy Specific Plan RR Alley Streetscape	1,741	1,539	58.0
SCL	Gilroy	Fifth Street Streetscape	1,120	990	81.0
SCL	Gilroy	Fourth Street Streetscape	1,110	980	69.0
SCL	Gilroy	Gourmet Alley Streetscape	2,767	2,448	81.0
SCL	Gilroy	Lions Creek Trail	1,644	1,454	80.3
SCL	Gilroy	Lions Creek Trail West	519	458	77.3
SCL	Gilroy	West Branch Llagas Creek Trail	1,580	1,398	82.7
SCL	Los Altos	Citywide SRTS	2,284	1,942	71.0
SCL	Los Altos Hills	West Fremont Rd Pathways	1,320	1,056	61.0
SCL	San Jose	ATP Safety and Behavior Change Campaign	989	889	91.0
SCL	San Jose San Jose	Coyote Creek Trail: Mabury to Empire	6,184	5,256	96.0
SCL	Santa Clara Co RDA	Fitzgerald Ave Bike/Ped Shoulder & Intersection Improv	1,500	1,100	59.0
SCL	Santa Clara Co RDA	Pedestrian Sensors - Various Locations (SCI Co)	900	700	61.0
SCL	Saratoga	Highway 9 Pedestrian Safety Improv	2,173	1,800	78.0
SCL	Sunnyvale	Interactive Audible Countdown ADA Ped Signals	770	654	64.0
SF	San Francisco DPH	SF SRTS 2017-2019 NI	2,931	2,797	92.7
SF	San Francisco PW	John Yehall Chin SRTS	3,189	2,635	0.0
SF	San Francisco PW	Lombard St Vision Zero	7,697	3,800	91.7
SF	San Francisco PW	Upper Haight Pedestrian Improvements	10,023	1,880	89.0
SF	SFMTA	SE SF Multi-Modal Safety Upgrades	27,394	10,164	91.0
SF	SFMTA	SFMTA Pedestrian Wayfinding Program	980	980	78.0
SF	SFMTA	Vision Zero NOMA/SOMA Signal Retiming	4,368	3,977	66.3
SF	SFMTA	Vision Zero SF Safer Intersections	2,780	2,780	89.2
SF	ТВЈРА	Transbay Transit Bike/Ped Safety and Accessibility	11,480	2,922	82.0
SM	Belmont	Ralston Ave Corridor Complete Streets	8,908	7,886	63.0
SM	Daly City DPW	Central Corridor Bike/Ped Safety Improvements	2,276	2,019	84.0
SM	East Palo Alto	University Ave Complete Streets Pilot	4,900	4,360	81.7
SM	Pacifica	Palmetto Ave Streetscape	4,900	2,900	66.0
SM	San Carlos .	Hwy 101 Bike/Ped Overcrossing	4,500	3,600	86.0

Со	Agency	Project Title	Total Project Cost (\$1,000s)	Total Fund Request (\$1,000s)	MTC Reg'l Score
SM	San Carlos	SRTS Improvements - Arroyo and Orange Ave	685	685	81.0
SM	San Mateo Co	Redwood City 2020 STEP	966	966	89.0
SM	San Mateo, City of	Hillsdale/US-101 Bike/Ped O/C	41,918	2,655	85.6
SM	So San Francisco	Sunshine Gardens Traffic Calming Improvements	1,139	968	73.0
SM	So. San Francisco	Linden/Spruce Ave Traffic Calming Improv	1,038	868	68.8
SM	Woodside	Woodside ES Student Pathway	994	795	82.0
SOL	Fairfield	Fairfield E. Tabor/Tolenas SRTS Gap Closure		1,700	87.0
SOL	Fairfield	airfield W. Texas St Gateway Improvements		3,500	86.0
SOL	Rio Vista	Bicycle and Pedestrian Master Plan	120	100	75.0
SOL	Solano Co	no Co Farm to Market Ph I		1,420	75.0
SOL	Solano Transportation Authority	Bay Trail/Vine Trail Gap Closure: Vallejo to American Canyon	7,489	6,208	89.5
SOL	Solano Transportation Authorit	SR2S Insfrastructure & NI: Benicia, Rio Vista, Vallejo	3,467	3,067	92.0
SOL	Suisun	McCoy Creek Trail Improvements Ph II	2,720	2,720	79.0
SON	Santa Rosa	Jennings Ave At-Grade Bike/Ped Xing - SMART RR Tracks	2,217	1,279	75.6
SON	Sebastopol	Bike Lanes on Rte 116, City of Sebastopol	1,000	800	77.1
SON	SMART	SMART Pathway - Petaluma (Payran to Southpoint)	3,272	1,950	84.0
SON	Sonoma Co Regional Parks	Bellevue Creek Trail	1,355	1,300	76.0
SON	Sonoma County Air Pollution Di	Crocker Road Bike/Ped	2,197	1,944	63.0
SON	Sonoma County DPW	Willowside SRTS	1,700	900	79.0
107	Applications Received.	Totals	532,133	218,029	

Color Key

White on Black: Projects Funded by the Statewide ATP

Black on Green: Projects Recommended in the Regional ATP

Black Strikeout on White: Withdrawn Project

Date: February 25, 2015

W.I.: 1515 Referred by: PAC

Revised: 10/28/15-C

ABSTRACT

Resolution No. 4172

This resolution adopts the Active Transportation Program (ATP) Regional Program Cycle 2 Guidelines and Program of Projects for the San Francisco Bay Area, for submission to the California Transportation Commission (CTC), consistent with the provisions of Senate Bill 99 and Assembly Bill 101.

This resolution includes the following attachments:

Attachment A - Guidelines: Policies, Procedures and Project Selection Criteria

Attachment B – Regional Active Transportation Program of Projects

This resolution was amended by Commission Action on October 28, 2015 to include Attachment B, the Regional Active Transportation Program of Projects.

Further discussion of these actions is contained in the Summary Sheet to the MTC Programming and Allocations Committee dated February 11, 2015 and October 14, 2015.

Date: February 25, 2015

W.I.: 1515 Referred by: PAC

RE: Adoption of Regional Active Transportation Program (ATP)
Cycle 2 Guidelines and Program of Projects

METROPOLITAN TRANSPORTATION COMMISSION RESOLUTION NO. 4172

WHEREAS, the Metropolitan Transportation Commission (MTC) is the regional transportation planning agency for the San Francisco Bay Area pursuant to Government Code Section 66500 *et seq.*; and

WHEREAS, MTC has adopted and periodically revises, pursuant to Government Code Sections 66508 and 65080, a Regional Transportation Plan (RTP); and

WHEREAS, MTC is the designated Metropolitan Planning Organization (MPO) for the nine-county San Francisco Bay Area region and is required to prepare and endorse a Transportation Improvement Program (TIP) which includes federal funds; and

WHEREAS, MTC is the designated recipient for federal funding administered by the Federal Highway Administration (FHWA) assigned to the MPO/Regional Transportation Planning Agency (RTPA) of the San Francisco Bay Area for the programming of projects (regional federal funds); and

WHEREAS, the California State Legislature passed and the Governor signed into law Senate Bill 99 (Chapter 359, Statutes 2013) and Assembly Bill 101 (Chapter 354, Statutes 2013), establishing the Active Transportation Program (ATP); and

WHEREAS, MTC adopts, pursuant to Streets and Highways Code Section 2381(a)(1), an Active Transportation Program of Projects using a competitive process consistent with guidelines adopted by the California Transportation Commission (CTC) pursuant to Streets and Highways Code Section 2382(a), that is submitted to the CTC and the California Department of Transportation (Caltrans); and

WHEREAS, MTC has developed, in cooperation with CTC, Caltrans, operators of publicly owned mass transportation services, congestion management agencies, countywide

MTC Resolution No. 4172 Page 2

transportation planning agencies, and local governments, guidelines to be used in the development of the ATP; and

WHEREAS, a multi-disciplinary advisory group evaluates and recommends candidate ATP projects for MTC inclusion in the Active Transportation Program of Projects; and

WHEREAS, the ATP is subject to public review and comment; now, therefore, be it

<u>RESOLVED</u>, that MTC approves the guidelines to be used in the evaluation of candidate projects for inclusion in the ATP, as set forth in Attachment A of this resolution, and be it further

<u>RESOLVED</u>, that MTC approves the Active Transportation Program of Projects, as set forth in Attachment B of this resolution, and be it further

<u>RESOLVED</u> that the Executive Director or designee can make technical adjustments and other non-substantial revisions; and be it further

<u>RESOLVED</u>, that the Executive Director shall forward a copy of this resolution, and such other information as may be required to the CTC, Caltrans, and to such other agencies as may be appropriate.

METROPOLITAN TRANSPORTATION COMMISSION

Chair

The above resolution was entered into by the Metropolitan Transportation Commission at a regular meeting of the Commission held in Oakland, California, on February 25, 2015.

Attachment B
Metropolitan Transportation Commission
2015 Active Transportation Program (ATP)
Cycle 2
FY 2016-17 through FY 2018-19
Regional ATP Cycle 2 List of Projects
October 2015

MTC Resolution No. 4172 Attachment B

> Adopted: 02/25/15-C Revised: 10/28/15-C

Regional ATP Cycle 2 Projects (in county order)

County	Implementing Agency	Project	Regional ATP
Alameda	Alameda Co PW	Castro Valley Elementary Safe Routes to School (PS&E)	\$250,000
Alameda	Alameda Co PW	Creekside MS Safe Routes to School	\$475,000
Alameda	Alameda Co PW	Stanton ES Safe Routes to School (PS&E/ROW)	\$300,000
Alameda	Oakland	Telegraph Ave Complete Streets	\$4,554,000
Contra Costa	San Pablo	Rumrill Blvd Complete Streets Improvements	\$4,310,000
Marin	Marin Transit	Novato Transit Facility: Ped Access & Safety Imps	\$1,286,000
Napa	Napa Co (NCTPA)	Napa Valley Vine Trail - St. Helena to Calistoga	\$6,106,000
San Francisco	San Francisco DPH	SF Safe Routes to School Non-Infrastructure	\$2,797,000
San Francisco	San Francisco DPW	Lombard St Vision Zero *Partially Funded*	\$1,854,000
Santa Clara	San Jose	Coyote Creek Trail: Mabury to Empire	\$5,256,000
Solano	Solano TA	SRTS Insfrastructure & NI: Benicia, Rio Vista, Vallejo	\$3,067,000
		TOTAL:	\$30,255,000

Regional ATP Cycle 2 Contingency List (in descending score order)

County	Implementing Agency	Project	Regional ATP
San Francisco	. San Francisco PW	Lombard St Vision Zero *Remaining Amount*	\$1,946,000
Alameda	ACTC	East Bay Greenway (PS&E)	\$4,125,000
Contra Costa	Contra Costa Co	Pacheco Blvd Sidewalk Gap Closure Ph III	\$759,000
San Francisco	SFMTA	SE SF Multi-Modal Safety Upgrades	\$10,164,000
Alameda	Piedmont	Pedestrian Safety & Bike Lane Implementation	\$3,062,000
Santa Clara	San Jose	ATP Safety and Behavior Change Campaign	\$889,000
Alameda	Alameda Co PW	Somerset Ave School Corridor SRTS (PS&E)	\$330,000
Contra Costa	Richmond	Goodrick Ave Bay Trail Gap Closure	\$1,271,000
Solano	Solano TA	Bay/Napa Vine Trail Gap Closure (Vallejo/Amer Cyn)	\$6,208,000
		TOTAL:	\$28,754,000

J:\SECTION\ALLSTAFF\Resolution\TEMP-RES\MTC\Oct PAC\[tmp-4172_Attachment-B.xlsx]ATP Cycle 2- 2015-10-28



ACTIVE TRANSPORTATION PROGRAM - CYCLE 2

Part B: Narrative Questions

(Application Screening/Scoring)

Project unique application No.: <u>04-San Francisco County DPH-1</u>

Implementing Agency's Name: San Francisco Department of Public Health

Important:

- Applicants must ensure all data in Part B of the application is fully consistent with Part A and C.
- Applicants must follow all instructions and guidance to have a chance at receiving full points for the narrative question and to avoid flaws in the application which could result in disqualification.

Table of Contents

Screening Criteria	Page: <u>8</u>
Narrative Question #1	Page: <u>9</u>
Narrative Question #2	Page: <u>18</u>
Narrative Question #3	Page: <u>24</u>
Narrative Question #4	Page: <u>28</u>
Narrative Question #5	Page: <u>30</u>
Narrative Question #6	Page: <u>34</u>
Narrative Question #7	Page: <u>36</u>
Narrative Question #8	Page: <u>37</u>
Narrative Question #9	Page: <u>38</u>



ATP - Cycle 2 - Part B & C - 2015

<u>Part B: Narrative Questions</u> Detailed Instructions for: Screening Criteria

The following Screening Criteria are requirements for applications to be considered for ATP funding. Failure to demonstrate a project meets these criteria will result is the disqualification of the application.

1. Demonstrated fiscal needs of the applicant:

SF Safe Routes to School 2017-2019 Non-Infrastructure Project is a newly proposed project under the SF Safe Routes to School (SFSRTS) Program. The proposed project activities and deliverables are currently unfunded. As a stand-alone non-infrastructure program, this project is unrelated to any past or future environmental mitigation. Last November, San Francisco voters showed support for safer streets by passing a \$500 million transportation bond. However, these funds cannot be used for non-infrastructure programs. ATP is one of the few transportation funding sources available to develop important education programs like the proposed SF Safe Routes to School 2017-2019 Non-Infrastructure Project.

2. Consistency with Regional Plan.

On July 18, 2013, the Plan Bay Area Regional Transportation Plani was jointly approved by the Association of Bay Area Governments and the Metropolitan Transportation Commission (MTC). Plan Bay Area specifically included SRTS as a regional programmatic expenditure category for all Bay Area counties. SRTS projects and transportation demand management (TDM) strategies also serve to reduce travel by single occupancy vehicles, a key goal of the Plan and of Senate Bill 375.

For more details, see specific print outs in Attachment I-Screening 2.

Page 2 of 35



QUESTION #1

POTENTIAL FOR INCREASED WALKING AND BICYCLING, ESPECIALLY AMONG STUDENTS, INCLUDING THE IDENTIFICATION OF WALKING AND BICYCLING ROUTES TO AND FROM SCHOOLS, TRANSIT FACILITIES, COMMUNITY CENTERS, EMPLOYMENT CENTERS, AND OTHER DESTINATIONS; AND INCLUDING INCREASING AND IMPROVING CONNECTIVITY AND MOBILITY OF NON-MOTORIZED USERS. (0-30 POINTS)

A. Describe the following:

-Current and projected types and numbers/rates of users. (12 points max.)

Table 1 includes data for the 29 elementary, 4 middle and 2 high schools included in the proposed project: enrollment, estimated number and % of students living within 1 mile, and numbers and % of students that currently walk/bike to school at the participating schools. SFUSD does not have a neighborhood enrollment system, but rather utilizes a citywide lottery system where parents/guardians choose a possible list of schools. This results in a range of the number of students at each school who live within reasonable walking/biking distance of their school.

Table 1. SFSRTS NI Project 2017-2019: Participating Schools

Data below are from 2014 UC Berkeley annual SFUSD commute study.

	1	Estimated # of students within walking/biking distance	% within walking/ biking distance	% of students who currently walk to	# of students who currently walk to	% of students who currently bike to	# of students who currently bike to
Schools	Enrollment	(1-mile)	(1-mile)	school	school	school	school
Elementary							
Alamo	538	342	65%	30%	159	2%	13
Alvarado	528	187	36%	22%	115	0%	0
BVHM K-8	557	253	43%	40%	221	7%	38
Carmichael K-5	636	416	64%	41%	260	0%	3
Carver	239	190	79%	36%	85	2%	4
Chin	273	132	50%	39%	105	0%	0
Cleveland	353	258	75%	39%	138	0%	0
El Dorado	256	172	56%	15%	38	1%	2
Fairmount	392	152	39%	21%	81	1%	5



ATP - Cycle 2 - Part B & C - 2015

Feinstein	507	249	48%	17%	87	2%	11
Flynn	456	273	58%	29%	130	1%	2
Grattan	394	186	48%	26%	101	6%	23
Bret Harte	194	123	58%	38%	74	3%	6
Lau	648	405	62%	51%	330	1%	3
Longfellow ·	588	436	72%	47%	276	0%	1
Marshall	263	168	67%	49%	128	8%	20
Monroe	337	335	66%	30%	99	0%	1
Parker	278	182	67%	55%	154	0%	0
Peabody	266	159	58%	· 28%	75	3%	9
Commodore Sloat	391	155	39%	7%	27	1%	5
Sherman	397	172	43%	20%	81	1%	4
Spring Valley	337	231	65%	32%	107	0%	0
Sunnyside	385	197	55%	26%	102	1%	4
Sunset	402	250	60%	25%	100	3%	13
ER Taylor	656	466	70%	33%	215	0%	0
Cesar Chavez	439	302	65%	48%	211	1%	5
Guadalupe	468	330	66%	22%	105	1%	7
		330					
Rosa Parks	422	227	55%	22%	94	6%	27
Jefferson	513	289	57%	28%	142	6%	33
Middle							
Carmichael	636	416	64%	41%	260	0%	13
MLK	521	255	59%	27%	141	0%	0
Denman	649	188	66%	20%	128	0%	38
Francisco	560	235	41%	_28%	155	1%	3
High							
Thurgood Marshall	450	154	42%	27%	123	0%	0
SF International	367	94	26%	20%	73	0%	0
TOTALS/ % AVG	15,296	8,579	56%	31%	4,720	2%	244

Page | 10



According to UC Berkeley School of Public Health (see Attachment I-1A), SFUSD kindergarteners are the most likely to walk/bike to school (31%), followed by 5th graders (26%), 16% of 6th graders, and 12% of 9th graders in 2014. The National SRTS Center student travel tally protocol was used to collect and analyze these data.

To measure our effectiveness (Task A) ii; we will use:

The National SRTS Center's Student Arrival and Departure Travel Tally to record students' travel mode to/from school. SFDPH conducts Travel Tallies at the beginning and end of each school year to monitor progress. We partner with UC Berkeley to study school commute district-wide and they aggregate data to understand district-wide patterns.

The National SRTS Center's Parent Survey to understand school travel mode and issues that influence decisions to walk/bike to school. The Parent Survey is multilingual to reach the diverse SFUSD parent community. Results from the parent survey help evaluate and guide planning. In September 2017 and May 2019, SFDPH will survey all SFUSD parents/guardians at listed schools.

By 2019, we expect a 5% increase in the number of SFUSD students participating in the proposed project.

- B. Describe how the project links or connects, or encourages use of existing routes (for non-infrastructure applications) to transportation-related and community identified destinations where an increase in active transportation modes can be realized, including but not limited to: schools, school facilities, transit facilities, community, social service or medical centers, employment centers, high density or affordable housing, regional, State or national trail system, recreational and visitor destinations or other community identified destinations via: (12 points max.)
 - a, creation of new routes
 - b. removal of barrier to mobility
 - c. closure of gaps
 - d. other improvements to routes
 - e. educates or encourages use of existing routes

For 2017-2019 school years, we propose a new neighborhood focused project that will educate and encourage use of existing routes and contribute to planning for improvements to routes, thereby increasing the number of children safely walking or biking to school. This project will broaden our focus from individual schools to neighborhoods that include routes to multiple schools.



ATP - Cycle 2 - <u>Part B & C</u> - 2015

The strategies for this new project (See Attachment H) include:

1) Task L: Implement SRTS elements of SFUSD Wellness Policy and Vision Zero Resolutions:

The SRTS Program is specifically named in a Wellness Policy passed by the SFUSD Board of Education (BOE) in April 2015 (see Attachment I-1B). SFUSD BOE also passed a resolution in support of SF's Vision Zero which names the SFSRTS Partnership in its aim to eliminate all traffic-related fatalities by 2024 (see Attachment I-1B). Funding would support a staff person at SFUSD to coordinate implementation of unfunded policies pertaining to SFSRTS. Policy support is crucial to success but without resources to implement the policy, it will not be effective.

2) Tasks B-D: Create new neighborhood SRTS taskforces. Multilingual outreach workers will support a cluster of schools in neighborhoods that have common routes to school. They will connect parent champions to form neighborhood taskforces to increase the numbers of students walking/biking to school (e.g., parents from Mission area schools form a Mission SRTS taskforce). They will work with other community members advocating for safer streets (Vision Zero SF Coalition, violence prevention, senior/disability groups, and businesses). A key goal of the neighborhood taskforces will be to involve parents/guardians in assessing safety of routes through walk audits for infrastructure improvements. Parents/guardians will be empowered to identify new routes, identify and request improvement to existing routes, and educate other parents/guardians to do the same. Multilingual outreach workers from SF Environment Now will work with the SFSRTS outreach team at SF Bicycle Coalition and Walk SF to develop neighborhood taskforces.

3) Tasks E-G: Hold neighborhood skills building, encouragement, and outreach events:


Neighborhood events help reach parent/guardian champions. Weekend Bike Rodeos staffed by YBike will be held on shared schoolyards to teach families how to ride safely on city streets. With neighborhood taskforces, SFSRTS outreach staff at Walk SF and SF Bicycle Coalition will implement neighborhood encouragement activities including parent-led walking school buses and bike trains to link multiple schools that share routes, as well as promote and hold annual Walk/Bike and Roll to school days.

4) Task H: Integrate "Safe Passage" into SRTS neighborhood project: We will integrate Tenderloin Safe Passage into SFSRTS Partnership to provide technical assistance to disadvantaged communities (e.g. Mission, Bayview Hunters Point) to develop their own neighborhood-specific Safe Passage program to encourage more children walk/bike safely to school. Violence, both real and perceived, prevents families from walking/biking their children to school. Tenderloin Safe Passage is a community organization born from the



ATP - Cycle 2 - Part B & C - 2015

collaboration of parents/guardians with law enforcement, after-school programs, and businesses. Their "corner captains" model provides supervision to students walking to/from school at high-risk intersections, guides students along a designated safe route painted on sidewalks, and trains families/volunteers in self-defense.



Page | 13


ATP - Cycle 2 - Part B & C - 2015

5) Task I: Launch "City Street Investigators" curricula with afterschool programs: We will pilot a new educational program called "City Street Investigators" in afterschool programs. City Streets Investigators is a curriculum from NYC's Vision Zero programili that teaches children about safety and transportation planning through hands-on activities including mapping, observation of pedestrians', bicyclists', and motorists' behaviors, and monitoring traffic speed. Students become advocates for education and change in their families, schools, and in local policy efforts. The program engages youth to identify routes, barriers to safety, and solutions. The conclusion of the curriculum includes presentation to policymakers. Walk SF will offer this program to afterschool programs serving our 29 elementary schools in the 2017-2019 school years.

6) Task J: Offer Bike PE in 4 middle and 2 high schools. The YBike PE Program teaches youth safe bicycle riding/street skills in their Physical Education class. This 10-day curriculum includes a series of bike handling drills and simulated traffic situations of progressive difficulty, culminating in a group neighborhood ride. The PE program is a fun, hands-on way for students to learn basic bike safety, handling, and communication skills, while increasing their self-confidence to safely navigate basic traffic situations.



YMCA YBike PE



7) Task K: Conduct walk/bike audits at 4 schools: Walk/Bike audits systematically gather data about conditions (social/built/natural) that help/hinder safe walking and biking, including, but not limited to: street lights, sidewalk width/conditions, traffic volume, traffic behaviors (i.e., speeding), presence of bicycle lanes, and debris. MTA will conduct audits at schools where they are most needed and involving parents/guardians from the neighborhood taskforces and youth who participated in City Street Investigators. Audits are invaluable to inform infrastructure improvements.

C. Referencing the answers to A and B above, describe how the proposed project represents one of the Implementing Agencies (and/or project Partnering Agency's) highest unfunded non-motorized active transportation priorities. (6 points max.)

The goal of the SFSRTS program is to increase the number of students safely and actively commuting to school. We utilize the "5 E's" to structure our program—Education, Encouragement, Enforcement, Engineering, and Evaluation-- and adapt the program to the changing school climate, school staff/parent feedback, and evidence-based best practices.

The purpose of the 2017-2019 SFSRTS Non-Infrastructure project is to:



ATP - Cycle 2 - Part B & C - 2015

- implement City/School District Policies supporting SRTS;
- establish a neighborhood focus to educate/encourage families to actively commute to school; and
- train and support youth and parents/guardians to get involved in assessing and improving street safety for increased active transportation.

San Francisco is consistently voted one of the nation's most walkable and bikeable cities; yet less than one-quarter of <u>all</u> SFUSD youth walk/bike to school (UC.Berkeley school commute study in Attachment I-1b). Over 17,000 parent surveys collected by our team since 2009 (see Attachment I-1C) reveal many reasons why families drive. The top 5 reasons include: 1) Safety at intersections/crossings; 2) Traffic speed along school routes; 3) Amount of traffic along school routes; 4) Time; and 5) Violence/crime. The proposed project will address these concerns.

The goals of the SFSRTS project are to:

- 1) Educate over 15,000 SF youth and their families about how to walk and bike safely to school;
- 2) Encourage families from the 35 participating schools to actively commute to school:
- Implement district-wide policies that encourage and support active commuting benefiting over 57,000 SFUSD students;
- 4) Improve the safety of routes to schools by involving parents/guardians, youth, and allies in the planning and feedback process to City leaders; and
- 5) Increase the percentage of students actively and safely commuting to school by 5% in participating schools.

How does the project relate to other prior or ongoing programs?

SFSRTS began offering services at five elementary schools in fiscal year 09-10, while also building capacity—at the school-site and district level—to provide on-going services that promote safe walking/biking to school. SFSRTS utilizes the "Five Es" to ensure a comprehensive and evidence-based approach to getting more students walking/bicycling.



California State Senator Mark Leno Participates in SF SRTS Walk to School Day 2013



SFSRTS includes a multi-disciplinary partnership of City agencies, non-profits, and public schools. In the 2014-2015 school year, SFSRTS:

- Created a multilingual parent outreach team to deliver culturally-specific messages at 35 elementary schools:
- · Recruited parent champions;
- · Expanded the focus on underserved communities;
- · Held pedestrian/bicycle assemblies;
- Organized after-school bike clubs for 3 middle schools and bike shop programs at 2 high schools;
- Trained, supported and encouraged parents to lead groups of kids to walk/bike to school;
- Organized annual encouragement events; and
 Evaluated the program utilizing travel tallies and parent surveys.



ATP - Cycle 2 - Part B & C - 2015

Additional activities planned for the 2015-2017 school years include:

- · Targeted traffic enforcement around SRTS schools;
- Tailored Transportation Demand Toolkits for each SFUSD school identifying safe walking/bicycling routes, facilities near the schools, and transit connections; and
- · Adoption of individual school policies.

Descriptions of the most relevant programs that complement the SFSRTS program:

<u>Vision Zero:</u> 14 SF agencies have adopted "Vision Zero" with a goal of zero traffic deaths by 2024^{iv}. The SFDPH staff leading SFSRTS sits on the Citywide Vision Zero Taskforce and the SFSRTS Partnership serves as the youth/school subcommittee.

15 MPH School Zones: In 2011, SF was the first large city in CA to implement 15 MPH school zones*, but consistent enforcement is needed to change the driving culture around schools to reduce pedestrian and bicyclist injuries. In fall of 2015, SFSRTS will provide funding for targeted traffic enforcement around SFSRTS schools.

<u>Coordination with SRTS infrastructure projects:</u> The SFSRTS program coordinates with lead agencies who implement infrastructure projects that support walking/biking to school.



ATP - Cycle 2 - Part B & C - 2015

Part B: Narrative Questions Detailed Instructions for: Question #2

QUESTION #2

POTENTIAL FOR REDUCING THE NUMBER AND/OR RATE OF PEDESTRIAN AND BICYCLIST FATALITIES AND INJURIES, INCLUDING THE IDENTIFICATION OF SAFETY HAZARDS FOR PEDESTRIANS AND BICYCLISTS. (0-25 POINTS)

A. Describe the plan/program influence area or project location's history of collisions resulting in fatalities and injuries to non-motorized users and the source(s) of data used (e.g. collision reports, community observation, surveys, audits). (10 points max.)

Every year in SF, approximately 30 people are killed and over 200 more are seriously injured while travelling on city streets (SFDPH Program on Health, Equity and Sustainability, 1/2015). According to the California Office of Traffic Safety, SF has the highest rate of pedestrian and bicyclist deaths and injuries in California cities over 250,000 population. In 2014, 17 pedestrians and 3 bicyclists were killed. In May 2015, a tragic and preventable traffic-related fatality of a middle school student occurred on his way to school (see article in Attachment I-2A).

SFGATE NEWS SPORTS BUSINESS ALE FOOD LIVING TRAVEL REALESTATE CARS

Muni train fatally strikes boy, 12, rushing to school

By Hamed Aleaziz and Evan Sornolisky Updated 10:31 pm, Tuesday, May 12, 2015

Ď f ⊌ 9 ቆ 8

△ ■ 103

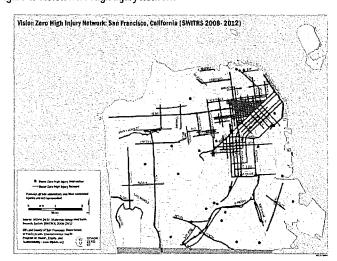




SF identified the Vision Zero High Injury Network^{vi} (see map below) to inform targeted, data-driven traffic safety initiatives to achieve zero deaths by 2024. This network represents 12% (125 miles) of the city's streets where injuries are most concentrated:

- 70% of people severely/fatally injured in vehicles,
- · 76% of people severely/fatally injured on motorcycles,
- 72% of people severely/fatally injured while walking, and
- 74% of people severely/fatally injured while bicycling.

Figure 1. Vision Zero High Injury Network



The Vision Zero High Injury Network is disproportionately concentrated in MTC's "Communities of Concern," concentrations of low-income, disabled, non-English speaking, or immigrant populations that often rely on walking and transit for transportation. SF's Communities of Concern contains almost half (47%) of the Vision Zero High Injury Network and yet only encompasses 30% of all San Francisco's surface streets. Of severe/fatal traffic injuries in 2008-2012, the Vision Zero High Injury Network in Communities of Concern accounted for:

- 47% of people severely injured/killed while walking;
- 42% of people severely injured/killed while bicycling; and
- 34% of people severely injured/killed while in vehicles (including motorcycles).



Pedestrian involved collisions around participating schools

SFSRTS utilizes data to prioritize pedestrian/bicycle safety programming and identify locations to focus our educational efforts. In 2011, SFSRTS developed a prioritization process, based on the 2010 ITE Journal article by Sundstrom et alvii, to [avaiguide non-infrastructure and infrastructure SRTS projects. Data for the prioritization process include: demographics, mode share, and traffic collision history (SWITRS data) around each public school in SFUSD. Highest priority is given to schools: 1) with greatest potential mode shift (difference between number of students within 1-mile and number of those students walking/biking to school); 2) located near intersections with highest percentage of collisions involving pedestrians/bicyclists; and 3) with a higher proportion of disadvantaged students. These data, in combination with data from the Vision Zero High Injury Corridors and Communities of Concern, guide our team in selecting which schools and neighborhoods to focus efforts.

Table 2 below summarizes the number of pedestrian-involved collisions within a ¼ mile of all schools included in the proposed project, and identification of schools located on Vision Zero High Injury Network and in Communities of Concern. See map in Attachment D.

- 1,337 pedestrian-involved collisions within ¼ mile of participating schools (2008-2012)
- 13 (37%) located on the Vision Zero High Injury Network
- 19 (54%) located in Communities of Concern

Table 2. Participating Schools: Pedestrian involved collisions, Location on VZ High Injury Network, and Location within MTC's Communities of Concern

Schools	Pedestrian-involved collisions w/in ¼ mile of school (2008-2012 SWITRS)	Vision Zero High Injury Network?	MTC's Communities of Concern?
Alamo	25	No	No
Álvarado	2	No	No
BVHM K-8	71	Yes	Yes
Carmichael K-5	78	Yes	Yes
Carver	15	Yes	Yes
Chin	61	Yes	Yes
Cleveland	4	No	No

El Dorado	3	No	Yes
Fairmount	26	Yes	No
Feinstein	12	No .	No
Flynn	26	Yes	No
Grattan	9	No	No .
Bret Harte	7	No	Yes
Lau	120	Yes	Yes
Longfellow	19	Yes	Yes
Marshall	108	Yes	Yes
Monroe	31	No	Yes
Parker	98	Yes	Yes
Peabody	37	No	No
Commodore Sloat	24	No	No
Sherman	45	No	No
Spring Valley	57	No	No
Sunnyside	7	No	No
Sunset	19	No	No
ER Taylor	16	No	Yes
Cesar Chavez	66	Yes	Yes
Guadalupe	9	No	No
Rosa Parks	81	No	Yes
Jefferson	27	Yes	Yes
Carmichael Middle	78	Yes	Yes
MLK	23	No	Yes
Denman	42	No	No

Page | 22



		1	I
Francisco	36	No	No
Thurgood			.,
Marshall	17	No	Yes
SF International	38	No	Yes
Totals	1,337	37%	54%

- B. Describe how the project/program/plan will remedy (one or more) potential safety hazards that contribute to pedestrian and/or bicyclist injuries or fatalities; including but not limited to the following possible areas: (15 points max.)
 - Reduces speed or volume of motor vehicles in the proximity of non-motorized users.
 - Improves sight distance and visibility between motorized and non-motorized users.
 - Eliminates potential conflict points between motorized and non-motorized users, including creating
 physical separation between motorized and non-motorized users.
 - Improves compliance with local traffic laws for both motorized and non-motorized users.
 - Addresses inadequate traffic control devices.
 - Eliminates or reduces behaviors that lead to collisions involving non-motorized users.
 - Addresses inadequate or unsafe traffic control devices, bicycle facilities, trails, crosswalks and/or sidewalks.

Recent highly visible collisions, especially those involving children and seniors, have catapulted activists, planners, engineers, police, and others toward working collectively to make considerable changes to improve pedestrian and bicyclist safety. City leaders, including 14 City agencies, have adopted 'Vision Zero' policies challenging SF to eliminate ALL traffic deaths by 2024. On April 14, 2015 the SF Board of Education passed a Vision Zero resolution and included significant language in support of SRTS in their newly adopted Wellness Policy (see Attachment I-1B).

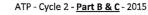
Guided by these new policy efforts from City leaders, the SFSRTS team will remedy potential safety hazards contributing to pedestrian/bicyclist injuries or fatalities in three main ways described below. Refer to Question 1B for more detail.

- 1) Teach youth and parents/guardians about traffic laws, eliminating or reducing behaviors that increase risks of injuries/deaths through operationalizing the goals of Vision Zero and SFUSD wellness policies related to active school transportation.
 - Provide traffic safety curricula to teachers.
 - o Educate students about traffic safety through City Street Investigators curricula.
 - o Train parents/guardians to lead regular walking school buses and bike trains.



ATP - Cycle 2 - Part B & C - 2015

- o Provide skills training during weekend events and Bike PE in middle and high schools.
- Develop neighborhood taskforces for parent/guardian champions and allies who will be trained in safety/planning.
- 2) Increase capacity for youth and parent/guardian engagement in planning. Train youth to analyze traffic safety and propose solutions through City Street Investigators.
- o Train neighborhood taskforces to solicit infrastructure improvements.
- 3) Identify hazards and barriers to walking and biking to/from school as well as potential infrastructure improvements.
 - Professional walk/bike assessments for 4 schools most in need based on % free/reduced price
 meals (FRPM), walking/biking rates, and numbers of pedestrian-involved collisions within ¼ mile of
 school.





QUESTION #3

PUBLIC PARTICIPATION and PLANNING (0-15 POINTS)

Describe the community based public participation process that culminated in the project/program proposal or will be utilized as part of the development of a plan.

A. Who: Describe who was engaged in the identification and development of this project/program/plan (for plans: who will be engaged). (5 points max)

SFSRTS team members bring the needs of their key constituents to the table when planning changes to our program including parents/guardians, youth, school staff, and pedestrians/cyclists advocates. The team includes a multi-disciplinary collaboration of City agencies, non-profits, and schools working together to make SF safer for all school-aged children to walk/bike to school, including:

- · SF Department of Public Health;
- · Shape Up San Francisco;
- SFUSD:
- SF Bicycle Coalition;
- Presidio YMCA/YBike Program;
- · Safe Passage;
- SF Municipal Transportation Agency;
- · SF Department of Environment;
- Walk SF.

See Attachment H for NI workplan; Attachment J for letters of support from SFSRTS partners; and Attachment I-3a for documentation of the identification and development of this project.



B. How: Describe how stakeholders were engaged (or will be for a plan). (4 points max)

Stakeholders were engaged to develop this project in the following ways:

1) SFUSD's Board of Education (BOE) adoption of the "Vision Zero" policy and a new Wellness policy:

- SFUSD Food and Fitness Advisory Committee including parents and youth-provider members made recommendations to update the Wellness Policy. All meetings were publicized and public.
- SFUSD BOE meetings, where the policy was discussed and approved, are publicized and well-attended by parents/guardians and youth-serving providers. The meetings are televised; agendas, minutes posted online.
- SFUSD BOE meetings are accessible by public transportation. Translational services are available.
 Meetings are in the evening to accommodate student and parent schedules.

2) SFSRTS partners and participants:

- Monthly meetings to review our progress and analyze evaluation data.
- The team brainstormed approaches to increase program effectiveness and prioritized ideas based on needs, proven strategies, stakeholder feedback, and potential resources.
- The new, innovative program elements requested in this application were agreed upon collectively by the SFSRTS team (see meeting notes in Attachment I-3B and letters of support in Attachment J).
- Since the SFSRTS program began 2009-10, we have been soliciting parent and staff to improve the
 program. Members of the SFSRTS team have been central players in the City's larger
 pedestrian/bicycle safety work and have incorporated lessons learned from their involvement in those
 projects. The strategies we use to infuse our program with input from stakeholders are:
 - Outreach workers: In 2014-2015, the SFSRTS outreach team included 3 bilingual outreach workers at Walk SF and the SF Bicycle Coalition to work directly with schools to understand the barriers/facilitators to walking/biking to school; encourage and train parent/guardian champions; and support regular walking/biking activities. The outreach workers develop connections with staff, parents/guardians, and speak with parents at events such as back-to-school night, kinder orientation, and during school commute hours. Building relationships with staff and



ATP - Cycle 2 - Part B & C - 2015

- parent/guardians, and developing a regular presence on school campuses has significantly increased the amount of direct stakeholder input.
- Yearly Parent Surveys: We have collected over 17,000 surveys to identify issues that affect a
 parent's decision to allow his/her child to walk to/from school providing valuable feedback, and
 contributing to a better understanding of the barriers parents face trying to ensure their children
 safely get to/from school.

3) Efforts Citywide to Gather Community Feedback:

- Three publicly developed planning documents have also informed our efforts: SF Pedestrian Strategyviii
 (2013), the SFMTA Bicycle Strategyix (2013) and WalkFirstx (2014). Community members and advocates
 representing people who walk/bike as well as vulnerable populations (seniors/youth) were included in the
 development of these plans, and all meetings were open to the public.
 - C. Describe the feedback received during the stakeholder engagement process and describe how the public participation and planning process has improved the project's overall effectiveness at meeting the purpose and goals of the ATP. (5 points max)

Summary feedback:

- 1) SFUSD Wellness Policy/Vision Zero
 - SRTS efforts are a District priority, should be coordinated and increased.
- 2) SFSRTS Partners and Participants
 - Organizing parent champions from schools in a neighborhood rather than each school individually.
 - Involving the broader community especially allies already engaged in increasing safety and promoting walking/biking (e.g. Safe Passage).
 - Training youth and parents/guardians to provide input into infrastructure improvements.
- 3) Parents/Guardians see recent petition included in Attachment I-3C.
 - Surveys: Top five concerns 1) Safety at intersections and crossings; 2) Speed of traffic along
 routes to school; 3) Amount of traffic along routes to school; 4) Time; and 5) Violence/crime along
 the route.
- 4) Citywide efforts



ATP - Cycle 2 - Part B & C - 2015

In all 3 documents (SF Pedestrian Strategy, the SFMTA Bicycle Strategy, and WalkFirst)
 community participants strongly stated the need for safety education.

D. Describe how stakeholders will continue to be engaged in the implementation of the project/program/plan. (1 points max)

Stakeholders will continue to be involved through:

- Monthly team meetings providing opportunity for partners to share feedback from program participants.
- Collaboration with City leaders involved in implementing Vision Zero including SFUSD leadership and on-going public participation in Vision Zero efforts.
- Partnerships with school leaders, parent/guardian champions, after-school providers, safety advocates, and parent surveys provide invaluable feedback to improve the program.



QUESTION #4

IMPROVED PUBLIC HEALTH (0-10 points)

- NOTE: Applicants applying for the disadvantaged community set aside must respond to the below questions with health data specific to the disadvantaged communities. Failure to do so will result in lost points.
 - A. Describe the health status of the targeted users of the project/program/plan. (3 points max)

While San Francisco has a reputation of being a healthy city, we still have too many obese and inactive children at risk for chronic diseases. The 2009 CDC Pediatric Nutrition Surveillancexi reports about 35% of SF youth are overweight or obese. Disparities are striking: nearly half African American and Latino youth ages 5-20 are overweight/obese. SF children face barriers to regular physical activity. 80% of SFUSD elementary schools are not providing the state-mandated minimum PE hoursxii. SFUSD lacks PE teachers, disadvantaged students are less likely to participate in organized sportsxiii, and violence in communities also hinder children's activity. Data from the CA Health Information Survey (CHIS)xiv reveal that 40% of SF youth ages 5-11 are not getting the recommended 1 hour of physical activity/day, and just 20% of disadvantaged kids get 3 or more days of the recommended 1 hour of physical activity/day.

Christina Goette, Sr. Health Program Planner at the SF Department of Public Health provided health statistics listed above.

B. Describe how you expect your project/proposal/plan to enhance public health. (7 points max.)

The SFSRTS project will enhance public health by increasing physical activity in youth and preventing pedestrian injuries and deaths.

In a comprehensive review article in the American Journal of Preventive Medicine^{xv} of strategies used to increase physical activity among youth, active commuting was one of the top 3 ways to reduce obesity among youth. According to the article, "Of the various policies and built environment changes examined, the largest effects were seen with mandatory physical education, classroom activity breaks, and active commuting to school." Increasing physical activity not only helps to reduce overweight/obesity among youth but also helps to develop life-long healthy habits that can have significant impact on their risks for chronic diseases. Research



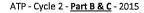
ATP - Cycle 2 - Part B & C - 2015

demonstrates that children who walk or bicycle to school have higher daily levels of physical activity and better cardiovascular fitness than children who do not actively commute to school.xvi

Most recently, an Active Living Research review published by Noreen MacDonald (See Attachment I-4B) documents the public health benefits of SRTS programs, including:

- Active commuting to/from school improves physical/mental health;
- SRTS programs have increased the number of children who walk/bike to school; and
- Unsafe routes make it harder to walk/bike to school. SRTS has made it safer for kids to walk/bike to school.

Lastly, the SFDPH published the SF Strategic Plan for Population Health in June 2014xvii. One indicator is "Percent of residents who have adequate physical activity." One of the strategies to achieve this indicator is "collaborate to promote programs [such as SFSRTS] that create safe, accessible places for active transportation." Therefore, SRTS fulfills a portion of the existing DPH strategic plan.





QUESTION #5

BENEFIT TO DISADVANTAGED COMMUNITIES (0-10 points)

A. Identification of disadvantaged communities: (0 points - SCREENING ONLY)

To receive disadvantaged communities points, projects/programs/plans must be located within a disadvantaged community (as defined by one of the four options below) AND/OR provide a direct, meaningful, and assured benefit to individuals from a disadvantaged community.

- 1. The median household income of the census tract(s) is 80% of the statewide median household income
- 2. Census tract(s) is in the top 25% of overall scores from CalEnviroScreen 2.0
- At least 75% of public school students in the project area are eligible for the Free or Reduced Priced Meals Program under the National School Lunch Program
- 4. Alternative criteria for identifying disadvantage communities (see below)

Provide a map showing the boundaries of the proposed project/program/plan and the geographic boundaries of the disadvantaged community that the project/program/plan is located within and/or benefiting.

Option 1: Median household income, by census tract for the community(ies) benefited by the project:

- Provide all census tract numbers
- Provide the median income for each census track listed
- Provide the population for each census track listed

<u>Option 2:</u> California Communities Environmental Health Screening Tool 2.0 (CalEnviroScreen) score for the community benefited by the project: _____

- Provide all census tract numbers
- Provide the CalEnviroScreen 2.0 score for each census track listed
- Provide the population for each census track listed

Option 3: Percentage of students eligible for the Free or Reduced Price Meals (FRPM) Programs:

In total, 70.42% of students at participating schools are eligible for FRPM

 Provide percentage of students eligible for the FRPM Program for each and all schools included in the proposal – SEE TABLE BELOW.



Table 3. % of Students Eligib	
	Percentage of
	students eligible
	for free or reduced
School Name	meal programs**
Alamo	42.4%
Alvarado	44.9%
BVHM K-8	71.5%
Carmichael K-5	. 84.9%
Carver	90.4%
Chin	84.6%
Cleveland	93.8%
El Dorado	86.3%
Fairmount	66.6%
Feinstein	30.8%
Flynn	76.5%
Grattan	26.4%
Bret Harte	90.2%
Lau	92.4%
Longfellow	83.7%
Marshall	79.8%
Monroe	81.2%
Parker	89.2%
Peabody	24.8%
Commodore Sloat	48.8%
Sherman	45.1%
Spring Valley	87.5%
Sunnyside	37.4%
Sunset	35.1%
ER Taylor	84.1%
Cesar Chavez	93.4%
Guadalupe	83.3%
Rosa Parks	55.0%
Jefferson	40.7%
Carmichael Middle	84.9%
MLK	84.1%
Denman	82.3%
Francisco	88.0%
Thurgood Marshall	84.9%
SF International	89.6%
	Total 70.42%

ATP - Cycle 2 - Part B & C - 2015



Option 4: Alternative criteria for identifying disadvantaged communities:

- Provide median household income (option 1), the CalEnviroScreen 2.0 score (option 2), and if
 applicable, the percentage of students eligible for Free and Reduced Meal Programs (option
 3)
- Provide ADDITIONAL data that demonstrates that the community benefiting from the project/program/plan is disadvantaged
- Provide an explanation for why this additional data demonstrates that the community is disadvantaged
- B. For proposals located within disadvantage community: (5 points max)

 What percent of the funds requested will be expended in the disadvantaged community?

 70.42%

Explain how this percent was calculated.

70.42% of the total students enrolled at the 35 participating schools qualify for FRPM. Refer to table in question 5, option 3. We multiplied enrollment by % FRPM at each school, added the total number of FRPM students, divided by total enrolled in all schools.

C. Describe how the project/program/plan provides (for plans: will provide) a direct, meaningful, and assured benefit to members of the disadvantaged community. (5 points max)
Define what direct, meaningful, and assured benefit means for your proposed project/program/plan, how this benefit will be achieved, and who will receive this benefit.

We will reach underserved families by providing activities listed in Questions 1 and 2 with a team of multilingual outreach workers to deliver culturally and linguistically appropriate educational and outreach messages to monolingual, non-English speaking parents/caregivers.

Furthermore, 13 of the schools listed are located on Vision Zero high injury corridors, most notably in Tenderloin, South of Market, and Chinatown. Recent injury and fatal accidents involving children have raised the profile of the need for these neighborhoods to reduce pedestrian and bicyclist injuries and fatalities and provide accurate information for parents/caregivers who do not have the option to drive their children to schools. Many of these families are recent immigrants, do not own a car, and must walk their children to school. Also, concerns about violence are common in low-income SF neighborhoods, concentrated in MTC's Communities of Concern.



ATP - Cycle 2 - Part B & C - 2015

Walking school buses supported by SFSRTS Program have made great strides in increasing safety by providing more eyes on the streets. We are integrating Safe Passage into our program to increase personal safety perceptions, which will increase willingness to walk/bike to school.





QUESTION #6

COST EFFECTIVENESS (0-5 POINTS)

A. Describe the alternatives that were considered and how the ATP-related benefits vs. project-costs varied between them. Explain why the final proposed alternative is considered to have the highest Benefit to Cost Ratio (B/C) with respect to the ATP purpose of "increased use of active modes of transportation".

(3 points max.)

The proposed project is the most cost effective option available to SFSRTS. Previously, we conducted classroom lessons on walking/biking, which were labor intensive and had to be repeated every year. Our previous approach was also limited because elementary students do not decide how they get to/from school, their parents/guardians do.

Outreach targeting parents with children in the same neighborhood is the most cost effective use of funds. In-school curricula is more effective with middle and high school students; therefore, we are proposing bike PE at Middle/High schools. Finally, the City Street Investigators curricula is cost effective because we will train afterschool providers to implement the curricula, and several afterschool providers work with students from multiple schools.

According to the Active Living Research study, SRTS can lower health care costs for and families and municipalities. The total cost of implementing the proposed SFSRTS project may be for \$2.8 million; however, it will at a minimum produce cost reductions associated with injury and obesity listed below.

Public Health Costs of Pedestrian Injuries: In 2010, the UCSF Injury Center reported the total medical cost of pedestrian injuries at San Francisco General Hospital was \$15 million annually with approximately 76% of the total costs charged to public funds (e.g., Medicare and Medicaid). Total costs for pedestrian injuries are higher, totaling \$564 million annually, applying the US Department of Transportation guidance on estimating the overall benefits of preventing fatalities and injuries, a more comprehensive estimate of the value of preventing injuries and deaths than medical costs alone.

<u>Public Health Costs of Physical Inactivity:</u> Physical inactivity is linked to costly health conditions including obesity and type 2 diabetes. A recent report by the SF Budget and Legislative Analyst officexix found that obesity costs SF between \$309-\$418 Million annually and type 2 diabetes costs SF \$429-\$526 Million.



ATP - Cycle 2 - Part B & C - 2015

B. Use the ATP Benefit/Cost Tool, provided by Caltrans Planning Division, to calculate the ratio of the benefits of the project relative to both the total project cost and ATP funds requested. The Tool is located on the CTC's website at: http://www.dot.ca.gov/hq/tpp/offices/eab/atp.html. After calculating the B/C ratios for the project, provide constructive feedback on the tool (2 points max.)

$$\left(\frac{\textit{Benefit}}{\textit{Total Project Cost}}\right)$$
 and $\frac{\textit{Benefit}}{\textit{Funds Requested}}$.

The benefit cost ratio for this program is found to be 289.67. (see Attachment I-6b). SRTS NI data is collected from the SFSRTS Partnership. The collision data is based on SWITRS.

For NI projects, the B/C tool appears to calculate the number of new active transportation users a program will generate, but then does not include that in the mobility or recreation calculations. It seems that only infrastructure projects can claim these benefits.

Additionally, the locked column widths to do not accommodate numbers higher than \$999,999 without hiding the full amount. This makes double checking entries and calculations difficult. Boxes 2e and 2f would be clearer if it had a header that said "select only one."





QUESTION #7

LEVERAGING OF NON-ATP FUNDS (0-5 points)

A. The application funding plan will show all federal, state and local funding for the project: (5 points max.)

SFDPH and SFUSD will provide direct services outside of the requested ATP amount, which accounts for 5.48% of total project costs. Below is a list of positions and amounts leveraged from non-ATP funds over the two years of the proposed project.

Agency	Job Title	FTE	Tota	al Salaries	То	tal Fringe	Tota	al Personnel
SFDPH	Senior Health Educator	5%	\$	10,720	\$	5,360	\$	16,080
SFDPH	Health Educator	30%	\$	59,771	\$	29,886	\$	89,657
SFDPH	Administrative Analyst	5%	\$	7,064	\$	3,532	\$	10,596
	SUBTOTA	AL SFDPH	\$	77,555	\$	38,777	\$	116,332
SFUSD	Director of Sustainability	10%	\$	11,360	\$	5,680	\$	17,040
	SUBTOT	AL SFUSD	\$	11,360	\$	5,680	\$	17,040
TOTAL L	EVERAGED FUNDS		\$	88,914	\$	44,457	\$	133,372

QUESTION #8

USE OF CALIFORNIA CONSERVATION CORPS (CCC) OR A CERTIFIED COMMUNITY CONSERVATION CORPS (0 or -5 points)

- Step 1: Is this an application requesting funds for a Plan (Bike, Pedestrian, SRTS, or ATP Plan)?
 - Yes (If this application is for a Plan, there is no need to submit information to the corps and there will be no penalty to applicant: 0 points)
 - No (If this application is NOT for a Plan, proceed to Step #2)
- Step 2: The applicant must submit the following information via email concurrently to <u>both</u> the CCC <u>AND</u> certified community conservation corps prior to application submittal to Caltrans. The CCC and certified community conservation corps will respond within five (5) business days from receipt of the information. **SEE ATTACHMENT I-8.**
 - Project Title
 - · Project Description
 - Detailed Estimate
 - Project Schedule
 - Project Map
 - Preliminary Plan

California Conservation Corps representative:

Name: Wei Hsieh Email: atp@ccc.ca.gov Phone: (916) 341-3154 Community Conservation Corps representative:

Name: Danielle Lynch

Email: inquiry@atpcommunitycorps.org

Phone: (916) 426-9170

Step 3: The applicant has coordinated with Wei Hsieh with the CCC <u>AND</u> Danielle Lynch with the certified community conservation corps and determined the following (check appropriate box):

Neither corps can participate in the project (0 points)

	Applicant intends to utilize the CCC or a certified community conservation corps on the following items listed below (0 points).
_	

- Applicant has contacted the corps but intends not to use the corps on a project in which either corps has indicated it can participate (-5 points)
- ☐ Applicant has not coordinated with both corps (-5 points)

The CCC and certified community conservation corps will provide a list to Caltrans of all projects submitted to them and indicating which projects they are available to participate on. The applicant must also attach any email correspondence from the CCC and certified community conservation corps to the application verifying communication/participation.



QUESTION #9

APPLICANT'S PERFORMANCE ON PAST GRANTS AND DELIVERABILITY OF PROJECTS

(0 to-10 points OR disqualification)

A. Applicant: Provide short explanation of the Implementing Agency's project delivery history for all projects that include project funding through Caltrans Local Assistance administered programs (ATP, Safe Routes to School, BTA, HSIP, etc.) for the last five (5) years.

We have successfully delivered all our projects, including submittals of Request for Authorization to Proceed (E-

76) and project close out. SFSRTS, led by the SF Department of Public Health, has never had a red flag on any

Caltrans projects. See below for list of all SRTS grants received.

Year(s)	Federal Funding Received	Funding Source	Project ID #
2009-2011	\$500,000	CalTrans – Federal SRTS Cycle 1 Program	SRTSLNI-6447(001)
	\$389,536	SF General Fund	
2011-2013	\$500,000	MTC Safe Routes to School Cycle 1	CML-6447(004)
	\$90,000	SF General Fund	
2013-2014	\$500,000	CalTrans- Federal SRTS Cycle 3	SRTSLNI-6447(005)
2014-2017	\$1,439,000	MTC Safe Routes to School Cycle 2	CML-6447(006)
2015-2017	\$990,000	ATP Cycle 1	ATPLNI-6447(007)

B. Caltrans response only:

Caltrans to recommend score for deliverability of scope, cost, and schedule based on the overall application.



Part C: Application Attachments

Applicants must ensure all data in this part of the application is fully consistent with the other parts of the application. See the Application Instructions and Guidance document for more information and requirements related to Part C.

List of Application Attachments

The following attachment names and order must be maintained for all applications. Depending on the Project Type (I, NI or Plans) some attachments will be intentionally left blank. All non-blank attachments must be identified in hard-copy applications using "tabs" with appropriate letter designations

Application Signature	gnature	Page
-----------------------	---------	------

Required for all applications

ATP - PROJECT PROGRAMMING REQUEST (ATP-PPR)

Attachment B

Attachment A

Required for all applications

Engineer's Checklist

Attachment C

Required for Infrastructure Projects

Project Location Map

Attachment D

Required for all applications

Project Map/Plans showing existing and proposed conditions

Attachment E

Required for Infrastructure Projects (optional for 'Non-Infrastructure' and 'Plan' Projects)

Photos of Existing Conditions

Attachment F

Required for all applications

Project Estimate

Attachment G

Required for Infrastructure Projects

Non-infrastructure Work Plan (Form 22-R)

Attachment H

Required for all projects with Non-Infrastructure Elements

Narrative Questions backup information

Attachment I

Required for all applications

Label attachments separately with "H-#" based on the # of the Narrative Question

Letters of Support

Attachment J

Required or Recommended for all projects (as designated in the instructions)

Additional Attachments

Attachment K

Additional attachments may be included. They should be organized in a way that allows application reviews easy identification and review of the information.



ATP - Cycle 2 - Part B & C - 2015

References

- i Plan Bay Area Regional Transportation Plan (2013) Available at: www.mtc.ca.gov/planning/plan.bay area/
- For information about data collection procedures, see: http://www.saferoutesinfo.org/data-central/data-collection-forms
- More information about the City Street Investigators Program can be found here: http://helenrosenthal.com/wp-content/uploads/2014/11/Vision_Zero_Education_Program_Catalog_v3.pdf
- № For a full list of supporters, see http://visionzerosf.org/about/support-for-vision-zero.
- v http://walksf.org/walk-sf-win-safer-speed-zones-completed-around-181-sf-schools
- vi http://www.joomag.com/magazine/vision-zero-san-francisco/0685197001423594455?short
- vii Sundstrom, et al (2010) Prioritizing Schools for Safe Routes to School Infrastructure Projects, ITE Journal, volume 80 (2): 24-28.
- viii San Francisco Pedestrian Strategy. (2013) Available at: http://www.sfmayor.org/modules/showdocument.aspx?documentid=243
- $\begin{tabular}{l} \times SFMTA Bicycle Strategy. (2013). Available at: $$\underline{\text{http://www.sfmta.com/slites/default/files/projects/BicycleStrategyFinal-accessible.pdf}$$
- x http://walkfirst.sfplanning.org
- xi http://www.cdc.gov/pednss/pdfs/PedNSS_2009.pdf
- xil http://www.sfgov3.org/modules/showdocument.aspx?documentid=1622
- *** Hanson, T.L., Austin, G.A. (2003) Are student health risks and low resilience assets an impediment to the academic progress of schools? (California Healthy Kids Survey factsheet 3) Los Alamitos, CA: WestEd.
- xiv http://ask.chis.ucla.edu/
- xv Bassett et al. (2013). Estimated Energy Expenditures for School-Based Policies and Active Living Am J Prev Med, volume 44(2):108 –113
- xii Davison KK, Werder JL, Lawson CT. (2008) Children's active commuting to school: current knowledge and future directions. *Prev Chronic Dis volume 5*(3). http://www.ncbl.nlm.nih.gov/pmc/articles/PMC2483568/ Accessed May 15, 2015
- xiiihttps://www.sfdph.org/dph/files/hc/HCCommPublHith/Agendas/2014/May%2020/SF%20Strategic%20Plan%20Draft%20May%2015 %202014-1.pdf
- *Viii http://www.cde,ca.gov/ds/sd/sd/filessp.asp
- xix http://www.sfbos.org/Modules/ShowDocument.aspx?documentid=47337

File No. 160158



Introduction Form

By a Member of the Board of Supervisors or the Mayor

I he	reby submit the following item for introduction (select only one):	Time stamp or meeting date
\boxtimes	1. For reference to Committee. (An Ordinance, Resolution, Motion, or Charter Amendment	nt)
	2. Request for next printed agenda Without Reference to Committee.	
	3. Request for hearing on a subject matter at Committee.	
] in assimon!
	4. Request for letter beginning "Supervisor	inquires"
	5. City Attorney request.	
	6. Call File No. from Committee.	
	7. Budget Analyst request (attach written motion).	
	8. Substitute Legislation File No.	
	9. Reactivate File No.	
	10. Question(s) submitted for Mayoral Appearance before the BOS on	
	☐ Small Business Commission ☐ Youth Commission ☐ Ethics Comm☐ Planning Commission ☐ Building Inspection Commission ☐ For the Imperative Agenda (a resolution not on the printed agenda), use a Imperative sor(s):	n
Supe	ervisor Scott Wiener	
Subje	ect:	
1	ept And Expend Grant - San Francisco Safe Routes To School Program 2017-2019 Non-Infra 97,000	structure Project -
The t	text is listed below or attached:	
\$2,79 to Sc statin	olution authorizing the San Francisco Department of Public Health to accept and expend a gra 97,000 in Active Transportation Program Funds through Metropolitan Transportation Commischool Grant Program for the period of September 1, 2017, through August 31, 2019, waiving assurance to complete the project, and to delegate authorization to execute these agreement adments thereto to the Director of Health.	ssion's Safe Routes indirect costs,
	Signature of Sponsoring Supervisor:	
For (Clerk's Use Only:	

File No. 160158

FORM SFEC-126: NOTIFICATION OF CONTRACT APPROVAL

(S.F. Campaign and Governmental Conduct Code § 1.126)

City Elective Officer Information (Please print clearly.) Name of City elective office(s): Members, SF Board of Supervisors Contractor Information (Please print clearly.) Name of contractor: San Francisco Study Center Please list the names of (1) members of the contractor's board of directors; (2) the contractor's chief executive officer, chief financial officer and chief operating officer; (3) any person who has an ownership of 20 percent or more in the contractor; (4, any subcontractor listed in the bid or contract; and (5) any political committee sponsored or controlled by the contractor. Use additional pages as necessary. See Attached Contractor address: 1663 Mission Street, Suite 504, San Francisco, CA 94103 Date that contract was approved: Amount of contract: \$2,126,658 Describe the nature of the contract that was approved:
Members, SF Board of Supervisors Contractor Information (Please print clearly.) Name of contractor: San Francisco Study Center Please list the names of (1) members of the contractor's board of directors; (2) the contractor's chief executive officer, chief financial officer and chief operating officer; (3) any person who has an ownership of 20 percent or more in the contractor; (4, any subcontractor listed in the bid or contract; and (5) any political committee sponsored or controlled by the contractor. Use additional pages as necessary. See Attached Contractor address: 1663 Mission Street, Suite 504, San Francisco, CA 94103 Date that contract was approved: Amount of contract: \$2,126,658 Describe the nature of the contract that was approved:
Contractor Information (Please print clearly.) Name of contractor: San Francisco Study Center Please list the names of (1) members of the contractor's board of directors; (2) the contractor's chief executive officer, chief financial officer and chief operating officer; (3) any person who has an ownership of 20 percent or more in the contractor; (4) any subcontractor listed in the bid or contract; and (5) any political committee sponsored or controlled by the contractor. Use additional pages as necessary. See Attached Contractor address: 1663 Mission Street, Suite 504, San Francisco, CA 94103 Date that contract was approved: Amount of contract: \$2,126,658 Describe the nature of the contract that was approved:
Name of contractor: San Francisco Study Center Please list the names of (1) members of the contractor's board of directors; (2) the contractor's chief executive officer, chief financial officer and chief operating officer; (3) any person who has an ownership of 20 percent or more in the contractor; (4, any subcontractor listed in the bid or contract; and (5) any political committee sponsored or controlled by the contractor. Use additional pages as necessary. See Attached Contractor address: 1663 Mission Street, Suite 504, San Francisco, CA 94103 Date that contract was approved: Amount of contract: \$2,126,658 Describe the nature of the contract that was approved:
Name of contractor: San Francisco Study Center Please list the names of (1) members of the contractor's board of directors; (2) the contractor's chief executive officer, chief financial officer and chief operating officer; (3) any person who has an ownership of 20 percent or more in the contractor; (4, any subcontractor listed in the bid or contract; and (5) any political committee sponsored or controlled by the contractor. Use additional pages as necessary. See Attached Contractor address: 1663 Mission Street, Suite 504, San Francisco, CA 94103 Date that contract was approved: Amount of contract: \$2,126,658 Describe the nature of the contract that was approved:
San Francisco Study Center Please list the names of (1) members of the contractor's board of directors; (2) the contractor's chief executive officer, chief financial officer and chief operating officer; (3) any person who has an ownership of 20 percent or more in the contractor; (4) any subcontractor listed in the bid or contract; and (5) any political committee sponsored or controlled by the contractor. Use additional pages as necessary. See Attached Contractor address: 1663 Mission Street, Suite 504, San Francisco, CA 94103 Date that contract was approved: Amount of contract: \$2,126,658 Describe the nature of the contract that was approved:
financial officer and chief operating officer; (3) any person who has an ownership of 20 percent or more in the contractor; (4) any subcontractor listed in the bid or contract; and (5) any political committee sponsored or controlled by the contractor. Use additional pages as necessary. See Attached Contractor address: 1663 Mission Street, Suite 504, San Francisco, CA 94103 Date that contract was approved: Amount of contract: \$2,126,658 Describe the nature of the contract that was approved:
Contractor address: 1663 Mission Street, Suite 504, San Francisco, CA 94103 Date that contract was approved: Amount of contract: \$2,126,658 Describe the nature of the contract that was approved:
1663 Mission Street, Suite 504, San Francisco, CA 94103 Date that contract was approved: Amount of contract: \$2,126,658 Describe the nature of the contract that was approved:
1663 Mission Street, Suite 504, San Francisco, CA 94103 Date that contract was approved: Amount of contract: \$2,126,658 Describe the nature of the contract that was approved:
\$2,126,658 Describe the nature of the contract that was approved:
Sole source for the SF Safe Routes to School 2017-2019 Non-Infrastructure Project
Comments: This contractor was included in approved grant application and contractor and subcontractors were involved in the process
This contract was approved by (check applicable):
□ the City elective officer(s) identified on this form (Mayor, Edwin M. Lee)
X a board on which the City elective officer(s) serves San Francisco Board of Supervisors
Print Name of Board
□ the board of a state agency (Health Authority, Housing Authority Commission, Industrial Development Authority Board, Parking Authority, Redevelopment Agency Commission, Relocation Appeals Board, Treasure Island Development Authority) on which an appointee of the City elective officer(s) identified on this form sits
Print Name of Board
Filer Information (Please print clearly.)
Name of filer: Contact telephone number: Clerk of the SF Board of Supervisors (415) 554-5184
Address: City Hall, Room 244 E-mail:
1 Dr. Carlton B. Goodlett Place Board.of.supervisors@sfgov.org
Signature of City Elective Officer (if submitted by City elective officer) Date Signed
Signature of Board Secretary or Clerk (if submitted by Board Secretary or Clerk) Date Signed

San Francisco Study Center 2015 Board of Directors 2–Year Terms

John Burks, President
Emeritus Faculty, Journalism
Department
San Francisco State University
95 Salada Avenue
Pacifica, CA 94044
(650) 355-7169 (H)
john.burks777@gmail.com
No other Board Affiliations

Richard Livingston, Vice President Co-founder and administrator of EXIT theater

156 Eddy Street
San Francisco, CA 94102
(415) 673-5944 (W)
(415) 931-2699 (F)
mail@sffringe.org
Other Board Affiliations:
Exit Theatre, Board Member

Reiko Homma True, Ph.D *Psychologist* 5326 Silva Avenue El Cerrito, CA 94530 (510) 233-2082 (H) (510) 233-2997 (F) reikotr@gmail.com
No Other Affiliations

Stas Margaronis

President, Santa Maria Steel, Business Journalist & Author, Co-founder of Study Center

452 Derby Lane Santa Rosa, CA 95404 (707) 586-2426 (H) apmargaronis@gmail.com No Other Affiliations Hazim N. Elbgal

Vice President, Bank of the West

Branch Manager I

San Francisco Main Branch

San Francisco, CA 94104

helbgal@bankofthewest.com

James D. McWilliams, Esq.

Mental Health Advocate, Community
Representitive, Attorney
145 Monte Cresta Ave. # 404
Oakland, CA. 94611
(510) 595-8486(H)
(510) 393-2854 (C)
jmcwilli@sonic.net
No other Affiliations

Ben Fong-Torres

Member of Executive committee;

Chronicle columnist, author, Print and
Broadcast Journalist

812 Castro Street
San Francisco, CA 94114

(415) 730-6347 (H)

Roxie Theater Advisory Board

fongtorres@gmail.com

Tina Tong Yee, Ph.D.

Treasurer

Clinical and Consulting Psychologist

Former Director of Cultural Competency

& Client Relations,

SF Community Behavioral Health Services
5709 Geary Blvd.

San Francisco, CA 94121

San Francisco, CA 94121 tinatyee@hotmail.com (415) 752-6499 No Other Affiliation Chief Executive Officer: Geoffrey Link

Chief Financial Officer: James Bangura

Chief Operating Officer: Leonor Vera

There is NO person who has an ownership of 20 percent or more in the contractor or any political committee sponsored or controlled by the contractor.

Subcontractors are:

- 1. San Francisco Unified School District
- 2. Presidio YMCA
- 3. San Francisco Bicycle Coalition
- 4. Walk San Francisco
- 5. Safe Passage

		,				