

Port of San Francisco FY 2016-17 & FY 2017-18 Budget Overview

David His photography

March 16, 2016

Budget and Finance Committee



2-Year Budget Overview

✓ SUPPORTS STRATEGIC OBJECTIVES

LIT

- ✓ CAPITAL INVESTMENTS \geq 25% OPERATING INCOME
- ✓ OPERATING RESERVE ≥ 15% OPERATING EXPENSES

Strategic Plan: A Vibrant and Diverse Waterfront

Renewal Engagement Livability Resiliency **Sustainability Economic Vitality** Stability

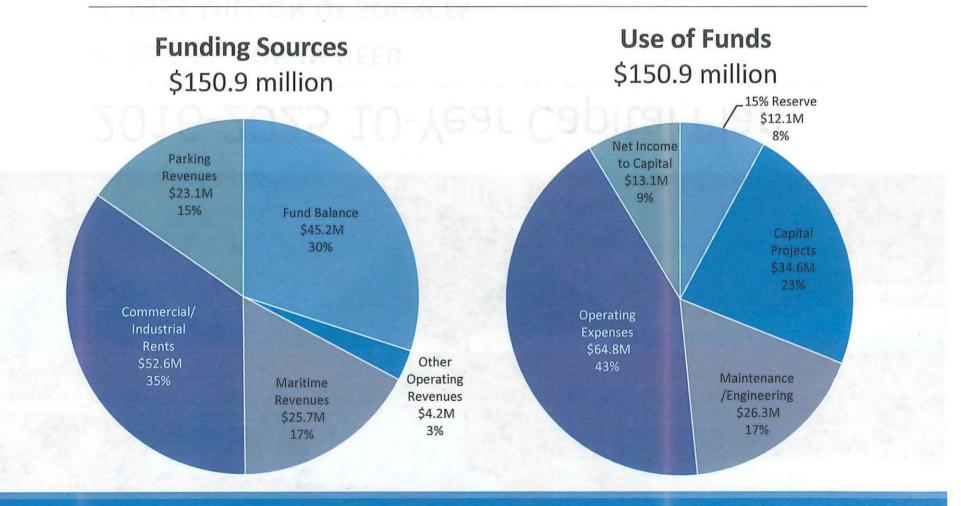





Port Financial Overview Balancing Needs with Limited Resources



Budget Overview Fiscal Year 2016-17 Sources & Uses

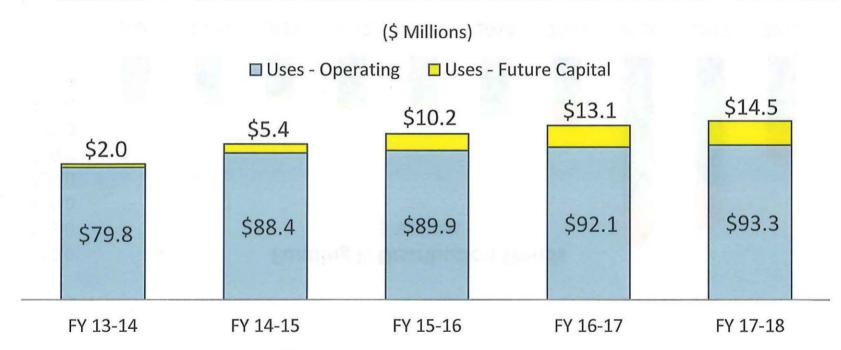




2016-2025 10-Year Capital Plan

- ✓ \$2.1 BILLION IN NEED
- ✓ \$854 MILLION OF SOURCES
- \$1.13 BILLION IN NEED IN 2025
- THE SEAWALL PROJECT IS NOT INCLUDED IN THE PLAN

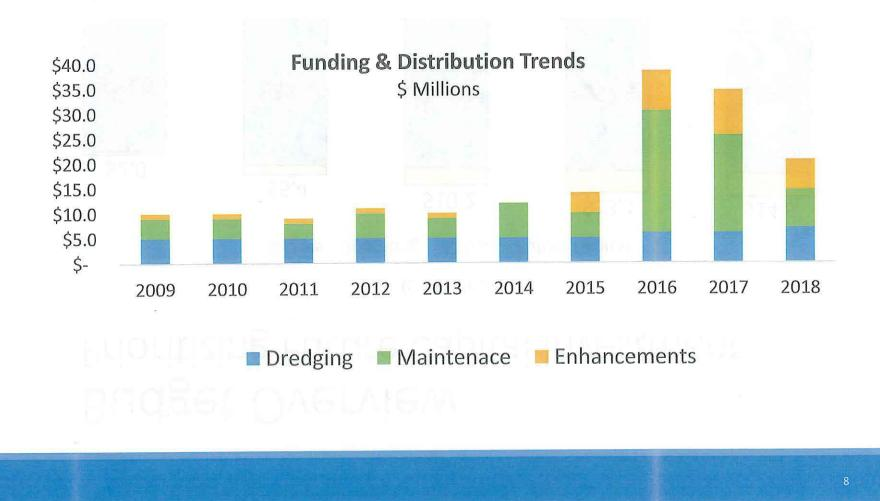
Budget Overview Prioritizing Future Capital Investment




Limiting Operating Expenditure Growth

- Protects the Port during next economic downturn
 - Allows the Port to prioritize capital investments

Capital Budget Historic & Proposed Funding Levels





2-Year Capital Budget

- ✓ FACILITY REPAIR & REPLACEMENT
- ✓ CRITICAL INFRASTRUCTURE
- ✓ STRATEGIC INVESTMENTS
- ✓ WATERFRONT ENHANCEMENTS

Capital Budget Balanced Investments

Priority Areas \$55.2 million Promote People to Maritime Commerce Waterfront Navigation 27% Revenue Generation 13% Life Safety/ Code/ 42%

\$55.2 million Proposed Funding:

- 29 projects, including South Beach Harbor
- \$38.9 million (71%) renewal projects in the 10-Year Capital Plan
- \$16.3 million (29%) enhancement projects that support Strategic Objectives

Completed Projects Will Support:

- \$6.4 million annual revenue at stabilization
- \$44.3 million net revenue over 10 years

And Improve Life Safety Through:

- Upgraded fire protection systems
- Stronger/safer facilities
- Security enhancements

Strategic Plan: Livability Awards and payments to LBEs have grown over time

Contract Awards

	Contracts Awarded	Total Dollars Awarded	Total LBE Dollars Awarded	LBE Amount
FY 2013/14	12	\$4.6 million	\$1.4 million	31%
FY 2014/15	14	\$9.6 million	\$6.6 million	69%
FY 2015/16 Q1 & 2	6	\$556 thousand	\$420 thousand	76%


Contract Expenditures

	Total Dollars Paid	Total Dollars Paid to LBEs	LBE Amount
FY 2013/14	\$67.5 million	\$22.5 million	33%
FY 2014/15	\$12.3 million	\$5.7 million	47%
FY 2015/16 Q1 & 2	\$4.2 million	\$2.1 million	51%

Strategic Plan: Economic Vitality

Mission Bay Ferry Terminal, \$3.5 million

- New Maritime facility to service Mission Bay neighborhoods and businesses
- \$6.9 million Initial Design Phase; \$42 million estimated project cost



Strategic Plan: Renewal & Stability

Wood Pile Crew

Continue funding for a Pile Crew that was originally funded in FY 2013-14

Concrete Pile Crews

- Two new crews will focus on concrete substructures
- 15 FTEs added to the budget
- Supported by previously funded projects

Cement Mason Crew

- One new crew will repair sheds and other facilities
- 2 FTEs added to the budget



This approach builds on the Port's track record of achieving significant project savings by employing project maintenance crews

Strategic Plan: Resiliency

Study and plan for sea wall repair in response to sea level rise, earthquakes and natural disasters

1. Critical aging infrastructure that defines the waterfront, supports the Embarcadero and protects the City's Downtown

The Mayor's Office is supporting efforts to develop a financing plan

Port Harbor Fund will have limited ability to support project

Will rely heavily upon other sources of funds



