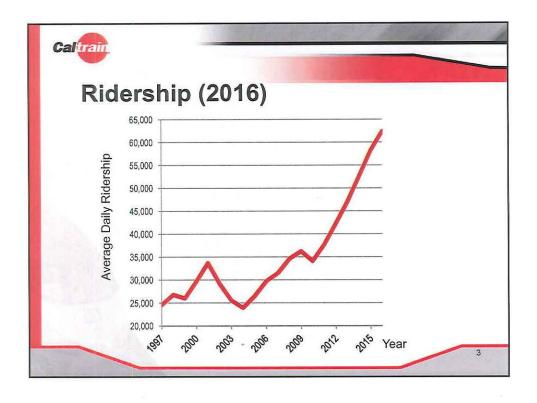



Fle# 160776 Received in Convette 7/27/16 fr.




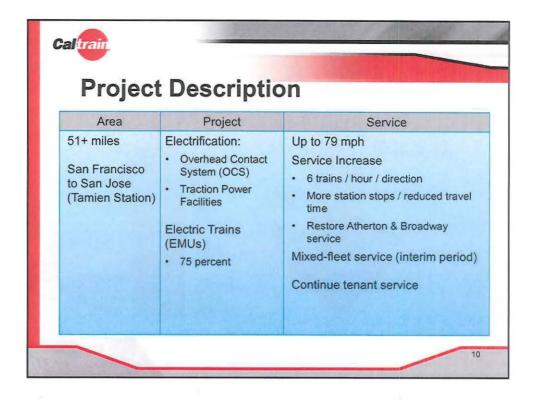
| | IOP IN | ains | (Northbound | | |
|--------------|---------|-------------|------------------------------|---------------------------------|--|
| Trair No. | | Max Load | Train Seating Capacity | Percent o Seated Capacity | |
| 319 | 7:03 AM | 951 | 762 | 125% | |
| 323 | 7:45 AM | 950 | 762 | 125% | |
| 329 | 8:03 AM | 882 | 762 | 116% | |
| 375 | 5:23 PM | 841 | 762 | 110% | |
| 217 | 6:57 AM | 818 | 650 | 126% | |
| 225 | 7:50 AM | 764 | 762 | 100% | |
| 269 | 4:39 PM | 756 | 762 | 99% | |
| 313 | 6:45 AM | 747 | 762 | 98% | |
| 233 | 8:40 AM | 722 | 650 | 111% | |
| 215 | 6:50 AM | 719 | 650 | 111% | |






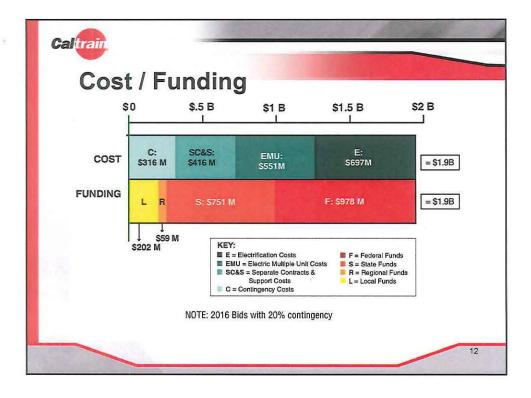






| ervice Bene | efits | |
|---------------------------------------|------------|------------|
| Metric | Today | PCEP |
| Trains / peak hour / direction | 5 | 6 |
| Passengers / peak hour / direction | 5,100 | 6,300 |
| Example Baby Bullet 7 | Train | |
| Retain 5-6 stops | 60 minutes | 45 minutes |
| Retain SF to SJ 60 minutes | 6 stops | 13 stops |
| Example Redwood Cit | y Station | |
| Train stops / peak | 3 | 5 |





| 7-Party Supplen | nental N | IOU | |
|--|---|-------------------|--|
| Agency | Date | Vote | |
| Peninsula Corridor Joint Powers Board | May 5, 2016 | Unanimous Support | |
| San Mateo County Transportation Authority Board | June 2, 2016 | Unanimous Support | |
| Santa Clara Valley Transportation Authority Board | June 2, 2016 | Unanimous Support | |
| Metropolitan Transportation Commission | June 22, 2016 | Unanimous Support | |
| San Francisco County Transportation Authority Board | June 28, 2016 | Unanimous Support | |
| SF Board of Supervisors | Budget & Finance Subcommittee Schedule July 27, 2016 | | |
| California High Speed Rail Authority Board | Scheduled August 9, 2016 | | |

*

