

Presented in Committee - May 16, 2018

Top of Broadway Community Benefit District



Legislative Overview

Community Benefit Districts (CBDs) / Business Improvement Districts (BIDs) are governed by:

- State law
 - "1994 Act"
- Local law
 - "Article 15"



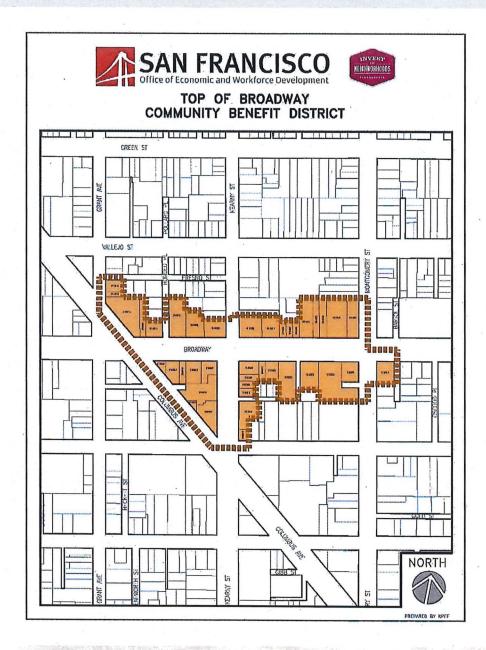
Review Process

This resolution covers the Annual Report for FY 2016-2017

- OEWD ensures that all CBDs/BIDs are meeting their management plans.
- OEWD staff conducts an annual review of the Annual Report and CPA Financial Review.
- OEWD provides the Board Supervisors with a summary memo.

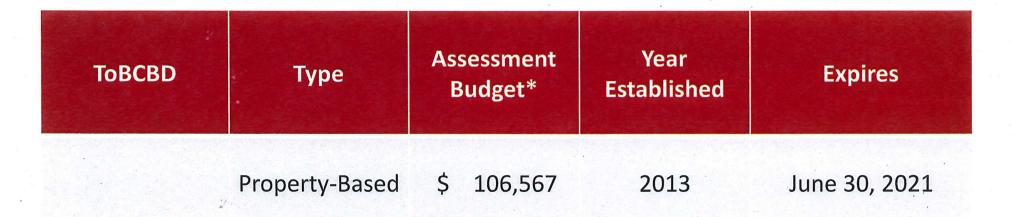


Parcel Map





ToBCBD Formation



*budget identified in management plan



ToB Operations

• Staff

- Executive Director Marco Li Mandri
- District Directór Dominic Li Mandri
- Service Areas
 - District Identity
 - This program includes marketing, public relations, special events, and street enhancements, such as signage, historical markers, and banners, for the district.

Street Operations, Beautification and Order (SOBO)

 This service area includes street maintenance and beautification – including but not limited to graffiti removal, sidewalk cleaning, periodic steam cleaning, trimming trees, and cleaning tree wells.

Administration, Organization and Corporate Operations

 Admin and operations includes oversight of service contract, implementation of major projects, staffing the Board of Directors and Committees, and general day to day operations.



BENCHMARKS

OEWD's staff reviewed the following budget related benchmarks for ToB:

Benchmark 1 – Whether the variance between the budget amounts for each service category was within 10 percentage points from the management plan.

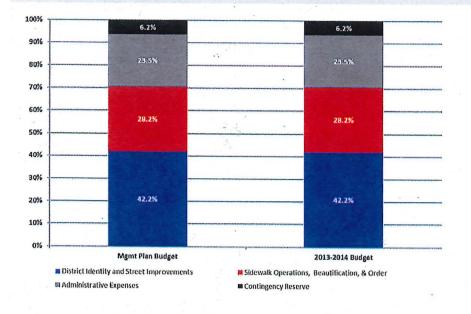
Benchmark 2 – Whether one percent (1%) of ToB's actuals came from sources other than assessment revenue.

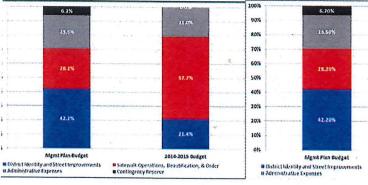
Benchmark 3 - Whether the variance between the budget amounts for each service category was within 10 percentage points from the actuals.

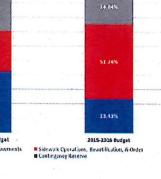
Benchmark 4 - Whether CBD is indicating the amount of funds carried over from the current fiscal year and designating projects to be spent in the upcoming fiscal year.

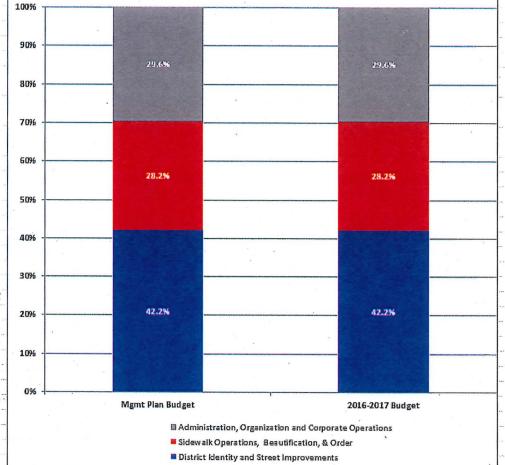


Management Plan vs. Annual Budgets





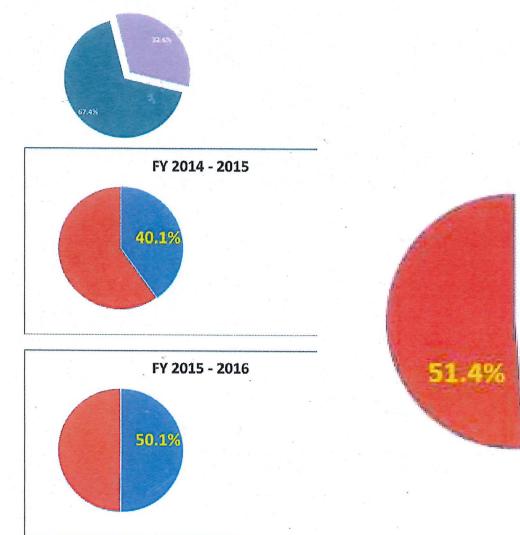






Assessment Revenue & Other Income

FY 2013 - 2014



FY 2016 - 2017

48.6%

Non-Assessment Revenue 48.65%
Special Benefit Assessments 51.35%



Budget vs Actuals

	Service Category	FY 2013-2014 Variance % Points	FY 2014-2015 Variance % Points	FY 2015-2016 Variance % Points	FY 2016-2017 Variance % Points
	District identity	-6.9	+4.89	-0.02%	0%
	Sidewalk Operations, Beautification & Order	+16.7	-7.25	-7.11%	0%
	Administration, Organization &Corporate Operations	-3.7	+2.36	+7.13%	0%
	Contingency Reserve	-6.2%	0%	0%	0%
5	AN				



FY 16-17 Carryover

Designated Projects for FY 16-17	Amount	Spenddown Timeline
District Identity and Streetscape Improvement	\$47,500.00	FY 2017 -18
Sidewalk Operations, Beautification, and Order	\$142,000.00	FY 2017 -18
Administration, Organization, and Corporate Operations	\$57,900.00	FY 2017 -18
Total Designated Amount	\$247,400.00	



Findings and Recommendations for ToB

In completing the review of the ToB CBD's annual report and financials, OEWD sets forth the following findings and recommendations:

- ToB CBD met all 4 benchmarks
- OEWD reviewed district website and found it to be in compliance
- In early FY 16-17, CBD webpage went down OEWD recommended the CBD determine if these web issues were caused by internal errors, if so OEWD recommended hiring a web page manager to ensure the site is constantly reachable. These issues were addressed and fixed by the CBD
- ToB CBD was successful in obtaining approximately 49% of total budget from nonassessment sources
- Maintained an active board of directors and committee members






Top of Broadway Community Benefit District (ToBCBD)

Presentation to San Francisco Government Audit & Oversight Committee Fiscal Year 2016-2017

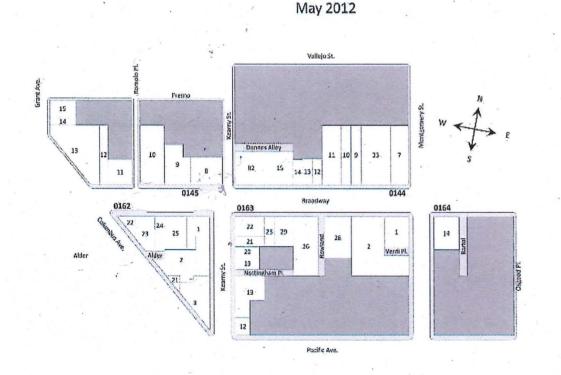




May 16th, 2018

Top of Broadway, CBD

ToBCBD District Boundary and Information

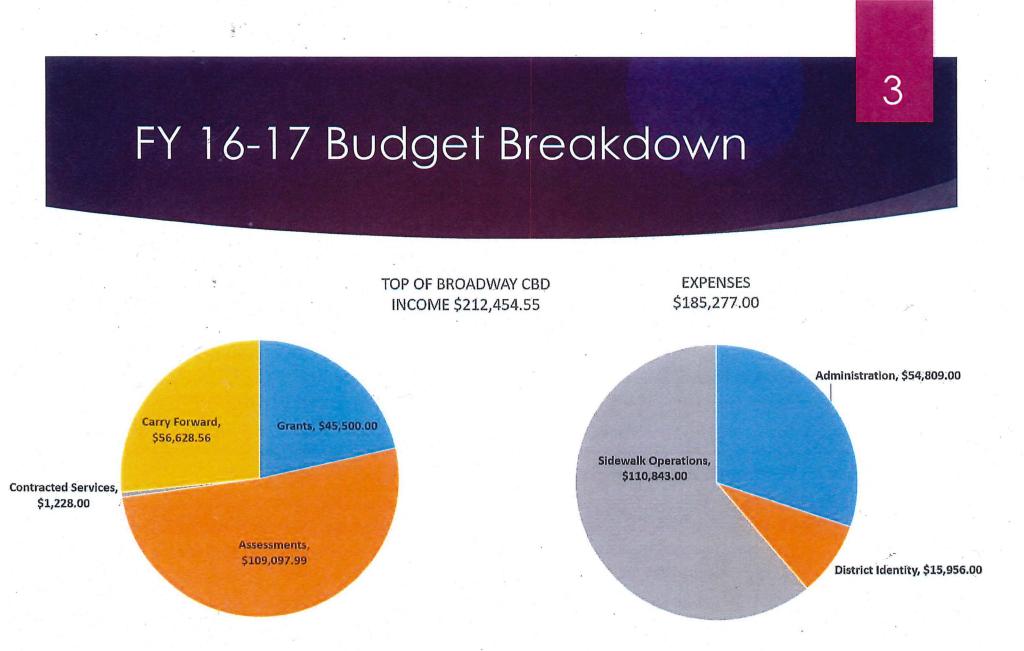


Top of Broadway CBD Map

ToBCBD Info (16-17FY)

 Organization formed Nov 2013; Started Services Jan 2014.

- 39 Parcels, 100+ businesses
- \$212K Operating Budget,
 \$110K spent on cleaning and public safety
- Provides 7 day/week sidewalk cleaning and monthly pressure washing services
- Continued to collaborate with local agencies to administer the area and audit bad actors.



Mission

The Top of Broadway CBD mission statement is quite simple:

"To make the area around Broadway a safe, beautiful, diverse, and enjoyable place to live, work and visit, with a commitment to promoting economic vitality, improving livability and promoting area identity and history."

To this end, ToBCBD directors and members deliberate and strategize initiatives via three advisory committees, endorsing directives which are then facilitated by staff.



Advisory Committees


 Sidewalk Operations, Beautification & Order(SOBO) Committee
 District Identity & Streetscape Improvement (DISI) Committee
 Land Use Committee

SOBO Committee Highlights

Sidewalk Operations, Beautification & Order (SOBO)

- Provided sidewalk maintenance services 349 days out of the year
- Removed approx. 8,725 lbs. of litter from the gutters and public rights-of-way.
- Removed 1,078 incidences of graffiti.
- Reported over 400 incidences of illegal dumping (52% decrease)
- Pressured Washed Entire District 13 times





DISI Committee Highlights

District Identity & Streetscape Improvement (DISI)

- Resolution to approve historical marker project script passed Board of Supervisors.
- Conceptualized and contracted with an SF LED design vendor to install a temporary art installation over the Peter Macchiarini Steps in Spring 2018.

Developed new branding strategies for expansion bid.





is is


Vision & Plan

The Top of Broadway CBD strategic plan and vision going forward will emphasize the following directives:

- Expand district to have larger mission impact and financially sustainable organization
- Further integrate into the surrounding community and coordinate resources among the various local entities
- Create a safe atmosphere for locals, residents and business owners alike
- Promote the diversity of the district brand and cultural history of the area
- Increase the walkability of the district through further streetscape enhancements and cleanliness/safety initiatives.



District Challenges





Potential Projects/Events

- Kearny Steps Lighting Project (KSLP)
- Supplemental Historical Markers
- North Beach Legends Banner Project
- District Jazz Walk








Partner Organizations

- ► OEWD
- ► SFDPW
- SFPD—Central Station
- Broadway Entertainment & Cultural Association (BECA)
- North Beach Citizens
- District 3 Supervisor's Office



May 16th, 2018

Top of Broadway, CBD