




SAN FRANCISCO PUBLIC LIBRARY

FYs 20 & 21 Budget

June 14, 2019









Maintenance & Infrastructure



Digital Strategies



Premier Urban Library



Literacy & Learning

Youth Engagement



SERVICE EXCELLENCE



2019 City Survey **Libraries**

A-

Online library services

Collection of books, DVDs, CDs, etc.

A-

Assistance from staff A-

Internet access B+

Condition of libraries

Quality of library programs, classes & events **B+**

Highlights:

Library ratings reach an all-time high, with the highest grade of any service since the first City Survey in 1996.

Library staff receive the highest ratings on the City Survey, with 93% rating an "A" or "B".

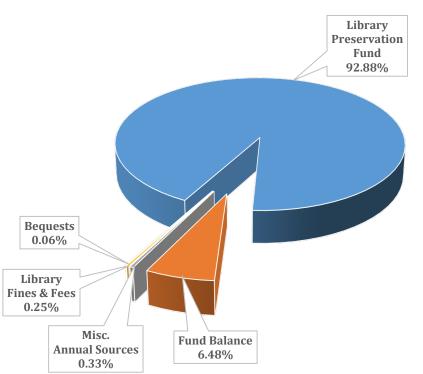




SFPL BUDGET OVERVIEW: SOURCES







Source Type (budget in millions)	FY 19 Adopted Budget	FY 20 Mayor Phase Budget	FY 21 Mayor Phase Budget
Library Preservation Fund	147.20	161.43	162.85
Library	147.20	101.45	102.03
Fines & Fees	0.67	0.44	0.37
Misc.			
Annual Sources	0.73	0.58	0.58
Bequests	0.10	0.10	0.10
Fund Balance	11.92	11.26	5.39
			•
Total	160.61	173.81	169.29

Key Source Changes:

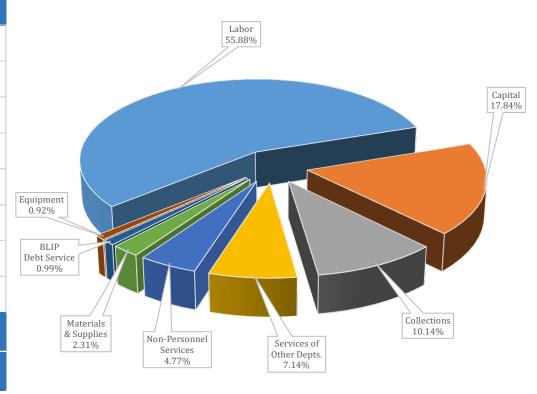
- Library Preservation Fund growth:
 - FY 20 \$14.23M
 - FY 21 \$1.42M
- Fund Balance use for capital
- Elimination of overdue fines: \$0.3M annually

SFPL BUDGET OVERVIEW: USES



Uses FY 20 Mayor's Phase Budget

Use Type (budget in millions)	FY 19 Adopted Budget	FY 20 Mayor Phase Budget	FY 21 Mayor Phase Budget
Labor	89.93	97.13	101.19
Collections	15.92	17.62	20.46
Services of Other Depts.	11.99	12.41	12.66
Non-Personnel Services	5.91	8.29	7.93
Materials & Supplies	3.70	4.02	3.79
BLIP Debt Service	2.54	1.72	1.74
Capital	29.26	31.01	20.83
Equipment	1.36	1.60	0.69
Total	160.61	173.81	169.29
Net FTEs	696	701	701




FACILITIES


MAINTENANCE & INFRASTRUCTURE



MISSION



OCEAN VIEW



- Branch capital projects:
 - o FY 20 \$19.6M
 - o FY 21 \$20.0M
- Facilities master planning:
 - o FY 20 \$1.0M
- System-wide facilities renewals:
 - o FY 20: \$5.7M
 - o FY 21: \$0.8M

CHINATOWN

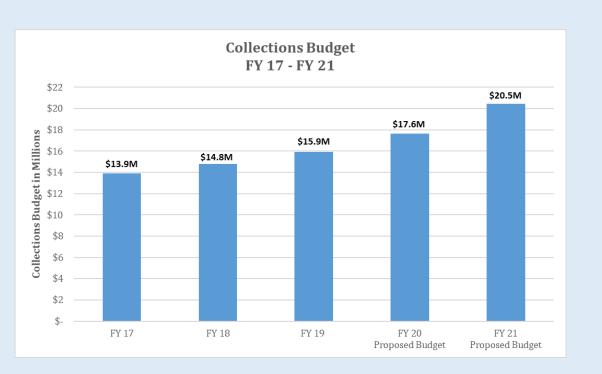



LITERACY & LEARNING



Increase print & eCollections budgets:


FY 20: \$1.70MFY 21: \$2.83M











YOUTH ENGAGEMENT



- Grow the Youth Engaged in Library Leadership (YELL) program: \$10K
- Support engaging youth programming systemwide: \$75K







Premier Urban Library

- Install remote library collections holds units at Hope SF Hunters View & at SFMOMA Public Knowledge Library: \$125K
- Create a Transitional Aged Youth (TAY) program advisory board: \$6K

Digital Strategies

- Replace & expand electronic storage network: \$500K
- Refresh public audio-visual equipment: \$500K
- Enhance *Tech'd Out* mobile wireless lending program: \$95K







Partnerships for Excellence

- Enhance MainStay restroom monitoring program at the Main: \$500K
- Sustain investment in the Civic Center Commons: \$113K
- Continue safety partnership with the Sheriff's Department: \$765K

Organizational Excellence

Enhance staff development budget: \$26K









