File No	190761	Committee It Board Item N	em No. lo. <u>39</u>	3
	COMMITTEE/BOAR AGENDA PACKE	D OF SUP	ERVISOF	•
Committee:	Budget & Finance Sub-Co	<u>mmittee</u>	Date_Julu	24,2019
Board of Su	pervisors Meeting		Date July	30,2019
Cmte Boa				
	Motion Resolution Ordinance Legislative Digest Budget and Legislative A Youth Commission Repol Introduction Form Department/Agency Cov MOU Grant Information Form Grant Budget Subcontract Budget Contract/Agreement Form 126 – Ethics Comm Award Letter Application Public Correspondence	ort er Letter and/		
OTHER	(Use back side if addition	nal space is n	eeded)	
	San Francisco Transporta California Transportat	tizn Authority con Commission		
•	by: Linda Wong by: Linda Wong	Date _ Date_	July 1913	2019

[Accept and Expend Grant - California State Senate Bill 1 Local Partnership Program - Sunset and Parkside Streets Pavement Renovation - \$2,340,000]

Resolution authorizing the acceptance and expenditure of California State Senate Bill 1 Local Partnership Program formulaic funding in the amount of \$2,340,000 for San Francisco Public Works' Sunset and Parkside Streets Pavement Renovation project, for a term to commence following Board approval through June 30, 2023.

WHEREAS, On April 28, 2017, the Governor of California signed the Road Repair and Accountability Act of 2017, also known as Senate Bill 1 (herein referred to as SB1), a transportation funding package of more than \$50 billion over the next 10 years that increases funding for local streets and roads, multi-modal improvements, and transit operations; and

WHEREAS, SB1 created the Local Partnership Program (herein referred to as LPP) and appropriates \$200 million annually to be allocated by the California Transportation Commission (herein referred to as CTC) to local or regional agencies that have sought and received voter approval of taxes or imposed fees solely dedicated to transportation; and

WHEREAS, On October 18, 2017, CTC adopted program guidelines that allocate 50% of the program (\$100 million annually) through a Formulaic Program to local or regional transportation agencies that sought and received voter approval of transportation sales tax, tolls, or fees; and

WHEREAS, The San Francisco County Transportation Authority (herein referred to as SFCTA) is eligible to receive LPP Formulaic Program distributions because SFCTA administers Proposition K (herein referred to as Prop K), a half-cent local transportation sales tax program approved by San Francisco voters in November 2003, and Proposition AA (herein referred to as Prop AA), an additional \$10 vehicle registration fee approved by San

Francisco voters in November 2010, both with revenues dedicated to fund transportation investments; and

WHEREAS, SFCTA identified San Francisco Public Works' (herein referred to as SFPW) street resurfacing projects as good candidates for the LPP Formulaic Program given the steady pipeline of construction ready projects and the size of the projects being a good match with the anticipated size of SFCTA's LPP formulaic shares; and

WHEREAS, On December 12, 2017, the SFCTA Board programmed its share of LPP Formulaic Program funds from FY2017-2018 to FY2019-2020 to the following three projects:

- FY2017-2018: Parkmerced/Twin Peaks/Glen Park Residential Pavement Renovation (also known as Parkmerced/Twin Peaks/Mt Davidson Residential Pavement Renovation)
- 2. FY2018-2019: Alemany Boulevard Pavement Renovation
- 3. FY2019-2020: Various Locations Pavement Renovation No. 42 (also known as Sunset and Parkside Streets Pavement Renovation); and

WHEREAS, On August 29, 2018, SFPW and SFCTA jointly submitted nomination packages to CTC for FY2019-2020 funding for Sunset and Parkside Streets Pavement Renovation; and

WHEREAS, On October 17, 2018, CTC adopted and programmed \$2,340,000 in FY2019-2020 LPP Formulaic Program funds for Sunset and Parkside Streets Pavement Renovation; and

WHEREAS, The project requires a 100% local match, which SFPW programs as follows: \$2,632,000 in General Funds; and

WHEREAS, The funding does not require an ASO amendment; and WHEREAS, The total budgets, which includes the grant and match funds, include indirect costs totaling \$614,108.78; now, therefore be it

RESOLVED, That this Board of Supervisors authorizes SFPW to accept and expend up to \$2,340,000 in SB1 LPP Formulaic Funds for FY2019-2020 for the project described above; and, be it

FURTHER RESOLVED, That the Director of Public Works or his or her designee is authorized to execute all required documents for receipt of LPP Formulaic Funds; and, be it FURTHER RESOLVED, That SFPW, by adopting this Resolution, will commit

\$2,632,000 in local matching funds.

Recommended:	And the second s
	J. J
May	6/10/19

Mohammed Nuru

Director of Public Works

Approved:

Mayor

Approved:

Controller

Mayor Breed; Supervisor Mar BOARD OF SUPERVISORS

Item 3	Department:
File 19-0761	General Services Agency - Department of Public Works
·	(DPW)

EXECUTIVE SUMMARY

Legislative Objectives

• The proposed resolution would authorize the Department of Public Works (Public Works) to accept and expend up to \$2,340,000 in Senate Bill 1 (SB1) Local Partnership Program (LPP) funds in FY 2019-20 for the Sunset and Parkside Streets Pavement Renovation project, coupled with a match of \$2,632,000 from the General Fund.

Key Points

- SB1 is a transportation funding package that provides over \$50 billion in increased funding for local streets and roads, multi-modal improvements and transportation operations over the next 10 years.
- SB1 established the LPP, which allocates \$200 million in SB1 funding per year to local or regional agencies that have sought and received voter approval for taxes or imposed fees dedicated solely to transportation. 50 percent of annual LPP funds (\$100 million) are allocated through a Formulaic Program to local and regional transportation agencies that have specifically sought and received voter approval for transportation sales taxes, tolls or fees. The San Francisco County Transportation Authority (SFCTA) is eligible to receive LPP Formulaic Funds.
- The SFCTA and Public Works submitted a joint request for FY 2019-20 LPP Formulaic Funds for the Sunset and Parkside Pavement Renovation project, which would repave and extend the useful life of 2.5 miles of residential streets in the Sunset and Parkside neighborhoods. The project is expected to begin in July 2019 and conclude in March 2023.

Fiscal Impact

- The total project budget is \$4,972,000, with \$2,340,000 provided in SB1 LPP Formulaic Funds and \$2,632,000 provided in matching funds by Public Works.
- Public Works' General Fund contribution was appropriated in the Department's FY 2018-19 budget.

Recommendation

Approve the proposed resolution.

MANDATE STATEMENT

City Administrative Code Section 10.170-1 states that accepting Federal, State, or third-party grant funds in the amount of \$100,000 or more, including any City matching funds required by the grant, is subject to Board of Supervisors approval.

BACKGROUND

The Governor of California signed Senate Bill 1 (SB1)¹ into law in April 2017. SB1 is a transportation funding package that provides over \$50 billion in increased funding for local streets and roads, multi-modal improvements and transit operations over the next 10 years.

SB1 established the Local Partnership Program (LPP), which appropriates \$200 million in SB1 funding per year. The California Transportation Commission (CTC) allocates LPP funds to local or regional agencies that have sought and received voter approval of taxes or imposed fees dedicated solely to transportation. 50 percent of LPP funds (\$100 million) are allocated annually through a Formulaic Program to local or regional transportation agencies that have specifically sought and received voter approval for transportation sales taxes, tolls or fees.

The San Francisco County Transportation Authority (SFCTA) is eligible to receive funding through the LPP Formulaic Program due to the fact that the agency administers Proposition K (Prop K), a half-cent local transportation sales tax program approved by San Francisco voters in November 2003, and Proposition AA (Prop AA), an additional \$10 vehicle registration fee approved by San Francisco voters in November 2010.

In August 2018, the SFCTA and the San Francisco Public Works Department (Public Works) submitted a joint request to the CTC for FY 2019-20 LPP Formulaic Funds for the Sunset and Parkside Streets Pavement Renovation project. In October 2018, the CTC approved the request and adopted and programmed \$2,340,000 in FY 2019-20 for the project, with the requirement that Public Works provide a 100% local match.

DETAILS OF PROPOSED LEGISLATION

The proposed resolution would authorize Public Works to accept and expend up to \$2,340,000 in SB1 LPP Formulaic Funds in FY 2019-20 for the Sunset and Parkside Streets Pavement Renovation project, and commit \$2,632,000 in local matching funds.

Project Description

The Sunset and Parkside Streets Pavement Renovation project would repave 2.5 miles of residential streets in the Sunset and Parkside neighborhoods. Key elements of the project scope include demolition and pavement renovation, new sidewalk construction, curb ramp construction and retrofit, and traffic control. The project is part of Public Works' larger Street

¹ SB1 is also known as the Road Repair and Accountability Act of 2017.

Resurfacing Program, which seeks to minimize resurfacing costs and prolong the service life of City streets through routine, preventative maintenance.

Through the Street Resurfacing Program, Public Works assigns every City block a Pavement Condition Index (PCI) score every two years. PCI scores range from 0 ("Very Poor") to 100 ("Excellent"). PCI scores in the Sunset and Parkside Pavement Renovation project area currently average in the mid-40s, which corresponds to an "At-Risk" rating. Upon completion of the project, Public Works expects the project area's PCI score to rise to 100, thereby decreasing the lifetime maintenance and repair costs of the streets in the project area and improving road conditions for drivers, public transit riders, and bicyclists.

Public Works expects to put contractual services for the project out to bid in Fall 2019 and begin construction in Spring/Summer 2020. The project is expected to reach completion by March 2023.

FISCAL IMPACT

The proposed resolution would authorize \$2,340,000 in SB1 LPP Formulaic Funds for the design and construction of the Sunset and Parkside Streets Pavement Renovation project, with Public Works providing an additional \$2,632,000 in local matching funds. The total project budget is \$4,972,000, as shown in Table 1 below.

Table 1: Sunset and Parkside Streets Pavement Renovation Budget

Sources	An	nount
SB1 LPP Grant	\$	2,340,000.00
General Fund	\$	2,632,000.00
Total	\$	4,972,000.00
Uses	An	nount
Design	\$	472,000.00
Construction (Hard Cost)	ç	3,214,285.65
Construction (nata cost)	ڔ	5,21-,205.05
Construction Contingency (10% of Hard Cost)	۶ \$	321,428.57

Public Works' \$2,632,000 General Fund contribution was appropriated in the Department's FY 2018-19 budget.

Public Works does not expect to incur any ongoing costs following the expiration of the grant funds.

RECOMMENDATION

Approve the proposed resolution.

Total

SAN FRANCISCO BOARD OF SUPERVISORS

BUDGET AND LEGISLATIVE ANALYST

\$ 4,972,000.00

Pas a B	Number:	
PILO	WILLIAM SEE.	
1 110	Bearistans.	

(Provided by Clerk of Board of Supervisors)

Grant Resolution Information Form

(Effective July 2011)

Purpose: Accompanies proposed Board of Supervisors resolutions authorizing a Department to accept and expend grant funds.

The following describes the grant referred to in the accompanying resolution:

- 1. Grant Title: Senate Bill 1 Local Partnership Formulaic Fund Program
- 2. Department: San Francisco Public Works

3. Contact Person: Elizabeth Ramos

Telephone: 415.554.4069

4. Grant Approval Status (check one):

[x] Approved by funding agency

[] Not yet approved

5. Amount of Grant Funding Approved or Applied for: \$2,340,000

Grant Contract ID	Project
TBD	Sunset and Parkside Streets Pavement Renovation

6. a. Matching Funds Required:

Minimum:

\$2,340,000

Actual:

\$2,632,000

- b. Source(s) of matching funds (if applicable): General Fund
- 7. a. Grant Source Agency:
 California Transportation Commission
 - b. Grant Pass-Through Agency (if applicable): Not Applicable
- 8. Proposed Grant Project Summary:

Repaving of 2.5 miles of residential streets in the Sunset and Parkside neighborhoods in San Francisco. The project consists of demolition and pavement renovation, new sidewalk construction, curb ramp construction and retrofit, traffic control, and all related and incidental work within project limits.

9. Grant Project Schedule, as allowed in approval documents, or as proposed:

Start-Date:

0.7/2019

End-Date:

03/2023

10. a. Amount budgeted for contractual services:

\$3,535,714

b. Will contractual services be put out to bid?

Yes.

	C,	Enter	will contract services help to further the goals of the Department's Local Business prise (LBE) requirements? The contract will meet our department's LBE requirement.
	d.		likely to be a one-time or ongoing request for contracting out? Ime request.
11	. a,	Does [X] Ye	the budget include indirect costs? es [] No
	b.	1.	If yes, how much? \$614,108.78
	b.	2.	How was the amount calculated? FY18/19 Indirect Cost Plan
	C.	1.	If no, why are indirect costs not included?
			d by granting agency [] To maximize use of grant funds on direct services ase explain):
."	Ĉ,	2.	If no indirect costs are included, what would have been the indirect costs? Not Applicable

12. Any other significant grant requirements or comments: Not Applicable

Forms to the Mayor's Office of		a copy of all completed orant information
13. This Grant is intended for ac	livities at (check all that apply):	
[] Rehabilitated Site(s)	Existing Structure(s) Rehabilitated Structure(s) New Structure(s)	[] Existing Program(s) or Service(s) [] New Program(s) or Service(s)
concluded that the project as pro	pposed will be in compliance wi sability rights laws and regulati	on Disability have reviewed the proposal and lith the Americans with Disabilities Act and all ons and will allow the full inclusion of persons doto:
1. Having staff trained in how	to provide reasonable modifica	ations in policies, practices and procedures;
2. Having auxiliary aids and se	ervices available in a timely ma	anner in order to ensure communication access;
	oved by the DPW Access Com	n to the public are architecturally accessible and appliance Officer or the Mayor's Office on
If such access would be technical	ally infeasible, this is described	in the comments section below:
Comments:	•	
Departmental ADA Coordinator <u>Kevin Jensen</u> (Name)	or Mayor's Office of Disability F	
Disability Access Coordinator		
(Title)	<u> </u>	
Date Reviewed: 6/4/2	79	(Signature Required)
	•	*.
Department Head or Designee	Approval of Grant Informati	on Form:
Mohammed Nuru	· ·	
(Name) Director, San Francisco Public V	Norks	
(Title)	VUIN	
Date Reviewed:		AMA
		10 The state of th

Sunset and Parkside Streets Pavement Renovation SB1 Local Partnership Program Formulaic Funds Budget

SB1 Local Partnership Program Formulaic Funds Budget				
<u>Sources</u>	<u>Amount</u>			
SB1 LPP	\$ 2,340,000			
General Fund	\$ 2,632,000			
TOTAL REVENUE:	\$ 4,972,000		•	
		•		
<u>Uses</u>	SB1 LPP	General Fund	<u>Amount</u>	
Design	\$ 236,000	\$ 236,000	\$ 472,000	
Construction	\$ 2,104,000	\$ 2,396,000	\$ 4,500,000	
TOTAL COST:	\$ 2,340,000	\$ 2,632,000	\$ 4,972,000	



SUNSET AND PARKSIDE STREETS PAVEMENT RENOVATION

SB1 Local Partnership Program Cycle 2

Fiscal Year 2019-20 Programming

Formula Fund Application

San Francisco Public Works August 2018

Table of Contents

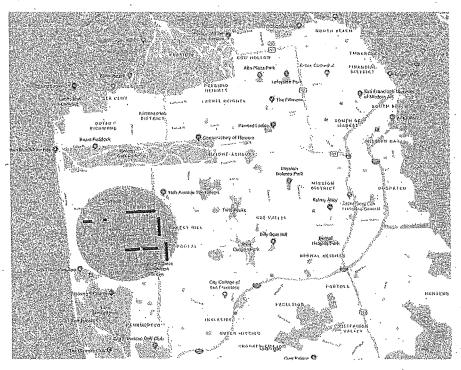
Basic Project Information	2
Street Resurfacing Program Background	3
San Francisco's Street Resurfacing Needs	4
Sunset and Parkside Project Information	8
Anticipated Benefits from the Sunset and Parkside Project	13
Monetary Benefits	13
Climate Impacts	14
Land Use, Housing Planning, Transportation Goals	15
Conclusion	16
Attachment A: Funding Plan	i
Attachment B: Cost Estimate	ii
Attachment C: Project Map	
Attachment D: Anticipated Project Schedule	iv

Basic Project Information

Project Name: Sunset and Parkside Street Pavement Renovation

Project Description: Repaying of 2.5 miles of residential streets (30 block) in the Sunset and Parkside neighborhoods in San Francisco. The project consists of demolition and pavement renovation, new sidewalk construction, curb ramp construction and retrofit, traffic control, and all related and incidental work within project limits.

Project Location: The project will resurface the following residential street segments in San Francisco: Ortega Street (19th Avenue to 29th Avenue), Pacheco Street (36th Avenue to 37th Avenue and 41st Avenue to 44th Avenue), Ulloa Street (19th Avenue to 23rd Avenue and 24th Avenue to 29th Avenue), 16th Avenue (Taraval to Wawona Street), 18th Avenue (Pacheco Street to Santiago Street).



Project Phase: Construction

Fiscal Year of Programming: 2019/20

Total Project Cost: \$4,972,000


LPP Amount Requested: \$333,000 from Cycle 1 programming amendment for Fiscal Year 2018-

2019, \$2,007,000 from Cycle 2 Fiscal Year 2019-2020

Local Match: \$2,632,000

Street Resurfacing Program Background

San Francisco Public Works (Public Works) is responsible for more than 900 miles of streets and roadways, comprising more than 12,900 street segments and blocks. The Public Works Street Resurfacing Program (Street Resurfacing) maintains deteriorated City streets through various treatment types, such as grinding and paving from curb to curb and pavement preservation. Roadway surfaces must be routinely maintained, renewed, and resurfaced to extend the service life of the pavement.




Street Resurfacing inspects each of the City's blocks and assigns a Pavement Condition Index (PCI) score every two years. The PCI score ranges from 0 ("Very Poor") to 100 ("Excellent"). These scores assist Public Works with implementing the pavement management strategy of preserving streets by applying the right treatment to the right roadway at the right time. Streets are prioritized and selected

based on PCI scores as well as the presence of transit and bicycle routes, scheduled street clearance, and geographic equity.

In San Francisco, the goal of the Street Resurfacing Program is to maximize every dollar received. Street Resurfacing has adopted asset management best practices to minimize life cycle costs. A street's typical life cycle is approximately 30 years, but can vary depending on usage and other factors. Best practices in street management recommend preserving streets before they become more costly to fix later. This cycle keeps San Francisco streets at a higher lifetime average PCI score, while reducing reconstruction costs.

Since 2011, Street Resurfacing has performed over 110 joint and coordinated projects with public and private agencies. Public Works maintains regular communication with other public

and private agencies and tracks the City's projects to determine whether paving should join or coordinate on a project with other agencies. Coordinating street resurfacing work with other major San Francisco projects maximizes the efficiency and effectiveness of public dollars, while minimizing disruption to San Francisco residents, visitors, and businesses.



In the spirit of coordinating projects, Street Resurfacing also helps build curb ramps in San Francisco. The American Disabilities Act of 1990 (ADA) requires that the City build out curb ramps to ensure accessibility on the public right-of-way. San Francisco is committed to providing full and fair access to all City streets and complying with ADA accessibility requirements. The City's 2008 update of the ADA Transition Plan for Curb Ramps and Sidewalks sets an aggressive goal of putting a curb ramp at every street corner in the City. In accordance with this aggressive goal, Street Resurfacing has constructed over 5,000 curb ramps between 2013 and 2016.

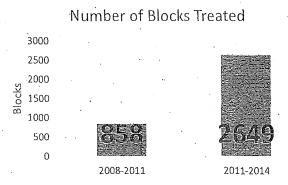
San Francisco's Street Resurfacing Needs

Well maintained streets provide multi-modal benefits. Motorists, cyclists, and transit benefit from smoother and safer paved streets. Public transportation and the movement of goods and services would not be possible without a network of even and dependable streets.

In 2011, San Francisco voters overwhelmingly approved the **2011 Road Repaving and Street Safety Bond (Streets Bond)** and set a citywide target PCI score of 70. Over 68% of San Francisco voters approved the proposition and since 2011, the PCI goal has been reiterated in the City's **10 Year Capital Plan**. As of December 2017, the Metropolitan Transportation Commission, San Francisco's metropolitan planning organization, implemented a PCI measurement protocol change, which boosted the network PCI scores of all nine Bay Area counties by 5 points, effectively making San Francisco's new target a PCI of 75.

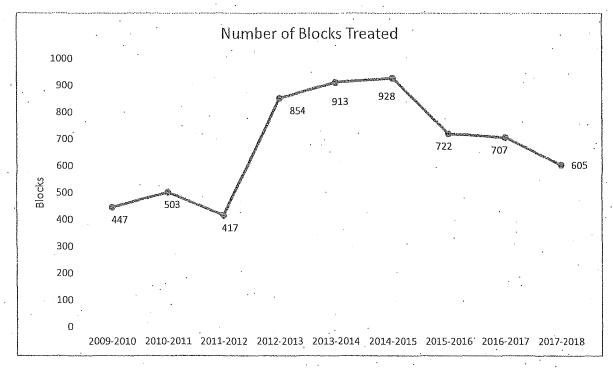
The Street Resurfacing program's use of Streets Bond funds proved that the number of blocks treated each year is directly tied to funding. Street Resurfacing has maximized the Streets Bond funds and, in the three years after the Streets Bond passed, the number of blocks treated in San Francisco has tripled (see Figure 1). Since 2011, Street Resurfacing has treated a total of 4,299 block (see Figure 2).

Figure 1: Number of Blocks Paved (Pre- and Post- Streets Bond)



4 | Page

Figure 2: Annual Number of Blocks Treated Since Fiscal Year 2009-2010



The target PCI score of 75 aims to make San Francisco streets "Good," by Fiscal Year 2025. As of December 2017, the average citywide PCI score is 74.1 This PCI score has increased from the historical low of 68 in 2009, with the bulk of the improvements occurring between 2011 and 2016, largely because of the dedicated funding stream from the Streets Bond during this five year period.²

Public Works has made great strides in improving the City's network PCI score, but with the depletion of Streets Bond funds, dependable and sufficient funding for the program does not currently exist. With current levels of funding, San Francisco can expect the average citywide PCI score to drop to 67 by 2027.³ A score of 67 not only erases all improvements to the citywide network, but also is the lowest average network score San Francisco streets have ever received. If this funding level continues, San Francisco streets can expect to fall to an average PCI score of 55 by 2045 (see Figure 3).⁴ Fully funding the Street Resurfacing Program is necessary to sustain the improvements made since 2011 and reach the target PCI score of 75.

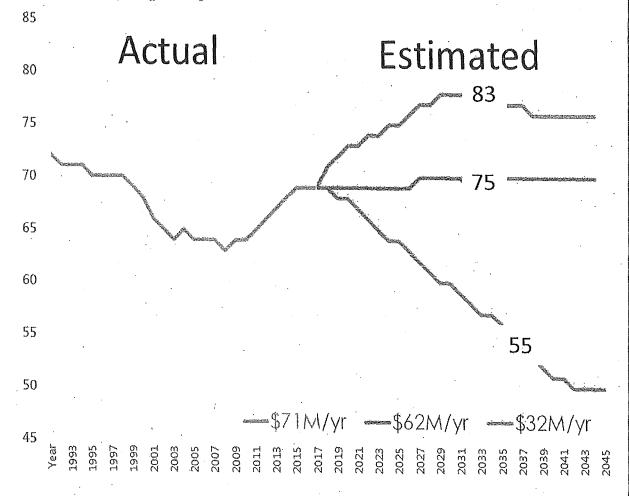
¹ This score was calculated after the 2017 protocol change and is equal to a PCI of 69 prior to the protocol change.

² This score was calculated after the 2017 protocol change and is equal to a PCI of 63 prior to the protocol change,

³ This score was calculated after the 2017 protocol change and is equal to a PCI of 62 prior to the protocol change.

⁴ This score was calculated after the 2017 protocol change and is equal to a PCI of 50 prior to the protocol change.

Figure 3: PCI Outcomes from Different Budget Scenarios



As of December 2016, approximately 40% of San Francisco streets are still considered "At-Risk," "Poor," or "Very Poor." These streets are quickly deteriorating and require larger scale maintenance and repair. Work on "At-Risk" and worse streets has significantly higher costs and is more labor-intensive than maintaining "Good" and "Excellent" streets. In order to continue to improve and prevent a drop in the network PCI score, Street Resurfacing must focus repaving efforts on San Francisco's "At-Risk" and worse streets.

6 | Page

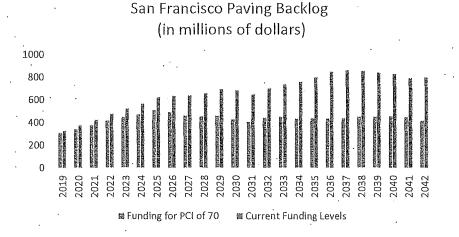
Table 1: Cost of Per Curb Repair Based on PCI Score (as of December 2016)

	Cost of Repair			
	PCI Score	Rating	(Per Block)	Treatment Method
	0-100	Excellent		No meanment and
	75-89	Good	\$35k	Preservation
	40-74	At-Risk -	\$143k	Resurfacing
	80-49	Poor	\$161k	Resurfacing with
				base
Ţ)(29 ·	Wery Poor	\$260K	Reserved intensity

The quality of the City's street network affects the cost burden that San Francisco residents will bear. These costs are incurred as personal vehicle maintenance and repair costs, as well as the tax burden needed to upkeep San Francisco roads. As the PCI increases, the cost of maintenance and repair of local roads drastically decreases. According to the costs outlined in Table 2, a PCI score 75 will reduce the maintenance and repair costs of San Francisco streets from \$143,000 per block to \$35,000 per block (see Table 1).

As San Francisco's network of streets and roads deteriorate, maintaining the citywide network becomes more expensive, and San Francisco's paving needs increase. More expensive repairs mean that more financial and labor resources are needed to repave the City's streets. Street Resurfacing will need to spend more time and money to pave less streets. As a result, the citywide paving backlog grows (see Figure 4).

Figure 4: Backlog Trends Based on Funding Levels



7 | Page

The backlog represents streets within the City's network that require maintenance and repair. However, because of prioritization and resource scarcity, Street Resurfacing lacks the capacity to work on these streets now. Streets in the City's backlog continue to deteriorate; the longer the streets stay in the backlog, the more expensive they become to repair and maintain.

Table 2: Backlog Growth Based on Funding Levels

·	PCI of 75	Current Funding Levels	PCI in Mid 80s
Backlog Growth	37%	in the little was	
Backlog in 2045	\$420 mil	3.5300000	9760cmil

Currently, the San Francisco streets and roads network has a backlog of \$307 million. Based on September 2017 estimates, if the City does not receive additional funding, San Francisco can expect to see a backlog of \$800 million by 2045. If San Francisco secures funding to reach the target PCI score of 75 by 2025, the City's backlog will still grow, but only by 37%. In this scenario, the backlog will be \$420 million by 2045. If the City was interested in reducing the backlog, funding to reach and maintain a PCI score in the low 80s is needed (see Table 2).

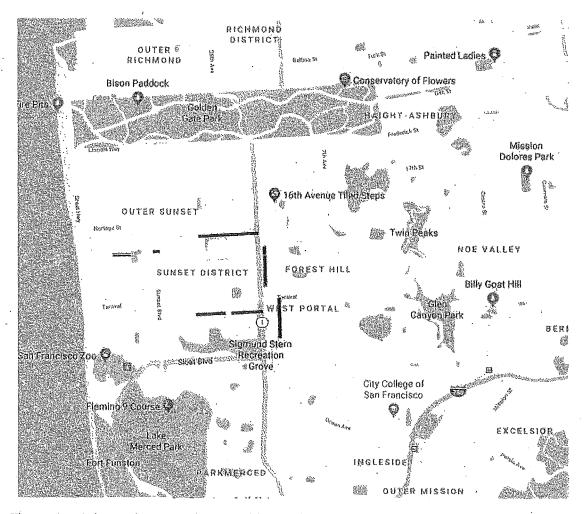
Smoother streets also save individual drivers from paying significant personal vehicle repair and maintenance costs. According to the **American Society of Civil Engineers 2017 Infrastructure Report Card**, deteriorating roads cost the average driver approximately \$800 in annual vehicle repair fees.⁵

Sunset and Parkside Project Information

Public Works requests Cycle 2 Fiscal Year 2019-2020 Local Partnership Program (LPP) formula funds for the construction phase of the pavement portion of the Sunset and Parkside Streets Pavement Renovation project. The total project will cost approximately \$4.97 million, with a construction phase that will cost \$4.5 million. Street Resurfacing is requesting \$2.34 million in Fiscal Year 2018-2019 and FY 2019-2020 LPP funds for construction. These funds will be matched with \$2.63 million of local General Fund. For further information on project costs, please refer to the attached Project Funding Plan (Attachment A) and Project Cost Estimate (Attachment B).

⁵ American Society of Civil Engineers, 2017 Infrastructure Report Card. https://www.infrastructurereportcard.org/infrastructure-super-map/

Figure 5: Sunset and Parkside Project Limits



The project is located on 2.5 miles or 30 blocks of street. The project will include the following street segments:

- Ortega Street from 19th Avenue to 29th Avenue (0.6 miles)
- Pacheco Street from 36th Avenue to 37th Avenue and 41st Avenue to 44th Avenue (0.47 miles)
- Ulloa Street from 19th Avenue to 23rd Avenue and 24th Avenue to 29th Avenue (0.6 miles)
- 16th Avenue from Taraval to Wawona Street (0.4 miles)
- 18th Avenue from Pacheco Street to Santiago Street (0.4 miles).

These segments are located in western San Francisco, in vicinity to the city's Sunset and Parkside neighborhoods. The project improve the street network near many important neighborhood and community centers, such as:

<u>Robert Louis Stevenson Elementary School</u>: An elementary school that provides rigorous curriculum that ensures students engage in authentic learning experiences in and out of the classroom. The school an enrollment of approximately 500 students, of which over 95% are considered minorities and 53% are considered socioeconomically disadvantaged. 6

<u>Sunset Elementary School:</u> An elementary school that embraces the best teaching practices to implement a comprehensive curriculum that addresses all students' needs. This school has an enrollment of approximately 400 students, of which 72% are minorities and 26% are considered socioeconomically disadvantaged.⁷

A.P. Giannini Middle School: Both previously mentioned elementary schools feed into this middle school, which has aims to build a strong connection to the community, as well as the capacity of teachers to meet the diverse needs of the student body. This school has an enrollment of approximately 1,200 students, of which 84% are minorities and 40.9% are considered socioeconomically disadvantaged⁸.

<u>Abraham Lincoln High School:</u> High school with an enrollment of approximately 2,000 students annually. The school provides a positive, nurturing school environment supporting academic success and responsiveness to different student learning needs, including a comprehensive English Language Learner program and Special Education curriculum.⁹

<u>Sunset Recreation Center:</u> This recreation center has been around since 1940 and is a main hub of activity for children in the outer Sunset District. Recently renovated, this facility sports facilities for art, yoga, early childhood development, dance, as well as full size gym, outdoor basketball court and new children's playground.¹⁰

<u>McCoppin Square:</u> A quiet and safe grassy play area with tennis courts, a baseball diamond, a half basketball court and a gated playground. The square provides Sunset residents with a family-friendly, open greenspace¹¹

⁶Robert Louis Stevenson Elementary School, San Francisco Public Schools. http://www.sfusd.edu/en/schools/school-information/robert-l-stevenson.html

⁷ Sunset Elementary School, San Francisco Public Schools. <u>http://www.sfusd.edu/en/schools/school-information/sunset.html</u>

⁸ A.P. Giannini Middl School, San Francisco Public Schools. http://www.sfusd.edu/en/schools/school-information/giannini-a-p.html

⁹Abraham Lincoln High School, San Francisco Public Schools. http://www.sfusd.edu/en/schools/school-information/abraham-lincoln.html

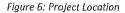
¹⁰ Sunset Rec Center, San Francisco Recreation and Parks. http://sfrecpark.org/destination/sunset-rec-center-park/

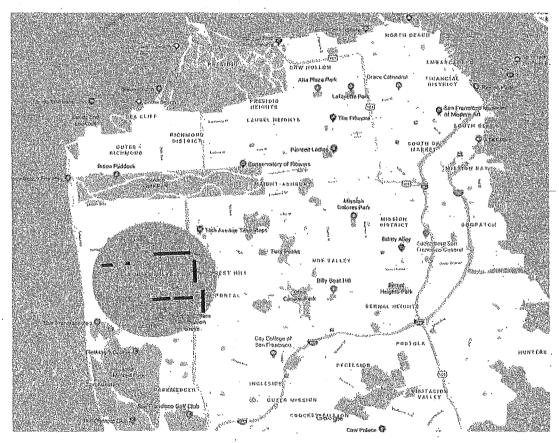
¹¹McCoppin Square, San Francisco Recreation and Parks. http://sfrecpark.org/destination/mccoppin-square/

<u>West Sunset Playground:</u> This playground is located bordered by three schools and the Ortega Branch Library. The facilities include a club house, a playground, baseball fields, a soccer field, and tennis courts. In 2018, the playground will undergo a renovation to improve the sports facilities and park amenities.¹²

Ortega Branch Library: Library branch located in western San Francisco, with various monthly programs, including Teen STEM, Monthly Crafts, and Family Storytime for children and teens. The library also boasts a medium-sized Chinese language collection and a small-sized Russian language collection.¹³

For more information on the project location, please refer to the attached project map (Attachment C).





¹² West Sunset Playground, San Francsico Recreation and Parks. http://sfrecpark.org/project/west-sunset-playground/

¹³ Ortega Branch Library, San Francisco Public Library. https://sfpl.org/?pg=0100001601

Figure 7: Current Conditions on Ortega Street



Figure 8: Current Conditions on Ulloa Street



Currently, the average PCI score within the project limits is in the mid 40's, making the roads "At-Risk." This project will boost the PCI score to 100, and, subsequently, help boost the City's network PCI. This construction work will, in conjunction with Street Resurfacing's asset management strategy, decrease the lifetime maintenance and repair costs on the Sunset and

Parkside neighborhoods' streets, while providing a smoother and safer road for drivers, public transit riders, and bicyclists.

The project consists of demolition of existing pavement, the pavement renovation of thre 30 blocks, new sidewalk construction, curb ramp construction and retrofit, traffic control, and all related and incidental work within project limits.

The project is currently in the design phase. As of August 2018, design is 65% complete. The project is scheduled to start construction Spring 2020 and complete construction in Spring 2021. For further project schedule information, please refer to the attached Project Schedule (Attachment D).

Anticipated Benefits from the Sunset and Parkside Project

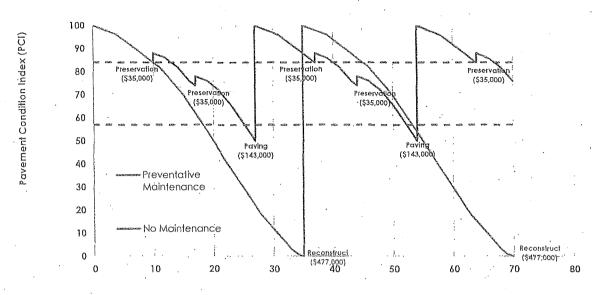
The Sunset and Parkside Streets Renovation project will provide a multitude of benefits both to the citywide population and to the project's neighboring communities. This application does not use the recommended California Department of Transportation Life-Cycle benefit-Cost Analysis Model because the model proved to have limitations when calculating local streets and roads related benefits. The model uses the International Roughness Index (IRI) to measure pavement condition, while Street Resurfacing uses Pavement Condition Index (PCI). Public Works does not currently have the ability to convert PCI into IRI. Instead, benefits in this application are based on research and literature review.

Monetary Benefits

Street Resurfacing's strategy is to perform preservation treatments approximately every 10 years, with a paving treatment approximately every 30 years. The streets in the Sunset and Parkside project are currently in need of paving treatment to stay on track with asset management best practices. In comparison, if these streets were to follow a traditional reconstruction cycle, with no maintenance, the streets will continue to deteriorate, making them substantially more expensive to fix at a later time.

As shown in Figure 8, San Francisco's preserve-and-pave cycle is more cost effective than reconstructing streets every 30 years. Additionally, the average PCI over the life of streets, using this best practices strategy, can be as high as 84 (dotted blue line in Figure 8); comparatively, using the traditional reconstruction life cycle, the average PCI of a streets is estimated to be only in the mid-50s (orange dotted line in Figure 8). Using the Street Resurfacing's adopted strategy, maintenance and repair costs, the backlog, and personal motor vehicle damages are expected to decrease.

Figure 9: "Traditional" vs. "Best Practices" Asset Management Cycle



Years Beyond Initial Construction

If a preserve-and-pave cycle is followed ("Preventative Maintenance" line in Figure 8), between Year 0 and Year 40, the Sunset and Parkside Streets Pavement Renovation project could potentially save the City approximately \$9 million in maintenance and repair costs (see Table 3 for calculations). In order for these savings to be realized, asset management best practices must be continuously used.

Table 3: Cost Savings

Cost Savings from Sunset a	nd Parkside Project (Year 0-40)			
	Best Practices	Traditional		
Blocks	30	30		
Cost of Repair (Per Block)	\$164,000	\$477,000		
Cost of Repair (Total)	\$4,972,000	\$14,310,000		
Total savings for City:	\$9,338,000			

Climate Impacts

Research shows that smoother, well-paved streets have associated positive climate impacts. Street Resurfacing incorporates Reclaimed Asphalt Paving (RAP), a sustainable pavement strategy, in the paving process. San Francisco includes, at a minimum, 15% recycled asphalt in all paving projects. Using RAP, Street Resurfacing uses less natural resources and reduces the amount of waste diverted to landfills. According to a New Civil Engineers report, every lane-

14 | Page

mile recycled is the equivalent of removing 11 cars off the road for a year, reducing overall greenhouse gas emissions. ¹⁴ Based on this argument, the Sunset and Parkside project, which will repave 2-lane street segments, has the potential to reduce greenhouse gases by the equivalent of the emissions from 55 cars in a year.

According to the Concrete Sustainability Hub at Massachusetts Institute of Technology, "rougher roads lead to a greater fuel consumption [...] having a potentially huge impact when aggregated." ¹⁵ The National Cooperative Highway Research Program found that vehicles driving on rough, damaged, unpaved streets can have up to almost 5% increase in fuel consumption. ¹⁶ The Federal Highway Administration links the increase in fuel consumption to the energy needed for a vehicle to stabilize itself while sustaining the speed limit on rough and bumpy roads. ¹⁷

The project will greatly improve the condition of streets in the Sunset and Parkside neighborhoods. Drivers on the streets after the completion of the project will experience smoother streets; drivers will no longer require the use of the extra 5% in fuel consumption to stabilize their vehicles.

Land Use, Housing Planning, Transportation Goals

The Sunset and Parkside Streets Pavement Renovation project also aligns with many of the City's land use and transportation goals.

According to the **San Francisco General Plan**, a priority of the City's streets and roadways is to accommodate human movement and join the districts of the City. Residential streets are smaller and less publicly visible, but these streets are important connections for San Francisco's neighborhoods. The different project segments are located near important local destinations, including San Francisco public K-12 schools and public open parks and spaces. Renovation of street segments in the project will improve connections for San Francisco residents travelling to and from the Sunset District.

The project also falls in line with infrastructure investment goals outlined in **Plan Bay Area 2040**. The plan prioritizes maintaining San Francisco Bay Area's local streets and roads and

¹⁴ New Civil Engineers, Final Report: California Statewide Local Street and Roads Needs Assessment, 2016 October, pp. 23-24, accessed 2017 November 30. http://www.savecaliforniastreets.org/wp-content/uploads/2016/10/2016-CA-Statewide-Local-Streets-and-Roads-Needs-Assessment-Final-Report.pdf

¹⁵ Greene, Suzanne, et al. Pavement Roughness and Fuel Consumption, Massachusetts Institute of Technology Concrete Sustainability Hub, 2013 August, pp. 11-15, accessed 2017 November 30. https://cshub.mit.edu/sites/default/files/documents/PVIRoughness_v15.pdf

¹⁶Chatti, Karim and Imen Zaabar, National Cooperative Highway Research Program Report 720: Estimating the Effects of Pavement Condition on Vehicle Operating Costs, Transportation Research Board, 2012, pp. 19-23, accessed 2017 November 30. https://www.nap.edu/read/22808/chapter/4#21

¹⁷ U.S. Department of Transportation Federal Highway Administration, Pavements, 2017 June 27, accessed 2017 November 30. https://www.fhwa.dot.gov/pavement/sustainability/articles/yehicle_fuel.cfm

¹⁸ San Francisco Planning Department, San Francisco General Plan: Urban Design Element, amended 2010, December 7, accessed 2017 November 30. http://generalplan.sfplanning.org/15 Urban Design.htm

stresses the importance of improving pavement condition in the region. ¹⁹ The completion of the Sunset and Parkside Streets Pavement Renovation project will improve San Francisco's network PCI score, to hit the PCI 75 goal, as well as the Bay Area regional network PCI score.

Conclusion

The funding for the Sunset and Parkside Streets Pavement Renovation project will help deliver a project with wide ranging benefits. The project will help boost San Francisco's network PCI score continuing the will San Francisco voters established in the **2011 Streets Bond** and **10 Year Capital Plan**, while providing more safe and reliable roadways for multi-modal transportation. Repaving streets in the Sunset and Parkside neighborhoods will significantly reduce life cycle costs, freeing up funds and capacity for the Street Resurfacing Program to work on projects in the City's growing backlog.

With a \$4.97 million investment in this project and an adherence to the best practices asset management strategy, the Sunset and Parkside project has the potential to generate almost \$9 million (realized over in the 40 years after construction) in maintenance and repair cost savings to the City. With the addition of greenhouse gas emission reductions and increased neighborhood connections, the benefits of this project greatly outweigh the requested investment.

¹⁹ Metropolitan Transportation Commission, Plan Bay Area 2040, adopted 2017 July 26, accessed 2017 November 30. http://2040.planbayarea.org/strategies-and-performance

Attachment A: Funding Plan

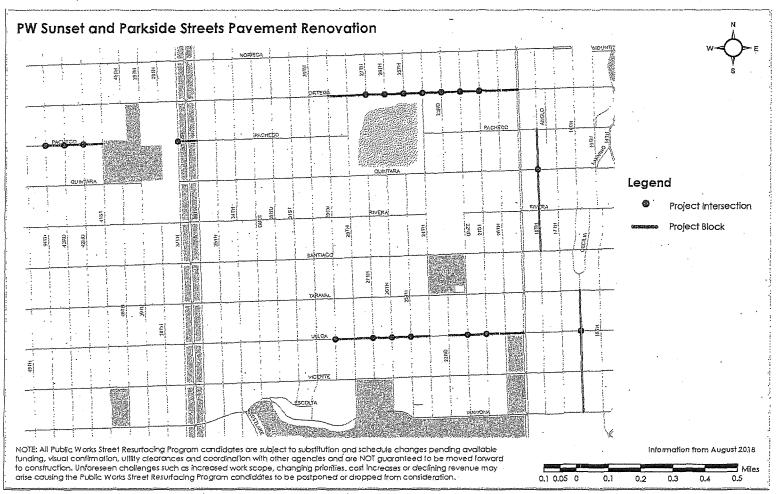
Phase	Fund Source	Fund Source Status	Fiscal Year Funds Programmed	Total	Percent of Total
Design	SF General Fund	Programmed	19/20	\$472,000	9.5%
Construction	LPP Cycle 1 Funds	Planned	18/19	\$333,000	6.7%
Construction	LPP Cycle 2 Funds	Planned	19/20	\$2,007,000	40.4%
Construction	SF General Fund	Planned	19/20	\$2,160,000	43.4%
			Total Funding	\$4,972,000	100%

Attachment B: Cost Estimate

	Sunset and Parkside Streets Pavement Renov	vation Project Construction Cost Estimate
Item	Item Description	Cost
1	Traffic Routing Work	\$300,000
2	Grinding and Asphalt	\$1,510,000
3	Concrete Base 8-Inch	\$930,000
. 4	Concrete Sidewalk	\$80,000
5	Concrete Curb And Concrete Gutter	\$100,000
6	Concrete Curb Ramp With Detectable Tiles	\$600,000
7	Adjust City-Owned Facilities	\$70,000
8 .	Temporary 4-Inch White/Yellow Striping	\$10,000
<u> </u>	Construction	\$3,600,000
	Construction Contingency:	\$360,000
:	Construction Support:	\$540,000
	TOTAL:	\$4,500,000

This cost estimate is provided by the San Francisco Public Works Street Resurfacing Program. This is an order of magnitude estimate and will be updated as design comes closer to completion.

Attachment C: Project Map



Attachment D: Anticipated Project Schedule

Project Delivery Milestones	Status	Work	Start	Date	End Date		
Phase	% Complete	In-house - Contracted - Both	Month	Year	Month	Year	
Planning/Conceptual Engineering (30%)					·		
Environmental Studies (PA&ED)							
Design Engineering (PS&E)	10%		October	2017	September	2018	
R/W Activities/Acquisition							
Advertise Construction	0%	N/A	December	2018	N/A	N/A	
Start Construction (e.g. Award Contract)	0%	Contracted	April	2019	N/A	N/A	
Start Procurement (e.g. rolling stock)							
Project Completion (i.e. Open for Use)	N/A	N/A	N/A	N/A .	August	2020	

PROJECT PROGRAMMING REQUEST

Genera	al	Inetr	untl	one
Gener	aı.	msu.	uvu	บบร

DTP-0001 (Revised Ju	ily 2017)					Genera	Instructions
Amendment (Existing I	Project) No				C	ate:	8/29/18
District	JEST FARRENCE	Project ID	PPNO	MPOI	n e	Δlt	Projeto
04			AN IDM STORES ALL MARKETAN		PARENCE VICE STREET		
County Re	 	PM BK PM Ahd		l Počalba Gva	bearll and A		
	dential Streets	SOUND NEW PROPERTY	的 的表演是 · · · · · · · · · · · · · · · · · · ·		sco Public W		等的。然后但是不同時間的過程過程行
. Sr Kesi	dential Streets		ANNIX ANNIX PROPERTY AND		SCO PUDIIC W		
			Bandara M	PO		Elemer	t e
			M	TC	l	ocal Assis	tance
Project Manage	er/Contact	Phone		E-ma	il Address		
Elizabeth R	amos	415-554-4069	101-9-701-9-7-1-1-1-1-1-1-1-1-1-1-1-1-1-1-1-1-1-	elizabeth.ra	amos@sfdpv	v.ora	an ilangeratura da nagasar panakan hanar 1900 a
Project Title		Weak of the least the state of	975450000000552465		essana procedura		CD-640-640-00-00-00-5
Sunset and Parkside S	Manada Davisson	Danas de la companya della companya della companya de la companya de la companya della companya				TO SERVICE CONTRACTOR CONTRACTOR	
Location (Project Lin						1000	
The LPP funds reques		* '					
construction, curb ram			ol, and all related a	nd incidental work	within proje	ct limits. Th	e average PCI
score within the proejo	t limits is in the m	ld 4Us.					
The project will perform	n the above work	on the following stree	ot saments. On Or	tena St from 19th	Ave to 20th	Ave On Pa	chaco St from
36th Ave to 37th Ave a							
Taraval to Wawona , C						,	
Gomponent BASED	San Francisco P		Implemen	ung Agency			
PA&ED				~	· · · · · · · · · · · · · · · · · · ·		
PS&E	San Francisco P	UDIIC AAOLKS					
Right of Way	Not Applicable	12 14 1					
Construction	San Francisco P	udiic yvorks			really him hadeless	careeree	MECLES CONTRACTOR IN CONTRACTOR
Legislative Districts							
Assembly:	19	Senate:	11	Congress	ional; {	100 PM	12
Project Benefits	white the second second section is a second second						
See Project Info Page	2						
٠.				•			•
		•	•				
Purpose and Need					Vetagania	Length of the Control	
See Project Info Page	And the second s		是被对抗性可以其他的对抗性的对抗				
oss risjest mis rags	~						
	. •						
C	ategory		Outputs/Ou	itcomes		Unit	Total
Local streets and road	and and the second seco	l ocal road lane	e-miles rehabilitate	And with the same and an also will be a little of the same and the sam	Security Train of the Security Security	Miles	5
		2	1,11100 101,120111111				
				•			
ADA Improvements	Ves	Bike/Ped Im	provements Yes		Reversible	e l'ane ana	vsis V/N
Includes Sustainable			,,,,,,,,,,,,,,,,,,,,,,,,,,,,,,,,,,,,,,,	Reduces Green	#INDEXESTING HOUSE	またまままれています。	Maria and Maria
			The Company of the Company of the Company	Reduces Green			
Project Milestone	the franche time a standard about mixed bear a sandard					xisting	- Proposed
Project Study Report				· · · · · · · · · · · · · · · · · · ·	N/A	-m-samonara-es-s	
Begin Environmental	The second secon		(Acceptance of the Association	Variable Service Servi	1200		N/A
Circulate Draft Environ	nmental Documer][Document Typ	e			N/A
Draft Project Report End Environmental Pt	OCO /DA O ED MAIL	atona)			大阪の大阪	esta les	N/A
Begin Design (PS&E)		sawitt)			(1) (1) (1) (1) (1) (1) (1) (1) (1) (1)		N/A 08/01/17
End Design (PS&E)		Verticement Mileston	ne)		###2.## ######	SECTION ASSET	09/01/17
Begin Right of Way P	the six and the same of the sa	A CHRISTILICATI MINESTON	10/		新生物性 新生物性		N/A
End Right of Way Pha		Certification Mileston	lai		建筑建筑		N/A N/A
Begin Construction Pl						alestatus Karabatan	04/01/19
End Construction Pha			Milestone)		158730 18873 18973 189	uwszeskie Szekiskiek	08/01/19
Begin Closeout Phase		made / toochtanee		·	2000年 2000年		00/01/20
End Closeout Phase (PASSAGE P		
a-in Ciococati Hase (- IOOOOUL I (OPOIL)				PROPERTY	CALLED BY STATE OF STATE	

ADA Notice

For individuals with sensory disabilities, this document is available in alternate formats. For information call (916) 654-6410 or TDD (916) 654-3880 or write Records and Forms Management, 1120 N Street, MS-89, Sacramento,

PROJECT PROGRAMMING REQUEST

DTP-0001 (Revised July 2017)

Additional Information

Project Benefits:

Anticipated benefits include reduced costs associated with project coordination and lower future maintenance and repair costs, improved neighborhood connections within the city, and potential reduced greenhouse gas emissions.

Purpose and Need:

Public Works (DPW) requests FY 2019/20 LPP funds to partially fund the construction of the Sunset and Parkside Streets Pavement Renovations project. Project will also be funded with General Funds. The LPP funds requested will fund the paving scope of work which includes demolition, pavement renovation of 30 blocks, new sidewalk construction, curb ramp construction and retrofit, traffic control, and all related and incidental work within project limits.

All candidates shown are subject to substitution and schedule changes pending, visual confirmation, utility clearances and coordination with other agencies. Unforeseen challenges such as increased work scope, changing priorities, cost increases or declining revenue may arise causing the candidates to be postponed.

ADA Notice For individuals with sensory disabilities, this document is available in alternate formats. For information call (916) 654-6410 or TDD (916) 654-3880 or write Records and Forms Management, 1120 N Street, MS-89, Sacramento, CA 95814.

STATE OF CALIFORNIA • DEPARTMENT OF TRANSPORTATION

PROJECT PROGRAMMING REQUEST

DTP-0001 (Revised July 2017)

DTP-0001 (Revis	ed July 2017)					Date:	8/29/18
District	County	Route	EA	Project ID	PPNO	Alt Pr	oj. ID
04	SF	Residential		·			
Project Title:	Sunset and Parkside S	treets Pavement Renova	ation				

Component	Prior	18/19	19/20	20/21	21/22	22/23	23/24+	Total	Implementing Agency
E&P (PA&ED)									San Francisco Public Works.
PS&E									San Francisco Public Works
R/W SUP (CT)									Not Applicable
CON SUP (CT)					real and				San Francisco Public Works
R/W								医生活病	Not Applicable
CON							PER SE		San Francisco Public Works
TOTAL									
		Prop	osed Total	Project Co	st (\$1,000s)		per la constituit de la	Company of the Compan	Notes
E&P (PA&ED)									
PS&E			472					472	
R/W SUP (CT)				94.15-4.13					
CON SUP (CT)									
R/W									
CON			4,500	The balls	STATE OF			4,500	
TOTAL			4,972					4,972	

Fund No. 1:	LPP Cycle	Program Code							
Component	Prior	18/19	19/20	20/21	21/22	22/23	23/24+	Total	Funding Agency
E&P (PA&ED)									стс
PS&E									
R/W SUP (CT)									
CON SUP (CT)									
R/W									
CON .			制理设施						
TOTAL									•
			Proposed F	unding (\$1	,000s)				Notes
E&P (PA&ED)									
PS&E									·
R/W SUP (CT)									
CON SUP (CT)									
R/W									
CON			333					333	
TOTAL	BURN		333	强制加强				# 333	

Fund No. 2:	LPP Cycle	2 Formula F	und (FY 19	/20 Funds)					Program Code
			Existing Fo	inding (\$1,	000s)				
Component	Prior	18/19	19/20	20/21	21/22	22/23	23/24+	Total	Funding Agency
E&P (PA&ED)							Section 1		СТС
P\$&E									
R/W SUP (CT)									·
CON SUP (CT)									·
R/W									•
CON									
TOTAL						壓緩緩			·
			Proposed F	unding (\$1	,000s}				Notes
E&P (PA&ED)									
PS&E									
R/W SUP (CT)									
CON SUP (CT)									
R/W									
CON			2,007					2,007	
TOTAL			2,673		100000		傳統的差	2,673	,

STATE OF CALIFORNIA • DEPARTMENT OF TRANSPORTATION

PROJECT PROGRAMMING REQUEST

DTP-0001 (Revis	ed July 2017)					Date:	8/29/18
District	County	Route	EA .	Project ID	PPNO	Alt Pro	oj. ID
04	SF	Residential					
Project Title:	Sunset and Parkside S	reets Pavement Renova	ation				

Fund No. 3:	General Fu	nd							Program Code
			Existing F	unding (\$1,	000s)				
Component	Prior	18/19	19/20	20/21	21/22	22/23	23/24+	Total	Funding Agency
E&P (PA&ED)									City and County of SF.
PS&E									
R/W SUP (CT)									
CON SUP (CT)									
R/W .									
CON									
TOTAL			越野能够	hage:			No.		
			Proposed F	unding (\$1	,000s)				Notes
E&P (PA&ED)								THE TANK	
PS&E			472			٠		472	
R/W SUP (CT)			•			·			
CON SUP (CT)									
R/W									
CON			2,160					2,160	
TOTAL		可能的	2,632					2,632	

Fund No. 4:			P-W				·		Program Code
			Existing F	unding (\$1,	00 0 s)				•
Component	Prior	18/19	19/20	20/21	21/22	22/23	23/24+	Total	Funding Agency
E&P (PA&ED)									
PS&E				AND THE					
R/W SUP (CT)									
CON SUP (CT)							班問意用		
R/W .									
CON				多數基準					•
TOTAL			禁疫						•
			Proposed I	Funding (\$1	,000s)				Notes
E&P (PA&ED)									
PS&E									
R/W SUP (CT)									
CON SUP (CT)		•							• •
R/W									
CON									
TOTAL		基础		医外侧型				Franklik	

Fund No. 5:							,	I	Program Code
			Existing F	unding (\$1,	000s)				
Component -	Prior	18/19	19/20	20/21	21/22	22/23	23/24+	Total	Funding Agency
E&P (PA&ED)									
PS&E									
R/W SUP (CT)									
CON SUP (CT)							100		•
R/W									•
CON				建设			阿斯斯里		
TOTAL					BEATS	超速過		建筑	
		•	Proposed I	unding (\$1	,000s)			-	Notes
E&P (PA&ED)				L .					
PS&E									
R/W SUP (CT)									
CON SUP (CT)									
R/W									•
CON									
TOTAL ·		自然的影	開放影響		達起物			對超速的	



CALIFORNIA TRANSPORTATION COMMISSION Adoption of the 2019 Local Partnership Formulaic Program October 17-18, 2018

RESOLUTION G-18-44

- WHEREAS, on April 28, 2017, the Governor signed Senate Bill (SB) 1 (Beall, Chapter 5, Statutes of 2017), enacted as the Road Repair and Accountability Act of 2017, creating the Local Partnership Program to provide funding to jurisdictions that have sought and received voter approved taxes and enacted fees for road maintenance and rehabilitation and other transportation improvement projects; and
- 1.2 WHEREAS, on June 27, 2017, the Governor signed Assembly Bill (AB) 115 (Ting, Chapter 20, Statutes of 2017) which clarified language in SB 1 regarding local and regional transportation agency eligibility and expanded the types of projects eligible for program funding; and
- 1.3 WHEREAS, on June 27, 2018, the Commission adopted the amended 2018 Local Partnership Program Guidelines for the 2019 Local Partnership Formulaic Program; and
- 1.4 WHEREAS, the Commission adopted the 2019 Local Partnership Formulaic Program distribution of shares on June 27, 2018; and
- 1.5 WHEREAS, eligible jurisdictions submitted project proposals by the August 29, 2018 deadline; and
- 1.6 WHEREAS, Commission staff developed a log of project proposals and posted to the Commission website for review on September 11, 2018; and
- 1.7 WHEREAS, Commission staff reviewed the project proposals for compliance with the Local Partnership Program Guidelines; and
- 1.8 WHEREAS, On September 26, 2018, Commission staff posted recommendations on the program of projects to the Commission website, as reflected in Attachment B.
- 2.1 NOW, THEREFORE, BE IT RESOLVED that the California Transportation Commission adopts the attached 2019 Local Partnership Formulaic Program of Projects; and
- **BE IT FURTHER RESOLVED,** that the Commission staff is authorized to make minor technical changes as needed to the program of projects; and
- 2.3 BE IT FURTHER RESOLVED, that the Commission directs staff to post the 2019 Local Partnership Formulaic Program of Projects on the Commission's website.

Adopted 2019 Local Partnership Formulaic Program (\$1,000s)

Applicant Agency	Project Title	Implementing Agency	Total Project Cost	Total Proposed Cycle 1 and 2	Cycle 2 Shares	Cycle 1 Unprogrammed Shares	Unprogrammed balance
Bay Area Toll Authority	Richmond San Rafael Structural Steel Paint - lower deck and towers	Caltrans	\$85,000	\$19,885	\$9,649	\$10,236	\$0
<u> </u>	Innovate 680: I-680 Northbound HOT/HOV	ICCTA	\$478,600	\$2,286			
Contra Costa Transportation Authority	Central Avenue and Carlson Boulevard Pavement Rehabilitation	El Cerrito	\$909	\$2,260	. \$2,486	\$0	\$0
Outra Costa Transportation Additionty	Arnold Drive Sidewalk Gap Closure	Martinez	\$200	\$100	. \$2,400	Ψυ	4 0
Orinda	2019 Annual Pavement Rehabilitation	Orinda	\$700	· \$100	\$100	\$0	. \$0
Fresno County Transportation Authority	Veterans Boulevard Interchange and Extension Phase 4a	Fresno	\$6,737	\$2,173	\$2,173	\$0	\$0
residence of the state of the s	Veteralis bodievaro interchange and Extension Friase 4a	rtesiio	40,737	\$2,173	\$2,173	#U	
Madera County Transportation Authority	Avenue 7 Road Rehabilitation	Madera County	\$750	\$341	\$341	\$0	\$0
Transportation Authority of Marin County	Downtown SMART Station Phase 2	SMART/Novato	\$5,214	\$483	\$483	\$0	\$0
<u>, Politika kan kangalan melalah kangan balan biran dia di kangan biran </u>	a contra providencia de contrata a confessión a processión de contrata de cont	Miller produce a service of the contract o	200 m. nemerica	and the second second	and a state of		december 1981
Fort Bragg	2020 Maple Street Storm Drain and Street Rehabilitation	Fort Bragg	\$650	\$100	\$100	\$0	\$0
Point Arena	Windy Hollow Road & Riverside Drive Repaving and Drainage Improvements	Point Arena	\$256	\$100	\$100	. \$0	\$0
Willits	2019 Asphalt Maintenance	Willits	\$202	\$100	\$100	\$0	\$0
Transportation Agency for Monterey County	Regional Wayfinding Program	TAMC	\$1,931	\$724	\$724	\$0	\$0
Monterey-Salinas Transit District	Bus Replacements	MST	\$1,500	\$241	\$241	\$0	\$0
	<u> 18 januari 18 januari</u>						
Truckee	2019 Slurry Seal	Truckee	\$1,058	\$100			. \$0
	Circulator Bus Service Expansion	RT CONTROL	\$1,982	\$991	- 44		12" 1 1.
	ADA Accessibility and Drainage Improvements	Citrus Heights	\$641	\$123	j	Į	
	2020 Pavement Resurfacing	Elk Grove	\$3,754	\$254		\$100 \$0	
Sacramento Transportation Authority	East Bidwell Street Widening and Sidewalk	Folsom	\$548	\$123	\$3,304		\$0
	Sunrise Boulevard Roadway Renabilitation	Rancho Cordova	\$4,368	\$407	4-7		**
	Folsom Boulevard Roadway Rehabilitation	Sacramento	\$2,222	\$722	ĺ		
	Complete Streets Rehabilitation	Sacramento County	\$2,500	\$973			
Safil-Franciscoperansportation Authority	SUnset and Parkside Streets Pavement Renovation	SEPW	\$4,972	(\$2\340)	\$2,007	(\$338)	\$0
and the second s		a terropolis de la compaña	والمعارض والمنطقة والمراجع والمعارض	arramentation in the there is	erra inches	delications additional	Filtrage control of
San Joaquin County Transportation Authority	Turner Road Interchange Operational Improvements	Caltrans	\$4,171	\$1,629	\$1,629	\$0	\$0
Sonoma County Transportation Authority	2019 Pedestrian and Surfacing Improvements	Sonoma County	\$1,352	\$551	\$551	\$0	\$0
Sonoma-Marin Area Rail Transit District	SMART Rail Maintenance Equipment Expansion Phase 2	SMART	\$1,486	\$743	\$743	\$0	\$0
SUIDITIA-MATTI Alea Rair Hallsit District		densine memo. 🔑	4.55	amareta de la companya de la company	1977	and the same of	20
Yuba County	Erle Road Rehabilitation	Yuba County	\$678	\$300	\$100	\$200	\$0
	West Santa Ana Branch Transit Corridor (WSAB)	LACMTA	\$1,250,200	\$5,441		201-12-12-1	
Los Angeles County Metropolitan Transportation Authority	Transit Access Pass (TAP) Bus Farebox Upgrade - Municipal Transit Operators	LACMTA	\$10,000	\$5,000	\$29,973	\$2,686	\$2,473
	Green Line Extension (Redondo Beach-Torrance)	LACMTA	\$1,167,273	\$19,745			42(170
Orange County Transportation Authority	IL-5 Improvement Aligin Parloyay - El Toro Pond (Segment 3)	Caltrans	\$154,052	\$9,388	\$9,388	\$0	\$0
The comment was a comment of the com	I-5 Improvement, Alicia Parkway - 티 Toro Road (Segment 3)	Califalis constituit, a		\$5,560 \$1,560	\$5,500	1011	3 0
Riverside County Transportation Commission	II-215/Placentia Avenue Interchange	RCTC	\$76,975	\$7,090	\$7,042	\$48	\$0
	Cabrillo Boulevard Pedestrian Improvements	Santa Barbara	\$4,220	\$822	· 2 (7 m., 1921)		
Santa Barbara-County Local Transportation Authority	Santa Claus Lane Streetscape, Coastal Access Parking and Railroad Crossing	Santa Barbara County	\$8,040	\$500	. \$1,322	\$0	. \$0
	Total Recommended for 20			\$83,975	\$72,656	\$13,503	\$2,473

No Projects Prop		radionia del	(BATTELY-COMACE)
· ·	Cycle 1	Cycle 2	Unprogrammed
Applicant Agency	Unprogrammed	Unprogrammed	Total Shares
	Shares	Shares	<u> </u>
Alameda-Contra Costa Transit District	\$0	\$480	\$480
Alameda County Transportation Commission	\$0	\$3,802	\$3,802
Bay Area Rapid Transit District	. \$0	\$845	\$845
City/County Association of Governments of San Mateo County	\$0	\$122	\$122
City of Clearlake	\$0	\$100	\$100
Imperial County Local Transportation Authority	\$1,076	\$556	\$1,632
Merced County Transportation Authority	\$1,253	\$599	\$1,852
Napa Valley Transportation Authority	\$323	\$311	\$634
Nevada City	\$200	\$100	\$300
Stanislaus County Transportation Authority	\$0	\$1,196	\$1,196
Santa Clara County Valley Transportation Authority	\$0	\$4,497	\$4,497
San Mateo County Transportation Authority	\$0	\$840	\$840
San Mateo County Transit District	\$1,757	\$840	\$2,597
Santa Cruz County Regional Transportation Commission	\$0	\$302	\$302
Santa Cruz Metropolitan Transit District	\$0	\$302	\$302
San Bernardino County Transportation Authority	\$0	\$6,339	\$6,339
San Diego County Regional Transportation Commission	\$5,340	\$9,727	\$15,067
Tulare County Transportation Authority	\$0	\$1,387	\$1,387
To	tal \$9,949	\$32,345	\$42,294

* Cycle 2 Shares include a \$5 million incentive grant

Memorandum

To: CHAIR AND COMMISSIONERS

CTC Meeting:

October 17-18, 2018

Reference No.:

4.6 Action

October 5, 2018

From: SUSAN BRANSEN

Executive Director

Prepared By:

Published Date:

Christine Gordon

Assistant Deputy Director

Subject: ADOPTION OF THE 2019 LOCAL PARTNERSHIP FORMULAIC PROGRAM OF PROJECTS, RESOLUTION G-18-44

ISSUE:

Should the California Transportation Commission (Commission) adopt the 2019 Local Partnership Formulaic Program of Projects, as recommended by staff?

RECOMMENDATION:

Staff recommends the Commission adopt the 2019 Local Partnership Formulaic Program of Projects, as outlined in the Staff Recommendations (Attachment B).

BACKGROUND:

Enabling Legislation

Senate Bill 1 (Chapter 5, Statutes of 2017), which created the Local Partnership Program, was signed by the Governor on April 28, 2017. Assembly Bill 115 (Chapter 20, Statutes of 2017), signed by the Governor on June 27, 2017, clarified Senate Bill 1 language regarding local and regional transportation agency eligibility and expanded the types of projects eligible for the program. The objective of the Local Partnership Formulaic Program is to reward counties, cities, districts, and regional transportation agencies in which voters have approved fees or taxes solely dedicated to transportation improvements.

Local Partnership Formulaic Program

The 2019 Local Partnership Formulaic Program is funded from \$100 million annually in state funds authorized by Senate Bill 1. The 2019 Local Partnership Formulaic Program only awards funding to those agencies with Commission-adopted shares and committed local matching funds.

Commission staff held a workshop on June 5, 2018, to give jurisdictions an opportunity to review, comment, or request modifications to the 2019 Local Partnership Formulaic Program. At the workshop, Commission staff discussed the proposed amendments to the 2018 Local Partnership Program Guidelines, identified potential jurisdictions eligible for funding shares in subsequent cycles, and discussed the proposed funding share distribution for Fiscal Year 2019-20.

STATE OF CALIFORNIA

CALIFORNIA TRANSPORTATION COMMISSION

Reference No.: 4.6 October 17-18, 2018 Page 2 of 3

On June 27, 2018 the Commission adopted the 2019 Local Partnership Formulaic Program Share Distribution for Fiscal Year 2019-20. Eligible jurisdictions, outlined in the Share Distribution, submitted project proposals by the August 29, 2018 deadline. On September 11, 2018, the Commission posted the log of proposals to its website.

Commission staff reviewed the project proposals for compliance with the guidelines. Based on a thorough project review and correspondence with applicants, staff drafted and posted recommendations on the program of projects to the Commission's website on September 26, 2018. Through this process, Commission staff ensured applicant agencies had an opportunity to verify, review, and request modifications prior to adoption.

Of the 40 agencies eligible for the program, 22 agencies submitted 33 projects for programming and all 33 projects are recommended for programming. The current program of projects will program a total of \$83.9 million that includes cycle 1 formulaic unprogrammed shares of \$11 million, over Fiscal Year 2019-20.

Eighteen agencies elected not to apply for programming at this time. The Local Partnership Program Guidelines allow all agencies with adopted 2019 formulaic shares to nominate projects for programming through the end of the subsequent cycle (June 2021).

2019 Local Partnership Program Formulaic Program of Projects – Examples

The Local Partnership Program Formulaic Program of projects will include diverse and important transportation projects throughout the state. Examples include:

Contra Costa Transportation Authority

• City of Martinez – *Arnold Drive Sidewalk Gap Closure*. This project will bridge two gaps in pedestrian access along Arnold Drive and provide an ADA accessible route to an existing County Connection Bus Stop. \$100,000 in Local Partnership Formulaic Program Funding is recommended for construction in Fiscal Year 2019-20.

Madera County Transportation Authority

• County of Madera – Avenue 7 Road Rehabilitation. This project will rehabilitate a two-mile segment of severely deteriorated major roadway to provide a safer commute for travelers. \$341,000 in Local Partnership Formulaic Program Funding is recommended for construction in Fiscal Year 2019-20.

Sacramento Transportation Authority

• Sacramento Regional Transit District — *Circulator Bus Service Expansion*. This project will provide for the expansion of service throughout the district with the purchase of electric and/or gasoline buses for safe, reliable, and affordable transportation. \$991,000 in Local Partnership Formulaic Program Funding is recommended in Fiscal Year 2019-20.

Reference No.: 4.6 October 17-18, 2018 Page 3 of 3

Riverside County Transportation Commission

• Riverside County Transportation Commission – *I-215/Placentia Avenue Interchange*. This project will provide a new interchange to improve mobility, traffic flow, traffic congestion, and enhance air quality. \$7,090,000 in Local Partnership Formulaic Program Funding is recommended for construction in Fiscal Year 2019-20.

Attachments:

- Attachment A: Resolution G-18-44
- Attachment B: Projects Recommended for Programming



RESOLUTION PROGRAMMING THE TRANSPORTATION AUTHORITY'S SHARE OF LOCAL PARTNERSHIP PROGRAM (LPP) FORMULAIC PROGRAM FUNDS IN FISCAL YEARS 2017/18 – 2019/20 TO SAN FRANCISCO PUBLIC WORKS (SFPW) STREET RESURFACING PROJECTS, AUTHORIZING THE EXECUTIVE DIRECTOR TO DESIGNATE SFPW AS THE IMPLEMENTING AGENCY FOR THE AFOREMENTIONED FUNDS

WHEREAS, On April 28, 2017, the Governor of California signed the Road Repair and Accountability Act of 2017, also known as Senate Bill (SB) 1, a transportation funding package of more than \$50 billion over the next 10 years that increases funding for local streets and roads, multimodal improvements, and transit operations; and

WHEREAS, SB 1 created the LPP and appropriates \$200 million annually to be allocated by the California Transportation Commission (CTC) to local or regional agencies that have sought and received voter approval of or imposed fees solely dedicated to transportation; and

WHEREAS, On October 18, 2017, the CTC adopted program guidelines that allocate 50% of the program (\$100 million annually) through a Formulaic Program to local or regional transportation agencies that sought and received voter approval of transportation sales tax, tolls, or fees; and

WITEREAS, the San Francisco County Transportation Authority (Transportation Authority) administers Proposition K, a half-cent local transportation sales tax program approved by San Francisco voters in November 2003, and Proposition AA, an additional \$10 vehicle registration fee approved by San Francisco voters in November 2010, both with revenues dedicated to fund transportation investments as outlined in the corresponding voter approved Expenditure Plan; and

WHEREAS, On December 6, 2017 the CTC adopted LPP Formulaic Program formula

share distributions for Fiscal Years (FYs) 2017/18 and 2018/19 and the Transportation Authority's share is estimated to be \$4.189 million (\$2.106 in FY 2017/18 and \$2.083 in FY 2018/19); and

WHEREAS, Project nominations for the initial LPP call for projects covering I'Y 2017/18 and 2018/19 are due on December 15, 2017, with the CTC adopting annual programs of projects thereafter; and

WHEREAS, Transportation Authority staff identified SIPW's street resurfacing projects shown in Attachment 1 as good candidates for LPP funding given the steady pipeline of construction ready projects, the size of the projects being a good match with the anticipated size of the Transportation Authority's LPP formula shares, and sufficient Prop K to provide the dollar for dollar local match requirement; and

WHEREAS, To provide the local match funds for the proposed street resurfacing projects requires amending the Prop K Street Resurfacing 5-Year Prioritization Program (5YPP) to add the proposed projects as detailed in Attachments 2 and 3; now, therefore, be it

RESOLVED, That the Transportation Authority hereby programs its share of LPP Formulaic Program funds in FY 2017/18 – 2019/20 to SFPW street resurfacing projects as shown in Attachment 1; and be it further

RESOLVED, That as a condition of programming the aforementioned LPP funds, the Executive Director shall impose such terms and conditions as are necessary for SPPW to comply with LPP guidelines including timely use of funds and reporting requirements; and be it further

RESOLVED, That the Transportation Authority hereby amends the Prop K Street Resurfacing 5YPP, as detailed in Attachments 2 and 3.

Attachments (3):

- 1. Projects Recommended for Fiscal Years 2017/18 2019/20 of LPP Formulaic Funds
- 2. Prop K Project Information Forms



3. Prop K Street Resurfacing 5-Year Prioritization Program Amendment



The foregoing Resolution was approved and adopted by the San Francisco County Transportation Authority at a regularly scheduled meeting thereof, this 12th day of December, 2017, by the following votes:

Ayes:

Commissioners Cohen, Farrell, Kim, Peskin, Ronen, Safai,

Sheehy, Tang and Yee (9)

Absent:

Commissioners Breed and Fewer (2)

Aaron Peskin

Chair

Date

ATTEST:

Tilly Chang

Executive Director

Date

San Francisco County Transportation Authority
Proposed SB 1- Local Partnership Program (LPP), Formulaic Program Priorities

PROJECTS	RECOMM	ENDED FOR FISCAL YEARS 2017/18 - 2019/20 OF LPP FORMULAIC FUNDS		FT 14.1			
Fiscal Year	Sponsori	Project Description	Phase	Districts	Total Project Cost	Proposed LPP Formulaic Funds ²	Local Match Amount
2017/18	1 54911/	Parkmerced/Twin Peaks/Glen Park Residential Pavement Renovation - This project includes repairs to the road base, paving work, curb ramp construction, sidewalk, and curb repairs at various locations.	Construction	7	\$4,900,000	\$2,106,000	\$2,794,000
.· 2018/19		Alemany Boulevard Pavement Renovation - This project includes repairs to the road base, paving work, curb ramp construction, sidewalk, and curb repairs on Alemany Boulevard, between Cogdon Street and Seneca Avenue. The project is being coordinated with the San Francisco Public Utilities Commission and the San Francisco Municipal Transportation Agency projects for sewer replacement and new traffic signals at various locations.	Construction	8, 9, 11	55,500,000	\$2,083,000 -	\$3,417,000
2019/20	SFPW	Various Locations Pavement Renovation No 42 - This project includes repairs to the road base, paving work, curb ramp construction, sidewalk, and curb repairs at various locations. Proposed streets include 31st Avenue, Ortega Street, Pacheco Street, Quintara Street, and Ulloa Street.	Construction	4, 7	\$4,000,000	\$2,000,000	\$2,000,000

Total Estimated LPP Formulaic Funds Available:

Totals: \$14,400,000

\$6,189,000 \$6,189,000

\$8,211,000

Notes:

¹ SFPW stands for San Francisco Publile Works.

² Amounts were adopted by the CTC at its December 6, 2017 meeting.

Attachment 2
Proposed New Programming
Street Resurfacing 5YPP
Project Information Forms
and Prioritization Mechanism





	Prop K Expenditure Plan Information
Category:	C. Street & Traffic Solety
Subcategory:	iii. System Maintenance and Renovations (streets)
Prop K EP Project/Program:	b.1 Street Resurfacing and Reconstruction
EP Line (Primary):	34
Other EP Line Number/s:	
Fiscal Year of Allocation:	2017/18
	Project Information
Project Name:	Parkmerced/Twin Peaks/Glen Park Residential Pavement Renovation
	Clairview Ct : Panorama Dr to End
	Darien Way: Aptos Ave to Kemwood Way\Upland Dr
	Dorado Ter : Jules Ave \ Ocean Ave to Bud
	Font Blvd : Juan Bautista Cir to Lake Merced Blvd
Project Location:	Midcrest Way : Panorama Dr to End
	Oak Park Dr : Clarendon Ave to Bnd
人名英格兰 化热点性 电磁	Olympia Way : Panorama Dr to Clarendon Ave
	Say Aleso Ave : Monterey Blvd to Upland Dr
· 11. 14 金、安、安、安、安、安、安、安、安、安、安、安、安、安、安、安、安、安、安、安	Upland Dr: Darien Way \ Kenwood Way 10 San Benito Way
	Hopano D. Darich Way (Kenwood way is San Benilo way
Project Supervisorial District(s):	7
	This project will consist of repairs to the road base, paving work, curb ramp construction, sidewalk and curb repairs in three neighborhoods of District 7.
Project Description:	All segment candidates shown are subject to substitution and schedule changes pending visual confirmation, utility clearances, and coordination with other agencies. Unforeseen challenges such as increased work scope, changing priorities, cost increases, or declining sevenue may arise, causing the candidates to be postpound.
Purpose and Need;	Public Works inspects each of the City's blocks and assigns a Pavement Condition Index (PCI) score every two years. The PCI score ranges from a low of 0 to a high of 100. These scores assist Public Works with implementing the pavement management strategy of aiming to preserve streets by applying the right treatment to the right coadway at the right time. Streets are selected based on PCI scores as well as the presence of transit and bicycle routes, street clearance, and geographic equity. The average PCI score within the project limits is in the mid 50's ("At-Risk").
Community Engagement/Support;	Public Works provides information to the public on its website for Street Resurfacing Projects. This project is part of the Public Works Street Resurfacing Program 5 year plan as a candidate for paving,
Implementing Agency:	Department of Public Works
Ptojeci Manageri	Ramon Kong
Phone Number:	415-554-8280
Email :	ramon.kona@sfdpw.org
	Environmental Clearance
Туре:	Categorically Exempt
Status:	N/A
Completion Date:	N/A
I I	<u> </u>

Project Delivery Milestones	Status	Work	Start	Date	End	Date
Phase	% Complete	In-house - Contracted - Both	Month	Year	Month	Year
Planning/Conceptual Engineering (30%)						
Environmental Studies (PA&ED)						
Design Engineering (PS&II)	8.5%	Both	August	2016	April	2018
R/W Activities/Acquisition	·		·	,		
Advertise Construction	() ⁿ /s	N/A	July	2018	N/A	N/A
Start Construction (e.g. Award Contract)	() ¹ / ₀	Contracted	November	2018	N\V	N/A
Start Procurement (e.g. tolling stock)						
Project Completion (i.e. Open for Use)	. N/A	N/V .	N/A	7/\	May	2020



Project Name:		Parkmerced/Twin Peaks/Glen Park Residential Pavement R	200_201.5 5.0
Intolect Mame:	1 1 25 45	Parkingtest/ Two Lears/ Calcu Lark-Vesioenda Lavettesti K	movauon.

Project Cost Estimate	Funding Source				
Phase	Cost	Prop K	Other :		
Planning/Conceptual Engineering	50				
Environmental Studies (PA&ED)	\$0				
Design Engineering (PS&F)	20				
R/W	. 30				
Construction	54,900,000	\$2,794,000	\$2,106,000		
Procurément (e.g. rolling stock)	\$0				
Total Project Cost	\$4,900,000	52,849,000	\$2,051,000		
Percent of Total		58%	72%		

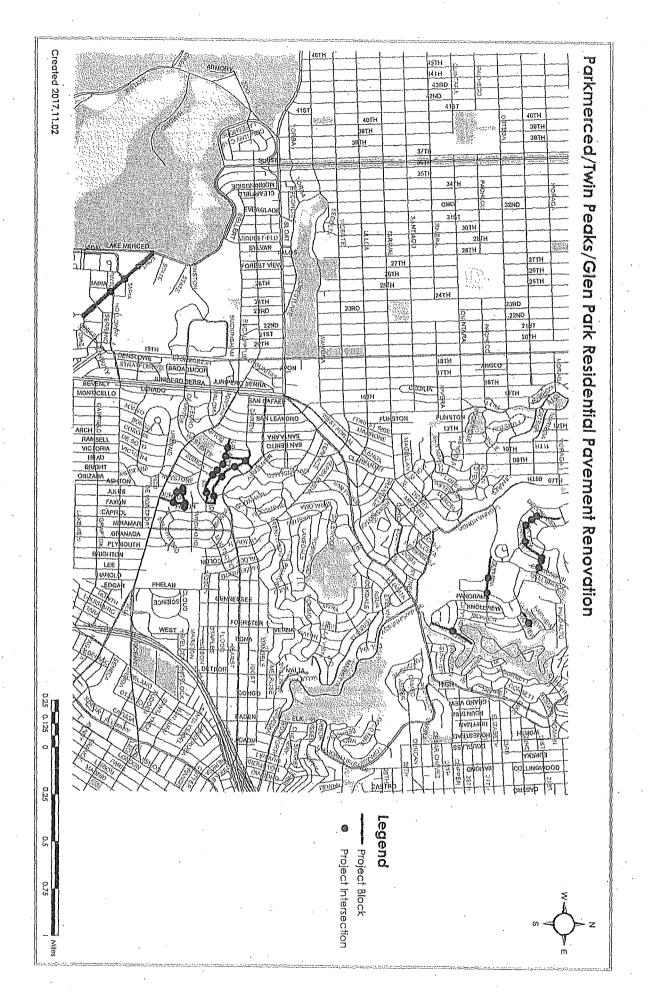
Project Expenditures By Fiscal Year (Cash Flow)

Programming Fiscal Years in the 5-Year Prioritization Program Update

Phase	Fund Source	Fund Source Status	Fiscal Year Funds Programmed	14/15	15/16 16/1	7 17/18	18/19	19/20	Total
Construction	1PP Funds	Planned	17/18				5842,400	51,263,600	\$2,106,000
Construction	Prop K	Planned	17/18				\$1,117,600	51,676,400	\$2,794,000
						·			Sn
Total By Fiscal Year	ika.	i	. 35.多例	× .00 € 500°	····', ; (*\$0\ ; ;; ; ; ; ;	\$0 \$0	\$1,960,000	\$2,940,000	\$4,900,000

Comments/Concerns

For LPP funds, Public Works must submit allocation request paperwork to Caltrans no later than 5/1/18 for CTC approval in June 2018.





	Prop K Expenditure Plan Information
Category:	C. Street & Traffic Safety
Subcategory:	iii. System Maintenance and Renovations (streets)
Prop K EP Project/Program:	b.1 Street Resurfacing and Reconstruction
EP Line (Primary):	34
Other EP Line Number/s:	
Fiscal Year of Allocation:	2018/19
	Project Information
Project Name:	Alemany Blvd Pavement Renovation
Project Location:	Alemany Blvd : Congdon St to Seneca Ave
Project Supervisorial District(s):	8, 9, 11
Project Description:	The project will consist of repairs to the road base, paving work, curb ramp construction, sidewalk and curb repairs, sewer replacement and traffic signals at various locations. The sewer replacement and traffic signals will be funded by PUC and SFMTA. The proposed limits of work are at the following locations: Alemany Blvd: Hwy 101 S Off Ramp\Congdon St to Seneca Ave All candidates shown are subject to substitution and schedule changes pending visual confirmation, utility clearances, and coordination with other agencies. Unforeseen challenges such as increased work scope, changing priorities, cost increases, or declining revenue may arise, causing the candidates to be postponed. Public Works inspects each of the Ciry's blocks and assigns a Pavement Condition Index (PCI) score every two years. The PCI score ranges from a low of 0 to a high of 100. These scores assist Public Works with implementing the pavement management strategy of aiming to preserve streets by applying the right treatment to the right roadway at the right time. Streets are selected based on PCI scores as well as the presence of transit and bicycle routes, street clearance, and geographic equity. The average PCI score within the project limits is in the mid 50's ("At-Risk").
Community Engagement/Support	Public Works provides information to the public on its website for Street-Resurfacing Projects. This project is part of the Public Works Street Resurfacing Program 5 year plan as a candidate for paving.
Implementing Agency:	Department of Public Works
Project Manager	Paul Barradas
Phone Number	415-554-8249
Email:	paul.barradas@sldpw.org
The state of the s	Environmental Clearance
Турс:	Categorically Exempt
Status:	N/A
Completion Date	N/A

Project Delivery Milestones	Status	Work	Start	Datc	End	Date
Phase	% Complete	In-house - Contracted - Both	Month	Year	Month	Year
Planning/Conceptual Engineering (30%)						
Environmental Studies (PA&ED)						
Design Engineering (PS&E)	10%		October	2017	September	2018
R/W Activities/Acquisition						
Advertise Construction	. 0%	N/A	December	2018	N/A	N/Λ
Start Construction (e.g. Award Contract)	0%	Contracted	April	2019	N/A	. N/A
Start Procurement (e.g. rolling stock)						
Project Completion (i.e, Open for Use)	N/A	N/Λ	N/A	N/A	August	2020



Project Name:		Alemany Blvd Pavenent Renovation							
Project Cost Estimate		Fundin	g Source	,					
Phase	Cost (7)	Prop K	Other						
Planning/Conceptual Engineering	- 50					•			
Environmental Studies (PA&ED)	. 50	n							
Design Engineering (PS&E)	50			•					
R/W	\$(1							
Construction :	\$5,500,000	\$3,157,000	\$2,343,000	•					
Procurement (e.g. colling stock)	. 50								
Total Project Cost	\$5,500,000	\$3,157,000	\$2,543,000						
Percent of Total		57%	43%		•				

Project Expenditures By Fiscal Year (Cash Flow)

Programming Fiscal Years in the 5-Year Prioritization Program Update

Phase	Fund Source	Fund Source Status	Fiscal Year Funds Programmed	14/15	15/16	16/17	17/18	18/19	19/20	Total
Construction	LPP Funds	Planned	18/19					\$624,900	\$1,458,100	\$2,083,000
Construction	Prop K	Planned	18/19 -			·		\$947,100	\$2,209,900	53,157,000
Construction	General Fund .	Planned	18/19					- \$78,000	5182,000	\$260,000
										Sr)
Total By Fiscal Year			en el liggi de la prim	\$0	\$0	÷e* ≥ \$0	\$3. # 25.\$0	\$1,650,000	\$3,850,000	\$5,500,000

Comments/Concerns

i'or LPP funds, Public Works must submit allocation request paperwork to Caltrans no later than 5/1/19 for CTC approval in June 2019. Based on the current design schedule, we expect to submit the allocation request by 10/1/18 for approval at CTC's November 2018 meeting.





ategory:	Prop K Expenditure Plan Information C. Street & Traffic Safety
ubcategory:	iii. System Maintenance and Renovations (streets)
rop KEP Project/Program:	b. 1 Street Resurfacing and Reconstruction
P Line (Primary):	34
Other EP Line Number/8:	
Giscal Year of Allocation:	2018/19
iscai i car oi Allocadon;	<u> </u>
Project Name:	Project Information San Francisco US 101 / 1-280 Managed Lanes J.PP Fund Exchange project
A 1 1 1 1 1 1 1 1 1 1 1 1 1 1 1 1 1 1 1	US-101 and I-280
Project Location: Project Supervisorial District(s):	6, 9, 10, 11
Project Description:	San Francisco's US 101/I-280 Managed Lanes is a performance-based strategy for improving travel time and reliability for travelers on US 101 and I-280 in San Francisco. The conceptual planning phase, called the Freeway Corridor Management Study (FCMS), underway since 2015, produced near and mid-term recommendations for improving travel time and reliability in the next five to ten years. The study explored options for dedicating a lane on portions of US 101 and I-280 for High Occupancy Vehicles (carpools and transit) only. The study also explored the feasibility of Express Lanes, which are carpool lanes that non-carpool can pay to use. The study found that Express Lanes could provide the right tool to achieve a balance of traffic that gives buses, carpoolers, and other vehicles in the lane faster travel time and reliability without adding significant delay to the remaining general purpose lanes, and could be implemented without extensive construction or changes in the size of the freeways in San Francisco. The FCMS study team collected information on operational and physical constraints on San Francisco's freeways and found the following design to be most feasible: Southbound, the existing configuration of the I-280 and US 101 freeways allows for the creation of a continuous lane by restriping the existing freeway. An Express Lane could operate along I-280 between 5th/King and US 101, continuing through the interchange to US 101 into San Mateo County, covering a distance of about 5 miles. Headed northbound, because I-280 exits from the right side of Northbound US 101, any lanes entering San Pirancisco from San Mateo county will likely end at or near the county line. However, the study identified an opportunity to provide priority for Northbound carpools and buses for approximately 1 mile along the I-280 headed into South of Market, from about 18th St to 5th St. This preliminary concept would advance into the Caltrans scoping phase and could be refined over time.
Purpose and Need:	To address freeway congestion and anticipated growth in travel on the US 101/1 280 corridor, the Transportation Authority conductied the Freeway Corridor Management Study to explore the feasibility of a carpool or express lane between the US 101/1 380 interchange near San Francisco International Airport and Downtown San Francisco. Commute travel between San Francisco and Silicon Valley has experienced significantly increased congestion and delays as the economy along the Peninsula corridor has boomed. Yet, while parts of San Francisco's freeway network are critically congested, there are many empty seats in cars, var and buses. The projects seeks to improve person throughput and to provide a more reliable travel time for hig occupancy vehicles from San Mateo County into downtown San Francisco, in coordination with with similar projects in San Mateo County, Santa Clara County, and across the region. During the feasibility study the project team prepared and began implementing an Outreach Plan to gain an understanding of key stakeholder interest, concerns, and questions on the project. The audience for this effort
Community Engagement/Support Implementing Agency	includes commissioners, community groups, merchants, residents, and likely users, especially those who work live close to the highways. Feedback from these groups at this early phase will help shape the more detailed analyses that are proposed to follow and help us refine our understanding of what is of most importance to the various stakeholders. San Francisco County Transportation Authority
Project Manager:	Anna Harvey
Violent mannacht auf der State der S	Numer conser
Phone Number:	415.522,4813

	San Francisc	co County Transportation Authority	
		Environmental Clearance	
7.	EIR/EIS		
the fight Martin and all them a fine a first and a fir	Not yet started		
Completion Date:	12/01/20		

Project Delivery Milestones	Status	Work	. Star	t Date	End Date		
Phase	% Complete	In-house - Contracted - Both	, Month	Year	Month	Year	
Planning/Conceptual Engineering (30%)	65%	Both .	January	2016	December	2018	
Environmental Studies (PA&ED)	O _o Ao	Buth	January	2019 .	December	2020	
Design Engineering (PS&E)							
R/W Activities/Acquisition							
Advertise Construction							
Start Construction (e.g. Award Contract)							
Start Procurement (e.g. rolling stock)							
Project Completion (i.e. Open for Use)				<u> </u>			

			•	
Comments/Concerns				•
		 		
•				
•				
•				
		•		
	•			

San Francisco US 101 / I-280 Managed Lanes LPP Fund Exchange project



Project Cost Estimate		Funding Source					
Phase	Cost	Prop K	Other				
Planning/Conceptual Engineering	\$2,288,000	\$500,000	51;788,000				
Environmental Studies (PA&ED)	\$5,000,000	54,100,000	\$900,000				
Design Engineering (PS&E)	56,150,000		\$6,150,000				
Right of Way	\$1,200,000		\$1,200,000				
Construction .	\$41,000,000		541,000,000				
Procurement (e.g. rolling stock)	N/A		N/A				
Total Project Cost	\$55,638,000	\$4,600,000	\$51,038,000				
Percent of Total		8%	92%				

Project Expenditures By Fiscal Year (Cash Flow)				Programmir	ıg Fiscal Years î	n the 5-Year Pri	oritization Prog	ram Update
Phase	Fund Source	Fund Source Status	Fiscal Year Funds Programmed	14/15	15/16	16/17	17/18	18/19
Planning/Conceptual Engineering	Prop K	Programmed	14/15		\$300,000		\$200,000	
Planning/Conceptual Engineering	Caltrans Planning Grant	Allocated	15/16	·		\$300,000		
Planning/Conceptual Engineering	STP 3%	Allocated	16/.17			5338,000	-	
Planning/Conceptual Engineering	STP 3%	Allocated	17/18				\$500,000	-
Planning/Conceptual Engineering	SMCTA (local funds)	Planned	17/18				\$650,000	
Environmental Studies (PA&ED)	Ртор К	Planned	18/19	Ţ				\$2,500,000
Environmental Studies (PA&ED)	TBD	Planned	18/19				-	
Right of Way	TBD	Planned	19/30					
Design Engineering (PS&E)	TBD	Planned	19/20					
Construction	TBD	Planned .	21/22					
Total By Fiscal Year				\$0	\$300,000	\$638,000	\$1,350,000	\$2,500,000

Comments/Concerns

Project Name:

Costs estimates for the environmental phase through construction are preliminary planning-level estimates based on the feasibility study and will be refined during the Project Initiation Document and environmental studies phase. Costs assume project occurs within existing freeway footprint (i.e., with no freeway widening). Prop K funds will advance the project from conceptual engineering through the selection of alternatives and the environmental certiew phase. Design and Construction phases of this project are anticipated to be very competitive for receiving funds from programs like the SB 1 Solutions for Congested Corndor Program, which names the US 101/Caltrain corndor connecting Silicon Valley with San Francisco as one of five named "rargeted" cortidors in the enabling legislation, as well as Regional Measure 3 (proposed bridge toll increase) since the project is part of a regional network of Express Lanes prioritized by the Metropolitan Transportation Commission. Other potential sources include recommendations stemming from the San Francisco Transportation Task Force 2045 and private funds.



San Francisco County Transportation Authority Proposition K Sales Tax Program Project Information Form

ROU	pao ioss	000'006\$	000,868	\$300,000	8650,000	\$4,100,000	000,0008	51,200,000	\$6,150,000	\$41,000,000	\$55,638,000	
21/22										000'000'11-S	341,000,000	
20/21								\$1,200,000	56;150,000		.000.05£,77	
19/20						\$1,600,000	000'0065				\$2,500,000	

Prioritization Criteria and Scoring Table Street Resurfacing, Rehabilitation, and Maintenance/Street Repair and Cleaning Equipment (EPs 34-35)

nice action of Palace (1975) and the same straight of the Constitution of	PROPK	PROGRAM-WIDE	CRITERIA	C	ATEGORY SPI	CIFIC CRITE	RIA	
	Project Readiness	Community Support	Time Sensitive Urgency	Safety.	Pavement Condition Index (PCI) Score	Functional Classification		Total
Total Possible Score	4	3	3 .	3	. 4	3		20
Street Resurfacing						1	Will be the second	1
Guerrero St, San Jose Ave and Corbett Ave Pavement Renovation	4	0	2	2	4	3		15
West Portal Are and Quintana St Parement. Renovation	4	. 0	1	1	4	2		12
Ingalls St and Industrial St Pavement Renovation 1	4	0	.2	1	. 4	3		14
Euroka St, Grandview Ave, and Mangels Ave Pavement Renovation 3	4	0	2	1	4	. 3		14
Clayton St. Clipper St and Portola Dr Pavement Renovation	2	0 ;	0	1	4	3		10
Gilmin Ave and Jerrold Ave Pavement Renovation	1	0	0.	1	4	2		8
Madrid St. Morse St and Paris St Payement Renovation	1	0	. 0	0	4	1		6
Filbert and Leavenworth Streets Pavement Renovation	4	0	. 2	1	4	3		14
Fillmore St Pavement Renovation .	1	0	0	1	4	2	roman and a second section and	8.
Parkmerced/Twin Peaks/Glen Park Residential Pavement Renovation	4	. 0	2	1	4	2		13
Alemany Blvd Pavement Renovation	2	0	2	2	4	3		. 13
	Project Readiness	Community Support	Time Sensitive. Urgency	Safety	Need	Mandates	Cost Effectiveness	Total
Total Possible Score	- 4	3	3	3	3	2	2	20
Street Repair and Cleaning Equipment	TENNERS OF	2015 ALEXER BEANS	BAYOR BANGARA		water Althorne	4111年11日本	Mary 44	图:36:. 1
2 Air Sweepers	4 .	0	0.	1	3	0	2	10
1 Bicycle Path Sweeper	.4	1	0	2	3	2	2	14

Prioritization Criteria and Scoring Table Street Resurfacing, Rehabilitation, and Maintenance/Street Repair and Cleaning Equipment (EPs 34-35)

Prioritization Criteria Definitions

Project Readiness: Project likely to need funding in fiscal year proposed. Factors to be considered include adequacy of scope, schedule, budget and funding plan relative to current project status (e.g. expect more detail and certainty for a project about to enter construction than design); whether prior project phases are completed or expected to be completed before beginning the next phase; and whether litigation, community opposition or other factors may significantly delay project.

Community Support Project has clear and diverse community-based plan is a neighborhood transportation plan, but not a countywide plan or agency capital improvement program.

Three points for a project in an adopted community based plan with evidence of diverse community support.

Two points for a project with evidence of support from both neighborhood stakeholders and groups and citywide groups.

One point for a project with evidence of support from either neighborhood stakeholders and groups or citywide groups.

Time Sensitive Urgency: Project needs to proceed in proposed timeframe to enable construction coordination with another project (e.g., minimize costs and construction impacts); to support another funded or proposed project (e.g., new signal controllers need to be installed to support TEP implementation); or to meet timely use of funds deadlines associated with matching funds.

Street Resurfacing Category

Safety: Project receives one point if it is on a WalkFirst Safety Street, one point if located on a Primary Condon as identified in the 2013 SFMTA Bicycle Strategy or subsequent updates, and one point if it is on a Muni route.

Pavement Condition Index (PCI) Score: The Pavement Condition Index (PCI) scores are used to identify and categorize the streets based on the maintenance requirements of the streets. The streets are categorized as requiring pavement preservation (PCI 64 - 84), resurfacing (PCI 50-63), or paving with base repair/reconstruction (PCI 0-49). Project receives 4 points if it has a PCI score of 63 or below. DPW determines the amount of pavement preservation work based on the percentage recommended by the Pavement Management and Mapping System (PMMS).

Functional Classification: Streets classification are most heavily used. Project receives 3 points if the street is an arterial, 2 points if collector, and 1 point if residential.

Street Repair and Cleaning Equipment Category:

Safety: Project receives one point if it reduces harmful air pollution, one point if it improves or mitigates a documented unsafe condition for residents, and one point if it improves or mitigates a documented unsafe condition for employees.

Need: Equipment has reached the end of useful life per industry-accepted levels (i.e. replacing sweepers every 5 to 7 years, packer trucks every 10 years, and front end loaders and Street Flusher trucks every 8 years).

Mandates: Equipment is needed per department projects and programs (e.g., Sheriff's Work Alternative Program, which required DPW to replace its 10-passenger vans in order to carry participants to and from their cleaning worksites) or equipment is needed to comply with external regulations (e.g., alternative fuel vehicles are required by federal, state, or local regulations but they cost up to 70 percent more than a non-clean air version of the vehicle).

Cost Effectiveness: New item will minimize maintenance costs compared to item being replaced.

Prop K 5-Year Project List (FY 2014/15 - 2018/19)

Street Resurfacing, Rehabilitation, and Maintenance / Street Repair and Cleaning Equipment (EPs 34-35) Programming and Allocations to Date

Pending December 12, 2017 Board

SETTING TO		Phase(s)				Fiscal Year			Total
Agency	Project Name		Status	2014/15	2015/16	2016/17	2017/18	2018/19	1001
Street Res	nurfacing (EP 34)								
SFPW	Guerrero St. San Jose Ave and Corbett Ave Pavement Renovation	CON	Programmed	. 50					\$0
SFPW	West Portal Ave and Quintara St Pavement Renovation	CON .	Allocated						. 53,002,785
SFPW	West Portal Ave and Quintara St Pavement Renovation ⁵	CON	· Dcobligated						(\$3,002,785)
SFPW	Ingalls St and Industrial St Pavement Renovation ¹	CON	Allocated						\$3,677,233
SFPW	Clayton St, Clipper St and Portola Dr Pavement Renovation ²	CON	Allocated						S5,455,263
SFPW	Eureka St, Grandview Ave, and Mangels Ave Pavement Renovation ³	CON	Allocated					•	\$4,785,750
SFPW	Gilman Ave and Jerrold Ave Pavement Renovation ⁶	CON	Programmed			S0			S0
CICINIV	Filbert and Leavenworth Streets Pavement Renovation ⁶	CON	Allocated						S3,479,324
CEDIN	Madrid St, Morse St and Paris St Pavement Renovation ⁸	CON	Programmed				50		. 50
SFPW	Fillmore St Pavement Renovation ⁸	CON	Programmed	·				50	\$0
SFPW	Haight Street Resurfacing and Pedestrian Lighting ⁷	CON	Allocated ·						\$1,248,251
SFPW	Pavement Renovation Placeholder 4.7	CON	Programmed		·	\$0			\$0
I WEDWII	Parkmerced/Twin Peaks/Glen Park Residential Pavement Renovation ⁸	CON-	Planned	٠.			52,794,000		52,794,000
SFPW	Alemany Blvd Pavement Renovation 8	CON	l ² lanned	-				\$3,157,000	\$3,157,000
	US 101 / I 280 Managest Lanes LPP Fund- Lixebange ⁸	PA&ED-	Planned					\$4,083,939	\$4,083,939
(COMPANIE)									
		Prog	grammed in SYPP	S0	S13,918,246	\$3,479,324	54,042,251	57,240,939	S28,680,760
ſ	Total Allocated and Pending in 5YPP			53,002,785	\$13,918,246	53,479,324	\$1,248,251	\$0	\$21,648,606
Ī	Total Deobligated in 5YPP			(\$3,002,785)	50	\$0	S0	\$0	(\$3,002,785)
. [Total Un	allocated in 5YPP	\$0	50	\$0	\$2,794,000	\$7,240,939	\$10,034,939
Γ	Programme	d in 2014 Strategic	Plan, as amended	\$8,602,785	\$5,365,230	53,907,668	54,519,668	54,634,668	S27,030,019
		obligated from Pric		\$1,759,741					51,759,741
[Cumulative	Remaining Progr	amming Capacity	S10,362,526	\$1,809,510	52.237,854	\$2,715,271	\$109,000	\$109,000

Attachment 3 Prop K 5-Year Project List (FY 2014/15 - 2018/19)

Street Resurfacing, Rehabilitation, and Maintenance /Street Repair and Cleaning Equipment (EPs 34-35)
Programming and Allocations to Date
Pending December 12, 2017 Board

SI-PW	SI-PW Street Repair and Cleaning Equipment	PROC	· Allocated						A 20 +07-3
					The second secon				FCU,1010
SFPW	Street Repair and Cleaning Equipment	PROC	Allocated.						5738,072
Sipw	SliPW Street Repair and Cleaning Equipment	PROC	Allocáted						51,499,408
SFPW	SFPW Street Repair and Cleaning Hquipment	PROC	Programmed				594,793		594,793
XI-IS	Si-PW Street Repair and Cleaning Equipment	PROC	Programmed					\$859,800	\$859,800
調整を開催							一大学の一大学の	Charles of the control of the contro	A CONTRACTOR OF THE PARTY OF TH
		Pre	Programmed in 5YPP	\$701,034	5738,072	51,499,408	594,793		\$3.893.10
		Total Allocated an	tal Allocated and Pending in 5YPP	\$701,034	\$738,072	\$1,499,408	SO	20	\$2,938,514
		Total De	Total Deobligated in 5YPP	20	\$0	80	20	SO)S
		Total U	Total Unallocated in 5YPP	0.5	os	SO	594,793	008-658\$	5954,593
	Programmed	ed in 2014 Strategic	in 2014 Strategic Plan, as amended	\$701,034	5738,072	\$1,499,408	\$94,793	\$859,800	53.893.107
	De	Deobligated from Prior 5YPP Cycles **	ior 5YPP Cycles **	. 08					30
		Cunulative Remaining Programming Capacity	ramming Capacity	0.5	20	05	os ·	SO	SC
OLLO	ROM-UP of EPE 3435								The state of the s
		Total Prog	Total Programmed in 5YPPs	5701.034	514.656.318	54.978,732	54,137,044	\$8,100,739	\$32,573,867
		Toral Allocated and	al Allocated and Pending in SYPP	53,703.819	\$14,656,318	54.978.732	\$1,248,251	os	524.587,120
		Total De	Total Deobligated in 5YPP	(\$3,002,785)	os .	05	SO	. 02	(\$3,002,785)
		Total Ur	Total Unallocated in 5YPP	0.5	DS .	. So	52,888,793	\$8,100,739	\$10,989,532
	Total Programmed	ed in 2014 Strategic	in 2014 Strategic Plan, as amended	\$9,303,819	\$6.103,302	\$5,407,076	54,614,461	\$5,494,468	\$30,923,126
	Total	Total Deobligated from Prior 5YPP Cycles	Prior 5YPP Cycles	S1,759.741	地震を は は の の の の の の の の の の の の の の の の の				\$1,759,741
•	Cumulative I	re Remakring Progr	Remaining Programming Capacity	\$10,362,526	51,809,510	\$2,237,854	\$2,715,271	\$109,000	\$109.000
-	Denomentary								

Prop K 5-Year Project List (FY 2014/15 - 2018/19)

Street Resurfacing, Rehabilitation, and Maintenance / Street Repair and Cleaning Equipment (EPs 34-35)

Programming and Allocations to Date

Pending December 12, 2017 Board

Agency Project Name Phase(s) Shits Fiscal Year 2016/17 2016/17 2017/18 2018/19 Total
--

¹ SYPP Amendment to add the Ingalls St and Industrial St Pavement Renovation project (Resolution 2016-018, Project 134.908024)

Guerrero St, San Jose Ave and Corbett Ave Pavement Renovation: Reduced from \$5.6 million to \$0 in Fiscal Year 2014/15, with \$3,677,233 added to Ingalls St and Industrial St Pavement Renovation in Fiscal Year 2015/16 and \$1,922,767 added to cumulative remaining programming capacity. The project was funded with other so area.

Ingalls St and Industrial St Pavement Renovation: Added project with \$3,677,233 in Fiscal Year 2015/16 funds for construction.

² SYPP Amendment to fully fund the Clayton St, Clipper St, and Portola Dr Pavement Renovation project. (Resolution 2016-047, 5/22/16) Cumulative Remaining Programming Capacity: Reduced by \$90,053.

Clayton St. Clipper St. and Porrola Dr Pavement Renovation: Increased by \$90,033 in FY 2015/16 construction funds.

² 5YPP Amendment to add the Eureka St. Grandview Ave, and Mangels Ave Pavement Renovation project. (Resolution 2016-047, 3/22/16)

Cumulative Remaining Programming Capacity: Reduced by \$4,785,750.

Euroka St. Grandview Ave, and Mangels Ave Pavement Renovation: Added project with \$4,785,750 in FY 2015/16 construction funds.

Strategic Plan and 5YPP Amendment to fully fund Street Repair and Cleaning Equipment (Resolution 2016-060, 6/28/16):

Finance cost neutral Strategic Plan Amendment: advanced programming (\$722,582 from FY 2017/18) and cash flow (\$797,101 from FY 2017/18, \$313,895 from FY 2018/19) to FY 2016/17 in the Street Repair and Cleaning Equipment category.

Street Resurfacing 5YPP Amendment: Added Payement Renovation Placeholder with \$1,110,995 in FY16/17 funds and the following eash flow: \$797,101 in FY17/18 and \$513,894 in FY18/19.

5 West Portal Ave and Quintara St Pavement Renovation: Cancilled project. This project will continue on the originally presented schedule but will be funded with 2011 Streets Bond funds, due to upcoming timely-usc-of-funds requirements on that source.

⁶ SYPP amendment to add the Filbert and Leavenworth Streets Pavement Repovation project (Resolution 2017-027, 02/28/2017):

Gilman Ave and Jerrold Ave Pavement Renovation: Reduced from \$5,907,668 to \$0. The project will be delivered through multiple projects and funded from other sources.

Filbert and Leavenworth Streets Pavement Renovation: Add project with \$3,479,324 in FY2016/17 funds.

Cumulative Remaining Programming Capacity: Increased by \$428,344.

⁷ 5YPP amendment to add the Haight Street Resurfacing and Pedestrian Lighting project (Resolution 2017-054, 06/27/2017):

Pavement Renovation Placeholder: Reduced from \$1,110,995 to \$0 in FY2016/17.

Cumulative Remaining Programming Capacity: Reduced by \$137,256.

Flaight Street Resurfacing and Pedestrian Lighting: Add project with 51,248.251 in FY2017/18 construction funds.

¹⁸ 5YPP amendment to add the Parkmerced/Twin Peaks/Glen Park Residential Street Resurfacing and Alemany Street Resurfacing projects and the US 101-/ 1 280 Managed Lanes LPP Fund Hischange project-(Resolution 2018-XXX, 12/12/2017):

Madrid St., Morse St. and Paris St. Pavement Renovation: Deleted project, reduced from \$4,519,668 to \$0 in PY2017/18. Project will be funded with non-Prop K sources.

Fillmore St Pavement Renovation: Deleted project; reduced from \$4.634,668 to \$0 in FY 2018/19. Project will be funded with General Fund monies.

Cumulative Remaining Programming Capacity: Reduced from \$989,603 to \$0.

Parkmerced/Twin Peaks/Glen Park Residential Pavement Renovation: Added project with \$2,794,000 in FY 2017/18 construction funds.

Alemany Boulevard Pavement Renovation: Added project with \$3,157,000 in FY 2018/19 construction funds.

US 101 / 1-280 Mainaged Lanes LPP Fund Eixchange project. Added project with \$1,083,939 in FV 2018/19 environmental funds. \$2.5 million in programming is continuent on California Tomoportation (CFC) approved of Cycle 1 Joeal Paraneship Program, Formulaie Program funds (anticipated January 2018) and \$1,583,939 is continuent on CTC approved of Cycle 2 funds (unticipated December 2019). See Resolution XX-XX-for ideally on faint-exchange which results in a per anticipated increase of about \$2 million in funds for steel resurfacing.

Prop K 5-Year Project List (FY 2014/15 - 2018/19)

Street Resurfacing, Rehabilitation, and Maintenance / Street Repair and Cleaning Equipment (EPs 34-35) Cash Flow as Allocated to Date

Pending December 12, 2017 Board

	APPRILATED STATE OF THE PARTY O			al all the call the ca	d Year	i samu dala salah dalam dan da	######################################	1000 A 100 A 1
2 Project Name	Phase	2014/15	2015/16	2016/17	2017/18	2018/19	2019/20	Lotal
Street Resurfacing (EP 34)	MARCH THE PARTY OF							
Guerrero St, San Jose Ave and Corbett Ave Pavement Renovation 1	CON	S 0	so	S0				so
West Portal Ave and Quintara St Pavement Renovation	CON							\$3,002,785
West Portal Ave and Quintara St Pavement Renovation 5	CON .							(\$3,002,785)
Ingalls St and Industrial St Pavement Renovation 1	CON							\$3,677,233
Clayton St, Clipper St and Portola Dr Pavement Renovation 2	CON							S5,455,263
Euroka St, Grandview Ave, and Mangols Ave Pavement Renovation 3	CON							\$4,785,750
Gilman Ave and Jerrold Ave Pavement `Renovation 6	CON	·		. 50	S0			· 50
l'ilbert and Leavenworth Streets Pavement Renovation 6	,							\$3,479,324
Madrid St, Morse St and Paris St Pavement Renovation8	CON .				\$0	. \$0		50
Fillmore St Pavement Renovation8	CON	-				· so	· \$0	\$0
Haight Street Resurfacing and Pedestrian Lighting7	CON			•				51,248,251
Pavement Renovation Placeholder 4,7	CON				\$0	· 50		S0
Parkmerced/Twin Peaks/Glen Park Residential Pavement Renovation8	CON .				- 50	\$1,117,600	\$1,676,400	\$2,794,000
Alemany Blvd Pavement Renovation8	сой					S947,100	S2,209,900	\$3,157,000
US 101-/ 1-289 Managed Lanes 1,177 Pund- Exchanges	PA&ED-					\$2,500,000	\$1,583,939	54,083,939
Total Cash Flow in 5YPP		S0	\$0	511,229,657	55,714,166	55,989,309	\$5,747,628	\$28,680,760
Total Cash Flow Allocated		\$2,402,228	\$600,557	S11,229,657	\$5,714,166	\$1,424,609	\$277,389	521,648,606
	Flow Deobligated	(\$2,402,228)	(\$600.557)	. \$0	\$0	\$0	\$0	(\$3,002,785)
Total Cash	Flow Unallocated	\$0	· so	SO	\$0	54,564,700	\$5,470,239	. \$10,034,939
Total Cash Flow it 2	014 Strategic Plan	53,402,228	58,492,741	\$5,199,180	54,397,268	54,611,668	5926,934	\$27,030,019
Deobligated from Pri	or 5YPP Cycles **	\$1,759,741			·			\$1,759,741
Cumulative Remaining Co	ash Flow Capacity	\$5,161,969	\$13,654,710	57.624.233	\$6,307,335	\$4,929,694	\$109,000	\$109,000


Prop K 5-Year Project List (FY 2014/15 - 2018/19)

Street Resurfacing, Rehabilitation, and Maintenance /Street Repair and Cleaning Equipment (EPs 34-35) Cash Flow as Allocated to Date

Pending December 12, 2017 Board

		L. VIVI				at a title and a second and a second and a second and	and the same of th	State Comments
Project Name	Phase :	2014/15	2015/16	California California (California California	Year 2017/18	2018/19	2019/20	Total
For other securities in software it, so this bases in earlier many absorption description in	147-11-0-1-1-1-1-1-1-1-1-1-1-1-1-1-1-1-1-1	100 TO THE STREET OF THE STREET	equipment and the consequent	emerican de la completa del la completa de la compl		in the second se	21 No. 14 Cont. 1 19 No. 19 No	
Street Repair and Cleaning Equipment (1	TP 351		usee et sustinatie					
Street Repair and Cleaning Equipment	PROC			елиния, контория верей в учествення в учественны в учеств	enantinantina		-	\$701,034
Street Repair and Cleaning Equipment	PROC				·			5738,072
Street Repair and Cleaning Equipment 4	PROC							51,499,408
Street Repair and Cleaning Equipment 4	PROC				50	594,793		594,793
Street Repair and Cleaning Equipment	PROC	•				\$429,900	\$429,900	\$859,800
		STORES AND COME	BEST WEST		经期的 种的 金甲磺胺		新疆河流湖湖 中安部	的思想的问题
Total (ash Flow in 5YPP	\$350,517	\$719,553	51,868,444	S()	5524,693	\$429,900	53,893,107
Total Ca	sh Flow Allocated	\$350,517	\$719,553	51,868,444	50	\$0	\$0	\$2,938,514
Total Cash	Flow Deobligated	S0	. 20	50	. 50	50	50	. 50
Total Cash	Flow Unallocated	\$0	50	50	.50	\$524,693	5429,900	\$954,593
Total Cash Flow in 2014 Strategic Plan		\$350,517	\$719,553	\$757,449	5797,101	5838,588	\$429,900	\$3,893,107
Deobligated from Prior 5YPP Cycles ***		. 50				1		. S0
Cumulative Remaining Cash Flow Capacity		\$0	. 50	(\$1,110,995)	(\$313,895)	. 50	50	S()
ROLL-UP of EPs 34-35								
Cash Flow Pro	grammed in 5YPP	\$350,517	\$719,553	\$13,098,101	\$5,714,166	\$6,514,002	56,177,528	S32,573,867
Total Ca	sh Flow Allocated	S2,752,745	\$1,320,110	\$13,098,101	\$5,714,166	\$1,424,609	\$277,389	\$24,587,120
Total Cash Flow Deobligated		(\$2,402,228)	(\$600,557)	. S0	SO	. S0	. 50	(\$3,002,785)
Total Cash	Total Cash Flow Unallocated			\$0	50	55,089,393	\$5,900,139	\$10,989,532
Total Cash Flow in 3	- \$3.752.745	59.212.294	\$5,956,629	\$5,194,369	\$5,450,256	51,356,834	530.923.126	
Total Deobligated from	\$1,759,741		······································				\$1,759,741	
Cumulative Remaining Ca	ash Flow Capacity	\$5,161,969	\$13,654,710	S6,513,238	\$5,993,440	S4,929,694	\$109,000	5109,000
Programmed							•	
Pending Allocation Appropriation								

OFFICE OF THE MAYOR SAN FRANCISCO



2019 JUL - 9 PM 4: 36

y or

TO:

Angela Calvillo, Clerk of the Board of Supervisors

FROM:

Sophia Kittler

RE:

Accept and Expend Grant - California State Senate Bill 1 Local

Partnership Program – Sunset and Parkside Streets Pavement

Renovation - \$2,340,000

DATE:

7/9/2019

Resolution authorizing the acceptance and expenditure of California State Senate Bill 1 Local Partnership Program formulaic funding in the amount of \$2,340,000 for San Francisco Public Works' Sunset and Parkside Streets Pavement Renovation project.

Please note that Supervisor Mar is a co-sponsor of this legislation.

Should you have any questions, please contact Sophia Kittler at 415-554-6153.