File No	190990	Committee Item I Board Item No	
	COMMITTEE/BOA AGENDA PACI	RD OF SUPERNET CONTENTS LIST	•
Committee	: Rules Committee	Date	Sept. 30, 2019
Board of S	upervisors Meeting	Date	october 8, 2019
Cmte Boa	Motion Resolution Ordinance Legislative Digest Budget and Legislative Youth Commission Re Introduction Form Department/Agency Community Memorandum of Under Grant Information Form Grant Budget Subcontract Budget Contract/Agreement Form 126 - Ethics Community Application Form 700 Vacancy Notice Information Sheet Public Corresponden	eport Cover Letter and/or R erstanding (MOU) m	eport
OTHER	(Use back side if addi	tional space is need	ed)

Completed by: _	Victor Young	Date	Sept 26, 2019
Completed by:	Victor Young	Date	

[Appointments, Children and Families First Commission - Joan Miller, Linda Asato, Suzanne Giraudo, and Lynn Merz]

Motion appointing Joan Miller, indefinite term, and Linda Asato, Suzanne Giraudo, and Lynn Merz (residency requirement waived), terms ending April 29, 2023, to the Children and Families First Commission.

MOVED, That the Board of Supervisors of the City and County of San Francisco does hereby appoint the hereinafter designated persons to serve as members of the Children and Families First Commission, pursuant to the provisions of the San Francisco Administrative Code, Sections 10.117-122, and 86.1 through 86.5, for the terms specified:

Joan Miller, seat 2, succeeding Sylvia Deporto, shall be the General Manager of the Department of Human Services or his/her designee, for an indefinite term;

Linda Asato, seat 6, succeeding themself, term expired on April 29, 2019, shall represent one or more of the categories specified in additional requirements below, for the unexpired portion of a four-year term ending April 29, 2023;

Suzanne Giraudo, seat 7, succeeding themself, term expired on April 29, 2019, shall represent one or more of the categories specified in additional requirements below, for the unexpired portion of a four-year term ending April 29, 2023;

Lynn Merz, seat 9 (residency requirement waived), succeeding themself, term expired on April 29, 2019, shall represent one or more of the categories specified in additional requirements below, for a four-year term ending April 29, 2023; and, be it

FURTHER MOVED, That the Board of Supervisors makes the following findings:

1. The membership of the Children and Families First Commission has a goal to be representative of the diversity of the City and County of San Francisco.

- 2. Applicants Lynn Merz, who is not a resident of San Francisco, is a person with experience that uniquely qualifies them to serve on the Children and Families First Commission.
- 3. The Children and Families First Commission has attempted to fill the position, for which Lynn Merz was nominated, with an individual who is City a resident and who has the specific experience, skills, and qualifications, but has been unable to do so at this time. The Rules Committee has certified that Lynn Merz, is qualified to serve on the Children and Families First Commission.
- 4. After exercising due diligence, the Board of Supervisors concludes that there is no other possible representatives, who is a resident of San Francisco, and who has the specific experience, skills, or qualifications possessed by this applicant, and who is willing to serve on the Children and Families First Commission at this time; and, be it FURTHER MOVED, That the Board of Supervisors waives the residency requirement for Lynn Merz, as allowed in cases where no qualified City resident, willing to serve, can be found, pursuant to Charter, Section 4.101(a)(2), that requires person(s) appointed to boards,

commissions, and advisory bodies established by legislative act of the Board of Supervisors to be resident(s) of the City and County of San Francisco.



Board of Supervisors City and County of San Francisco 1 Dr. Carlton B. Goodlett Place, Room 244 (415) 554-5184 FAX (415) 554-7714

	Application for Boards, Commissions, Committees, & Task Forces
	Name of Board, Commission, Committee, or Task Force: Children and Families Commission
	Seat # or Category (If applicable): Human Services Agency District:
	Name: Joan Miller
	CA Zip: 94590
	Home Phone: Occupation: Deputy Director Work Phone: 707-333-6099 Employer: SF Human Services Agency 170 Otis Street 94103
	Work Phone: 707-333-6099 Employer: SF Human Services Agency
•	Business Address: 170 Otis Street Zip: 94103
	Business E-Mail: joan.h.miller@sfgov.org Home E-Mail:
	Pursuant to Charter Section 4.101 (a)2, Boards and Commissions established by the Charter must consist of electors (registered voters) of the City and County of San Francisco. For certain other bodies, the Board of Supervisors can waive the residency requirement.
	Check All That Apply:
	Registered voter in San Francisco: Yes No If No, where registered:
	Resident of San Francisco Yes No If No, place of residence:
	Pursuant to Charter section 4.101 (a)1, please state how your qualifications represent the communities of interest, neighborhoods, and the diversity in ethnicity, race, age, sex, sexual orientation, gender identity, types of disabilities, and any other relevant demographic qualities of the City and County of San Francisco:
	As a professional, I have worked primarily in a child welfare setting and worked in every aspect of child welfare. For the last several years, I have lead Child Welfare in Contra Costa County, Santa Cruz Conty, and now San Francisco County as their Director. My work experience requires working with individuals of numerous backgrounds. I also have expereince as a First 5 Commissioner in Contra Costa County First 5 working with at risk children in an edicational setting, working with clients at risk for HIV, working with homeless families, suicide prevention and counselting, as well as an educational assistant in the classroom.
	· · · · · · · · · · · · · · · · · · ·

Business and/or prof	essional experienc	e:		
- Director, FCS - County o - Interim Director, CFS - C - EHSD Division Manager - Social Work Supervisor I - Social Service Staff Deve - Social Work Supervisor I - Social Service Staff Deve - Social Casework Special	ontra Costa County, Em - Contra Costa County, I I - Contra Costa County, elopment Specialist - Co I - Contra Costa County, elopment Specialist - Co	ployment and Huma Employment and Hu Employment and H ntra Costa County, E Employment and H ntra Costa County, E	man Services uman Services Employment and Huma uman Services Employment and Huma	
			1	
Civic Activities:				·
First 5 Commissioner,	Contra Costa Coun	ty First 5		
Have you attended any me				Yes No
For appointments by the requirement before an before the scheduled in the	y appointment can b			
Date: 4/19/2019	Applicant's Signa	ture: (required)	Joan Miller	
	_ 11		(Manually sign or type NOTE: By typing your hereby consenting to us	
Please Note: Your ap	plication will be retai hments, become pu		. Once Completed	this form, including
FOR OFFICE USE ONLY: Appointed to Seat #:	Term Expires:	Date	e Seat was Vacated:	

01/20/12

City and County of San Francisco



Human Services Agency

Department of Human Services Department of Aging and Adult Services Office of Early Care and Education

Trent Rhorer, Executive Director

March 13, 2019

San Francisco First 5 1390 Market Street, Suite 318 San Francisco, CA 94102

Subject: Appointment recommendation

A L Phn

To whom it may concern,

I would like to appoint Joan Miller, San Francisco Human Services Agency's Deputy Director of Family & Children's Services, to the San Francisco First 5 Children and Families Commission.

Please contact me at (415) 557-5846 if you need additional information.

Sincerely,

Trent Rhorer

Executive Director

Copy:

Joan Miller

CALIFORNIA FORM 700 FAIR POLITICAL PRACTICES COMMISSION

STATEMENT OF ECONOMIC INTERESTS **COVER PAGE**

Date Initial Filing Received Official Use Only

03/11/2019 74

A PUBLIC DOCUMENT	AF	U_i	BLI	С	DΟ	CU	lМ	E^{\prime}	V.	Ι
-------------------	----	-------	-----	---	----	----	----	--------------	----	---

Please type or print in ink.	A PUB	BLIC DOCUMENT	
NAME OF FILER (LAST)	(FIRST)		(MIDDLE)
Miller	Joan	Н	•
1. Office, Agency, or Court	,		
Agency Name (Do not use acronyms)	·		
Human Services Agency City and Cour	nty of San Francisc	o o	
Division, Board, Department, District, if applicable		Your Position	
Family and Children Services		Deputy Director	
► If filling for multiple positions, list below or on an	attachment. (Do not us	e acronyms)	
Ägency:		Position:	
2. Jurisdiction of Office (Check at least one	· hox)		
☐ State		☐ Judge or Court Commissioner (Statewide Juri	isdiction)
Multi-County			· ' ,
☐ City of San Francisco		Other	
Ed Oily 01		Ouldi	-
3. Type of Statement (Check at least one bo	x)		
★ Annual: The period covered is January 1, 20 ^o December 31, 2018,	18, through	Leaving Office: Date Left	<u>. </u>
The period covered is	!, through	O The period covered is January 1, 2018, -or- leaving office.	through the date of
Assuming Office: Date assumed		O The period covered is/	, through
Candidate: Date of Election	and office sought	, if different than Part 1:	
4. Schedule Summary (must complete) Schedules attached	► Total number	of pages including this cover page:	
☐ Schedule A-1 - Investments – schedule atta	ached F	Schedule C - Income, Loans, & Business Positions	- schedule attached
Schedule A-2 - Investments - schedule atta		Schedule D - Income - Gifts - schedule attached	· ·
☐ Schedule B - Real Property — schedule atta	-] Schedule E - Income – Gifts – Travel Payments – s	chedule attached
-or- ⊠ None - No reportable interests on	any schedule		
5. Verification	Alled		
MAILING ADDRESS STREET (Business or Agency Address Recommended - Public Document)	CITY	STATE ZIF	CODE
	San Franc		
DAYTIME TELEPHONE NUMBER		EMAIL ADDRESS joan.h.miller@sfgov.org	,
I have used all reasonable diligence in preparing this herein and in any attached schedules is true and co		ewed this statement and to the best of my knowledge the	information contained
I certify under penalty of perjury under the laws	of the State of Califor	nia that the foregoing is true and correct.	
Date Signed 02.28.19	5	Signature	
(month, day, year)		(F)le the originally signed paper statement with your	ning othcial.)

Board of Supervisors

Application



Board of Supervisors
City and County of San Francisco
1 Dr. Carlton B. Goodlett Place, Room 244
San Francisco, California 94102-4689
(415) 554-5184 FAX (415) 554-5163

Application For Boards, Commissions and Committees
Application for Appointment to: SAN FRANCISCO CHILDREN + FAMILIES COUMISSION
Name of Board, Commission, Committee, or Task Force
Seat # or Category (If Applicable):
Print Name UNDA ASATO
Home Address 21 July 2012 July 12 July
Home Phone: Occupation: EXECUTIVE MRECTOR
Work Phone: 415-494-4640 Employer: CA. CHILD CAPE RESOURCE + REFERRAL NETWORK
E-Mail Address: Pager # N/#
Business Address 1182 MARKET ST., STE. 300, GAN FRANCISCO, CA Zip 94102
Are you a United States citizen, or a resident alien who is eligible for and has applied for citizenship? Yes No
Have you ever been convicted of a felony in this state, or convicted of any offense which, if committed in this state, would be a felony?
Yes (No.) (If yes, please attach a statement describing the offense(s) for which you have been convicted, the date of those conviction(s), and the court(s) that convicted you.)

Education BA PSYCHOLOGY @ UC BERKELEY, MASTERS IN PUBLIC ADMINISTRATION

@ COLUMBIA UNIVERSITY	
Business and/or professional experience I HAVE BEEN IN THE EAPH CHILDHON	DD AND YOUTH
DEVELOPMENT FIELD FOR OVER 25 YEARS. I HAVE BEEN AN EXEC	WINE DIRECTOR
OF AN EARLY CHILDHOOD AND FAMILY SUPPORT AGENCY (WUY	EE CHLLDREN'S
Civic Activities I HAVE SERVED ON THE CHILDREN AND FAMILIES COM	MISSION SINGE
2011. I HAVE SERVED ON THE CHILDREN'S PLANNING AND ADVISOR	M COMMITTEE (CA
STARTING POINTS, AND HAYOR'S CHILDREN'S CABINET (JORDAN	AND HEWSOM).
Other Personal Information: (optional)	
Ethnicity: (optional) Sex: (optional) M F	•
Have you attended any meetings of the Board/Commission to which you wish appointment?	(es)No
Would you be able to attend night meetings? Day meetings? FitherX	
Please state your qualifications (attach supplemental sheet if necessary) I AM FAMILIAR WITH PUBLIC SECTOR GRANTMAKING.	
Is this a Supervisorial appointment? Yes North yes, Name of Supervisor	
For a Supervisorial appointment, no appearance before a Board committee is required, pursu Number 41-00.	ant to Ordinance
For a Board of Supervisors appointment, appearance before the RULES COMMITTEE is before any appointment can be made. (Applications must be precived 10 days before the State	P
Please Note: Your application will be retained for one year.	

BUSINESS AND/OR PROFESSIONAL EXPERIENCE (CONTINUED):

SERVICES) FOR II YEARS AND IN MY CAPACITY AS ED, SERVED AS POLICY AND PLANNER FOR THE FORMER MAYOR'S OFFICE OF CHILDREN, YOUTH AND THEIR FAMILLES, NOW DCFY. I ALSO WORKED FOR THE SFUSD IN THEIR INTERGOVERNMENTAL OFFICE OF SERVICE INTEGRATION. I CURRENTLY SERVE AS ED OF A STATEWIDE ORGANIZATION, THE CALIFORNIA CHILD CARE RESOURCE + REFERRAL NETWORK.

CIVIC ACTIVITIES (CONTINUED):

I HAVE PREVIOUSLY BEEN A LOCAL GIFL SCOUT LEADER (16 YEARS), AND CURPENTLY I AM A PARENT VOLUNTEER AT LOWELL HIGH SCHOOL WITH THEIR VOLUNTEERS IN COLLEGE AND CAREER INFORMATION.

QUALIFICATIONS (CONTINUED)!

BOTH AS A FUNDER AND RECIPIENT OF PUBLIC FUNDS. I AM ALSO KNOWLEDGEABLE IN THE FLEUDS OF CHILD SUPPORT AND DEVELOPMENT, BOTH AT THE STATE AND NATIONAL LEVELS. Please type or print in ink.



STATEMENT OF ECONOMIC INTERESTS COVER PAGE

Date Initial Filing Received Official Use Only

> E-Filed 03/28/2019 11:21:54

Filing ID: 178521710

NAME OF FILER (LAST)	(FIRST)	(MIDDLE)
Asato, Linda		
1. Office, Agency, or Court		
Agency Name (Do not use acronyms)		
City and County of San Francisco		
Division, Board, Department, District, if applicable	Your Position	
Children & Families First Commission	Member	·
\blacktriangleright If filling for multiple positions, list below or on an attachment. (E	o not use acronyms)	
Agency: *SEE ATTACHED FOR ADDITIONAL POSITIONS	Position;	······································
2. Jurisdiction of Office (Check at least one box)		
State	Judge or Court Commissioner (State	wide Jurisdiction)
Multi-County	X County of San Francisco	
City of	Other	
3. Type of Statement (Check at least one box)		
X Annual: The period covered is January 1, 2018, through	Leaving Office: Date Left	
December 31, 2018 -or-	(Check one	
The period covered is, throug	h O The period covered is Janua of	ry 1, 2018, through the date
December 31, 2018	leaving office. O The period covered is/_	thurste the date
Assuming Office: Date assumed	of leaving office.	, inrough the date
Candidate:Date of Election and office s	ought, if different than Part 1:	
A Schodulo Summary (must complete)		
4. Schedule Summary (must complete) → Total nu Schedules attached	imber of pages including this cover page:	2
•		
Schedule A-1 - Investments – schedule attached	Schedule C - Income, Loans, & Busines	
☐ Schedule A-2 - Investments – schedule attached ☐ Schedule B - Real Property – schedule attached	☐ Schedule D - Income - Gifts - schedule ☐ Schedule E - Income - Gifts - Travel Pa	
-Or-	Schedule L • Income = Ghis = Haver Fa	dyments – schedule attached
		•
None - No reportable interests on any schedule		
5. Verification		
MAILING ADDRESS STREET (Business or Agency Address Recommended - Public Document)	CITY STATE	ZIP CODE
DAYTIME TELEPHONE NUMBER	San Francisco CA E-MAIL ADDRESS	94102
()	E-MAIL ADDRESS	
I have used all reasonable diligence in preparing this statement. I herein and in any attached schedules is true and complete. I act		wledge the information contained
I certify under penalty of perjury under the laws of the State	,	
D 1 (2) 1 02/28/2019	Ol (Tind- 3t-	
Date Signed 03/28/2019 (month, day, year)	Signature <u>Linda Asato</u> (File the originally signed paper sta	ement with your filing official.)

STATEMENT OF ECONOMIC INTERESTS COVER PAGE Expanded Statement Attachment

CALIFORNIA FORM 700
FAIR POLITICAL PRACTICES COMMISSION

Name

Linda Asato

* This table lists all positions including the primary position listed in the Office, Agency, or Court section of the Cover Page.

Agency	Division/Board/Dept/District	Position	Type of Statement
City and County of San Francisco	Children & Families First Commission	Commissioner	Annual 1/1/2018 - 12/31/2018
City and County of San Francisco	Children & Families First Commission	Member	Annual 1/1/2018 - 12/31/2018

Board of Supervisors

Application



Board of Supervisors
City and County of San Francisco
1 Dr. Carlton B. Goodlett Place, Room 244
San Francisco, Callfornia 94102-4689
(415) 554-5184 FAX (415) 554-5163

Application For Boards, Commissions and Committees
Application for Appointment to: Children & Families Commission
Name of Board, Commission, Committee, or Task Force
Seat # or Category (If Applicable): # 7
Print Name Suzanne GIRCLEDO
Home Address Zlp 94127
Work Phone: 415 400 6200 Employer: CALIFORUMA Pacific Medical Center
Work Phone: 415 400 6200 Employer: CALIFORNIA Pacific Medical Center
E-Mall Address: giraude Asultarheath Fax # 415 149 1433 Pager #
Business Address 1635 Van Ness are Zip 94104
Are you a United States cilizen, or a resident alien who is eligible for and has applied for citizenship? Yes No
Have you ever been convicted of a felony in this state, or convicted of any offense which, if committed in this state, would be a felony? NO
Yes No. (If yes, please attach a statement describing the offense(s) for which you have been convicted, the date of those conviction(s), and the court(s) that convicted you.)
Education MAINERSITY OF SAN FRANCISCO, OF State

	ust, clinical des		
at Culi Sornia Pacific	Medical Center	DRINEV ILLA	<u>iner</u>
Civic Activities <u>FIRST 5 Com</u> Mayor's 10 year Hown		lent	
7	, , , , , , , , , , , , , , , , , , ,		
Other Personal Information: (optional)			
			·
Ethnicity: (optional)	Sex: (optional) MF		
Have you attended any meetings of the E		sh appointment? Yes N	0 .
Would you be able to attend night meetin	gs? Day meetings? Eill	ner	•
Please state your qualifications (attach so necessary) <u>PREVIOUS TERM</u>	upplemental sheet if as annum ISSIONER	First 5	
ls this a Supervisorial appointment? Yes			
For a Supervisorial appointment, no appe Number 41-00.	earance before a Board committee	is required, pursuant to	Ordinance
For a Board of Supervisors appointme before any appointment can be made.	(Applications must be received 10	days before the schedu	
Date <u>2-5-19 </u>	's Signature dynnu	M Stau	
Plagen Nata	Your application will be retained for	ir aha Vear	

Please type or print in ink.



STATEMENT OF ECONOMIC INTERESTS COVER PAGE

Date Initial Filing Received Official Use Only

> E-Filed 02/15/2019 15:16:10

> Filing ID: 176827319

NAME OF FILER (LAST)	(FIRST) (MIDDLE)
Giraudo, Suzanne	
1. Office, Agency, or Court	
Agency Name (Do not use acronyms)	
City and County of San Francisco	
Division, Board, Department, District, if applicable	Your Position
Children & Families First Commission	Member
► If filing for multiple positions, list below or on an attachment. (Do not us	se acronyms)
Agency: *SEE ATTACHED FOR ADDITIONAL POSITIONS	Position:
2. Jurisdiction of Office (Check at least one box)	
☐ State	Judge or Court Commissioner (Statewide Jurisdiction)
Multi-County	X County of San Francisco
City of	Other
3. Type of Statement (Check at least one box)	
X Annual: The period covered is January 1, 2018, through	Leaving Office: Date Left/
December 31, 2018	(Check one circle)
The period covered is, through	O The period covered is January 1, 2018, through the date of
December 31, 2018	leaving office.
Assuming Office: Date assumed	The period covered is
Candidate:Date of Election and office sought, if	different than Part 1:
4 Schedule Summary (must complete) Table 1	
4. Schedule Summary (must complete) ► Total number Schedules attached	or pages including this cover page:
	W
 Schedule A-1 - Investments - schedule attached Schedule A-2 - Investments - schedule attached 	 \overline{\text{X}} Schedule C - Income, Loans, & Business Positions − schedule attached \overline{\text{Schedule D} - Income − Gifts − schedule attached}
 X Schedule B - Real Property – schedule attached 	Schedule E - Income - Gifts - Travel Payments - schedule attached
-or-	oblicadio E moonio one maveri aymonia oblicatio attachica
□ None - No reportable interests on any schedule	
5. Verification	
MAILING ADDRESS STREET CITY	STATE ZIP CODE
(Business or Agency Address Recommended - Public Document)	
DAYTIME TELEPHONE NUMBER	Francisco CA 94120 E-MAIL ADDRESS
()	
I have used all reasonable diligence in preparing this statement. I have re- herein and in any attached schedules is true and complete. I acknowledge	viewed this statement and to the best of my knowledge the information contained the this is a public document
I certify under penalty of perjury under the laws of the State of Calif	
. The state postate of porjary arrays are three or the state of summer	and the state of the state and
Date Signed _02/15/2019	Signature Suzanne Giraudo
(month: day, year)	(File the originally signed paper statement with your filing official.)

STATEMENT OF ECONOMIC INTERESTS COVER PAGE Expanded Statement Attachment

CALIFORNIA FORM 700
FAIR POLITICAL PRACTICES COMMISSION

Name

Suzanne Giraudo

* This table lists all positions including the primary position listed in the Office, Agency, or Court section of the Cover Page.

	Agency	Division/Board/Dept/District	Position	Type of Statement
-	City and County of San Francisco	Children & Families First Commission	Commissioner	Annual 1/1/2018 - 12/31/2018
	City and County of San Francisco	Children & Families First Commission	Member	Annual 1/1/2018 - 12/31/2018

SCHEDULE A-1 Investments

Stocks, Bonds, and Other Interests (Ownership Interest is Less Than 10%)

Investments must be itemized.

Do not attach brokerage or financial statements.

CALIFORNIA FORM 700 FAIR POLITICAL PRACTICES COMMISSION	
Name	
Giraudo, Suzanne	

► NAME OF BUSINESS ENTITY	► NAME OF BUSINESS ENTITY
GESD Capital Partners	Basin Street Properties
GENERAL DESCRIPTION OF THIS BUSINESS	GENERAL DESCRIPTION OF THIS BUSINESS
food, restaurants, bakeries	real estate limited partnership
FAIR MARKET VALUE	FAIR MARKET VALUE
\$2,000 - \$10,000 \$10,001 - \$100,000	\$2,000 - \$10,000 \$10,001 - \$100,000
\$100,001 - \$1,000,000 X Over \$1,000,000	\ \ \ \ \ \ \ \ \ \ \ \ \ \ \ \ \ \ \
NATURE OF INVESTMENT Stock X Other partner	NATURE OF INVESTMENT Stock X Other limited partner
(Describe) Partnership O Income Received of \$0 - \$499	(Describe) Partnership O Income Received of \$0 - \$499
O Income Received of \$500 or More (Report on Schedule C)	O Income Received of \$500 or More (Report on Schedule C)
IF APPLICABLE, LIST DATE:	IF APPLICABLE, LIST DATE:
/ / 18 / 18 ACQUIRED DISPOSED	
► NAME OF BUSINESS ENTITY	► NAME OF BUSINESS ENTITY
MDNH Partner LP	
GENERAL DESCRIPTION OF THIS BUSINESS	GENERAL DESCRIPTION OF THIS BUSINESS
ivestment partnership	
FAIR MARKET VALUE	FAIR MARKET VALUE
\$2,000 - \$10,000	\$2,000 - \$10,000
X \$100,001 - \$1,000,000	S \$100,001 - \$1,000,000 Over \$1,000,000
NATURE OF INVESTMENT Stock X Other limited partner	NATURE OF INVESTMENT
(Describe) Partnership O Income Received of \$0 - \$499	(Describe) Partnership O Income Received of \$0 - \$499
☐ Partitership	O Income Received of \$500 or More (Report on Schedule C)
•	
IF APPLICABLE, LIST DATE:	IF APPLICABLE, LIST DATE:
<u>, , 18</u> <u>, , 18</u>	
ACQUIRED DISPOSED .	ACQUIRED DISPOSED
► NAME OF BUSINESS ENTITY	► NAME OF BUSINESS ENTITY
GENERAL DESCRIPTION OF THIS BUSINESS	GENERAL DESCRIPTION OF THIS BUSINESS
FAIR MARKET VALUE	FAIR MARKET VALUE
\$2,000 - \$10,000 \$10,001 - \$100,000	\$2,000 - \$10,000 \$10,001 - \$100,000
S100,001 - \$1,000,000 Over \$1,000,000	S100,001 - \$1,000,000 Over \$1,000,000
NATURE OF INVESTMENT	NATURE OF INVESTMENT
Stock Other (Describe)	Stock. Other(Describe)
Partnership O Income Received of \$0 - \$499	Partnership O Income Received of \$0 - \$499
O income Received of \$500 or More (Report on Schedule C)	O Income Received of \$500 or More (Report on Schedule C)
IF APPLICABLE, LIST DATE:	IF APPLICABLE, LIST DATE:
ACQUIRED DISPOSED	ACQUIRED DISPOSED
· Occurrentes	• •
Comments:	

SCHEDULE A-2 Investments, Income, and Assets of Business Entities/Trusts

(Ownership Interest is 10% or Greater)

CALIFOR	RNIA FORM 700
	AL PRACTICES COMMISSION
Name	
Giraudo,	Suzanne

► 1. BUSINESS ENTITY OR TRUST	▶ 1. BUSINESS ENTITY OR TRUST
Breadboard Enterprises	GESD Capital Partners
Name	Name
San Francisco, CA 94133	San Francisco, CA 94133
Address (Business Address Acceptable) Check one	Address (Business Address Acceptable) Check one
Trust, go to 2 Business Entity, complete the box, then go to 2	☐ Trust, go to 2 ဩ Business Entity, complete the box, then go to 2
GENERAL DESCRIPTION OF THIS BUSINESS	GENERAL DESCRIPTION OF THIS BUSINESS
paasive holder of cash and interest in BBE	private equity
FAIR MARKET VALUE IF APPLICABLE, LIST DATE:	FAIR MARKET VALUE IF APPLICABLE, LIST DATE:
\$0 - \$1,999 \$2,000 - \$10,000	\$2,000 - \$10,000
\$10,001 - \$100,000 ACQUIRED DISPOSED	\$10,001 - \$100,000 ACQUIRED DISPOSED
\$100,001 - \$1,000,000 X Over \$1,000,000	\$100,001 - \$1,000,000 X Over \$1,000,000
NATURE OF INVESTMENT	NATURE OF INVESTMENT
▼ Partnership	X Partnership Sole Proprietorship Other
YOUR BUSINESS POSITION investor	YOUR BUSINESS POSITION partner
▶ 2. IDENTIFY THE GROSS INCOME RECEIVED (INCLUDE YOUR PRO RATA SHARE OF THE GROSS INCOME <u>TO</u> THE ENTITY/TRUST)	► 2. IDENTIFY THE GROSS INCOME RECEIVED (INCLUDE YOUR PRO RATA SHARE OF THE GROSS INCOME TO THE ENTITY/TRUST)
□ \$0 - \$499 □ \$10,001 ÷ \$100,000	\$0 - \$499 \$10,001 - \$100,000
S500 - \$1,000 OVER \$100,000	☐ \$500 - \$1,000
X \$1,001 - \$10,000 ·	
➤ 3. LIST THE NAME OF EACH REPORTABLE SINGLE SOURCE OF INCOME OF \$10,000 OR MORE (Attach a separate sheet if necessary.)	➤ 3. LIST THE NAME OF EACH REPORTABLE SINGLE SOURCE OF INCOME OF \$10,000 OR MORE (Attach a separate sheet if necessary.)
X None or Names listed below	☑ None or ☐ Names listed below
► 4. INVESTMENTS AND INTERESTS IN REAL PROPERTY HELD OR LEASED BY THE BUSINESS ENTITY OR TRUST	▶ 4. INVESTMENTS AND INTERESTS IN REAL PROPERTY HELD OR LEASED BY THE BUSINESS ENTITY OR TRUST
Check one box:	Check one box:
☐ INVESTMENT ☐ REAL PROPERTY	☐ INVESTMENT ☐ REAL PROPERTY
Name of Business Entity, if Investment, or	Name of Business Entity, if Investment, or
Assessor's Parcel Number or Street Address of Real Property	Assessor's Parcel Number or Street Address of Real Property
Description of Business Activity or	Description of Business Activity or
City or Other Precise Location of Real Property	City or Other Precise Location of Real Property
FAIR MARKET VALUE IF APPLICABLE, LIST DATE:	FAIR MARKET VALUE IF APPLICABLE, LIST DATE:
\$2,000 - \$10,000	\$2,000 - \$10,000
\$10,001 - \$100,000	\$10,001 - \$100,000
Over \$1,000,000	Over \$1,000,000
NATURE OF INTEREST	NATURE OF INTEREST
Property Ownership/Deed of Trust Stock Partnership	Property Ownership/Deed of Trust Stock Partnership
Leasehold Other	Leasehold Other
Check box if additional schedules reporting investments or real property are attached	Check box if additional schedules reporting investments or real property are attached
	FPPC Form 700 (2018/2019) Sch. A-2
Comments:	FPPC Advice Fmail: advice@fppc.ca.gov

SCHEDULE A-2

Investments, Income, and Assets of Business Entities/Trusts (Ownership Interest is 10% or Greater)

CALIFOR	NIA FO	RM 7	70)	
FAIR POLITION			IMISSIC	М
Name				
Giraudo,	Suzanne		100000000	

▶ 1. BUSINESS ENTITY OR TRUST	▶ 1. BUSINESS ENTITY OR TRUST
Breadboard Investments	Andre Boudin Bakeries Inc.
Name	Name
San Francisco, CA 94133	San Francisco, CA 94133
Address (Business Address Acceptable) Check one	Address (Business Address Acceptable) Check one
☐ Trust, go to 2 ဩ Business Entity, complete the box, then go to 2	☐ Trust, go to 2 ☒ Business Entity, complete the box, then go to 2
GENERAL DESCRIPTION OF THIS BUSINESS	GENERAL DESCRIPTION OF THIS BUSINESS
various	various food and real esteate
FAIR MARKET VALUE IF APPLICABLE, LIST DATE:	FAIR MARKET VALUE IF APPLICABLE, LIST DATE:
\$2,000 - \$10,000	\$2,000 - \$10,000
\$10,001 - \$100,000 ACQUIRED DISPOSED \$100,001 - \$1,000,000	\$10,001 - \$100,000 ACQUIRED DISPOSED \$1,000,001 - \$1,000,000
\$1,000,000	X Over \$1,000,000
NATURE OF INVESTMENT	NATURE OF INVESTMENT
X Partnership Sole Proprietorship Other	X Partnership Sole Proprietorship Other
YOUR BUSINESS POSITION Partner	YOUR BUSINESS POSITION Partner
> 2. IDENTIFY THE GROSS INCOME RECEIVED (INCLUDE YOUR PRO RATA SHARE OF THE GROSS INCOME TO THE ENTITY/TRUST)	> 2. IDENTIFY THE GROSS INCOME RECEIVED (INCLUDE YOUR PRO RATA SHARE OF THE GROSS INCOME TO THE ENTITY/TRUST)
\$0 - \$499 \$10,001 - \$100,000	\$0 - \$499 X \$10,001 - \$100,000
\$500 - \$1,000 X OVER \$100,000	\$500 - \$1,000 OVER \$100,000 S1,001 - \$10,000
☐ \$1,001 - \$10,000 > 3. LIST THE NAME OF EACH REPORTABLE SINGLE SOURCE OF	> 3. LIST THE NAME OF EACH REPORTABLE SINGLE SOURCE OF
INCOME OF \$10,000 OR MORE (Attach a separate sheet if necessary.)	INCOME OF \$10,000 OR MORE (Atlach a separate sheet if necessary.)
X None or. Names listed below	X None or Names listed below
► 4. INVESTMENTS AND INTERESTS IN REAL PROPERTY HELD OR LEASED BY THE BUSINESS ENTITY OR TRUST	► 4. INVESTMENTS AND INTERESTS IN REAL PROPERTY HELD OR LEASED BY THE BUSINESS ENTITY OR TRUST
Check one box:	Check one box:
☐ INVESTMENT ☐ REAL PROPERTY	INVESTMENT REAL PROPERTY
Name of Business Entity, if Investment, <u>or</u> Assessor's Parcel Number or Street Address of Real Property	Name of Business Entity, if Investment, <u>or</u> Assessor's Parcel Number or Street Address of Real Property
Description of Business Activity or	Description of Business Activity or
City or Other Precise Location of Real Property	City or Other Precise Location of Real Property
FAIR MARKET VALUE IF APPLICABLE, LIST DATE:	FAIR MARKET VALUE IF APPLICABLE, LIST DATE:
\$2,000 - \$10,000 \$10,001 - \$100,000 \$10,001 - \$100,000 \$10,001	\$2,000 - \$10,000 \$10,001 - \$100,000 \$10,001 - \$100,000
\$10,001 - \$100,000	\$100,001 - \$1,000,000 ACQUIRED DISPOSED
Over \$1,000,000	Over \$1,000,000
NATURE OF INTEREST	NATURE OF INTEREST
Property Ownership/Deed of Trust Stock Partnership	Property Ownership/Deed of Trust Stock Partnership
Leasehold Other	Leasehold Other
Check box if additional schedules reporting investments or real property are attached	Check box if additional schedules reporting investments or real property are attached
Comments:	FPPC Form 700 (2018/2019) Sch. A-2

\$10,001 - \$100,000

Comments:

Guarantor, if applicable

OVER \$100,000

SCHEDULE B Interests in Real Property (Including Rental Income)

CALIFORNIA FORM / UU
FAIR POLITICAL PRACTICES COMMISSION
Name
Giraudo, Suzanne

ASSESSOR'S PARCEL NUMBER OR STREET ADDRESS ► ASSESSOR'S PARCEL NUMBER OR STREET ADDRESS 128 Westgate Drive 35 San Buenaventura Wav CITY CITY San Francisco Napa, CA IF APPLICABLE, LIST DATE: FAIR MARKET VALUE FAIR MARKET VALUE · IF APPLICABLE, LIST DATE: \$2,000 - \$10,000 \$2,000 - \$10,000 /18 · \$10,001 - \$100,000 \$10,001 - \$100,000 ACQUIRED DISPOSED ACQUIRED DISPOSED \$100,001 - \$1,000,000 \$100,001 - \$1,000,000 X Over \$1,000,000 X Over \$1,000,000 NATURE OF INTEREST NATURE OF INTEREST X Ownership/Deed of Trust Easement X Ownership/Deed of Trust Easement Leasehold Leasehold Yrs, remaining Yrs. remaining IF RENTAL PROPERTY, GROSS INCOME RECEIVED IF RENTAL PROPERTY, GROSS INCOME RECEIVED \$0 - \$499 \$500 - \$1,000 \$1,001 - \$10,000 \$0 - \$499 \$500 - \$1,000 \$1,001 - \$10,000 \$10,001 - \$100,000 OVER \$100,000 \$10,001 - \$100,000 OVER \$100,000 SOURCES OF RENTAL INCOME: If you own a 10% or greater SOURCES OF RENTAL INCOME: If you own a 10% or greater interest, list the name of each tenant that is a single source of interest, list the name of each tenant that is a single source of income of \$10,000 or more. income of \$10,000 or more. You are not required to report loans from a commercial lending institution made in the lender's regular course of business on terms available to members of the public without regard to your official status. Personal loans and loans received not in a lender's regular course of business must be disclosed as follows: NAME OF LENDER* ADDRESS (Business Address Acceptable) ADDRESS (Business Address Acceptable) BUSINESS ACTIVITY, IF ANY, OF LENDER BUSINESS ACTIVITY, IF ANY, OF LENDER INTEREST RATE · INTEREST RATE TERM (Months/Years) TERM (Months/Years) None None _% HIGHEST BALANCE DURING REPORTING PERIOD HIGHEST BALANCE DURING REPORTING PERIOD \$500 - \$1,000 \$1,001 - \$10,000 \$500 - \$1,000 \$1,001 - \$10,000

OVER \$100,000

\$10,001 - \$100,000

Guarantor, if applicable

SCHEDULE C Income, Loans, & Business Positions (Other than Gifts and Travel Payments)

CA	बार्च	@);	MA	d = 6	RW	7	M
FAIR						Missi	ON
Nan	ne						
Gir	aud	ο,	Suza	anne	<u></u>		

1. INCOME RECEIVED	▶ 1. INCOME RECEIVED
NAME OF SOURCE OF INCOME	NAME OF SOURCE OF INCOME
Breadboard Investments	Coblentz, Patch, Duffy , Bass
ADDRESS (Business Address Acceptable)	ADDRESS (Business Address Acceptable)
San Francisco, CA 94133	San Francisco, CA 94105
BUSINESS ACTIVITY, IF ANY, OF SOURCE	BUSINESS ACTIVITY, IF ANY, OF SOURCE
YOUR BUSINESS POSITION	YOUR BUSINESS POSITION
· ·	
GROSS INCOME RECEIVED No Income - Business Position Only	GROSS INCOME RECEIVED No Income - Business Position Or
\$500 - \$1,000 \$1,001 - \$10,000	\$500 - \$1,000 \$1,000
\$10,001 - \$100,000 X OVER \$100,000	X \$10,001 - \$100,000 ☐ OVER \$100,000
CONCIDED ATION FOR MAUGIL INCOME MAG RECEIVED	CONSIDERATION FOR MUIIOU INCOME WAS DESCRIVED
CONSIDERATION FOR WHICH INCOME WAS RECEIVED Salary X Spouse's or registered domestic partner's income	CONSIDERATION FOR WHICH INCOME WAS RECEIVED Salary X Spouse's or registered domestic partner's income
(For self-employed use Schedule A-2.) Partnership (Less than 10% ownership. For 10% or greater use	(For self-employed use Schedule A-2.)
Schedule A-2.)	Partnership (Less than 10% ownership. For 10% or greater use Schedule A-2.)
Sale of	Sale of(Real property, car, boat, etc.)
Loan repayment	Loan repayment
Commission or Rental Income, list each source of \$10,000 or more	Commission or Rental Income, list each source of \$10,000 or more
(Describe)	(Describe)
parring	
Other(Describe)	Other (Describe)
> 2. LOANS RECEIVED OR OUTSTANDING DURING THE REPORTING PE	ERIOD)
* You are not required to report loans from a commercial	al lending institution, or any indebtedness created as part of
a retail installment or credit card transaction, made in	the lender's regular course of business on terms available to
	status. Personal loans and loans received not in a lender's
regular course of business must be disclosed as follow	WS:
NAME OF LENDER*	INTEREST RATE TERM (Months/Years)
ADDRESS (Business Address Acceptable)	%None
	SECURITY FOR LOAN
BUSINESS ACTIVITY, IF ANY, OF LENDER	None Personal residence
Weller Du Mor District Person	Real PropertyStreet address
HIGHEST BALANCE DURING REPORTING PERIOD	
\$500 - \$1,000	City
\$1,001 - \$10,000	Guarantor
\$10,001 - \$100,000	
OVER \$100,000	Other
	(Describe)

SCHEDULE Connection Connection Schedule Connec

(Other than Gifts and Travel Payments)

CALIFORNIA FORM 700 FAIR POLITICAL PRACTICES COMMISSION
Name .
Giraudo, Suzanne

▶ 1. INCOME RECEIVED	▶ 1. INCOME RECEIVED
NAME OF SOURCE OF INCOME	NAME OF SOURCE OF INCOME
California Pacific Medical Center	S & P Realty
ADDRESS (Business Address Acceptable)	ADDRESS (Business Address Acceptable)
San Franciso, CA 94104	Mill Valley, CA 94111
BUSINESS ACTIVITY, IF ANY, OF SOURCE	BUSINESS ACTIVITY, IF ANY, OF SOURCE
Health care	VOUD BURNIEGO POOLEGU
YOUR BUSINESS POSITION	YOUR BUSINESS POSITION
director,psychologist	
GROSS INCOME RECEIVED No Income - Business Position Only	GROSS INCOME RECEIVED No Income - Business Position Only
\$500 - \$1,000 \$1,001 - \$10,000 \$10,001 - \$100,000 \$\overline{X}\$ OVER \$100,000	\$500 - \$1,000 \$1,001 - \$10,000 \$10,001 - \$100,000 \$10,000
	The state of the s
CONSIDERATION FOR WHICH INCOME WAS RECEIVED X Salary	CONSIDERATION FOR WHICH INCOME WAS RECEIVED Salary X Spouse's or registered domestic partner's income
(For self-employed use Schedule A-2.)	(For self-employed use Schedule A-2.)
Partnership (Less than 10% ownership. For 10% or greater use Schedule A-2.)	Partnership (Less than 10% ownership. For 10% or greater use Schedule A-2.)
Sale of(Real property, car, boat, etc.)	Sale of(Real property, car, boat, etc.)
Loan repayment	Loan repayment
Commission or, Rental Income, list each source of \$10,000 or more	Commission or Rental Income, list each source of \$10,000 or more
(Describe)	(Describe)
Other(Describe)	Other(Describe)
▶ 2. LOANS RECEIVED OR OUTSTANDING DURING THE REPORTING PERI	
	lending institution, or any indebtedness created as part of
· · · · · · · · · · · · · · · · · · ·	ne lender's regular course of business on terms available to
	tus. Personal loans and loans received not in a lender's
regular course of business must be disclosed as follows	3.
NAME OF LENDER*	INTEREST RATE TERM (Months/Years)
	%
ADDRESS (Business Address Acceptable)	
	SECURITY FOR LOAN
BUSINESS ACTIVITY, IF ANY, OF LENDER	None Personal residence
	Real PropertyStreet address
HIGHEST BALANCE DURING REPORTING PERIOD	Street address
\$500 - \$1,000	City
\$1,001 - \$10,000	Guarantor
\$10,001 - \$100,000	Gardino
OVER \$100,000	Other
	(Describe)
Comments:	

SCHEDULE C Income, Loans, & Business **Positions**(Other than Gifts and Travel Payments)

30 (20)	RNIA FORM 70(
Name		
Giraudo,	Suzanne	·

1, INCOME RECEIVED	► 1. INCOME RECEIVED
NAME OF SOURCE OF INCOME	NAME OF SOURCE OF INCOME
GESD Capital Partners	Breadboard Enterprises
ADDRESS (Business Address Acceptable)	ADDRESS (Business Address Acceptable)
San Franciso , CA 94133	San Francisco, CA 94133
BUSINESS ACTIVITY, IF ANY, OF SOURCE	BUSINESS ACTIVITY, IF ANY, OF SOURCE
YOUR BUSINESS POSITION	YOUR BUSINESS POSITION
GROSS INCOME RECEIVED No Income - Business Position Only	GROSS INCOME RECEIVED No Income - Business Position On
\$500 - \$1,000 \qquad \qqqqqqqqqqqqqqqqqqqqqqqqqqqqqqqqqqqq	\$500 - \$1,000
\$10,001 - \$100,000 X OVER \$100,000	☐ \$10,001 - \$100,000
CONSIDERATION FOR WHICH INCOME WAS RECEIVED	CONSIDERATION FOR WHICH INCOME WAS RECEIVED
Salary Spouse's or registered domestic partner's income (For self-employed use Schedule A-2.)	Salary X Spouse's or registered domestic partner's income (For self-employed use Schedule A-2.)
Partnership (Less than 10% ownership. For 10% or greater use	Partnership (Less than 10% ownership. For 10% or greater use
Schedule A-2.)	Schedule A-2.) Sale of
(Real property, car, boat, etc.)	(Real property, car, boat, etc.)
Loan repayment	Loan repayment
Commission or Rental Income, list each source of \$10,000 or more	Commission or Rental Income, list each source of \$10,000 or more
(Describe)	(Describe)
Other(Describe)	Other (Describe)
▶ 2. LOANS RECEIVED OR OUTSTANDING DURING THE REPORTING PE	RIOD
	al lending institution, or any indebtedness created as part of
	the lender's regular course of business on terms available to
	tatus. Personal loans and loans received not in a lender's
regular course of business must be disclosed as follow	vs:
NAME OF LENDER*	INTEREST RATE TERM (Months/Years)
ADDRESS (Business Address Acceptable)	%
	SECURITY FOR LOAN
BUSINESS ACTIVITY, IF ANY, OF LENDER	None Personal residence
HIGHEST BALANCE DURING REPORTING PERIOD	Real PropertyStreet address
\$500 - \$1,000	
\$1,001 - \$10,000	City
the state of the s	Guarantor
\$10,001 - \$100,000	
OVER \$100,000	Other (Describe)
	(December)
Comments:	

2/5/2019

Application | Board of Supervisors

Board of Supervisors

Application



Board of Supervisors
City and County of San Francisco
1 Dr. Carlton B. Goodlett Place, Room 244
San Francisco, California 94102-4689
(415) 554-5184 FAX (415) 554-5163

Application For Boards, Commissions and Committees Application for Appointment to: Children and Families First Commission First 55F Name of Board, Commission, Committee, or Task Force Seat # or Category (If Applicable): ____# 7 Print Name Lynn Merz Zlp 94019 Home Address Occupation: Executive Director Home Phone Employer: Wilmi and Peter Haasturd Work Phone: 415, 296. 9249 Fax # 415.296.8842 Pager # E-Mail Address Business Address 201 Filbert Street San Francisco, CA Are you a United States citizen, or a resident alien who is eligible for and has applied for citizenship? ((e) No Have you ever been convicted of a felony in this state, or convicted of any offense which, if committed in this state, would be a felony? Yes No. It yes, please attach a statement describing the offense(s) for which you have been convicted, the date of those conviction(s), and the court(e) that convicted you.) Education See attached recowne

		· · ·
duslness and/or professional ex	experience see attached recurre	
- A Mary		
H. L. Laborator		
Civic Activities <u>5ee at</u>	tached eveet	
	MINIMUM OF THE	*ilitares
Other Personal Information: (op	ptional)	
ithnicity: (optional)	Sex: (optional) M(F)	
lave you attended any meeting	gs of the Board/Commission to which you wish appointment?	
•		
Vouid you be able to attend nig	ght meetings? Yes Day meetings?	
Nagaa atala tamus analiflastiana	ght meetings? Yes Day meetings? Yes Either Yes s (attach supplemental sheet if red 2 terms on This Commission. Treesnty, I a committee. I have served as chair of the Rogan nent? Yes old If yes, Name of Supervisor Committee.	สภภ* ชา
Please state your qualifications necessary) I have pervice of the Flexal states a Supervisorial appointment.	Inthan www.lawacetol. wheat it	
Please state your qualifications accessary) I have cervice to the first acceptance of the first accept	s (attach supplemental sheet if red 2 terms on this Commission. Recently, la committee. I have served as chair of the Rogan nent? Yes No If yes, Name of Supervisor Committee.	
Please state your qualifications accessary) I have Pervisored appointment of Supervisors a series and appointment can before any appointment can	appointment, appearance before the RULES COMMITTEE is a requirement be made. (Applications must be received 10 days before the scheduled hearing	
Please state your qualifications accessary) I have Pervisored appointment of Supervisors a series and appointment can before any appointment can	es (attach supplemental sheet if red 2 terms on Thic Commission Recently, I a Committee In Alexander as chair of the Royal nent? Yes of If yes, Name of Supervisor committee. Int, no appearance before a Board committee is required, pursuant to Ordinance appointment, appearance before the RULES COMMITTEE is a requirement	

Lynn Merz, Executive Director Mimi and Peter Haas Fund 201 Filbert Street, 5th floor San Francisco, CA 94133 Phone: 415.296.9249 Email: Imerz@mphf.org

Statement of qualifications:

I request reappointment to the Children and Families First Commission. I have served on the Commission for the past eight years and wish to continue to serve during this important period of streamlining and realignment of all early care and education services in the city. I currently am Chair of the Fiscal Committee and a member of the Program Committee. I see the next four years as an exciting time to be on the Commission as we actively work with First 5 SF staff and the Office of Early Care and Education to systematically develop a comprehensive system of services for all young children and their families.

I have served as the Executive Director of the Mimi and Peter Haas Fund for the past twelve years. In this position, I am committed to the goal that all children deserve access to high quality early education programs that assure that they enter kindergarten ready to learn. I stand committed to guarantee low-income and new immigrant families high quality programs in education, health services, parenting support and human services that build their children's social-emotional growth as well as improve their academic performance. In my position as Executive Director of the Fund, as well as throughout my professional career, I committed to achieving equity for all underrepresented groups.

Civic Activities:

9	Coastside Collaborative for Children Youth + Families	1994 – 2003
•	San Mateo County's TANF Advisory Council	1996 – 2000
•	Peninsula Partnership for Children, Youth and Families	1996 – 2007
•	San Mateo County First 5 Hiring Committee	1999 – 2003
9	Peninsula School Parent Advisory Committee	2000 - 2003
8	Advisor to Sonrisas Community Dental Clinic Half Moon Bay	2001 - present

National Early Childhood Funders Collaborative

2007 - present

SF First 5 Strategic Planning Advisory Committee

2010 - present

Lynn Merz is the Executive Director of the Mimi and Peter Haas Fund. She has served in this position for the past 12 years. Prior to joining the Fund, Lynn was Vice President and Chief Organizational Officer at the Peninsula Community Foundation. Previously, Lynn served as the first Director of Child, Youth and Family Services for the San Mateo County Office of Education, and the Executive Director and Director of Development for Family Council of Half Moon Bay.

Before coming to California in 1993, Lynn worked as the Director of Education for residential and day-schools for emotionally troubled adolescents in Massachusetts. During her career in the Boston area, she was a principal in a consulting and therapy practice that served independent high schools as well as adolescent clients and their families. Lynn also taught at Harvard University's Extension Program and Tuft's University. Lynn has a B.A. from Boston University, a Masters degree in Human Services Administration and Community Education from the University of Massachusetts; and a Masters degree in Counseling and Consulting Psychology from Harvard University.

As Executive Director of the Mimi and Peter Haas Fund, Lynn supports the Trustees' deep commitment to early childhood work in San Francisco. The Fund's mission is provide San Francisco's low-income and under-represented young children and their families access to high quality early childhood programs that are part of a comprehensive, coordinated system. The Fund recognizes the importance of connecting the work of its early childhood direct service grants to improvements in public policy, and seeks specific opportunities to share and collaborate with other nonprofit organizations and city departments. Over the past decade, the Fund has made close to \$63 million in grants within the ECE field in San Francisco.

The Mimi and Peter Haas Fund also supports trustee-initiated grant-making to the arts, education, the environment, public affairs, and health and human services organizations.

650.208.7724



Lynn Merz



Executive Director

With more than 25 years of experience as an executive and leader in philanthropic, nonprofit, educational and clinical organizations.

Summary

Leadership. Provided leadership, developed programs and directed nonprofit, educational and philanthropic organizations focused on services for children, youth and families.

Team building. Managed multi-site divisions ranging from 5 to 75+ employees. Recognized for the ability to develop, identify and build on individual and team strengths.

Strategic planning. Developed and led strategic planning processes, integrating participation of Board, Board Steering Committee, Leadership Team and staff.

Budget development and management. Effectively developed and managed operating budgets in excess of \$7M for organizations with assets up to \$625M.

Organizational effectiveness. Successful track record of creating and developing organizations that effectively meet organizational mission and goals. Served as the leader of each organization's leadership team.

Consulting/facilitation. Formally trained as a facilitator by Interaction Associates and The Grove. Expertise in facilitating both internal and external meetings, trainings, and negotiations as well as large community forums.

Professional Experience

MIMI AND PETER HAAS FUND

2007 - present

Private family foundation that supports activities that provide San Francisco's young, low-income children and their families with access to high quality childhood programs that are part of a comprehensive, coordinated system.

Executive Director, officer to the Board of Trustees

- Directs overall foundation operations, including:
 - Early childhood program and grants management.
 - Fiscal, administrative and legal oversight.
 - Supervision and hiring of staff and consultants.
 - Interaction and relationships with key internal and external stakeholders and participates in the development and communication of public policy solutions that advance the foundations mission.
 - Serves as a hand-on "working" Executive Director.
- Develops and maintains strong, positive working relationships with the President and Trustees.
 - Works in collaboration with the President and Trustees on strategy, governance, growth and other issues.
 - Provides information to the President and Trustees in a timely and effective manner.
 - Works with the President and Trustees to administer all grant-making of the Fund outside of the area of early childhood education to fulfill the mission of the foundation.

650,208,7724

Oversees early childhood programs

Establishes polloies and grant-making procedures.

Establishes and oversees annual budget and grant payouts.

Schedules ensuing appropriate fiscal controls and reporting.

Develops and maintains strong, positive working relationships with strategic partners, grantee organizations and key external stakeholders.

FIRST 5 SAN FRANCISCO CHLDREN AND FAMILY COMMISSION

2011-2019

First 5 San Francisco is a department of the City and County of San Francisco. It is guided by a nine-member commission and two standing committees.

Commissioner on First 5 San Francisco Children and Family Commission

Chaired Program Committee and serve as member

2011-2015

Chairs Fiscal Committee

2015-2019

Oversees strategic direction of First 5 San Francisco

PENINSULA COMMUNITY FOUNDATION

2000 - 2007

Bay Area Community foundation that stewards more that 650 charitable funds and has granted more than \$550M to 1500 nonprofit organization in 40 years.

Yice President/Chief Organizational Officer, member of Executive Staff and Leadership Team

- Created/developed the position of Chief Organizational Officer to manage day-to-day operations as PCF doubled its assets and staff.
 - Provided leadership across divisions of foundation.
 - Created and implemented people development programs.
 - Oversaw human resources and administration functions.
 - Developed and oversaw special initiatives and programs within foundation for children, youth and families.
- Staff member on the Board Governance/Nominating Committee and Administration Committee as well as worked with Board of Directors on grant making, initiatives and special projects.
- Let 5-year cultural capacity building initiative to increase awareness and appreciation of cultural diversity among staff and the community of grantees, key constituents and donors with a commitment of equity.
- Worked at Board's request during past year with Interim CEO to run Foundation during leadership and merger transition.

SAN MATEO COUNTY OFFICE OF EDUCATION

1996 - 2000

Director of Child, Youth and Family Services Program

- Created, convened and led community collaborative of 24 school districts, city and county government agencies, nonprofit and community-based organizations, businesses and foundations to deliver social and educational services to children, youth and families in San Mateo County.
- Served as lead staff to County Early Learning and Child Care Partnership Council.
- Reported to County Superintendent and Associate Superintendent by serving as representative on task forces and committees within San Mateo County and the Bay Area related to children and youth services.
- Managed department budget and fund raised through foundation, federal and state grants.
- Developed training programs for school district and county staff related to children and youth.

650.208.7724

* Facilitated meetings within the office and throughout the county, bringing together professionals from diverse disciplines.

FAMILY COUNCIL OF HALF MOON BAY

1993 - 1996

Nonprofit California family services agency serving 600 children and families

Executive Director and Director of Development

- Oversaw operations of organization and supervised program directors and office staff of 80.
- Worked with Board of Directors to develop funding.
- Worked with school district to administer and run early childhood educational and after school programs, family literacy and school-linked services programs for coastal communities.
- Managed \$2.2M budget and raised funding through federal, state and foundation grants.
- Developed and directed implementation of curriculum for early learning and care centers.
- Served as agency community and county liaison.

WINTHROP STREET SCHOOL (Concord MA)

1991 - 1993

Therapeutic co-educational day school and treatment program for adolescents

Director of Education

- Worked with public schools and Department of Social Services in treatment planning and re-entry of students into public schools or after-graduation placement.
- Oversaw development and implementation of comprehensive high school curriculum.
- · Hired, evaluated and supervised educational staff.

CONCORD ASSABET SCHOOL (Concord MA)

1985 - 1993

Residential school serving emotionally disturbed adolescent females

Director of Education

- Oversaw development and implementation of comprehensive high school curriculum.
- Hired, evaluated, and supervised teachers and interns.
- Served on clinical team for treatment planning.
- Acted as liaison to public schools.
- Coordinated all special education services.

Psychotherapy and Consultation Experience includes:

ROHRBAUGH ASSOCIATES (Cambridge MA)

1989 - 1993

Counseling and Consulting Psychologist

- Assisted in the establishment and development of Rohrbaugh Associates as a consulting and counseling services program for independent high schools in the Greater Boston area.
- Established curriculum and group learning experiences to build self-esteem and resiliency in adolescents experiencing social and emotional difficulties.
- Led group counseling sessions for students, parents and students with their parents.
- Counseled individual students and parents through short-term and long-term weekly psychotherapy sessions.

650.208.7724

Education

MIMI & PETER HAAS ,

HARVARD UNIVERSITY

Ed M., Counseling and Consulting, Psychology, 1987

UNIVERSITY OF MASSACHUSETTS

Ed M., Human Services Administration and Community Education, 1975

BOSTON UNIVERSITY

BA, English Literature, Cum Laude, 1974

Certifications and Credentials

California Preliminary Credential in Educational Administration
Massachusetts Certification in Moderate Special Needs
California Clear Credential in Special Education/Learning Handicapped
Massachusetts Certification in Secondary English and Social Studies
California Credential in Single Subject, English
Licensed in Massachusetts as Psychologist Assistant (MFT)
Certified Facilitator, Interaction Associates
Certified Graphics Recorder, The Grove

Professional Organizations

National Early Childhood Funders Collaborative, Treasurer
Bay Area Early Childhood Funders
Women in Psychology

CALIFORNIA FORM FAIR POLITICAL PRACTICES COMMISSION A PUBLIC DOCUMENT

STATEMENT OF ECONOMIC INTERESTS **COVER PAGE**

Date Initial Filing Received Official Use Only

E-Filed 03/27/2019 14:16:53

Filing ID: 178451345

Please type or print in ink.		178451345
NAME OF FILER . (LAST)	(FIRST)	(MIDDLE)
Merz, Lynn		
I. Office, Agency, or Court		
Agency Name (Do not use acronyms)		
City and County of San Francisco		
Division, Board, Department, District, if applicable	Your Position	
Children & Families First Commission	Member	
▶ If filing for multiple positions, list below or on an attachment. (Do	not use acronyms)	
Agency: *SEE ATTACHED FOR ADDITIONAL POSITIONS	Position:	
2. Jurisdiction of Office (Check at least one box)		
State	☐ Judge or Court Commissioner (Statewide Jurisdiction)
Multi-County	X County of San Francisco	
City of	•	
3. Type of Statement (Check at least one box)		•
X Annual: The period covered is January 1, 2018, through December 31, 2018	Leaving Office: Date Left	
-or-	((one circle)
The period covered is, through December 31, 2018	of	anuary 1, 2018, through the date
	leaving office.	, through the date
Assuming Office: Date assumed	of leaving office.	·, unough the date
Candidate:Date of Election and office sou	ght, if different than Part 1:	
	nber of pages including this cover pa	ige:2
Schedules attached		•
Schedule A-1 - Investments - schedule attached	Schedule C - Income, Loans, & Bu	siness Positions – schedule attached
Schedule A-2 - Investments - schedule attached	Schedule D - Income - Gifts - sch	edule attached
Schedule B - Real Property – schedule attached	Schedule E - Income - Gifts - Trav	vel Payments - schedule attached
×01×	•	
■ None - No reportable interests on any schedule		
5. Verification		
	CITY STATE	ZIP CODE
(Business or Agency Address Recommended - Public Document)	Con Expendings	04122
DAYTIME TELEPHONE NUMBER	San Francisco CA E-MAIL ADDRESS	94133
()		
I have used all reasonable diligence in preparing this statement. I have herein and in any attached schedules is true and complete. I acknow		/ knowledge the information contained
I certify under penalty of perjury under the laws of the State of		ect.
Date Signed _03/27/2019	Signature _Lynn Merz	· ·
Date Signed (month, day, year)	(File the originally signed pa	oper statement with your filing official.)

STATEMENT OF ECONOMIC INTERESTS COVER PAGE Expanded Statement Attachment

CALIFORNIA FORM 700
FAIR POLITICAL PRACTICES COMMISSION
Name

Lynn Merz

This table lists all positions including the primary position listed in the Office, Agency, or Court section of the Cover Page.

Agency	Division/Board/Dept/District	Position	Type of Statement
City and County of San Francisco	Children & Families First Commission	Commissioner .	Annual 1/1/2018 - 12/31/2018
City and County of San Francisco	Children & Families First Commission	Member	Annual 1/1/2018 - 12/31/2018

San Francisco BOARD OF SUPERVISORS

Date Printed: March 21, 2017

Date Established:

December 24, 1998

Active

CHILDREN AND FAMILIES FIRST COMMISSION

Contact and Address:

Kahala Drain
San Francisco Children & Families Commission
1390 Market Street, Suite 318
San Francisco, CA 94102

Phone: (415) 934-4849 Fax: (415) 565-0494 Email: Kahala@first5sf.org

Authority:

Administrative Code, Sections 86.1 et seq. (Ordinance Nos. 409-98, 321-99, and 221-00)

Board Qualifications:

The San Francisco Children and Families First Commission (aka the First Five Commission) consists of a total of nine (9) members, all of whom are appointed by the Board of Supervisors.

The following four (4) members shall be entitled to serve as long as they meet the qualifications of membership.

- > One (1) member shall be the Director of Public Health or his/her designee;
- > One (1) member shall be the General Manager of the Department of Human Services or his/her designee;
- > One (1) member shall be a member of the Board of Supervisors;
- > One (1) member shall be the Director of the Department of Children, Youth and Their Families or his/her designee.

The remaining five (5) members shall serve four-year terms and be appointed from among the following categories: persons responsible for management of the following county functions: children services, public health services; behavioral health services, social services and tobacco and other substance abuse prevention and treatment services; recipients of project services included in the county strategic plan; educators specializing in early childhood development; representatives of a local child care resource or referral agency, the Child Care Planning and Advisory Council or another local child care coordinating group; representatives of a local organization for prevention or early intervention for families at risk; representatives of community-based organizations that have the goal of promoting and nurturing early childhood

"R Board Description" (Screen Print)

San Francisco BOARD OF SUPERVISORS

development; representatives of local school districts; and representatives of local medical, pediatric, or obstetric associations or societies.

In the event a vacancy occurs during the term of office of any appointed member, a successor shall be appointed for the unexpired term of the office vacated in a manner similar to that for the initial member.

This Commission is established to promote, support and improve the early development of children from the prenatal state to five years of age and to carry out the provisions of the California Children and Families First Act of 1998. The powers and duties are stated in Administrative Code, Section 86.2.

Reports: The Commission shall establish a San Francisco County Strategic Plan for the support and improvement of early childhood development within the City and County of San Francisco as stated in Section 86.5 of the Administrative Code. On at least an annual basis, the Commission shall review its Strategic Plan and revise the Plan as may be necessary.

Sunset Date: None

"R Board Description" (Screen Print)

BOARD of SUPERVISORS



City Hall
1 Dr. Carlton B. Goodlett Place, Room 244
San Francisco 94102-4689
Tel. No. 554-5184
Fax No. 554-5163
TDD/TTY No. 554-5227

VACANCY NOTICE

CHILDREN AND FAMILIES FIRST COMMISSION

Replaces All Previous Notices

NOTICE IS HEREBY GIVEN of the following seat information and term expirations (in **bold**), appointed by the Board of Supervisors.

Seat 1, Mary Hansell, shall be the Director of Public Health or his/her designee, for an indefinite term.

Vacant Seat 2, succeeding Sylvia Deporto, shall be the General Manager of the Department of Human Services or his/her designee, for an indefinite term.

Seat 3, Supervisor Sandra Lee Fewer, shall be a member of the Board of Supervisors, for an indefinite term.

Seat 4, Maria Su, shall be the Director of the Department of Children, Youth and Their Families or his/her designee, for an indefinite term.

Seat 5, E'leva Gibson, term expiring on April 29, 2022, shall represent one or more of the categories specified in additional requirements below, for a four-year term.

Seat 6, succeeding Linda Asato, term expiring on April 29, 2019, shall represent one or more of the categories specified in additional requirements below, for a four-year term ending April 29, 2023.

Seat 7, succeeding Suzanne Giraudo, term expiring on April 29, 2019, shall represent one or more of the categories specified in additional requirements below, for a four-year term ending April 29, 2023.

Seat 8, Zea Malawa, term expiring on April 29, 2022, shall represent one or more of the categories specified in additional requirements below, for a four-year term.

Seat 9, succeeding Lynn Merz, term expiring on April 29, 2019, shall represent one or more of the categories specified in additional requirements below, for a four-year term ending April 29, 2023.

Additional Requirements: All nine members are appointed by the Board of Supervisors. Seats 1 through 4 shall be entitled to serve indefinite terms as long as they meet the qualifications of membership. Seats 5 through 9 shall serve four-year terms and be appointed among the following categories: children services, public health services; behavioral health services, social services and tobacco and other

1315

substance abuse prevention and treatment services; recipients of project services included in the county strategic plan; educators specializing in early childhood development; representatives of a local child care resource or referral agency, the Child Care Planning and Advisory Council or another local child care coordinating group; representatives of a local organization for prevention or early intervention for families at risk; representatives of community-based organizations that have the goal of promoting and nurturing early childhood development; representatives of local school districts; and representatives of local medical, pediatric, or obstetric associations or societies.

Reports: The Commission shall establish a San Francisco County Strategic Plan for the support and improvement of early childhood development within the City and County of San Francisco as stated in Administrative Code, Section 86. On at least an annual basis, the Commission shall review its Strategic Plan and revise the Plan as may be necessary.

Sunset Date: None.

Additional information relating to the Children and Families First Commission may be obtained by reviewing Administrative Code, Sections 86.1 et seq., at http://www.sfbos.org/sfmunicodes or by visiting their website at http://www.first5sf.org/.

Pursuant to Board of Supervisors Rules of Order 2.32 (Motion No. 05-92) all applicants applying for this Commission must complete and submit, with their application, a copy (**not original**) of Form 700, Statement of Economic Interests. Applications will not be considered if a copy of Form 700 is not submitted. Form 700, Statement of Economic Interests, may be obtained at http://www.sfbos.org/form700.

Interested persons may obtain an application from the Board of Supervisors website at http://www.sfbos.org/vacancy_application or from the Rules Committee Clerk, 1 Dr. Carlton B. Goodlett Place, Room 244, San Francisco, CA 94102-4689. All applicants must be residents of San Francisco, unless otherwise stated.


Next Steps: Applicants who meet minimum qualifications will be contacted by the Rules Committee Clerk once the Rules Committee Chair determines the date of the hearing. Members of the Rules Committee will consider the appointment(s) at the meeting and applicant(s) may be asked to state their qualifications. The appointment(s) of the individual(s) who are recommended by the Rules Committee will be forwarded to the Board of Supervisors for final approval.

Please Note: Depending upon the posting date, a vacancy may have already been filled. To determine if a vacancy for this Commission is still available, or if you require additional information, please call the Rules Committee Clerk at (415) 554-5184.

Angela Calvillo
Clerk of the Board

DATED/POSTED: February 4, 2019

GENDER ANALYSIS OF COMMISSIONS AND BOARDS





City and County of San Francisco London N. Breed Mayor

Department on the Status of Women Emily M. Murase, PhD Director



Acknowledgements

The data collection and analysis for this report was conducted by Public Policy Fellow Diana McCaffrey with support from Policy and Projects Director Elizabeth Newman, Associate Director Carol Sacco, and Director Emily Murase, PhD, at the San Francisco Department on the Status of Women.

The San Francisco Department on the Status of Women would like to thank the various policy body members, Commission secretaries, and department staff who graciously assisted in collecting demographic data and providing information about their respective policy bodies.

San Francisco Commission on the Status of Women

President Debbie Mesloh Vice President Breanna Zwart Commissioner Shokooh Miry Commissioner Carrie Schwab-Pomerantz Commissioner Andrea Shorter Commissioner Julie D. Soo

Emily M. Murase, PhD, Director Department on the Status of Women

This report is available at the San Francisco Department on the Status of Women website, https://sfgov.org/dosw/gender-analysis-reports.

Contents

Table of Figures	2
Executive Summary	4
I. Introduction	7
II. Gender Analysis Findings	8
A. Gender	
B. Race and Ethnicity	11
C. Race and Ethnicity by Gender	14
D. LGBTQ Identity	16
E. Disability Status	16
F. Veteran Status	17
G. Policy Bodies by Budget	18
H. Comparison of Advisory Body and Commission and Board Demogr	raphics 19
1. Demographics of Mayoral, Supervisorial, and Total Appointees	20
III. Conclusion	21
IV. Methodology and Limitations	23
Appendix	24

Table of Figures

Figure 1: Summary Data of Policy Body Demographics, 2019	8
Figure 2: 10-Year Comparison of Representation of Women on Policy Bodies	
Figure 3: Commissions and Boards with Highest Percentages of Women, 2019 Compared to 2017	, 2015
·	9
Figure 4: Commissions and Boards with Lowest Percentage of Women, 2019 Compared to 2017, 2	2015
	10
Figure 5: Advisory Bodies with the Highest and Lowest Percentage of Women, 2019	10
Figure 6: 10-Year Comparison of People of Color's Representation of Policy Bodies	11
Figure 7: Race and Ethnicity of Appointees Compared to San Francisco Population, 2019	12
Figure 8: Commissions and Boards with Highest Percentage of People of Color, 2019 Compared to	
2015	12
Figure 9: Commissions and Boards with Lowest Percentage of People of Color, 2019 Compared to	2017,
2015	13
Figure 10: Advisory Bodies with the Highest and Lowest Percentage of People of Color, 2019	
Figure 11: 10-Year Comparison of Representation of Women of Color on Policy Bodies	14
Figure 12: Appointees by Race/Ethnicity and Gender, 2019	15
Figure 13: San Francisco Population by Race/Ethnicity, 2019	15
Figure 14: LGBTQ Identity of Appointees, 2019	16
Figure 15: LGBTQ Population of Appointees, 2019	16
Figure 16: San Francisco Adult Population with a Disability by Gender, 2017	17
Figure 17: Appointees with One or More Disabilities by Gender, 2019	17
Figure 18: San Francisco Adult Population with Military Service by Gender, 2017	17
Figure 19: Appointees with Military Service, 2019	17
Figure 20: Percent of Women, Women of Color, and People of Color on Commissions and Boards	with
Largest and Smallest Budgets in Fiscal Year 2018-2019	18
Figure 21: Demographics of Commissions and Boards with Largest Budgets, 2019	19
Figure 22: Demographics of Commissions and Boards with Smallest Budgets, 2019	
Figure 23: Demographics of Appointees on Commission and Boards and Advisory Bodies, 2019	20
Figure 24: Demographics of Mayoral, Supervisorial, and Total Appointees, 2019	20
Figure 25: Policy Body Demographics, 2019	24
Figure 26: San Francisco Population Estimates by Race/Ethnicity, 2017	26
Figure 27: San Francisco Population Estimates by Race/Ethnicity and Gender, 2017	26

Executive Summary

In 2008, San Francisco voters overwhelmingly approved a City Charter Amendment (section 4.101) establishing as City policy for the membership of Commissions and Boards to reflect the diversity of San Francisco's population, and that appointing officials be urged to support the nomination, appointment, and confirmation of these candidates. Additionally, it requires the San Francisco Department on the Status of Women to conduct and publish a gender analysis of Commissions and Boards every two years.

The 2019 Gender Analysis of Commissions and Boards includes more policy bodies such as task forces, committees, and advisory bodies, than previous analyses, which were limited to Commissions and Boards. Data was collected from 84 policy bodies and from a total of 741 members mostly appointed by the Mayor and Board of Supervisors. These policy bodies fall under two categories designated by the San Francisco Office of the City Attorney. The first category, referred to as "Commissions and Boards," are policy bodies with decision-making authority and whose members are required to submit financial disclosures to the Ethics Commission. The second category, referred to as "Advisory Bodies," are policy bodies with advisory function whose members do not submit financial disclosures to the Ethics Commission. This report examines policy bodies and appointees both comprehensively as a whole and separately by the two categories.

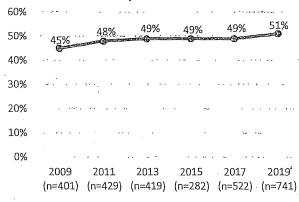
The 2019 Gender Analysis evaluates the representation of women; people of color; lesbian, gay, bisexual, transgender, queer, and questioning (LGBTQ) individuals; people with disabilities; and veterans on San Francisco policy bodies.

Key Findings

Gender

- Women's representation on policy bodies is 51%, slightly above parity with the San Francisco female population of 49%.
- Since 2009, there has been a small but steady increase in the representation of women on San Francisco policy bodies.

10-Year Comparison of Representation of Women on Policy Bodies

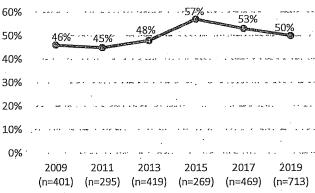


Source: SF DOSW Data Collection & Analysis.

¹ "List of City Boards, Commissions, and Advisory Bodies Created by Charter, Ordinance, or Statute," Office of the City Attorney, https://www.sfcityattorney.org/wp-content/uploads/2016/01/Commission-List-08252017.pdf, (August 25, 2017).

Race and Ethnicity

- People of color are underrepresented on policy bodies compared to the population. Although people of color comprise 62% of San Francisco's population, just 50% of appointees identify as a race other than white.
- While the overall representation of people of color has increased between 2009 and 2019, as the Department collected data on more appointees, the representation of people of color has decreased over the last few years. The percentage of appointees of color decreased from 53% in 2017 to 49% in 2019.



10-Year Comparison of Representation of People of Color on Policy Bodies

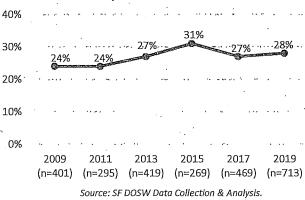
Source: SF DOSW Data Collection & Analysis.

> As found in previous reports, Latinx and Asian groups are underrepresented on San Francisco policy bodies compared to the population. Latinx individuals are 14% of the population but make up only 8% of appointees. Asian individuals are 31% of the population but make up only 18% of appointees.

Race and Ethnicity by Gender

- ➤ On the whole, women of color are 32% of the San Francisco population, and 28% of appointees. Although still below parity, 28% is a slight increase compared to 2017, which showed 27% women of color appointees.
- Meanwhile, men of color are underrepresented at 21% of appointees compared to 31% of the San Francisco population.

10-Year Comparison of Representation of Women of Color on Policy Bodies



- ➤ Both White women and men are overrepresented on San Francisco policy bodies. White women are 23% of appointees compared to 17% of the San Francisco population. White men are 26% of appointees compared to 20% of the population.
- ➤ Black and African American women and men are well-represented on San Francisco policy bodies. Black women are 9% of appointees compared to 2.4% of the population, and Black men are 5% of appointees compared to 2.5% of the population.
- > Latinx women are 7% of the San Francisco population but 3% of appointees, and Latinx men are 7% of the population but 5% of appointees.
- Asian women are 17% of the San Francisco population but 11% of appointees, and Asian men are 15% of the population but just 7% of appointees.

Additional Demographics

- > Out of the 74% of appointees who responded to the survey question on LGBTQ identity, 19% identify as lesbian, gay, bisexual, transgender, nonbinary, queer, or questioning, and 81% of appointees identify as straight/heterosexual.
- > Out of the 70% of appointees who responded to the question on disability, 11% identify as having one or more disabilities, which is just below the 12% of the adult population with a disability in San Francisco.
- > Out of the 67% of appointees who responded to the question on veteran status, 7% have served in the military compared to 3% of the San Francisco population.

Proxies for Influence: Budget & Authority

- > Although women are half of all appointees, those Commissions and Boards with the largest budgets have fewer women and especially fewer women of color. Meanwhile, women exceed representation on Boards and Commissions with the smallest budgets and women of color reach parity with the population on the smallest budgeted Commissions and Boards.
- > Although still underrepresented relative to the San Francisco population, there is a larger percentage of people of color on Commissions and Boards with both the largest and smallest budgets compared to overall appointees.
- > The percentage of total women is greater on Advisory Bodies than Commissions and Boards. Women are 54% of appointees on Advisory Bodies and 48% of appointees on Commissions and Boards. However, the percentages of people of color and women of color on Commissions and Boards exceed the percentages of people of color and women of color on Advisory Bodies.

Appointing Authorities

Mayoral appointments include 55% women, 52% people of color, and 30% women of color, which is more diverse by gender and race compared to both Supervisorial appointments and total appointments.

Demographics of Appointees Compared to the San Francisco Population

	Women	People of Color	Women of Color	LGBTQ	Disability Status	Veteran Status
San Francisco Population	49%	62%	32%	6%-15%*	12%	3%
Total Appointees	51%	50%	28%	19%	11%	7%
10 Largest Budgeted Commissions & Boards	41%	55%	23%			
10 Smallest Budgeted Commissions & Boards	52%	54%	32%			
Commissions and Boards	48%	52%	30%			
Advisory Bodies	54%	49%	28%			

Sources: 2017 American Community Survey 5-Year Estimates, SF DOSW Data Collection & Analysis, 2019, *Note: Estimates vary by source. See page 16 for

I. Introduction

Inspired by the 4th UN World Conference on Women in Beijing, San Francisco became the first city in the world to adopt a local ordinance reflecting the principles of the U.N. Convention on the Elimination of All Forms of Discrimination (CEDAW), an international bill of rights for women. The CEDAW Ordinance was passed unanimously by the San Francisco Board of Supervisors and signed into law by Mayor Willie L. Brown, Jr. on April 13, 1998. In 2002, the CEDAW Ordinance was revised to address the intersection of race and gender and incorporate reference to the UN Convention on the Elimination of all Forms of Race Discrimination. The Ordinance requires City Government to take proactive steps to ensure gender equity and specifies "gender analysis" as a preventive tool to identify and address discrimination. Since 1998, the Department on the Status of Women has employed this tool to analyze the operations of 10 City Departments using a gender lens.

In 2007, the Department on the Status of Women conducted the first gender analysis to evaluate the number of women appointed to City Commissions and Boards. The findings of this analysis informed a City Charter Amendment developed by the Board of Supervisors for the June 2008 Election. This City Charter Amendment (Section 4.101) was overwhelmingly approved by voters and made it city policy that:

- The membership of Commissions and Boards are to reflect the diversity of San Francisco's population,
- Appointing officials are to be urged to support the nomination, appointment, and confirmation of these candidates, and
- The Department on the Status of Women is required to conduct and publish a gender analysis of Commissions and Boards every 2 years.

The 2019 Gender Analysis examines the representation of women; people of color; lesbian, gay, bisexual, transgender, queer, and questioning (LGBTQ) individuals; people with disabilities; and veterans on San Francisco policy bodies primarily appointed by the Mayor and the Board of Supervisors. This year's analysis included more outreach to policy bodies as compared to previous analyses that were limited to Commissions and Boards. As a result, more appointees were included in the data collection and analysis than even before. These policy bodies fall under two categories designated by the San Francisco Office of the City Attorney. The first category, referred to as "Commissions and Boards," are policy bodies with decision-making authority and whose members are required to submit financial disclosures to the Ethics Commission, and the second category, referred to as "Advisory Bodies," are policy bodies with advisory function whose members do not submit financial disclosures to the Ethics Commission. A detailed description of methodology and limitations can be found at the end of this report on page 23.

² San Francisco Administrative Code Chapter 33.A.

http://library.amlegal.com/nxt/gateway.dll/California/administrative/chapter33alocalimplementationoftheunited? f=templates\$fn=default.htm\$3.0\$vid=amlegal:sanfrancisco_ca\$anc=JD_Chapter33A.

II. Gender Analysis Findings

Many aspects of San Francisco's diversity are reflected in the overall population of appointees on San Francisco policy bodies. The analysis includes 84 policy bodies, of which 823 of the 887 seats are filled leaving 7% vacant. As outlined below in the summary chart, slightly more than half of appointees are women, half of appointees are people of color, 28% are women of color, 19% are LGBTQ, 11% have a disability, and 7% are veterans.

Figure 1: Summary Data of Policy Body Demographics, 2019

Appointee Demographics	Percentage of Appointees
Women (n=741)	51%
People of Color (n=706)	50%
Women of Color (n=706)	28%
LGBTQ Identified (n=548)	19%
People with Disabilities (n=516)	11%
Veteran Status (n=494)	7%

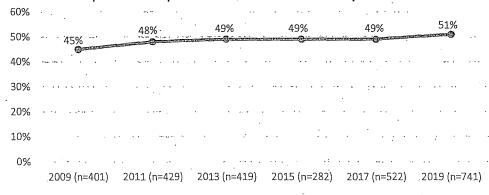
Source: SF DOSW Data Collection & Analysis.

However, further analysis reveals underrepresentation of particular groups. Subsequent sections present comprehensive data analysis providing comparison to previous years, detailing the variables of gender, race/ethnicity, LGBTQ identity, disability, veteran status, and policy body characteristics of budget size, decision-making authority, and appointment authority.

A. Gender

On San Francisco policy bodies, 51% of appointees identify as women, which is slightly above parity compared to the San Francisco female population of 49%. The representation of women remained stable at 49% from 2013 until 2017. This year, the representation of women increased by 2 percentage points, which could be partly due to the larger sample size used in this year's analysis compared to previous years. A 10-year comparison shows that the representation of women appointees has gradually increased since 2009 by a total of six percentage points.

Figure 2: 10-Year Comparison of Representation of Women on Policy Bodies



Source: SF DOSW Data Collection & Analysis.

Figures 3 and 4 analyze Commissions and Boards. Figure 3 showcases the five Commissions and Boards with the highest representation of women appointees as compared to 2015 and 2013. The Children and Families (First Five) Commission and the Commission on the Status of Women are currently comprised of all women appointees. This finding has been consistent for the Commission on the Status of Women in 2015 and 2017. While the Ethics Commission has 100% women appointees, much more than 2015 and 2017, its small size of five appointees means that minimal changes in its demographic composition greatly impacts percentages. This is also the case for other policy bodies with a small number of members. The Library Commission and the Commission on the Environment are fourth and fifth on the list at 71% and 67% women, respectively, with long standing female majorities on each.

Children and Families (First 5) Commission (n=8)

Commission on the Status of Women (n=7)

Ethics Commission (n=4)

Library Commission (n=7)

Commission on the Environment (n=6)

0%

20%

40%

100%

100%

100%

100%

100%

100%

100%

100%

100%

100%

100%

100%

100%

100%

100%

100%

100%

100%

100%

100%

100%

100%

100%

100%

100%

100%

100%

100%

100%

100%

100%

100%

100%

100%

100%

100%

100%

100%

100%

100%

100%

100%

100%

100%

100%

100%

100%

100%

100%

100%

100%

100%

100%

100%

100%

100%

100%

100%

100%

100%

100%

100%

100%

100%

100%

100%

100%

100%

100%

100%

100%

100%

100%

100%

100%

100%

100%

100%

100%

100%

100%

100%

100%

100%

100%

100%

100%

100%

100%

100%

100%

100%

100%

100%

100%

100%

100%

100%

100%

100%

100%

100%

100%

100%

100%

100%

100%

100%

100%

100%

100%

100%

100%

100%

100%

100%

100%

100%

100%

100%

100%

100%

100%

100%

100%

100%

100%

100%

100%

100%

100%

100%

100%

100%

100%

100%

100%

100%

100%

100%

100%

100%

100%

100%

100%

100%

100%

100%

100%

100%

100%

100%

100%

100%

100%

100%

100%

100%

100%

100%

100%

100%

100%

100%

100%

100%

100%

100%

100%

100%

100%

100%

100%

100%

100%

100%

100%

100%

100%

100%

100%

100%

100%

100%

100%

100%

100%

100%

100%

100%

100%

100%

100%

100%

100%

100%

100%

100%

100%

100%

100%

100%

100%

100%

100%

100%

100%

100%

100%

100%

100%

100%

100%

100%

100%

100%

100%

100%

100%

100%

100%

100%

100%

100%

100%

100%

100%

100%

100%

100%

100%

100%

100%

100%

100%

100%

100%

100%

100%

100%

100%

100%

100%

100%

100%

100%

100%

100%

100%

100%

100%

100%

100%

100%

100%

100%

100%

100%

100%

100%

100%

100%

100%

100%

100%

100%

100%

100%

100%

100%

100%

100%

100%

100%

100%

100%

100%

100%

100%

100%

100%

100%

100%

100%

100%

100%

100%

100%

100%

100%

100%

100%

100%

100%

100%

100%

100%

100%

100%

100%

100%

100%

100%

100%

100%

100%

100%

100%

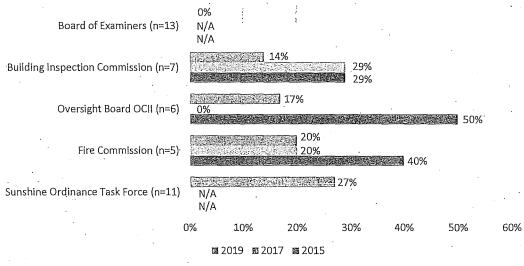
100%

Figure 3: Commissions and Boards with Highest Percentages of Women, 2019 Compared to 2017, 2015

Source: SF DOSW Data Collection & Analysis.

Out of the Commissions and Boards in this section, 23 have 40% or less women. The five Commissions and Boards with the lowest representation of women are displayed in Figure 4. The lowest percentage is found on the Board of Examiners where currently *none* of the 13 appointees are women. Unfortunately, demographic data is unavailable for the Board of Examiners for 2017 and 2015. Next is the Building Inspection Commission at 14%, which is a decrease of female representation compared to 2017 and 2015. The Oversight Board of Community Investment and Infrastructure, Fire Commission, and Sunshine Ordinance Task Force also have some of the lowest percentages of women at 17%, 20%, and 27%, respectively. Unfortunately, the Sunshine Ordinance Task Force did not participate in previous analyses and therefore demographics data is unavailable for 2017 and 2015.

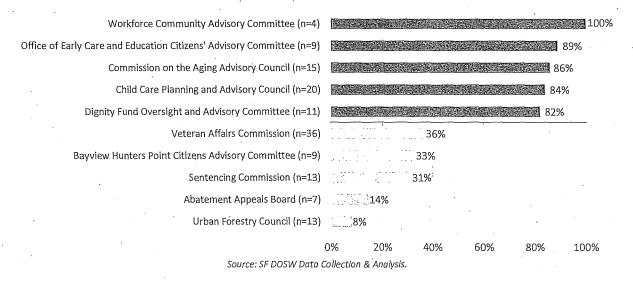
Figure 4: Commissions and Boards with Lowest Percentage of Women, 2019 Compared to 2017, 2015



Source: SF DOSW Data Collection & Analysis.

In addition to Commissions and Boards, Advisory Bodies were examined for the highest and lowest percentages of women. This is the first year such bodies have been included, thus comparison to previous years is unavailable. Figure 9 below displays the five Advisory Bodies with the highest and the five with the lowest representations of women. The Workforce Community Advisory Committees has the greatest representation of women at 100%, followed by the Office of Early Care and Education Citizen's Advisory Committee at 89%. The Advisory Bodies with the lowest percentage of women are the Urban Forestry Council at 8% of the 13-member body and the Abatement Appeals Board at 14% of the 7-member body.

Figure 5: Advisory Bodies with the Highest and Lowest Percentage of Women, 2019



B. Race and Ethnicity

Data on racial and ethnic identity was collected for 706, or 95%, of the 741 surveyed appointees. Although half of appointees identify as a race or ethnicity other than white or Caucasian, people of color are still underrepresented compared to the San Francisco population of 62%. The representation of people of color has increased since 2009 but has decreased following 2015. The number of appointees analyzed increased substantially in 2017 and 2019 compared to 2015, and these larger data samples have coincided with smaller percentages of people of color. The percentage decrease following 2017 could be partially due to the inclusion of more policy and advisory bodies, as the representation of people of color on Commissions and Boards dropped only slightly from 53% in 2017 to 52% in 2019.

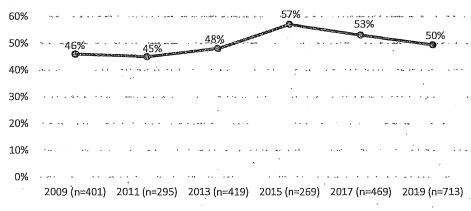


Figure 6: 10-Year Comparison of Representation of People of Color on Policy Bodies

Source: SF DOSW Data Collection & Analysis.

The racial and ethnic breakdown of policy body members compared to the San Francisco population is shown in Figure 7. This analysis reveals underrepresentation and overrepresentation in San Francisco policy bodies for certain racial and ethnic groups. Half of all appointees are white, an overrepresentation by more than 10 percentage points. The Black and African American community is well represented on appointed policy bodies at 14% compared to 5% of the population of San Francisco. Characterizing this as an overrepresentation is inaccurate given the representation of Black or African American people on policy bodies has been consistent over the years while the San Francisco population has declined over the same period.³ Furthermore, the most recent nationwide estimate for the Black or African American population is 13%, which is nearly equal to the 14% of Black or African American appointees present on San Francisco policy bodies.⁴

Considerably underrepresented racial and ethnic groups on San Francisco policy bodies compared to the San Francisco population are individuals who identify as Asian or Latinx. While Asians are 31% of the San Francisco population, they only make up 18% of appointees. While the Latinx population of San Francisco is 14%, only 8% of appointees are Latinx. Although there is a small population of Native

³ Samir Gambhir and Stephen Menendian, "Racial Segregation in the Bay Area, Part 2," *Haas Institute for a Fair and Inclusive Society* (2018).

⁴ US Census Bureau, 2018, Retrieved from https://www.census.gov/quickfacts/fact/table/US/PST045218.

Americans and Alaska Natives in San Francisco of 0.4%, none of the surveyed appointees identified themselves as such.


60% 50% Appointees (N=706) 50% Population (N=864,263) 38% 40% 31% 30% 18% 20% 14% 14% 10% 0.3% 0% 0.4% 0% White, Not Hispanic or Black or Two or More Other Race Asian Native Native Hispanic or Latinx Races African Hawaiian and - American Latinx American Pacific and Alaska Islander Native

Figure 7: Race and Ethnicity of Appointees Compared to San Francisco Population, 2019

Sources: 2017 American Community Survey 5-Year Estimates, SF DOSW Data Collection & Analysis.

The next two graphs illustrate Commissions and Boards, and Advisory Bodies with the highest and lowest percentages of people of color. As shown in Figure 8, the Commission on Community Investment and Infrastructure remained at 100% from 2017, while the Juvenile Probation Commission has returned to 100% this year after a dip in 2017. Next is the Health Commission, Immigrant Rights Commission, and Housing Authority Commission at 86%, 85%, and 83%, respectively. Percentages of people of color on both the Health Commission and the Housing Authority Commission increased following 2015, and have remained consistent since 2017.

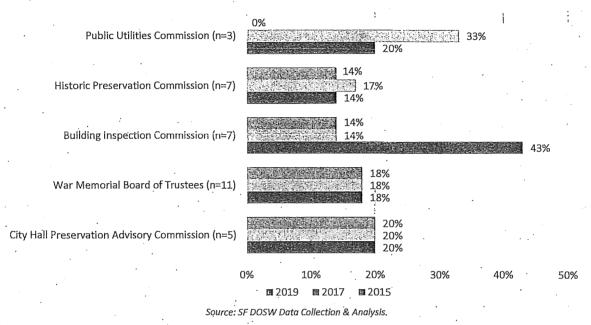
Figure 8: Commissions and Boards with Highest Percentage of People of Color, 2019 Compared to 2017, 2015



Source: SF DOSW Data Collection & Analysis.


There are 23 policy bodies that have 40% or less appointees who identified a racial and ethnic category other than white. Although the Public Utilities Commission has two vacancies, *none* of the current appointees identify as people of color. The Historic Preservation Commission and Building Inspection Commission are both at 14% representation for people of color. The Building Inspection Commission had a large drop from 43% in 2015, with the percentage of people of color decreasing to 14% in 2017 and remaining at this percent for 2019. Lastly, the War Memorial Board of Trustees and City Hall Preservation Advisory Commission have 18% and 20%, respectively.

Figure 9: Commissions and Boards with Lowest Percentage of People of Color, 2019 Compared to 2017, 2015



In addition to Commissions and Boards, Advisory Bodies were examined for the highest and lowest percentages of people of color. This is the first year such bodies have been included, thus comparison to previous years is unavailable. All members of the Workforce Community Advisory Committee are people of color. People of color comprise 80% of the Sugary Drinks Distributor Tax Advisory Committee, and 75% of appointees on the Children, Youth and Their Families Oversight and Advisory Committee, the Golden Gate Park Concourse Authority, and the Local Homeless Coordinating Board. Out of the five Advisory Bodies with the lowest representation of people of color, the Ballot Simplification Committee and the Mayor's Disability Council have 25% appointees of color, and the Abatement Appeals Board has 14% appointees of color. The Urban Forestry and the Pedestrian Safety Advisory Committee have no people of color currently serving.

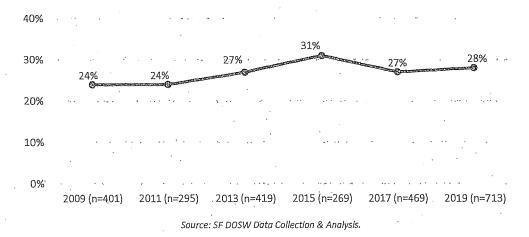
Figure 10: Advisory Bodies with the Highest and Lowest Percentage of People of Color, 2019



C. Race and Ethnicity by Gender

White men and women are overrepresented on San Francisco policy bodies, while Asian and Latinx men and women are underrepresented. While women of color continue to be underrepresented at 28% compared to the San Francisco population of 32%, this is a slight increase from 2017 which showed 27% women of color. Meanwhile, men of color are 21% of appointees compared to 31% of the San Francisco population.

Figure 11: 10-Year Comparison of Representation of Women of Color on Policy Bodies



The following figures present the breakdown for appointees and the San Francisco population by race and ethnicity and gender. White men and women are overrepresented, holding 27% and 23% of appointments, respectively, compared to 20% and 17% of the population, respectively. Asian men and women are both greatly underrepresented with Asian women making up 11% of appointees compared to 17% of the population while Asian men comprise 7% of appointees and 15% of the population. Latinx men and women are also underrepresented, particularly Latinx women, who are 3% of appointees and 7% of the population, while Latinx men are 5% of appointees and 7% of the population. Black or African American men and women are well-represented with Black women comprising 9% of appointees and Black men comprising 5% of appointees. Pacific Islander men and women, and multiethnic women also exceed parity with the population. Although Native American men and women make up only 0.4% of San Francisco's population, none of the surveyed appointees identified themselves as such.

30% All Appointees (N=706) 25% ■ Female (n=360) ■ Male (n=339) 20% 15% .11% 9% 10% 5% 5% 3% 5% 1% 1% 0% 0% 0% Two or More Other Race White, Not Asian Hispanic or Black or Native Native Latinx Hispanic or African Races Hawaiian and American and American Pacific Alaska Native Latinx

Figure 12: Appointees by Race/Ethnicity and Gender, 2019

Source: SF DOSW Data Collection & Analysis.

Islander

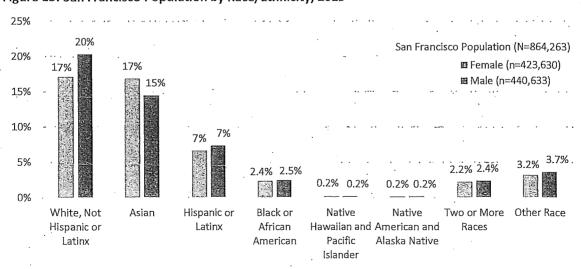


Figure 13: San Francisco Population by Race/Ethnicity, 2019

Source: 2017 American Community Survey 5-Year Estimates.

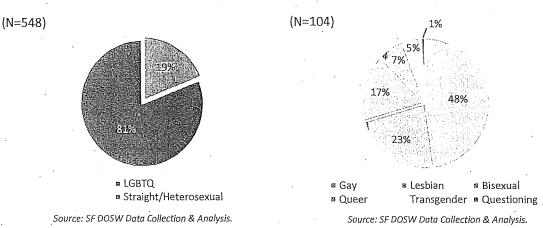
D. LGBTQ Identity

Lesbian, gay, bisexual, transgender, queer, and questioning (LGBTQ) identity data was collected from 548, or 75%, of the 741 surveyed appointees, which is much more data on LGBTQ identity compared to previous reports. Due to limited and outdated information on the population of the LGBTQ community in San Francisco, it is difficult to adequately assess the representation of the LGBTQ community. However, compared to available San Francisco, larger Bay Area, and national data, the LGBTQ community is well represented on San Francisco policy bodies. Recent research estimates the national LGBT population is 4.5%. The LGBT population of the San Francisco and greater Bay Area is estimated to rank the highest of U.S. cities at 6.2%, while a 2006 survey found that 15.4% of adults in San Francisco identify as LGBT.

Of the appointees who responded to this question, 19% identify as LGBTQ and 81% identify as straight or heterosexual. Of the LGBTQ appointees, 48% identify as gay, 23% as lesbian, 17% as bisexual, 7% as queer, 5% as transgender, and 1% as questioning. Data on LGBTQ identity by race was not captured. Efforts to capture data on LGBTQ identity by race for future reports would enable more intersectional analysis.

Figure 14: LGBTQ Identity of Appointees, 2019

Figure 15: LGBTQ Population of Appointees, 2019



E. Disability Status

Overall, 12% of adults in San Francisco have one or more disabilities, and when broken down by gender, 6.2% are women and 5.7% are men. Disability data for transgender and gender non-conforming individuals in San Francisco is currently unavailable. Data on disability was obtained from 516, or 70%, of the 714 appointees who participated in the survey. Of the 516 appointees, 11.2% reported to have one

⁵ Frank Newport, "In U.S., Estimate of LGBT Population Rises to 4.5%," *GALLUP* (May 22, 2018) https://news.gallup.com/poll/234863/estimate-lgbt-population-rises.aspx.

⁶ Gary J. Gates and Frank Newport, "San Francisco Metro Area Ranks Highest in LBGT Percentage," *GALLUP* (March 20, 2015) https://news.gallup.com/poll/182051/san-francisco-metro-area-ranks-highest-lgbt-percentage.aspx?utm source=Social%20lssues&utm medium=newsfeed&utm campaign=tiles.

⁷ Gary J. Gates, "Same Sex Couples and the Gay, Lesbian, Bisexual Population: New Estimates from the American Community Survey," The Williams Institute on Sexual Orientation Law and Public Policy, UCLA School of Law (2006).

or more disabilities, which is near parity with the San Francisco population. Of the 11.2% appointees with one or more disabilities, 6.8% are women, 3.9% are men, 0.4% are trans women, and 0.2% are trans men.

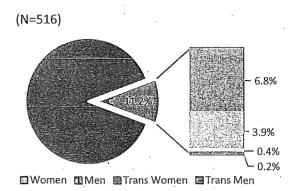
Figure 16: San Francisco Adult Population with a Disability by Gender, 2017

(N=744,243)

- 6.2%
- 5.7%

Source: 2017 American Community Survey 5-Year Estimates.

Figure 17: Appointees with One or More Disabilities by Gender, 2019



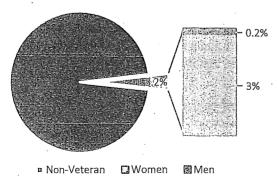
Source: SF DOSW Data Collection & Analysis.

F. Veteran Status

Overall, 3.2% of the adult population in San Francisco has served in the military. There is a considerable difference by gender, as male veterans are 3% and female veterans are 0.2% of the population. Data on veteran status was obtained from 494, or 67%, of appointees who participated in the survey. Of the 494 appointees who responded to this question, 7.1% have served in the military. Like the San Francisco population, there is a large difference by gender, as men comprise 5.7% and women make up only 1.2% of the total number of veteran appointees. Of participating appointees, 0.2% of veterans are trans women. Veteran status data on transgender and gender non-conforming individuals in San Francisco is currently unavailable.

Figure 18: San Francisco Adult Population with Military Service by Gender, 2017

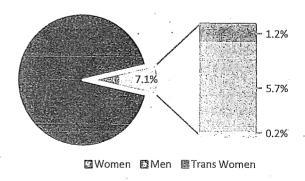
(N=747,896)



Source: 2017 American Community Survey 5-Year Estimates.

Figure 19: Appointees with Military Service, 2019

(N=494)



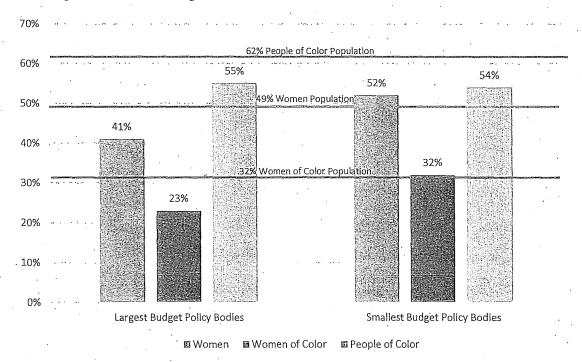
Source: SF DOSW Data Collection & Analysis.

G. Policy Bodies by Budget

This report also examines whether policy bodies with the largest and smallest budget sizes and other characteristics are demographically representative of the San Francisco population. In this section, budget size is used as a proxy for influence. Although this report has expanded the scope of analysis to include more policy bodies compared to previous reports, this section of analysis was limited to Commissions and Boards with decision-making authority and whose members file financial disclosures with the Ethics Commission. The purpose of this analysis is to evaluate the demographics for the spectrum of budgetary influence of policy bodies with decision-making authority in San Francisco.

Overall, appointees from the 10 largest budgeted Commissions and Boards are 55% people of color, 41% women, and 23% women of color. Appointees from the 10 smallest budgeted Commissions and Boards are 54% people of color, 52% women, and 32% women of color. Although still below parity with the San Francisco population, the representation of people of color on both the largest and smallest budgeted policy bodies is greater than the percentage of people of color for all appointees combined (50%). For women and women of color, their representation meets or exceeds parity with the population on the 10 smallest budgeted bodies. However, it falls far below parity for the 10 largest budgeted bodies. The representation of total women and women of color is greater on smaller budgeted policy bodies by 27%, and 39%, respectively.

Figure 20: Percent of Women, Women of Color, and People of Color on Commissions and Boards with Largest and Smallest Budgets in Fiscal Year 2018-2019



Source: SF DOSW Data Collection & Analysis.

Figure 21: Demographics of Commissions and Boards with Largest Budgets, 2019

Body	FY18-19 Budget	Total Seats	Filled seats	Women	Women of Color	People of Color
Health Commission	\$2,200,000,000	7	7	29%	14%	86%
Public Utilities Commission	\$1,296,600,000	. 5	. 3	67%	0%	0%
MTA Board of Directors and Parking Authority Commission	\$1,200,000,000	7	7	57%	14%	43%
Airport Commission	\$1,000,000,000	5	5	40%	20%	40%
Commission on Community Investment and Infrastructure	\$745,000,000	5	5	60%	60%	100%
Police Commission	\$687,139,793	7	· 7	43%	43%	71%
Health Authority (Plan Governing Board)	\$666,000,000	19	15	33%	27%	47%
Human Services Commission	\$529,900,000	5	5	40%	0%:	40%
Fire Commission	\$400,721,970	5	⁵ 5	20%	20%	40%
Aging and Adult Services Commission	\$334,700,000	7	· 7	43%	14%	57%
Total	\$9,060,061,763	72	66	41%	23%	55%

Source: SF DOSW Data Collection & Analysis.

Figure 22: Demographics of Commissions and Boards with Smallest Budgets, 2019

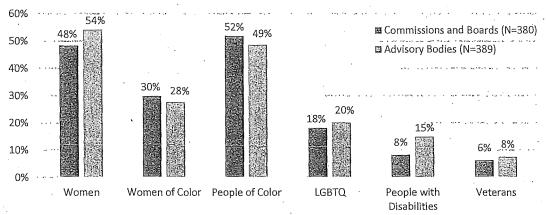
Body	FY18-19 Budget	Total Seats	Filled Seats	Women	Women of color	People of Color
Rent Board Commission	\$8,543,912	10	9	44%	11%	33%
Commission on the Status of Women	\$8,048,712	7	7	100%	71%	71%
Ethics Commission	\$6,458,045	. 5	4	100%	50%	50%
Human Rights Commission	\$4,299,600	12	10	50%	50%	70%
Small Business Commission	\$2,242,007	7	7	43%	29%	43%
Civil Service Commission	\$1,262,072	. 5	4.	50%	0%	25%
Board of Appeals	\$1,072,300	. 5	5	40%	20%	40%
Entertainment Commission	\$1,003,898	7	7	29%	14%	. 57%
Assessment Appeals Board No.1, 2, & 3	\$663,423	24	18	39%	22%	44%
Youth Commission	\$305,711	17	. 16	56%	44%	75%
Total	\$33,899,680	99	87	52%	32%	54%

Source: SF DOSW Data Collection & Analysis.

H. Comparison of Advisory Body and Commission and Board Demographics

The comparison of the two policy body categories in this section provides another proxy for influence, as Commissions and Boards whose members file disclosures of economic interest have greater decision-making authority in San Francisco than Advisory Bodies whose members do not file economic interest disclosures. The percentages of total women, LGBTQ people, people with disabilities, and veterans are larger for total appointees on Advisory Bodies. However, the percentages of women of color and people of color on Commissions and Boards slightly exceeds the percentages of women of color and people of color on Advisory Bodies.

Figure 23: Demographics of Appointees on Commission and Boards and Advisory Bodies, 2019

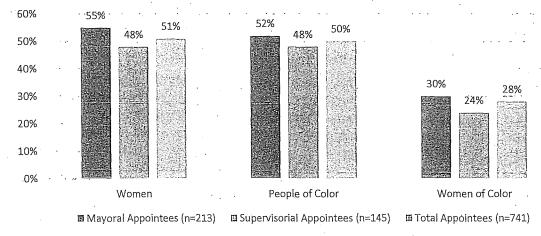


Source: SF DOSW Data Collection & Analysis.

I. Demographics of Mayoral, Supervisorial, and Total Appointees

Figure 24 compares the representation of women, women of color, and people of color for appointments made by the Mayor, Board of Supervisors, and by the total of all approving authorities combined. Mayoral appointments are more diverse, and consist of more women, women of color, and people of color compared to Supervisorial appointments. Mayoral appointments include 55% women, 30% women of color, and 52% people of color, while Supervisorial appointments are 48% women, 24% women of color, and 48% people of color. The total of all approving authorities combined average out at 51% women, 28% women of color, and 50% people of color. This disparity in diversity between Mayoral and Supervisorial appointments may be due in part to the appointment section process for each authority. The 11-member Board of Supervisors only sees applicants for specific bodies through the 3-member Rules Committee or by designees, stipulated in legislation (e.g. "renter," "landlord," "consumer advocate"), whereas the Mayor typically has the ability to take total appointments into account during selections, and can therefore better address gaps in diversity.

Figure 24: Demographics of Mayoral, Supervisorial, and Total Appointees, 2019



Source: SE DOSW Data Collection & Analysis.

III. Conclusion

Since the first gender analysis of Commissions and Boards in 2007, the representation of women appointees on San Francisco policy bodies has gradually increased. The 2019 Gender Analysis finds the percentage of women appointees is 51%, which slightly exceeds the population of women in San Francisco.

When appointee demographics are analyzed by gender and race, women of color continue to be underrepresented on San Francisco policy bodies compared to the San Francisco population. Most notably underrepresented are Asian women who make up 17% of the population but only 11% of appointees, and Latinx women who make up 7% of the population but only 3% of appointees. Additionally, men of color are underrepresented relative to their San Francisco population, primarily Asian and Latinx men.

Furthermore, when analyzing the demographic composition of larger and smaller budgeted Commissions and Boards, women are underrepresented on those with the largest budgets, and overrepresented or reach parity with the population on smaller budgeted Commissions and Boards. These two trends are amplified for women of color appointees. Women comprise 41% of total appointees on the largest budgeted policy bodies, which is 8 percentage points below the population, and women of color comprise 23% of total appointees on the largest budgeted policy bodies, 9 percentage points below their San Francisco population. Comparatively, women are 52% of total appointees on the smallest budgeted policy bodies, and women of color are 32% of appointees, which is equal to the San Francisco population. However, the issue of largest and smallest budgeted policy bodies does not seem to impact the representation of people of color. People of color make up 55% of appointees on the largest budgeted policy bodies and 54% of appointees on the smallest budgeted policy bodies compared to 50% of total appointees. Nonetheless, these percentages still fall below the San Francisco population of people of color at 62%.

In addition to using budget size as a proxy for influence, this report analyzed demographic characteristics of appointees on Commissions and Boards who file disclosures of economic interest and have decision-making authority, and appointees on Advisory Bodies who do not file economic interest disclosures. Over half (54%) of appointees on Advisory Bodies are women, while 48% of appointees on Commissions and Boards are women. Although 48% is only slightly below the San Francisco population of women, women comprise a decently higher percentage of appointees on Advisory Bodies compared to Commissions and Boards.

This year's report features more data on LGBTQ identity, veteran status, and disability than previous gender analyses. The 2019 Gender Analysis found a relatively high representation of LGBTQ individuals on San Francisco policy bodies. For the appointees that provided LGBTQ identity information, 19% identify as LGBTQ with the largest subset being gay men at 48%. It is recommended for future gender analyses to collect LGBTQ data by race and gender to provide additional intersectional analysis. The representation of appointees with disabilities is 11%, just below the 12% population. Veterans are highly represented on San Francisco policy bodies at 7% compared to the veteran population of 3%.

Additionally, this report evaluates and compares the representation of women, women of color, and people of color appointees by the Mayor; Board of Supervisors, and by the total of all approving authorities combined. Mayoral appointees include 55% women, 30% women of color, and 52% people

of color, which overall is more diverse by gender and race compared to both Supervisorial appointees and total appointees.

This report is intended to advise the Mayor, Board of Supervisors, and other appointing authorities, as they select appointments for policy bodies of the City and County of San Francisco. In spirit of the 2008 City Charter Amendment that establishes this biennial Gender Analysis report requirement and the importance of diversity on San Francisco policy bodies, efforts to address gaps in diversity and inclusion should remain at the forefront when making appointments in order to accurately reflect the population of San Francisco.

IV. Methodology and Limitations

This report focuses on City and County of San Francisco Commissions, Boards, Task Forces, Councils, and Committees that have the majority of members appointed by the Mayor and Board of Supervisors and that have jurisdiction limited to the City. The gender analysis reflects data from the policy bodies that provided information to the Department on the Status of Women through digital and paper survey.

Data was requested from 90 policy bodies and acquired from 84 different policy bodies and a total of 741 appointees. A Commissioner or Board member's gender identity, race/ethnicity, sexual orientation, disability status, and veteran status were among data elements collected on a voluntary basis. Data on lesbian, gay, bisexual, transgender, queer, or questioning (LGBTQ) identity, disability, and veteran status of appointees were incomplete or unavailable for some appointees but are included to the extent possible. As the fundamental objective of this report is to surface patterns of underrepresentation, every attempt has been made to reflect accurate and complete information in this report. Data for some policy bodies was incomplete, and all appointees who responded were included in the total demographic categories. Only policy bodies with full data on gender and race for all appointees were included in sections comparing demographics of individual bodies. It should be noted that for policy bodies with a small number of members, the change of a single individual greatly impacts the percentages of demographic categories. As such, these percentages should be interpreted with this in mind.

The surveyed policy bodies fall under two categories designated by the San Francisco Office of the City Attorney document entitled *List of City Boards, Commissions, and Advisory Bodies Created by Charter, Ordinance, or Statute*. This document separates San Francisco policy bodies into two different categories. The first category includes Commissions and Boards with decision-making authority and whose members are required to submit financial disclosures with the Ethics Commission, and the second category encompasses Advisory Bodies whose members do not submit financial disclosures with the Ethics Commission. Depending on the analysis criteria in each section of this report, the surveyed policy bodies and appointees are either examined comprehensively as a whole or examined separately in the two categories designated by the Office of the City Attorney.

Data from the U.S. Census 2013-2017 American Community Survey 5-Year Estimates provides a comparison to the San Francisco population. Figures 26 and 27 in the Appendix display these population estimates by race/ethnicity and gender.

⁸ "List of City Boards, Commissions, and Advisory Bodies Created by Charter, Ordinance, or Statute," Office of the City Attorney, https://www.sfcityattorney.org/wp-content/uploads/2016/01/Commission-List-08252017.pdf, (August 25, 2017).

Figure 25: Policy Body Demographics, 20199

Policy Body	Total Seats	Filled Seats	FY18-19 Budget	Women	Women of Color	People of Color
Abatement Appeals Board	7	7	\$76,500,000	14%	0%	14%
Aging and Adult Services Commission	7	7	\$334,700,000	57%	33%	57%
Airport Commission	5	. 5	\$1,000,000,000	40%	50%	40%
Arts Commission	15	15	\$37,000,000	67%	50%	60%
Asian Art Commission	27	27	\$30,000,000	63%	71%	59%
Assessment Appeals Board No.1	.8	5	\$663,423	20%	0%	. 20%
Assessment Appeals Board No.2	8	8	-	50%	75%	63%
Assessment Appeals Board No.3	. 8	4	-	50%	50%	50%
Ballot Simplification Committee	. 5	4	. \$0	7.5%	· 33%	. 25%
Bayview Hunters Point Citizens Advisory Committee	12	9	\$0	33%	100%	67%
Board of Appeals	. 5	5	\$1,072,300	40%	50%	40%
Board of Examiners	13	13	\$0	0%	0%	46%
Building Inspection Commission	7	7	\$76,500,000	14%	0%	14%
Child Care Planning and Advisory Council	25	19	\$26,841	84%	50%	50%
Children and Families Commission (First 5)	9	8	\$28,002,978	. 100%	75%	75%
Children, Youth, and Their Families Oversight and Advisory Committee	11	10	\$155,224,346	5.0%	80%	75%
Citizen's Committee on Community Development	9	8	\$39,696,467	75%	67%	63%
City Hall Preservation Advisory Commission	5	5	\$0	60%	. 33%.	20%
Civil Service Commission	5	4	\$1,262,072	50%	0%	25%
Commission on Community Investment and Infrastructure	5	5	\$745,000,000	60%.	100%	100%
Commission on the Aging Advisory Council	22	15	\$0	80%	33%	31%
Commission on the Environment	7	6	\$27,280,925	67%	50%	50%
Commission on the Status of Women	7	7	\$8,048,712	100%	71%	71%
Dignity Fund Oversight and Advisory Committee	11	11	\$3,000,000	82%	33%	45%
Eastern Neighborhoods Citizens Advisory Committee	19	13	\$0	38%	40%	44%
Elections Commission	7	7.	\$15,238,360	57%	25%	29%
Entertainment Commission	7.	. 7	\$1,003,898	29%	50%	57%
Ethics Commission	5	4	\$6,458,045	100%	50%	50%
Film Commission	11	11	. \$0	55%	67%	. 50%
Fire Commission	5	. 5	\$400,721,970	20%	100%	40%
Golden Gate Park Concourse Authority	7	6	. \$0	50%	. 67%	75%

⁹ Figure 25 only includes policy bodies with complete data on gender for all appointees. Some bodies had incomplete data on race/ethnicity of appointees. For these, percentages for people of color are calculated out of known race/ethnicity.

Policy Body	Total Seats	Filled Seats	FY18-19 Budget	Women	Women of Color	People of Color
Health Authority (Plan Governing Board)	19	15	\$666,000,000	33%	80%	50%
Health Commission	7	- 7	\$2,200,000,000	43%	50%	86%
Health Service Board	7.	6	\$11,632,022	33%	0%.	50%
Historic Preservation Commission	7	. 7	\$53,832,000	43%	33%	14%
Housing Authority Commission	7	. 6	\$60,894,150	50%	100%	83%
Human Rights Commission	12	10	\$4,299,600	60%	100%	70%
Human Services Commission	. 5	5	\$529,900,000	40%	0%	40%
Immigrant Rights Commission	15	13	\$0	54%	.86%	85%
In-Home Supportive Services Public Authority	13	9	\$70,729,667	44%	50%	56%
Juvenile Probation Commission	7	. 6	\$48,824,199	33%	100%	100%
Library Commission	7	· 7	\$160,000,000	71%	40%	57%
Local Homeless Coordinating Board	9	9	\$40,000,000	56%	60%	75%
Mayor's Disability Council	11	8	\$0	75%	17%	25%
Mental Health Board	17	15	\$184,962	73%	64%	73%
MTA Board of Directors and Parking Authority	7	7	\$1,200,000,000	57%	25%	43%
Commission						
Office of Early Care and Education Citizens' Advisory	9	9	. \$0	89%	. 50%	56%
Committee	·					
Oversight Board (COII)	7	6	\$745,000,000	17%	100%	67%
Pedestrian Safety Advisory Committee	17	13	\$0	46%	17%	8%
Planning Commission	7	. 6	\$53,832,000	50%	67%	33%
Police Commission	7	7	\$687,139,793	43%	100%	71%
Port Commission	. 5	.5	\$192,600,000	60%	67%	60%
Public Utilities Citizen's Advisory Committee	17	13	\$0	54%	14%	31%
Public Utilities Commission	5	. 3	\$1,296,600,000	67%	0%	. 0%
Public Utilities Rate Fairness Board	7	6	, \$0	33%	100%	67%
Public Utilities Revenue Bond Oversight Committee	7	5	\$0	40%	50%	40%
Recreation and Park Commission	7	· 7	\$230,900,000	29%	50%	43%
Reentry Council	24	23	. \$0	43%	70%	70%
Rent Board Commission	10	9	\$8,543,912	44%	25%	33%
Residential Users Appeal Board	3	2	\$0	0%	0%	50%
Retirement System Board	7	7	\$95,000,000	. 43%	67%	29%
Sentencing Commission	13	13	\$0	31%	25%	. 67%
Small Business Commission	7	7	\$2,242,007	43%	67%	43%
SRO Task Force	12	12	\$0	42%	25%	55%
Sugary Drinks Distributor Tax Advisory Committee	16	15	.\$0	67%	70%	80%
Sunshine Ordinance Task Force	11	11	\$0	27%	67%	36%
Sweatfree Procurement Advisory Group	11	7	\$0	43%.	67%	43%
Treasure Island Development Authority	7	6	\$18,484,130	50%	N/A	N/A

Policy Body	Total Seats	Filled Seats	FY18-19 Budget	Women	Women of Color	People of Color
Treasure Island/Yerba Buena Island Citizens Advisory Board	17	13	\$0	54%	N/A	N/A
Urban Forestry Council	15	13	\$153,626	8%	0%	0%
Veterans Affairs Commission	17	11	\$0	36%	50%	55%
War Memorial Board of Trustees	11	11	\$18,185,686	55%	33%	18%
Workforce Community Advisory Committee	8	4	.\$0	100%	100%	100%
Youth Commission	17	16	\$305,711	56%	78%	75%

Source: SF DOSW Data Collection & Analysis, 2019.

Figure 26: San Francisco Population Estimates by Race/Ethnicity, 2017

Race/Ethnicity	Tot	:a i
	Estimate	Percent
San Francisco County California	864,263	
White, Not Hispanic or Latino	353,000	38%
Asian	295,347	31%
Hispanic or Latinx	131,949	14%
Some other Race	64,800	7%
Black or African American	45,654	5%
Two or More Races	43,664	5%
Native Hawaiian and Pacific Islander	3,226	0.3%
Native American and Alaska Native	3,306	0.4%

Source: 2017 American Community Survey 5-Year Estimates

Figure 27: San Francisco Population Estimates by Race/Ethnicity and Gender, 2017

Race/Ethnicity	Total Female		Male			
	Estimate	Percent	Estimate	Percent	Estimate	Percent
San Francisco County California	864,263		423,630	49%	440,633	51%
White, Not Hispanic or Latino	353,000	38%	161,381	17%	191,619	20%
Asian	295,347	31%	158,762	17%	136,585	15%
Hispanic or Latinx	131,949	14%	62,646	7%	69,303	7%
Some Other Race	64,800	7%	30,174	3%	34,626	4%
Black or African American	45,654	5%	22,311	2.4%	23,343	2.5%
Two or More Races	43,664	5%	21,110	2.2%	22,554	2.4%
Native Hawaiian and Pacific Islander	3,226	0.3%	1,576	0.2%	1,650	0.2%
Native American and Alaska Native	3,306	0.4%	1,589	0.2%	1,717	0.2%

Source: 2017 American Community Survey 5-Year Estimates.

City and County of San Francisco
Department on the Status of Women
25 Van Ness Avenue, Suite 240
San Francisco, California 94102
sfgov.org/dosw
dosw@sfgov.org
415.252.2570