

# Lower Polk Community Benefit District FY 2017-18 Annual Report



## **Legislative Overview**

Community Benefit Districts (CBDs) / Business Improvement Districts (BIDs) are governed by:

- State law
  - "1994 Act"
- Local law
  - "Article 15"



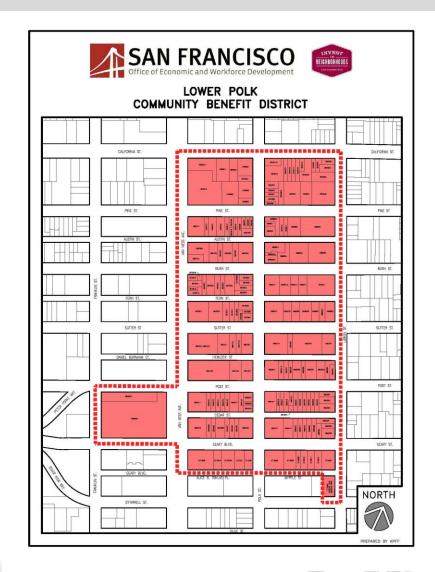
#### **Review Process**

# This resolution covers the Annual Report for FY 2017-2018

- OEWD ensures that all CBDs/BIDs are meeting their management plans.
- OEWD staff conducts an annual review of the Annual Report and CPA Financial Review.
- OEWD provides the Board Supervisors with a summary memo.



## **Parcel Map**





### **LPCBD Formation**

LPCBD	Туре	Assessment Budget*	FY 17-18 Assessment Roll Submission	Year Established	Expires
	Property- Based	\$ 799,093.79	\$ 839,147.96	2014	June 30, 2029

\*budget identified in management plan



## **Lower Polk Operations**

#### Staff

Executive Director – Christian Martin\*

#### Service Areas

#### Cleaning, Maintenance, and Safety Program

 This program includes regular sidewalk sweeping, alley cleaning, refuse removal, steam cleaning, pressure washing, graffiti removal, greenspace maintenance, and a variety of safety efforts.

#### Marketing, Streetscape Improvements, and Beautification Program

• This service area includes marketing the district, recruitment of new businesses, business retention, public space programming, and to create an overall neighborhood identity,

#### Management and Operations

• Management and operations includes oversight of service contract, implementation of major projects, staffing the Board of Directors and Committees, and general day to day operations.

\*Please note that Mr. Martin's last day as the Executive Director of the Lower Polk CBD was November 8, 2019



#### **BENCHMARKS**

# OEWD's staff reviewed the following budget related benchmarks for LPCBD:

Benchmark 1 – Whether the variance between the budget amounts for each service category was within 10 percentage points from the management plan.

Benchmark 2 – Whether five and fifty-five hundredths percent (5.55%) of LPCBD's actuals came from sources other than assessment revenue.

Benchmark 3 - Whether the variance between the budget amounts for each service category was within 10 percentage points from the actuals.

Benchmark 4 - Whether CBD is indicating the amount of funds carried over from the current fiscal year and designating projects to be spent in the upcoming fiscal year.

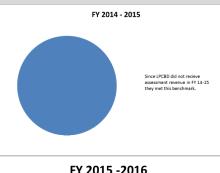


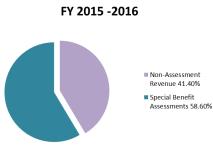
# Management Plan vs. Annual Budgets

Service Category	FY 2014-2015 Variance % Points	FY 2015-2016 Variance % Points	FY 2016-2017 Variance % Points	FY 2017-2018 Variance % Points
Cleaning, Maintenance, and Safety Program	0%	0%	+1.18%	+1.92%
Marketing, Streetscape Improvements, and Beautification Program	0%	0%	-1.19%	-0.46%
Management and Operations	0%	0%	+1.41%	-1.26%
Contingency/Reserves	0%	0%	-1.40%	-0.19%

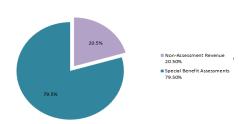


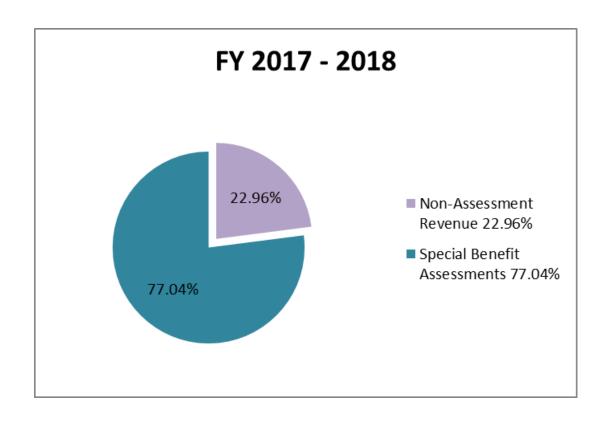
#### **Assessment Revenue & Other Income**





FY 2016 -2017







# **Budget vs Actuals**

Service Category	FY 2014-2015 Variance % Points	FY 2015-2016 Variance % Points	FY 2016-2017 Variance % Points	FY 2017-2018 Variance % Points
Cleaning, Maintenance, and Safety Program	-57%	+0.98%	+1.61%	0%
Marketing, Streetscape Improvements, and Beautification Program	-11%	-7.69%	+1.35%	0%
Management and Operations	+72%	+5.94%	-0.72%	0%
Contingency/Reserves	-4%	+0.77%	-2.23%	0%



# **Carryover**

Designated Projects	FY 2017 - 2018
Cleaning, Maintenance, and Safety Program	\$204,518.00
Marketing, Streetscape Improvements, and Beautification	\$37,949.00
Management and Operations	\$95,135.00
Contingency and Reserve	\$12,043.00
Total Designated Amount	\$349,645.00



## **Findings & Recommendations for LPCBD**

In completing the review of the LPCBD's annual report and financials, OEWD found that the CBD met all 4 benchmarks.

- The CBD temporarily lost its 501(c)3 designation in winter 2017 due to accounting error by former accountant. LPCBD replaced accountant and received reinstatement in early spring 2018.
- The CBD responded to community needs by providing PitStop restroom services in front of Macaulay Park
- The CBD continued to implement and execute community building activities such as the Lower Polk/Tenderloin Art walk series, Hemlock Mural Project, restroom services, and tenant-landlord clinic to prevent homelessness
- LPCBD played a pivotal role in assisting the Discover Polk CBD Steering Committee with their formation in FY 17-18



#### Conclusion

- LPCBD has performed well in implanting its service plan
- LPCBD has continued to successfully sponsor and help implement events and programs in the district
- LPCBD has an active board and committee members and will successfully carry out its mission as a CBD





# LOWER POLK CBD FISCAL YEAR 2017-2018

GOVERNMENT AUDIT & OVERSIGHT COMMITTEE

NOVEMBER 13, 2019

## **BUILDING DISTRICT IDENTITY**

AURSDAY

Provided information to

merchants, pedestrians, and

Planter boxes in Cedar, and Allice

Street Blues Festival back to

Polk Street with support.

Continued marketing efforts.



artists on a ed mural in Hemlock Alley





redicts



# STREET OPERATIONS, BEAUTIFICATION AND HOMELESS OUTREACH

2,828 instances of graffiti removed.

Developed and implemented 311 tracking software to quickly respond to issues within the CBD's purview.

Provided access to clean and monitored restroom services 24 hours per day through mobile Relief Center program (became official Pit Stop in FY17/18).

Over 106,500 lbs of trash removed from public rights of way.

Continued to plan and implement a Streetscape Improvement Project for the entire Polk Street corridor.

Addressed 26 calls regarding public safety.

Steam cleaned 245,545 of linear frontage.

Addressed 157 calls for service regarding cleaning.

# IRST THURSDAY

Applied for and received grant funding for:

# ADMINISTRATION, ORGANIZATION AND CORPORATE OPERATIONS

Fern Alley Build-Outs and Activations

An innovative Tenant Landlord Clinic to help prevent homelessness.

Lower Polk/Tenderloin Art Walk.

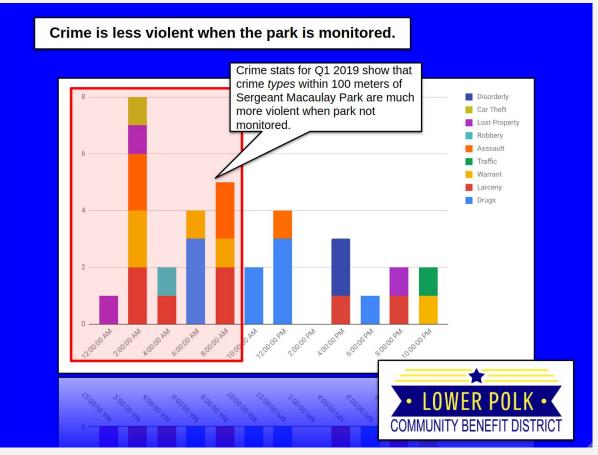
Hemlock Mural Project.

Pit Stop restroom services. (See next slide).

EVERYDAY

# SAMPLE QUALITY OF LIFE DATA (Sgt. Macaulay Park: SF311)





# **2017 VS. 2018 QUALITY OF LIFE DATA (SF311) - needs edit or delete**

#### Needles Reports

San Francisco (2950 vs. 6354) saw a 115 percent increase.

Lower Polk (38 vs. 38) saw a zero increase.

#### Feces

San Francisco (13174 vs. 20922) saw a <u>58.8</u> percent increase.

Lower Polk (220 vs. 240) saw only a 9 percent increase.

#### Graffiti

San Francisco (56491 vs. 72714) saw a <u>28.7%</u> increase.

Lower Polk (897 vs. 459) saw a 48.8 percent decrease.

Office of Economic and Workforce Development Residents and Mayor's Office of Businesses of the Housing and Lower Polk Community Community Development SF Department of Public Works Middle Polk CBD Steering Committee **OUR PARTNERS** SF Human Services Lower Polk Neighbors Agency UC Hastings College of La Voz Latina (THC) the Law Bar Association of San SF Apartment Association . Francisco