File No. 191199

Committee Item No. 5 Board Item No.

Date _____

COMMITTEE/BOARD OF SUPERVISORS

AGENDA PACKET CONTENTS LIST

Committee: Rules Committee

Date December 2, 2019

Board of Supervisors Meeting

Cmte Board

| | | · · · |
|--------------|-----------|--|
| | | Motion |
| \square | | Resolution |
| | | Ordinance |
| | \square | Legislative Digest |
| | | Budget and Legislative Analyst Report |
| | | Youth Commission Report |
| | | Introduction Form |
| \mathbf{X} | | Department/Agency Cover Letter and/or Report |
| | | Memorandum of Understanding (MOU) |
| | | Grant Information Form |
| | | Grant Budget |
| | | Subcontract Budget |
| | | Contract/Agreement |
| | | Form 126 - Ethics Commission |
| | | Award Letter |
| X | | Application |
| \times | | Form 700 |
| \mathbf{X} | | Vacancy Notice |
| \ge | | Information Sheet |
| | | Public Correspondence |
| | | |

(Use back side if additional space is needed) OTHER

| | · · · · · · · · · · · · · · · · · · · |
|--|---------------------------------------|
| | |
| | × |
| | · |
| | |

| Completed by: _ | Victor Young | Date | Nov. 26, 2019 |
|-----------------|--------------|------|---------------|
| Completed by: | • | Date | |

Assessment Appeals Board City and County of San Francisco (415) 554-6778 Fax (415) 554-6775



City Hall, Room 405 1 Dr. Carlton B. Goodlett Place San Francisco, CA 94102-4697

| Complete and return this original Application to the Assessment Appeals Board | |
|---|----------|
| Application for Appointment to: (Please circle one) Board 2 Board 2 Board 3 Board 1 or Board 1 Alternate or Board 2 Alternate or Board 3 Alternate | |
| Enter your name, mailing address and daytime telephone number in the spaces provided. Because this form is a document ava for public review, you may list your business/office address, telephone number and e-mail address in lieu of your home address other personal contact information. | |
| Do you authorize release of your private/personal information? | |
| Name:OHN LEE Home Address: | |
| City: SAN FRANCISCO State: CA Zip code: 94121 | • |
| Business Address: 1699 VAN NESS AUT City: SANTAMUSTAState: CA Zip Code: 9410 | 29 |
| lome Phone: Work Phone: Fax #: | |
| Pager #: E-Mail Address: | |
| re you a United States citizen, or a resident alien who is eligible for and has applied for citizenship? 🖂 Yes 🗌 I | No |
| Have you ever been convicted of a felony in this state, or convicted of any offense which, if committed in this state, would be a felony? Yes XNo (If yes, please attach a statement describing the offense(s) for which you have been convicted, the date of the conviction(s), and the court(s) that convicted you.) | |
| Pursuant to Ordinance No. 393-98 the following qualifications are required: | • |
| A person shall not be eligible for nomination for membership on an assessment appeals board unless he or she has a minimum of five years' professional experience in this state as one of the following: (1) certified public accountant or public accountant; (2) licensed real estate broker; (3) attorney; or (4) property appraiser accredited by nationally recognized professional organization, or property appraiser certified by either the Office of Real Estate Appraiser or by the State Board of Equalization. Documentation of qualifying experience must be submitted with thi application form. This requirement does not apply to incumbent board members nominated for appointment to their same seats. | is j |
| lease state your qualifications: <u>REAL ESTATE BROKER, ASSESS (MENT APPEAR</u> BOARD METYBER SINCRE 2013 | S |
| lease state your business and/or professional experience: <u>REAL ESTATE Brooker SINCE</u> | |
| CCUPATION: REAL ESTATE BYCOLLET Education: MRA - UC BETHELEY | |
| ivic Activities: PRESIDENT OF SF ARGOLATION of REALTON, CHINESE REAL ESTATE ARD | CIAL |
| thnicity (optional): ASIAN Sex (optional): MIM DF | |
| ther Personal Information (optional) | |
| Yes No Evening meetings? Yes No Evening meetings? Yes No evening meetings? Yes No evening meetings? Yes No evenings a week? Yes aver you attended an Assessment Appeals Board meeting? Yes No | |
| Appearance before the <i>RULES COMMITTEE</i> is a requirement before any appointment can be made. Please Note: Your application will be retained for one yeaf. | <u> </u> |
| ate: 7/19/2019 Applicant's Signature JUNU, VU | |
| or Office Use Only: Appointed to Board #: Seat #: Term Expires: Revised July 20 | 13 |
| | .0 |

CALIFORNIA FORM 700 FAIR POLITICAL PRACTICES COMMISSION A PUBLIC DOCUMENT

STATEMENT OF ECONOMIC INTERESTS

COVER PAGE

| Date Initial | Filing |
|--------------|--------|
| Receive | ed |
| Official Use | Only |

E-Filed 03/10/2019 22:29:14 Filing ID: 177662526

| NAME OF FILER | (LAST) | (FIRST) | (MIDDLE) |
|---|--|--|--|
| Lee, John M. | | | |
| . Office, Agency, or | r Court | | |
| Agency Name (Do not | use acronyms) | | ······································ |
| City and County c | ······································ | · · · · · · · · · · · · · · · · · · · | ······································ |
| Division, Board, Departm | nent, District, if applicable | Your Position | |
| Assessment Appeal | s Board | Meinber | |
| ► If filing for multiple po | sitions, list below or on an attachment. (Do no | ot use acronyms) | |
| Agency: | | Position: | - <u>F</u> |
| 2. Jurisdiction of O | ffice (Check at least one box) | | |
| State | | Judge or Court Commissioner (S | tatewide Jurisdiction) |
| Multi-County | | County of <u>San Francisco</u> | |
| X City of San Fr | rancisco | Other | |
| 3. Type of Statemer | וֹ t (Check at least one box) | aan da Wilayaan da Silihan ay da Biliyeyaan 1000 ilayaa mada da ay maana da da ay ahaa ahaa da da ay ahaa ahaa | an ta anna an an Anna a |
| X Annual: The period | covered is January 1, 2018, through | Leaving Office: Date Left | |
| December -or- | 31, 2018 | | one circle) |
| The period | d covered is/, through | O The period covered is Jar of | nuary 1, 2018, through the date |
| | er 31, 2018 | leaving office. | , through the date |
| ☐ Assuming Office: | Date assumed// | of leaving office. | |
| Candidate:Date of E | Election and office sough | it, if different than Part 1: | |
| 4. Schedule Summa | ry (must complete) | on of names including this second name | 16 |
| Schedules attache | | per of pages including this cover page | Je |
| | | | |
| Schedule A-1 | | X Schodula C Income Loone & Pusi | neen Positions pohodulo attached |
| | Investments - schedule attached | Schedule C - Income, Loans, & Busi | |
| X Schedule A-2 | | Schedule D - Income - Gifts - sched | dule attached |
| X Schedule A-2 | Investments – schedule attached Investments – schedule attached | | dule attached |
| Schedule A-2 · | Investments – schedule attached Investments – schedule attached Real Property – schedule attached | Schedule D - Income - Gifts - sched | dule attached |
| Schedule A-2 · | Investments – schedule attached Investments – schedule attached | Schedule D - Income - Gifts - sched | dule attached |
| Schedule A-2 · Schedule B - / -or- None - No repo 5. Verification MAILING ADDRESS | Investments – schedule attached Investments – schedule attached Real Property – schedule attached Drtable interests on any schedule | Schedule D - Income – Gifts – sched Schedule E - Income – Gifts – Trave | dule attached |
| Schedule A-2 · Schedule B - / -or- None - No repo 5. Verification MAILING ADDRESS | Investments – schedule attached Investments – schedule attached Real Property – schedule attached Ortable interests on any schedule | Schedule D - Income – Gifts – sched Schedule E - Income – Gifts – Trave STATE | dule attached Il Payments – schedule attached ZIP CODE |
| Schedule A-2 · Schedule B - / -or- None - No repo 5. Verification MAILING ADDRESS | Investments – schedule attached Investments – schedule attached Real Property – schedule attached Drtable interests on any schedule STREET Recommended - Public Document) | Schedule D - Income – Gifts – sched Schedule E - Income – Gifts – Trave | dule attached |
| Schedule A-2 Schedule B - I Schedule B - I Or- None - No repo S. Verification MAILING ADDRESS (Business or Agency Address | Investments – schedule attached Investments – schedule attached Real Property – schedule attached Drtable interests on any schedule STREET Recommended - Public Document) | Schedule D - Income - Gifts - sched Schedule E - Income - Gifts - Trave TY STATE an Francisco CA | dule attached Il Payments – schedule attached ZIP CODE |
| Schedule A-2 Schedule B - I OT- None - No repo None - No repo NAILING ADDRESS (Business or Agency Address DAYTIME TELEPHONE NUME () I have used all reasonab | Investments – schedule attached Investments – schedule attached Real Property – schedule attached Ortable interests on any schedule STREET Recommended - Public Document) SER | Schedule D - Income – Gifts – sched Schedule E - Income – Gifts – Trave State An Francisco CA E-MAIL ADDRESS Previewed this statement and to the best of my l | dule attached Il Payments – schedule attached ZIP CODE 94109 |
| Schedule A-2 Schedule B - I -Or- None - No report 5. Verification MAILING ADDRESS (Business or Agency Address) DAYTIME TELEPHONE NUME () I have used all reasonable herein and in any attack | Investments – schedule attached Investments – schedule attached Real Property – schedule attached Drtable interests on any schedule STREET Recommended - Public Document) SER | Schedule D - Income – Gifts – sched Schedule E - Income – Gifts – Trave State An Francisco CA E-MAIL ADDRESS Previewed this statement and to the best of my l | dule attached <i>I Payments</i> – schedule attached ZIP CODE 94109 knowledge the information contained |
| Schedule A-2 · Schedule B - / -Or- None - No repo . Verification MAILING ADDRESS (Business or Agency Address DAYTIME TELEPHONE NUME () I have used all reasonat herein and in any attack I certify under penalty | Investments – schedule attached Investments – schedule attached Real Property – schedule attached Drtable interests on any schedule STREET Recommended - Public Document) SER De diligence in preparing this statement. I have ned schedules is true and complete. I acknow of perjury under the laws of the State of C | Schedule D - Income – Gifts – sched Schedule E - Income – Gifts – Trave State A Francisco CA E-MAIL ADDRESS Previewed this statement and to the best of my H ledge this is a public document. alifornia that the foregoing is true and corre | dule attached <i>I Payments</i> – schedule attached ZIP CODE 94109 knowledge the information contained |
| Schedule A-2 Schedule B - I -Or- None - No report 5. Verification MAILING ADDRESS (Business or Agency Address) DAYTIME TELEPHONE NUME () I have used all reasonable herein and in any attack | Investments – schedule attached Investments – schedule attached Real Property – schedule attached Drtable interests on any schedule STREET Recommended - Public Document) SER De diligence in preparing this statement. I have ned schedules is true and complete. I acknow of perjury under the laws of the State of C | Schedule D - Income – Gifts – sched Schedule E - Income – Gifts – Trave Signature John M. Lee | dule attached <i>I Payments</i> – schedule attached ZIP CODE 94109 knowledge the information contained |

060600029-NFH-0029

Comments: _____

SCHEDULE A-1 Investments

CALIFORNIA FORM FAIR POLITICAL PRACTICES COMMISSION Name

Lee, John M.

| Stocks, | Bonds, | and | Other | Interests |
|---------|---------------|--------|----------|-----------|
| (0) | analata latar | ant in | Loop The | m 100/) |

(Ownership Interest is Less Than 10%)

Investments must be itemized.

Do not attach brokerage or financial statements.

| ► NAME OF BUSINESS ENTITY | ► NAME OF BUSINESS ENTITY |
|--|--|
| Oracle | Intel Corporation |
| GENERAL DESCRIPTION OF THIS BUSINESS | GENERAL DESCRIPTION OF THIS BUSINESS |
| Software | Computers |
| FAIR MARKET VALUE | FAIR MARKET VALUE |
| x \$10,000 - \$10,000 x \$10,000 | x \$10,001 - \$100,000 |
| S100,001 - \$1,000,000 | S100,001 - \$1,000,000 |
| NATURE OF INVESTMENT | NATURE OF INVESTMENT |
| (Describe) | (Describe) |
| Partnership O Income Received of \$0 - \$499 O Income Received of \$500 or More (Report on Schedule C) | Partnership O Income Received of \$0 - \$499 O Income Received of \$500 or More (Report on Schedule C). |
| IF APPLICABLE, LIST DATE: | IF APPLICABLE, LIST DATE: |
| <u>/ 18/ 18</u> | <u> </u> |
| ACQUIRED DISPOSED | ACQUIRED DISPOSED |
| ► NAME OF BUSINESS ENTITY | ► NAME OF BUSINESS ENTITY |
| Microsoft | Time Warner |
| GENERAL DESCRIPTION OF THIS BUSINESS | GENERAL DESCRIPTION OF THIS BUSINESS |
| Computers | Entertainment |
| FAIR MARKET VALUE | FAIR MARKET VALUE |
| x \$2,000 - \$10,000 X \$10,001 - \$100,000 | X \$2,000 - \$10,000 S10,001 - \$100,000 |
| S100,001 - \$1,000,000 Over \$1,000,000 | S100,001 - \$1,000,000 Over \$1,000,000 |
| NATURE OF INVESTMENT | NATURE OF INVESTMENT |
| X Stock Other (Describe) | X Stock Other(Describe) |
| Partnership O Income Received of \$0 - \$499 | Partnership O Income Received of \$0 - \$499 |
| O Income Received of \$500 or More (Report on Schedule C) | O Income Received of \$500 or More (Report on Schedule C) |
| IF APPLICABLE, LIST DATE: | IF APPLICABLE, LIST DATE: |
| / /18 / /18 | |
| ACQUIRED DISPOSED | ACQUIRED DISPOSED |
| ► NAME OF BUSINESS ENTITY | ► NAME OF BUSINESS ENTITY |
| LSI Corporation | IBM |
| GENERAL DESCRIPTION OF THIS BUSINESS | GENERAL DESCRIPTION OF THIS BUSINESS |
| Computers | Commuters |
| | |
| FAIR MARKET VALUE | FAIR MARKET VALUE |
| X \$2,000 - \$10,000 \$10,001 - \$100,000 \$100,001 - \$1,000,000 Over \$1,000,000 | ☐ \$2,000 - \$10,000 |
| | |
| NATURE OF INVESTMENT | NATURE OF INVESTMENT |
| X Stock Other (Describe) | X Stock (Describe) |
| Partnership O Income Received of \$0 - \$499 | Partnership O Income Received of \$0 - \$499 |
| O Income Received of \$500 or More (Report on Schedule C) | O Income Received of \$500 or More (Report on Schedule C) |
| IF APPLICABLE, LIST DATE: | IF APPLICABLE, LIST DATE: |
| <u> </u> | <u>1818</u> |
| ACQUIRED DISPOSED | ACQUIRED DISPOSED |
| · · · | |

Comments: _

SCHEDULE A-1 Investments



-PAIR-POLITICAL PRACTICES COMMISSI

Name

Lee, John M.

(Ownership Interest is Less Than 10%)

| Investments | must | ho | itemized | |
|-------------|------|----|----------|--|
| invesiments | musi | иe | nemizeu. | |

Do not attach brokerage or financial statements.

| ► NAME OF BUSINESS ENTITY | ► NAME OF BUSINESS ENTITY |
|--|--|
| Merck | Qualcomm |
| GENERAL DESCRIPTION OF THIS BUSINESS | GENERAL DESCRIPTION OF THIS BUSINESS |
| Pharmaceutical | Computer |
| FAIR MARKET VALUE | FAIR MARKET VALUE |
| \$2,000 - \$10,000 \$10,001 - \$100,000 | \$2,000 - \$10,000 X \$10,001 - \$100,000 |
| S100,001 - \$1,000,000 Over \$1,000,000 | . State Strate S |
| NATURE OF INVESTMENT X Stock Other (Describe) | NATURE OF INVESTMENT |
| Partnership O Income Received of \$0 - \$499 O Income Received of \$500 or More (Report on Sche | Image: Construction of the state of the |
| IF APPLICABLE, LIST DATE: | IF APPLICABLE, LIST DATE: |
| <u> </u> | |
| ACQUIRED DISPOSED | ACQUIRED DISPOSED |
| ► NAME OF BUSINESS ENTITY | ► NAME OF BUSINESS ENTITY |
| Times Warner Cable | Bank of America |
| GENERAL DESCRIPTION OF THIS BUSINESS | GENERAL DESCRIPTION OF THIS BUSINESS |
| Cable | Banking |
| FAIR MARKET VALUE | FAIR MARKET VALUE |
| X \$2,000 - \$10,000 S \$10,001 - \$100,000 | X \$2,000 - \$10,000 S10,001 - \$100,000 |
| State \$1,000,000 State \$1,000,000 State \$1,000,000 | S100,001 - \$1,000,000 |
| NATURE OF INVESTMENT | NATURE OF INVESTMENT |
| X Stock Other (Describe) | _ X Stock Other(Describe) |
| Partnership O Income Received of \$0 - \$499 | Partnership O Income Received of \$0 - \$499 |
| O Income Received of \$500 or More (Report on Sche | edule C) O Income Received of \$500 or More (Report on Schedule C) |
| IF APPLICABLE, LIST DATE: | IF APPLICABLE, LIST DATE: |
| / /18 / /18 | / / 18 / / 18 |
| ACQUIRED DISPOSED | ACQUIRED DISPOSED |
| | |
| ► NAME OF BUSINESS ENTITY | ► NAME OF BUSINESS ENTITY |
| GENERAL DESCRIPTION OF THIS BUSINESS | GENERAL DESCRIPTION OF THIS BUSINESS |
| GENERAL DESCRIPTION OF THIS DUSINESS | GENERAL DESCRIPTION OF THIS BUSINESS |
| | |
| FAIR MARKET VALUE | FAIR MARKET VALUE |
| \$2,000 - \$10,000 \$10,001 - \$100,000 | \$10,000 - \$10,000 \$10,000 |
| \$100,001 - \$1,000,000 Over \$1,000,000 | S100,001 - \$1,000,000 Over \$1,000,000 |
| NATURE OF INVESTMENT | NATURE OF INVESTMENT |
| Stock Other(Describe) | Stock _ Other (Describe) |
| Partnership O Income Received of \$0 - \$499 | Partnership O Income Received of \$0 - \$499 |
| O Income Received of \$500 or More (Report on Schu | edule C) O Income Received of \$500 or More (Report on Schedule C) |
| IF APPLICABLE, LIST DATE: | IF APPLICABLE, LIST DATE: |
| <u> </u> | //// <u>//18</u> ////18 |
| ACQUIRED DISPOSED | ACQUIRED DISPOSED |
| | •. |

FPPC Form 700 (2018/2019) Sch. A-1 FPPC Advice Email: advice@fppc.ca.gov FPPC Toll-Free Helpline: 866/275-3772 www.fppc.ca.gov

SCHEDULE A-2 Investments, Income, and Assets of Business Entities/Trusts (Ownership Interest is 10% or Greater)



Lee, John M.

| ► 1. BUSINESS ENTITY OR TRUST | ► 1. BUSINESS ENTITY OR TRUST |
|---|--|
| John M Lee and Lily T Lee Revocable Trust | SkyHigh Enterprises, Inc |
| Name | Name |
| San Francisco, CA 94109 Address (Business Address Acceptable) | San Francisco, CA 94129 Address (Business Address Acceptable) |
| Check one | Check one |
| Trust, go to 2 | Trust, go to 2 X Business Entity, complete the box, then go to 2 |
| GENERAL DESCRIPTION OF THIS BUSINESS | GENERAL DESCRIPTION OF THIS BUSINESS |
| · | Investments |
| FAIR MARKET VALUE IF APPLICABLE, LIST DATE: \$0 - \$1,999 /_/18 \$2,000 - \$10,000 /_/18 \$10,001 - \$100,000 ACQUIRED DISPOSED | FAIR MARKET VALUE IF APPLICABLE, LIST DATE: X \$0 - \$1,999 /_/18 \$2,000 - \$10,000 /_/18 \$10,001 - \$100,000 ACQUIRED DISPOSED |
| □ \$100,001 - \$1,000,000 □ Over \$1,000,000 | □ \$100,001 - \$1,000,000 □ Over \$1,000,000 |
| NATURE OF INVESTMENT | NATURE OF INVESTMENT |
| YOUR BUSINESS POSITION | YOUR BUSINESS POSITION SkyHigh Enterprises, Inc. |
| 2. IDENTIFY THE GROSS INCOME RECEIVED (INCLUDE YOUR PRO RATA SHARE OF THE GROSS INCOME <u>TO</u> THE ENTITY/TRUST) | ▶ 2. IDENTIFY THE GROSS INCOME RECEIVED (INCLUDE YOUR PRO RATA SHARE OF THE GROSS INCOME <u>TO</u> THE ENTITY/TRUST) |
| \$0 - \$499 \$10,001 - \$100,000 \$500 - \$1,000 X \$1,001 - \$10,000 \$1,001 - \$10,000 | X \$0 - \$499 \$10,001 - \$100,000 \$500 - \$1,000 OVER \$100,000 \$1,001 - \$10,000 |
| 3. LIST THE NAME OF EACH REPORTABLE SINGLE SOURCE OF INCOME OF \$10,000 OR MORE (Attach a separate sheet if necessary.) None or X Names listed below Matthew Schlachtman | 3. LIST THE NAME OF EACH REPORTABLE SINGLE SOURCE OF INCOME OF \$10,000 OR MORE (Attach a separate sheet if necessary) X None or Names listed below |
| Alice Sun | |
| Sarah Arnott | |
| 4. INVESTMENTS AND INTERESTS IN REAL PROPERTY HELD OR LEASED BY THE BUSINESS ENTITY OR TRUST | ▶ 4. INVESTMENTS AND INTERESTS IN REAL PROPERTY HELD OR LEASED <u>BY</u> THE BUSINESS ENTITY OR TRUST |
| Check one box: | Check one box: |
| INVESTMENT INVESTMENT INVESTMENT | |
| | |
| Name of Business Entity, if Investment, <u>or</u> Assessor's Parcel Number or Street Address of Real Property | Name of Business Entity, if Investment, <u>or</u> Assessor's Parcel Number or Street Address of Real Property |
| Rental Property Description of Business Activity <u>or</u> | Description of Business Activity or |
| City or Other Precise Location of Real Property | City or Other Precise Location of Real Property |
| FAIR MARKET VALUE IF APPLICABLE, LIST DATE: \$2,000 - \$10,000 | FAIR MARKET VALUE IF APPLICABLE, LIST DATE: \$2,000 - \$10,000 \$10,001 - \$100,000 \$10,001 - \$1,000,000 //18 \$10,001 - \$1,000,000 ACQUIRED |
| X Over \$1,000,000 | Over \$1,000,000 |
| NATURE OF INTEREST | NATURE OF INTEREST |
| Leasehold Other | Leasehold Other |
| Check box if additional schedules reporting investments or real property are attached | Check box if additional schedules reporting investments or real property are attached |
| Comments: | FPPC Form 700 (2018/2019) Sch. A-2 FPPC Advice Email: advice@fppc.ca.gov FPPC Toll-Free Helpline:866/275-3772 www.fppc.ca.gov |




Lee, John M.

(Ownership Interest is 10% or Greater)

| ► 1. BUSINESS ENTITY OR TRUST | ► 1. BUSINESS ENTITY OR TRUST |
|---|--|
| John M Lee and Lily T Lee Revocable Trust (CONTINUATION) | |
| Name . | Name |
| Address (Business Address Acceptable) | Address (Business Address Acceptable) |
| | |
| Trust, go to 2 Business Entity, complete the box, then go to 2 | Trust, go to 2 Business Entity, complete the box, then go to 2 |
| GENERAL DESCRIPTION OF THIS BUSINESS | GENERAL DESCRIPTION OF THIS BUSINESS |
| FAIR MARKET VALUE IF APPLICABLE, LIST DATE: | FAIR MARKET VALUE IF APPLICABLE, LIST DATE: |
| \$0 - \$1,999 \$2,000 - \$10,000 \$2,000 - \$10,000 | \$0 - \$1,999 \$2,000 - \$10,000 |
| \$10,001 - \$100,000 ACQUIRED DISPOSED | \$10,001 - \$100,000 ACQUIRED DISPOSED |
| S100,001 - \$1,000,000 | Store \$1,000,000 Store \$1,000,000 |
| NATURE OF INVESTMENT | |
| Partnership Sole Proprietorship Other | Partnership Sole Proprietorship Other |
| YOUR BUSINESS POSITION | YOUR BUSINESS POSITION |
| 2. IDENTIFY THE GROSS INCOME RECEIVED (INCLUDE YOUR PRO RATA SHARE OF THE GROSS INCOME TO THE ENTITY/TRUST) | 2. IDENTIFY THE GROSS INCOME RECEIVED (INCLUDE YOUR PRO RATA SHARE OF THE GROSS INCOME TO THE ENTITY/TRUST) |
| □ \$0 - \$499 □ \$10,001 - \$100,000 | \$0 - \$499 \$10,001 - \$100,000 |
| □ \$500 - \$1,000 □ OVER \$100,000 □ \$1,001 - \$10,000 | S500 - \$1,000 OVER \$100,000 |
| ► 3. LIST THE NAME OF EACH REPORTABLE SINGLE SOURCE OF | ▶ 3. LIST THE NAME OF EACH REPORTABLE SINGLE SOURCE OF |
| INCOME OF \$10,000 OR MORE (Attach a separate sheet if necessary.) None or Names listed below | INCOME OF \$10,000 OR MORE (Attach a separate sheet if necessary.) None or Names listed below |
| | |
| | |
| | |
| ► 4. INVESTMENTS AND INTERESTS IN REAL PROPERTY HELD OR LEASED BY THE BUSINESS ENTITY OR TRUST | 4. INVESTMENTS AND INTERESTS IN REAL PROPERTY HELD OR LEASED BY THE BUSINESS ENTITY OR TRUST |
| Check one box: | Check one box: |
| INVESTMENT X REAL PROPERTY | |
| | |
| Name of Business Entity, if Investment, <u>or</u> Assessor's Parcel Number or Street Address of Real Property | Name of Business Entity, if Investment, <u>or</u> Assessor's Parcel Number or Street Address of Real Property |
| Rental Property | |
| Description of Business Activity <u>or</u> City or Other Precise Location of Real Property | Description of Business Activity <u>or</u> City or Other Precise Location of Real Property |
| FAIR MARKET VALUE IF APPLICABLE, LIST DATE: | FAIR MARKET VALUE IF APPLICABLE, LIST DATE: |
| \$2,000 - \$10,000 \$10,001 - \$100,000 \$10,001 - \$100,000 | \$2,000 - \$10,000 \$10,001 - \$100,000 \$10,001 - \$100,000 |
| X \$1,000,000 ACQUIRED DISPOSED Over \$1,000,000 | \$100,001 - \$1,000,000 ACQUIRED DISPOSED Over \$1,000,000 Over \$1,000,000 Over \$1,000,000 |
| NATURE OF INTEREST | NATURE OF INTEREST |
| X Property Ownership/Deed of Trust Stock Partnership | Property Ownership/Deed of Trust Stock Partnership |
| Leasehold Other | Leasehold Other |
| Check box if additional schedules reporting investments or real property are attached | Check box if additional schedules reporting investments or real property are attached |
| Comments: | FPPC Form 700 (2018/2019) Sch. A-2 FPPC Advice Email: advice@fppc.ca.gov |


FPPC Toll-Free Helpline: 866/275-3772 www.fppc.ca.gov



(Ownership Interest is 10% or Greater)

| rust (CONTINUATION) | |
|--|--|
| | Nane |
| ddress (Business Address Acceptable) | Address (Business Address Acceptable) |
| Check one Trust, go to 2 Business Entity, complete the box, then go to | Check one |
| SENERAL DESCRIPTION OF THIS BUSINESS | GENERAL DESCRIPTION OF THIS BUSINESS |
| AIR MARKET VALUE IF APPLICABLE, LIST DATE: | FAIR MARKET VALUE IF APPLICABLE, LIST DATE: |
| \$0 - \$1,999 \$2 000 - \$10 000 / / 18 / / 18 | \$0 - \$1,999 \$2 000 - \$10,000 \$2 000 - \$10,0000 \$10,0000 \$10,0000 \$10,0000 \$10,0000 \$10,0000 \$10,0000 \$ |
| \$2,000 - \$10,000 | \$2,000 - \$10,000 IO \$10,001 - \$100,000 ACQUIRED DISPOSED |
| \$100,001 - \$1,000,000 | \$100,001 - \$1,000,000 |
| Over \$1,000,000 | Over \$1,000,000 |
| ATURE OF INVESTMENT Partnership Sole Proprietorship | NATURE OF INVESTMEN I |
| DUR BUSINESS POSITION | YOUR BUSINESS POSITION |
| 2. IDENTIFY THE GROSS INCOME RECEIVED (INCLUDE YOUR PRO RA | |
| SHARE OF THE GROSS INCOME <u>TO</u> THE ENTITY/TRUST) | SHARE OF THE GROSS INCOME <u>TO</u> THE ENTITY/TRUST) |
| \$0 - \$499\$10,001 - \$100,000 | \$0 - \$499 \$10,001 - \$100,000 \$500 - \$1,000 OVER \$100,000 |
| 」\$500 - \$1,000 | \$1,001 - \$10,000 |
| 3. LIST THE NAME OF EACH REPORTABLE SINGLE SOURCE OF | ▶ 3. LIST THE NAME OF EACH REPORTABLE SINGLE SOURCE OF |
| INCOME OF \$10,000 OR MORE (Attach a separate sheet if necessary.) | INCOME OF \$10,000 OR MORE (Attach a separate sheet if necessary.) |
| None or Names listed below | None or Names listed below |
| | |
| · | |
| | |
| | |
| | ► 4. INVESTMENTS AND INTERESTS IN REAL PROPERTY HELD OR |
| LEASED BY THE BUSINESS ENTITY OR TRUST | LEASED BY THE BUSINESS ENTITY OR TRUST |
| LEASED BY THE BUSINESS ENTITY OR TRUST | LEASED BY THE BUSINESS ENTITY OR TRUST Check one box: |
| 4. INVESTMENTS AND INTERESTS IN REAL PROPERTY HELD OR LEASED BY THE BUSINESS ENTITY OR TRUST Check one box: INVESTMENT INVESTMENT | LEASED BY THE BUSINESS ENTITY OR TRUST |
| LEASED BY THE BUSINESS ENTITY OR TRUST Check one box: INVESTMENT X REAL PROPERTY | LEASED BY THE BUSINESS ENTITY OR TRUST Check one box: INVESTMENT REAL PROPERTY |
| LEASED BY THE BUSINESS ENTITY OR TRUST Check one box: INVESTMENT INV | LEASED BY THE BUSINESS ENTITY OR TRUST Check one box: |
| LEASED BY THE BUSINESS ENTITY OR TRUST iheck one box: INVESTMENT INV | LEASED BY THE BUSINESS ENTITY OR TRUST Check one box: INVESTMENT REAL PROPERTY Name of Business Entity, if Investment, or Assessor's Parcel Number or Street Address of Real Property |
| LEASED BY THE BUSINESS ENTITY OR TRUST Theck one box: INVESTMENT INV | LEASED BY THE BUSINESS ENTITY OR TRUST Check one box: INVESTMENT REAL PROPERTY Name of Business Entity, if Investment, or |
| LEASED BY THE BUSINESS ENTITY OR TRUST Check one box: INVESTMENT INV | LEASED BY THE BUSINESS ENTITY OR TRUST Check one box: INVESTMENT REAL PROPERTY Name of Business Entity, if Investment, or Assessor's Parcel Number or Street Address of Real Property Description of Business Activity or City or Other Precise Location of Real Property |
| LEASED BY THE BUSINESS ENTITY OR TRUST Check one box: INVESTMENT INVESTMENT INVESTMENT INVESTMENT INVESTMENT INVESTMENT Investment, or REAL PROPERTY Iame of Business Entity, if Investment, or sessor's Parcel Number or Street Address of Real Property ental Property Image: Session of Business Activity or Pescription of Business Activity or Image: Session of Real Property AIR MARKET VALUE IF APPLICABLE, LIST DATE: 1 \$2,000 - \$10,000 Image: Session of | LEASED BY THE BUSINESS ENTITY OR TRUST Check one box: INVESTMENT REAL PROPERTY Name of Business Entity, if Investment, or Assessor's Parcel Number or Street Address of Real Property Description of Business Activity or City or Other Precise Location of Real Property FAIR MARKET VALUE IF APPLICABLE, LIST DATE: \$2,000 - \$10,000 |
| LEASED BY THE BUSINESS ENTITY OR TRUST Theck one box: INVESTMENT INVESTMENT INVESTMENT Image: Real PROPERTY ame of Business Entity, if Investment, or ssessor's Parcel Number or Street Address of Real Property ental Property escription of Business Activity or ity or Other Precise Location of Real Property AIR MARKET VALUE IF APPLICABLE, LIST DATE: \$2,000 - \$10,000 18 \$10,001 - \$100,000 18 | LEASED BY THE BUSINESS ENTITY OR TRUST Check one box: INVESTMENT REAL PROPERTY Name of Business Entity, if Investment, or Assessor's Parcel Number or Street Address of Real Property Description of Business Activity or City or Other Precise Location of Real Property FAIR MARKET VALUE IF APPLICABLE, LIST DATE: \$2,000 - \$10,000 /18 \$10,001 - \$100,000 /18 |
| LEASED BY THE BUSINESS ENTITY OR TRUST Check one box: INVESTMENT INVESTMENT INVESTMENT INVESTMENT ame of Business Entity, if Investment, or ssessor's Parcel Number or Street Address of Real Property ental Property rescription of Business Activity or ity or Other Precise Location of Real Property AIR MARKET VALUE IF APPLICABLE, LIST DATE: \$2,000 - \$10,000 //18 //18 \$100,001 - \$1,000,000 ACQUIRED DISPOSED | LEASED BY THE BUSINESS ENTITY OR TRUST Check one box: INVESTMENT REAL PROPERTY Name of Business Entity, if Investment, or Assessor's Parcel Number or Street Address of Real Property Description of Business Activity or City or Other Precise Location of Real Property FAIR MARKET VALUE IF APPLICABLE, LIST DATE: \$2,000 - \$10,000 |
| LEASED BY THE BUSINESS ENTITY OR TRUST Check one box: INVESTMENT INVESTMENT INVESTMENT INVESTMENT REAL PROPERTY lame of Business Entity, if Investment, or ssessor's Parcel Number or Street Address of Real Property eental Property vescription of Business Activity or ity or Other Precise Location of Real Property AIR MARKET VALUE IF APPLICABLE, LIST DATE: \$2,000 - \$10,000 _//18 \$100,001 - \$1,000,000 _//18 \$100,001 - \$1,000,000 ACQUIRED DISPOSED | LEASED BY THE BUSINESS ENTITY OR TRUST Check one box: INVESTMENT REAL PROPERTY Name of Business Entity, if Investment, or Assessor's Parcel Number or Street Address of Real Property Description of Business Activity or City or Other Precise Location of Real Property FAIR MARKET VALUE IF APPLICABLE, LIST DATE: \$2,000 - \$10,000 18 \$100,001 - \$1000,000 ACQUIRED DISPOSED Over \$1,000,000 |
| LEASED BY THE BUSINESS ENTITY OR TRUST heck one box: INVESTMENT INVESTMENT INVESTMENT INVESTMENT arme of Business Entity, if Investment, or ssessor's Parcel Number or Street Address of Real Property ental Property escription of Business Activity or ity or Other Precise Location of Real Property AIR MARKET VALUE IF APPLICABLE, LIST DATE: \$2,000 - \$10,000 / | LEASED BY THE BUSINESS ENTITY OR TRUST Check one box: INVESTMENT REAL PROPERTY Name of Business Entity, if Investment, or Assessor's Parcel Number or Street Address of Real Property Description of Business Activity or City or Other Precise Location of Real Property FAIR MARKET VALUE IF APPLICABLE, LIST DATE: \$2,000 - \$10,000 //18 \$100,001 - \$1000,000 ACQUIRED Disposed Over \$1,000,000 NATURE OF INTEREST Image: Colspan="2">Image: Colspan="2">Image: Colspan="2">Image: Colspan="2">Image: Colspan="2">Image: Colspan="2">Image: Colspan="2">Colspan="2">Image: Colspan="2">Colspan="2">Image: Colspan="2">Image: Colspan="2" Particity Image: Colspan="2" Image: Colspan="2" Image: Colspan="2" Image: Colspan="2" Image: Colspan="2" Image: Colspa |
| LEASED BY THE BUSINESS ENTITY OR TRUST Theck one box: INVESTMENT INVESTMENT INVESTMENT INVESTMENT ame of Business Entity, if Investment, or ssessor's Parcel Number or Street Address of Real Property ental Property escription of Business Activity or ity or Other Precise Location of Real Property AIR MARKET VALUE IF APPLICABLE, LIST DATE: \$2,000 - \$10,000 _/ | LEASED BY THE BUSINESS ENTITY OR TRUST Check one box: INVESTMENT REAL PROPERTY Name of Business Entity, if Investment, or Assessor's Parcel Number or Street Address of Real Property Description of Business Activity or City or Other Precise Location of Real Property FAIR MARKET VALUE IF APPLICABLE, LIST DATE: \$2,000 - \$10,000 \$10,001 - \$100,000 \$100,001 - \$1,000,000 ACQUIRED DISPOSED Over \$1,000,000 |

FPPC Advice Email: advice@fppc.ca.gov FPPC Toll-Free Helpline:866/275-3772 www.fppc.ca.gov



(Ownership Interest is 10% or Greater)

| ► 1. BUSINESS ENTITY OR TRUST | ► 1. BUSINESS ENTITY OR TRUST |
|---|---|
| John M Lee and Lily T Lee Revocable Trust(CONTINUATION) | |
| Name | Name |
| Address (Business Address Acceptable) | Address (Business Address Acceptable) |
| Check one | Check one |
| GENERAL DESCRIPTION OF THIS BUSINESS | GENERAL DESCRIPTION OF THIS BUSINESS |
| FAIR MARKET VALUE IF APPLICABLE, LIST DATE: \$0 - \$1,999 /18 \$10,000 /18 \$10,001 - \$100,000 ACQUIRED DISPOSED /18 Over \$1,000,000 | FAIR MARKET VALUE IF APPLICABLE, LIST DATE: \$0 - \$1,999 /_/18 \$2,000 - \$10,000 /_/18 \$10,001 - \$100,000 ACQUIRED \$100,001 - \$1,000,000 Over \$1,000,000 |
| NATURE OF INVESTMENT Partnership Sole Proprietorship Other Other YOUR BUSINESS POSITION | NATURE OF INVESTMENT Partnership Sole Proprietorship Other YOUR BUSINESS POSITION |
| | |
| 2. IDENTIFY THE GROSS INCOME RECEIVED (INCLUDE YOUR PRO RATA SHARE OF THE GROSS INCOME <u>TO</u> THE ENTITY/TRUST) | 2. IDENTIFY THE GROSS INCOME RECEIVED (INCLUDE YOUR PRO RATA SHARE OF THE GROSS INCOME <u>TO</u> THE ENTITY/TRUST) |
| \$0 - \$499 \$10,001 - \$100,000 \$500 - \$1,000 OVER \$100,000 \$1,001 - \$10,000 | \$0 - \$499 \$10,001 - \$100,000 \$500 - \$1,000 OVER \$100,000 \$1,001 - \$10,000 \$1,001 - \$10,000 |
| 3. LIST THE NAME OF EACH REPORTABLE SINGLE SOURCE OF INCOME OF \$10,000 OR MORE (Attach a separate sheet if necessary.) None or Names listed below | 3. LIST THE NAME OF EACH REPORTABLE SINGLE SOURCE OF INCOME OF \$10,000 OR MORE (Attach a separate sheet if necessary.) None or Names listed below |
| | · · · · · · · · · · · · · · · · · · · |
| | |
| | |
| ► 4. INVESTMENTS AND INTERESTS IN REAL PROPERTY HELD OR LEASED BY THE BUSINESS ENTITY OR TRUST | 4. INVESTMENTS AND INTERESTS IN REAL PROPERTY HELD OR LEASED BY THE BUSINESS ENTITY OR TRUST |
| Check one box: | Check one box: |
| | |
| Name of Business Entity, if Investment, <u>or</u> Assessor's Parcel Number or Street Address of Real Property | Name of Business Entity, if Investment, <u>or</u> Assessor's Parcel Number or Street Address of Real Property |
| Rental Property Description of Business Activity <u>or</u> City or Other Precise Location of Real Property | Description of Business Activity <u>or</u> City or Other Precise Location of Real Property |
| FAIR MARKET VALUE IF APPLICABLE, LIST DATE: \$2,000 - \$10,000 18 \$10,001 - \$100,000 118 \$100,001 - \$1,000,000 ACQUIRED DISPOSED X Over \$1,000,000 | FAIR MARKET VALUE IF APPLICABLE, LIST DATE: \$2,000 - \$10,000 _//18 \$10,001 - \$100,000 _//18 \$100,001 - \$1,000,000 ACQUIRED Over \$1,000,000 DISPOSED |
| NATURE OF INTEREST X Property Ownership/Deed of Trust Stock Partnership | NATURE OF INTEREST |
| Leasehold | Leasehold Other |
| Yrs. remaining Check box if additional schedules reporting investments or real property are attached | Yrs, remaining Check box if additional schedules reporting investments or real property are attached |
| Comments: | FPPC Form 700 (2018/2019) Sch. A-2 FPPC Advice Email: advice@fppc.ca.gov FPPC Toll-Free Helpline:866/275-3772 www.fppc.ca.gov |

060600029-NFH-0029

SCHEDULE A-2 Investments, Income, and Assets of Business Entities/Trusts




(Ownership Interest is 10% or Greater)

Lee, John M.

Name

| ► 1. BUSINESS ENTITY OR TRUST | ► 1. BUSINESS ENTITY OR TRUST |
|--|--|
| John M Lee and Lily T Lee Revocable | |
| Trust (CONTINUATION) Name | Name |
| Address (Business Address Acceptable) | Address (Business Address Acceptable) |
| Check one | Check one |
| Trust, go to 2 Business Entity, complete the box, then go to 2 | Trust, go to 2 Business Entity, complete the box, then go to 2 |
| GENERAL DESCRIPTION OF THIS BUSINESS | GENERAL DESCRIPTION OF THIS BUSINESS |
| · · · · · · · · · · · · · · · · · · · | |
| FAIR MARKET VALUE IF APPLICABLE, LIST DATE: | FAIR MARKET VALUE IF APPLICABLE, LIST DATE: |
| \$0 - \$1,999 \$2 000 - \$10 000 \$2 000 - \$10 000 \$2 000 - \$10 000 | □ \$0 - \$1,999 □ \$2 000 - \$10 000 / /18 / /18 |
| \$2,000 - \$10,000 \$10,000 \$10,001 - \$100,000 ACQUIRED DISPOSED | \$10,000 |
| \$100,001 - \$100,000 \$100,000 | Store 2 \$10,001 - \$1,000,000 |
| Over \$1,000,000 | Over \$1,000,000 |
| NATURE OF INVESTMENT | NATURE OF INVESTMENT |
| Partnership Sole Proprietorship Other | Partnership Sole Proprietorship Other |
| YOUR BUSINESS POSITION | YOUR BUSINESS POSITION |
| ▶ 2. IDENTIFY THE GROSS INCOME RECEIVED (INCLUDE YOUR PRO RATA | ► 2. IDENTIFY THE GROSS INCOME RECEIVED (INCLUDE YOUR PRO RATA |
| SHARE OF THE GROSS INCOME TO THE ENTITY/TRUST) | SHARE OF THE GROSS INCOME <u>TO</u> THE ENTITY/TRUST) |
| \$0 - \$499 \$10,001 - \$100,000 | \$0 - \$499 \$10,000 - \$100,000 \$500 - \$1,000 \$000 \$100,000 |
| L \$500 - \$1,000 OVER \$100,000 | ↓ ↓ \$500 - \$1,000 |
| ➤ 3. LIST THE NAME OF EACH REPORTABLE SINGLE SOURCE OF | ► 3. LIST THE NAME OF EACH REPORTABLE SINGLE SOURCE OF |
| INCOME OF \$10,000 OR MORE (Attach a separate sheet if necessary.) | INCOME OF \$10,000 OR MORE (Attach a separate sheet if necessary.) |
| None or Names listed below | None or Names listed below |
| • | · · · · · · · · · · · · · · · · · · · |
| | |
| | |
| 4. INVESTMENTS AND INTERESTS IN REAL PROPERTY HELD OR LEASED BY THE BUSINESS ENTITY OR TRUST | 4. INVESTMENTS AND INTERESTS IN REAL PROPERTY HELD OR LEASED BY THE BUSINESS ENTITY OR TRUST |
| Check one box: | Check one box: |
| | |
| , , , , , , , , , , , , , , , , , , , | |
| Name of Business Entity, if Investment, <u>or</u> | Name of Business Entity, if Investment, <u>or</u> |
| Assessor's Parcel Number or Street Address of Real Property | Assessor's Parcel Number or Street Address of Real Property |
| Rental Property | |
| Description of Business Activity <u>or</u> City or Other Precise Location of Real Property | Description of Business Activity <u>or</u> City or Other Precise Location of Real Property |
| FAIR MARKET VALUE | FAIR MARKET VALUE IF APPLICABLE, LIST DATE: |
| \$2,000 - \$10,000 | \$2,000 - \$10,000 19 |
| | $ \begin{array}{ c c c c c c c c c c c c c c c c c c c$ |
| X \$1,000,001 - \$1,000,000 ACQUIRED DISPOSED Over \$1,000,000 | \$1,00,001 - \$1,000,000 ACQUIRED DISPOSED Over \$1,000,000 Over \$1,000,000 <t< td=""></t<> |
| NATURE OF INTEREST | |
| X Property Ownership/Deed of Trust Stock Partnership | NATURE OF INTEREST |
| | |
| Leasehold Other | Leasehold Other |
| Check box if additional schedules reporting investments or real property are attached | Check box if additional schedules reporting investments or real property are attached |
| | FPPC Form 700 (2018/2019) Sch. A-2 |
| Comments: | FPPC Form 700 (2018/2019) Sch. A-2 |

SCHEDULE A-2 Investments, Income, and Assets of Business Entities/Trusts (Ownership Interest is 10% or Greater)



Lee, John M.

| > 1. BUSINESS ENTITY OR TRUST John M Lee and Lily T Lee Revocable | ► 1. BUSINESS ENTITY OR TRUST |
|---|---|
| Trust (CONTINUATION) | |
| Name | Name |
| Address (Business Address Acceptable) | Address (Business Address Acceptable) |
| Check one | Check one |
| Trust, go to 2 Business Entity, complete the box, then go to 2 | Trust, go to 2 Business Entity, complete the box, then go to 2 |
| GENERAL DESCRIPTION OF THIS BUSINESS | GENERAL DESCRIPTION OF THIS BUSINESS |
| FAIR MARKET VALUE IF APPLICABLE, LIST DATE: | FAIR MARKET VALUE IF APPLICABLE, LIST DATE: |
| 00 00 00 00 | 0 0 0 0 00 |
| ☐ \$2,000 - \$10,000/ <u>18</u> / <u>18</u> / <u>18</u> / <u>18</u> / | □ \$2,000 - \$10,000 □ \$2,000 - \$10,000 □ \$10,001 - \$100,000 □ ACQUIRED DISPOSED |
| S10,001 - \$1,000,000 | |
| Over \$1,000,000 | Over \$1,000,000 |
| NATURE OF INVESTMENT | NATURE OF INVESTMENT |
| Other | Other |
| YOUR BUSINESS POSITION | YOUR BUSINESS POSITION |
| 2. IDENTIFY THE GROSS INCOME RECEIVED (INCLUDE YOUR PRO RATA SHARE OF THE GROSS INCOME TO THE ENTITY/TRUST) | 2. IDENTIFY THE GROSS INCOME RECEIVED (INCLUDE YOUR PRO RATA SHARE OF THE GROSS INCOME TO THE ENTITY/TRUST) |
| \$0 - \$499 \$10,001 - \$100,000 | \$0 - \$499 \$10,001 - \$100,000 |
| S500 - \$1,000 OVER \$100,000 | \$500 - \$1,000 OVER \$100,000 |
| LJ \$1,001 - \$10,000 | \$1,001 - \$10,000 |
| 3. LIST THE NAME OF EACH REPORTABLE SINGLE SOURCE OF INCOME OF \$10,000 OR MORE (Attach a separate sheet if necessary.) | 3. LIST THE NAME OF EACH REPORTABLE SINGLE SOURCE OF INCOME OF \$10,000 OR MORE (Attach a separate sheet if necessary.) |
| None or Names listed below | None or Names listed below |
| · | |
| | · · · · · · · · · · · · · · · · · · · |
| · | |
| ▶ 4. INVESTMENTS AND INTERESTS IN REAL PROPERTY HELD OR | ▶ 4. INVESTMENTS AND INTERESTS IN REAL PROPERTY HELD OR |
| LEASED BY THE BUSINESS ENTITY OR TRUST | LEASED BY THE BUSINESS ENTITY OR TRUST |
| Check one box: | Check one box: |
| | |
| | |
| Name of Business Entity, if Investment, <u>or</u> Assessor's Parcel Number or Street Address of Real Property | Name of Business Entity, if Investment, <u>or</u> Assessor's Parcel Number or Street Address of Real Property |
| Real Property | |
| Description of Business Activity <u>or</u> City or Other Precise Location of Real Property | Description of Business Activity <u>or</u> City or Other Precise Location of Real Property |
| | |
| FAIR MARKET VALUE IF APPLICABLE, LIST DATE: | FAIR MARKET VALUE IF APPLICABLE, LIST DATE: |
| \$10,001 - \$100,000 <u>/ 18</u> <u>/ 18</u> | \$10,001 - \$100,000 <u>18</u> <u>18</u> |
| \$100,001 - \$1,000,000 ACQUIRED DISPOSED X Over \$1,000,000 | \$100,001 - \$1,000,000 ACQUIRED DISPOSED |
| | |
| NATURE OF INTEREST X Property Ownership/Deed of Trust Stock Partnership | NATURE OF INTEREST |
| | |
| C Leasehold Other | Leasehold Other |
| Check box if additional schedules reporting investments or real property are attached | Check box if additional schedules reporting investments or real property are attached |
| | FPPC Form 700 (2018/2019) Sch. A-2 |
| Comments: | FPPC Advice Email: advice@fppc.ca.gov |

FPPC Advice Email: advice@fppc.ca.gov FPPC Toll-Free Helpline: 866/275-3772 www.fppc.ca.gov

060600029-NFH-0029

SCHEDULE A-2 Investments, Income, and Assets of Business Entities/Trusts



(Ownership Interest is 10% or Greater)

Lee, John M.

| ▶ 1. BUSINESS ENTITY OR TRUST John M Lee and Lily T Lee Revocable Trust (CONTINUATION) | ► 1. BUSINESS ENTITY OR TRUST |
|---|---|
| Name | Name |
| Address (Business Address Acceptable) Check one Trust, go to 2 Business Entity, complete the box, then go to 2 | Address (Business Address Acceptable) Check one Trust, go to 2 Business Entity, complete the box, then go to 2 |
| GENERAL DESCRIPTION OF THIS BUSINESS | GENERAL DESCRIPTION OF THIS BUSINESS |
| FAIR MARKET VALUE IF APPLICABLE, LIST DATE: \$0 - \$1,999 //18 \$2,000 - \$10,000 //18 \$10,001 - \$100,000 ACQUIRED \$100,001 - \$1,000,000 Over \$1,000,000 | FAIR MARKET VALUE IF APPLICABLE, LIST DATE: \$0 - \$1,999 _//18 \$10,001 - \$100,000 _/_/18 \$100,001 - \$1,000,000 _/_/18 Over \$1,000,000 |
| NATURE OF INVESTMENT Partnership Sole Proprietorship Other Other YOUR BUSINESS POSITION | NATURE OF INVESTMENT |
| 2. IDENTIFY THE GROSS INCOME RECEIVED (INCLUDE YOUR PRO RATA SHARE OF THE GROSS INCOME TO THE ENTITY/TRUST) | 2. IDENTIFY THE GROSS INCOME RECEIVED (INCLUDE YOUR PRO RATA SHARE OF THE GROSS INCOME TO THE ENTITY/TRUST) |
| □ \$0 - \$499 □ \$10,001 - \$100,000 □ \$500 - \$1,000 □ OVER \$100,000 □ \$1,001 - \$10,000 | \$0 - \$499 \$10,001 - \$100,000 \$500 - \$1,000 OVER \$100,000 \$1,001 - \$10,000 \$100,000 |
| 3. LIST THE NAME OF EACH REPORTABLE SINGLE SOURCE OF INCOME OF \$10,000 OR MORE (Attach a separate sheet if necessary.) None or Names listed below | 3. LIST THE NAME OF EACH REPORTABLE SINGLE SOURCE OF INCOME OF \$10,000 OR MORE (Attach a separate sheet if necessary) None or Names listed below |
| 4. INVESTMENTS AND INTERESTS IN REAL PROPERTY HELD OR LEASED BY THE BUSINESS ENTITY OR TRUST Check one box: | 4. INVESTMENTS AND INTERESTS IN REAL PROPERTY HELD OR LEASED BY THE BUSINESS ENTITY OR TRUST Check one box: |
| INVESTMENT I REAL PROPERTY | |
| Name of Business Entity, if Investment, <u>or</u> Assessor's Parcel Number or Street Address of Real Property | Name of Business Entity, if Investment, <u>or</u> Assessor's Parcel Number or Street Address of Real Property |
| Real Property Description of Business Activity <u>or</u> City or Other Precise Location of Real Property | Description of Business Activity <u>or</u> City or Other Precise Location of Real Property |
| FAIR MARKET VALUE IF APPLICABLE, LIST DATE: \$2,000 - \$10,000 //18 \$10,001 - \$100,000 /_/18 \$100,001 - \$1,000,000 ACQUIRED DISPOSED | FAIR MARKET VALUE IF APPLICABLE, LIST DATE: \$2,000 - \$10,000 IF APPLICABLE, LIST DATE: \$10,001 - \$100,000 |
| NATURE OF INTEREST | NATURE OF INTEREST |
| Leasehold Other | Leasehold Other |
| X Check box if additional schedules reporting investments or real property are attached | Check box if additional schedules reporting investments or real property are attached |
| Comments: | FPPC Form 700 (2018/2019) Sch. A |



(Ownership Interest is 10% or Greater)

| Lee. | John | Μ. | |
|------|------|----|--|

| > 1. BUSINESS ENTITY OR TRUST John M Lee and Lily T Lee Revocable | ► 1. BUSINESS ENTITY OR TRUST |
|--|---|
| Trust (CONTINUATION) Name | Name |
| Address (Business Address Acceptable) Check one Trust, go to 2 	Business Entity, complete the box, then go to 2 | Address (Business Address Acceptable) Check one |
| GENERAL DESCRIPTION OF THIS BUSINESS | GENERAL DESCRIPTION OF THIS BUSINESS |
| FAIR MARKET VALUE IF APPLICABLE, LIST DATE: \$0 - \$1,999 118 \$2,000 - \$10,000 118 \$10,001 - \$100,000 ACQUIRED \$10,001 - \$1,000,000 Over \$1,000,000 | FAIR MARKET VALUE IF APPLICABLE, LIST DATE: \$0 - \$1,999 /_/18 \$2,000 - \$10,000 /_/18 \$10,001 - \$100,000 ACQUIRED \$100,001 - \$1,000,000 Over \$1,000,000 |
| NATURE OF INVESTMENT Partnership Sole Proprietorship Other YOUR BUSINESS POSITION | NATURE OF INVESTMENT Partnership Sole Proprietorship Other Other YOUR BUSINESS POSITION |
| 2. IDENTIFY THE GROSS INCOME RECEIVED (INCLUDE YOUR PRO RATA SHARE OF THE GROSS INCOME TO THE ENTITY/TRUST) \$0 - \$499 \$10,001 - \$100,000 \$500 - \$1,000 OVER \$100,000 \$1,001 - \$10,000 \$1,000 | ▶ 2. IDENTIFY THE GROSS INCOME RECEIVED (INCLUDE YOUR PRO RATA SHARE OF THE GROSS INCOME TO THE ENTITY/TRUST) \$0 - \$499 \$10,001 - \$100,000 \$500 - \$1,000 OVER \$100,000 \$1,001 - \$10,000 \$10,000 |
| 3. LIST THE NAME OF EACH REPORTABLE SINGLE SOURCE OF INCOME OF \$10,000 OR MORE (Attach a separate sheet if necessary) None or Names listed below | S. LIST THE NAME OF EACH REPORTABLE SINGLE SOURCE OF INCOME OF \$10,000 OR MORE (Attach a separate sheet if necessary.) None or |
| 4. INVESTMENTS AND INTERESTS IN REAL PROPERTY HELD OR LEASED BY THE BUSINESS ENTITY OR TRUST Check one box: INVESTMENT INVESTMENT INVESTMENT | 4. INVESTMENTS AND INTERESTS IN REAL PROPERTY HELD OR LEASED BY THE BUSINESS ENTITY OR TRUST Check one box: INVESTMENT REAL PROPERTY |
| Name of Business Entity, if Investment, <u>or</u> Assessor's Parcel Number or Street Address of Real Property Rental Property | Name of Business Entity, if Investment, <u>or</u> Assessor's Parcel Number or Street Address of Real Property |
| Description of Business Activity <u>or</u> City or Other Precise Location of Real Property | Description of Business Activity <u>or</u> City or Other Precise Location of Real Property |
| FAIR MARKET VALUE IF APPLICABLE, LIST DATE: \$2,000 - \$10,000 IF APPLICABLE, LIST DATE: \$10,001 - \$100,000 //18 \$\$100,001 - \$1,000,000 //18 Over \$1,000,000 ACQUIRED | FAIR MARKET VALUE IF APPLICABLE, LIST DATE: \$2,000 - \$10,000 18 \$10,001 - \$100,000 18 \$100,001 - \$1,000,000 18 Over \$1,000,000 |
| NATURE OF INTEREST | NATURE OF INTEREST |
| Leasehold Other | Leasehold Other |
| X Check box if additional schedules reporting investments or real property are attached | Check box if additional schedules reporting investments or real property are attached |
| Comments: | FPPC Form 700 (2018/2019) Sch. A-2 FPPC Advice Email: advice@fppc.ca.gov |

SCHEDULE A-2 Investments, Income, and Assets of Business Entities/Trusts (Ownership Interest is 10% or Greater)



Lee, John M.

| ► 1. BUSINESS ENTITY OR TRUST John M Lee and Lily T Lee Revocable | ► 1. BUSINESS ENTITY OR TRUST |
|---|--|
| Trust(CONTINUATION) Name | Name |
| Address (Business Address Acceptable) Check one Trust, go to 2 	Business Entity, complete the box, then go to 2 | Address (Business Address Acceptable) Check one Trust, go to 2 	Business Entity, complete the box, then go to 2 |
| GENERAL DESCRIPTION OF THIS BUSINESS | GENERAL DESCRIPTION OF THIS BUSINESS |
| FAIR MARKET VALUE IF APPLICABLE, LIST DATE: \$0 - \$1,999 /_/18 \$2,000 - \$10,000 /_/18 \$10,001 - \$100,000 ACQUIRED \$100,001 - \$1,000,000 Over \$1,000,000 | FAIR MARKET VALUE IF APPLICABLE, LIST DATE: \$0 - \$1,999 _/_/18 \$10,001 - \$100,000 _/_/18 \$10,001 - \$1,000,000 ACQUIRED DISPOSED |
| NATURE OF INVESTMENT Partnership Sole Proprietorship Other Other YOUR BUSINESS POSITION | NATURE OF INVESTMENT Partnership Sole Proprietorship Other YOUR BUSINESS POSITION |
| ▶ 2. IDENTIFY THE GROSS INCOME RECEIVED (INCLUDE YOUR PRO RATA | > 2. IDENTIFY THE GROSS INCOME RECEIVED (INCLUDE YOUR PRO RATA |
| SHARE OF THE GROSS INCOME TO THE ENTITY/TRUST) \$0 - \$499 \$10,001 - \$100,000 \$500 - \$1,000 OVER \$100,000 \$1,001 - \$10,000 \$1,001 - \$10,000 | SHARE OF THE GROSS INCOME TO THE ENTITY/TRUST) \$0 - \$499 \$10,001 - \$100,000 \$500 - \$1,000 OVER \$100,000 \$1,001 - \$10,000 \$1,001 - \$10,000 |
| 3. LIST THE NAME OF EACH REPORTABLE SINGLE SOURCE OF INCOME OF \$10,000 OR MORE (Attach a separate sheet if necessary.) None or Names listed below | 3. LIST THE NAME OF EACH REPORTABLE SINGLE SOURCE OF INCOME OF \$10,000 OR MORE (Attach a separate sheet if necessary.) None or Names listed below |
| | |
| ▶ 4. INVESTMENTS AND INTERESTS IN REAL PROPERTY HELD OR LEASED BY THE BUSINESS ENTITY OR TRUST | ► 4. INVESTMENTS AND INTERESTS IN REAL PROPERTY HELD OR LEASED BY THE BUSINESS ENTITY OR TRUST |
| Check one box: | Check one box: |
| Name of Business Entity, if Investment, <u>or</u> Assessor's Parcel Number or Street Address of Real Property | Name of Business Entity, if Investment, <u>or</u> Assessor's Parcel Number or Street Address of Real Property |
| <u>SF Investment Real Estate</u> Description of Business Activity <u>or</u> City or Other Precise Location of Real Property | Description of Business Activity <u>or</u> City or Other Precise Location of Real Property |
| FAIR MARKET VALUE IF APPLICABLE, LIST DATE: \$2,000 - \$10,000 //18 \$10,001 - \$100,000 //18 \$100,001 - \$1,000,000 ACQUIRED DISPOSED | FAIR MARKET VALUE IF APPLICABLE, LIST DATE: \$2,000 - \$10,000 |
| NATURE OF INTEREST | NATURE OF INTEREST |
| Leasehold Other | Leasehold Other |
| Check box if additional schedules reporting investments or real property are attached | Check box if additional schedules reporting investments or real property are attached |
| Comments: | FPPC Form 700 (2018/2019) Sch. A |

FPPC Advice Email: advice@fppc.ca.gov FPPC Toll-Free Helpline:866/275-3772 www.fppc.ca.gov



(Ownership Interest is 10% or Greater)

| | Lee, | John | м. | |
|---|------|------|----|--|
| l | | | | |
| | | | | |

| > 1. BUSINESS ENTITY OR TRUST John M Lee and Lily T Lee Revocable | ► 1. BUSINESS ENTITY OR TRUST |
|--|--|
| Trust (CONTINUATION) | |
| Name | Name |
| Address (Business Address Acceptable) | Address (Business Address Acceptable) |
| Check one | Check one |
| Trust, go to 2 Business Entity, complete the box, then go to 2 | Trüst, go to 2 Business Entity, complete the box, then go to 2 |
| GENERAL DESCRIPTION OF THIS BUSINESS | GENERAL DESCRIPTION OF THIS BUSINESS |
| | |
| FAIR MARKET VALUE IF APPLICABLE, LIST DATE: | FAIR MARKET VALUE IF APPLICABLE, LIST DATE: |
| \$2,000 - \$10,000 <u>118</u> | \$2,000 - \$1,999 \$2,000 - \$10,000 \$2,000 - \$10,000 |
| \$ 10,001 - \$100,000 ACQUIRED DISPOSED \$ 10,001 - \$1,000,000 \$ 10,001 - \$1,000,000 \$ 10,001 - \$1,000,000 \$ 10,001 - \$ 10,000 \$ 10,000 | ☐ \$10,001 - \$100,000 ACQUIRED DISPOSED ☐ \$100,001 - \$1,000,000 |
| Over \$1,000,000 | Over \$1,000,000 |
| NATURE OF INVESTMENT | NATURE OF INVESTMENT |
| Partnership Sole Proprietorship | Partnership Sole ProprietorshipOther |
| YOUR BUSINESS POSITION | YOUR BUSINESS POSITION |
| ≥ 2. IDENTIFY THE GROSS INCOME RECEIVED (INCLUDE YOUR PRO RATA | > 2. IDENTIFY THE GROSS INCOME RECEIVED (INCLUDE YOUR PRO RATA |
| SHARE OF THE GROSS INCOME TO THE ENTITY/TRUST) | SHARE OF THE GROSS INCOME TO THE ENTITY/TRUST) |
| □ \$0 - \$499 | ↓ ↓ \$0 - \$499 |
| └──\$500 - \$1,000 | □ \$1,000 - \$10,000 |
| ▶ 3. LIST THE NAME OF EACH REPORTABLE SINGLE SOURCE OF | ► 3. LIST THE NAME OF EACH REPORTABLE SINGLE SOURCE OF |
| INCOME OF \$10,000 OR MORE (Attach a separate sheet if necessary.) None or Names listed below | INCOME OF \$10,000 OR MORE (Attach a separate sheet if necessary.) None or Names listed below |
| | |
| | |
| | |
| · · · · · · · · · · · · · · · · · · · | |
| 4. INVESTMENTS AND INTERESTS IN REAL PROPERTY HELD OR LEASED BY THE BUSINESS ENTITY OR TRUST | ▶ 4. INVESTMENTS AND INTERESTS IN REAL PROPERTY HELD OR LEASED BY THE BUSINESS ENTITY OR TRUST |
| Check one box: | Check one box: |
| INVESTMENT INVESTMENT INVESTMENT | |
| | |
| Name of Business Entity, if Investment, or | Name of Business Entity, if Investment, or |
| Assessor's Parcel Number or Street Address of Real Property | Assessor's Parcel Number or Street Address of Real Property |
| SF Investment Real Estate | Description of Business Activity <u>or</u> |
| City or Other Precise Location of Real Property | City or Other Precise Location of Real Property |
| FAIR MARKET VALUE IF APPLICABLE, LIST DATE: | FAIR MARKET VALUE IF APPLICABLE, LIST DATE: |
| \$2,000 - \$10,000 \$10,001 - \$100,000 \$10,001 - \$100,000 | $1 = \frac{1}{18} \frac{1}{1000} + \frac{1}{1000} \frac{1}{1000} + \frac{1}{18} \frac{1}{$ |
| \$100,001 - \$1,000,000 ACQUIRED DISPOSED | \$10,001 - \$100,000 IO \$100,001 - \$1,000,000 ACQUIRED DISPOSED |
| X Over \$1,000,000 | Over \$1,000,000 |
| NATURE OF INTEREST | NATURE OF INTEREST |
| X Property Ownership/Deed of Trust Stock Partnership | Property Ownership/Deed of Trust Stock Partnership |
| Leasehold Other | Leasehold Other |
| Yrs. remaining Check box if additional schedules reporting investments or real property are attached | Yrs. remaining Check box if additional schedules reporting investments or real property are attached |
| | |
| Comments: | FPPC Form 700 (2018/2019) Sch. A-2 FPPC Advice Email: advice@fppc.ca.gov |

FPPC Toll-Free Helpline: 866/275-3772 www.fppc.ca.gov

060600029-NFH-0029

Additional Single Sources of Income of \$10,000 or more for John M Lee and Lily T Lee Revocable Trust

Additional Single Sou Scott Bullard Lowell Tong Eric Le Peter Wilke SF Housing Authority James Gutierrez Alyssa Gibson Siqi Lyu Yufan Niu Chang Xu Luorong Wang Nicholas Krebs Shelby Bump Nupur Shar Neerav Manikial David Warren Gabriella Ruis Daniel Figueroa Rosa Espinoza Marta Espinoza Alas Jore Avalos Hubhaus

| SCHEDU Income, Loans Positi (Other than Gifts and | , & Business FAIR POLITICAL PRACTICES COMMISSION Name |
|---|---|
| 1. INCOME RECEIVED | ► 1. INCOME RECEIVED |
| NAME OF SOURCE OF INCOME | NAME OF SOURCE OF INCOME |
| Dignity Health | City of San Francisco |
| ADDRESS (Business Address Acceptable) | ADDRESS (Business Address Acceptable) |
| San Francisco, CA 94109 | San Francisco, CA 94103 |
| BUSINESS ACTIVITY, IF ANY, OF SOURCE | BUSINESS ACTIVITY, IF ANY, OF SOURCE |
| YOUR BUSINESS POSITION | YOUR BUSINESS POSITION |
| GROSS INCOME RECEIVED No Income - Business Position Only | GROSS INCOME RECEIVED No Income - Business Position |
| \$500 - \$1,000 \$1,001 - \$10,000 | X \$500 - \$1,000 \$1,001 - \$10,000 |
| X \$100,000 □ OVER \$100,000 | S10,001 - \$100,000 |
| CONSIDERATION FOR WHICH INCOME WAS RECEIVED | CONSIDERATION FOR WHICH INCOME WAS RECEIVED |
| Salary Spouse's or registered domestic partner's income | X Salary Spouse's or registered domestic partner's income |
| (For self-employed use Schedule A-2.) | (For self-employed use Schedule A-2.) |
| Schedule A-2.) | Schedule A-2.) |
| Sale of (Real property, car, boat, etc.) | Real property, car, boat, etc.) |
| Loan repayment | Loan repayment |
| Commission or Rental Income, list each source of \$10,000 or more | Commission or Rental Income, list each source of \$10,000 or more |
| (Describe) | (Describe) |
| Other | Other |

* You are not required to report loans from a commercial lending institution, or any indebtedness created as part of a retail installment or credit card transaction, made in the lender's regular course of business on terms available to members of the public without regard to your official status. Personal loans and loans received not in a lender's regular course of business must be disclosed as follows:

(Describe)

▶ 2. LOANS RECEIVED OR OUTSTANDING DURING THE REPORTING PERIOD

| NAME OF LENDER* | INTEREST RATE | TERM (Months/Years) |
|---|-------------------|---------------------|
| ADDRESS (Business Address Acceptable) | % [] None |) |
| BUSINESS ACTIVITY, IF ANY, OF LENDER | SECURITY FOR LOAN | rsonal residence |
| HIGHEST BALANCE DURING REPORTING PERIOD | Real Property | Street address |
| □ \$500 - \$1,000 □ \$1,001 - \$10,000 | | Cily |
| \$10,001 - \$100,000 | Guarantor | · · |
| OVER \$100,000 | Other | (Describe) |
| Comments | | |

FPPC Form 700 (2018/2019) Sch. C FPPC Advice Email: advice@fppc.ca.gov FPPC Toll-Free Helpline: 866/275-3772 www.fppc.ca.gov

(Describe)

| SCHEDU Income, Loans, Positic (Other than Gifts and | & Business FAIR POLITICAL PRACTICES COMMISSION Name |
|--|--|
| > 1. INCOME RECEIVED | ► 1. INCOME RECEIVED |
| NAME OF SOURCE OF INCOME | NAME OF SOURCE OF INCOME |
| Pacific Union International ADDRESS (Business Address Acceptable) | ADDRESS (Business Address Acceptable) |
| San Francisco, CA 94109 BUSINESS ACTIVITY, IF ANY, OF SOURCE | BUSINESS ACTIVITY, IF ANY, OF SOURCE |
| YOUR BUSINESS POSITION | YOUR BUSINESS POSITION |
| GROSS INCOME RECEIVED No Income - Business Position Only \$500 - \$1,000 \$1,001 - \$10,000 \$10,001 - \$100,000 \$OVER \$100,000 CONSIDERATION FOR WHICH INCOME WAS RECEIVED Salary Spouse's or registered domestic partner's income (For self-employed use Schedule A-2.) Partnership (Less than 10% ownership. For 10% or greater use Schedule A-2.) | GROSS INCOME RECEIVED No Income - Business Position Onl \$500 - \$1,000 \$1,001 - \$10,000 \$10,001 - \$100,000 OVER \$100,000 CONSIDERATION FOR WHICH INCOME WAS RECFIVED Salary Spouse's or registered domestic partner's income (For self-employed use Schedule A-2.) Partnership (Less than 10% ownership. For 10% or greater use Schedule A-2.) |
| Real property, car, boat, etc.) | (Real property, car, boat, etc.) |
| Loan repayment | Loan repayment |
| X Commission or Rental Income, list each source of \$10,000 or more Pacific Union International (Describe) | Commission or Rental Income, list each source of \$10,000 or more |
| Other | Other |
| (Describe) | (Describe) |
| ► 2. LOANS RECEIVED OR OUTSTANDING DURING THE REPORTING PER | OD |
| a retail installment or credit card transaction, made in th | lending institution, or any indebtedness created as part of le lender's regular course of business on terms available to tus. Personal loans and loans received not in a lender's s: |

| NAME OF LENDER* | INTEREST RATE | TERM (Months/Years) |
|---|-------------------|--|
| ADDRESS (Business Address Acceptable) | % 🔲 None | ······································ |
| BUSINESS ACTIVITY, IF ANY, OF LENDER | SECURITY FOR LOAN | residence |
| HIGHEST BALANCE DURING REPORTING PERIOD | Real Property | Street address |
| \$500 - \$1,000 | | City |
| □ \$1,001 - \$10,000 □ \$10,001 - \$100,000 | Guarantor | |
| OVER \$100,000 | Other | (Describe) |
| • | · · · | (Describe) |
| Comments: | | |

Assessment Appeals Board City and County of San Francisco

(415) 554-6778 Fax (415) 554-6775



City Hall, Room 405 1 Dr. Carlton B. Goodlett Place San Francisco, CA 94102-4697

| Complete and return this original Application to the Assessment Appeals Board |
|---|
| Application for Appointment to:Board 1orBoard 1Alternate(Please circle one)Board 2orBoard 2AlternateBoard 3orBoard 3orBoard 3Alternate |
| Enter your name, mailing address and daytime telephone number in the spaces provided. Because this form is a document available for public review, you may list your business/office address, telephone number and e-mail address in lieu of your home address or other personal contact information. |
| Do you authorize release of your private/personal information? 🔲 yes 🔀 no |
| Name: MERVIN CONLAN Home Address: |
| City: SAN FrANCISCO State: CA Zip code: 94/18 |
| Business Address: 333 - 16 TANE City: 5F State: CA Zip Code: 94/18 |
| Home Phone: 415-751-6132 Fax #: |
| Pager #: E-Mail Address |
| Are you a United States citizen, or a resident alien who is eligible for and has applied for citizenship? 🔀 Yes 🗌 No |
| Have you ever been convicted of a felony in this state, or convicted of any offense which, if committed in this state, would be a felony? Yes X No (If yes, please attach a statement describing the offense(s) for which you have been convicted, the date of the conviction(s), and the court(s) that convicted you.) |
| Pursuant to Ordinance No. 393-98 the following qualifications are required: |
| she has a minimum of five years' professional experience in this state as one of the following: (1) certified public accountant or public accountant; (2) licensed real estate broker; (3) attorney; or (4) property appraiser accredited by a nationally recognized professional organization, or property appraiser certified by either the Office of Real Estate Appraiser or by the State Board of Equalization. Documentation of qualifying experience must be submitted with this application form. This requirement does not apply to incumbent board members nominated for appointment to their same seats. |
| Please state your qualifications: Lie Real Estate Appraises & Broker |
| Please state your business and/or professional experience: 30+ years Real Estate Approvide |
| Occupation: Real Estate Approviser Education: 49/2 College + 140 gradue |
| Civic Activities: |
| Ethnicity (optional): Sex (optional): 🔲 M 🔲 F |
| Other Personal Information (optional) |
| Would you be able to attend Day Meetings? X Yes No Evening meetings? X Yes No How many days a week would you be available for hearings? 5 How many evenings a week? How many evenings a week? |
| Appearance before the RULES COMMITTEE is a requirement before any appointment can be made. Please Note: Your application will be retained for one year. |
| Date: 7/26/19 Applicant's Signature: Morn Moullers |
| For Office Use Only: Appointed to Board #: Seat #: Term Expires: Revised July 2013 |

| 060600029-NFH-0029 CALIFORNIA FORM 700 FAIR POLITICAL PRACTICES COMMISSION A PUBLIC DOCUMENT | STATEMENT OF ECONOMIC INTERESTS COVER PAGE | | Date Initial Filing Received Official Use Only E-Filed 03/29/2019 16:50:50 Filing ID: 178646320 | |
|---|--|---|--|--|
| Please type or print in ink. NAME OF FILER (LAST) | | (FIRST) | an and a subsection of the sub | (MIDDLE) |
| Conlan, Mervin Ignatius | | | | |
| 1. Office, Agency, or Court | | alander für gesamen der frieden sonen ander | | |
| Agency Name (Do not use acronyms) | · | | | ······ |
| City and County of San Francisco | | | | |
| Division, Board, Department, District, if applicable | 3 | Your Position | <u> </u> | · · · · · · · · · · · · · · · · · · · |
| Assessment Appeals Board | | Member | · | |
| ► If filing for multiple positions, list below or on | an attachment. (Do not use | acronyms) | ~ | |
| Agency: | | Position | | |
| Entration paragraphic for an approximation approximation of the second state of a provide the second state of a | a and a summing the second | | | |
| 2. Jurisdiction of Office (Check at least X State | one box) | | Commissioner (Statev | wide Jurisdiction) |
| X Multi-County San Francisco | | ∑ County of <u>San</u> | • | |
| X City of | | • | | |
| Jagyannan Millingay universitä nyöytemasinä ärääryten universää Magyasaitää ölöö Egynaannan käsääryten saassitä | Span, | | | |
| 3. Type of Statement (Check at least one | box) | | | |
| X Annual: The period covered is January 1, December 31, 2018 | 2018, through | Leaving Office: | : Date Left/_ | |
| -or- | · . | O The period | (Check one covered is Januar | circle) y 1, 2018, through the date |
| The period covered is/ December 31, 2018 | /, through | of | | y 1, 2010, through the date |
| Assuming Office: Date assumed | | | covered is/_ | /, through the date |
| | | of leaving of | - | • |
| Candidate:Date of Election | and office sought, if di | iterent than Part 1: | | |
| 4. Schedule Summary (must complete |) ⊩ Total number o | f pages including th | is cover page: | 4 |
| Schedules attached | | | | |
| X Schedule A-1 - Investments - schedule | attached | X Schedule C - Income | , Loans, & Business | Positions - schedule attached |
| X Schedule A-2 - Investments – schedule | | Schedule D - Income | | |
| Schedule B - Real Property – schedule | attached | Schedule E - Income | – Gifts – Travel Pa | yments – schedule attached |
| -or- | | | | |
| □ None - No reportable interests on a | iny schedule | | | |
| 5. Verification | | | | |
| MAILING ADDRESS STREET (Business or Agency Address Recommended - Public Docume | city ent) | | STATE | ZIP CODE |
| | San Fr | cancisco | CA | 94118 |
| DAYTIME TELEPHONE NUMBER | | E-MAIL ADDRESS | | |
| I have used all reasonable diligence in preparing | | | • | ledge the information contained |
| herein and in any attached schedules is true and I certify under penalty of perjury under the la | | | | . • |
| Date Signed | e | ignature <u>Mervin Igna</u> | atius Conlan | |
| (month, day, year) | J | (File the | originally signed paper state | ment with your filing official.) |
| | | • | | FPPC Form 700 (2018/2019) |

SCHEDULE A-1 Investments



Stocks, Bonds, and Other Interests (Ownership Interest is Less Than 10%)

Conlan, Mervin Ignatius

Name

Investments must be itemized.

| Do not attach brokerage or financial statements. | | | | |
|---|--|--|--|--|
| ► NAME OF BUSINESS ENTITY | ► NAME OF BUSINESS ENTITY | | | |
| Ed Jones | Ed Jones | | | |
| GENERAL DESCRIPTION OF THIS BUSINESS | GENERAL DESCRIPTION OF THIS BUSINESS | | | |
| Investment advisory | Investment Advisory | | | |
| FAIR MARKET VALUE | FAIR MARKET VALUE | | | |
| \$2,000 - \$10,000 \$10,001 - \$100,000 | ☐ \$2,000 - \$10,000 ☐ \$10,001 - \$100,000 | | | |
| X \$100,001 - \$1,000,000 | X \$100,001 - \$1,000,000 Over \$1,000,000 | | | |
| NATURE OF INVESTMENT | NATURE OF INVESTMENT | | | |
| (Describe) | (Describe) | | | |
| Partnership O Income Received of \$0 - \$499 O Income Received of \$500 or More (Report on Schedule C) | Partnership () Income Received of \$0 - \$499 () Income Received of \$500 or More (<i>Report on Schedule C</i>) | | | |
| IF APPLICABLE, LIST DATE: | IF APPLICABLE, LIST DATE: | | | |
| / /18 / /18 | <u> </u> | | | |
| ACQUIRED DISPOSED | ACQUIRED DISPOSED | | | |
| ► NAME OF BUSINESS ENTITY | ► NAME OF BUSINESS ENTITY | | | |
| | | | | |
| GENERAL DESCRIPTION OF THIS BUSINESS | GENERAL DESCRIPTION OF THIS BUSINESS | | | |
| | | | | |
| | | | | |
| FAIR MARKET VALUE | FAIR MARKET VALUE | | | |
| \$2,000 - \$10,000 \$10,000 | \$2,000 - \$10,000 \$10,001 - \$100,000 | | | |
| \$100,001 - \$1,000,000 Over \$1,000,000 | S100,001 - \$1,000,000 | | | |
| NATURE OF INVESTMENT | NATURE OF INVESTMENT | | | |
| Stock Other (Describe) | Stock Other (Describe) | | | |
| Partnership O Income Received of \$0 - \$499 | Partnership O Income Received of \$0 - \$499 | | | |
| O Income Received of \$500 or More (Report on Schedule C) | O Income Received of \$500 or More (Report on Schedule C) | | | |
| IF APPLICABLE, LIST DATE: | IF APPLICABLE, LIST DATE: | | | |
| // <u>18</u> / <u>/18</u> / | | | | |
| ACQUIRED DISPOSED | ACQUIRED DISPOSED | | | |
| ► NAME OF BUSINESS ENTITY | ► NAME OF BUSINESS ENTITY | | | |
| | | | | |
| GENERAL DESCRIPTION OF THIS BUSINESS | GENERAL DESCRIPTION OF THIS BUSINESS | | | |
| | | | | |
| FAIR MARKET VALUE | FAIR MARKET VALUE | | | |
| \$2,000 - \$10,000 \$10,001 - \$100,000 | \$2,000 - \$10,000 | | | |
| Store \$1,000,001 - \$1,000,000 Over \$1,000,000 | S100,001 - \$1,000,000 Over \$1,000,000 | | | |
| NATURE OF INVESTMENT | NATURE OF INVESTMENT | | | |
| Stock Other | Stock Other | | | |
| (Describe) | (Describe) | | | |
| Partnership O Income Received of \$0 - \$499 O Income Received of \$500 or More (Report on Schedule C) | Partnership () Income Received of \$0 - \$499 () Income Received of \$500 or More (Report on Schedule C) | | | |
| IF APPLICABLE, LIST DATE: | IF APPLICABLE, LIST DATE: | | | |
| / /18 / /18 | / /18 / /18 | | | |
| ACQUIRED DISPOSED | ACQUIRED DISPOSED | | | |
| | | | | |
| Comments: | | | | |

SCHEDULE A-2 Investments, Income, and Assets of Business Entities/Trusts (Ownership Interest is 10% or Greater)

CALIFORNIA FORM 700 FAIR POLITICAL PRACTICES COMMISSION Name

Conlan, Mervin Ignatius

| ► 1. BUSINESS ENTITY OR TRUST | ► 1. BUSINESS ENTITY OR TRUST |
|--|---|
| Conlan Appraisers | |
| Name | Name |
| San Francisco, CA 94118 Address (Business Address Acceptable) | Address (Business Address Acceptable) |
| Check one | Check one |
| Trust, go to 2 II Business Entity, complete the box, then go to 2 | Trust, go to 2 Business Entity, complete the box, then go to 2 |
| GENERAL DESCRIPTION OF THIS BUSINESS | GENERAL DESCRIPTION OF THIS BUSINESS |
| Real Estate Appraisal | |
| FAIR MARKET VALUE IF APPLICABLE, LIST DATE: | FAIR MARKET VALUE IF APPLICABLE, LIST DATE: |
| \$1,999 \$2,000 - \$10,000 \$2,000 - \$10,000 | \$0 - \$1,999 \$2,000 - \$10,000 |
| X \$10,000 ACQUIRED DISPOSED | \$10,001 - \$100,000 ACQUIRED DISPOSED |
| S100,001 - \$1,000,000 | S100,001 - \$1,000,000 |
| NATURE OF INVESTMENT | |
| Partnership X Sole Proprietorship | Partnership Sole Proprietorship |
| Other Other | YOUR BUSINESS POSITION |
| | |
| 2. IDENTIFY THE GROSS INCOME RECEIVED (INCLUDE YOUR PRO RATA SHARE OF THE GROSS INCOME <u>TO</u> THE ENTITY/TRUST) | 2. IDENTIFY THE GROSS INCOME RECEIVED (INCLUDE YOUR PRO RATA SHARE OF THE GROSS INCOME TO THE ENTITY/TRUST) |
| □ \$0 - \$499 X \$10,001 - \$100,000 | \$0 - \$499 \$10,001 - \$100,000 |
| U \$500 - \$1,000 OVER \$100,000 | 500 - \$1,000 OVER \$100,000 |
| S. LIST THE NAME OF EACH REPORTABLE SINGLE SOURCE OF S. LIST THE NAME OF EACH REPORTABLE SINGLE SOURCE OF | ► 3. LIST THE NAME OF EACH REPORTABLE SINGLE SOURCE OF |
| INCOME OF \$10,000 OR MORE (Attach a separate sheet if necessary.) | INCOME OF \$10,000 OR MORE (Attach a separate sheet if necessary) |
| X None or Names listed below | None or Names listed below |
| | |
| | |
| | |
| ► 4. INVESTMENTS AND INTERESTS IN REAL PROPERTY HELD OR | ► 4. INVESTMENTS AND INTERESTS IN REAL PROPERTY HELD OR |
| LEASED BY THE BUSINESS ENTITY OR TRUST | LEASED BY THE BUSINESS ENTITY OR TRUST Check one box: |
| | |
| | |
| Nome of Duciness Folits If Investment or | News of Dustages Forth, if laughteet or |
| Name of Business Entity, if Investment, <u>or</u> Assessor's Parcel Number or Street Address of Real Property | Name of Business Entity, if Investment, <u>or</u> Assessor's Parcel Number or Street Address of Real Property |
| | |
| Description of Business Activity <u>or</u> City or Other Precise Location of Real Property | Description of Business Activity <u>or</u> City or Other Precise Location of Real Property |
| | |
| FAIR MARKET VALUE IF APPLICABLE, LIST DATE: | FAIR MARKET VALUE IF APPLICABLE, LIST DATE: \$2,000 - \$10,000 |
| \$10,001 - \$100,000 <u>118</u> | \$10,001 - \$100,000/1818 |
| \$100,001 - \$1,000,000 ACQUIRED DISPOSED Over \$1,000,000 | \$100,001 - \$1,000,000 ACQUIRED DISPOSED Over \$1,000,000 0 0 0 |
| | hours a |
| NATURE OF INTEREST Property Ownership/Deed of Trust Stock Partnership | NATURE OF INTEREST |
| C Leasehold Other | C Leasehold Other |
| Yrs. remaining | Yrs, remaining |
| Check box if additional schedules reporting investments or real property are attached | Check box if additional schedules reporting investments or real property are attached |
| | FPPC Form 700 (2018/2019) Sch. A-2 |
| Comments: | FPPC Advice Email: advice@fppc.ca.gov. FPPC Toll-Free Helpline:866/275-3772 www.fppc.ca.gov |

SCHEDULE C Income, Loans, & Business Positions (Other than Gifts and Travel Payments)



Conlan, Mervin Ignatius

| ► 1. INCOME RECEIVED | ► 1. INCOME RECEIVED |
|---|---|
| NAME OF SOURCE OF INCOME | NAME OF SOURCE OF INCOME |
| Conlan Appraisers | |
| ADDRESS (Business Address Acceptable) | ADDRESS (Business Address Acceptable) |
| San Francisco, CA 94118 | |
| BUSINESS ACTIVITY, IF ANY, OF SOURCE | BUSINESS ACTIVITY, IF ANY, OF SOURCE |
| Real Estate Appraising | |
| YOUR BUSINESS POSITION | YOUR BUSINESS POSITION |
| Owner | |
| GROSS INCOME RECEIVED No Income - Business Position Only | GROSS INCOME RECEIVED No Income - Business Position Only |
| ☐ \$500 - \$1,000 ☐ \$1,001 - \$10,000 | ☐ \$500 - \$1,000 ☐ \$1,001 - \$10,000 |
| X \$10,001 - \$100,000 | \$10,001 - \$100,000 OVER \$100,000 |
| CONSIDERATION FOR WHICH INCOME WAS RECEIVED | CONSIDERATION FOR WHICH INCOME WAS RECEIVED |
| Salary Spouse's or registered domestic partner's income (For self-employed use Schedule A-2.) | Salary Spouse's or registered domestic partner's income (For self-employed use Schedule A-2.) |
| Partnership (Less than 10% ownership. For 10% or greater use | Partnership (Less than 10% ownership. For 10% or greater use |
| Schedule A-2.) | Schedule A-2.) |
| Real property, car, boat, etc.) | Sale of (Real property, car, boat, etc.) |
| Loan repayment | Loan repayment |
| Commission or Rental Income, list each source of \$10,000 or more | Commission or Rental Income, list each source of \$10,000 or more |
| | |
| (Describe) | (Describe) |
| X Other professional fees | Other |
| (Describe) | (Describe) |
| ▶ 2. LOANS RECEIVED OR OUTSTANDING DURING THE REPORTING PER | RIOD |

* You are not required to report loans from a commercial lending institution, or any indebtedness created as part of a retail installment or credit card transaction, made in the lender's regular course of business on terms available to members of the public without regard to your official status. Personal loans and loans received not in a lender's regular course of business must be disclosed as follows:

| NAME OF LENDER* | INTEREST RATE | | TERM (Months/Years) |
|---|-----------------|-----------|---------------------|
| ADDRESS (Business Address Acceptable) | % | None None | |
| BUSINESS ACTIVITY, IF ANY, OF LENDER | SECURITY FOR LO | OAN | sidence |
| HIGHEST BALANCE DURING REPORTING PERIOD | Real Property _ | | Street address |
| □ \$500 - \$1,000 □ \$1,001 - \$10,000 | | | City |
| \$10,001 - \$100,000 | Guarantor | | |
| OVER \$100,000 | Other | | Describe) |
| Comments: | | | |

Assessment Appeals Board City and County of San Francisco (415) 554-6778 Fax (415) 554-6775



City Hall, Room 405 1 Dr. Carlton B. Goodlett Place San Francisco, CA 94102-4697

| Complete and return this original Application to the Assessment Appeals Board |
|--|
| Application for Appointment to: <u>Board 1</u> or Board 1 Alternate (Please circle one) <u>Board 2</u> or Board 2 Alternate Board 3 or Board 3 Alternate |
| Enter your name, mailing address and daylime telephone number in the spaces provided. Because this form is a document available for public review, you may list your business/office address, telephone number and e-mail address in lieu of your home address or other personal contact information. |
| Do you authorize release of your private/personal information? |
| Name: Yosef Tahbazof Home Address: |
| City: San Francisco State: Zip code: |
| Business Address: 4742 Mission Street City: San Francisco State: CA Zip Code: 94112 |
| Home Phone: Work Phone: <u>415-601-5529</u> Fax #: |
| Pager #: E-Mail Address:yosef@tahbazoflaw.com |
| Are you a United States citizen, or a resident allen who is eligible for and has applied for citizenship? 🗵 Yes 🗌 No |
| Have you ever been convicted of a felony in this state, or convicted of any offense which, if committed in this state, would be a felony? Yes No (If yes, please attach a statement describing the offense(s) for which you have been convicted, the date of the conviction(s), and the court(s) that convicted you.) Pursuant to Ordinance No. 393-98 the following qualifications are required: |
| A person shall not be eligible for nomination for membership on an assessment appeals board unless he or she has a minimum of five years' professional experience in this state as one of the following: (1) certified public accountant or public accountant; (2) licensed real estate broker; (3) attorney; or (4) property appraiser accredited by a nationally recognized professional organization, or property appraiser certified by either the Office of Real Estate Appraiser or by the State Board of Equalization. Documentation of qualifying experience must be submitted with this application form. This requirement does not apply to incumbent board members nominated for appointment to their same seats. |
| Please state your qualifications: Attorney specializing in real estate. |
| I've been a commissioner of the AAB for the past 6 years. |
| Please state your business and/or professional experience: <u>Attorney specializing in real estate</u> . |
| Occupation: Law Education: BS, JD |
| Civic Activities: Assessment Appeals Board. |
| Ethnicity (optional): Sex (optional): |
| Other Personal Information (optional) |
| Would you be able to attend Day Meetings? X Yes No Evening meetings? X Yes No How many days a week would you be available for hearings? <u>As needed</u> How many evenings a week? <u>As needed</u> Have you attended an Assessment Appeals Board meeting? X Yes No |
| Appearance before the RULES COMMITTEE is a requirement before any appointment can be made. Please Note: Your application will be relained for one year. |
| Date: 9/11+(19) Please Note: Your application will be relained for one year. Date: 9/11+(19) Applicant's Signature: |
| For Office Use Only: Appointed to Board #: Seat #: Term Expires: Revised July 2013 |

| 060600029-NFH | -0029 |
|---------------|-------|
|---------------|-------|

CALIFORNIA FORM 700 FAIR POLITICAL PRACTICES COMMISSION A PUBLIC DOCUMENT

STATEMENT OF ECONOMIC INTERESTS

COVER PAGE

| Received | |
|-----------------------------------|---|
| E-Filed 03/28/2019 11:07:10 | |
| Filing ID: 178520439 | J |


Date Initial Filing

| Please type or print in ink. | | | 178520439 |
|---|--|---|---|
| NAME OF FILER | (LAST) | (FIRST) | (MIDDLE) |
| Tahbazof, Yosef | · · · · · · · · · · · · · · · · · · · | | |
| 1. Office, Agency, or Cou | ırt | | · |
| Agency Name (Do not use acr | ronyms) | | |
| City and County of Sam | n Francisco | | |
| Division, Board, Department, Di | istrict, if applicable | Your Position | |
| Assessment Appeals Boa | ard | Member | |
| ► If filing for multiple positions, | , list below or on an attachment. (Do no | ot use acronyms) | |
| Agency: | | Position: | |
| 2. Jurisdiction of Office | (Check at least one box) | | |
| X State | | Judge or Court Commissione | r (Statewide Jurisdiction) |
| Multi-County | | County of <u>San Francisc</u> | :0 |
| X City of San Francis | sco | | |
| 3. Type of Statement (Ch | leck at least one box) | | |
| | red is January 1, 2018, through | Leaving Office: Date Left | |
| December 31, 20 | | | ck one circle) |
| -or- The period cover | red is/, through | O The period covered is | January 1, 2018, through the date |
| December 31, 2 | 2018 | leaving office. | |
| Assuming Office: Date a | assumed// | The period covered is of leaving office. | /, through the date |
| Candidate Date of Election | and office south | nt, if different than Part 1: | |
| | | | |
| 4. Schedule Summary (m | ust complete) → Total numb | per of pages including this cover | page: |
| Schedules attached | | | • |
| Schodula A 1 Invisi | tmanta ashadula attashad | Schedule C - Income Loans & I | Business Positions – schedule attached |
| Schedule A-1 - Invest | inents – schedule attached | | |
| 3 | tments – schedule attached | Schedule D - Income – Gifts – se | |
| X Schedule A-2 - Invest | | Schedule D - Income - Gifts - se | |
| X Schedule A-2 - Invest | tments - schedule attached | Schedule D - Income - Gifts - se | chedule attached |
| Schedule A-2 - Invest Schedule B - Real Pr -Or- | tments - schedule attached | Schedule D - Income - Gifts - se | chedule attached |
| Schedule A-2 - Invest Schedule B - Real Pr -or- None - No reportable | tments – schedule attached roperty – schedule attached | Schedule D - Income - Gifts - se | chedule attached |
| Schedule A-2 - Invest Schedule B - Real Pr -or- None - No reportable 5. Verification MAILING ADDRESS ST | tments – schedule attached roperty – schedule attached e interests on any schedule | Schedule D - Income – Gifts – si Schedule E - Income – Gifts – Ti | chedule attached |
| Schedule A-2 - Invest Schedule B - Real Pr -or- None - No reportable 5. Verification | tments – schedule attached roperty – schedule attached e interests on any schedule REET CIT rended - Public Document) | Schedule D - Income – Gifts – se Schedule E - Income – Gifts – The TY STATE | chedule attached ravel Payments schedule attached ZIP CODE |
| Schedule A-2 - Invest Schedule B - Real Pr -or- None - No reportable 5. Verification MAILING ADDRESS ST | tments – schedule attached roperty – schedule attached e interests on any schedule REET CIT rended - Public Document) | Schedule D - Income – Gifts – si Schedule E - Income – Gifts – Ti | chedule attached ravel Payments – schedule attached |
| Schedule A-2 - Invest Schedule B - Real Pr -Or- None - No reportable S. Verification MAILING ADDRESS ST (Business or Agency Address Recommended) | tments – schedule attached roperty – schedule attached e interests on any schedule REET CIT rended - Public Document) | Schedule D - Income – Gifts – se Schedule E - Income – Gifts – Th Schedule E - Income – Gifts – Th TY STATE an Francisco CA | chedule attached ravel Payments – schedule attached ZIP CODE |
| Schedule A-2 - Invest Schedule B - Real Pr -or- None - No reportable S. Verification MAILING ADDRESS ST (Business or Agency Address Recommed DAYTIME TELEPHONE NUMBER () I have used all reasonable dilig | tments – schedule attached roperty – schedule attached e interests on any schedule IREET CIT tended - Public Document) Sa | Schedule D - Income – Gifts – se Schedule E - Income – Gifts – Th Schedule E - Income – Gifts – Th State an Francisco CA E-MAIL ADDRESS e reviewed this statement and to the best of the | chedule attached ravel Payments – schedule attached ZIP CODE 94103 |
| Schedule A-2 - Invest Schedule B - Real Pr -Or- None - No reportable S. Verification MAILING ADDRESS ST (Business or Agency Address Recomme DAYTIME TELEPHONE NUMBER () I have used all reasonable dilig herein and in any attached sch | tments – schedule attached roperty – schedule attached e interests on any schedule rREET CIT rended - Public Document) Sa gence in preparing this statement. I have nedules is true and complete. I acknowl | Schedule D - Income – Gifts – se Schedule E - Income – Gifts – Th Schedule E - Income – Gifts – Th State an Francisco CA E-MAIL ADDRESS e reviewed this statement and to the best of the | chedule attached ravel Payments schedule attached ZIP CODE 94103 my knowledge the information contained |
| Schedule A-2 - Invest Schedule B - Real Pr -Or- None - No reportable S. Verification MAILING ADDRESS ST (Business or Agency Address Recomme DAYTIME TELEPHONE NUMBER () I have used all reasonable dilig herein and in any attached sch | tments – schedule attached roperty – schedule attached e interests on any schedule rREET CIT rended - Public Document) Sa gence in preparing this statement. I have nedules is true and complete. I acknowl | Schedule D - Income – Gifts – se Schedule E - Income – Gifts – Th Schedule E - Income – Gifts – Th State an Francisco CA E-MAIL ADDRESS e reviewed this statement and to the best of a ledge this is a public document. | chedule attached ravel Payments schedule attached ZIP CODE 94103 my knowledge the information contained |

SCHEDULE A-2 Investments, Income, and Assets of Business Entities/Trusts (Ownership Interest is 10% or Greater)



| ► 1. BUSINESS ENTITY OR TRUST | ► 1. BUSINESS ENTITY OR TRUST |
|--|---|
| SST Investments, LLC | Tahbazof Law Firm, LLP |
| Name | Name |
| San Francisco, CA 94103 | San Francisco, CA 94103 |
| Address (Business Address Acceptable) | Address (Business Address Acceptable) |
| Check one | Check one |
| Trust, go to 2 I Business Entity, complete the box, then go to 2 | Trust, go to 2 X Business Entity, complete the box, then go to 2 |
| GENERAL DESCRIPTION OF THIS BUSINESS | GENERAL DESCRIPTION OF THIS BUSINESS |
| Real estate development & investment | Legal services |
| FAIR MARKET VALUE IF APPLICABLE, LIST DATE: | FAIR MARKET VALUE IF APPLICABLE, LIST DATE: |
| \$0 - \$1,999 \$2,000 - \$10,000 <u>18</u> <u>18</u> | |
| \$2,000 - \$10,000 | \$2,000 - \$10,000 IO X \$10,001 - \$100,000 ACQUIRED DISPOSED |
| \$100,001 - \$1,000,000 | \$100,001 - \$1,000,000 |
| X Over \$1,000,000 | Over \$1,000,000 |
| NATURE OF INVESTMENT | NATURE OF INVESTMENT |
| Partnership Sole Proprietorship X LLC | Partnership Sole Proprietorship . X LLP |
| | YOUR BUSINESS POSITION Partner |
| YOUR BUSINESS POSITION | |
| 2. IDENTIFY THE GROSS INCOME RECEIVED (INCLUDE YOUR PRO RATA SHARE OF THE GROSS INCOME <u>TO</u> THE ENTITY/TRUST) | 2. IDENTIFY THE GROSS INCOME RECEIVED (INCLUDE YOUR PRO RATA SHARE OF THE GROSS INCOME TO THE ENTITY/TRUST) |
| \$0 - \$499 ★ \$10,001 - \$100,000 | x \$10,001 - \$100,000 |
| S500 - \$1,000 OVER \$100,000 | \$500 - \$1,000 OVER \$100,000 |
| □ \$1,001 - \$10,000 | \$1,001 - \$10,000 |
| ► 3. LIST THE NAME OF EACH REPORTABLE SINGLE SOURCE OF | ▶ 3. LIST THE NAME OF EACH REPORTABLE SINGLE SOURCE OF |
| INCOME OF \$10,000 OR MORE (Attach a separate sheet if necessary.) | INCOME OF \$10,000 OR MORE (Attach a separate sheet if necessary.) |
| X None or Names listed below | X None or Names listed below |
| | |
| • | · |
| | |
| | |
| 4. INVESTMENTS AND INTERESTS IN REAL PROPERTY HELD OR LEASED <u>BY</u> THE BUSINESS ENTITY OR TRUST | ► 4. INVESTMENTS AND INTERESTS IN REAL PROPERTY HELD OR LEASED BY THE BUSINESS ENTITY OR TRUST |
| Check one box; | Check one box: |
| | |
| INVESTMENT X REAL PROPERTY | |
| | |
| Name of Business Entity, if Investment, <u>or</u> | Name of Business Entity, if Investment, <u>or</u> |
| Assessor's Parcel Number or Street Address of Real Property | Assessor's Parcel Number or Street Address of Real Property |
| San Jose | |
| Description of Business Activity <u>or</u> City or Other Precise Location of Real Property | Description of Business Activity <u>or</u> City or Other Precise Location of Real Property |
| | |
| FAIR MARKET VALUE IF APPLICABLE, LIST DATE: | FAIR MARKET VALUE IF APPLICABLE, LIST DATE: |
| \$2,000 - \$10,000 \$10,001 - \$100,000 \$10,001 - \$100,000 | \$2,000 - \$10,000 \$10,001 - \$100,000 \$10,001 - \$100,000 |
| \$10,001 - \$1,000,000 ACQUIRED DISPOSED | \$100,001 - \$100,000 ACQUIRED DISPOSED |
| X Over \$1,000,000 | Over \$1,000,000 |
| | |
| NATURE OF INTEREST | NATURE OF INTEREST |
| | |
| Leasehold Other | Leasehold Other |
| X Check box if additional schedules reporting investments or real property | Check box if additional schedules reporting investments or real property |
| are attached | are attached |
| | FPPC Form 700 (2018/2019) Sch. A-2 |
| Comments: | FPPC Advice Email: advice@fppc.ca.gov FPPC Toll-Free Helpline:866/275-3772 www.fppc.ca.gov |



(Ownership Interest is 10% or Greater)

| ► 1. BUSINESS ENTITY OR TRUST | ► 1. BUSINESS ENTITY OR TRUST |
|---|---|
| SYTS Investments, LLC | |
| Name | Name |
| San Francisco, CA 94103 Address (Business Address Acceptable) | Address (Business Address Acceptable) |
| Check one | Check one |
| Trust, go to 2 I Business Entity, complete the box, then go to 2 | Trust, go to 2 	Business Entity, complete the box, then go to 2 |
| GENERAL DESCRIPTION OF THIS BUSINESS | GENERAL DESCRIPTION OF THIS BUSINESS |
| Real Estate Development & Management | |
| FAIR MARKET VALUE IF APPLICABLE, LIST DATE: | FAIR MARKET VALUE IF APPLICABLE, LIST DATE: |
| 50 - \$1,999 \$2,000 - \$10,000 \$2,000 - \$10,000 | \$2,000 - \$1,999 \$2,000 - \$10,000 |
| \$10,001 - \$100,000 ACQUIRED DISPOSED | \$10,001 - \$100,000 ACQUIRED DISPOSED |
| S100,001 - \$1,000,000 | □ \$100,001 - \$1,000,000 □ Over \$1,000,000 |
| NATURE OF INVESTMENT | NATURE OF INVESTMENT |
| Partnership Sole Proprietorship X LLC | Partnership Sole Proprietorship Other |
| YOUR BUSINESS POSITION Member; Attorney | YOUR BUSINESS POSITION |
| | |
| 2. IDENTIFY THE GROSS INCOME RECEIVED (INCLUDE YOUR PRO RATA SHARE OF THE GROSS INCOME TO THE ENTITY/TRUST) | 2. IDENTIFY THE GROSS INCOME RECEIVED (INCLUDE YOUR PRO RATA SHARE OF THE GROSS INCOME TO THE ENTITY/TRUST) |
| □ \$0 - \$499 □ \$10,001 - \$100,000 | \$10,001 - \$100,000 |
| \$500 - \$1,000 X OVER \$100,000 | \$500 - \$1,000 OVER \$100,000 |
| L \$1,001 - \$10,000 | |
| 3. LIST THE NAME OF EACH REPORTABLE SINGLE SOURCE OF INCOME OF \$10,000 OR MORE (Attach a separate sheet if necessary.) | 3. LIST THE NAME OF EACH REPORTABLE SINGLE SOURCE OF INCOME OF \$10,000 OR MORE (Attach a separate sheet if necessary.) |
| X None or Names listed below | None or Names listed below |
| | |
| | · · · · · · · · · · · · · · · · · · · |
| - | |
| ▶ 4. INVESTMENTS AND INTERESTS IN REAL PROPERTY HELD OR | ▶ 4. INVESTMENTS AND INTERESTS IN REAL PROPERTY HELD OR |
| LEASED BY THE BUSINESS ENTITY OR TRUST | LEASED BY THE BUSINESS ENTITY OR TRUST |
| Check one box: | |
| INVESTMENT X REAL PROPERTY | |
| | |
| Name of Business Entity, if Investment, <u>or</u> Assessor's Parcel Number or Street Address of Real Property | Name of Business Entity, if Investment, <u>or</u> Assessor's Parcel Number or Street Address of Real Property |
| San Francisco | |
| Description of Business Activity or City or Other Proving Location of People Property | Description of Business Activity or City or Other Provide Location of Real Property |
| City or Other Precise Location of Real Property | City or Other Precise Location of Real Property |
| FAIR MARKET VALUE IF APPLICABLE, LIST DATE: ☐ \$2,000 - \$10,000 | FAIR MARKET VALUE IF APPLICABLE, LIST DATE: \$2,000 - \$10,000 \$10,000 |
| \$10,001 - \$100,000 <u>/_/18</u> <u>/_/18</u> | \$2,000 - \$10,000 \$10,001 - \$100,000 \$10,0000 \$10,000 \$10,0000 \$10,000 \$10,0000 \$10,0000 \$10,0000 \$10,0 |
| \$100,001 - \$1,000,000 ACQUIRED DISPOSED VI Orum \$1,000,000 ACQUIRED DISPOSED | \$100,001 - \$1,000,000 ACQUIRED DISPOSED |
| <u>X</u> Over \$1,000,000 | Over \$1,000,000 |
| NATURE OF INTEREST X Property Ownership/Deed of Trust Stock Partnership | NATURE OF INTEREST |
| X Property Ownership/Deed of Trust Stock Partnership | Property Ownership/Deed of Trust Stock Partnership |
| Leasehold Other | Leasehold Other |
| X Check box if additional schedules reporting investments or real property are attached | Check box if additional schedules reporting investments or real property are attached |
| | |
| Comments: | FPPC Form 700 (2018/2019) Sch. A-2 FPPC Advice Email: advice@fopc.ca.gov |

CALIFORNIA FORM FAIR POLITICAL PRACTICES COMMISSION Name

| Ownership | Interest | IS | 10% | or | Greater |) |
|-----------|----------|----|-----|----|---------|---|
|-----------|----------|----|-----|----|---------|---|

| Tahbazof, | Yosef |
|-----------|-------|

| ► 1. BUSINESS ENTITY OR TRUST | ► 1. BUSINESS ENTITY OR TRUST |
|---|--|
| SST Investments, LLC (CONTINUATION) | |
| Name | Name |
| Address (Business Address Acceptable) | Address (Business Address Acceptable) |
| Check one | Check one |
| Trust, go to 2 Business Entity, complete the box, then go to 2 | Trust, go to 2 Business Entity, complete the box, then go to 2 |
| GENERAL DESCRIPTION OF THIS BUSINESS | GENERAL DESCRIPTION OF THIS BUSINESS |
| FAIR MARKET VALUE IF APPLICABLE, LIST DATE: | FAIR MARKET VALUE IF APPLICABLE, LIST DATE: |
| □ ¢0 ¢1 000 | [] \$0 - \$1 000 |
| | |
| S10,001 - \$100,000 ACQUIRED DISPOSED | ☐ \$10,001 - \$100,000 ACQUIRED DISPOSED ☐ \$100,001 - \$1,000,000 |
| Over \$1,000,000 | Over \$1,000,000 |
| NATURE OF INVESTMENT | NATURE OF INVESTMENT |
| Partnership Sole Proprietorship | Partnership Sole Proprietorship |
| YOUR BUSINESS POSITION | YOUR BUSINESS POSITION |
| > 2. IDENTIFY THE GROSS INCOME RECEIVED (INCLUDE YOUR PRO RATA | ► 2. IDENTIFY THE GROSS INCOME RECEIVED (INCLUDE YOUR PRO RATA |
| SHARE OF THE GROSS INCOME <u>TO</u> THE ENTITY/TRUST) | SHARE OF THE GROSS INCOME TO THE ENTITY/TRUST) |
| \$0 - \$499 \$10,001 - \$100,000 | \$10,001 - \$100,000 \$500 - \$1,000 OVER \$100,000 |
| └ \$500 - \$1,000 | Stlool - \$1,000 CVER \$100,000 |
| ► 3. LIST THE NAME OF EACH REPORTABLE SINGLE SOURCE OF | ► 3. LIST THE NAME OF EACH REPORTABLE SINGLE SOURCE OF |
| INCOME OF \$10,000 OR MORE (Attach a separate sheet if necessary.) | INCOME OF \$10,000 OR MORE (Attach a separate sheet if necessary.) |
| None or Names listed below | None or Names listed below |
| · · | |
| | |
| | |
| 4. INVESTMENTS AND INTERESTS IN REAL PROPERTY HELD OR LEASED BY THE BUSINESS ENTITY OR TRUST | ► 4. INVESTMENTS AND INTERESTS IN REAL PROPERTY HELD OR LEASED BY THE BUSINESS ENTITY OR TRUST |
| Check one box: | Check one box: |
| | |
| | |
| Name of Business Entity, if Investment, or | Name of Business Entity, if Investment, <u>or</u> |
| Assessor's Parcel Number or Street Address of Real Property | Assessor's Parcel Number or Street Address of Real Property |
| San Francisco | |
| Description of Business Activity <u>or</u> City or Other Precise Location of Real Property | Description of Business Activity <u>or</u> City or Other Precise Location of Real Property |
| FAIR MARKET VALUE IF APPLICABLE, LIST DATE: | FAIR MARKET VALUE IF APPLICABLE, LIST DATE: |
| \$2,000 - \$10,000 | \$2,000 - \$10,000 · · · · · · · · · · · · · · · · · |
| \$10,001 - \$100,000 IO \$100,001 - \$1,000,000 ACQUIRED DISPOSED | \$10,001 - \$100,000 IO \$100,001 - \$1,000,000 ACQUIRED DISPOSED |
| X Over \$1,000,000 | Over \$1,000,000 |
| NATURE OF INTEREST | NATURE OF INTEREST |
| Image: Standard Control of Contr | Property Ownership/Deed of Trust |
| Leasehold Other | C Leasehold Other |
| Yrs, remaining | Yrs. remaining |
| Check box if additional schedules reporting investments or real property are attached | Check box if additional schedules reporting investments or real property are attached |
| Commonto | FPPC Form 700 (2018/2019) Sch. A-2 |
| Comments: | FPPC Advice Email: advice@fppc.ca.gov |

060600029-NFH-0029

SCHEDULE A-2 Investments, Income, and Assets of Business Entities/Trusts (Ownership Interest is 10% or Greater)



- - - -

| ► 1. BUSINESS ENTITY OR TRUST | ► 1. BUSINESS ENTITY OR TRUST |
|--|---|
| SST Investments, LLC(CONTINUATION) | |
| Name | Name |
| Address (Business Address Acceptable) | Address (Business Address Acceptable) |
| Check one | Check one |
| Trust, go to 2 Business Entity, complete the box, then go to 2 | Trust, go to 2 Business Entity, complete the box, then go to 2 |
| GENERAL DESCRIPTION OF THIS BUSINESS | GENERAL DESCRIPTION OF THIS BUSINESS |
| FAIR MARKET VALUE IF APPLICABLE, LIST DATE: \$0 - \$1,999 /18 \$10,001 - \$100,000 /18 \$10,001 - \$1,000,000 ACQUIRED Disposed /18 Over \$1,000,000 /18 | FAIR MARKET VALUE IF APPLICABLE, LIST DATE: \$0 - \$1,999 _/_/18 \$2,000 - \$10,000 _/_/18 \$10,001 - \$100,000 ACQUIRED \$100,001 - \$1,000,000 Over \$1,000,000 |
| NATURE OF INVESTMENT | NATURE OF INVESTMENT |
| YOUR BUSINESS POSITION | YOUR BUSINESS POSITION |
| 2. IDENTIFY THE GROSS INCOME RECEIVED (INCLUDE YOUR PRO RATA SHARE OF THE GROSS INCOME TO THE ENTITY/TRUST) | 2. IDENTIFY THE GROSS INCOME RECEIVED (INCLUDE YOUR PRO RATA SHARE OF THE GROSS INCOME TO THE ENTITY/TRUST) |
| | □ \$0 - \$499 □ \$10,000 |
| └ \$0 - \$499 └ \$10,001 - \$100,000 └ \$500 - \$1,000 └ OVER \$100,000 | ↓ \$500 - \$1,000 |
| □ \$1,001 - \$10,000 | □ \$1,001 - \$10,000 |
| ► 3. LIST THE NAME OF EACH REPORTABLE SINGLE SOURCE OF INCOME OF \$10,000 OR MORE (Attach a separate sheet if necessary.) | 3. LIST THE NAME OF EACH REPORTABLE SINGLE SOURCE OF INCOME OF \$10,000 OR MORE (Attach a separate sheet if necessary.) |
| None or Names listed below | None or Names listed below |
| | |
| | |
| | |
| 4. INVESTMENTS AND INTERESTS IN REAL PROPERTY HELD OR LEASED BY THE BUSINESS ENTITY OR TRUST | 4. INVESTMENTS AND INTERESTS IN REAL PROPERTY HELD OR LEASED BY THE BUSINESS ENTITY OR TRUST |
| Check one box: | Check one box: |
| | |
| Name of Business Entity, if Investment, <u>or</u> Assessor's Parcel Number or Street Address of Real Property | Name of Business Entity, if Investment, <u>or</u> Assessor's Parcel Number or Street Address of Real Property |
| San Francisco Description of Business Activity <u>or</u> | Description of Business Activity or |
| City or Other Precise Location of Real Property | City or Other Precise Location of Real Property |
| FAIR MARKET VALUE IF APPLICABLE, LIST DATE: | FAIR MARKET VALUE IF APPLICABLE, LIST DATE: |
| \$2,000 - \$10,000 | S2,000 - \$10,000 |
| \$10,001 - \$100,000 IO \$100,001 - \$1,000,000 ACQUIRED DISPOSED | \$10,001 - \$100,000 10 \$100,001 - \$1,000,000 ACQUIRED DISPOSED |
| X Over \$1,000,000 | Over \$1,000,000 |
| NATURE OF INTEREST | NATURE OF INTEREST |
| Image: Structure Image: Structure< | Property Ownership/Deed of Trust Stock Partnership |
| Leasehold Other | Leasehold Other |
| Check box if additional schedules reporting investments or real property are attached | Check box if additional schedules reporting investments or real property are attached |
| Comments: | FPPC Form 700 (2018/2019) Sch. A-2 FPPC Advice Email: advice@fppc.ca.gov FPPC Toll-Free Helpline:866/275-3772 www.fppc.ca.gov |



(Ownership Interest is 10% or Greater)

| ► 1. BUSINESS ENTITY OR TRUST | ► 1. BUSINESS ENTITY OR TRUST |
|--|--|
| SST Investments, LLC(CONTINUATION) | |
| Name | Name |
| Address (Business Address Acceptable) | Address (Business Address Acceptable) |
| Check one | Check one |
| GENERAL DESCRIPTION OF THIS BUSINESS | GENERAL DESCRIPTION OF THIS BUSINESS |
| FAIR MARKET VALUE IF APPLICABLE, LIST DATE: \$0 - \$1,999 /_/18 \$10,000 /_/18 \$10,001 - \$100,000 ACQUIRED DISPOSED 0 \$100,001 - \$1,000,000 0 Over \$1,000,000 0 | FAIR MARKET VALUE IF APPLICABLE, LIST DATE: \$0 - \$1,999 \$2,000 - \$10,000 \$10,001 - \$100,000 _/_/18 \$100,001 - \$1,000,000 ACQUIRED Disposed |
| NATURE OF INVESTMENT | NATURE OF INVESTMENT |
| YOUR BUSINESS POSITION | YOUR BUSINESS POSITION |
| 2. IDENTIFY THE GROSS INCOME RECEIVED (INCLUDE YOUR PRO RATA SHARE OF THE GROSS INCOME TO THE ENTITY/TRUST) | 2. IDENTIFY THE GROSS INCOME RECEIVED (INCLUDE YOUR PRO RATA SHARE OF THE GROSS INCOME TO THE ENTITY/TRUST) |
| \$0 - \$499 \$10,001 - \$100,000 \$500 - \$1,000 OVER \$100,000 \$1,001 - \$10,000 | \$0 - \$499 \$10,001 - \$100,000 \$500 - \$1,000 OVER \$100,000 \$1,001 - \$10,000 \$10,000 |
| 3. LIST THE NAME OF EACH REPORTABLE SINGLE SOURCE OF INCOME OF \$10,000 OR MORE (Attach a separate sheet if necessary.) None or Names listed below | 3: LIST THE NAME OF EACH REPORTABLE SINGLE SOURCE OF INCOME OF \$10,000 OR MORE (Attach a separate sheet if necessary.) None or Names listed below |
| ► 4. INVESTMENTS AND INTERESTS IN REAL PROPERTY HELD OR LEASED BY THE BUSINESS ENTITY OR TRUST | ► 4. INVESTMENTS AND INTERESTS IN REAL PROPERTY HELD OR LEASED BY THE BUSINESS ENTITY OR TRUST |
| Check one box: | Check one box: |
| | INVESTMENT REAL PROPERTY |
| Name of Business Entity, if Investment, <u>or</u> Assessor's Parcel Number or Street Address of Real Property San Francisco | Name of Business Entity, if Investment, <u>or</u> Assessor's Parcel Number or Street Address of Real Property |
| Description of Business Activity <u>or</u> City or Other Precise Location of Real Property | Description of Business Activity <u>or</u> City or Other Precise Location of Real Property |
| FAIR MARKET VALUE IF APPLICABLE, LIST DATE: \$2,000 - \$10,000 | FAIR MARKET VALUE IF APPLICABLE, LIST DATE: \$2,000 - \$10,000 IF APPLICABLE, LIST DATE: \$10,001 - \$100,000 //18 \$100,001 - \$1,000,000 ACQUIRED Over \$1,000,000 DISPOSED |
| NATURE OF INTEREST | NATURE OF INTEREST |
| Leasehold Other | Leasehold Other |
| Check box if additional schedules reporting investments or real property are attached | Check box if additional schedules reporting investments or real property are attached |
| Comments: | FPPC Form 700 (2018/2019) Sch. A-2 FPPC Advice Email: advice@fppc.ca.gov |

SCHEDULE A-2 Investments, Income, and Assets of Business Entities/Trusts (Ownership Interest is 10% or Greater)



ter) Tabbas

| ► 1. BUSINESS ENTITY OR TRUST | ► 1. BUSINESS ENTITY OR TRUST |
|--|---|
| SST Investments, LLC(CONTINUATION) | |
| Name | Name |
| Address (Business Address Acceptable) | Address (Business Address Acceptable) |
| Check one | Check one |
| GENERAL DESCRIPTION OF THIS BUSINESS | GENERAL DESCRIPTION OF THIS BUSINESS |
| FAIR MARKET VALUE IF APPLICABLE, LIST DATE: \$0 - \$1,999 //18 \$2,000 - \$10,000 //18 \$10,001 - \$100,000 ACQUIRED DISPOSED 0/2000 Over \$1,000,000 0/2000 | FAIR MARKET VALUE IF APPLICABLE, LIST DATE: \$0 - \$1,999 /_/18 \$2,000 - \$10,000 /_/18 \$10,001 - \$100,000 ACQUIRED \$100,001 - \$1,000,000 Over \$1,000,000 |
| NATURE OF INVESTMENT | NATURE OF INVESTMENT |
| YOUR BUSINESS POSITION | YOUR BUSINESS POSITION |
| 2. IDENTIFY THE GROSS INCOME RECEIVED (INCLUDE YOUR PRO RATA SHARE OF THE GROSS INCOME <u>TO</u> THE ENTITY/TRUST) | 2. IDENTIFY THE GROSS INCOME RECEIVED (INCLUDE YOUR PRO RATA SHARE OF THE GROSS INCOME TO THE ENTITY/TRUST) |
| \$0 - \$499 \$10,001 - \$100,000 \$500 - \$1,000 OVER \$100,000 \$1,001 - \$10,000 | \$0 - \$499 \$10,001 - \$100,000 \$500 - \$1,000 OVER \$100,000 \$1,001 - \$10,000 \$100,000 |
| 3. LIST THE NAME OF EACH REPORTABLE SINGLE SOURCE OF INCOME OF \$10,000 OR MORE (Attach a separate sheet if necessary.) None or Names listed below | S. LIST THE NAME OF EACH REPORTABLE SINGLE SOURCE OF INCOME OF \$10,000 OR MORE (Atlach a separate sheet if necessary.) None or |
| | |
| 4. INVESTMENTS AND INTERESTS IN REAL PROPERTY HELD OR LEASED BY THE BUSINESS ENTITY OR TRUST | ▶ 4. INVESTMENTS AND INTERESTS IN REAL PROPERTY HELD OR LEASED <u>BY</u> THE BUSINESS ENTITY OR TRUST |
| Check one box: | Check one box: |
| X INVESTMENT REAL PROPERTY | |
| 480 Potrero Name of Business Entity, if Investment, <u>or</u> Assessor's Parcel Number or Street Address of Real Property | Name of Business Entity, if Investment, <u>or</u> Assessor's Parcel Number or Street Address of Real Property |
| San Francisco | |
| Description of Business Activity <u>or</u> City or Other Precise Location of Real Property | Description of Business Activity <u>or</u> City or Other Precise Location of Real Property |
| FAIR MARKET VALUE IF APPLICABLE, LIST DATE: | FAIR MARKET VALUE IF APPLICABLE, LIST DATE: |
| \$2,000 - \$10,000 \$10,001 - \$100,000 \$10,001 - \$100,000 | \$2,000 - \$10,000 \$10,001 - \$100,000 \$10,001 - \$100,000 |
| \$10,001 - \$1,000,000 ACQUIRED DISPOSED X Over \$1,000,000 ACQUIRED | \$10,001 - \$1,000,000 ACQUIRED DISPOSED Over \$1,000,000 Over \$1,000,000 ACQUIRED DISPOSED |
| NATURE OF INTEREST | NATURE OF INTERĖST |
| Leasehold | Leasehold Other |
| Leasehold Yrs. remaining Other Other Yrs. remaining Check box if additional schedules reporting investments or real property are attached | Yrs. remaining Check box if additional schedules reporting investments or real property are attached |
| Comments: | FPPC Form 700 (2018/2019) Sch. A-2 FPPC Advice Email: advice@fppc.ca.gov FPPC Toll-Free Helpline:866/275-3772 www.fppc.ca.gov |

CALIFORNIA FORM 700

Name

(Ownership Interest is 10% or Greater)

| ► 1. BUSINESS ENTITY OR TRUST | ► 1. BUSINESS ENTITY OR TRUST |
|--|--|
| SST Investments, LLC(CONTINUATION) | |
| Name | Name |
| Address (Business Address Acceptable) | Address (Business Address Acceptable) |
| Check one | Check one |
| Trust, go to 2 Business Entity, complete the box, then go to 2 | Trust, go to 2 Business Entity, complete the box, then go to 2 |
| GENERAL DESCRIPTION OF THIS BUSINESS | GENERAL DESCRIPTION OF THIS BUSINESS |
| FAIR MARKET VALUE IF APPLICABLE, LIST DATE: | FAIR MARKET VALUE IF APPLICABLE, LIST DATE: |
| | □ \$0\$1 000 |
| / <u>18</u> / <u>18</u> / <u>18</u> / <u>18</u> / | / <u>18</u> / <u>18</u> / <u>18</u> |
| ☐ \$10,001 - \$100,000 ACQUIRED DISPOSED ☐ \$100,001 - \$1,000,000 | ☐ \$10,001 - \$100,000 X000110 DISI 032D |
| Over \$1,000,000 | Over \$1,000,000 |
| NATURE OF INVESTMENT | NATURE OF INVESTMENT |
| Partnership Sole Proprietorship C | Partnership Sole Proprietorship Conter |
| YOUR BUSINESS POSITION | YOUR BUSINESS POSITION |
| 2. IDENTIFY THE GROSS INCOME RECEIVED (INCLUDE YOUR PRO RATA SHARE OF THE GROSS INCOME <u>TO</u> THE ENTITY/TRUST) | 2. IDENTIFY THE GROSS INCOME RECEIVED (INCLUDE YOUR PRO RATA SHARE OF THE GROSS INCOME TO THE ENTITY/TRUST) |
| □ \$0 - \$499 □ \$10,001 - \$100,000 | \$10,001 - \$100,000 |
| └ \$500 - \$1,000 | ↓ \$500 - \$1,000 |
| LJ \$1,001 - \$10,000 | |
| 3. LIST THE NAME OF EACH REPORTABLE SINGLE SOURCE OF INCOME OF \$10,000 OR MORE (Attach a separate sheet if necessary.) | 3. LIST THE NAME OF EACH REPORTABLE SINGLE SOURCE OF INCOME OF \$10,000 OR MORE (Attach a separate sheet if necessary.) |
| None or Names listed below | None or Names listed below |
| | · |
| | · · · · |
| | |
| | |
| 4. INVESTMENTS AND INTERESTS IN REAL PROPERTY HELD OR LEASED BY THE BUSINESS ENTITY OR TRUST | 4. INVESTMENTS AND INTERESTS IN REAL PROPERTY HELD OR LEASED BY THE BUSINESS ENTITY OR TRUST |
| Check one box: | Check one box: |
| | |
| | |
| Alexand Devide and Exiline (Level and Level) | |
| Name of Business Entity, if Investment, <u>or</u> Assessor's Parcel Number or Street Address of Real Property | Name of Business Entity, if Investment, <u>or</u> Assessor's Parcel Number or Street Address of Real Property |
| San Francisco | |
| Description of Business Activity <u>or</u> | Description of Business Activity <u>or</u> |
| City or Other Precise Location of Real Property | City or Other Precise Location of Real Property |
| FAIR MARKET VALUE IF APPLICABLE, LIST DATE: | FAIR MARKET VALUE IF APPLICABLE, LIST DATE: |
| □ \$2,000 - \$10,000 □ \$10,001 - \$100,000 / / 18 / / 18 | $ = \frac{1}{52,000} + \frac{1}{510,000} + \frac{1}{18} + \frac{1}{18}$ |
| \$10,001 - \$100,000 IO IO \$100,001 - \$1,000,000 ACQUIRED DISPOSED | \$10,001 - \$100,000 10 10 \$100,001 - \$1,000,000 ACQUIRED DISPOSED |
| X Over \$1,000,000 | Over \$1,000,000 |
| NATURE OF INTEREST | NATURE OF INTEREST |
| Image: National One Of Interest Image: National One Of Interest <t< td=""><td>NATURE OF INTEREST</td></t<> | NATURE OF INTEREST |
| Leasehold Other | Leasehold Other |
| X Check box if additional schedules reporting investments or real property | Check box if additional schedules reporting investments or real property |
| are attached | are attached |
| Commonto | FPPC Form 700 (2018/2019) Sch. A-2 |
| Comments: | FPPC Advice Email: advice@fppc.ca.gov FPPC Toll-Free Helpline:866/275-3772 www.fppc.ca.gov |



(Ownership Interest is 10% or Greater)

| Tahbazof, | Yosef |
|-----------|-------|
| | |

| 1. BUSINESS ENTITY OR TRUST | ► 1. BUSINESS ENTITY OR TRUST |
|---|--|
| SST Investments, LLC(CONTINUATION) | · |
| Name | Name |
| Address (Business Address Acceptable) | Address (Business Address Acceptable) |
| Check one Trust, go to 2 Business Entity, complete the box, then go to 2 | Check one |
| GENERAL DESCRIPTION OF THIS BUSINESS | GENERAL DESCRIPTION OF THIS BUSINESS |
| FAIR MARKET VALUE IF APPLICABLE, LIST DATE: \$0 - \$1,999 //18 \$2,000 - \$10,000 //18 \$10,001 - \$100,000 ACQUIRED DISPOSED Over \$1,000,000 | FAIR MARKET VALUE IF APPLICABLE, LIST DATE: \$0 - \$1,999 /_/18 \$2,000 - \$10,000 /_/18 \$10,001 - \$100,000 ACQUIRED \$100,001 - \$1,000,000 DISPOSED |
| NATURE OF INVESTMENT | NATURE OF INVESTMENT |
| YOUR BUSINESS POSITION | YOUR BUSINESS POSITION |
| 2. IDENTIFY THE GROSS INCOME RECEIVED (INCLUDE YOUR PRO RATA SHARE OF THE GROSS INCOME TO THE ENTITY/TRUST) \$0 - \$499 \$10,001 - \$100,000 \$500 - \$1,000 OVER \$100,000 \$1,001 - \$10,000 \$1,000 | > 2. IDENTIFY THE GROSS INCOME RECEIVED (INCLUDE YOUR PRO RATA SHARE OF THE GROSS INCOME TO THE ENTITY/TRUST) □ \$0 - \$499 □ \$10,001 - \$100,000 □ \$500 - \$1,000 □ OVER \$100,000 □ \$1,001 - \$10,000 □ \$1,000 |
| 3. LIST THE NAME OF EACH REPORTABLE SINGLE SOURCE OF INCOME OF \$10,000 OR MORE (Attach a separate sheet if necessary.) None or Names listed below | 3. LIST THE NAME OF EACH REPORTABLE SINGLE SOURCE OF INCOME OF \$10,000 OR MORE (Attach a separate sheet if necessary.) None or Names listed below |
| • 4. INVESTMENTS AND INTERESTS IN REAL PROPERTY HELD OR LEASED BY THE BUSINESS ENTITY OR TRUST Check one box: INVESTMENT INVESTMENT | 4. INVESTMENTS AND INTERESTS IN REAL PROPERTY HELD OR LEASED BY THE BUSINESS ENTITY OR TRUST Check one box: INVESTMENT |
| Name of Business Entity, if Investment, <u>or</u> Assessor's Parcel Number or Street Address of Real Property | Name of Business Entity, if Investment, <u>or</u> Assessor's Parcel Number or Street Address of Real Property |
| San Francisco Description of Business Activity <u>or</u> City or Other Precise Location of Real Property | Description of Business Activity <u>or</u> City or Other Precise Location of Real Property |
| FAIR MARKET VALUE IF APPLICABLE, LIST DATE: \$2,000 - \$10,000 ///18 \$10,001 - \$100,000 ///18 \$100,001 - \$1,000,000 ACQUIRED X Over \$1,000,000 DISPOSED | FAIR MARKET VALUE IF APPLICABLE, LIST DATE: \$2,000 - \$10,000 //18 \$10,001 - \$100,000 //18 \$100,001 - \$1,000,000 //18 Over \$1,000,000 //18 |
| NATURE OF INTEREST | NATURE OF INTEREST |
| Leasehold Other | Leasehold Other |
| Check box if additional schedules reporting investments or real property are attached | Check box if additional schedules reporting investments or real property are attached |
| Comments: | FPPC Form 700 (2018/2019) Sch. A-2 |



(Ownership Interest is 10% or Greater)

| ► 1. BUSINESS ENTITY OR TRUST | ► 1. BUSINESS ENTITY OR TRUST |
|--|--|
| SST Investments, LLC(CONTINUATION) | |
| Name | Name |
| Address (Business Address Acceptable) | Address (Business Address Acceptable) |
| Check one | Check one |
| Trust, go to 2 Business Entity, complete the box, then go to 2 | Trust, go to 2 Business Entity, complete the box, then go to 2 |
| GENERAL DESCRIPTION OF THIS BUSINESS | GENERAL DESCRIPTION OF THIS BUSINESS |
| FAIR MARKET VALUE IF APPLICABLE, LIST DATE: \$0 - \$1,999 /_/18 \$10,001 - \$100,000 ACQUIRED DISPOSED \$100,001 - \$1,000,000 Over \$1,000,000 Over \$1,000,000 | FAIR MARKET VALUE IF APPLICABLE, LIST DATE: \$0' - \$1,999 //18 \$2,000 - \$10,000 //18 \$10,001 - \$100,000 ACQUIRED \$100,001 - \$1,000,000 Over \$1,000,000 |
| NATURE OF INVESTMENT | NATURE OF INVESTMENT |
| YOUR BUSINESS POSITION | YOUR BUSINESS POSITION |
| 2. IDENTIFY THE GROSS INCOME RECEIVED (INCLUDE YOUR PRO RATA SHARE OF THE GROSS INCOME <u>10</u> THE ENTITY/TRUST) | ▶ 2. IDENTIFY THE GROSS INCOME RECEIVED (INCLUDE YOUR PRO RATA SHARE OF THE GROSS INCOME TO THE ENTITY/TRUST) |
| \$0 - \$499 \$10,001 - \$100,000 \$500 - \$1,000 OVER \$100,000 \$1,001 - \$10,000 \$1,001 - \$10,000 | \$10,001 - \$100,000 \$500 - \$1,000 \$1,001 - \$10,000 \$1,001 - \$10,000 |
| 3. LIST THE NAME OF EACH REPORTABLE SINGLE SOURCE OF INCOME OF \$10,000 OR MORE (Attach a separate steet if necessary.) None or Names listed below | > 3. LIST THE NAME OF EACH REPORTABLE SINGLE SOURCE OF INCOME OF \$10,000 OR MORE (Attach a separate sheet if necessary.) None or Names listed below |
| · · · · · · · · · · · · · · · · · · · | |
| | |
| 4. INVESTMENTS AND INTERESTS IN REAL PROPERTY HELD OR LEASED BY THE BUSINESS ENTITY OR TRUST | 4. INVESTMENTS AND INTERESTS IN REAL PROPERTY HELD OR LEASED BY THE BUSINESS ENTITY OR TRUST |
| Check one box: | Check one box: |
| INVESTMENT I REAL PROPERTY | |
| Name of Business Entity, if Investment, <u>or</u> Assessor's Parcel Number or Street Address of Real Property | Name of Business Entity, if Investment, <u>or</u> Assessor's Parcel Number or Street Address of Real Property |
| <u>San Francisco</u> Description of Business Activity <u>or</u> City or Other Precise Location of Real Property | Description of Business Activity <u>or</u> City or Other Precise Location of Real Property |
| FAIR MARKET VALUE IF APPLICABLE, LIST DATE: \$2,000 - \$10,000 | FAIR MARKET VALUE IF APPLICABLE, LIST DATE: \$2,000 - \$10,000 |
| NATURE OF INTEREST | NATURE OF INTEREST |
| Leasehold Other | Leasehold Other |
| Yrs. remaining X Check box if additional schedules reporting investments or real property are attached | Yrs. remaining Check box if additional schedules reporting investments or real property are attached |
| Comments: | FPPC Form 700 (2018/2019) Sch. A-2 FPPC Advice Email: advice@fppc.ca.gov FPPC Toll-Free Helpline:866/275-3772 www.fppc.ca.gov |



(Ownership Interest is 10% or Greater)


| ► 1. BUSINESS ENTITY OR TRUST | 1. BUSINESS ENTITY OR TRUST |
|--|--|
| SST Investments, LLC(CONTINUATION) | |
| Name | Name |
| | · · · · · · · · · · · · · · · · · · · |
| Address (Business Address Acceptable) | Address (Business Address Acceptable) |
| Check one | Check one |
| Trust, go to 2 Business Entity, complete the box, then go to 2 | Trust, go to 2 Business Entity, complete the box, then go to 2 |
| GENERAL DESCRIPTION OF THIS BUSINESS | GENERAL DESCRIPTION OF THIS BUSINESS |
| | |
| FAIR MARKET VALUE IF APPLICABLE, LIST DATE: | FAIR MARKET VALUE IF APPLICABLE, LIST DATE: |
| | D \$0 \$1000 |
| | $ \begin{array}{c} 1 \\ 1 \\ 1 \\ 1 \\ 1 \\ 1 \\ 1 \\ 1 \\ 1 \\ 1 $ |
| S10,001 - \$100,000 ACQUIRED DISPOSED | S10,001 - \$100,000 ACQUIRED DISPOSED |
| Over \$1,000,000 | Over \$1,000,000 |
| | NATURE OF INVESTMENT |
| Partnership Sole Proprietorship | Partnership Sole Proprietorship |
| | Other |
| YOUR BUSINESS POSITION | YOUR BUSINESS POSITION |
| > 2. IDENTIFY THE GROSS INCOME RECEIVED (INCLUDE YOUR PRO RATA | > 2. IDENTIFY THE GROSS INCOME RECEIVED (INCLUDE YOUR PRO RATA |
| SHARE OF THE GROSS INCOME <u>TO</u> THE ENTITY/TRUST) | SHARE OF THE GROSS INCOME TO THE ENTITY/TRUST) |
| \$0 - \$499 \$10,001 - \$100,000 | \$0 - \$499 \$10,001 - \$100,000 |
| S500 - \$1,000 OVER \$100,000 | S500 - \$1,000 OVER \$100,000 |
| Ll \$1,001 - \$10,000 | |
| 3. LIST THE NAME OF EACH REPORTABLE SINGLE SOURCE OF INCOME OF \$10,000 OR MORE (Attach a separate sheet if necessary.) | 3. LIST THE NAME OF EACH REPORTABLE SINGLE SOURCE OF INCOME OF \$10,000 OR MORE (Attach a separate sheet if necessary) |
| None or Names listed below | None or Names listed below |
| | · · |
| · · · · | |
| | |
| | |
| ► 4. INVESTMENTS AND INTERESTS IN REAL PROPERTY HELD OR | ► 4. INVESTMENTS AND INTERESTS IN REAL PROPERTY HELD OR |
| LEASED BY THE BUSINESS ENTITY OR TRUST | LEASED BY THE BUSINESS ENTITY OR TRUST |
| Check one box: | Check one box: |
| INVESTMENT X REAL PROPERTY | |
| | |
| Name of Business Entity, if Investment, <u>or</u> | Name of Business Entity, if Investment, or |
| Assessor's Parcel Number or Street Address of Real Property | Assessor's Parcel Number or Street Address of Real Property |
| San Francisco | |
| Description of Business Activity or | Description of Business Activity or |
| City or Other Precise Location of Real Property | City or Other Precise Location of Real Property |
| FAIR MARKET VALUE IF APPLICABLE, LIST DATE: | FAIR MARKET VALUE IF APPLICABLE, LIST DATE: |
| \$2,000 - \$10,000 | \$2,000 - \$10,000 |
| \$10,001 - \$100,000/_18/_18 | 10,001 - \$100,000 / 18 / 18 |
| \$100,001 - \$1,000,000 ACQUIRED DISPOSED X Over \$1,000,000 ACQUIRED DISPOSED | \$100,001 - \$1,000,000 ACQUIRED DISPOSED Over \$1,000,000 0 0 0 |
| | |
| NATURE OF INTEREST | NATURE OF INTEREST |
| X Property Ownership/Deed of Trust Stock Partnership | Property Ownership/Deed of Trust Stock Partnership |
| Leasehold Other | Leasehold Other |
| Yrs. remaining | Leasehold Other |
| Check box if additional schedules reporting investments or real property are attached | Check box if additional schedules reporting investments or real property are attached |
| | • |
| Comments: | FPPC Form 700 (2018/2019) Sch. A-2 |
| · | FPPC Advice Email: advice@fppc.ca.gov FPPC Toll-Free Helpline: 866/275-3772 www.fppc.ca.gov |



(Ownership Interest is 10% or Greater)

| ► 1. BUSINESS ENTITY OR TRUST | ► 1. BUSINESS ENTITY OR TRUST |
|---|---|
| SST Investments, LLC(CONTINUATION) | |
| Name | Name |
| Address (Business Address Acceptable) | Address (Business Address Acceptable) |
| Check one | Check one |
| Trust, go to 2 Business Entity, complete the box, then go to 2 | Trust, go to 2 Business Entity, complete the box, then go to 2 |
| GENERAL DESCRIPTION OF THIS BUSINESS | GENERAL DESCRIPTION OF THIS BUSINESS |
| | |
| FAIR MARKET VALUE IF APPLICABLE, LIST DATE: | FAIR MARKET VALUE IF APPLICABLE, LIST DATE: |
| \$0 - \$1,999 \$2,000 - \$10,0001818 | \$0 - \$1,999 \$2,000 - \$10,000 \$2,000 - \$10,000 |
| S10,001 - \$100,000 ACQUIRED DISPOSED | □ \$2,000 - \$10,000 18 18 □ \$10,001 - \$100,000 ACQUIRED DISPOSED |
| S100,001 - \$1,000,000 | □ \$100,001 - \$1,000,000 □ Over \$1,000,000 |
| | |
| NATURE OF INVESTMENT | NATURE OF INVESTMENT |
| Other | Other |
| YOUR BUSINESS POSITION | YOUR BUSINESS POSITION |
| 2. IDENTIFY THE GROSS INCOME RECEIVED (INCLUDE YOUR PRO RATA SHARE OF THE GROSS INCOME TO THE ENTITY/TRUST) | 2. IDENTIFY THE GROSS INCOME RECEIVED (INCLUDE YOUR PRO RATA SHARE OF THE GROSS INCOME TO THE ENTITY/TRUST) |
| | □ \$0 - \$499 □ \$10,001 - \$100,000 |
| └ \$0 - \$499 . └ \$10,001 - \$100,000 └ \$500 - \$1,000 	 OVER \$100,000 | \$500 - \$1,000 - \$100,000 |
| | \$1,001 - \$10,000 |
| ▶ 3. LIST THE NAME OF EACH REPORTABLE SINGLE SOURCE OF | ▶ 3. LIST THE NAME OF EACH REPORTABLE SINGLE SOURCE OF |
| INCOME OF \$10,000 OR MORE (Attach a separate sheet if necessary.) None or Names listed below | INCOME OF \$10,000 OR MORE (Attach a separate sheet if necessary.) None or Names listed below |
| None or Names listed below | None or Names listed below |
| · · · · · · · · · · · · · · · · · · · | |
| · · · · · · · · · · · · · · · · · · · | |
| | |
| ▶ 4. INVESTMENTS AND INTERESTS IN REAL PROPERTY HELD OR | ► 4. INVESTMENTS AND INTERESTS IN REAL PROPERTY HELD OR |
| LEASED BY THE BUSINESS ENTITY OR TRUST | LEASED BY THE BUSINESS ENTITY OR TRUST |
| Check one box: | Check one box: |
| INVESTMENT X REAL PROPERTY | |
| | |
| Name of Business Entity, if Investment, <u>or</u> | Name of Business Entity, if Investment, <u>or</u> |
| Assessor's Parcel Number or Street Address of Real Property | Assessor's Parcel Number or Street Address of Real Property |
| San Francisco | Description of Duplicase Authority |
| Description of Business Activity <u>or</u> City or Other Precise Location of Real Property | Description of Business Activity <u>or</u> City or Other Precise Location of Real Property |
| | |
| FAIR MARKET VALUE IF APPLICABLE, LIST DATE: | FAIR MARKET VALUE IF APPLICABLE, LIST DATE: \$2,000 - \$10,000 \$10,000 |
| \$10,001 - \$100,000 | \$10,001 - \$100,000 |
| St00,001 - \$1,000,000 ACQUIRED DISPOSED | \$100,001 - \$1,000,000 ACQUIRED DISPOSED |
| X Over \$1,000,000 | Over \$1,000,000 |
| NATURE OF INTEREST | NATURE OF INTEREST |
| X Property Ownership/Deed of Trust Stock Partnership | Property Ownership/Deed of Trust Stock Partnership |
| Leasehold Other | Leasehold Other |
| Yrs. remaining | Yrs. remaining |
| Check box if additional schedules reporting investments or real property are attached | Check box if additional schedules reporting investments or real property are attached |
| | EDDC From 700 (0040/0040) C-1- A 0 |
| Comments: | FPPC Form 700 (2018/2019) Sch. A-2 FPPC Advice Email: advice@fppc.ca.gov |
| | FPPC Toll-Free Helpline: 866/275-3772 www.fppc.ca.gov |

SCHEDULE A-2 Investments, Income, and Assets of Business Entities/Trusts (Ownership Interest is 10% or Greater)



| ► 1. BUSINESS ENTITY OR TRUST | ► 1. BUSINESS ENTITY OR TRUST |
|---|--|
| SST Investments, LLC(CONTINUATION) | |
| Name | Name |
| Address (Business Address Acceptable) | Address (Business Address Acceptable) |
| Check one | Check one |
| GENERAL DESCRIPTION OF THIS BUSINESS | GENERAL DESCRIPTION OF THIS BUSINESS |
| | · · · · · · · · · · · · · · · · · · · |
| FAIR MARKET VALUE IF APPLICABLE, LIST DATE: | FAIR MARKET VALUE IF APPLICABLE, LIST DATE: |
| S0 - \$1,999 \$2,000 - \$10,000 \$10,001 - \$100,000 \$100,001 - \$1,000,000 Over \$1,000,000 | \$0 - \$1,999 \$2,000 - \$10,000 \$10,001 - \$100,000 \$100,001 - \$1,000,000 Over \$1,000,000 |
| NATURE OF INVESTMENT | NATURE OF INVESTMENT |
| Partnership Sole Proprietorship | Partnership Sole Proprietorship |
| YOUR BUSINESS POSITION | YOUR BUSINESS POSITION |
| 2. IDENTIFY THE GROSS INCOME RECEIVED (INCLUDE YOUR PRO RATA SHARE OF THE GROSS INCOME TO THE ENTITY/TRUST) | 2. IDENTIFY THE GROSS INCOME RECEIVED (INCLUDE YOUR PRO RATA SHARE OF THE GROSS INCOME <u>TO</u> THE ENTITY/TRUST) |
| \$0 - \$499 \$10,001 - \$100,000 | \$10,001 - \$100,000 |
| □ \$500 - \$1,000 □ OVER \$100,000 □ \$1,001 - \$10,000 | ↓ \$500 - \$1,000 |
| S 3. LIST THE NAME OF EACH REPORTABLE SINGLE SOURCE OF | ► 3. LIST THE NAME OF EACH REPORTABLE SINGLE SOURCE OF |
| INCOME OF \$10,000 OR MORE (Attach a separate sheet if necessary.) None or Names listed below | INCOME OF \$10,000 OR MORE (Attach a separate sheet if necessary.) None or Names listed below |
| | |
| | |
| · | · |
| ► 4. INVESTMENTS AND INTERESTS IN REAL PROPERTY HELD OR | ► 4. INVESTMENTS AND INTERESTS IN REAL PROPERTY HELD OR |
| LEASED BY THE BUSINESS ENTITY OR TRUST Check one box: | LEASED BY THE BUSINESS ENTITY OR TRUST Check one box: |
| | |
| | |
| Name of Business Entity, if Investment, <u>or</u> Assessor's Parcel Number or Street Address of Real Property | Name of Business Entity, if Investment, <u>or</u> Assessor's Parcel Number or Street Address of Real Property |
| San Francisco | |
| Description of Business Activity <u>or</u> City or Other Precise Location of Real Property | Description of Business Activity <u>or</u> City or Other Precise Location of Real Property |
| FAIR MARKET VALUE IF APPLICABLE, LIST DATE: | FAIR MARKET VALUE IF APPLICABLE, LIST DATE: |
| \$2,000 - \$10,000 \$10,001 - \$100,000 \$10,001 - \$100,000 | \$2,000 - \$10,000 \$10,001 - \$100,000 \$10,001 - \$100,000 |
| \$100,001 - \$1,000,000 ACQUIRED DISPOSED | \$100,001 - \$1,000,000 ACQUIRED DISPOSED |
| X Over \$1,000,000 | Over \$1,000,000 |
| NATURE OF INTEREST | NATURE OF INTEREST |
| Leasehold Other | Leasehold Other |
| Check box if additional schedules reporting investments or real property are attached | Check box if additional schedules reporting investments or real property are attached |
| | FPPC Form 700 (2018/2019) Sch. A-2 |
| Comments: | FPPC Form 700 (2018/2019) Sch. A-2 |

FPPC Toll-Free Helpline: 866/275-3772 www.fppc.ca.gov

SCHEDULE A-2 Investments, Income, and Assets of Business Entities/Trusts



Tahbazof, Yosef

(Ownership Interest is 10% or Greater)

| ► 1. BUSINESS ENTITY OR TRUST | ► 1. BUSINESS ENTITY OR TRUST |
|--|---|
| SST Investments, LLC(CONTINUATION) | |
| Name | Name |
| Address (Business Address Acceptable) | Address (Business Address Acceptable) |
| Check one | Check one |
| Trust, go to 2 Business Entity, complete the box, then go to 2 | |
| GENERAL DESCRIPTION OF THIS BUSINESS | GENERAL DESCRIPTION OF THIS BUSINESS |
| FAIR MARKET VALUE IF APPLICABLE, LIST DATE: | |
| D to \$1000 | FAIR MARKET VALUE IF APPLICABLE, LIST DATE: \$0 - \$1,999 10 |
| | \$2,000 - \$10,000 \$2,000 - \$10,000 \$10,001 - \$100,000 ACQUIRED DISPOSED |
| ST00,001 - \$1,000,000 ACQUIRED DISPOSED | \$100,001 - \$100,000 X0001112 DIG 032D |
| Over \$1,000,000 | Over \$1,000,000 |
| | |
| Partnership Sole Proprietorship Other | Partnership Sole ProprietorshipOther |
| YOUR BUSINESS POSITION | YOUR BUSINESS POSITION |
| 2. IDENTIFY THE GROSS INCOME RECEIVED (INCLUDE YOUR PRO RATA SHARE OF THE GROSS INCOME TO THE ENTITY/TRUST) | 2. IDENTIFY THE GROSS INCOME RECEIVED (INCLUDE YOUR PRO RATA SHARE OF THE GROSS INCOME TO THE ENTITY/TRUST) |
| | |
| └ \$0 - \$499 | \$10,000 \$10,000 \$10,000 \$10,000 \$10,000 \$10,000 \$10,000 \$10,000 \$100,000\$100,000 \$100,0000\$10 |
| s1,001 - \$10,000 | \$1,001 - \$10,000 |
| 3. LIST THE NAME OF EACH REPORTABLE SINGLE SOURCE OF INCOME OF \$10,000 OR MORE (Attach a separate sheet if necessary) | ➤ 3. LIST THE NAME OF EACH REPORTABLE SINGLE SOURCE OF INCOME OF \$10,000 OR MORE (Attach a separate sheet if necessary.) |
| None or Names listed below | None or Names listed below |
| | |
| | |
| | · · · |
| | ► 4. INVESTMENTS AND INTERESTS IN REAL PROPERTY HELD OR |
| ▶ 4. INVESTMENTS AND INTERESTS IN REAL PROPERTY HELD OR LEASED <u>BY</u> THE BUSINESS ENTITY OR TRUST | LEASED BY THE BUSINESS ENTITY OR TRUST |
| Check one box: | Check one box: |
| | |
| | |
| Name of Business Entity, if Investment, <u>or</u> | Name of Business Entity, if Investment, or |
| Assessor's Parcel Number or Street Address of Real Property | Assessor's Parcel Number or Street Address of Real Property |
| San Francisco Description of Business Activity <u>or</u> | Description of Business Activity <u>or</u> |
| City or Other Precise Location of Real Property | City or Other Precise Location of Real Property |
| FAIR MARKET VALUE IF APPLICABLE, LIST DATE: | FAIR MARKET VALUE IF APPLICABLE, LIST DATE: |
| \$2,000 - \$10,000 | $\begin{array}{ c c c c c c c c c c c c c c c c c c c$ |
| \$10,001 - \$100,000 IO \$100,001 - \$1,000,000 ACQUIRED DISPOSED | \$10,001 - \$100,000 IO IO \$100,001 - \$1,000,000 ACQUIRED DISPOSED |
| X Over \$1,000,000 | Over \$1,000,000 |
| NATURE OF INTEREST | NATURE OF INTEREST |
| X Property Ownership/Deed of Trust Stock Partnership | Property Ownership/Deed of Trust |
| Leasehold | Leasehold Other |
| Yrs. remaining Yrs. remaining Check box if additional schedules reporting investments or real property | Yrs. remaining Check box if additional schedules reporting investments or real property |
| are attached | are attached |
| 0 | FPPC Form 700 (2018/2019) Sch. A-2 |
| Comments: | FPPC Advice Email: advice@fppc.ca.gov |

060600029-NFH-0029

Leasehold

Comments:

Yrs. remaining

Other

Check box if additional schedules reporting investments or real property are attached

SCHEDULE A-2 Investments, Income, and Assets of Business Entities/Trusts



(Ownership Interest is 10% or Greater)

| Tahbazof | Е, Ү | osef | |
|----------|------|------|--|
| | | | |

| ▶ 1. BUSINESS ENTITY OR TRUST | ► 1. BUSINESS ENTITY OR TRUST |
|---|---|
| | |
| SST Investments, LLC(CONTINUATION) | Name |
| | · |
| Address (Business Address Acceptable) | Address (Business Address Acceptable) |
| Check one | Check one |
| GENERAL DESCRIPTION OF THIS BUSINESS | GENERAL DESCRIPTION OF THIS BUSINESS |
| FAIR MARKET VALUE IF APPLICABLE, LIST DATE: \$0 - \$1,999 /_/18 \$2,000 - \$10,000 /_/18 \$10,001 - \$100,000 ACQUIRED \$100,001 - \$1,000,000 Over \$1,000,000 | $ \begin{array}{c ccccc} \mbox{FAIR MARKET VALUE} & \mbox{IF APPLICABLE, LIST DATE:} \\ \mbox{$0 - $1,999$} & \mbox{$1,000 - $10,000$} & \mbox{$1,000,000$} & $1,0$ |
| NATURE OF INVESTMENT | NATURE OF INVESTMENT Partnership Sole Proprietorship Other |
| YOUR BUSINESS POSITION | YOUR BUSINESS POSITION |
| ▶ 2. IDENTIFY THE GROSS INCOME RECEIVED (INCLUDE YOUR PRO RATA SHARE OF THE GROSS INCOME <u>TO</u> THE ENTITY/TRUST) | ▶ 2. IDENTIFY THE GROSS INCOME RECEIVED (INCLUDE YOUR PRO RATA SHARE OF THE GROSS INCOME TO THE ENTITY/TRUST) |
| └ \$0 - \$499 | \$0 - \$499 \$10,001 - \$100,000 \$500 - \$1,000 OVER \$100,000 \$1,001 - \$10,000 \$10,000 |
| 3. LIST THE NAME OF EACH REPORTABLE SINGLE SOURCE OF INCOME OF \$10,000 OR MORE (Attach a separate sheet if necessary.) None or Names listed below | 3. LIST THE NAME OF EACH REPORTABLE SINGLE SOURCE OF INCOME OF \$10,000 OR MORE (Atlach a separate sheet if necessary.) None or Names listed below |
| | |
| | |
| 4. INVESTMENTS AND INTERESTS IN REAL PROPERTY HELD OR LEASED BY THE BUSINESS ENTITY OR TRUST Check one box: INVESTMENT INVESTMENT INVESTIGUE INVESTMENT INVES | 4. INVESTMENTS AND INTERESTS IN REAL PROPERTY HELD OR LEASED BY THE BUSINESS ENTITY OR TRUST Check one box: INVESTMENT REAL PROPERTY |
| Name of Business Entity, if Investment, <u>or</u> Assessor's Parcel Number or Street Address of Real Property | Name of Business Entity, if Investment, <u>or</u> Assessor's Parcel Number or Street Address of Real Property |
| San Francisco Description of Business Activity <u>or</u> City or Other Precise Location of Real Property | Description of Business Activity <u>or</u> City or Other Precise Location of Real Property |
| FAIR MARKET VALUE IF APPLICABLE, LIST DATE: \$2,000 - \$10,000 | FAIR MARKET VALUE IF APPLICABLE, LIST DATE: \$2,000 - \$10,000 18 \$10,001 - \$1,000,000 18 \$100,001 - \$1,000,000 ACQUIRED Over \$1,000,000 |
| NATURE OF INTEREST | NATURE OF INTEREST |

Leasehold

are attached

Yrs, remaining

Other

Check box if additional schedules reporting investments or real property

SCHEDULE A-2 Investments, Income, and Assets of Business Entities/Trusts (Ownership Interest is 10% or Greater)



Name

Tahbazof, Yosef

| ► 1. BUSINESS ENTITY OR TRUST | ► 1. BUSINESS ENTITY OR TRUST |
|--|---|
| SST Investments, LLC(CONTINUATION) Name | Name |
| Address (Business Address Acceptable) Check one Trust, go to 2 Business Entity, complete the box, then go to 2 | Address (Business Address Acceptable) Check one Trust, go to 2 Business Entity, complete the box, then go to 2 |
| GENERAL DESCRIPTION OF THIS BUSINESS | GENERAL DESCRIPTION OF THIS BUSINESS |
| FAIR MARKET VALUE IF APPLICABLE, LIST DATE: \$0 - \$1,999 /_/18 \$2,000 - \$10,000 /_/18 \$10,001 - \$100,000 ACQUIRED \$100,001 - \$1,000,000 Over \$1,000,000 | FAIR MARKET VALUE IF APPLICABLE, LIST DATE: \$0 - \$1,999 /_/18 \$2,000 - \$10,000 /_/18 \$10,001 - \$100,000 ACQUIRED \$100,001 - \$1,000,000 Over \$1,000,000 |
| NATURE OF INVESTMENT Partnership Sole Proprietorship Other YOUR BUSINESS POSITION | NATURE OF INVESTMENT Partnership Sole Proprietorship Other YOUR BUSINESS POSITION |
| 2. IDENTIFY THE GROSS INCOME RECEIVED (INCLUDE YOUR PRO RATA SHARE OF THE GROSS INCOME TO THE ENTITY/TRUST) \$0 - \$499 \$10,001 - \$100,000 \$500 - \$1,000 OVER \$100,000 \$1,001 - \$10,000 | 2. IDENTIFY THE GROSS INCOME RECEIVED (INCLUDE YOUR PRO RATA SHARE OF THE GROSS INCOME TO THE ENTITY/TRUST) \$0 - \$499 \$10,001 - \$100,000 \$500 - \$1,000 OVER \$100,000 \$1,001 - \$10,000 \$10,001 |
| 3. LIST THE NAME OF EACH REPORTABLE SINGLE SOURCE OF INCOME OF \$10,000 OR MORE (Attach a separate sheet if necessary.) None or Names listed below | > 3. LIST THE NAME OF EACH REPORTABLE SINGLE SOURCE OF INCOME OF \$10,000 OR MORE (Attach a separate sheet if necessary.) ☐ None or ☐ Names listed below |
| 4. INVESTMENTS AND INTERESTS IN REAL PROPERTY HELD OR LEASED BY THE BUSINESS ENTITY OR TRUST Check one box: | 4. INVESTMENTS AND INTERESTS IN REAL PROPERTY HELD OR LEASED BY THE BUSINESS ENTITY OR TRUST Check one box: |
| INVESTMENT I REAL PROPERTY | |
| Name of Business Entity, if Investment, <u>or</u> Assessor's Parcel Number or Street Address of Real Property | Name of Business Entity, if Investment, <u>or</u> Assessor's Parcel Number or Street Address of Real Property |
| San Francisco Description of Business Activity <u>or</u> City or Other Precise Location of Real Property | Description of Business Activity <u>or</u> City or Other Precise Location of Real Property |
| FAIR MARKET VALUE IF APPLICABLE, LIST DATE: \$2,000 - \$10,000 ///18 \$10,001 - \$100,000 ///18 \$100,001 - \$1,000,000 ACQUIRED DISPOSED | FAIR MARKET VALUE IF APPLICABLE, LIST DATE: \$2,000 - \$10,000 1_18 \$10,001 - \$100,000 1_18 \$100,001 - \$1,000,000 ACQUIRED Over \$1,000,000 DISPOSED |
| NATURE OF INTEREST | NATURE OF INTEREST |
| LeaseholdYrs. remainingOther Check box if additional schedules reporting investments or real property are attached | Leasehold Other Yrs. remaining Other Check box if additional schedules reporting investments or real property are attached |
| Comments: | FPPC Form 700 (2018/2019) Sch. A-2 |

SCHEDULE A-2 Investments, Income, and Assets of Business Entities/Trusts (Ownership Interest is 10% or Greater)



Tahbazof, Yosef

| ► 1. BUSINESS ENTITY OR TRUST | ► 1. BUSINESS ENTITY OR TRUST |
|---|---|
| SST Investments, LLC(CONTINUATION) Name | Name |
| Address (Business Address Acceptable) Check one Trust, go to 2 Business Entity, complete the box, then go to 2 | Address (Business Address Acceptable) Check one Trust, go to 2 Business Entity, complete the box, then go to 2 |
| GENERAL DESCRIPTION OF THIS BUSINESS | GENERAL DESCRIPTION OF THIS BUSINESS |
| FAIR MARKET VALUE IF APPLICABLE, LIST DATE: \$0 - \$1,999 /_/18 \$10,000 ACQUIRED \$10,001 - \$1,000,000 ACQUIRED \$10,001 - \$1,000,000 Over \$1,000,000 | FAIR MARKET VALUE IF APPLICABLE, LIST DATE: \$0 - \$1,999 /_/18 \$2,000 - \$10,000 /_/18 \$10,001 - \$100,000 ACQUIRED DISPOSED \$100,001 - \$1,000,000 Over \$1,000,000 DISPOSED |
| NATURE OF INVESTMENT Partnership Sole Proprietorship Other YOUR BUSINESS POSITION | NATURE OF INVESTMENT Partnership Sole Proprietorship Other Other YOUR BUSINESS POSITION |
| 2. IDENTIFY THE GROSS INCOME RECEIVED (INCLUDE YOUR PRO RATA SHARE OF THE GROSS INCOME TO THE ENTITY/TRUST) | 2. IDENTIFY THE GROSS INCOME RECEIVED (INCLUDE YOUR PRO RATA SHARE OF THE GROSS INCOME TO THE ENTITY/TRUST) |
| \$0 - \$499 \$10,001 - \$100,000 \$500 - \$1,000 OVER \$100,000 \$1,001 - \$10,000 | \$10,001 - \$100,000 \$500 - \$1,000 \$1,001 - \$10,000 \$1,001 - \$10,000 |
| 3. LIST THE NAME OF EACH REPORTABLE SINGLE SOURCE OF INCOME OF \$10,000 OR MORE (Attach a separate sheet if necessary.) None or Names listed below | 3. LIST THE NAME OF EACH REPORTABLE SINGLE SOURCE OF INCOME OF \$10,000 OR MORE (Atlach a separate sheet if necessary.) None or Names listed below |
| 4. INVESTMENTS AND INTERESTS IN REAL PROPERTY HELD OR LEASED BY THE BUSINESS ENTITY OR TRUST Check one box: INVESTMENT | 4. INVESTMENTS AND INTERESTS IN REAL PROPERTY HELD OR LEASED BY THE BUSINESS ENTITY OR TRUST Check one box: INVESTMENT REAL PROPERTY |
| Name of Business Entity, if Investment, <u>or</u> Assessor's Parcel Number or Street Address of Real Property | Name of Business Entity, if Investment, <u>or</u> Assessor's Parcel Number or Street Address of Real Property |
| San Francisco Description of Business Activity <u>or</u> City or Other Precise Location of Real Property | Description of Business Activity <u>or</u> City or Other Precise Location of Real Property |
| FAIR MARKET VALUE IF APPLICABLE, LIST DATE: [X] \$2,000 - \$10,000 IF APPLICABLE, LIST DATE: [X] \$10,001 - \$100,000 /18 [X] \$100,001 - \$1,000,000 ACQUIRED [X] Over \$1,000,000 DISPOSED | FAIR MARKET VALUE IF APPLICABLE, LIST DATE: \$2,000 - \$10,000 /18 \$10,001 - \$100,000 /18 \$100,001 - \$1,000,000 ACQUIRED Over \$1,000,000 DISPOSED |
| NATURE OF INTEREST | NATURE OF INTEREST |
| LeaseholdYrs. remaining Other Yrs. remaining Check box if additional schedules reporting investments or real property | Leasehold Other Yrs. remaining Check box if additional schedules reporting investments or real property |
| are attached | FPPC Form 700 (2018/2019) Sch. A-2 |

060600029-NFH-0029

Comments:_

SCHEDULE A-2 Investments, Income, and Assets of Business Entities/Trusts



(Ownership Interest is 10% or Greater)

Tahbazof, Yosef

| ► 1. BUSINESS ENTITY OR TRUST | 1. BUSINESS ENTITY OR TRUST |
|--|--|
| SST Investments, LLC (CONTINUATION) | |
| Name | Name |
| Address (Business Address Acceptable) | Address (Business Address Acceptable) |
| Check one | Check one |
| GENERAL DESCRIPTION OF THIS BUSINESS | GENERAL DESCRIPTION OF THIS BUSINESS |
| FAIR MARKET VALUE IF APPLICABLE, LIST DATE: \$0 - \$1,999 /_/18 \$2,000 - \$10,000 /_/18 \$10,001 - \$100,000 ACQUIRED DISPOSED 0 Over \$1,000,000 0 | FAIR MARKET VALUE IF APPLICABLE, LIST DATE: \$0 - \$1,999 \$2,000 - \$10,000 \$10,001 - \$100,000 ACQUIRED \$100,001 - \$1,000,000 Over \$1,000,000 |
| NATURE OF INVESTMENT | NATURE OF INVESTMENT |
| YOUR BUSINESS POSITION | YOUR BUSINESS POSITION |
| 2. IDENTIFY THE GROSS INCOME RECEIVED (INCLUDE YOUR PRO RATA SHARE OF THE GROSS INCOME TO THE ENTITY/TRUST) \$0 - \$499 \$10,001 - \$100,000 \$500 - \$1,000 OVER \$100,000 \$1,001 - \$10,000 \$1,000 | ▶ 2. IDENTIFY THE GROSS INCOME RECEIVED (INCLUDE YOUR PRO RATA SHARE OF THE GROSS INCOME TO THE ENTITY/TRUST) □ \$0 - \$499 □ \$10,001 - \$100,000 □ \$500 - \$1,000 □ OVER \$100,000 □ \$1,001 - \$10,000 □ \$1,001 - \$100,000 |
| 3. LIST THE NAME OF EACH REPORTABLE SINGLE SOURCE OF INCOME OF \$10,000 OR MORE (Attach a separate sheet if necessary) None or Names listed below | ► 3. LIST THE NAME OF EACH REPORTABLE SINGLE SOURCE OF INCOME OF \$10,000 OR MORE (Attach a separate sheet if necessary.) None or Names listed below |
| ► 4. INVESTMENTS AND INTERESTS IN REAL PROPERTY HELD OR LEASED BY THE BUSINESS ENTITY OR TRUST Check one box: □ INVESTMENT INVESTMENT | ► 4. INVESTMENTS AND INTERESTS IN REAL PROPERTY HELD OR LEASED BY THE BUSINESS ENTITY OR TRUST Check one box: INVESTMENT REAL PROPERTY |
| Name of Business Entity, if Investment, <u>or</u> Assessor's Parcel Number or Street Address of Real Property San Francisco | Name of Business Entity, if Investment, <u>or</u> Assessor's Parcel Number or Street Address of Real Property |
| Description of Business Activity <u>or</u> City or Other Precise Location of Real Property | Description of Business Activity <u>or</u> City or Other Precise Location of Real Property |
| FAIR MARKET VALUE IF APPLICABLE, LIST DATE: \$2,000 - \$10,000 | FAIR MARKET VALUE IF APPLICABLE, LIST DATE: \$2,000 - \$10,000 |
| NATURE OF INTEREST | NATURE OF INTEREST |
| Leasehold Other | Leasehold Other |
| Check box if additional schedules reporting investments or real property are attached | Check box if additional schedules reporting investments or real property are attached |

FPPC Form 700 (2018/2019) Sch. A-2 FPPC Advice Email: advice@fppc.ca.gov FPPC Toll-Free Helpline:866/275-3772 www.fppc.ca.gov

Comments:__

SCHEDULE A-2 Investments, Income, and Assets of Business Entities/Trusts

CALIFORNIA FORM 700

Name

(Ownership Interest is 10% or Greater)

Tahbazof, Yosef

| 1. BUSINESS ENTITY OR TRUST | ► 1. BUSINESS ENTITY OR TRUST |
|--|---|
| SST Investments, LLC(CONTINUATION) | |
| Name | Name |
| Address (Business Address Acceptable) | Address (Business Address Acceptable) |
| Check one | Check one |
| GENERAL DESCRIPTION OF THIS BUSINESS | GENERAL DESCRIPTION OF THIS BUSINESS |
| FAIR MARKET VALUE IF APPLICABLE, LIST DATE: \$0 - \$1,999 /18 \$10,000 /18 \$10,001 - \$100,000 ACQUIRED \$100,001 - \$1,000,000 Over \$1,000,000 | FAIR MARKET VALUE IF APPLICABLE, LIST DATE: \$0 - \$1,999 /18 \$2,000 - \$10,000 /18 \$10,001 - \$100,000 ACQUIRED \$100,001 - \$1,000,000 Over \$1,000,000 |
| NATURE OF INVESTMENT | NATURE OF INVESTMENT |
| YOUR BUSINESS POSITION | YOUR BUSINESS POSITION |
| ▶ 2. IDENTIFY THE GROSS INCOME RECEIVED (INCLUDE YOUR PRO RATA SHARE OF THE GROSS INCOME TO THE ENTITY/TRUST) \$ \$0 - \$499 \$10,001 - \$100,000 \$ \$500 - \$1,000 OVER \$100,000 \$ \$1,001 - \$10,000 \$1,001 - \$100,000 | ▶ 2. IDENTIFY THE GROSS INCOME RECEIVED (INCLUDE YOUR PRO RATA SHARE OF THE GROSS INCOME TO THE ENTITY/TRUST) \$0 - \$499 \$10,001 - \$100,000 \$500 - \$1,000 OVER \$100,000 \$1,001 - \$10,000 \$1,001 - \$10,000 |
| S. LIST THE NAME OF EACH REPORTABLE SINGLE SOURCE OF INCOME OF \$10,000 OR MORE (Attach a separate sheet if necessary) None or Names listed below | 3. LIST THE NAME OF EACH REPORTABLE SINGLE SOURCE OF INCOME OF \$10,000 OR MORE (Attach a separate sheet if necessary.) None or Names listed below |
| 4. INVESTMENTS AND INTERESTS IN REAL PROPERTY HELD OR LEASED BY THE BUSINESS ENTITY OR TRUST Check one box: INVESTMENT I REAL PROPERTY | 4. INVESTMENTS AND INTERESTS IN REAL PROPERTY HELD OR LEASED BY THE BUSINESS ENTITY OR TRUST Check one box: INVESTMENT REAL PROPERTY |
| Name of Business Entity, if Investment, <u>or</u> Assessor's Parcel Number or Street Address of Real Property | Name of Business Entity, if Investment, <u>or</u> Assessor's Parcel Number or Street Address of Real Property |
| <u>San Francisco</u> Description of Business Activity <u>or</u> City or Other Precise Location of Real Property | Description of Business Activity <u>or</u> City or Other Precise Location of Real Property |
| FAIR MARKET VALUE IF APPLICABLE, LIST DATE: \$2,000 - \$10,000 //18 \$10,001 - \$100,000 /_/18 \$100,001 - \$1,000,000 ACQUIRED DISPOSED | FAIR MARKET VALUE IF APPLICABLE, LIST DATE: \$2,000 - \$10,000 /18 \$10,001 - \$100,000 /18 \$100,001 - \$1,000,000 ACQUIRED Over \$1,000,000 |
| NATURE OF INTEREST Image: Start Constraint | NATURE OF INTEREST |
| Leasehold Other | Leasehold Other |
| Check box if additional schedules reporting investments or real property are attached | Check box if additional schedules reporting investments or real property are attached |

FPPC Form 700 (2018/2019) Sch. A-2 FPPC Advice Email: advice@fppc.ca.gov FPPC Toll-Free Helpline:866/275-3772 www.fppc.ca.gov

SCHEDULE A-2 Investments, Income, and Assets of Business Entities/Trusts

CALIFORNIA FORM 700

Name

(Ownership Interest is 10% or Greater)

Tahbazof, Yo

| or, ro | 202 | |
|--------|-----|--|
| | | |
| | | |

| ► 1. BUSINESS ENTITY OR TRUST | ► 1. BUSINESS ENTITY OR TRUST |
|--|--|
| SST Investments, LLC(CONTINUATION) | |
| Name . | Name |
| Address (Business Address Acceptable) | Address (Business Address Acceptable) |
| Check one | Check one |
| GENERAL DESCRIPTION OF THIS BUSINESS | GENERAL DESCRIPTION OF THIS BUSINESS |
| FAIR MARKET VALUE IF APPLICABLE, LIST DATE: | FAIR MARKET VALUE IF APPLICABLE, LIST DATE: |
| \$0 - \$1,999 /_/18 /_/18 \$2,000 - \$10,000 /_/18 /_/18 \$10,001 - \$100,000 ACQUIRED DISPOSED \$100,001 - \$1,000,000 Over \$1,000,000 | \$1,999 //18 \$2,000 - \$10,000 //18 \$10,001 - \$100,000 ACQUIRED \$100,001 - \$1,000,000 Over \$1,000,000 |
| NATURE OF INVESTMENT | NATURE OF INVESTMENT |
| YOUR BUSINESS POSITION | YOUR BUSINESS POSITION |
| 2. IDENTIFY THE GROSS INCOME RECEIVED (INCLUDE YOUR PRO RATA SHARE OF THE GROSS INCOME TO THE ENTITY/TRUST) | 2. IDENTIFY THE GROSS INCOME RECEIVED (INCLUDE YOUR PRO RATA SHARE OF THE GROSS INCOME <u>TO</u> THE ENTITY/TRUST) |
| □ \$0 - \$499 □ \$10,001 - \$100,000 □ \$500 - \$1,000 □ OVER \$100,000 □ \$1,001 - \$10,000 | \$10,001 - \$100,000 \$500 - \$1,000 \$10,001 - \$100,000 \$1,001 - \$10,000 |
| 3. LIST THE NAME OF EACH REPORTABLE SINGLE SOURCE OF INCOME OF \$10,000 OR MORE (Attach a separate sheet if necessary.) None or Names listed below | ► 3. LIST THE NAME OF EACH REPORTABLE SINGLE SOURCE OF INCOME OF \$10,000 OR MORE (Attach a separate sheet if necessary.) None or Names listed below |
| | |
| · | |
| ► 4. INVESTMENTS AND INTERESTS IN REAL PROPERTY HELD OR | |
| LEASED BY THE BUSINESS ENTITY OR TRUST | ► 4. INVESTMENTS AND INTERESTS IN REAL PROPERTY HELD OR LEASED BY THE BUSINESS ENTITY OR TRUST |
| Check one box: | Check one box: |
| INVESTMENT X REAL PROPERTY | INVESTMENT REAL PROPERTY |
| Name of Business Entity, if Investment, <u>or</u> Assessor's Parcel Number or Street Address of Real Property | Name of Business Entity, if Investment, <u>or</u> Assessor's Parcel Number or Street Address of Real Property |
| San Francisco Description of Business Activity <u>or</u> City or Other Precise Location of Real Property | Description of Business Activity <u>or</u> City or Other Precise Location of Real Property |
| FAIR MARKET VALUE IF APPLICABLE, LIST DATE: \$2,000 - \$10,000 | FAIR MARKET VALUE IF APPLICABLE, LIST DATE; \$2,000 - \$10,000 //18 \$10,001 - \$1,000,000 //18 \$100,001 - \$1,000,000 ACQUIRED Over \$1,000,000 ACQUIRED |
| NATURE OF INTEREST X Property Ownership/Deed of Trust Stock Partnership | NATURE OF INTEREST |
| Leasehold Other | Leasehold Other |
| Check box if additional schedules reporting investments or real property are attached | Check box if additional schedules reporting investments or real property are attached |
| Comments: | FPPC Form 700 (2018/2019) Sch. A-2 |

FPPC Advice Email: advice@fppc.ca.gov FPPC Toll-Free Helpline:866/275-3772 www.fppc.ca.gov

060600029-NFH-0029

SCHEDULE A-2 Investments, Income, and Assets of Business Entities/Trusts (Ownership Interest is 10% or Greater)

| CALIFOR | NIA FORM 700 |
|---------------|------------------------|
| FAIR POLITICA | L PRACTICES COMMISSION |
| Tahbazof, | Yosef |

| > 1. BUSINESS ENTITY OR TRUST | ► 1. BUSINESS ENTITY OR TRUST |
|---|---|
| SST Investments, LLC(CONTINUATION) | |
| Name | Name |
| Address (Business Address Acceptable) | Address (Business Address Acceptable) |
| Check one | Check one |
| GENERAL DESCRIPTION OF THIS BUSINESS | GENERAL DESCRIPTION OF THIS BUSINESS |
| FAIR MARKET VALUE IF APPLICABLE, LIST DATE: \$0 - \$1,999 /18 \$10,000 /18 \$10,001 - \$100,000 ACQUIRED \$100,001 - \$1,000,000 Over \$1,000,000 | FAIR MARKET VALUE IF APPLICABLE, LIST DATE: \$0 - \$1,999 /_/18 \$2,000 - \$10,000 /_/18 \$10,001 - \$100,000 ACQUIRED \$100,001 - \$1,000,000 Over \$1,000,000 |
| NATURE OF INVESTMENT | NATURE OF INVESTMENT |
| YOUR BUSINESS POSITION | YOUR BUSINESS POSITION |
| 2. IDENTIFY THE GROSS INCOME RECEIVED (INCLUDE YOUR PRO RATA SHARE OF THE GROSS INCOME TO THE ENTITY/TRUST) | ▶ 2. IDENTIFY THE GROSS INCOME RECEIVED (INCLUDE YOUR PRO RATA SHARE OF THE GROSS INCOME <u>TO</u> THE ENTITY/TRUST) |
| \$10,001 - \$100,000 \$500 - \$1,000 \$1,001 - \$10,000 \$1,001 - \$10,000 | \$0 - \$499 \$10,001 - \$100,000 \$500 - \$1,000 OVER \$100,000 \$1,001 - \$10,000 \$1,001 - \$10,000 |
| INCOME OF \$10,000 OR MORE (Attach a separate sheet if necessary) None or Names listed below | INCOME OF \$10,000 OR MORE (Attach a separate sheet if necessary.) |
| 4. INVESTMENTS AND INTERESTS IN REAL PROPERTY HELD OR LEASED BY THE BUSINESS ENTITY OR TRUST | 4. INVESTMENTS AND INTERESTS IN REAL PROPERTY HELD OR LEASED BY THE BUSINESS ENTITY OR TRUST |
| Check one box: | Check one box: |
| | |
| Name of Business Entity, if Investment, <u>or</u> Assessor's Parcel Number or Street Address of Real Property San Francisco | Name of Business Entity, if Investment, <u>or</u> Assessor's Parcel Number or Street Address of Real Property |
| Description of Business Activity <u>or</u> City or Other Precise Location of Real Property | Description of Business Activity <u>or</u> City or Other Precise Location of Real Property |
| FAIR MARKET VALUE IF APPLICABLE, LIST DATE: \$2,000 - \$10,000 | FAIR MARKET VALUE IF APPLICABLE, LIST DATE: \$2,000 - \$10,000 \$10,001 - \$100,000 \$10,001 - \$1,000,000 |
| NATURE OF INTEREST | NATURE OF INTEREST |
| Leasehold Other | Leasehold Other |
| Yrs. remaining Yrs. remaining Check box if additional schedules reporting investments or real property are attached | Yrs. remaining Check box if additional schedules reporting investments or real property are attached |
| Comments: | FPPC Form 700 (2018/2019) Sch. A-2 FPPC Advice Email: advice@fppc.ca.gov FPPC Toll-Free Helpline:866/275-3772 www.fppc.ca.gov |

060600029-NFH-0029

SCHEDULE A-2 Investments, Income, and Assets of Business Entities/Trusts



Name

(Ownership Interest is 10% or Greater)

Tahbazof, Yosef

| ► 1. BUSINESS ENTITY OR TRUST | ► 1. BUSINESS ENTITY OR TRUST |
|--|---|
| SST Investments, LLC(CONTINUATION) | |
| Name | Name |
| Address (Business Address Acceptable) | Address (Business Address Acceptable) |
| Check one | Check one |
| GENERAL DESCRIPTION OF THIS BUSINESS | GENERAL DESCRIPTION OF THIS BUSINESS |
| FAIR MARKET VALUE IF APPLICABLE, LIST DATE: \$0 - \$1,999 /_/18 \$10,000 /_/18 \$10,001 - \$100,000 ACQUIRED DISPOSED Over \$1,000,000 | FAIR MARKET VALUE IF APPLICABLE, LIST DATE: \$0 - \$1,999 /_/18 \$2,000 - \$10,000 /_/18 \$10,001 - \$100,000 ACQUIRED \$100,001 - \$1,000,000 Over \$1,000,000 |
| NATURE OF INVESTMENT | NATURE OF INVESTMEN I |
| YOUR BUSINESS POSITION | YOUR BUSINESS POSITION |
| 2. IDENTIFY THE GROSS INCOME RECEIVED (INCLUDE YOUR PRO RATA SHARE OF THE GROSS INCOME <u>TO</u> THE ENTITY/TRUST) | ► 2. IDENTIFY THE GROSS INCOME RECEIVED (INCLUDE YOUR PRO RATA SHARE OF THE GROSS INCOME TO THE ENTITY/TRUST) |
| \$0 - \$499 \$10,001 - \$100,000 \$500 - \$1,000 OVER \$100,000 \$1,001 - \$10,000 | \$0 - \$499 \$10,001 - \$100,000 \$500 - \$1,000 OVER \$100,000 \$1,001 - \$10,000 \$10,000 |
| 3. LIST THE NAME OF EACH REPORTABLE SINGLE SOURCE OF INCOME OF \$10,000 OR MORE (Attach a separate sheet if necessary.) None or Names listed below | 3. LIST THE NAME OF EACH REPORTABLE SINGLE SOURCE OF INCOME OF \$10,000 OR MORE (Attach a separate sheet if necessary.) None or Names listed below |
| 4. INVESTMENTS AND INTERESTS IN REAL PROPERTY HELD OR LEASED BY THE BUSINESS ENTITY OR TRUST .Check one box: INVESTMENT I REAL PROPERTY | 4. INVESTMENTS AND INTERESTS IN REAL PROPERTY HELD OR LEASED BY THE BUSINESS ENTITY OR TRUST Check one box: INVESTMENT REAL PROPERTY |
| | |
| Name of Business Entity, if Investment, <u>or</u> Assessor's Parcel Number or Street Address of Real Property | Name of Business Entity, if Investment, <u>or</u> Assessor's Parcel Number or Street Address of Real Property |
| <u>San Francisco</u> Description of Business Activity <u>or</u> City or Other Precise Location of Real Property | Description of Business Activity <u>or</u> City or Other Precise Location of Real Property |
| FAIR MARKET VALUE IF APPLICABLE, LIST DATE: \$2,000 - \$10,000 | FAIR MARKET VALUE IF APPLICABLE, LIST DATE: \$2,000 - \$10,000 |
| NATURE OF INTEREST X Property Ownership/Deed of Trust Stock Partnership | NATURE OF INTEREST |
| Leasehold Other | Leasehold Other |
| Yrs. remaining Yrs. remaining Check box if additional schedules reporting investments or real property are attached | Yrs. remaining Check box if additional schedules reporting investments or real property are attached |
| Comments: | FPPC Form 700 (2018/2019) Sch. A-2 FPPC Advice Email: advice@fppc.ca.gov |

FPPC Toll-Free Helpline: 866/275-3772 www.fppc.ca.gov

SCHEDULE A-2 Investments, Income, and Assets of Business Entities/Trusts (Ownership Interest is 10% or Greater)



Tahbazof, Yosef

| ► 1. BUSINESS ENTITY OR TRUST | ► 1. BUSINESS ENTITY OR TRUST | | | |
|---|--|--|--|--|
| SST Investments, LLC(CONTINUATION) | · · · · | | | |
| Name | | | | |
| Address (Business Address Acceptable) | Address (Business Address Acceptable) | | | |
| Check one | Check one | | | |
| Trust, go to 2 Business Entity, complete the box, then go to 2 | Trust, go to 2 Business Entity, complete the box, then go to 2 | | | |
| GENERAL DESCRIPTION OF THIS BUSINESS | GENERAL DESCRIPTION OF THIS BUSINESS | | | |
| FAIR MARKET VALUE IF APPLICABLE, LIST DATE: | FAIR MARKET VALUE IF APPLICABLE, LIST DATE: | | | |
| \$0 - \$1,999 \$2,000 - \$10,000 \$2,000 - \$10,000 \$2,000 - \$10,000 \$2,000 - \$10,000 | □ \$0 - \$1,999 10 | | | |
| \$2,000 - \$10,000 | \$2,000 - \$10,000 | | | |
| S10,001 - \$100,000 / 1000/000 | ☐ \$100,001 - \$1,000,000 ☐ \$100,001 - \$1,000,000 | | | |
| Over \$1,000,000 | Over \$1,000,000 | | | |
| NATURE OF INVESTMENT | NATURE OF INVESTMENT | | | |
| Partnership Sole Proprietorship Other | Partnership Sole Proprietorship Other | | | |
| YOUR BUSINESS POSITION | YOUR BUSINESS POSITION | | | |
| ► 2. IDENTIFY THE GROSS INCOME RECEIVED (INCLUDE YOUR PRO RATA | > 2. IDENTIFY THE GROSS INCOME RECEIVED (INCLUDE YOUR PRO RATA | | | |
| SHARE OF THE GROSS INCOME <u>TO</u> THE ENTITY/TRUST) | SHARE OF THE GROSS INCOME TO THE ENTITY/TRUST) | | | |
| \$10,001 - \$100,000 | \$0 - \$499 | | | |
| □ \$500 - \$1,000 □ OVER \$100,000 | S500 - \$1,000 OVER \$100,000 | | | |
| └──\$1,001 - \$10,000 ▷ 3. LIST THE NAME OF EACH REPORTABLE SINGLE SOURCE OF | > 3. LIST THE NAME OF EACH REPORTABLE SINGLE SOURCE OF | | | |
| INCOME OF \$10,000 OR MORE (Attach a separate sheet if necessary.) | S. LIST THE NAME OF EACH REPORTABLE SINGLE SOURCE OF INCOME OF \$10,000 OR MORE (Attach a separate sheet if nccessary.) | | | |
| None or Names listed below | None or Names listed below | | | |
| | | | | |
| | | | | |
| | | | | |
| | | | | |
| 4. INVESTMENTS AND INTERESTS IN REAL PROPERTY HELD OR LEASED BY THE BUSINESS ENTITY OR TRUST | ► 4. INVESTMENTS AND INTERESTS IN REAL PROPERTY HELD OR LEASED BY THE BUSINESS ENTITY OR TRUST | | | |
| Check one box: | Check one box: | | | |
| | INVESTMENT REAL PROPERTY | | | |
| | | | | |
| Name of Business Entity, if Investment, <u>or</u> | Name of Business Entity, if Investment, <u>or</u> | | | |
| Assessor's Parcel Number or Street Address of Real Property | Assessor's Parcel Number or Street Address of Real Property | | | |
| San Francisco | | | | |
| Description of Business Activity <u>or</u> | Description of Business Activity or | | | |
| City or Other Precise Location of Real Property | City or Other Precise Location of Real Property | | | |
| FAIR MARKET VALUE IF APPLICABLE, LIST DATE: | FAIR MARKET VALUE IF APPLICABLE, LIST DATE: | | | |
| \$2,000 - \$10,000 \$10,001 - \$100,000 \$10,001 - \$100,000 | \$2,000 - \$10,000 \$10,001 - \$100,000 \$10,001 - \$100,000 | | | |
| \$100,001 - \$1,000,000 ACQUIRED DISPOSED | \$100,001 - \$1,000,000 ACQUIRED DISPOSED | | | |
| X Over \$1,000,000 | Over \$1,000,000 | | | |
| NATURE OF INTEREST | NATURE OF INTEREST | | | |
| X Property Ownership/Deed of Trust Stock Partnership | Property Ownership/Deed of Trust | | | |
| Leasehold Other | Leasehold Other | | | |
| Check box if additional schedules reporting investments or real property | Check box if additional schedules reporting investments or real property | | | |
| are attached | are attached | | | |
| | FPPC Form 700 (2018/2019) Sch. A-2 | | | |
| Comments: | FPPC Advice Email: advice@fppc.ca.gov FPPC Toll-Free Helpline:866/275-3772 www.fppc.ca.gov | | | |

060600029-NFH-0029

SCHEDULE A-2 Investments, Income, and Assets of Business Entities/Trusts



(Ownership Interest is 10% or Greater)

Tahbazof, Yosef

Dazor, Yoser

| > 1. BUSINESS ENTITY OR TRUST | ► 1. BUSINESS ENTITY OR TRUST |
|---|--|
| SYTS Investments, LLC(CONTINUATION) | |
| Name | Name |
| Address (Business Address Acceptable) | Address (Business Address Acceptable) |
| Check one | Check one |
| Trust, go to 2 Business Entity, complete the box, then go to 2 | Trust, go to 2 Business Entity, complete the box, then go to 2 |
| GENERAL DESCRIPTION OF THIS BUSINESS | GENERAL DESCRIPTION OF THIS BUSINESS |
| FAIR MARKET VALUE IF APPLICABLE, LIST DATE: | FAIR MARKET VALUE IF APPLICABLE, LIST DATE: |
| \$0 - \$1,999 18 18 \$2,000 - \$10,000 18 18 \$10,001 - \$100,000 ACQUIRED DISPOSED \$100,001 - \$1,000,000 18 18 | \$0 - \$1,999 \$2,000 - \$10,000 \$10,001 - \$100,000 \$100,001 - \$1,000,000 \$100,001 - \$1,000,000 |
| Over \$1,000,000 | Over \$1,000,000 |
| NATURE OF INVESTMENT | NATURE OF INVESTMENT |
| YOUR BUSINESS POSITION | YOUR BUSINESS POSITION |
| 2. IDENTIFY THE GROSS INCOME RECEIVED (INCLUDE YOUR PRO RATA SHARE OF THE GROSS INCOME <u>TO</u> THE ENTITY/TRUST) | 2. IDENTIFY THE GROSS INCOME RECEIVED (INCLUDE YOUR PRO RATA SHARE OF THE GROSS INCOME TO THE ENTITY/TRUST) |
| \$0 - \$499 \$10,001 - \$100,000 \$500 - \$1,000 OVER \$100,000 \$1,001 - \$10,000 | \$0 - \$499 \$10,001 - \$100,000 \$500 - \$1,000 OVER \$100,000 \$1,001 - \$10,000 \$1,001 - \$10,000 |
| 3. LIST THE NAME OF EACH REPORTABLE SINGLE SOURCE OF INCOME OF \$10,000 OR MORE (Attach a separate sheet if necessary.) None or Names listed below | INCOME OF \$10,000 OR MORE (Attach a separate sheet if necessary.) |
| 4. INVESTMENTS AND INTERESTS IN REAL PROPERTY HELD OR LEASED BY THE BUSINESS ENTITY OR TRUST | ▶ 4. INVESTMENTS AND INTERESTS IN REAL PROPERTY HELD OR LEASED BY THE BUSINESS ENTITY OR TRUST |
| | |
| | |
| Name of Business Entity, if Investment, <u>or</u> Assessor's Parcel Number or Street Address of Real Property San Francisco | Name of Business Entity, if Investment, <u>or</u> Assessor's Parcel Number or Street Address of Real Property |
| Description of Business Activity <u>or</u> City or Other Precise Location of Real Property | Description of Business Activity <u>or</u> City or Other Precise Location of Real Property |
| FAIR MARKET VALUE IF APPLICABLE, LIST DATE: | FAIR MARKET VALUE IF APPLICABLE, LIST DATE: |
| \$2,000 - \$10,000 | \$2,000 - \$10,000 |
| \$10,001 - \$100,000 IO \$100,001 - \$1,000,000 ACQUIRED \$X Over \$1,000,000 | \$10,001 - \$100,000 IO IO \$100,001 - \$1,000,000 ACQUIRED DISPOSED Over \$1,000,000 Over \$1,000,000 |
| NATURE OF INTEREST X Property Ownership/Deed of Trust Stock Partnership | NATURE OF INTEREST |
| Leasehold Other | Leasehold Other |
| Yrs. remaining Check box if additional schedules reporting investments or real property are attached | Yrs. remaining Check box if additional schedules reporting investments or real property are attached |
| Comments: | FPPC Form 700 (2018/2019) Sch. A-2 FPPC Advice Email: advice@fppc.ca.gov FPPC Toll-Free Helpline:866/275-3772 www.fppc.ca.gov |

060600029-NFH-0029

SCHEDULE A-2 Investments, Income, and Assets of Business Entities/Trusts



(Ownership Interest is 10% or Greater)

| l | | |
|---|-----------|-------|
| | Tahbazof, | Yosef |

| > 1. BUSINESS ENTITY OR TRUST | ► 1. BUSINESS ENTITY OR TRUST | | | |
|--|---|--|--|--|
| SYTS Investments, LLC(CONTINUATION) | | | | |
| Name | Name | | | |
| | | | | |
| Address (Business Address Acceptable) | Address (Business Address Acceptable) | | | |
| Check one | Check one | | | |
| GENERAL DESCRIPTION OF THIS BUSINESS | GENERAL DESCRIPTION OF THIS BUSINESS | | | |
| FAIR MARKET VALUE IF APPLICABLE, LIST DATE: \$0 - \$1,999 //18 \$10,001 - \$100,000 //18 \$100,001 - \$1,000,000 ACQUIRED Disposed 0ver \$1,000,000 | FAIR MARKET VALUE IF APPLICABLE, LIST DATE: \$0 - \$1,999 /18 \$2,000 - \$10,000 /18 \$10,001 - \$100,000 ACQUIRED \$100,001 - \$1,000,000 Over \$1,000,000 | | | |
| NATURE OF INVESTMENT | NATURE OF INVESTMENT | | | |
| YOUR BUSINESS POSITION | YOUR BUSINESS POSITION | | | |
| 2. IDENTIFY THE GROSS INCOME RECEIVED (INCLUDE YOUR PRO RATA SHARE OF THE GROSS INCOME TO THE ENTITY/TRUST) | 2. IDENTIFY THE GROSS INCOME RECEIVED (INCLUDE YOUR PRO RATA SHARE OF THE GROSS INCOME TO THE ENTITY/TRUST) | | | |
| \$0 - \$499 \$10,001 - \$100,000 \$500 - \$1,000 OVER \$100,000 \$1,001 - \$10,000 | \$0 - \$499 \$10,001 - \$100,000 \$500 - \$1,000 OVER \$100,000 \$1,001 - \$10,000 \$10,000 | | | |
| 3. LIST THE NAME OF EACH REPORTABLE SINGLE SOURCE OF INCOME OF \$10,000 OR MORE (Attach a separate sheet if necessary.) None or Names listed below | 3. LIST THE NAME OF EACH REPORTABLE SINGLE SOURCE OF INCOME OF \$10,000 OR MORE (Atlach a separate sheet if necessary.) None or Names listed below | | | |
| | | | | |
| ► 4. INVESTMENTS AND INTERESTS IN REAL PROPERTY HELD OR | ► 4. INVESTMENTS AND INTERESTS IN REAL PROPERTY HELD OR | | | |
| LEASED BY THE BUSINESS ENTITY OR TRUST | LEASED BY THE BUSINESS ENTITY OR TRUST Check one box: | | | |
| | | | | |
| | | | | |
| Name of Business Entity, if Investment, <u>or</u> Assessor's Parcel Number or Street Address of Real Property | Name of Business Entity, if Investment, <u>or</u> Assessor's Parcel Number or Street Address of Real Property | | | |
| San Francisco Description of Business Activity <u>or</u> City or Other Precise Location of Real Property | Description of Business Activity <u>or</u> City or Other Precise Location of Real Property | | | |
| FAIR MARKET VALUE IF APPLICABLE, LIST DATE: \$2,000 - \$10,000 IF APPLICABLE, LIST DATE: \$10,001 - \$100,000 If APPLICABLE, LIST DATE: \$100,001 - \$1,000,000 If APPLICABLE, LIST DATE: X Over \$1,000,000 If APPLICABLE, LIST DATE: | FAIR MARKET VALUE IF APPLICABLE, LIST DATE: \$2,000 - \$10,000 | | | |
| NATURE OF INTEREST | NATURE OF INTEREST | | | |
| Leasehold Other | Leasehold Other | | | |
| Check box if additional schedules reporting investments or real property are attached | Check box if additional schedules reporting investments or real property are attached | | | |
| Comments: | FPPC Form 700 (2018/2019) Sch, A-2 | | | |

SCHEDULE A-2 Investments, Income, and Assets of Business Entities/Trusts



Name

(Ownership Interest is 10% or Greater)

Tahbazof, Yosef

| ► 1. BUSINESS ENTITY OR TRUST | ► 1. BUSINESS ENTITY OR TRUST |
|---|--|
| SYTS Investments, LLC(CONTINUATION) | |
| Name | Name |
| Address (Business Address Acceptable) | Address (Business Address Acceptable) |
| Check one | Check one |
| GENERAL DESCRIPTION OF THIS BUSINESS | GENERAL DESCRIPTION OF THIS BUSINESS |
| FAIR MARKET VALUE IF APPLICABLE, LIST DATE: \$0 - \$1,999 | FAIR MARKET VALUE IF APPLICABLE, LIST DATE: \$0 - \$1,999 18 \$2,000 - \$10,000 18 |
| | \$10,001 - \$100,000 ACQUIRED DISPOSED \$10,001 - \$1,000,000 Over \$1,000,000 Over \$1,000,000 |
| NATURE OF INVESTMENT | NATURE OF INVESTMENT |
| YOUR BUSINESS POSITION | YOUR BUSINESS POSITION |
| ▶ 2. IDENTIFY THE GROSS INCOME RECEIVED (INCLUDE YOUR PRO RATA SHARE OF THE GROSS INCOME <u>TO</u> THE ENTITY/TRUST) | 2. IDENTIFY THE GROSS INCOME RECEIVED (INCLUDE YOUR PRO RATA SHARE OF THE GROSS INCOME <u>TO</u> THE ENTITY/TRUST) |
| \$0 - \$499 \$10,001 - \$100,000 \$500 - \$1,000 OVER \$100,000 \$1,001 - \$10,000 | \$10,001 - \$100,000 \$500 - \$1,000 \$10,001 - \$100,000 \$1,001 - \$10,000 |
| ➤ 3. LIST THE NAME OF EACH REPORTABLE SINGLE SOURCE OF INCOME OF \$10,000 OR MORE (Attach a separate sheet if necessary.) | ➤ 3. LIST THE NAME OF EACH REPORTABLE SINGLE SOURCE OF INCOME OF \$10,000 OR MORE (Attach a separate sheet if necessary.) |
| None or Names listed below | None or Names listed below |
| · · | |
| | · · · · · · · · · · · · · · · · · · · |
| 4. INVESTMENTS AND INTERESTS IN REAL PROPERTY HELD OR LEASED BY THE BUSINESS ENTITY OR TRUST | 4. INVESTMENTS AND INTERESTS IN REAL PROPERTY HELD OR LEASED BY THE BUSINESS ENTITY OR TRUST |
| Check one box: | Check one box: |
| INVESTMENT | INVESTMENT REAL PROPERTY |
| Name of Business Entity, if Investment, <u>or</u> Assessor's Parcel Number or Street Address of Real Property | Name of Business Entity, if Investment, <u>or</u> Assessor's Parcel Number or Street Address of Real Property |
| San Francisco Description of Business Activity <u>or</u> City or Other Precise Location of Real Property | Description of Business Activity <u>or</u> City or Other Precise Location of Real Property |
| FAIR MARKET VALUE IF APPLICABLE, LIST DATE: | FAIR MARKET VALUE IF APPLICABLE, LIST DATE: |
| \$2,000 - \$10,000 //18 //18 \$10,001 - \$100,000 //18 //18 \$\$\$X\$ | \$2,000 - \$10,000 /_/18 /_/18 \$10,001 - \$100,000 ACQUIRED DISPOSED Over \$1,000,000 Over \$1,000,000 Over \$1,000,000 |
| NATURE OF INTEREST | NATURE OF INTEREST |
| Leasehold | Leasehold Other |
| Check box if additional schedules reporting investments or real property are attached | Check box if additional schedules reporting investments or real property are attached |
| Comments: | FPPC Form 700 (2018/2019) Sch. A-2 |

FPPC Advice Email: advice@fppc.ca.gov FPPC Toll-Free Helpline:866/275-3772 www.fppc.ca.gov

SCHEDULE A-2 Investments, Income, and Assets of Business Entities/Trusts



(Ownership Interest is 10% or Greater)

Tahbazof, Yosef

| ► 1. BUSINESS ENTITY OR TRUST | ► 1. BUSINESS ENTITY OR TRUST | | | |
|---|---|--|--|--|
| SYTS Investments, LLC(CONTINUATION) | | | | |
| Name | Name | | | |
| Address (Business Address Acceptable) | Address (Business Address Acceptable) | | | |
| Check one | Check one | | | |
| GENERAL DESCRIPTION OF THIS BUSINESS | GENERAL DESCRIPTION OF THIS BUSINESS | | | |
| FAIR MARKET VALUE IF APPLICABLE, LIST DATE: \$0 - \$1,999 /_/18 \$10,001 - \$100,000 ACQUIRED \$100,001 - \$1,000,000 Over \$1,000,000 | FAIR MARKET VALUE IF APPLICABLE, LIST DATE: \$0 - \$1,999 /_/18 \$2,000 - \$10,000 /_/18 \$10,001 - \$100,000 ACQUIRED \$100,001 - \$1,000,000 Over \$1,000,000 | | | |
| NATURE OF INVESTMENT | NATURE OF INVESTMENT Partnership Sole Proprietorship Other | | | |
| YOUR BUSINESS POSITION | YOUR BUSINESS POSITION | | | |
| 2. IDENTIFY THE GROSS INCOME RECEIVED (INCLUDE YOUR PRO RATA SHARE OF THE GROSS INCOME TO THE ENTITY/TRUST) | 2. IDENTIFY THE GROSS INCOME RECEIVED (INCLUDE YOUR PRO RATA SHARE OF THE GROSS INCOME TO THE ENTITY/TRUST) | | | |
| \$0 - \$499 \$10,001 - \$100,000 \$500 - \$1,000 OVER \$100,000 \$1,001 - \$10,000 | \$10,001 - \$100,000 \$500 - \$1,000 \$10,001 - \$10,000 \$1,001 - \$10,000 | | | |
| 3. LIST THE NAME OF EACH REPORTABLE SINGLE SOURCE OF INCOME OF \$10,000 OR MORE (Attach a separate sheet if necessary.) None or Names listed below | ► 3. LIST THE NAME OF EACH REPORTABLE SINGLE SOURCE OF INCOME OF \$10,000 OR MORE (Atlach a separate sheet if necessary.) None or Names listed below | | | |
| | | | | |
| 4. INVESTMENTS AND INTERESTS IN REAL PROPERTY HELD OR LEASED BY THE BUSINESS ENTITY OR TRUST | ► 4. INVESTMENTS AND INTERESTS IN REAL PROPERTY HELD OR LEASED <u>BY</u> THE BUSINESS ENTITY OR TRUST | | | |
| Check one box: | Check one box: | | | |
| | | | | |
| Name of Business Entity, if Investment, <u>or</u> Assessor's Parcel Number or Street Address of Real Property San Jose | Name of Business Entity, if Investment, <u>or</u> Assessor's Parcel Number or Street Address of Real Property | | | |
| Description of Business Activity or City or Other Precise Location of Real Property | Description of Business Activity <u>or</u> City or Other Precise Location of Real Property | | | |
| FAIR MARKET VALUE IF APPLICABLE, LIST DATE: \$2,000 - \$10,000 118 \$10,001 - \$100,000 118 \$100,001 - \$1,000,000 ACQUIRED DISPOSED | FAIR MARKET VALUE IF APPLICABLE, LIST DATE: \$2,000 - \$10,000 | | | |
| NATURE OF INTEREST X Property Ownership/Deed of Trust Stock Partnership | NATURE OF INTEREST | | | |
| Leasehold Other | Leasehold Other | | | |
| Check box if additional schedules reporting investments or real property are attached | Check box if additional schedules reporting investments or real property are attached | | | |
| Comments: | FPPC Form 700 (2018/2019) Sch. A-2 FPPC Advice Email: advice@fppc.ca.gov FPPC Toll-Free Helpline:866/275-3772 www.fppc.ca.gov | | | |

SCHEDULE B Interests in Real Property

CALIFORNIA FORM 700 FAIR POLITICAL PRACTICES COMMISSION Name

(Including Rental Income)

► ASSESSOR'S PARCEL NUMBER OR STREET ADDRESS ► ASSESSOR'S PARCEL NUMBER OR STREET ADDRESS 50-52 Elgin Park CITY CITY San Francisco IF APPLICABLE, LIST DATE: FAIR MARKET VALUE IF APPLICABLE, LIST DATE: FAIR MARKET VALUE \$2,000 - \$10,000 \$2,000 - \$10,000 /18 118 1 118 <u>____18</u> \$10,001 - \$100,000 \$10,001 - \$100,000 DISPOSED ACQUIRED DISPOSED ACQUIRED \$100,001 - \$1,000,000 \$100,001 - \$1,000,000 X Over \$1,000,000 Over \$1,000,000 NATURE OF INTEREST NATURE OF INTEREST X Ownership/Deed of Trust Ownership/Deed of Trust Easement Easement Leasehold Leasehold Π Yrs, remaining Other Yrs, remaining Other IF RENTAL PROPERTY, GROSS INCOME RECEIVED IF RENTAL PROPERTY, GROSS INCOME RECEIVED 50 - \$499 \$500 - \$1,000 \$0 - \$499 \$500 - \$1,000 \$1,001 - \$10,000 \$1,001 - \$10,000 \$10,001 - \$100,000 OVER \$100,000 \$10,001 - \$100,000 OVER \$100,000 SOURCES OF RENTAL INCOME: If you own a 10% or greater SOURCES OF RENTAL INCOME: If you own a 10% or greater interest, list the name of each tenant that is a single source of interest, list the name of each tenant that is a single source of income of \$10,000 or more. income of \$10,000 or more. None None None

* You are not required to report loans from a commercial lending institution made in the lender's regular course of business on terms available to members of the public without regard to your official status. Personal loans and loans received not in a lender's regular course of business must be disclosed as follows:

| NAME OF LENDER* | NAME OF LENDER* | | |
|---|---|--|--|
| ADDRESS (Business Address Acceptable) | ADDRESS (Business Address Acceptable) | | |
| BUSINESS ACTIVITY, IF ANY, OF LENDER | BUSINESS ACTIVITY, IF ANY, OF LENDER | | |
| INTEREST RATE TERM (Months/Years) | INTEREST RATE TERM (Months/Years) | | |
| % None | % None | | |
| HIGHEST BALANCE DURING REPORTING PERIOD | HIGHEST BALANCE DURING REPORTING PERIOD | | |
| \$500 - \$1,000 \$1,001 - \$10,000 | ☐ \$500 - \$1,000 ☐ \$1,001 - \$10,000 | | |
| S10,001 - \$100,000 OVER \$100,000 | S10,001 - \$100,000 OVER \$100,000 | | |
| Guarantor, if applicable | Guarantor, if applicable | | |

San Francisco BOARD OF SUPERVISORS

Date Printed: March 21, 2017

Date Established:

December 24, 1998

Active

ASSESSMENT APPEALS BOARD NO. 2

Contact and Address:

Dawn Duran Assessment Appeals Board City Hall, Room 405

Phone: (415) 554-6778 Fax: (415) 554-6775 Email: Dawn.Duran@sfgov.org

Authority:

Administrative Code, Chapter 2B et seq. (Added by Ordinance No. 37-67; Amended by Ordinances Nos. 110-68, 82-94, 86-96, 393-98, 273-99, and 128-13) and California Revenue and Taxation Code, Section 1620-1630.

Board Qualifications:

The Assessment Appeals Board No. 2 consists of eight (8) members (five (5) regular members, and three (3) alternate members) all appointed by the Board of Supervisors. No person may concurrently hold a seat on more than one of the three Assessment Appeals Boards.

The Board members' term of office is three years, beginning on the first Monday in September. In the event of a vacancy, the newly appointed member shall serve for the remainder of the unexpired term.

The Board shall have the following qualifications as stated in the eligibility criteria set forth in California Revenue and Taxation Code, Section 1624.05, as follows: Must have a minimum of five years professional experience in the State of California as one of the following: Certified Public Accountant or Public Accountant; licensed Real Estate Broker; Attorney; or a Property Appraiser accredited by a nationally recognized professional organization, certified by the Office of Real Estate Appraisers, or certified by the State Board of Equalization.

Hearing Officers: The regular and alternate members of the Board shall also serve as hearing officers. The Clerk shall designate members to act as hearing officers for particular applications using a rotating system designed to assure that all members with the same priority level have an equal opportunity over time to participate as hearing officers. The Clerk shall designate hearing

"R Board Description" (Screen Print)

San Francisco BOARD OF SUPERVISORS

officers in the following priority order: (1) the regular member of Assessment Appeals Board No. 3; (2) the alternate members of Assessment Appeals Board No. 3; (3) the alternate members of Assessment Appeals Board No. 2; (4) the alternate members of Assessment Appeals Board No. 1; (5) the regular members of Assessment Appeals Board No. 2; and (6) the regular members of Assessment Appeals Board No. 1. In their capacity as assessment hearing officers, the officers shall serve at the pleasure of and by contract with the Board of Supervisors.

It shall be the duty of each Assessment Appeals Board to equalize the valuation of the taxable property within the City and County for the purposes of taxation in the manner and subject to the limitations contained in Article XIII of the California State Constitution. Assessment Appeals Board No. 2 shall have jurisdiction to hear applications for reductions only for property assessed at less than \$50,000,000, excluding applications involving possessory interests or real property located all or in part within Assessor's Block Nos. 1-876 or 3701-3899, and reduction for residential real property consisting of four units or less within Assessor's Block Nos. 1-876 or 3701-3899.

Compensation: \$100 for each one-half day of service.

Report: Pursuant to California Revenue and Taxation Code, Section 1639, the hearing officer shall prepare a summary report of the proceedings together with a recommendation on the application and shall transmit this report and recommendation to the Clerk of the Board of Supervisors.

Sunset Clause: None

BOARD of SUPERVISORS



City Hall 1 Dr. Carlton B. Goodlett Place, Room 244 San Francisco 94102-4689 Tel. No. 554-5184 Fax No. 554-5163 TDD/TTY No. 554-5227

VACANCY NOTICE

ASSESSMENT APPEALS BOARD NO. 2

Replaces All Previous Notices

NOTICE IS HEREBY GIVEN of the following seat information and term expirations (in **bold**), appointed by the Board of Supervisors:

Seat 1, Louisa Mendoza, term expires September 3, 2021, must have a minimum of five years professional experience in the State of California as one of the following: certified public accountant or public accountant; licensed real estate broker; attorney; or a property appraiser accredited by a nationally recognized professional organization, certified by the Office of Real Estate Appraisers, or certified by the State Board of Equalization, for a three-year term.

Seat 2, succeeding John Lee, term expires September 2, 2019, must have a minimum of five years professional experience in the State of California as one of the following: certified public accountant or public accountant; licensed real estate broker; attorney; or a property appraiser accredited by a nationally recognized professional organization, certified by the Office of Real Estate Appraisers, or certified by the State Board of Equalization, for a three-year term ending September 5, 2022.

Seat 3, succeeding Mervin Conlan, term expires September 2, 2019, must have a minimum of five years professional experience in the State of California as one of the following: certified public accountant or public accountant; licensed real estate broker; attorney; or a property appraiser accredited by a nationally recognized professional organization, certified by the Office of Real Estate Appraisers, or certified by the State Board of Equalization, for a three-year term ending September 5, 2022.

Seat 4, succeeding Yosef Tahbazof, term expires September 2, 2019, must have a minimum of five years professional experience in the State of California as one of the following: certified public accountant or public accountant; licensed real estate broker; attorney; or a property appraiser accredited by a nationally recognized professional organization, certified by the Office of Real Estate Appraisers, or certified by the State Board of Equalization, for a three-year term ending September 5, 2022.

Seat 5, Daniel Hershkowitz, term expires September 6, 2021, must have a minimum of five years professional experience in the State of California as one of the following: certified public accountant or public accountant; licensed real estate broker; attorney; or a property appraiser accredited by a nationally recognized professional organization, certified by the Office of Real Estate Appraisers, or certified by the State Board of Equalization, for a three-year term.

Seat 6 (Alternate Member), Joyce Lewis, term expires September 6, 2021, must have a minimum of five years professional experience in the State of California as one of the following: certified public accountant or public accountant; licensed real estate broker; attorney; or a property appraiser accredited by a nationally recognized professional organization, certified by the Office of Real Estate Appraisers, or certified by the State Board of Equalization, for a three-year term.

Seat 7 (Alternate Member), Angela Cheung, term expires September 6, 2021, must have a minimum of five years professional experience in the State of California as one of the following: certified public accountant or public accountant; licensed real estate broker; attorney; or a property appraiser accredited by a nationally recognized professional organization, certified by the Office of Real Estate Appraisers, or certified by the State Board of Equalization, for a three-year term.

Seat 8 (Alternate Member), Elizabeth Zareh, term expires September 7, 2020, must have a minimum of five years professional experience in the State of California as one of the following: certified public accountant or public accountant; licensed real estate broker; attorney; or a property appraiser accredited by a nationally recognized professional organization, certified by the Office of Real Estate Appraisers, or certified by the State Board of Equalization, for a three-year term.

<u>Prohibition</u>: No member shall, within the three years immediately preceding his/her appointment to the Board, have been an employee of an assessor's office.

Report: None.

Sunset Date: None.

Additional information relating to the Assessment Appeals Board No. 2 may be obtained by reviewing Administrative Code, Chapter 2B, available at <u>http://www.sfbos.org/sfmunicodes</u> or by visiting the Assessment Appeals Board's website at <u>http://www.sfbos.org/aab</u>.

Interested persons may obtain an application from the Assessment Appeals Board website at <u>http://www.sfbos.org/aab_app</u> or from the Rules Committee Clerk, and should be submitted to: 1 Dr. Carlton B. Goodlett Place, Room 244, San Francisco, CA 94102-4689. <u>All applicants must be residents of San Francisco, unless otherwise stated.</u>

Pursuant to Board of Supervisors Rules of Order 2.32 (Motion No. 05-92) all applicants applying for this Board must complete and submit, with their application, a copy (**not original**) of their Form 700, Statement of Economic Interests. Applications will not be considered if a copy of the Form 700 is not submitted. Form 700, Statement of Economic Interests, may be obtained at <u>http://www.sfbos.org/form700</u>.


<u>Next Steps</u>: Applicants who meet minimum qualifications will be contacted by the Rules Committee Clerk once the Rules Committee Chair determines the date of the hearing. Members of the Rules Committee will consider the appointment(s) at the meeting and applicant(s) may be asked to state their qualifications. The appointment(s) of the individual(s) who are recommended by the Rules Committee will be forwarded to the Board of Supervisors for final approval.

Please Note: Depending upon the posting date, a vacancy may have already been filled. To determine if a vacancy for this Board is still available, or if you require additional information, please call the Rules Committee Clerk at (415) 554-5184.

> Angela Calvillo Clerk of the Board

DATED/POSTED: July 1, 2019

GENDER ANALYSIS OF COMMISSIONS AND BOARDS





City and County of San Francisco London N. Breed Mayor Department on the Status of Women Emily M. Murase, PhD Director



Acknowledgements

The data collection and analysis for this report was conducted by Public Policy Fellow Diana McCaffrey with support from Policy and Projects Director Elizabeth Newman, Associate Director Carol Sacco, and Director Emily Murase, PhD, at the San Francisco Department on the Status of Women.

The San Francisco Department on the Status of Women would like to thank the various policy body members, Commission secretaries, and department staff who graciously assisted in collecting demographic data and providing information about their respective policy bodies.

San Francisco Commission on the Status of Women President Debbie Mesloh Vice President Breanna Zwart Commissioner Shokooh Miry Commissioner Carrie Schwab-Pomerantz Commissioner Andrea Shorter Commissioner Julie D. Soo

Emily M. Murase, PhD, Director Department on the Status of Women

This report is available at the San Francisco Department on the Status of Women website, <u>https://sfgov.org/dosw/gender-analysis-reports</u>.

Contents

| Table of Figures |
|--|
| Executive Summary |
| I. Introduction |
| II. Gender Analysis Findings |
| A. Gender |
| B. Race and Ethnicity11 |
| C. Race and Ethnicity by Gender14 |
| D. LGBTQ Identity16 |
| E. Disability Status16 |
| F. Veteran Status |
| G. Policy Bodies by Budget18 |
| H. Comparison of Advisory Body and Commission and Board Demographics |
| I. Demographics of Mayoral, Supervisorial, and Total Appointees |
| III. Conclusion |
| IV. Methodology and Limitations |
| Appendix |

2

Table of Figures

| Figure 1: Summary Data of Policy Body Demographics, 2019 | 8 |
|---|-------|
| Figure 2: 10-Year Comparison of Representation of Women on Policy Bodies | 8 |
| Figure 3: Commissions and Boards with Highest Percentages of Women, 2019 Compared to 2017, 20 | |
| Figure 4: Commissions and Boards with Lowest Percentage of Women, 2019 Compared to 2017, 202 | |
| | 10 |
| Figure 5: Advisory Bodies with the Highest and Lowest Percentage of Women, 2019 | 10 |
| Figure 6: 10-Year Comparison of People of Color's Representation of Policy Bodies | 11 |
| Figure 7: Race and Ethnicity of Appointees Compared to San Francisco Population, 2019 | 12 |
| Figure 8: Commissions and Boards with Highest Percentage of People of Color, 2019 Compared to 2 | .017, |
| 2015 | 12 |
| Figure 9: Commissions and Boards with Lowest Percentage of People of Color, 2019 Compared to 20 | 017, |
| 2015 | 13 |
| Figure 10: Advisory Bodies with the Highest and Lowest Percentage of People of Color, 2019 | 14 |
| Figure 11: 10-Year Comparison of Representation of Women of Color on Policy Bodies | 14 |
| Figure 12: Appointees by Race/Ethnicity and Gender, 2019 | 15 |
| Figure 13: San Francisco Population by Race/Ethnicity, 2019 | 15 |
| Figure 14: LGBTQ Identity of Appointees, 2019 | 16 |
| Figure 15: LGBTQ Population of Appointees, 2019 | 16 |
| Figure 16: San Francisco Adult Population with a Disability by Gender, 2017 | 17 |
| Figure 17: Appointees with One or More Disabilities by Gender, 2019 | 17 |
| Figure 18: San Francisco Adult Population with Military Service by Gender, 2017 | 17 |
| Figure 19: Appointees with Military Service, 2019 | 17 |
| Figure 20: Percent of Women, Women of Color, and People of Color on Commissions and Boards wi | ith |
| Largest and Smallest Budgets in Fiscal Year 2018-2019 | 18 |
| Figure 21: Demographics of Commissions and Boards with Largest Budgets, 2019 | 19 |
| Figure 22: Demographics of Commissions and Boards with Smallest Budgets, 2019 | 19 |
| Figure 23: Demographics of Appointees on Commission and Boards and Advisory Bodies, 2019 | 20 |
| Figure 24: Demographics of Mayoral, Supervisorial, and Total Appointees, 2019 | 20 |
| Figure 25: Policy Body Demographics, 2019 | |
| Figure 26: San Francisco Population Estimates by Race/Ethnicity, 2017 | 26 |
| Figure 27: San Francisco Population Estimates by Race/Ethnicity and Gender, 2017 | 26 |

3

Executive Summary

In 2008, San Francisco voters overwhelmingly approved a City Charter Amendment (section 4.101) establishing as City policy for the membership of Commissions and Boards to reflect the diversity of San Francisco's population, and that appointing officials be urged to support the nomination, appointment, and confirmation of these candidates. Additionally, it requires the San Francisco Department on the Status of Women to conduct and publish a gender analysis of Commissions and Boards every two years.

The 2019 Gender Analysis of Commissions and Boards includes more policy bodies such as task forces, committees, and advisory bodies, than previous analyses, which were limited to Commissions and Boards. Data was collected from 84 policy bodies and from a total of 741 members mostly appointed by the Mayor and Board of Supervisors. These policy bodies fall under two categories designated by the San Francisco Office of the City Attorney.¹ The first category, referred to as "Commissions and Boards," are policy bodies with decision-making authority and whose members are required to submit financial disclosures to the Ethics Commission. The second category, referred to as "Advisory Bodies," are policy bodies with advisory function whose members do *not* submit financial disclosures to the Ethics Commission. The second category and appointees both comprehensively as a whole and separately by the two categories.

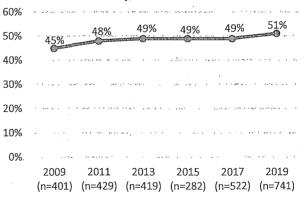
The 2019 Gender Analysis evaluates the representation of women; people of color; lesbian, gay, bisexual, transgender, queer, and questioning (LGBTQ) individuals; people with disabilities; and veterans on San Francisco policy bodies.

Key Findings

Gender

- Women's representation on policy bodies is 51%, slightly above parity with the San Francisco female population of 49%.
- Since 2009, there has been a small but steady increase in the representation of women on San Francisco policy bodies.

10-Year Comparison of Representation of Women on Policy Bodies

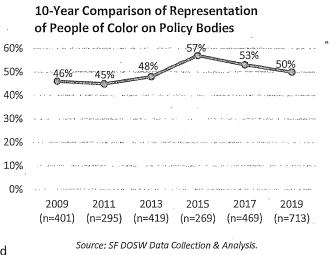


Source: SF DOSW Data Collection & Analysis.

¹ "List of City Boards, Commissions, and Advisory Bodies Created by Charter, Ordinance, or Statute," Office of the City Attorney, https://www.sfcityattorney.org/wp-content/uploads/2016/01/Commission-List-08252017.pdf, (August 25, 2017).

Race and Ethnicity

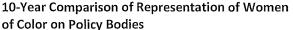
- People of color are underrepresented on policy bodies compared to the population. Although people of color comprise 62% of San Francisco's population, just 50% of appointees identify as a race other than white.
- While the overall representation of people of color has increased between 1 2009 and 2019, as the Department collected data on more appointees, the representation of people of color has decreased over the last few years. The percentage of appointees of color decreased from 53% in 2017 to 49% in 2019.

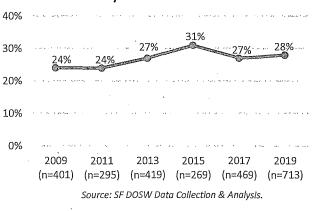


As found in previous reports, Latinx and Asian groups are underrepresented on San Francisco policy bodies compared to the population. Latinx individuals are 14% of the population but make up only 8% of appointees. Asian individuals are 31% of the population but make up only 18% of appointees.

Race and Ethnicity by Gender

- On the whole, women of color are 32% of the San Francisco population, and 28% of appointees. Although still below parity, 28% is a slight increase compared to 2017, which showed 27% women of color appointees.
- Meanwhile, men of color are underrepresented at 21% of appointees compared to 31% of the San Francisco population.





- Both White women and men are overrepresented on San Francisco policy bodies.
 White women are 23% of appointees compared to 17% of the San Francisco population.
 White men are 26% of appointees compared to 20% of the population.
- Black and African American women and men are well-represented on San Francisco policy bodies. Black women are 9% of appointees compared to 2.4% of the population, and Black men are 5% of appointees compared to 2.5% of the population.
- Latinx women are 7% of the San Francisco population but 3% of appointees, and Latinx men are 7% of the population but 5% of appointees.
- Asian women are 17% of the San Francisco population but 11% of appointees, and Asian men are 15% of the population but just 7% of appointees.

Additional Demographics

- Out of the 74% of appointees who responded to the survey question on LGBTQ identity, 19% identify as lesbian, gay, bisexual, transgender, nonbinary, queer, or questioning, and 81% of appointees identify as straight/heterosexual.
- Out of the 70% of appointees who responded to the question on disability, 11% identify as having one or more disabilities, which is just below the 12% of the adult population with a disability in San Francisco.
- Out of the 67% of appointees who responded to the question on veteran status, 7% have served in the military compared to 3% of the San Francisco population.

Proxies for Influence: Budget & Authority

- Although women are half of all appointees, those Commissions and Boards with the largest budgets have fewer women and especially fewer women of color. Meanwhile, women exceed representation on Boards and Commissions with the smallest budgets and women of color reach parity with the population on the smallest budgeted Commissions and Boards.
- Although still underrepresented relative to the San Francisco population, there is a larger percentage of people of color on Commissions and Boards with both the largest and smallest budgets compared to overall appointees.
- The percentage of total women is greater on Advisory Bodies than Commissions and Boards. Women are 54% of appointees on Advisory Bodies and 48% of appointees on Commissions and Boards. However, the percentages of people of color and women of color on Commissions and Boards exceed the percentages of people of color and women of color on Advisory Bodies.

Appointing Authorities

Mayoral appointments include 55% women, 52% people of color, and 30% women of color, which is more diverse by gender and race compared to both Supervisorial appointments and total appointments.

| | Women | People of Color | Women of Color | LGBTQ | Disability Status | Veteran Status |
|---|-------|--------------------|-------------------|---------|---|-------------------|
| San Francisco Population | 49% | 62% | 32% | 6%-15%* | 12% | 3% |
| Total Appointees | 51% | 50% | 28% | 19% | 11% | 7% |
| 10 Largest Budgeted Commissions & Boards | 41% | 55% | 23% | | n Dangareng menetikan sem Bengaren barrentikan sem | |
| 10 Smallest Budgeted Commissions & Boards | 52% | 54% | 32% | | | |
| Commissions and Boards | 48% | 52% | 30% | | non an an an Britan Marina an Angelar Britan | |
| Advisory Bodies | 54% | 49% | 28% | | | |

Demographics of Appointees Compared to the San Francisco Population

Sources: 2017 American Community Survey 5-Year Estimates, SF DOSW Data Collection & Analysis, 2019, *Note: Estimates vary by source. See page 16 for a detailed breakdown.

I. Introduction

Inspired by the 4th UN World Conference on Women in Beijing, San Francisco became the first city in the world to adopt a local ordinance reflecting the principles of the U.N. Convention on the Elimination of All Forms of Discrimination (CEDAW), an international bill of rights for women. The CEDAW Ordinance was passed unanimously by the San Francisco Board of Supervisors and signed into law by Mayor Willie L. Brown, Jr. on April 13, 1998.² In 2002, the CEDAW Ordinance was revised to address the intersection of race and gender and incorporate reference to the UN Convention on the Elimination of all Forms of Race Discrimination. The Ordinance requires City Government to take proactive steps to ensure gender equity and specifies "gender analysis" as a preventive tool to identify and address discrimination. Since 1998, the Department on the Status of Women has employed this tool to analyze the operations of 10 City Departments using a gender lens.

In 2007, the Department on the Status of Women conducted the first gender analysis to evaluate the number of women appointed to City Commissions and Boards. The findings of this analysis informed a City Charter Amendment developed by the Board of Supervisors for the June 2008 Election. This City Charter Amendment (Section 4.101) was overwhelmingly approved by voters and made it city policy that:

- The membership of Commissions and Boards are to reflect the diversity of San Francisco's population,
- Appointing officials are to be urged to support the nomination, appointment, and confirmation
 of these candidates, and
- The Department on the Status of Women is required to conduct and publish a gender analysis of Commissions and Boards every 2 years.

The 2019 Gender Analysis examines the representation of women; people of color; lesbian, gay, bisexual, transgender, queer, and questioning (LGBTQ) individuals; people with disabilities; and veterans on San Francisco policy bodies primarily appointed by the Mayor and the Board of Supervisors. This year's analysis included more outreach to policy bodies as compared to previous analyses that were limited to Commissions and Boards. As a result, more appointees were included in the data collection and analysis than even before. These policy bodies fall under two categories designated by the San Francisco Office of the City Attorney. The first category, referred to as "Commissions and Boards;" are policy bodies with decision-making authority and whose members are required to submit financial disclosures to the Ethics Commission, and the second category, referred to as "Advisory Bodies," are policy bodies with advisory function whose members do not submit financial disclosures to the Ethics Commission of methodology and limitations can be found at the end of this report on page 23.

² San Francisco Administrative Code Chapter 33.A.

http://library.amlegal.com/nxt/gateway.dll/California/administrative/chapter33alocalimplementationoftheunited? f=templates\$fn=default.htm\$3.0\$vid=amlegal:sanfrancisco_ca\$anc=JD_Chapter33A.

II. Gender Analysis Findings

Many aspects of San Francisco's diversity are reflected in the overall population of appointees on San Francisco policy bodies. The analysis includes 84 policy bodies, of which 823 of the 887 seats are filled leaving 7% vacant. As outlined below in the summary chart, slightly more than half of appointees are women, half of appointees are people of color, 28% are women of color, 19% are LGBTQ, 11% have a disability, and 7% are veterans.

| Appointee Demographics | Percentage of Appointees |
|----------------------------------|--------------------------|
| Women (n=741) | . 51% |
| People of Color (n=706) | 50% |
| Women of Color (n=706) | 28% |
| LGBTQ Identified (n=548) | . 19% |
| People with Disabilities (n=516) | 11% |
| Veteran Status (n=494) | 7% |

Figure 1: Summary Data of Policy Body Demographics, 2019

Source: SF DOSW Data Collection & Analysis.

However, further analysis reveals underrepresentation of particular groups. Subsequent sections present comprehensive data analysis providing comparison to previous years, detailing the variables of gender, race/ethnicity, LGBTQ identity, disability, veteran status, and policy body characteristics of budget size, decision-making authority, and appointment authority.

A. Gender

On San Francisco policy bodies, 51% of appointees identify as women, which is slightly above parity compared to the San Francisco female population of 49%. The representation of women remained stable at 49% from 2013 until 2017. This year, the representation of women increased by 2 percentage points, which could be partly due to the larger sample size used in this year's analysis compared to previous years. A 10-year comparison shows that the representation of women appointees has gradually increased since 2009 by a total of six percentage points.

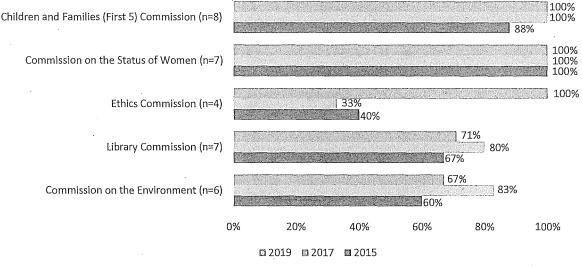


| 60% | | | د په موجو د | | | · · · · · · · · |
|-----|--------------------------|---------------------------------------|--|---|---------------------------|---------------------|
| 50% | 45% | 48% | 49% | 49% | 49% | 51% |
| 40% | | | n, e e iyan | ·· · · · · · · · · · · | ويهرون والمحاصرين مروانحر | en ann an ann an an |
| 30% | •••• • • • • • • • • • • | a a ser a ser po | مىر 1 يەسىيەسىر راق مە | n a na sa | a | , |
| 20% | | 18 96 P | | | aga ti nashiri tina ka | en a a base na |
| 10% | | | an a | | | . · · · · · · |
| 0% | مير بر م | · · · · · · · · · · · · · · · · · · · | | and a second | | |
| | 2009 (n=401) | 2011 (n=429) | 2013 (n=419) | 2015 (n=282) | 2017 (n=522) | 2019 (n=741) |

Source: SF DOSW Data Collection & Analysis.

Figures 3 and 4 analyze Commissions and Boards. Figure 3 showcases the five Commissions and Boards with the highest representation of women appointees as compared to 2015 and 2013. The Children and Families (First Five) Commission and the Commission on the Status of Women are currently comprised of all women appointees. This finding has been consistent for the Commission on the Status of Women in 2015 and 2017. While the Ethics Commission has 100% women appointees, much more than 2015 and 2017, its small size of five appointees means that minimal changes in its demographic composition greatly impacts percentages. This is also the case for other policy bodies with a small number of members. The Library Commission and the Commission on the Environment are fourth and fifth on the list at 71% and 67% women, respectively, with long standing female majorities on each.

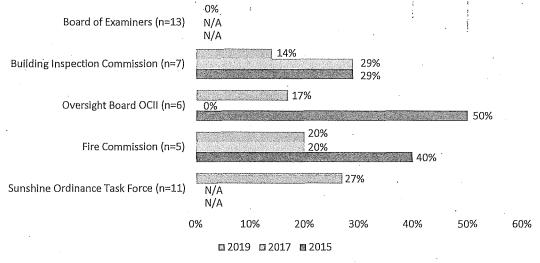
Figure 3: Commissions and Boards with Highest Percentages of Women, 2019 Compared to 2017, 2015



Source: SF DOSW Data Collection & Analysis.

Out of the Commissions and Boards in this section, 23 have 40% or less women. The five Commissions and Boards with the lowest representation of women are displayed in Figure 4. The lowest percentage is found on the Board of Examiners where currently *none* of the 13 appointees are women. Unfortunately, demographic data is unavailable for the Board of Examiners for 2017 and 2015. Next is the Building Inspection Commission at 14%, which is a decrease of female representation compared to 2017 and 2015. The Oversight Board of Community Investment and Infrastructure, Fire Commission, and Sunshine Ordinance Task Force also have some of the lowest percentages of women at 17%, 20%, and 27%, respectively. Unfortunately, the Sunshine Ordinance Task Force did not participate in previous analyses and therefore demographics data is unavailable for 2017 and 2015.

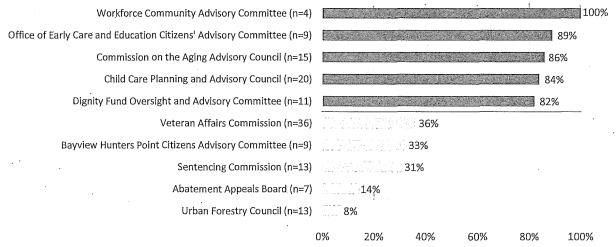
Figure 4: Commissions and Boards with Lowest Percentage of Women, 2019 Compared to 2017, 2015



Source: SF DOSW Data Collection & Analysis.

In addition to Commissions and Boards, Advisory Bodies were examined for the highest and lowest percentages of women. This is the first year such bodies have been included, thus comparison to previous years is unavailable. Figure 9 below displays the five Advisory Bodies with the highest and the five with the lowest representations of women. The Workforce Community Advisory Committees has the greatest representation of women at 100%, followed by the Office of Early Care and Education Citizen's Advisory Committee at 89%. The Advisory Bodies with the lowest percentage of women are the Urban Forestry Council at 8% of the 13-member body and the Abatement Appeals Board at 14% of the 7-member body.

Figure 5: Advisory Bodies with the Highest and Lowest Percentage of Women, 2019



Source: SF DOSW Data Collection & Analysis.

B. Race and Ethnicity

Data on racial and ethnic identity was collected for 706, or 95%, of the 741 surveyed appointees. Although half of appointees identify as a race or ethnicity other than white or Caucasian, people of color are still underrepresented compared to the San Francisco population of 62%. The representation of people of color has increased since 2009 but has decreased following 2015. The number of appointees analyzed increased substantially in 2017 and 2019 compared to 2015, and these larger data samples have coincided with smaller percentages of people of color. The percentage decrease following 2017 could be partially due to the inclusion of more policy and advisory bodies, as the representation of people of color on Commissions and Boards dropped only slightly from 53% in 2017 to 52% in 2019.

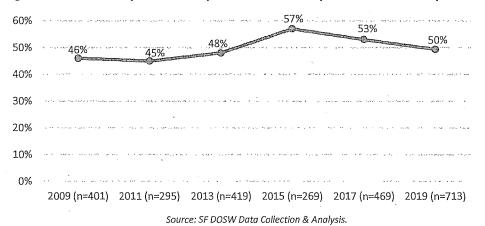


Figure 6: 10-Year Comparison of Representation of People of Color on Policy Bodies

The racial and ethnic breakdown of policy body members compared to the San Francisco population is shown in Figure 7. This analysis reveals underrepresentation and overrepresentation in San Francisco policy bodies for certain racial and ethnic groups. Half of all appointees are white, an overrepresentation by more than 10 percentage points. The Black and African American community is well represented on appointed policy bodies at 14% compared to 5% of the population of San Francisco. Characterizing this as an overrepresentation is inaccurate given the representation of Black or African American people on policy bodies has been consistent over the years while the San Francisco population has declined over the same period.³ Furthermore, the most recent nationwide estimate for the Black or African American population is 13%, which is nearly equal to the 14% of Black or African American appointees present on San Francisco policy bodies.⁴

Considerably underrepresented racial and ethnic groups on San Francisco policy bodies compared to the San Francisco population are individuals who identify as Asian or Latinx. While Asians are 31% of the San Francisco population, they only make up 18% of appointees. While the Latinx population of San Francisco is 14%, only 8% of appointees are Latinx. Although there is a small population of Native

³ Samir Gambhir and Stephen Menendian, "Racial Segregation in the Bay Area, Part 2," *Haas Institute for a Fair and Inclusive Society* (2018).

⁴ US Census Bureau, 2018, Retrieved from https://www.census.gov/quickfacts/fact/table/US/PST045218.

Americans and Alaska Natives in San Francisco of 0.4%, none of the surveyed appointees identified themselves as such.

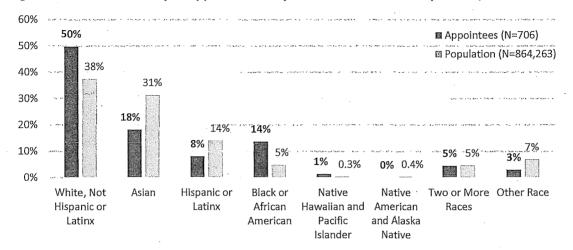
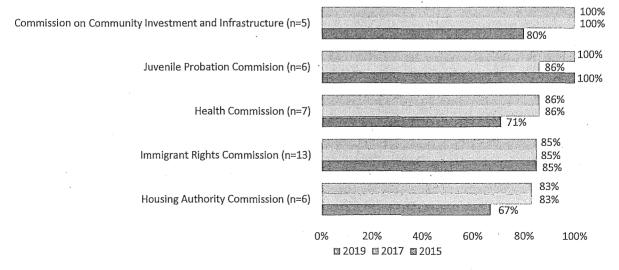


Figure 7: Race and Ethnicity of Appointees Compared to San Francisco Population, 2019

The next two graphs illustrate Commissions and Boards, and Advisory Bodies with the highest and lowest percentages of people of color. As shown in Figure 8, the Commission on Community Investment and Infrastructure remained at 100% from 2017, while the Juvenile Probation Commission has returned to 100% this year after a dip in 2017. Next is the Health Commission, Immigrant Rights Commission, and Housing Authority Commission at 86%, 85%, and 83%, respectively. Percentages of people of color on both the Health Commission and the Housing Authority Commission increased following 2015, and have remained consistent since 2017.

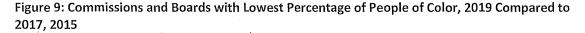
Figure 8: Commissions and Boards with Highest Percentage of People of Color, 2019 Compared to 2017, 2015

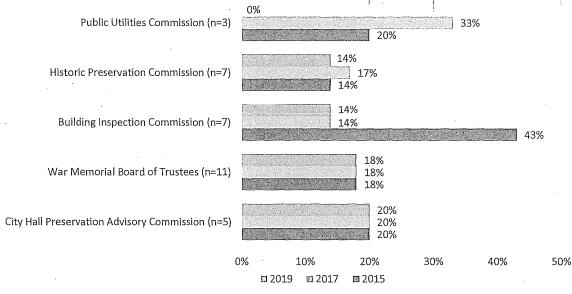


Source: SF DOSW Data Collection & Analysis.

Sources: 2017 American Community Survey 5-Year Estimates, SF DOSW Data Collection & Analysis.

There are 23 policy bodies that have 40% or less appointees who identified a racial and ethnic category other than white. Although the Public Utilities Commission has two vacancies, *none* of the current appointees identify as people of color. The Historic Preservation Commission and Building Inspection Commission are both at 14% representation for people of color. The Building Inspection Commission had a large drop from 43% in 2015, with the percentage of people of color decreasing to 14% in 2017 and remaining at this percent for 2019. Lastly, the War Memorial Board of Trustees and City Hall Preservation Advisory Commission have 18% and 20%, respectively.





Source: SF DOSW Data Collection & Analysis.

In addition to Commissions and Boards, Advisory Bodies were examined for the highest and lowest percentages of people of color. This is the first year such bodies have been included, thus comparison to previous years is unavailable. All members of the Workforce Community Advisory Committee are people of color. People of color comprise 80% of the Sugary Drinks Distributor Tax Advisory Committee, and 75% of appointees on the Children, Youth and Their Families Oversight and Advisory Committee, the Golden Gate Park Concourse Authority, and the Local Homeless Coordinating Board. Out of the five Advisory Bodies with the lowest representation of people of color, the Ballot Simplification Committee and the Mayor's Disability Council have 25% appointees of color, and the Abatement Appeals Board has 14% appointees of color. The Urban Forestry and the Pedestrian Safety Advisory Committee have no people of color currently serving.

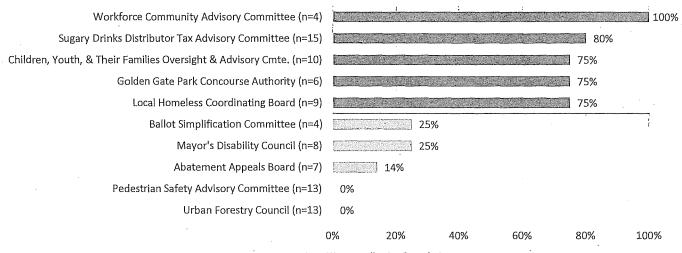
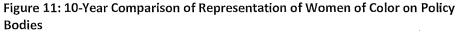


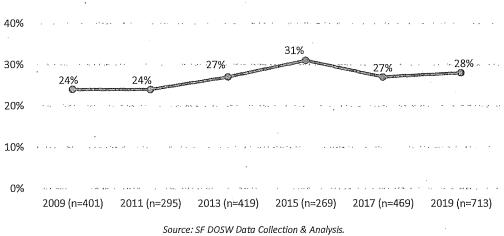
Figure 10: Advisory Bodies with the Highest and Lowest Percentage of People of Color, 2019

Source: SF DOSW Data Collection & Analysis.

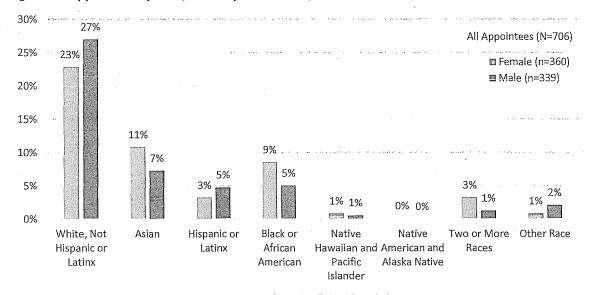
C. Race and Ethnicity by Gender

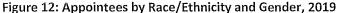
White men and women are overrepresented on San Francisco policy bodies, while Asian and Latinx men and women are underrepresented. While women of color continue to be underrepresented at 28% compared to the San Francisco population of 32%, this is a slight increase from 2017 which showed 27% women of color. Meanwhile, men of color are 21% of appointees compared to 31% of the San Francisco population.

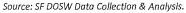




The following figures present the breakdown for appointees and the San Francisco population by race and ethnicity and gender. White men and women are overrepresented, holding 27% and 23% of appointments, respectively, compared to 20% and 17% of the population, respectively. Asian men and women are both greatly underrepresented with Asian women making up 11% of appointees compared to 17% of the population while Asian men comprise 7% of appointees and 15% of the population. Latinx men and women are also underrepresented, particularly Latinx women, who are 3% of appointees and 7% of the population, while Latinx men are 5% of appointees and 7% of the population. Black or African American men and women are well-represented with Black women comprising 9% of appointees and Black men comprising 5% of appointees. Pacific Islander men and women, and multiethnic women also exceed parity with the population. Although Native American men and women make up only 0.4% of San Francisco's population, none of the surveyed appointees identified themselves as such.







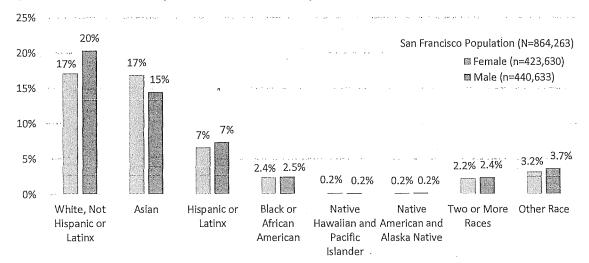


Figure 13: San Francisco Population by Race/Ethnicity, 2019

Source: 2017 American Community Survey 5-Year Estimates.

D. LGBTQ Identity

Lesbian, gay, bisexual, transgender, queer, and questioning (LGBTQ) identity data was collected from 548, or 75%, of the 741 surveyed appointees, which is much more data on LGBTQ identity compared to previous reports. Due to limited and outdated information on the population of the LGBTQ community in San Francisco, it is difficult to adequately assess the representation of the LGBTQ community. However, compared to available San Francisco, larger Bay Area, and national data, the LGBTQ community is well represented on San Francisco policy bodies. Recent research estimates the national LGBT population is 4.5%.⁵ The LGBT population of the San Francisco and greater Bay Area is estimated to rank the highest of U.S. cities at 6.2%,⁶ while a 2006 survey found that 15.4% of adults in San Francisco identify as LGBT⁷.

Of the appointees who responded to this question, 19% identify as LGBTQ and 81% identify as straight or heterosexual. Of the LGBTQ appointees, 48% identify as gay, 23% as lesbian, 17% as bisexual, 7% as queer, 5% as transgender, and 1% as questioning. Data on LGBTQ identity by race was not captured. Efforts to capture data on LGBTQ identity by race for future reports would enable more intersectional analysis.



81%

□ LGBTQ

Source: SF DOSW Data Collection & Analysis.

19%

Straight/Heterosexual

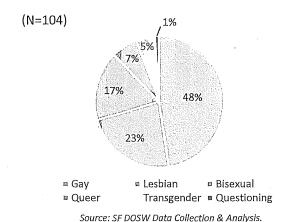


Figure 15: LGBTQ Population of Appointees, 2019

(N=548)

E. Disability Status

Overall, 12% of adults in San Francisco have one or more disabilities, and when broken down by gender, 6.2% are women and 5.7% are men. Disability data for transgender and gender non-conforming individuals in San Francisco is currently unavailable. Data on disability was obtained from 516, or 70%, of the 714 appointees who participated in the survey. Of the 516 appointees, 11.2% reported to have one

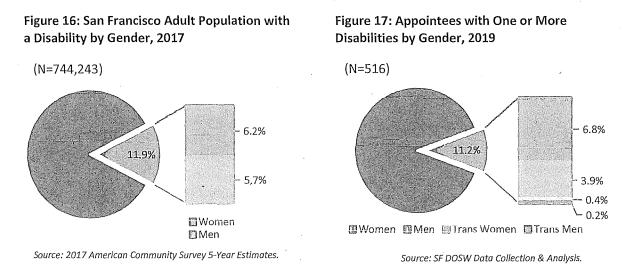
⁶ Gary J. Gates and Frank Newport, "San Francisco Metro Area Ranks Highest in LBGT Percentage," *GALLUP* (March 20, 2015) https://news.gallup.com/poll/182051/san-francisco-metro-area-ranks-highest-lgbt-

⁷ Gary J. Gates, "Same Sex Couples and the Gay, Lesbian, Bisexual Population: New Estimates from the American Community Survey," *The Williams Institute on Sexual Orientation Law and Public Policy, UCLA School of Law* (2006).

⁵ Frank Newport, "In U.S., Estimate of LGBT Population Rises to 4.5%," *GALLUP* (May 22, 2018) https://news.gallup.com/poll/234863/estimate-lgbt-population-rises.aspx.

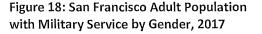
percentage.aspx?utm_source=Social%20Issues&utm_medium=newsfeed&utm_campaign=tiles.

or more disabilities, which is near parity with the San Francisco population. Of the 11.2% appointees with one or more disabilities, 6.8% are women, 3.9% are men, 0.4% are trans women, and 0.2% are trans men.

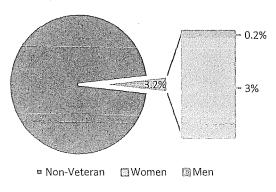


F. Veteran Status

Overall, 3.2% of the adult population in San Francisco has served in the military. There is a considerable difference by gender, as male veterans are 3% and female veterans are 0.2% of the population. Data on veteran status was obtained from 494, or 67%, of appointees who participated in the survey. Of the 494 appointees who responded to this question, 7.1% have served in the military. Like the San Francisco population, there is a large difference by gender, as men comprise 5.7% and women make up only 1.2% of the total number of veteran appointees. Of participating appointees, 0.2% of veterans are trans women. Veteran status data on transgender and gender non-conforming individuals in San Francisco is currently unavailable.



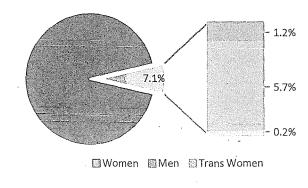
(N=747,896)



Source: 2017 American Community Survey 5-Year Estimates.

Figure 19: Appointees with Military Service, 2019

(N=494)



Source: SF DOSW Data Collection & Analysis.

G. Policy Bodies by Budget

This report also examines whether policy bodies with the largest and smallest budget sizes and other characteristics are demographically representative of the San Francisco population. In this section, budget size is used as a proxy for influence. Although this report has expanded the scope of analysis to include more policy bodies compared to previous reports, this section of analysis was limited to Commissions and Boards with decision-making authority and whose members file financial disclosures with the Ethics Commission. The purpose of this analysis is to evaluate the demographics for the spectrum of budgetary influence of policy bodies with decision-making authority in San Francisco.

Overall, appointees from the 10 largest budgeted Commissions and Boards are 55% people of color, 41% women, and 23% women of color. Appointees from the 10 smallest budgeted Commissions and Boards are 54% people of color, 52% women, and 32% women of color. Although still below parity with the San Francisco population, the representation of people of color on both the largest and smallest budgeted policy bodies is greater than the percentage of people of color for all appointees combined (50%). For women and women of color, their representation meets or exceeds parity with the population on the 10 smallest budgeted bodies. However, it falls far below parity for the 10 largest budgeted bodies. The representation of total women and women of color is greater on smaller budgeted policy bodies by 27%, and 39%, respectively.

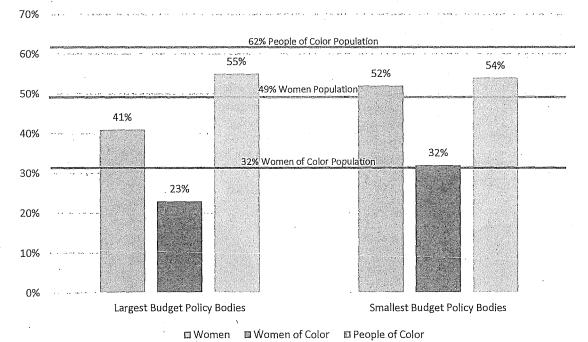


Figure 20: Percent of Women, Women of Color, and People of Color on Commissions and Boards with Largest and Smallest Budgets in Fiscal Year 2018-2019

·

Source: SF DOSW Data Collection & Analysis.

| Body | FY18-19 Budget | Total Seats | Filled seats | Women | Women of Color | People of Color |
|--|-----------------|----------------|--------------|-------|-------------------|--------------------|
| Health Commission | \$2,200,000,000 | 7 | 7 | 29% | 14% | 86% |
| Public Utilities Commission | \$1,296,600,000 | 5 | 3 | 67% | 0% | 0% |
| MTA Board of Directors and Parking Authority Commission | \$1,200,000,000 | • 7 | 7 | 57% | 14% | 43% |
| Airport Commission | \$1,000,000,000 | 5 | 5 | 40% | 20% | 40% |
| Commission on Community Investment and Infrastructure | \$745,000,000 | 5 | 5 | 60% | 60% | 100% |
| Police Commission | \$687,139,793 | 7 | 7 | 43% | 43% | 71% |
| Health Authority (Plan Governing Board) | \$666,000,000 | 19 | 15 | 33% | 27% | 47% |
| Human Services Commission | \$529,900,000 | 5 | 5 | 40% | 0% | 40% |
| Fire Commission | \$400,721,970 | - 5 | 5 | 20% | 20% | 40% |
| Aging and Adult Services Commission | \$334,700,000 | 7 | 7 | 43% | 14% | 57% |
| Total | \$9,060,061,763 | 72 | 66 | 41% | 23% | 55% |

Figure 21: Demographics of Commissions and Boards with Largest Budgets, 2019

Source: SF DOSW Data Collection & Analysis.

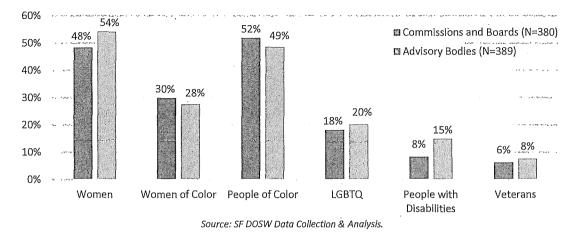
Figure 22: Demographics of Commissions and Boards with Smallest Budgets, 2019

| Body | FY18-19 Budget | Total Seats | Filled Seats | Women | Women of color | People of Color |
|---------------------------------------|----------------|----------------|-----------------|-------|-------------------|--------------------|
| Rent Board Commission | \$8,543,912 | 10 | 9 | 44% | 11% | 33% |
| Commission on the Status of Women | \$8,048,712 | 7 | 7 | 100% | 71% | 71% |
| Ethics Commission | \$6,458,045 | 5 | 4 | 100% | 50% | 50% |
| Human Rights Commission | \$4,299,600 | 12 | 10 | 50% | 50% | 70% |
| Small Business Commission | \$2,242,007 | 7 | 7 | 43% | 29% | 43% |
| Civil Service Commission | \$1,262,072 | 5 | 4 | 50% | 0% | 25% |
| Board of Appeals | \$1,072,300 | 5 | 5 | 40% | 20% | 40% |
| Entertainment Commission | \$1,003,898 | 7 | 7 | 29% | 14% | 57% |
| Assessment Appeals Board No.1, 2, & 3 | \$663,423 | 24 | 18 | 39% | 22% | 44% |
| Youth Commission | \$305,711 | 17 | 16 | 56% | 44% | 75% |
| Total | \$33,899,680 | 99 | 87 | 52% | 32% | 54% |

Source: SF DOSW Data Collection & Analysis.

H. Comparison of Advisory Body and Commission and Board Demographics

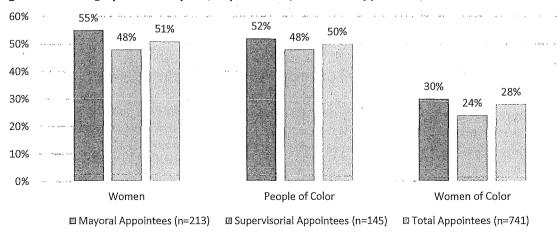
The comparison of the two policy body categories in this section provides another proxy for influence, as Commissions and Boards whose members file disclosures of economic interest have greater decisionmaking authority in San Francisco than Advisory Bodies whose members do not file economic interest disclosures. The percentages of total women, LGBTQ people, people with disabilities, and veterans are larger for total appointees on Advisory Bodies. However, the percentages of women of color and people of color on Commissions and Boards slightly exceeds the percentages of women of color and people of color on Advisory Bodies.





I. Demographics of Mayoral, Supervisorial, and Total Appointees

Figure 24 compares the representation of women, women of color, and people of color for appointments made by the Mayor, Board of Supervisors, and by the total of all approving authorities combined. Mayoral appointments are more diverse, and consist of more women, women of color, and people of color compared to Supervisorial appointments. Mayoral appointments include 55% women, 30% women of color, and 52% people of color, while Supervisorial appointments are 48% women, 24% women of color, and 48% people of color. The total of all approving authorities combined average out at 51% women, 28% women of color, and 50% people of color. This disparity in diversity between Mayoral and Supervisorial appointments may be due in part to the appointment section process for each authority. The 11-member Board of Supervisors only sees applicants for specific bodies through the 3-member Rules Committee or by designees, stipulated in legislation (e.g. "renter," "landlord," "consumer advocate"), whereas the Mayor typically has the ability to take total appointments into account during selections, and can therefore better address gaps in diversity.





Source: SF DOSW Data Collection & Analysis.

III. Conclusion

Since the first gender analysis of Commissions and Boards in 2007, the representation of women appointees on San Francisco policy bodies has gradually increased. The *2019 Gender Analysis* finds the percentage of women appointees is 51%, which slightly exceeds the population of women in San Francisco.

When appointee demographics are analyzed by gender and race, women of color continue to be underrepresented on San Francisco policy bodies compared to the San Francisco population. Most notably underrepresented are Asian women who make up 17% of the population but only 11% of appointees, and Latinx women who make up 7% of the population but only 3% of appointees. Additionally, men of color are underrepresented relative to their San Francisco population, primarily Asian and Latinx men.

Furthermore, when analyzing the demographic composition of larger and smaller budgeted Commissions and Boards, women are underrepresented on those with the largest budgets, and overrepresented or reach parity with the population on smaller budgeted Commissions and Boards. These two trends are amplified for women of color appointees. Women comprise 41% of total appointees on the largest budgeted policy bodies, which is 8 percentage points below the population, and women of color comprise 23% of total appointees on the largest budgeted policy bodies, 9 percentage points below their San Francisco population. Comparatively, women are 52% of total appointees on the smallest budgeted policy bodies, and women of color are 32% of appointees, which is equal to the San Francisco population. However, the issue of largest and smallest budgeted policy bodies does not seem to impact the representation of people of color. People of color make up 55% of appointees on the largest budgeted policy bodies and 54% of appointees on the smallest budgeted policy bodies compared to 50% of total appointees. Nonetheless, these percentages still fall below the San Francisco population of people of color at 62%.

In addition to using budget size as a proxy for influence, this report analyzed demographic characteristics of appointees on Commissions and Boards who file disclosures of economic interest and have decision-making authority, and appointees on Advisory Bodies who do not file economic interest disclosures. Over half (54%) of appointees on Advisory Bodies are women, while 48% of appointees on Commissions and Boards are women. Although 48% is only slightly below the San Francisco population of women, women comprise a decently higher percentage of appointees on Advisory Bodies compared to Commissions and Boards.

This year's report features more data on LGBTQ identity, veteran status, and disability than previous gender analyses. The *2019 Gender Analysis* found a relatively high representation of LGBTQ individuals on San Francisco policy bodies. For the appointees that provided LGBTQ identity information, 19% identify as LGBTQ with the largest subset being gay men at 48%. It is recommended for future gender analyses to collect LGBTQ data by race and gender to provide additional intersectional analysis. The representation of appointees with disabilities is 11%, just below the 12% population. Veterans are highly represented on San Francisco policy bodies at 7% compared to the veteran population of 3%.

Additionally, this report evaluates and compares the representation of women, women of color, and people of color appointees by the Mayor, Board of Supervisors, and by the total of all approving authorities combined. Mayoral appointees include 55% women, 30% women of color, and 52% people

of color, which overall is more diverse by gender and race compared to both Supervisorial appointees and total appointees.

This report is intended to advise the Mayor, Board of Supervisors, and other appointing authorities, as they select appointments for policy bodies of the City and County of San Francisco. In spirit of the 2008 City Charter Amendment that establishes this biennial Gender Analysis report requirement and the importance of diversity on San Francisco policy bodies, efforts to address gaps in diversity and inclusion should remain at the forefront when making appointments in order to accurately reflect the population of San Francisco.

IV. Methodology and Limitations

This report focuses on City and County of San Francisco Commissions, Boards, Task Forces, Councils, and Committees that have the majority of members appointed by the Mayor and Board of Supervisors and that have jurisdiction limited to the City. The gender analysis reflects data from the policy bodies that provided information to the Department on the Status of Women through digital and paper survey.

Data was requested from 90 policy bodies and acquired from 84 different policy bodies and a total of 741 appointees. A Commissioner or Board member's gender identity, race/ethnicity, sexual orientation, disability status, and veteran status were among data elements collected on a voluntary basis. Data on lesbian, gay, bisexual, transgender, queer, or questioning (LGBTQ) identity, disability, and veteran status of appointees were incomplete or unavailable for some appointees but are included to the extent possible. As the fundamental objective of this report is to surface patterns of underrepresentation, every attempt has been made to reflect accurate and complete information in this report. Data for some policy bodies was incomplete, and all appointees who responded were included in the total demographic categories. Only policy bodies with full data on gender and race for all appointees were included in sections comparing demographics of individual bodies. It should be noted that for policy bodies with a small number of members, the change of a single individual greatly impacts the percentages of demographic categories. As such, these percentages should be interpreted with this in mind.

The surveyed policy bodies fall under two categories designated by the San Francisco Office of the City Attorney document entitled *List of City Boards, Commissions, and Advisory Bodies Created by Charter, Ordinance, or Statute.*⁸ This document separates San Francisco policy bodies into two different categories. The first category includes Commissions and Boards with decision-making authority and whose members are required to submit financial disclosures with the Ethics Commission, and the second category encompasses Advisory Bodies whose members do not submit financial disclosures with the Ethics Commission. Depending on the analysis criteria in each section of this report, the surveyed policy bodies and appointees are either examined comprehensively as a whole or examined separately in the two categories designated by the Office of the City Attorney.

Data from the U.S. Census 2013-2017 American Community Survey 5-Year Estimates provides a comparison to the San Francisco population. Figures 26 and 27 in the Appendix display these population estimates by race/ethnicity and gender.

⁸ "List of City Boards, Commissions, and Advisory Bodies Created by Charter, Ordinance, or Statute," Office of the City Attorney, https://www.sfcityattorney.org/wp-content/uploads/2016/01/Commission-List-08252017.pdf, (August 25, 2017).

Appendix

Figure 25: Policy Body Demographics, 2019⁹

| Policy Body | Total Seats | Filled Seats | FY18-19 Budget | Women | Women of Color | People of Color |
|--|----------------|-----------------|-----------------|-------|-------------------|--------------------|
| Abatement Appeals Board | 7 | 7 | \$76,500,000 | 14% | 0% | 14% |
| Aging and Adult Services Commission | 7 | 7 | \$334,700,000 | · 57% | 33% | 57% |
| Airport Commission | 5 | 5 | \$1,000,000,000 | 40% | 50% | 40% |
| Arts Commission | 15 | 15 | \$37,000,000 | 67% | 50% | 60% |
| Asian Art Commission | 27 | 27 | \$30,000,000 | 63% | 71% | 59% |
| Assessment Appeals Board No.1 | 8 | . 5 | \$663,423 | 20% | 0% | 20% |
| Assessment Appeals Board No.2 | 8 | 8 | | 50% | 75% | 63% |
| Assessment Appeals Board No.3 | . 8 | 4 | | 50% | 50% | 50% |
| Ballot Simplification Committee | 5 | 4 | \$0 | 75% | 33% | 25% |
| Bayview Hunters Point Citizens Advisory Committee | 12 | 9 | \$0 | / 33% | 100% | 67% |
| Board of Appeals | . 5 | 5 | \$1,072,300 | 40% | 50% | 40% |
| Board of Examiners | 13 | 13 | \$0 | 0% | 0% | 46% |
| Building Inspection Commission | 7 | 7 | \$76,500,000 | 14% | 0% | 14% |
| Child Care Planning and Advisory Council | 25 | 19 | \$26,841 | 84% | 50% | 50% |
| Children and Families Commission (First 5) | 9 | 8 | \$28,002,978 | 100% | 75% | 75% |
| Children, Youth, and Their Families Oversight and Advisory Committee | 11 | 10 | \$155,224,346 | 50% | 80% | 75% |
| Citizen's Committee on Community Development | 9 | 8 | \$39,696,467 | 75% | 67% | 63% |
| City Hall Preservation Advisory Commission | 5 | 5 | \$0 | 60% | 33% | 20% |
| Civil Service Commission | . 5 | 4 | \$1,262,072 | 50% | 0% | 25% |
| Commission on Community Investment and Infrastructure | 5 | 5 | \$745,000,000 | 60% | 100% | 100% |
| Commission on the Aging Advisory Council | 22 | 15 | · \$0 | 80% | 33% | 31% |
| Commission on the Environment | 7 | .6 | \$27,280,925 | 67% | 50% | 50% |
| Commission on the Status of Women | 7 | 7 | \$8,048,712 | 100% | 71% | 71% |
| Dignity Fund Oversight and Advisory Committee | 11 | 11 | \$3,000,000 | 82% | 33% | 45% |
| Eastern Neighborhoods Citizens Advisory Committee | 19 | 13 | \$0 | 38% | 40% | 44% |
| Elections Commission | .7 | . 7 | \$15,238,360 | 57% | 25% | 29% |
| Entertainment Commission | 7 | . 7 | \$1,003,898 | 29% | 50% | 57% |
| Ethics Commission | 5 | 4 | \$6,458,045 | 100% | 50% | 50% |
| Film Commission | 11 | 11 | \$0 | 55% | 67% | 50% |
| Fire Commission | . 5 | 5 | \$400,721,970 | 20% | 100% | 40% |
| Golden Gate Park Concourse Authority | 7 | 6 | \$0 | 50% | 67% | 75% |

⁹ Figure 25 only includes policy bodies with complete data on gender for all appointees. Some bodies had incomplete data on race/ethnicity of appointees. For these, percentages for people of color are calculated out of known race/ethnicity.

| Policy Body | Total Seats | FATS-1A Rodae | | Women | women of Color | People of Color |
|--|----------------|---------------|-----------------|-------|-------------------|--------------------|
| Health Authority (Plan Governing Board) | 19 | 15 | \$666,000,000 | 33% | 80% | 50% |
| Health Commission | 7 | 7 | \$2,200,000,000 | 43% | 50% | 86% |
| Health Service Board | 7 | 6 | \$11,632,022 | 33% | 0% | 50% |
| Historic Preservation Commission | 7 | . 7 | \$53,832,000 | 43% | 33% | 14% |
| Housing Authority Commission | 7 | . 6 | \$60,894,150 | 50% | 100% | 83% |
| Human Rights Commission | 12 | 10 | \$4,299,600 | 60% | 100% | 70% |
| Human Services Commission | 5 | 5 | \$529,900,000 | 40% | 0% | 40% |
| Immigrant Rights Commission | 15 | 13 | \$0 | 54% | 86% | 85% |
| In-Home Supportive Services Public Authority | 13 | 9 | \$70,729,667 | 44% | 50% | 56% |
| Juvenile Probation Commission | 7 | 6 | \$48,824,199 | 33% | 100% | 100% |
| Library Commission | 7 | 7 | \$160,000,000 | 71% | 40% | 57% |
| Local Homeless Coordinating Board | 9 | 9 | \$40,000,000 | 56% | 60% | 75% |
| Mayor's Disability Council | 11 | 8 | \$0 | 75% | 17% | 25% |
| Mental Health Board | 17 | 15 | \$184,962 | 73% | 64% | 73% |
| MTA Board of Directors and Parking Authority Commission | 7 | 7 | \$1,200,000,000 | .57% | 25% | 43% |
| Office of Early Care and Education Citizens' Advisory Committee | . 9 | 9 | \$0 | 89% | 50% | 56% |
| Oversight Board (COII) | 7 | 6 | \$745,000,000 | 17% | 100% | 67% |
| Pedestrian Safety Advisory Committee | 17 | 13 | \$0 | 46% | 17% | 8% |
| Planning Commission | 7 | 6 | \$53,832,000 | 50% | 67% | 33% |
| Police Commission | 7 | 7 | \$687,139,793 | 43% | 100% | 71% |
| Port Commission | 5 | . 5 | \$192,600,000 | 60% | 67% | 60% |
| Public Utilities Citizen's Advisory Committee | 17 | 13 | \$0 | 54% | 14% | 31% |
| Public Utilities Commission | 5 | 3 | \$1,296,600,000 | 67% | 0% | 0% |
| Public Utilities Rate Fairness Board | 7 | 6 | \$0 | 33% | 100% | 67% |
| Public Utilities Revenue Bond Oversight Committee | 7 | 5 | \$0 | 40% | 50% | 40% |
| Recreation and Park Commission | 7 | 7 | \$230,900,000 | 29% | 50% | 43% |
| Reentry Council | 24 | 23 | \$0 | 43% | 70% | 70% |
| Rent Board Commission | 10 | 9 | \$8,543,912 | 44% | 25% | 33% |
| Residential Users Appeal Board | 3 | 2 | \$0 | 0% | 0% | 50% |
| Retirement System Board | 7 | 7 | \$95,000,000 | 43% | 67% | 29% |
| Sentencing Commission | 13 | 13 | \$0 | 31% | 25% | 67% |
| Small Business Commission | 7 | 7 | \$2,242,007 | 43% | 67% | 43% |
| SRO Task Force | 12 | 12 | \$0 | 42% | 25% | 55% |
| Sugary Drinks Distributor Tax Advisory Committee | 16 | 15 | \$0 | 67% | 70% | 80% |
| Sunshine Ordinance Task Force | 11 | 11 | \$0 | 27% | 67% | 36% |
| Sweatfree Procurement Advisory Group | 11 | 7 | \$0 | 43% | 67% | 43% |
| Treasure Island Development Authority | 7 | 6 | \$18,484,130 | 50% | N/A | N/A |

| Policy Body | Total Seats | Filled Seats | FY18-19 Budget | Women | Women of Color | People of Color |
|--|----------------|-----------------|----------------|-------|-------------------|--------------------|
| Treasure Island/Yerba Buena Island Citizens Advisory | 17 | 13 | \$0 | 54% | N/A | N/A |
| Board | | | | | | |
| Urban Forestry Council | 15 | 13 | \$153,626 | 8% | 0% | 0% |
| Veterans Affairs Commission | 17 | 11 | \$0 | 36% | 50% | 55% |
| War Memorial Board of Trustees | 11 | 11 | \$18,185,686 | 55% | 33% | 18% |
| Workforce Community Advisory Committee | 8 | 4 | \$0 | 100% | 100% | 100% |
| Youth Commission | 17 | 16 | \$305,711 | 56% | 78% | 75% |

Source: SF DOSW Data Collection & Analysis, 2019.

Figure 26: San Francisco Population Estimates by Race/Ethnicity, 2017

| Race/Ethnicity | Total | | | |
|--------------------------------------|----------|---------|--|--|
| | Estimate | Percent | | |
| San Francisco County California | 864,263 | - | | |
| White, Not Hispanic or Latino | 353,000 | 38% | | |
| Asian | 295,347 | 31% | | |
| Hispanic or Latinx | 131,949 | 14% | | |
| Some other Race | 64,800 | 7% | | |
| Black or African American | 45,654 | 5% | | |
| Two or More Races | 43,664 | 5% | | |
| Native Hawaiian and Pacific Islander | 3,226 | 0.3% | | |
| Native American and Alaska Native | 3,306 | 0.4% | | |

Source: 2017 American Community Survey 5-Year Estimates.

Figure 27: San Francisco Population Estimates by Race/Ethnicity and Gender, 2017

| Race/Ethnicity | Total | | Fen | nale | Male | | |
|--------------------------------------|----------|---------|----------|---------|----------|---------|--|
| | Estimate | Percent | Estimate | Percent | Estimate | Percent | |
| San Francisco County California | 864,263 | - | 423,630 | 49% | 440,633 | 51% | |
| White, Not Hispanic or Latino | 353,000 | 38% | 161,381 | 17% | 191,619 | 20% | |
| Asian | 295,347 | 31% | 158,762 | 17% | 136,585 | 15% | |
| Hispanic or Latinx | 131,949 | 14% | 62,646 | 7% | 69,303 | 7% | |
| Some Other Race | 64,800 | 7% | 30,174 | 3% | 34,626 | 4% | |
| Black or African American | 45,654 | 5% | 22,311 | 2.4% | 23,343 | 2.5% | |
| Two or More Races | 43,664 | 5% | 21,110 | 2.2% | 22,554 | 2.4% | |
| Native Hawaiian and Pacific Islander | 3,226 | 0.3% | 1,576 | 0.2% | 1,650 | 0.2% | |
| Native American and Alaska Native | 3,306 | 0.4% | 1,589 | 0.2% | 1,717 | 0.2% | |

Source: 2017 American Community Survey 5-Year Estimates.

City and County of San Francisco Department on the Status of Women 25 Van Ness Avenue, Suite 240 San Francisco, California 94102 sfgov.org/dosw dosw@sfgov.org 415.252.2570