File No.	191198	Committee Item No.	4
		Board Item No.	3.3 _

COMMITTEE/BOARD OF SUPERVISORS

	AGENDA PACKET CONTEN	ITS LIST
Committee:	Rules Committee	Date December 2, 2019
Board of Su	pervisors Meeting	Date 12/10/2019
Cmte Boar		
	Motion Resolution Ordinance Legislative Digest Budget and Legislative Analyst Re Youth Commission Report Introduction Form Department/Agency Cover Letter a Memorandum of Understanding (M Grant Information Form Grant Budget Subcontract Budget Contract/Agreement Form 126 - Ethics Commission Award Letter Application Form 700 Vacancy Notice Information Sheet Public Correspondence	nd/or Report
OTHER	(Use back side if additional space	is needed)
Completed		Date <u>Nov. 26, 2019</u> Date

[Reappointments, Assessment Appeals Board No. 1 - Jeffrey Morris and Eugene Valla]

to Assessment Appeals Board No. 1.

-

MOVED, That the Board of Supervisors of the City and County of San Francisco does hereby appoint the hereinafter designated persons to serve as members of the Assessment Appeals Board No. 1, pursuant to the provisions of California Revenue and Taxation Code, Section 1620 et seq., and San Francisco Administrative Code, Section 2B.1 et seq., for the terms specified:

Motion reappointing Jeffrey Morris and Eugene Valla, terms ending September 5, 2022,

Jeffrey Morris, seat 1, succeeding themself, term expired, must have a minimum of five years professional experience in the State of California as one of the following: certified public accountant or public accountant; licensed real estate broker; attorney; or a property appraiser accredited by a nationally recognized professional organization, certified by the Office of Real Estate Appraisers, or certified by the State Board of Equalization, for the unexpired portion of a three-year term ending September 5, 2022.

Eugene Valla, seat 4, succeeding themself, term expired, must have a minimum of five years professional experience in the State of California as one of the following: certified public accountant or public accountant; licensed real estate broker; attorney; or a property appraiser accredited by a nationally recognized professional organization, certified by the Office of Real Estate Appraisers, or certified by the State Board of Equalization, for the unexpired portion of a three-year term ending September 5, 2022.

Assessment Appeals Board City and County of San Francisco (415) 554-6778 Fax (415) 554-6775



City Hall, Room 405 1 Dr. Carlton B. Goodlett Place San Francisco, CA 94102-4697

Complete and return this origin	nal Application to the	Assess	ment Appeals	Board
Application for Appointment to: (Please circle one)	Board 1 Board 2 Board 3	or or or	Board 1 Alte Board 2 Alte Board 3 Alte	ernate
nter your name, mailing address and daytime telephon or public review, you may list your business/office addre ther personal contact information.				
o you authorize release of your private/personal i	information? 🛛 📈 🔻	es	no	
ame: JEFFREY MORRIS	Home Address:			
ity: SAN FRANCISCO	State: <u> </u>	γ -2	_ Zip code:	14163
usiness Address: SAMU	City:		State:	Zip Code:
	none: 415 606	958	7 Fax #: 41	5 929, 9511
ager #: E-Mail A				
re you a United States citizen, or a resident alien		hae ann	liad for citizans	hin? M Ves I No
ave you ever been convicted of a felony in this st ould be a felony? Yes XNo (If yes, please attach a statement describing the date of the conviction(s), and the court	ng the offense(s) for w	hich you		
ursuant to Ordinance No. 393-98 the following				
A person shall not be eligible for nomination he has a minimum of five years' professional expectountant or public accountant; (2) licensed real eationally recognized professional organization, or appraiser or by the State Board of Equalization. Despiration form. This requirement does not apply ame seats.	erience in this state as estate broker; (3) attori property appraiser ce ocumentation of quali	one of ti ney; or (4 rtified by fying exp	ne following: (1, t) property apple either the Offic erience must b) certified public raiser accredited by a e of Real Estate e submitted with this
lease state your qualifications: <u>ASSESS MEA</u> ICENSED REAL ESTATE BRE	ND APPEAL OKER; MEMB	BORP ER AT	DJ. MO	<u>EMBER 20</u> 09- - INSTIPATE C (M.
lease state your business and/or professional exp UER 35 YEARS (NUESTMEN) (A	perience: ESTA) E	, AD	VISORY 9	MOTO EXPERI
ccupation: //V//ESTOR	Education:	STAN	FORI) B	R
ivic Activities: MARINA COM. ASSOC B	BD. MEMBER.	S.F.Z.	DO LOGICA	LSOCIETY, ACT
thnicity (optional): WHITE	Sex (optional):		□F	DEYMPIC CC
ther Personal Information (optional)				FOUNDAT.
Vould you be able to attend Day Meetings? 以文 ow many days a week would you be available for ave you attended an Assessment Appeals Board	hearings? 2-3	_	meetings? [ny evenings a v	Yes No week? Z
Appearance before the RULES COMMITT	rEE is a requirement application will be retai			nt can be made.
the end of more of	s Signature:	1 9	//////////////////////////////////////	
,				

Resume of Jeffrey J. Morris

Qualifications

California State Real Estate Broker License (No. 00397435) [retired]

Member Appraisal Institute [MAI] (No.149594) [retired]

Professional Experience: 35 year career in national investment real estate advisory, portfolioproperty management, transaction, financing and valuation

Business/Professional Experience

March, 2007--

JJM Associates, San Francisco

Independent real estate consulting and investment

1981-Feb. 2007

BlackRock Realty, San Francisco (and predecessor firms)

Director-Portfolio Manager of Apartment Value Funds: over \$900 million in U.S. apartment investments.

1991-1999 Managing Director, Metric Property Management: \$2.5 billion national portfolio of multi family, office,

industrial and retail properties.

1981-1990 Vice President/Senior Vice President of Portfolio

Management.

1971-1980

Coldwell Banker Management Corporation, San Francisco

Vice President, Appraisal- Consultation Service

Education

BA Political Science Stanford University, 1967

Civic-Charitable Activities:

2007----

Member, Assessment Appeals Board, City and County of

San Francisco [three year term]

1989-2001

Board of Directors, Golden Gate Park Stables, Inc.

[Concession with the San Francisco City Recreation and Park

Department]

Current Marina Community Association Board Member; San Francisco Zoological Society; California Academy of Sciences; American Conservatory Theatre (ACT); Olympic Club Foundation

San Francisco CA 94123

JJMAssociates@sbcglobal.net

V 415 606-9580

F 415 929-9511

JIM ASSOCIATES

August 1, 2019
Rules Committee of the Board of Supervisors
C/O Assessment Appeals Board Administrator
City Hall, Room 263
San Francisco CA 94102

RECEIVED

JUL 2 2 2019

Acsessment Appleals Board

Attention: Supervisors Ronen, Walton and Mar

RE: Reappointment to the Assessment Appeals Board

Dear Supervisors

I have served on Board I of the Assessment Appeals Board since September 6, 2007. I seek your reappointment recommendation for a new three year term to the full Board of Supervisors. I am well qualified to continue in this position for the following reasons.

- I have read, assimilated and follow all relevant guidelines and laws from the State Board of Equalization, Revenue and Taxation Code Sections and Assessment Appeals Manual.
- Applied my over 35 years of institutional investment real estate management experience to determine equitable valuation for assessment purposes.
- Worked very professionally in a Board I leadership role with the AAB Administrator Dawn Duran and her staff, Board City Attorneys, Assessor Carmen Chu's office, and commercial property owners and their legal and appraisal representatives.
- Have the support of Administrator Duran and fellow Board 1 members to be reappointed.
- Have more than the requisite qualifications to serve, as outlined on the attached Application and Resume, including: licensed real estate broker, member of the Appraisal Institute (MAI) and the above mentioned 35 years of sophisticated investment real estate advisory, valuation, financing and acquisition experience.

Therefore, I would very much appreciate your support in my reappointment to Board 1 of the Assessment Appeals Board. I will be present and available for any questions at your upcoming meeting of the Rules Committee. Thank you for your consideration.

Sincerely yours,

leithed 1. Mioriffa

cc: Supervisor Catherine Stefani

CALIFORNIA FORM 700 FAIR POLITICAL PRACTICES COMMISSION A PUBLIC DOCUMENT

STATEMENT OF ECONOMIC INTERESTS COVER PAGE

Date Initial Filing Received Official Use Only

> E-Filed 03/19/2019 13:40:05

Filing ID: 178061014

Please typ	e or print in ink.			178061014
NAME OF FIL	ER (LAST)		(FIRST)	(MIDDLE)
Morris,	Jeffrey	100000		
1. Office	, Agency, or Court			
Agency	Name (Do not use acronyms)	<u> </u>		•
City	and County of San Francisco			
Division	, Board, Department, District, if applicable		Your Position	
Asses	sment Appeals Board		Member	
► If filli	ng for multiple positions, list below or on an attack	nment. (Do not use	acronyms)	
Agency	·		Position:	
2. Juris	diction of Office (Check at least one box	·)		
☐ Sta	ie	•	Judge or Court Commissione	er (Statewide Jurisdiction)
☐ Mul	ti-County		X County of San Francisc	
	of		Other	
3. Type	of Statement (Check at least one box)	•		
X An	nual: The period covered is January 1, 2018, 1	hrough	Leaving Office: Date Left	
	December 31, 2018		•	eck one circle)
	The period covered is	, through	O The period covered is of	January 1, 2018, through the date
	December 31, 2018		leaving office.	
As	suming Office: Date assumed	·	of leaving office.	, through the date
— c-		ad affice accorded let d		
. <u>Ц</u> Са	ndidate:Date of Election ar	ia office sought, it a	mereni man Pari I.	
4. Sched	dule Summary (must complete) 🕟 🕨	Total number c	of pages including this cover	page:8
Sche	dules attached			. •
· [x	Schedule A-1 - Investments - schedule attache	ed	Schedule C - Income, Loans, &	Business Positions – schedule attached
	- Schedule A-2 - Investments – schedule attache		Schedule D - Income - Gifts - s	
] Schedule B - <i>Real Property</i> – schedule attache	od T	Schedule E - Income - Gifts - 7	ravel Payments - schedule attached .
-or-				
□N	one - No reportable interests on any scl	nedule	•	
5. Verifi				
	ADDRESS STREET	CITY	STATE	ZIP CODE
(Busines	s or Agency Address Recommended - Public Document)		•	
DAVTIM	E TELEPHONE NUMBER	San F	rancisco CA E-MAIL ADDRESS	· 94123
/ /)		L-WAIL ADDITEOU	
l have	used all reasonable diligence in preparing this stat	ement. I have revie		my knowledge the information contained
	and in any attached schedules is true and complete			
I certif	y under penalty of perjury under the laws of t	ne State of Califor	nia that the foregoing is true and c	orrect.
	•			•
Date S	igned 03/19/2019 (month, day, year)		Signature <u>Jeffrey Morris</u> (File the originally signed	d paper statement with your filing official.)
	feet and and bear		i no mo ongmany algrica	, , ,

Stocks, Bonds, and Other Interests (Ownership Interest is Less Than 10%)

Investments must be itemized.

CALIFORNIA FORM 700 FAIR POLITICAL PRACTICES COMMISSION Name
Morris, Jeffrey

MANE OF BUGINESS ENTERY			
NAME OF BUSINESS ENTITY	NAME OF BUSINESS ENTITY		
Amazon Inc.	McDonalds Inc.		
GENERAL DESCRIPTION OF THIS BUSINESS	GENERAL DESCRIPTION OF THIS BUSINESS .		
Tech/Retail	Food		
FAIR MARKET VALUE	FAIR MARKET VALUE		
\$2,000 - \$10,000 X \$10,001 - \$100,000	\$10,001 - \$100,000 \$10,001 \$100,000		
\$100,001 - \$1,000,000 Over \$1,000,000	\$100,001 - \$1,000,000 Over \$1,000,000		
NATURE OF INVESTMENT X Stock Other	NATURE OF INVESTMENT X Stock Other		
(Describe)	(Describe)		
Partnership O Income Received of \$0 - \$499	Partnership O Income Received of \$0 - \$499		
○ Income Received of \$500 or More (Report on Schedule C)	O Income Received of \$500 or More (Report on Schedule C)		
IF APPLICABLE, LIST DATE:	IF APPLICABLE, LIST DATE:		
	/ / 18 / 18 ACQUIRED DISPOSED		
► NAME OF BUSINESS ENTITY	NAME OF BUSINESS ENTITY		
Accenture PLC	Coach Inc.		
GENERAL DESCRIPTION OF THIS BUSINESS	GENERAL DESCRIPTION OF THIS BUSINESS		
Financial	retail		
	FAID MADIET VALUE		
FAIR MARKET VALUE ☐ \$2,000 - \$10,000	FAIR MARKET VALUE X \$2,000 - \$10,000		
☐ \$2,000 - \$10,000	\$100,001 - \$1,000,000 Over \$1,000,000		
The first the select			
NATURE OF INVESTMENT	NATURE OF INVESTMENT		
X Stock Other (Describe)	X Stock Other (Describe)		
Partnership O Income Received of \$0 - \$499	Partriership O Income Received of \$0 - \$499		
O Income Received of \$500 or More (Report on Schedule C)	O Income Received of \$500 or More (Report on Schedule C)		
IF APPLICABLE, LIST DATE:	IF APPLICABLE, LIST DATE:		
<u>, , 18</u> <u>, , 18</u>			
ACQUIRED DISPOSED	ACQUIRED DISPOSED		
► NAME OF BUSINESS ENTITY	NAME OF BUSINESS ENTITY		
EBAY Inc. GENERAL DESCRIPTION OF THIS BUSINESS	Nike Inc. GENERAL DESCRIPTION OF THIS BUSINESS		
GENERAL DESCRIPTION OF THIS BUSINESS	GENERAL DESCRIPTION OF THIS BUSINESS		
Tech/Retail	Retail		
FAIR MARKET VALUE	FAIR MARKET VÁLUE		
\$2,000 - \$10,000 \overline{x}\$10,001 - \$100,000	\$2,000 - \$10,000 X \$10,001 - \$100,000		
\$100,001 - \$1,000,000 Over \$1,000,000	\$100,001 - \$1,000,000 Over \$1,000,000		
NATURE OF INVESTMENT	NATURE OF INVESTMENT		
X Stock Other (Describe)	X Stock Other (Describe)		
Partnership O Income Received of \$0 - \$499	Partnership O Income Received of \$0 - \$499		
O Income Received of \$500 or More (Report on Schedule C)	O Income Received of \$500 or More (Report on Schedule C)		
IF APPLICABLE, LIST DATE:	IF APPLICABLE, LIST DATE:		
ACQUIRED DISPOSED	אטעטותבט טוטרטסבט		
Commenter	·		

Stocks, Bonds, and Other Interests (Ownership Interest is Less Than 10%)

Investments must be itemized.

CALIFORNIA FORM 700 FAIR POLITICAL PRACTICES COMMISSION
· Name
Morris, Jeffrey

► NAME OF BUSINESS ENTITY	► NAME OF BUSINESS ENTITY		
Pepsico	JP Morgan Chase & Co.		
GENERAL DESCRIPTION OF THIS BUSINESS	GENERAL DESCRIPTION OF THIS BUSINESS		
Food	Financial		
FAIR MARKET VALUE	FAIR MARKET VALUE		
\$2,000 - \$10,000 X \$10,001 - \$100,000	X \$2,000 - \$10,000 \$10,001 - \$100,000		
\$100,001 - \$1,000,000 Over \$1,000,000	\$100,001 - \$1,000,000 Over \$1,000,000		
NATURE OF INVESTMENT X Stock Other	NATURE OF INVESTMENT X Stock Other		
(Describe)	X Stock Describe)		
Partnership O Income Received of \$0 - \$499 O Income Received of \$500 or More (Report on Schedule C)	Partnership O Income Received of \$0 - \$499 Income Received of \$500 or More (Report on Schedule C)		
IF APPLICABLE, LIST DATE:	IF APPLICABLE, LIST DATE:		
, ,18 , ,18	1 18 / 18		
ACQUIRED DISPOSED	ACQUIRED DISPOSED		
► NAME OF BUSINESS ENTITY	► NAME OF BUSINESS ENTITY		
Visa Inc.	Oracle Inc.		
GENERAL DESCRIPTION OF THIS BUSINESS	GENERAL DESCRIPTION OF THIS BUSINESS		
Financial	Tech		
FAIR MARKET VALUE	FAIR MARKET VALUE		
\$2,000 - \$10,000 \$10,001 - \$100,000	\$2,000 - \$10,000 .		
\$100,001 - \$1,000,000 Over \$1,000,000	\$100,001 - \$1,000,000 Over \$1,000,000		
NATURE OF INVESTMENT	NATURE OF INVESTMENT		
NATURE OF INVESTMENT X Stock Other	NATURE OF INVESTMENT X Stock Other		
(Describe)	(Describe)		
Partnership O Income Received of \$0 - \$499 O Income Received of \$500 or More (Report on Schedule C)	Partnership O Income Received of \$0 - \$499 O Income Received of \$500 or More (Report on Schedule C)		
C modific received of \$600 of More (report of scriedule of	C Income Necesived of word in More (Neport of Schedule C)		
IF APPLICABLE, LIST DATE:	└ IF APPLICABLE, LIST DATE:		
, , 18 , , 18	/ /18 / /18		
ACQUIRED DISPOSED	ACQUIRED DISPOSED		
► NAME OF BUSINESS ENTITY	► NAME OF BUSINESS ENTITY		
Intel Corp	Costco Corp.		
GENERAL DESCRIPTION OF THIS BUSINESS	GENERAL DESCRIPTION OF THIS BUSINESS		
	·		
Tech .	Retail		
FAIR MARKET VALUE	FAIR MARKET VALUE		
X \$2,000 - \$10,000	☐ \$2,000 - \$10,000		
S \$100,001 - \$1,000,000 S Over \$1,000,000	S100,001 - \$1,000,000 Over \$1,000,000		
VARUEN OF AN ISOMANIA	· · · · · · · · · · · · · · · · · · ·		
NATURE OF INVESTMENT X Stock Other	NATURE OF INVESTMENT X Stock Other		
(Describe)	(Describe)		
Partnership O Income Received of \$0 - \$499 O Income Received of \$500 or More (Report on Schedule C)	Partnership O Income Received of \$0 - \$499 O Income Received of \$500 or More (Report on Schedule C)		
O income Received of \$300 of white (report on Schedule O)	O mounte received of \$500 of More (kepon on Scriedule C)		
IF APPLICABLE, LIST DATE:	IF APPLICABLE, LIST DATE:		
ACQUIRED DISPOSED	ACQUIRED DISPOSED		

Stocks, Bonds, and Other Interests (Ownership Interest is Less Than 10%)

Investments must be itemized.

CALIFORNIA FORM 700
FAIR POLITICAL PRACTICES COMMISSION Name
Morris, Jeffrey

► NAME OF BUSINESS ENTITY	► NAME OF BUSINESS ENTITY		
Home Depot Inc.	Wells Fargo Inc.		
GENERAL DESCRIPTION OF THIS BUSINESS	GENERAL DESCRIPTION OF THIS BUSINESS		
Home Improvement	Financial		
FAIR MARKET VALUE	FAIR MARKET VALUE		
\$2,000 - \$10,000 X \$10,001 - \$100,000	☐ \$2,000 - \$10,000 X \$10,001 - \$100,000		
S100,001 - \$1,000,000 Over \$1,000,000	S100,001 - \$1,000,000 Over \$1,000,000		
NATURE OF INVESTMENT	NATURE OF INVESTMENT		
X Stock Other (Describe)	X Stock Other (Describe)		
Partnership O Income Received of \$0 - \$499 O Income Received of \$500 or More (Report on Schedule C)	Partnership O Income Received of \$0 - \$499 O Income Received of \$500 or More (Report on Schedule C)		
IF APPLICABLE, LIST DATE:	IF APPLICABLE, LIST DATE:		
, , 18 , , 18 · · · · · · · · · · · · · · · · · ·			
ACQUIRED DISPOSED	ACQUIRED DISPOSED		
► NAME OF BUSINESS ENTITY	► NAME OF BUSINESS ENTITY		
Nestle ·	Walt Disney Co.		
GENERAL DESCRIPTION OF THIS BUSINESS	GENERAL DESCRIPTION OF THIS BUSINESS		
Food	Retail		
FAIR MARKET VALUE	FAIR MARKET VALUE		
\$2,000 - \$10,000	☐ \$2,000 - \$10,000		
S100,001 - \$1,000,000 Dver \$1,000,000	\$100,001 - \$1,000,000 Over \$1,000,000		
NATURE OF INVESTMENT	NATURE OF INVESTMENT		
X Stock Other (Describe)	X Stock Other (Describe)		
Partnership O Income Received of \$0 - \$499	Partnership O Income Received of \$0 - \$499		
O Income Received of \$500 or More (Report on Schedule C)	O Income Received of \$500 or More (Report on Schedule C)		
IF APPLICABLE; LIST DATE:	IF APPLICABLE, LIST DATE:		
	/ /18 / /18		
ACQUIRED DISPOSED	ACQUIRED DISPOSED		
► NAME OF BUSINESS ENTITY	► NAME OF BUSINESS ENTITY		
Credit Suisse	Proctor & Gamble		
GENERAL DESCRIPTION OF THIS BUSINESS	GENERAL DESCRIPTION OF THIS BUSINESS		
Financial	Consumer Products		
FAID MADIZET VALUE	TAID MADIZET VALUE		
FAIR MARKET VALUE \$2,000 - \$10,000 \$\begin{array}{ c c c c c c c c c c c c c c c c c c c	FAIR MARKET VALUE \$\int \\$\mathbb{X}\\$ \\$10,001 - \\$100,000		
\$100,001 - \$1,000,000 Over \$1,000,000	\$2,000 = \$10,000		
T 4 region (4 riseasteen T e ret 4 riseasteen			
NATURE OF INVESTMENT	NATURE OF INVESTMENT		
X Stock (Describe)	X Stock Other (Describe)		
Partnership O Income Received of \$0 - \$499	Partnership O Income Received of \$0 - \$499		
O Income Received of \$500 or More (Report on Schedule C)	○ Income Received of \$500 or More (Report on Schedule C)		
IF APPLICABLE, LIST DATE:	- IF APPLICABLE, LIST DATE:		
ACQUIRED DISPOSED	ACQUIRED DISPOSED		
Commenter			

Comments:

SCHEDULE A-1 Investments

Stocks, Bonds, and Other Interests (Ownership Interest is Less Than 10%)

Investments must be itemized.

CALIFORNIA FORM 700 FAIR POLITICAL PRACTICES COMMISSION
Name ·
Morris, Jeffrey

► NAME OF BUSINESS ENTITY	► NAME OF BUSINESS ENTITY
FedEx Corp.	Sales Force Com
GENERAL DESCRIPTION OF THIS BUSINESS	GENERAL DESCRIPTION OF THIS BUSINESS
Delivery	Tech
FAIR MARKET VALUE	
\$2,000 - \$10,000 X \$10,001 - \$100,000	
\$100,001 - \$1,000,000 S1,000,000	\$100,001 - \$1,000,000 Over \$1,000,000
	
NATURE OF INVESTMENT	NATURE OF INVESTMENT
X Stock Other (Describe)	X Stock Other (Describe)
Partnership O Income Received of \$0 - \$499	Partnership O Income Received of \$0 - \$499 O Income Received of \$500 or More (Report on Schedule C)
O Income Received of \$500 or More (Report on Schedule C)	O income Received of \$500 of More (Report on Schedule C)
IF APPLICABLE, LIST DATE:	IF APPLICABLE, LIST DATE:
<u>, , 18</u> <u>, , 18</u>	
. ACQUIRED DISPOSED	ACQUIRED DISPOSED
► NAME OF BUSINESS ENTITY	► NAME OF BUSINESS ENTITY
Comcast Corp.	Union Pacific Corp.
GENERAL DESCRIPTION OF THIS BUSINESS	GENERAL DESCRIPTION OF THIS BUSINESS
Communication	Transportation
FAIR MARKET VALUE	FAIR MARKET VALUE
X \$2,000 - \$10,000	☐ \$2,000 - \$10,000
S100,001 - \$1,000,000 Over \$1,000,000	S100,001 - \$1,000,000 Over \$1,000,000
NATURE OF INVESTMENT	NATURE OF INVESTMENT
X Stock Other	X Stock Other
(Describe) Partnership () Income Received of \$0 - \$499	(Describe) Partnership O Income Received of \$0 - \$499
O Income Received of \$500 or More (Report on Schedule C)	O Income Received of \$500 or More (Report on Schedule C)
IF APPLICABLE, LIST DATE:	IF APPLICABLE, LIST DATE:
, ,18 , ,18	
ACQUIRED DISPOSED	ACQUIRED DISPOSED
NO COLLEGE DISTORTED TO THE COLLEGE DISTORTED	
► NAME OF BUSINESS ENTITY	► NAME OF BUSINESS ENTITY
BlackRock Inc.	Pepsico ·
GENERAL DESCRIPTION OF THIS BUSINESS	GENERAL DESCRIPTION OF THIS BUSINESS
Financial	Food
FAIR MARKET VALUE	FAIR MARKET VALUE
\$2,000 - \$10,000 · X \$10,001 - \$100,000	☐ \$2,000 - \$10,000 <a>区 \$10,001 - \$100,000
S100,001 - \$1,000,000 Over \$1,000,000	S100,001 - \$1,000,000 Over \$1,000,000
NATURE OF INVESTMENT	NATURE OF INVESTMENT
X Stock Other	X Stock Other
(Describe) Partnership () Income Received of \$0 - \$499	(Describe) Partnership O Income Received of \$0 - \$499
O Income Received of \$500 or More (Report on Schedule C)	O Income Received of \$500 or More (Report on Schedule C)
·	
IF APPLICABLE, LIST DATE:	IF APPLICABLE, LIST DATE:
<u> </u>	<u> </u>
ACQUIRED DISPOSED	ACQUIRED DISPOSED

Stocks, Bonds, and Other Interests (Ownership Interest is Less Than 10%)

Investments must be itemized.

CALIFORNIA FORM 700
FAIR POLITICAL PRACTICES COMMISSION Name
Morris, Jeffrey

► NAME OF BUSINESS ENTITY	► NAME OF BUSINESS ENTITY
Merck & Co.	Chevron
GENERAL DESCRIPTION OF THIS BUSINESS	GENERAL DESCRIPTION OF THIS BUSINESS
Pharmaceutical	Energy
FAIR MARKET VALUE	FAIR MARKET VALUE
\$2,000 - \$10,000 \(\overline{X} \) \$10,001 - \$100,000	\$2,000 - \$10,000 X \$10,001 - \$100,000
\$100,001 - \$1,000,000 Over \$1,000,000	\$100,001 - \$1,000,000 Over \$1,000,000
NATURE OF INVESTMENT X Stock Other	NATURE OF INVESTMENT
(Describe) Partnership O Income Received of \$0 - \$499 O Income Received of \$500 or More (Report on Schedule C)	(Describe) Partnership O Income Received of \$0 - \$499 O Income Received of \$500 or More (Report on Schedule C)
IF APPLICABLE, LIST DATE:	IF APPLICABLE, LIST DATE:
, ,18 , ,18	
ACQUIRED DISPOSED	ACQUIRED DISPOSED
► NAME OF BUSINESS ENTITY	► NAME OF BUSINESS ENTITY
General Electric Co.	US Bancorp
GENERAL DESCRIPTION OF THIS BUSINESS	GENERAL DESCRIPTION OF THIS BUSINESS
Industrial	Financial
FAIR MARKET VALUE	FAIR MARKET VALUE
X \$2,000 - \$10,000	\$2,000 - \$10,000 X \$10,001 - \$100,000
\$100,001 - \$1,000,000 Over \$1,000,000	\$100,001 - \$1,000,000 Over \$1,000,000
NATURE OF INVESTMENT	NATURE OF INVESTMENT
Stock Other	X Stock Other
(Describe) Partnership O Income Received of \$0 - \$499 O Income Received of \$500 or More (Report on Schedule C)	(Describe) Partnership O Income Received of \$0 - \$499 O Income Received of \$500 or More (Report on Schedule C)
IF APPLICABLE, LIST DATE:	IF APPLICABLE, LIST DATE:
/ /18 / /18	<u></u>
ACQUIRED DISPOSED	ACQUIRED DISPOSED
► NAME OF BUSINESS ENTITY	► NAME OF BUSINESS ENTITY
Starbucks	Dick's Sporting Goods Inc.
GENERAL DESCRIPTION OF THIS BUSINESS	GENERAL DESCRIPTION OF THIS BUSINESS
Food	Retail
FAIR MARKET VALUE	FAIR MARKET VALUE
[] \$2,000 - \$10,000 [X] \$10,001 - \$100,000	☐ \$2,000 - \$10,000 X \$10,001 - \$100,000
\$100,001 - \$1,000,000 Over \$1,000,000	\$100,001 - \$1,000,000 Over \$1,000,000
NATURE OF INVESTMENT	NATURE OF INVESTMENT
Stock Other	X Stock Other
(Describe)	(Describe) Partnership O Income Received of \$0 - \$499
Partnership () Income Received of \$0 - \$499 () Income Received of \$500 or More (Report on Schedule C)	O income Received of \$500 or More (Report on Schedule C)
IF APPLICABLE, LIST DATE:	IF APPLICABLE, LIST DATE:
, ,18 , , ,18	/ /18 / /18
ACQUIRED DISPOSED	ACQUIRED DISPOSED
	11
Comments:	,

Stocks, Bonds, and Other Interests (Ownership Interest is Less Than 10%)

Investments must be itemized.

CALIFORNIA FORM 700	
FAIR POLITICAL PRACTICES COMMISSION	
Name	
Morris, Jeffrey	_

▶	NAME OF BUSINESS ENTITY	► NAME OF BUSINESS ENTITY
	PNC Financial Services	Visa Inc.
	GENERAL DESCRIPTION OF THIS BUSINESS	GENERAL DESCRIPTION OF THIS BUSINESS
	Financial	Financial
	FAIR MARKET VALUE	FAIR MARKET VALUE
	\$2,000 - \$10,000 \overline{X}\$ \$10,001 - \$100,000	\$2,000 - \$10,000 X \$10,001 - \$100,000
	\$100,001 - \$1,000,000 Over \$1,000,000	\$100,001 - \$1,000,000
	NATURE OF INVESTMENT	NATURE OF INVESTMENT
	X Stock Other	X Stock Other
	(Describe) Partnership O Income Received of \$0 - \$499	(Describe) Partnership () Income Received of \$0 - \$499
	O Income Received of \$500 or More (Report on Schedule C)	O Income Received of \$500 or More (Report on Schedule C)
	IF APPLICABLE, LIST DATE:	IF APPLICABLE, LIST DATE:
	, ,18 , ,18	/ /18 / /18
	ACQUIRED DISPOSED	ACQUIRED DISPOSED
<u> </u>	NAME OF BUSINESS ENTITY	► NAME OF BUSINESS ENTITY
	Verizon Communications	Apple, Inc.
	GENERAL DESCRIPTION OF THIS BUSINESS	GENERAL DESCRIPTION OF THIS BUSINESS
		• '
	Communications	Tech
	FAIR MARKET VALUE	FAIR MARKET VALUE
	\$2,000 - \$10,000 X \$10,001 - \$100,000	<u>X</u> \$10,001 - \$100,000
	\$100,001 - \$1,000,000 Over \$1,000,000	S100,001 - \$1,000,000 Over \$1,000,000
	NATURE OF INVESTMENT	NATURE OF INVESTMENT
	X Stock Other	X Stock Other
	(Describe) Partnership O Income Received of \$0 - \$499	(Describe) Partnership O Income Received of \$0 - \$499
	O Income Received of \$500 or More (Report on Schedule C)	O Income Received of \$500 or More (Report on Schedule C)
	.	
	IF APPLICABLE, LIST DATE:	IF APPLICABLE, LIST DATE:
	/ /18 / /18	/ /18 / /18
	ACQUIRED DISPOSED	ACQUIRED DISPOSED
	`	
>	NAME OF BUSINESS ENTITY	► NAME OF BUSINESS ENTITY
	Google Inc.	Qualcomm Inc.
	GENERAL DESCRIPTION OF THIS BUSINESS	GENERAL DESCRIPTION OF THIS BUSINESS .
	Tech	Tech
	FAIR MARKET VALUE	FAIR MARKET VALUE
	\$2,000 - \$10,000 \times \$10,001 - \$100,000	X \$2,000 - \$10,000
	\$100,001 - \$1,000,000 Over \$1,000,000	\$100,001 - \$1,000,000 Over \$1,000,000
	NATURE OF INVESTMENT Stock Other	NATURE OF INVESTMENT X Stock Other
	(Describe)	(Describe)
	Partnership O Income Received of \$0 - \$499	Partnership O Income Received of \$0 - \$499
	O Income Received of \$500 or More (Report on Schedule C)	O Income Received of \$500 or More (Report on Schedule C)
	IF APPLICABLE, LIST DATE:	IF APPLICABLE, LIST DATE:
	, ,18 , ,18	/ /18 / /18
	ACQUIRED DISPOSED	ACQUIRED DISPOSED
	• • • • • • • • • • • • • • • • • • •	1
0	a mama mata.	

Stocks, Bonds, and Other Interests

(Ownership Interest is Less Than 10%)

Investments must be itemized.

CALIFORNIA FORM 700
FAIR POLITICAL PRACTICES COMMISSION
Name
Morris, Jeffrey

► NAME OF BUSINESS ENTITY	► NAME OF BUSINESS ENTITY
T Rowe Price Group Inc.	, while of Bookhado Eithir
GENERAL DESCRIPTION OF THIS BUSINESS	GENERAL DESCRIPTION OF THIS BUSINESS
Financial	
FAIR MARKET VALUE	FAIR MARKET VALUE
☐ \$2,000 - \$10,000	\$2,000 - \$10,000 \$10,001 - \$100,000
\$100,001 - \$1,000,000 Over \$1,000,000	S100,001 - \$1,000,000 Over \$1,000,000
NATURE OF INVESTMENT X Stock Other	NATURE OF INVESTMENT Stock Other
(Describe) Partnership () Income Received of \$0 - \$499	(Describe) Partnership () Income Received of \$0 - \$499
O Income Received of \$500 or More (Report on Schedule C)	O Income Received of \$500 or More (Report on Schedule C)
IF APPLICABLE, LIST DATE:	IF APPLICABLE, LIST DATE:
<u></u>	
ACQUIRED DISPOSED .	ACQUIRED DISPOSED .
► NAME OF BUSINESS ENTITY	► NAME OF BUSINESS ENTITY
GENERAL DESCRIPTION OF THIS BUSINESS	GENERAL DESCRIPTION OF THIS BUSINESS
SENDING PERSON THE SOUTHER	· ·
FAIR MARKET VALUE	FAIR MARKET VALUE
\$2,000 - \$10,000 \$10,001 - \$100,000 _	\$2,000 - \$10,000 \$10,001 - \$100,000
\$100,001 - \$1,000,000	S100,001 - \$1,000,000 Over \$1,000,000
NATURE OF INVESTMENT	NATURE OF INVESTMENT
Stock Other(Describe)	Stock Other (Describe)
Partnership O Income Received of \$0 - \$499	Partnership O Income Received of \$0 - \$499
O Income Received of \$500 or More (Report on Schedule C)	O Income Received of \$500 or More (Report on Schedule C)
. IF APPLICABLE, LIST DATE:	IF APPLICABLE, LIST DATE:
, ,18 , ,18	/ /18 / /18
ACQUIRED DISPOSED	ACQUIRED DISPOSED
NAME OF BUSINESS ENTITY	NAME OF BUSINESS ENTITY
NAME OF BUSINESS ENTITY	NAME OF BUSINESS ENTITY
GENERAL DESCRIPTION OF THIS BUSINESS	GENERAL DESCRIPTION OF THIS BUSINESS
,	
FAIR MARKET VALUE	FAIR MARKET VALUE
\$2,000 - \$10,000 \$10,001 - \$100,000	\$2,000 - \$10,000 \$10,001 - \$100,000
S100,001 - \$1,000,000 Over \$1,000,000	S100,001 - \$1,000,000 · Over \$1,000,000
NATURE OF INVESTMENT	NATURE OF INVESTMENT
Stock Other (Describe)	Stock Other
Partnership O Income Received of \$0 - \$499	Partnership O Income Received of \$0 - \$499
O Income Received of \$500 or More (Report on Schedule C)	O Income Received of \$500 or More (Report on Schedule C)
IF APPLICABLE, LIST DATE:	IF APPLICABLE, LIST DATE:
ACQUIRED DISPOSED	ACQUIRED DISPOSED
Comments:	

Assessment Appeals Board City and County of San Francisco (415) 554-6778 Fax (415) 554-6775



City Hall, Room 405 1 Dr. Carlton B. Goodlett Place San Francisco, CA 94102-4697

. Complete and retur	n this original Application	on to the Asses	sment Appeals Boar	d ·
Application for Appoin	_		Board 1 Alternate	
(Please circle one) Board Board		Board 2 Alternate Board 3 Alternate	
Enter your name, malling address and day for public review, you may list your busines other personal contact information.	time telephone number in th	e spaces provided	. Because this form is a	document available
Do you authorize release of your priva	te/personal information?	☐ yes [∑	no	
Name: Fygene L. Valla	Home Add	ress		
City: SAJ FRANCISCO	Stat	e: <u>CA</u>	Zip code: <u>94/2</u>	7-1522.
Business Address: VIA-		N/A	State: NA Zip	Code: V/A
Home Phone	Work Phone:	la-	Fax #: \(\mu\)\A	
Pager#: NA	E-Mail Address:			
Are you a United States citizen, or a re	sident alien who is eligibl	e for and has app	olled for citizenship? (Yes No
Have you ever been convicted of a feld would be a felony? Yes No (If yes, please attach a statem the date of the conviction(s), a	ent describing the offense and the court(s) that convi	(s) for which you cted you.)	have been convicted	
Pursuant to Ordinance No. 393-98 th				•
A person shall not be eligible for nomination for membership on an assessment appeals board unless he or she has a minimum of five years' professional experience in this state as one of the following: (1) certified public accountant or public accountant; (2) licensed real estate broker; (3) attorney; or (4) property appraiser accredited by a nationally recognized professional organization, or property appraiser certified by either the Office of Real Estate Appraiser or by the State Board of Equalization. Documentation of qualifying experience must be submitted with this application form. This requirement does not apply to incumbent board members nominated for appointment to their same seats.				
Please state your qualifications: Co	browne CPA	Cuttrel) plus con	terrier
Please state your business and/or professional experience: 40 years wohred with				
Occupation: Ne for ea	Edu	cation: R.Q		
Civic Activities: While with a murber of non-profits in Sontanciaco.				
Ethnicity (optional): American	Sex (op	tional): MM	□F	•
Other Personal Information (optional) _	,			
Would you be able to attend Day Meet How many days a week would you be Have you attended an Assessment Ap	available for hearings? 2 peals Board meeting?	✓ How ma	g meetings? Yes Any evenings a week?	Mom
Appearance before the RULE. Please N	S COMMITTEE is a requivalent Your application will			be made.
Date:	Applicant's Signature:			
For Office Use Only: Appointed to Box	ard #: Ser 2070	at #;	Term Expires:	Revised July 2013

Please type or print in ink.

CALIFORNIA FORM 700 FAIR POLITICAL PRACTICES COMMISSION A PUBLIC DOCUMENT

STATEMENT OF ECONOMIC INTERESTS COVER PAGE

Date Initial Filing Received Official Use Only

> E-Filed 02/26/2019 14:31:43

Filing ID: 177164173

NAME OF FILER	(LAST)	(FIRST)	,	(MIDDLE)
Valla, Eugene				
1. Office, Agency, or C	Court	,		
Agency Name (Do not use	acronyms)			
City and County of	San Francisco			
Division, Board, Department	t, District, if applicable	Your Po	sition	
Assessment Appeals	Board	. Membe:		
► If filing for multiple position	ons, list below or on an attachment. (Do	not use acronyms)		
Agency:		Position	:	
2. Jurisdiction of Offi	Ce (Check at least one box)			
State		☐ Judge	or Court Commissioner (Stat	ewide Jurisdiction)
Multi-County		X County	of San Francisco	
City of		Other		
3. Type of Statement	(Check at least one box)			
	overed is January 1, 2018, through	☐ Leavi	ng Office: Date Left	
December 31	, 2018	O	(Check on	
	overed is, through	O TI of	ne period covered is Janua	ary 1, 2018, through the date
December 3	,	leav	ring office.	, through the date
Assuming Office: Da	ite assumed		leaving office.	anough the date
Candidate:Date of Elec	etion and office sou	ight, if different than Part	1:	
4. Schedule Summary	(must complete) ► Total nur	nber of pages incl	uding this cover page	4
Schedules attached			9	
Schedule A-1 - In	vestments - schedule attached	☐ Schedule 0	: - Income, Loans, & Busine	ess Positions - schedule attached
Schedule A-2 - In	vestments schedule attached		- Income - Gifts - schedul	
X Schedule B - Rea	al Property - schedule attached	Schedule E	- Income – Gifts – Travel I	Payments - schedule attached
-or-				
□ None - No report	able interests on any schedule	•		
5. Verification				
MAILING ADDRESS (Business or Agency Address Rec		CITY	STATE	ZIP CODE
		San Francisco	CA	94127
DAYTIME TELEPHONE NUMBER		E-MAIL ADDRESS		
()	dilliance in appoint this state and the	no mondoured this state	ont and to the best of action	outodge the information contains
	diligence in preparing this statement. I has schedules is true and complete. I acknowled			owledge the information contained
I certify under penalty of	perjury under the laws of the State of	California that the for	egoing is true and correct.	
Date Signed _02/26/203	19	Signature <u>Eug</u>	ene Valla	
	(month, day, year)		(File the originally signed paper s	latement with your filing official.)

Stocks, Bonds, and Other Interests (Ownership Interest is Less Than 10%)

Investments must be itemized.

CALIFORNIA FORM 700
FAIR POLITICAL PRACTICES COMMISSION
Name ·
Valla, Eugene

Do Not allago Di Notolago	, mandar cutomorks,
► NAME OF BUSINESS ENTITY	► NAME OF BUSINESS ENTITY
Merrill Lynch	Merrill Lynch
GENERAL DESCRIPTION OF THIS BUSINESS	GENERAL DESCRIPTION OF THIS BUSINESS
E&S Valla Trust	IRA .
FAIR MARKET VALUE	FAIR MARKET VALUE
\$2,000 - \$10,000	\$2,000 - \$10,000 S10,001 - \$100,000
\$100,001 - \$1,000,000 X Over \$1,000,000	\$100,001 - \$1,000,000 X Over \$1,000,000
NATURE OF INVESTMENT Stock X Other Fixed Income	NATURE OF INVESTMENT Stock X Other Fixed Income
Stock X Other (Describe)	(Describe)
Partnership O Income Received of \$0 - \$499 O Income Received of \$500 or More (Report on Schedule C)	Partnership O Income Received of \$0 - \$499 O Income Received of \$500 or More (Report on Schedule C)
IF APPLICABLE, LIST DATE:	IF APPLICABLE, LIST DATE:
, , 18 , , 18	/ / /18 / /18
ACQUIRED DISPOSED	ACQUIRED DISPOSED
► NAME OF BUSINESS ENTITY	► NAME OF BUSINESS ENTITY
GENERAL DESCRIPTION OF THIS BUSINESS	GENERAL DESCRIPTION OF THIS BUSINESS
FAIR MARKET VALUE	FAIR MARKET VALUE
\$2,000 - \$10,000 \$10,001 - \$100,000	\$2,000 - \$10,000 \$10,001 - \$100,000
\$100,001 - \$1,000,000	\$100,001 - \$1,000,000 Over \$1,000,000
Found 1	
NATURE OF INVESTMENT Stock Other	NATURE OF INVESTMENT Stock Other
(Describe)	(Describe)
Partnership O Income Received of \$0 - \$499	Partnership O Income Received of \$0 - \$499
O Income Received of \$500 or More (Report on Schedule C)	O Income Received of \$500 or More (Report on Schedule C)
IF APPLICABLE, LIST DATE:	IF APPLICABLE, LIST DATE:
, ,18 , ,18	/ /18 / /18
ACQUIRED DISPOSED .	ACQUIRED DISPOSED
NAME OF BUSINESS ENTITY	NAME OF BUSINESS ENTITY
GENERAL DESCRIPTION OF THIS BUSINESS	GENERAL DESCRIPTION OF THIS BUSINESS
•	
	<u> </u>
FAIR MARKET VALUE	FAIR MARKET VALUE
\$2,000 - \$10,000 \$10,001 - \$100,000	\$2,000 - \$10,000 \$10,001 - \$100,000 \$1
\$100,001 - \$1,000,000 Dver \$1,000,000	S100,001 - \$1,000,000 Over \$1,000,000
NATURE OF INVERTAGENT	NATURE OF INVESTMENT
NATURE OF INVESTMENT Stock Other	NATURE OF INVESTMENT Stock Other
(Describe)	(Describe)
Partnership O Income Received of \$0 - \$499 O Income Received of \$500 or More (Report on Schedule C)	Partnership O Income Received of \$0 - \$499 O Income Received of \$500 or More (Report on Schedule C)
. Illicollia vicceived of \$200 of More (vehicle of schedile of	O informs received of 4000 of More (Kehnit ou Schedille C)
IF APPLICABLE, LIST DATE:	IF APPLICABLE, LIST DATE:
<u>, , 18</u> <u>, , 18</u>	<u> </u>
ACQUIRED DISPOSED	ACQUIRED DISPOSED
Comments:	

Comments:_

SCHEDULE A-2

Investments, Income, and Assets of Business Entities/Trusts (Ownership Interest is 10% or Greater)

	ORNIA I		ZO Missio	() ЭИ	Commence of the last of the la
Name.				***************************************	•
Valla,	Eugene				

▶ 1. BUSINESS ENTITY OR TRUST	▶ 1. BUSINESS ENTITY OR TRUST
PABLO 10422 LLC	·
Name	Name
San Francisco, CA 94127-2522	
Address (Business Address Acceptable)	Address (Business Address Acceptable)
Check one ☐ Trust, go to 2 ☒ Business Entity, complete the box, then go to 2 ☐	Check one Trust, go to 2 Business Entity, complete the box, then go to 2
CENERAL RECORDION OF THE PUBLICA	GENERAL DESCRIPTION OF THIS BUSINESS
GENERAL DESCRIPTION OF THIS BUSINESS	GENERAL DESCRIPTION OF THIS BUSINESS
Owns leased real property in El Cerrito, CA FAIR MARKET VALUE IF APPLICABLE, LIST DATE:	FAIR MARKET VALUE IF APPLICABLE, LIST DATE:
□ \$0 - \$1 999	T to \$1,000
\$2,000 - \$10,000	\$2,000 - \$10,000
\$10,001 - \$100,000 ACQUIRED DISPOSED	\$10,001 - \$100,000 ACQUIRED DISPOSED
Over \$1,000,000	Over \$1,000,000
NATURE OF INVESTMENT	NATURE OF INVESTMENT
Partnership Sole Proprietorship X LLC Other	Partnership Sole Proprietorship Cther
YOUR BUSINESS POSITION Manager	YOUR BUSINESS POSITION
➤ 2. IDENTIFY THE GROSS INCOME RECEIVED (INCLUDE YOUR PRO RATA SHARE OF THE GROSS INCOME TO THE ENTITY/TRUST)	➤ 2. IDENTIFY THE GROSS INCOME RECEIVED (INCLUDE YOUR PRO RATA SHARE OF THE GROSS INCOME TO THE ENTITY/TRUST)
□ \$0 - \$499	\$0 - \$499 \$10,001 - \$100,000
\$500 - \$1,000 OVER \$100,000	\$500 - \$1,000 OVER \$100,000
LJ \$1,001 - \$10,000	\$1,001 - \$10,000
➤ 3. LIST THE NAME OF EACH REPORTABLE SINGLE SOURCE OF INCOME OF \$10,000 OR MORE (Attach a separate sheet if necessary.)	➤ 3. LIST THE NAME OF EACH REPORTABLE SINGLE SOURCE OF INCOME OF \$10,000 OR MORE (Attach a separate sheet if necessary.)
	☐ None or ☐ Names listed below
A INVESTMENTS AND INTESTIGATE IN SEAL PROPERTY HELD OR	> 4 INVESTMENTS AND INTERESTS IN REAL RESPECTIVITIES OF
► 4. INVESTMENTS AND INTERESTS IN REAL PROPERTY HELD OR LEASED BY THE BUSINESS ENTITY OR TRUST	► 4. INVESTMENTS AND INTERESTS IN REAL PROPERTY HELD OR LEASED BY THE BUSINESS ENTITY OR TRUST
Check one box:	Check one box:
☐ INVESTMENT ☐ REAL PROPERTY	☐ INVESTMENT ☐ REAL PROPERTY ·
	· ·
Name of Business Entity, if Investment, or	Name of Business Entity, if Investment, or
Assessor's Parcel Number or Street Address of Real Property	Assessor's Parcel Number or Street Address of Real Property
Description of Business Activity <u>or</u> City or Other Precise Location of Real Property	Description of Business Activity <u>or</u> City or Other Precise Location of Real Property
, ,	
FAIR MARKET VALUE IF APPLICABLE, LIST DATE:	FAIR MARKET VALUE IF APPLICABLE, LIST DATE:
\$10,001 - \$100,000/18/18	\$10,001 - \$100,000
\$100,001 - \$1,000,000 ACQUIRED DISPOSED	\$100,001 - \$1,000,000 ACQUIRED DISPOSED
Over \$1,000,000	Over \$1,000,000
NATURE OF INTEREST	NATURE OF INTEREST
Property Ownership/Deed of Trust Stock Partnership	Property Ownership/Deed of Trust Stock Partnership
Leasehold Other	Leasehold Other
Check box if additional schedules reporting investments or real property are attached	Check box if additional schedules reporting investments or real property are attached
	I dimension

SCHEDULE B Interests in Real Property (Including Rental Income)

CALIFORNIA FORM 7	
Name	
Valla, Eugene	

	► ASSESSOR'S PARCEL NUMBER OR STREET ADDRESS
10422 San Pablo AVe	
CITY	CITY
El Cerrito	
FAIR MARKET VALUE IF APPLICABLE, LIST DATE: \$2,000 - \$10,000 \$10,001 - \$1,000,000	FAIR MARKET VALUE IF APPLICABLE, LIST DATE: \$2,000 - \$10,000 \$10,001 - \$1,000,000 ACQUIRED DISPOSED Over \$1,000,000
NATURE OF INTEREST	NATURE OF INTEREST
X Ownership/Deed of Trust	Ownership/Deed of Trust Easement
Leasehold Other	Leasehold Other
IF RENTAL PROPERTY, GROSS INCOME RECEIVED	IF RENTAL PROPERTY, GROSS INCOME RECEIVED
\$0 - \$499	\$0 - \$499
X \$10,001 - \$100,000 OVER \$100,000	S10,001 - \$100,000 OVER \$100,000
SOURCES OF RENTAL INCOME: If you own a 10% or greater interest, list the name of each tenant that is a single source of income of \$10,000 or more. X None	SOURCES OF RENTAL INCOME: If you own a 10% or greater interest, list the name of each tenant that is a single source of income of \$10,000 or more.
business on terms available to members of the public	without regard to your official status. Personal loans and
	al lending institution made in the lender's regular course of without regard to your official status. Personal loans and
business on terms available to members of the public loans received not in a lender's regular course of busin	al lending institution made in the lender's regular course of without regard to your official status. Personal loans and ness must be disclosed as follows:
business on terms available to members of the public loans received not in a lender's regular course of busin	al lending institution made in the lender's regular course of without regard to your official status. Personal loans and ness must be disclosed as follows: NAME OF LENDER*
business on terms available to members of the public loans received not in a lender's regular course of busin NAME OF LENDER* ADDRESS (Business Address Acceptable) BUSINESS ACTIVITY, IF ANY, OF LENDER	Al lending institution made in the lender's regular course of without regard to your official status. Personal loans and ness must be disclosed as follows: NAME OF LENDER* ADDRESS (Business Address Acceptable) BUSINESS ACTIVITY, IF ANY, OF LENDER
business on terms available to members of the public loans received not in a lender's regular course of busin NAME OF LENDER* ADDRESS (Business Address Acceptable) BUSINESS ACTIVITY, IF ANY, OF LENDER INTEREST RATE TERM (Months/Years)	al lending institution made in the lender's regular course of without regard to your official status. Personal loans and ness must be disclosed as follows: NAME OF LENDER* ADDRESS (Business Address Acceptable) BUSINESS ACTIVITY, IF ANY, OF LENDER INTEREST RATE TERM (Months/Years)
business on terms available to members of the public loans received not in a lender's regular course of busin NAME OF LENDER* ADDRESS (Business Address Acceptable) BUSINESS ACTIVITY, IF ANY, OF LENDER	Al lending institution made in the lender's regular course of without regard to your official status. Personal loans and ness must be disclosed as follows: NAME OF LENDER* ADDRESS (Business Address Acceptable) BUSINESS ACTIVITY, IF ANY, OF LENDER
business on terms available to members of the public loans received not in a lender's regular course of busin NAME OF LENDER* ADDRESS (Business Address Acceptable) BUSINESS ACTIVITY, IF ANY, OF LENDER INTEREST RATE TERM (Months/Years)	Al lending institution made in the lender's regular course of without regard to your official status. Personal loans and ness must be disclosed as follows: NAME OF LENDER* ADDRESS (Business Address Acceptable) BUSINESS ACTIVITY, IF ANY, OF LENDER INTEREST RATE TERM (Months/Years) Mone HIGHEST BALANCE DURING REPORTING PERIOD
business on terms available to members of the public loans received not in a lender's regular course of busin NAME OF LENDER* ADDRESS (Business Address Acceptable) BUSINESS ACTIVITY, IF ANY, OF LENDER INTEREST RATE TERM (Months/Years)	Al lending institution made in the lender's regular course of without regard to your official status. Personal loans and ness must be disclosed as follows: NAME OF LENDER* ADDRESS (Business Address Acceptable) BUSINESS ACTIVITY, IF ANY, OF LENDER INTEREST RATE TERM (Months/Years) % None
business on terms available to members of the public loans received not in a lender's regular course of busin NAME OF LENDER* ADDRESS (Business Address Acceptable) BUSINESS ACTIVITY, IF ANY, OF LENDER INTEREST RATE TERM (Months/Years)	Al lending institution made in the lender's regular course of without regard to your official status. Personal loans and ness must be disclosed as follows: NAME OF LENDER* ADDRESS (Business Address Acceptable) BUSINESS ACTIVITY, IF ANY, OF LENDER INTEREST RATE TERM (Months/Years) Mone HIGHEST BALANCE DURING REPORTING PERIOD

San Francisco BOARD OF SUPERVISORS

Date Printed:

February 3, 2017

Date Established:

December 24, 1998

Active

ASSESSMENT APPEALS BOARD NO. 1

Contact and Address:

Dawn Duran Assessment Appeals Board City Hall, Room 405 San Framcsco, CA 94102

Phone: (415) 554-6778 Fax: (415) 554-6775

Email: Dawn.Duran@sfgov.org

Authority:

Administrative Code, Chapter 2B et seq. (Added by Ordinance No. 37-67; Amended by Ordinances Nos. 110-68, 82-94, 86-96, 393-98, 273-99, and 128-13) and California Revenue and Taxation Code, Section 1620-1630.

Board Qualifications:

The Assessment Appeals Board No. 1 consists of eight (8) members (five (5) regular members, and three (3) alternate members) all appointed by the Board of Supervisors. The regular members of Assessment Appeals Board No. 1 shall serve ex-officio as the regular members of Assessment Appeals Board No. 3 concurrent with their service on Assessment Appeals Board No. 1. No person may concurrently hold a seat on more than one of the three Assessment Appeals Boards.

The Board members' term of office is three years, beginning on the first Monday in September. In the event of a vacancy, the newly appointed member shall serve for the remainder of the unexpired term.

The Board shall have the following qualifications as stated in the eligibility criteria set forth in California Revenue and Taxation Code, Section 1624.05, as follows: Must have a minimum of five years professional experience in the State of California as one of the following: Certified Public Accountant or Public Accountant; licensed Real Estate Broker; Attorney; or a Property Appraiser accredited by a nationally recognized professional organization, certified by the Office of Real Estate Appraisers, or certified by the State Board of Equalization.

Hearing Officers: The regular and alternate members of the Board shall also serve as hearing

"R Board Description" (Screen Print)

San Francisco BOARD OF SUPERVISORS

officers. The Clerk shall designate members to act as hearing officers for particular applications using a rotating system designed to assure that all members with the same priority level have an equal opportunity over time to participate as hearing officers. The Clerk shall designate hearing officers in the following priority order: (1) the regular member of Assessment Appeals Board No. 3; (2) the alternate members of Assessment Appeals Board No. 3; (3) the alternate members of Assessment Appeals Board No. 2; (4) the alternate members of Assessment Appeals Board No. 1; (5) the regular members of Assessment Appeals Board No. 2; and (6) the regular members of Assessment Appeals Board No. 1. In their capacity as assessment hearing officers, the officers shall serve at the pleasure of and by contract with the Board of Supervisors.

It shall be the duty of each Assessment Appeals Board to equalize the valuation of the taxable property within the City and County for the purposes of taxation in the manner and subject to the limitations contained in Article XIII of the California State Constitution. Assessment Appeals Board No. 1 shall have jurisdiction to hear applications for reduction affecting any property on the secured or unsecured rolls without limitation. In addition, the Clerk shall exclusively assign to Assessment Appeals Board No. 1 any application for reduction that involves real property located all or in apart within Assessor's Block Nos. 1-876 or 3701-3899, not including residential property consisting of four units or less; a possessory interest; or property on the secured or unsecured roll assessed at \$50,000,000 or more.

Compensation: \$100 for each one-half day of service.

Report: Pursuant to California Revenue and Taxation Code, Section 1639, the hearing officer shall prepare a summary report of the proceedings together with a recommendation on the application and shall transmit this report and recommendation to the Clerk of the Board of Supervisors.

Sunset Clause: None.

"R Board Description" (Screen Print)

BOARD of SUPERVISORS



City Hall
1 Dr. Carlton B. Goodlett Place, Room 244
San Francisco 94102-4689
Tel. No. 554-5184
Fax No. 554-5163
TDD/TTY No. 554-5227

VACANCY NOTICE

ASSESSMENT APPEALS BOARD NO. 1

Replaces All Previous Notices

NOTICE IS HEREBY GIVEN of the following seat information and term expirations (in **bold**), appointed by the Board of Supervisors:

Seat 1, succeeding Jeffrey Morris, term expires September 2, 2019, must have a minimum of five years professional experience in the State of California as one of the following: certified public accountant or public accountant; licensed real estate broker; attorney; or a property appraiser accredited by a nationally recognized professional organization, certified by the Office of Real Estate Appraisers, or certified by the State Board of Equalization, for a three-year term ending September 5, 2022.

Seat 2, Scott Spertzel, term expires September 6, 2021, must have a minimum of five years professional experience in the State of California as one of the following: certified public accountant or public accountant; licensed real estate broker; attorney; or a property appraiser accredited by a nationally recognized professional organization, certified by the Office of Real Estate Appraisers, or certified by the State Board of Equalization, for a three-year term.

Seat 3, Diane Robinson, term expires September 7, 2020, must have a minimum of five years professional experience in the State of California as one of the following: certified public accountant or public accountant; licensed real estate broker; attorney; or a property appraiser accredited by a nationally recognized professional organization, certified by the Office of Real Estate Appraisers, or certified by the State Board of Equalization, for a three-year term.

Seat 4, succeeding Eugene Valla, term expires September 2, 2019, must have a minimum of five years professional experience in the State of California as one of the following: certified public accountant or public accountant; licensed real estate broker; attorney; or a property appraiser accredited by a nationally recognized professional organization, certified by the Office of Real Estate Appraisers, or certified by the State Board of Equalization, for a three-year term ending September 5, 2022.

Seat 5, succeeding Edward Campana, resigned, must have a minimum of five years professional experience in the State of California as one of the following: certified public accountant or public accountant; licensed real estate broker; attorney; or a property appraiser accredited by a nationally recognized professional organization, certified by the Office of Real Estate Appraisers, or certified by the State Board of Equalization, for the unexpired portions of a three-year term ending September 6, 2021.

Seat 6 (Alternate Member), Kristine Nelson, term expires September 6, 2021, must have a minimum of five years professional experience in the State of California as one of the following: certified public accountant or public accountant; licensed real estate broker; attorney; or a property appraiser accredited by a nationally recognized professional organization, certified by the Office of Real Estate Appraisers, or certified by the State Board of Equalization, for a three-year term.

Seat 7 (Alternate Member), Richard Lee, term expires September 7, 2020, must have a minimum of five years professional experience in the State of California as one of the following: certified public accountant or public accountant; licensed real estate broker; attorney; or a property appraiser accredited by a nationally recognized professional organization, certified by the Office of Real Estate Appraisers, or certified by the State Board of Equalization, for a three-year term.

Seat 8 (Alternate Member), Paul Bellar, term expires September 6, 2021, must have a minimum of five years professional experience in the State of California as one of the following: certified public accountant or public accountant; licensed real estate broker; attorney; or a property appraiser accredited by a nationally recognized professional organization, certified by the Office of Real Estate Appraisers, or certified by the State Board of Equalization, for a three-year term.

<u>Prohibition</u>: No member shall, within the three years immediately preceding his/her appointment to the Board, have been an employee of an assessor's office.

Report: None.

Sunset Date: None.

Additional information relating to the Assessment Appeals Board No. 1 may be obtained by reviewing Administrative Code, Chapter 2B, available at http://www.sfbos.org/sfmunicodes or by visiting the Assessment Appeals Board's website at http://www.sfbos.org/aab.

Interested persons may obtain an application from the Assessment Appeals Board website at http://www.sfbos.org/aab app or from the Rules Committee Clerk, and should be submitted to: 1 Dr. Carlton B. Goodlett Place, Room 244, San Francisco, CA 94102-4689. All applicants must be residents of San Francisco, unless otherwise stated.

Pursuant to Board of Supervisors Rules of Order 2.32 (Motion No. 05-92) all applicants applying for this Board must complete and submit, with their application, a copy (**not original**) of their Form 700, Statement of Economic Interests. Applications will not be considered if a copy of the Form 700 is not submitted. Form 700, Statement of Economic Interests, may be obtained at http://www.sfbos.org/form700.


Next Steps: Applicants who meet minimum qualifications will be contacted by the Rules Committee Clerk once the Rules Committee Chair determines the date of the hearing. Members of the Rules Committee will consider the appointment(s) at the meeting and applicant(s) may be asked to state their qualifications. The appointment(s) of the individual(s) who are recommended by the Rules Committee will be forwarded to the Board of Supervisors for final approval.

Please Note: Depending upon the posting date, a vacancy may have already been filled. To determine if a vacancy for this Board is still available, or if you require additional information, please call the Rules Committee Clerk at (415) 554-5184.

Angela Calvillo Clerk of the Board

DATED/POSTED: July 1, 2019

GENDER ANALYSIS OF COMMISSIONS AND BOARDS





City and County of San Francisco London N. Breed Mayor Department on the Status of Women Emily M. Murase, PhD Director



Acknowledgements

The data collection and analysis for this report was conducted by Public Policy Fellow Diana McCaffrey with support from Policy and Projects Director Elizabeth Newman, Associate Director Carol Sacco, and Director Emily Murase, PhD, at the San Francisco Department on the Status of Women.

The San Francisco Department on the Status of Women would like to thank the various policy body members, Commission secretaries, and department staff who graciously assisted in collecting demographic data and providing information about their respective policy bodies.

San Francisco Commission on the Status of Women

President Debbie Mesloh Vice President Breanna Zwart Commissioner Shokooh Miry Commissioner Carrie Schwab-Pomerantz Commissioner Andrea Shorter Commissioner Julie D. Soo

Emily M. Murase, PhD, Director Department on the Status of Women

This report is available at the San Francisco Department on the Status of Women website, https://sfgov.org/dosw/gender-analysis-reports.

Contents

Table of Figures	3
Executive Summary	4
I. Introduction	7
II. Gender Analysis Findings	8
A. Gender	8
B. Race and Ethnicity	11
C. Race and Ethnicity by Gender	•
D. LGBTQ Identity	16
E. Disability Status	16
F. Veteran Status	17
G. Policy Bodies by Budget	18
H. Comparison of Advisory Body and Commission and Board Demographics .	19
I. Demographics of Mayoral, Supervisorial, and Total Appointees	20
III. Conclusion	21
IV. Methodology and Limitations	23
Annondiv	2.4

Table of Figures

Figure 1: Summary Data of Policy Body Demographics, 2019	8
Figure 2: 10-Year Comparison of Representation of Women on Policy Bodies	8
Figure 3: Commissions and Boards with Highest Percentages of Women, 2019 Compared to 2017,	
	9
Figure 4: Commissions and Boards with Lowest Percentage of Women, 2019 Compared to 2017, 2	2015
	10
Figure 5: Advisory Bodies with the Highest and Lowest Percentage of Women, 2019	10
Figure 6: 10-Year Comparison of People of Color's Representation of Policy Bodies	11
Figure 7: Race and Ethnicity of Appointees Compared to San Francisco Population, 2019	12
Figure 8: Commissions and Boards with Highest Percentage of People of Color, 2019 Compared to	2017,
2015	12
Figure 9: Commissions and Boards with Lowest Percentage of People of Color, 2019 Compared to	2017,
2015	13
Figure 10: Advisory Bodies with the Highest and Lowest Percentage of People of Color, 2019	14
Figure 11: 10-Year Comparison of Representation of Women of Color on Policy Bodies	14
Figure 12: Appointees by Race/Ethnicity and Gender, 2019	15
Figure 13: San Francisco Population by Race/Ethnicity, 2019	
Figure 14: LGBTQ Identity of Appointees, 2019	16
Figure 15: LGBTQ Population of Appointees, 2019	16
Figure 16: San Francisco Adult Population with a Disability by Gender, 2017	17
Figure 17: Appointees with One or More Disabilities by Gender, 2019	
Figure 18: San Francisco Adult Population with Military Service by Gender, 2017	17
Figure 19: Appointees with Military Service, 2019	17
Figure 20: Percent of Women, Women of Color, and People of Color on Commissions and Boards	with
Largest and Smallest Budgets in Fiscal Year 2018-2019	18
Figure 21: Demographics of Commissions and Boards with Largest Budgets, 2019	19
Figure 22: Demographics of Commissions and Boards with Smallest Budgets, 2019	19
Figure 23: Demographics of Appointees on Commission and Boards and Advisory Bodies, 2019	20
Figure 24: Demographics of Mayoral, Supervisorial, and Total Appointees, 2019	20
Figure 25: Policy Body Demographics, 2019	24
Figure 26: San Francisco Population Estimates by Race/Ethnicity, 2017	26
Figure 27: San Francisco Population Estimates by Race/Ethnicity and Gender, 2017	26

Executive Summary

In 2008, San Francisco voters overwhelmingly approved a City Charter Amendment (section 4.101) establishing as City policy for the membership of Commissions and Boards to reflect the diversity of San Francisco's population, and that appointing officials be urged to support the nomination, appointment, and confirmation of these candidates. Additionally, it requires the San Francisco Department on the Status of Women to conduct and publish a gender analysis of Commissions and Boards every two years.

The 2019 Gender Analysis of Commissions and Boards includes more policy bodies such as task forces, committees, and advisory bodies, than previous analyses, which were limited to Commissions and Boards. Data was collected from 84 policy bodies and from a total of 741 members mostly appointed by the Mayor and Board of Supervisors. These policy bodies fall under two categories designated by the San Francisco Office of the City Attorney. The first category, referred to as "Commissions and Boards," are policy bodies with decision-making authority and whose members are required to submit financial disclosures to the Ethics Commission. The second category, referred to as "Advisory Bodies," are policy bodies with advisory function whose members do not submit financial disclosures to the Ethics Commission. This report examines policy bodies and appointees both comprehensively as a whole and separately by the two categories.

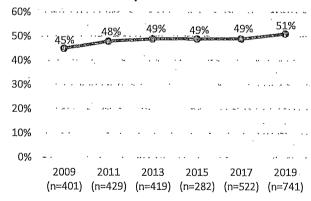
The 2019 Gender Analysis evaluates the representation of women; people of color; lesbian, gay, bisexual, transgender, queer, and questioning (LGBTQ) individuals; people with disabilities; and veterans on San Francisco policy bodies.

Key Findings

Gender

- Women's representation on policy bodies is 51%, slightly above parity with the San Francisco female population of 49%.
- Since 2009, there has been a small but steady increase in the representation of women on San Francisco policy bodies.

10-Year Comparison of Representation of Women on Policy Bodies

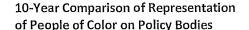


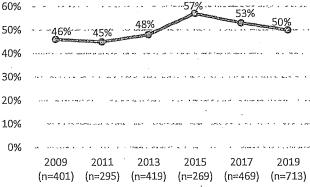
Source: SF DOSW Data Collection & Analysis.

¹ "List of City Boards, Commissions, and Advisory Bodies Created by Charter, Ordinance, or Statute," Office of the City Attorney, https://www.sfcityattorney.org/wp-content/uploads/2016/01/Commission-List-08252017.pdf, (August 25, 2017).

Race and Ethnicity

- People of color are underrepresented on policy bodies compared to the population. Although people of color comprise 62% of San Francisco's population, just 50% of appointees identify as a race other than white.
- While the overall representation of people of color has increased between 2009 and 2019, as the Department collected data on more appointees, the representation of people of color has decreased over the last few years. The percentage of appointees of color decreased from 53% in 2017 to 49% in 2019.





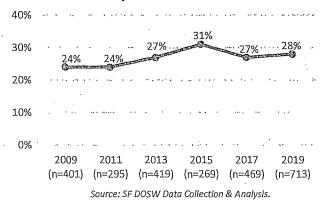
Source: SF DOSW Data Collection & Analysis.

As found in previous reports, Latinx and Asian groups are underrepresented on San Francisco policy bodies compared to the population. Latinx individuals are 14% of the population but make up only 8% of appointees. Asian individuals are 31% of the population but make up only 18% of appointees.

Race and Ethnicity by Gender

- ➤ On the whole, women of color are 32% of the San Francisco population, and 28% of appointees. Although still below parity, 28% is a slight increase compared to 2017, which showed 27% women of color appointees.
- Meanwhile, men of color are underrepresented at 21% of appointees compared to 31% of the San Francisco population.

10-Year Comparison of Representation of Women of Color on Policy Bodies



- Both White women and men are overrepresented on San Francisco policy bodies. White women are 23% of appointees compared to 17% of the San Francisco population. White men are 26% of appointees compared to 20% of the population.
- ➢ Black and African American women and men are well-represented on San Francisco policy bodies. Black women are 9% of appointees compared to 2.4% of the population, and Black men are 5% of appointees compared to 2.5% of the population.
- Latinx women are 7% of the San Francisco population but 3% of appointees, and Latinx men are 7% of the population but 5% of appointees.
- Asian women are 17% of the San Francisco population but 11% of appointees, and Asian men are 15% of the population but just 7% of appointees.

Additional Demographics

- > Out of the 74% of appointees who responded to the survey question on LGBTQ identity, 19% identify as lesbian, gay, bisexual, transgender, nonbinary, queer, or questioning, and 81% of appointees identify as straight/heterosexual.
- > Out of the 70% of appointees who responded to the question on disability, 11% identify as having one or more disabilities, which is just below the 12% of the adult population with a disability in San Francisco.
- > Out of the 67% of appointees who responded to the question on veteran status, 7% have served in the military compared to 3% of the San Francisco population.

Proxies for Influence: Budget & Authority

- ➤ Although women are half of all appointees, those Commissions and Boards with the largest budgets have fewer women and especially fewer women of color. Meanwhile, women exceed representation on Boards and Commissions with the smallest budgets and women of color reach parity with the population on the smallest budgeted Commissions and Boards.
- ➤ Although still underrepresented relative to the San Francisco population, there is a larger percentage of people of color on Commissions and Boards with both the largest and smallest budgets compared to overall appointees.
- The percentage of total women is greater on Advisory Bodies than Commissions and Boards. Women are 54% of appointees on Advisory Bodies and 48% of appointees on Commissions and Boards. However, the percentages of people of color and women of color on Commissions and Boards exceed the percentages of people of color and women of color on Advisory Bodies.

Appointing Authorities

➤ Mayoral appointments include 55% women, 52% people of color, and 30% women of color, which is more diverse by gender and race compared to both Supervisorial appointments and total appointments.

Demographics of Appointees Compared to the San Francisco Population

	Women	People of Color	Women of Color	LGBTQ	Disability Status	Veteran Status
San Francisco Population	49%	62%	32%	6%-15%*	12%	3%
Total Appointees	51%	50%	28%	19%	11%	. 7%
10 Largest Budgeted Commissions & Boards	41%	55%	23%		15 m	
10 Smallest Budgeted Commissions & Boards	52%	54%	32%			
Commissions and Boards	48%	52%	30%		n an and a great for consultation of the second of the sec	
Advisory Bodies	54%	49%	28%			

Sources: 2017 American Community Survey 5-Year Estimates, SF DOSW Data Collection & Analysis, 2019, *Note: Estimates vary by source. See page 16 for a detailed breakdown.

I. Introduction

Inspired by the 4th UN World Conference on Women in Beijing, San Francisco became the first city in the world to adopt a local ordinance reflecting the principles of the U.N. Convention on the Elimination of All Forms of Discrimination (CEDAW), an international bill of rights for women. The CEDAW Ordinance was passed unanimously by the San Francisco Board of Supervisors and signed into law by Mayor Willie L. Brown, Jr. on April 13, 1998.² In 2002, the CEDAW Ordinance was revised to address the intersection of race and gender and incorporate reference to the UN Convention on the Elimination of all Forms of Race Discrimination. The Ordinance requires City Government to take proactive steps to ensure gender equity and specifies "gender analysis" as a preventive tool to identify and address discrimination. Since 1998, the Department on the Status of Women has employed this tool to analyze the operations of 10 City Departments using a gender lens.

In 2007, the Department on the Status of Women conducted the first gender analysis to evaluate the number of women appointed to City Commissions and Boards. The findings of this analysis informed a City Charter Amendment developed by the Board of Supervisors for the June 2008 Election. This City Charter Amendment (Section 4.101) was overwhelmingly approved by voters and made it city policy that:

- The membership of Commissions and Boards are to reflect the diversity of San Francisco's population,
- Appointing officials are to be urged to support the nomination, appointment, and confirmation of these candidates, and
- The Department on the Status of Women is required to conduct and publish a gender analysis of Commissions and Boards every 2 years.

The 2019 Gender Analysis examines the representation of women; people of color; lesbian, gay, bisexual, transgender, queer, and questioning (LGBTQ) individuals; people with disabilities; and veterans on San Francisco policy bodies primarily appointed by the Mayor and the Board of Supervisors. This year's analysis included more outreach to policy bodies as compared to previous analyses that were limited to Commissions and Boards. As a result, more appointees were included in the data collection and analysis than even before. These policy bodies fall under two categories designated by the San Francisco Office of the City Attorney. The first category, referred to as "Commissions and Boards," are policy bodies with decision-making authority and whose members are required to submit financial disclosures to the Ethics Commission, and the second category, referred to as "Advisory Bodies," are policy bodies with advisory function whose members do not submit financial disclosures to the Ethics Commission. A detailed description of methodology and limitations can be found at the end of this report on page 23.

² San Francisco Administrative Code Chapter 33.A. http://library.amlegal.com/nxt/gateway.dll/California/administrative/chapter33alocalimplementationoftheunited? f=templates\$fn=default.htm\$3.0\$vid=amlegal:sanfrancisco_ca\$anc=JD_Chapter33A.

II. Gender Analysis Findings

Many aspects of San Francisco's diversity are reflected in the overall population of appointees on San Francisco policy bodies. The analysis includes 84 policy bodies, of which 823 of the 887 seats are filled leaving 7% vacant. As outlined below in the summary chart, slightly more than half of appointees are women, half of appointees are people of color, 28% are women of color, 19% are LGBTQ, 11% have a disability, and 7% are veterans.

Figure 1: Summary Data of Policy Body Demographics, 2019

Appointee Demographics	Percentage of Appointees
Women (n=741)	51%
People of Color (n=706)	50%
Women of Color (n=706)	28%
LGBTQ Identified (n=548)	19%
People with Disabilities (n=516)	. 11%
Veteran Status (n=494)	7%

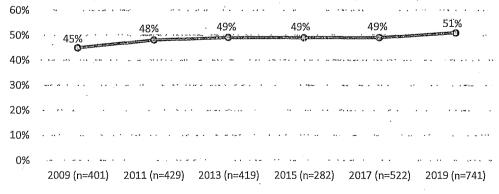
Source: SF DOSW Data Collection & Analysis.

However, further analysis reveals underrepresentation of particular groups. Subsequent sections present comprehensive data analysis providing comparison to previous years, detailing the variables of gender, race/ethnicity, LGBTQ identity, disability, veteran status, and policy body characteristics of budget size, decision-making authority, and appointment authority.

A. Gender

On San Francisco policy bodies, 51% of appointees identify as women, which is slightly above parity compared to the San Francisco female population of 49%. The representation of women remained stable at 49% from 2013 until 2017. This year, the representation of women increased by 2 percentage points, which could be partly due to the larger sample size used in this year's analysis compared to previous years. A 10-year comparison shows that the representation of women appointees has gradually increased since 2009 by a total of six percentage points.

Figure 2: 10-Year Comparison of Representation of Women on Policy Bodies



Source: SF DOSW Data Collection & Analysis.

Figures 3 and 4 analyze Commissions and Boards. Figure 3 showcases the five Commissions and Boards with the highest representation of women appointees as compared to 2015 and 2013. The Children and Families (First Five) Commission and the Commission on the Status of Women are currently comprised of all women appointees. This finding has been consistent for the Commission on the Status of Women in 2015 and 2017. While the Ethics Commission has 100% women appointees, much more than 2015 and 2017, its small size of five appointees means that minimal changes in its demographic composition greatly impacts percentages. This is also the case for other policy bodies with a small number of members. The Library Commission and the Commission on the Environment are fourth and fifth on the list at 71% and 67% women, respectively, with long standing female majorities on each.

Children and Families (First 5) Commission (n=8)

Commission on the Status of Women (n=7)

Ethics Commission (n=4)

Library Commission (n=7)

Commission on the Environment (n=6)

0%

20%

40%

60%

83%

100%

100%

100%

100%

100%

100%

100%

100%

100%

100%

100%

100%

100%

100%

100%

100%

100%

100%

100%

100%

100%

100%

100%

100%

100%

100%

100%

100%

100%

100%

100%

100%

100%

100%

100%

100%

100%

100%

100%

100%

100%

100%

100%

100%

100%

100%

100%

100%

100%

100%

100%

100%

100%

100%

100%

100%

100%

100%

100%

100%

100%

100%

100%

100%

100%

100%

100%

100%

100%

100%

100%

100%

100%

100%

100%

100%

100%

100%

100%

100%

100%

100%

100%

100%

100%

100%

100%

100%

100%

100%

100%

100%

100%

100%

100%

100%

100%

100%

100%

100%

100%

100%

100%

100%

100%

100%

100%

100%

100%

100%

100%

100%

100%

100%

100%

100%

100%

100%

100%

100%

100%

100%

100%

100%

100%

100%

100%

100%

100%

100%

100%

100%

100%

100%

100%

100%

100%

100%

100%

100%

100%

100%

100%

100%

100%

100%

100%

100%

100%

100%

100%

100%

100%

100%

100%

100%

100%

100%

100%

100%

100%

100%

100%

100%

100%

100%

100%

100%

100%

100%

100%

100%

100%

100%

100%

100%

100%

100%

100%

100%

100%

100%

100%

100%

100%

100%

100%

100%

100%

100%

100%

100%

100%

100%

100%

100%

100%

100%

100%

100%

100%

100%

100%

100%

100%

100%

100%

100%

100%

100%

100%

100%

100%

100%

100%

100%

100%

100%

100%

100%

100%

100%

100%

100%

100%

100%

100%

100%

100%

100%

100%

100%

100%

100%

100%

100%

100%

100%

100%

100%

100%

100%

100%

100%

100%

100%

100%

100%

100%

100%

100%

100%

100%

100%

100%

100%

100%

100%

100%

100%

100%

100%

100%

100%

100%

100%

100%

100%

100%

100%

100%

100%

100%

100%

100%

100%

100%

100%

100%

100%

100%

100%

100%

100%

100%

100%

100%

100%

100%

100%

100%

100%

100%

100%

100%

100%

100%

100%

100%

100%

100%

100%

100%

100%

100%

100%

100%

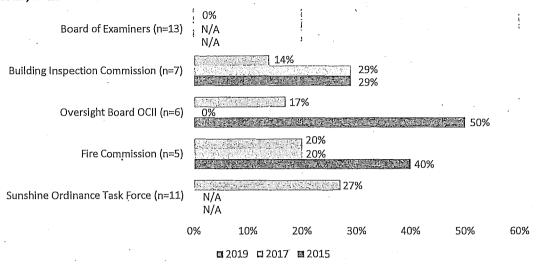
1

Figure 3: Commissions and Boards with Highest Percentages of Women, 2019 Compared to 2017, 2015

Source: SF DOSW Data Collection & Analysis.

Out of the Commissions and Boards in this section, 23 have 40% or less women. The five Commissions and Boards with the lowest representation of women are displayed in Figure 4. The lowest percentage is found on the Board of Examiners where currently *none* of the 13 appointees are women. Unfortunately, demographic data is unavailable for the Board of Examiners for 2017 and 2015. Next is the Building Inspection Commission at 14%, which is a decrease of female representation compared to 2017 and 2015. The Oversight Board of Community Investment and Infrastructure, Fire Commission, and Sunshine Ordinance Task Force also have some of the lowest percentages of women at 17%, 20%, and 27%, respectively. Unfortunately, the Sunshine Ordinance Task Force did not participate in previous analyses and therefore demographics data is unavailable for 2017 and 2015.


Figure 4: Commissions and Boards with Lowest Percentage of Women, 2019 Compared to 2017, 2015



Source: SF DOSW Data Collection & Analysis.

In addition to Commissions and Boards, Advisory Bodies were examined for the highest and lowest percentages of women. This is the first year such bodies have been included, thus comparison to previous years is unavailable. Figure 9 below displays the five Advisory Bodies with the highest and the five with the lowest representations of women. The Workforce Community Advisory Committees has the greatest representation of women at 100%, followed by the Office of Early Care and Education Citizen's Advisory Committee at 89%. The Advisory Bodies with the lowest percentage of women are the Urban Forestry Council at 8% of the 13-member body and the Abatement Appeals Board at 14% of the 7-member body.

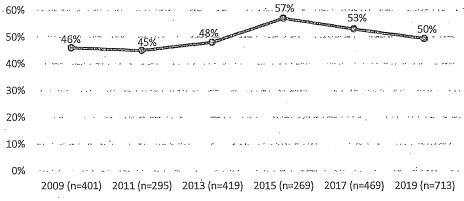
Figure 5: Advisory Bodies with the Highest and Lowest Percentage of Women, 2019



B. Race and Ethnicity

Data on racial and ethnic identity was collected for 706, or 95%, of the 741 surveyed appointees. Although half of appointees identify as a race or ethnicity other than white or Caucasian, people of color are still underrepresented compared to the San Francisco population of 62%. The representation of people of color has increased since 2009 but has decreased following 2015. The number of appointees analyzed increased substantially in 2017 and 2019 compared to 2015, and these larger data samples have coincided with smaller percentages of people of color. The percentage decrease following 2017 could be partially due to the inclusion of more policy and advisory bodies, as the representation of people of color on Commissions and Boards dropped only slightly from 53% in 2017 to 52% in 2019.

Figure 6: 10-Year Comparison of Representation of People of Color on Policy Bodies



Source: SF DOSW Data Collection & Analysis.

The racial and ethnic breakdown of policy body members compared to the San Francisco population is shown in Figure 7. This analysis reveals underrepresentation and overrepresentation in San Francisco policy bodies for certain racial and ethnic groups. Half of all appointees are white, an overrepresentation by more than 10 percentage points. The Black and African American community is well represented on appointed policy bodies at 14% compared to 5% of the population of San Francisco. Characterizing this as an overrepresentation is inaccurate given the representation of Black or African American people on policy bodies has been consistent over the years while the San Francisco population has declined over the same period.³ Furthermore, the most recent nationwide estimate for the Black or African American population is 13%, which is nearly equal to the 14% of Black or African American appointees present on San Francisco policy bodies.⁴

Considerably underrepresented racial and ethnic groups on San Francisco policy bodies compared to the San Francisco population are individuals who identify as Asian or Latinx. While Asians are 31% of the San Francisco population, they only make up 18% of appointees. While the Latinx population of San Francisco is 14%, only 8% of appointees are Latinx. Although there is a small population of Native

³ Samir Gambhir and Stephen Menendian, "Racial Segregation in the Bay Area, Part 2," Haas Institute for a Fair and Inclusive Society (2018).

⁴ US Census Bureau, 2018, Retrieved from https://www.census.gov/quickfacts/fact/table/US/PST045218.

Americans and Alaska Natives in San Francisco of 0.4%, none of the surveyed appointees identified themselves as such.

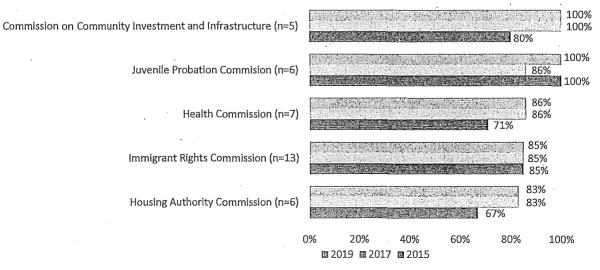
50% ■ Appointees (N=706) 50% ☑ Population (N=864,263) 40% 31% 30% 18% 20% 8% 10% 0.3% 0% 0.4% 0% White, Not Asian Hispanic or Black or Native Two or More Other Race Native Hispanic or Latinx African Hawaiian and American Races Latinx American Pacific and Alaska Islander Native

Figure 7: Race and Ethnicity of Appointees Compared to San Francisco Population, 2019

Sources: 2017 American Community Survey 5-Year Estimates, SF DOSW Data Collection & Analysis.

The next two graphs illustrate Commissions and Boards, and Advisory Bodies with the highest and lowest percentages of people of color. As shown in Figure 8, the Commission on Community Investment and Infrastructure remained at 100% from 2017, while the Juvenile Probation Commission has returned to 100% this year after a dip in 2017. Next is the Health Commission, Immigrant Rights Commission, and Housing Authority Commission at 86%, 85%, and 83%, respectively. Percentages of people of color on both the Health Commission and the Housing Authority Commission increased following 2015, and have remained consistent since 2017.

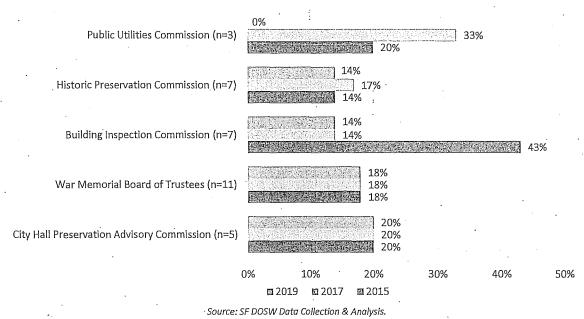
Figure 8: Commissions and Boards with Highest Percentage of People of Color, 2019 Compared to 2017, 2015



Source: SF DOSW Data Collection & Analysis.


There are 23 policy bodies that have 40% or less appointees who identified a racial and ethnic category other than white. Although the Public Utilities Commission has two vacancies, *none* of the current appointees identify as people of color. The Historic Preservation Commission and Building Inspection Commission are both at 14% representation for people of color. The Building Inspection Commission had a large drop from 43% in 2015, with the percentage of people of color decreasing to 14% in 2017 and remaining at this percent for 2019. Lastly, the War Memorial Board of Trustees and City Hall Preservation Advisory Commission have 18% and 20%, respectively.

Figure 9: Commissions and Boards with Lowest Percentage of People of Color, 2019 Compared to 2017, 2015



In addition to Commissions and Boards, Advisory Bodies were examined for the highest and lowest percentages of people of color. This is the first year such bodies have been included, thus comparison to previous years is unavailable. All members of the Workforce Community Advisory Committee are people of color. People of color comprise 80% of the Sugary Drinks Distributor Tax Advisory Committee, and 75% of appointees on the Children, Youth and Their Families Oversight and Advisory Committee, the Golden Gate Park Concourse Authority, and the Local Homeless Coordinating Board. Out of the five Advisory Bodies with the lowest representation of people of color, the Ballot Simplification Committee and the Mayor's Disability Council have 25% appointees of color, and the Abatement Appeals Board has 14% appointees of color. The Urban Forestry and the Pedestrian Safety Advisory Committee have no people of color currently serving.

Figure 10: Advisory Bodies with the Highest and Lowest Percentage of People of Color, 2019

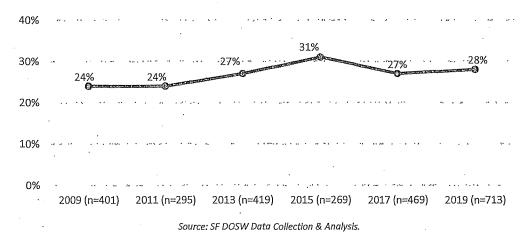


.

C. Race and Ethnicity by Gender

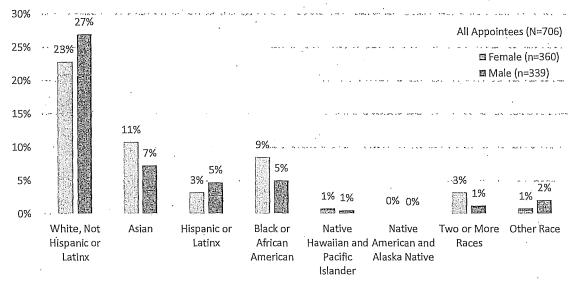
White men and women are overrepresented on San Francisco policy bodies, while Asian and Latinx men and women are underrepresented. While women of color continue to be underrepresented at 28% compared to the San Francisco population of 32%, this is a slight increase from 2017 which showed 27% women of color. Meanwhile, men of color are 21% of appointees compared to 31% of the San Francisco population.

Figure 11: 10-Year Comparison of Representation of Women of Color on Policy Bodies



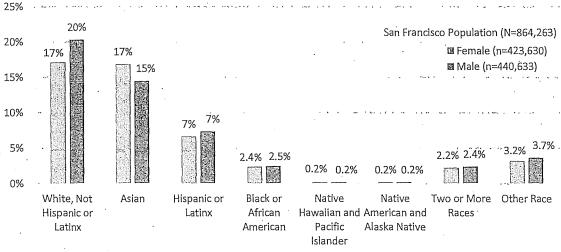
The following figures present the breakdown for appointees and the San Francisco population by race and ethnicity and gender. White men and women are overrepresented, holding 27% and 23% of appointments, respectively, compared to 20% and 17% of the population, respectively. Asian men and women are both greatly underrepresented with Asian women making up 11% of appointees compared to 17% of the population while Asian men comprise 7% of appointees and 15% of the population. Latinx men and women are also underrepresented, particularly Latinx women, who are 3% of appointees and 7% of the population, while Latinx men are 5% of appointees and 7% of the population. Black or African American men and women are well-represented with Black women comprising 9% of appointees and Black men comprising 5% of appointees. Pacific Islander men and women, and multiethnic women also exceed parity with the population. Although Native American men and women make up only 0.4% of San Francisco's population, none of the surveyed appointees identified themselves as such.

Figure 12: Appointees by Race/Ethnicity and Gender, 2019



Source: SF DOSW Data Collection & Analysis.

Figure 13: San Francisco Population by Race/Ethnicity, 2019



Source: 2017 American Community Survey 5-Year Estimates.

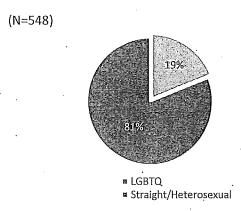
D. LGBTQ Identity

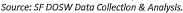
Lesbian, gay, bisexual, transgender, queer, and questioning (LGBTQ) identity data was collected from 548, or 75%, of the 741 surveyed appointees, which is much more data on LGBTQ identity compared to previous reports. Due to limited and outdated information on the population of the LGBTQ community in San Francisco, it is difficult to adequately assess the representation of the LGBTQ community. However, compared to available San Francisco, larger Bay Area, and national data, the LGBTQ community is well represented on San Francisco policy bodies. Recent research estimates the national LGBT population is 4.5%. The LGBT population of the San Francisco and greater Bay Area is estimated to rank the highest of U.S. cities at 6.2%, while a 2006 survey found that 15.4% of adults in San Francisco identify as LGBT.

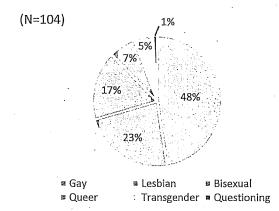
Of the appointees who responded to this question, 19% identify as LGBTQ and 81% identify as straight or heterosexual. Of the LGBTQ appointees, 48% identify as gay, 23% as lesbian, 17% as bisexual, 7% as queer, 5% as transgender, and 1% as questioning. Data on LGBTQ identity by race was not captured. Efforts to capture data on LGBTQ identity by race for future reports would enable more intersectional analysis.

Figure 14: LGBTQ Identity of Appointees, 2019

Figure 15: LGBTQ Population of Appointees, 2019







Source: SF DOSW Data Collection & Analysis.

E. Disability Status

Overall, 12% of adults in San Francisco have one or more disabilities, and when broken down by gender, 6.2% are women and 5.7% are men. Disability data for transgender and gender non-conforming individuals in San Francisco is currently unavailable. Data on disability was obtained from 516, or 70%, of the 714 appointees who participated in the survey. Of the 516 appointees, 11.2% reported to have one

⁵ Frank Newport, "In U.S., Estimate of LGBT Population Rises to 4.5%," *GALLUP* (May 22, 2018) https://news.gallup.com/poll/234863/estimate-lgbt-population-rises.aspx.

⁶ Gary J. Gates and Frank Newport, "San Francisco Metro Area Ranks Highest in LBGT Percentage," *GALLUP* (March 20, 2015) https://news.gallup.com/poll/182051/san-francisco-metro-area-ranks-highest-lgbt-percentage.aspx?utm_source=Social%20lssues&utm_medium=newsfeed&utm_campaign=tiles.

⁷ Gary J. Gates, "Same Sex Couples and the Gay, Lesbian, Bisexual Population: New Estimates from the American Community Survey," *The Williams Institute on Sexual Orientation Law and Public Policy, UCLA School of Law* (2006).

or more disabilities, which is near parity with the San Francisco population. Of the 11.2% appointees with one or more disabilities, 6.8% are women, 3.9% are men, 0.4% are trans women, and 0.2% are trans men.

Figure 16: San Francisco Adult Population with a Disability by Gender, 2017

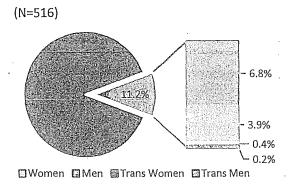
(N=744,243)

- 6.2%
- 11.9%
- 5.7%

■ Women
■ Men

Source: 2017 American Community Survey 5-Year Estimates.

Figure 17: Appointees with One or More Disabilities by Gender, 2019



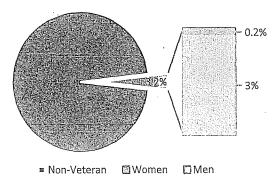
Source: SF DOSW Data Collection & Analysis.

F. Veteran Status

Overall, 3.2% of the adult population in San Francisco has served in the military. There is a considerable difference by gender, as male veterans are 3% and female veterans are 0.2% of the population. Data on veteran status was obtained from 494, or 67%, of appointees who participated in the survey. Of the 494 appointees who responded to this question, 7.1% have served in the military. Like the San Francisco population, there is a large difference by gender, as men comprise 5.7% and women make up only 1.2% of the total number of veteran appointees. Of participating appointees, 0.2% of veterans are trans women. Veteran status data on transgender and gender non-conforming individuals in San Francisco is currently unavailable.

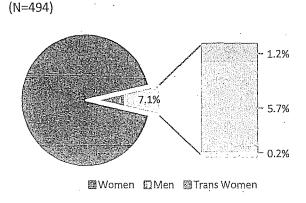
Figure 18: San Francisco Adult Population with Military Service by Gender, 2017





Source: 2017 American Community Survey 5-Year Estimates.

Figure 19: Appointees with Military Service, 2019



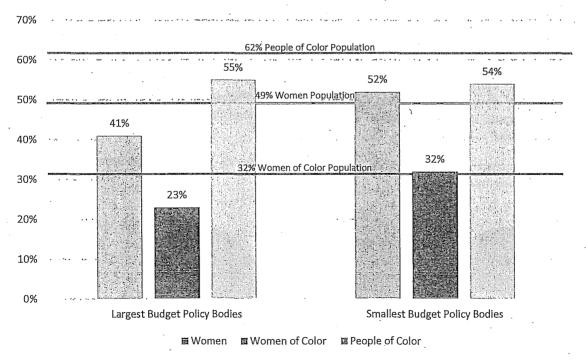
Source: SF DOSW Data Collection & Analysis

G. Policy Bodies by Budget

This report also examines whether policy bodies with the largest and smallest budget sizes and other characteristics are demographically representative of the San Francisco population. In this section, budget size is used as a proxy for influence. Although this report has expanded the scope of analysis to include more policy bodies compared to previous reports, this section of analysis was limited to Commissions and Boards with decision-making authority and whose members file financial disclosures with the Ethics Commission. The purpose of this analysis is to evaluate the demographics for the spectrum of budgetary influence of policy bodies with decision-making authority in San Francisco.

Overall, appointees from the 10 largest budgeted Commissions and Boards are 55% people of color, 41% women, and 23% women of color. Appointees from the 10 smallest budgeted Commissions and Boards are 54% people of color, 52% women, and 32% women of color. Although still below parity with the San Francisco population, the representation of people of color on both the largest and smallest budgeted policy bodies is greater than the percentage of people of color for all appointees combined (50%). For women and women of color, their representation meets or exceeds parity with the population on the 10 smallest budgeted bodies. However, it falls far below parity for the 10 largest budgeted bodies. The representation of total women and women of color is greater on smaller budgeted policy bodies by 27%, and 39%, respectively.

Figure 20: Percent of Women, Women of Color, and People of Color on Commissions and Boards with Largest and Smallest Budgets in Fiscal Year 2018-2019



Source: SF DOSW Data Collection & Analysis.

Figure 21: Demographics of Commissions and Boards with Largest Budgets, 2019

Body	FY18-19 Budget	Total	Filled	Women	Women	People
		Seats	seats		of Color	of Color
Health Commission	\$2,200,000,000	7	7	29%	14%	86%
Public Utilities Commission	\$1,296,600,000	5	3	67%	0%	0%
MTA Board of Directors and Parking Authority Commission	\$1,200,000,000	7	7	57%	14%	43%
Airport Commission	\$1,000,000,000	5	5	40%	20%	40%
Commission on Community Investment and Infrastructure	\$745,000,000	5	5	60%	60%	100%
Police Commission	\$687,139,793	7	7	43%	43%	71%
Health Authority (Plan Governing Board)	\$666,000,000	19	15	33%	27%	47%
Human Services Commission	\$529,900,000	5	5	40%	0%	40%
Fire Commission	\$400,721,970	5	5	20%	20%	40%
Aging and Adult Services Commission	\$334,700,000	∙ 7∙	7	43%	14%	57%
Total	\$9,060,061,763	72	66	41%	23%	55%

Source: SF DOSW Data Collection & Analysis.

Figure 22: Demographics of Commissions and Boards with Smallest Budgets, 2019

Body	FY18-19 Budget	Total Seats	Filled Seats	Women	Women of color	People of Color
Rent Board Commission	\$8,543,912	10	9	44%	11%	33%
Commission on the Status of Women	\$8,048,712	7	7	100%	71%	71%
Ethics Commission	\$6,458,045	. 5	4	100%	50%	50%
Human Rights Commission	\$4,299,600	12	10	50%	50%	70%
Small Business Commission	\$2,242,007	7	7	43%	29%	43%
Civil Service Commission	\$1,262,072	5	4	50%	0%	25%
Board of Appeals	\$1,072,300	5	5	40%	20%	40%
Entertainment Commission	\$1,003,898	7	7	29%	14%	57%
Assessment Appeals Board No.1, 2, & 3	\$663,423	24	18	39%	22%	44%
Youth Commission	\$305,711	17	16	56%	44%	75%
Total	\$33,899,680	99	87	52%	32%	54%

Source: SF DOSW Data Collection & Analysis.

H. Comparison of Advisory Body and Commission and Board Demographics

The comparison of the two policy body categories in this section provides another proxy for influence, as Commissions and Boards whose members file disclosures of economic interest have greater decision-making authority in San Francisco than Advisory Bodies whose members do not file economic interest disclosures. The percentages of total women, LGBTQ people, people with disabilities, and veterans are larger for total appointees on Advisory Bodies. However, the percentages of women of color and people of color on Commissions and Boards slightly exceeds the percentages of women of color and people of color on Advisory Bodies.

Figure 23: Demographics of Appointees on Commission and Boards and Advisory Bodies, 2019

Source: SF DOSW Data Collection & Analysis.

LGBTQ

People of Color

People with

Disabilities

Veterans

I. Demographics of Mayoral, Supervisorial, and Total Appointees

.Women of Color

20% 10%

0%

Women

Figure 24 compares the representation of women, women of color, and people of color for appointments made by the Mayor, Board of Supervisors, and by the total of all approving authorities combined. Mayoral appointments are more diverse, and consist of more women, women of color, and people of color compared to Supervisorial appointments. Mayoral appointments include 55% women, 30% women of color, and 52% people of color, while Supervisorial appointments are 48% women, 24% women of color, and 48% people of color. The total of all approving authorities combined average out at 51% women, 28% women of color, and 50% people of color. This disparity in diversity between Mayoral and Supervisorial appointments may be due in part to the appointment section process for each authority. The 11-member Board of Supervisors only sees applicants for specific bodies through the 3-member Rules Committee or by designees, stipulated in legislation (e.g. "renter," "landlord," "consumer advocate"), whereas the Mayor typically has the ability to take total appointments into account during selections, and can therefore better address gaps in diversity.

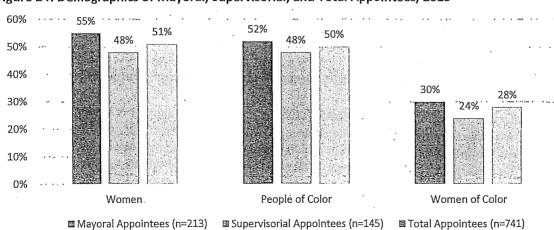


Figure 24: Demographics of Mayoral, Supervisorial, and Total Appointees, 2019

Source: SF DOSW Data Collection & Analysis.

III. Conclusion

Since the first gender analysis of Commissions and Boards in 2007, the representation of women appointees on San Francisco policy bodies has gradually increased. The *2019 Gender Analysis* finds the percentage of women appointees is 51%, which slightly exceeds the population of women in San Francisco.

When appointee demographics are analyzed by gender and race, women of color continue to be underrepresented on San Francisco policy bodies compared to the San Francisco population. Most notably underrepresented are Asian women who make up 17% of the population but only 11% of appointees, and Latinx women who make up 7% of the population but only 3% of appointees. Additionally, men of color are underrepresented relative to their San Francisco population, primarily Asian and Latinx men.

Furthermore, when analyzing the demographic composition of larger and smaller budgeted Commissions and Boards, women are underrepresented on those with the largest budgets, and overrepresented or reach parity with the population on smaller budgeted Commissions and Boards. These two trends are amplified for women of color appointees. Women comprise 41% of total appointees on the largest budgeted policy bodies, which is 8 percentage points below the population, and women of color comprise 23% of total appointees on the largest budgeted policy bodies, 9 percentage points below their San Francisco population. Comparatively, women are 52% of total appointees on the smallest budgeted policy bodies, and women of color are 32% of appointees, which is equal to the San Francisco population. However, the issue of largest and smallest budgeted policy bodies does not seem to impact the representation of people of color. People of color make up 55% of appointees on the largest budgeted policy bodies and 54% of appointees on the smallest budgeted policy bodies compared to 50% of total appointees. Nonetheless, these percentages still fall below the San Francisco population of people of color at 62%.

In addition to using budget size as a proxy for influence, this report analyzed demographic characteristics of appointees on Commissions and Boards who file disclosures of economic interest and have decision-making authority, and appointees on Advisory Bodies who do not file economic interest disclosures. Over half (54%) of appointees on Advisory Bodies are women, while 48% of appointees on Commissions and Boards are women. Although 48% is only slightly below the San Francisco population of women, women comprise a decently higher percentage of appointees on Advisory Bodies compared to Commissions and Boards.

This year's report features more data on LGBTQ identity, veteran status, and disability than previous gender analyses. The 2019 Gender Analysis found a relatively high representation of LGBTQ individuals on San Francisco policy bodies. For the appointees that provided LGBTQ identity information, 19% identify as LGBTQ with the largest subset being gay men at 48%. It is recommended for future gender analyses to collect LGBTQ data by race and gender to provide additional intersectional analysis. The representation of appointees with disabilities is 11%, just below the 12% population. Veterans are highly represented on San Francisco policy bodies at 7% compared to the veteran population of 3%.

Additionally, this report evaluates and compares the representation of women, women of color, and people of color appointees by the Mayor, Board of Supervisors, and by the total of all approving authorities combined. Mayoral appointees include 55% women, 30% women of color, and 52% people

of color, which overall is more diverse by gender and race compared to both Supervisorial appointees and total appointees.

This report is intended to advise the Mayor, Board of Supervisors, and other appointing authorities, as they select appointments for policy bodies of the City and County of San Francisco. In spirit of the 2008 City Charter Amendment that establishes this biennial Gender Analysis report requirement and the importance of diversity on San Francisco policy bodies, efforts to address gaps in diversity and inclusion should remain at the forefront when making appointments in order to accurately reflect the population of San Francisco.

IV. Methodology and Limitations

This report focuses on City and County of San Francisco Commissions, Boards, Task Forces, Councils, and Committees that have the majority of members appointed by the Mayor and Board of Supervisors and that have jurisdiction limited to the City. The gender analysis reflects data from the policy bodies that provided information to the Department on the Status of Women through digital and paper survey.

Data was requested from 90 policy bodies and acquired from 84 different policy bodies and a total of 741 appointees. A Commissioner or Board member's gender identity, race/ethnicity, sexual orientation, disability status, and veteran status were among data elements collected on a voluntary basis. Data on lesbian, gay, bisexual, transgender, queer, or questioning (LGBTQ) identity, disability, and veteran status of appointees were incomplete or unavailable for some appointees but are included to the extent possible. As the fundamental objective of this report is to surface patterns of underrepresentation, every attempt has been made to reflect accurate and complete information in this report. Data for some policy bodies was incomplete, and all appointees who responded were included in the total demographic categories. Only policy bodies with full data on gender and race for all appointees were included in sections comparing demographics of individual bodies. It should be noted that for policy bodies with a small number of members, the change of a single individual greatly impacts the percentages of demographic categories. As such, these percentages should be interpreted with this in mind.

The surveyed policy bodies fall under two categories designated by the San Francisco Office of the City Attorney document entitled *List of City Boards, Commissions, and Advisory Bodies Created by Charter, Ordinance, or Statute.* This document separates San Francisco policy bodies into two different categories. The first category includes Commissions and Boards with decision-making authority and whose members are required to submit financial disclosures with the Ethics Commission, and the second category encompasses Advisory Bodies whose members do not submit financial disclosures with the Ethics Commission. Depending on the analysis criteria in each section of this report, the surveyed policy bodies and appointees are either examined comprehensively as a whole or examined separately in the two categories designated by the Office of the City Attorney.

Data from the U.S. Census 2013-2017 American Community Survey 5-Year Estimates provides a comparison to the San Francisco population. Figures 26 and 27 in the Appendix display these population estimates by race/ethnicity and gender.

⁸ "List of City Boards, Commissions, and Advisory Bodies Created by Charter, Ordinance, or Statute," Office of the City Attorney, https://www.sfcityattorney.org/wp-content/uploads/2016/01/Commission-List-08252017.pdf, (August 25, 2017).

Appendix

Figure 25: Policy Body Demographics, 20199

Policy Body	Total Seats	Filled Seats	FY18-19 Budget	Women	Women of Color	People of Color
Abatement Appeals Board	7	7	\$76,500,000	14%	0%	14%
Aging and Adult Services Commission	7	7	\$334,700,000	57%	33%	57%
Airport Commission	5	5	\$1,000,000,000	40%	50%	40%
Arts Commission	15	15	\$37,000,000	67%	50%	60%
Asian Art Commission	27	27	\$30,000,000	63%	71%	59%
Assessment Appeals Board No.1	8	5	\$663,423	20%	0%	20%
Assessment Appeals Board No.2	8	8	-	·50%	75%	63%
Assessment Appeals Board No.3	8	4	•	50%	50%	50%
Ballot Simplification Committee	5	4 -	. \$0	75%	33%	25%
Bayview Hunters Point Citizens Advisory Committee	12	9	\$0	33%	100%	67%
Board of Appeals	5	5	\$1,072,300	40%	50%	40%
Board of Examiners	13	13	\$0	0%	0%	46%
Building Inspection Commission	7	7	\$76,500,000	14%	0%	14%
Child Care Planning and Advisory Council	25	19	\$26,841	84%	50%	50%
Children and Families Commission (First 5)	9	. 8	\$28,002,978	100%	75%	75%
Children, Youth, and Their Families Oversight and Advisory Committee	11	10	\$155,224,346	50%	80%	75%
Citizen's Committee on Community Development	9	8	. \$39,696,467	75%	67%	63%
City Hall Preservation Advisory Commission	5	5	\$0	60%	33%	20%
Civil Service Commission	5	4	\$1,262,072	50%	0%	25%
Commission on Community Investment and Infrastructure	5	5	\$745,000,000	60%	100%	100%
Commission on the Aging Advisory Council	22	15	\$0	80%	33%	31%
Commission on the Environment	7	6	\$27,280,925	67%	50%	50%
Commission on the Status of Women	7	7	\$8,048,712	100%	71%	71%
Dignity Fund Oversight and Advisory Committee	11	11	\$3,000,000	82%	33%	45%
Eastern Neighborhoods Citizens Advisory Committee	19	13	\$0	38%	40%	44%
Elections Commission	7	7	\$15,238,360	57%	25%	29%
Entertainment Commission	7	. 7	\$1,003,898	29%	50%	57%
Ethics Commission	5	4	\$6,458,045	100%	50%	50%
Film Commission	11	11	\$0	55%	67%	50%
Fire Commission	5	5	\$400,721,970	20%	100%	40%
Golden Gate Park Concourse Authority	7	6	\$0	50%	67%	75%

⁹ Figure 25 only includes policy bodies with complete data on gender for all appointees. Some bodies had incomplete data on race/ethnicity of appointees. For these, percentages for people of color are calculated out of known race/ethnicity.

Policy Body	Total Seats	Filled Seats	FY18-19 Budget	Women	Women of Color	People of Color
Health Authority (Plan Governing Board)	19	15	\$666,000,000	33%	80%	50%
Health Commission	7	. 7	\$2,200,000,000	43%	50%	86%
Health Service Board	7	6	\$11,632,022	33%	0%	50%
Historic Preservation Commission	7	7	\$53,832,000	43%	33%	14%
Housing Authority Commission	7	6	\$60,894,150	50%	100%	83%
Human Rights Commission	12	10	\$4,299,600	60%	100%	70%
Human Services Commission	5	5	\$529,900,000	40%	. 0%	40%
Immigrant Rights Commission	· 15	13	\$0	54%	86%	85%
In-Home Supportive Services Public Authority	13	9	\$70,729,667	44%	50%	56%
Juvenile Probation Commission	7	6	\$48,824,199	33%	100%	100%
Library Commission	· 7	7	\$160,000,000	71%	40%	57%
Local Homeless Coordinating Board	9	9	\$40,000,000	56%	60%	75%
Mayor's Disability Council	11	8	\$0	75%	17%	25%
Mental Health Board	17	15	\$184,962	73%	64%	73%
MTA Board of Directors and Parking Authority	7	7.	\$1,200,000,000	57%	25%	43%
Commission						
Office of Early Care and Education Citizens' Advisory	9	9	\$0	89%	50%	56%
Committee						
Oversight Board (COII)	7	6	\$745,000,000	17%	100%	67%
Pedestrian Safety Advisory Committee	17	13	\$0	46%	17%	8%
Planning Commission	7	6	\$53,832,000	50%	67%	33%
Police Commission	. 7	7	\$687,139,793	43%	100%	71%
Port Commission	5	5	\$192,600,000	60%	67%	60%
Public Utilities Citizen's Advisory Committee	17	13	\$0	54%	14%	31%
Public Utilities Commission	5	.3	\$1,296,600,000	67%	0%	0%
Public Utilities Rate Fairness Board	. 7	6	\$0	33%	100%	67%
Public Utilities Revenue Bond Oversight Committee	7	5	\$0	40%	50%	40%
Recreation and Park Commission	7.	7	\$230,900,000	29%	50%	43%
Reentry Council	24	23	\$0	43%	70%	70%
Rent Board Commission	10	9.	\$8,543,912	44%	25%	33%
Residential Users Appeal Board	3	2	\$0	. 0%	0%	50%
Retirement System Board	7	7	\$95,000,000	43%	67%	29%
Sentencing Commission	13	13	\$0	31%	25%	67%
Small Business Commission	7	7	\$2,242,007	43%	67%	43%
SRO Task Force	12	12	\$0	42%	25%	55%
Sugary Drinks Distributor Tax Advisory Committee	16	15	\$0	67%	70%	80%
Sunshine Ordinance Task Force	11	11	\$0	27%	67%	36%
Sweatfree Procurement Advisory Group	11	7	\$0	43%	67%	43%
Treasure Island Development Authority	7	6	\$18,484,130	50%	N/A	N/A

Policy Body	Total Seats	Filled Seats	FY18-19 Budget	Women	Women of Color	People of Color
Treasure Island/Yerba Buena Island Citizens Advisory	17	13	\$0	54%	N/A	N/A
Board						
Urban Forestry Council	15	13	\$153,626	8%	0%	0%
Veterans Affairs Commission	17	11	\$0	36%	50%	55%
War Memorial Board of Trustees	11	11	\$18,185,686	55%	33%	18%
Workforce Community Advisory Committee	8	4	\$0	100%	100%	100%
Youth Commission	17	16	\$305,711	56%	78%	75%

Source: SF DOSW Data Collection & Analysis, 2019.

Figure 26: San Francisco Population Estimates by Race/Ethnicity, 2017

Race/Ethnicity	Total		
	Estimate	Percent	
San Francisco County California	864,263	-	
White, Not Hispanic or Latino	353,000	38%	
Asian	295,347	31%	
Hispanic or Latinx	131,949	14%	
Some other Race	64,800	7%	
Black or African American	45,654	5%	
Two or More Races	43,664	5%	
Native Hawaiian and Pacific Islander	3,226	0.3%	
Native American and Alaska Native	3,306	0.4%	

Source: 2017 American Community Survey 5-Year Estimates.

Figure 27: San Francisco Population Estimates by Race/Ethnicity and Gender, 2017

Race/Ethnicity	Т	otal	Fen	nale	Male	
	Estimate	Percent	Estimate	Percent	Estimate	Percent
San Francisco County California	864,263	_	423,630	49%	440,633	51%
White, Not Hispanic or Latino	353,000	38%	161,381	17%	191,619	20%
Asian	295,347	31%	158,762	17%	136,585	15%
Hispanic or Latinx	131,949	14%	62,646	7%	69,303	7%.
Some Other Race	64,800	7%	30,174	3%	34,626	4%
Black or African American	45,654	5%	22,311	2.4%	23,343	2.5%
Two or More Races	43,664	5%	21,110	2.2%	22,554	2.4%
Native Hawaiian and Pacific Islander	3,226	0.3%	1,576	0.2%	1,650	0.2%
Native American and Alaska Native	3,306	0.4%	1,589	0.2%	1,717	0.2%

Source: 2017 American Community Survey 5-Year Estimates.

City and County of San Francisco
Department on the Status of Women
25 Van Ness Avenue, Suite 240
San Francisco, California 94102
sfgov.org/dosw
dosw@sfgov.org
415.252.2570





Clerk_of_the_Board_Information_Request

Your Tracking Number is: 11729865

Thank you for your submission. You will receive an email confirmation with a link to follow the progress of your submission.

If you have any additional requests or questions, you can call us 7 days a week, 24 hours a day at 311 (for calls outside of San Francisco please dial 415-701-2311).

Date:	11/24/2019	Print
First Name: Last Name: Phone: Email:	Robert Fruchtman 415-578-0626 robert@fruchtose.com	
File No.: Resolution No.: Ordinance No.: Motion No.:		
	Request from City Department	
	I want to see the file. (Files stored off site are ordered on Friday and delivered on Mon	iday)
	I will return to see the file on:	
	Berrindenhannen einen diener von der	
•	I want a copy of: (all copies will be double-sided)	
	Resolution Ordinance Motion Audio Recording Entire File	
Need certified copy?	No (Additional \$2.00 per document per Administrative Code, Section 8.37)	
	I will pick up the information on:	
	Mail information to: n/a	
	If less than 10 pages, fax information to:	
	If available electronically, email information to: robert@fruchtose.com	
	Subject/Brief Description/Additional Information *	
	Pursuant to the California Public Records Act, please produce copies of all correspondence, in	cludina.

but not limited to, emails, text messages, and file attachments, between the office of Gordon Mar, including Supervisor Mar and staff, and Ralph Lane between November 1, 2018 and November 24, 2019.

Copies are 10 cents per page and CDs and audio tapes are \$1.00 each, plus postage. Make check payable to: City and County of San Francisco.



Clerk_of_the_Board_Information_Request

Your Tracking Number is: 11729865

Thank you for your submission. You will receive an email confirmation with a link to follow the progress of your submission.

If you have any additional requests or questions, you can call us 7 days a week, 24 hours a day at 311 (for calls outside of San Francisco please dial 415-701-2311).

Date:	11/24/2019	Print
		L)
First Name:	Robert	
Last Name:	Fruchtman 415-578-0626	
Email:	robert@fruchtose.com	
File No.: Resolution No.:		
Ordinance No.:		
Motion No.:		
	Request from City Department	
	I want to see the file. (Files stored off site are ordered on Friday and delivered on Mono	day)
•	I will return to see the file on:	•
	The state of the s	
	I want a copy of: (all copies will be double-sided)	
	Resolution	
	Ordinance	
•	Motion Audio Recording	
	Entire File	
•	······································	
Need certified copy?	No (Additional \$2.00 per document per Administrative Code, Section 8.37)	
	I will pick up the information on:	
	at 10 miles 11 de miles 12	
	Mail information to:	
	la managaman na an amanan na an amanan na an	
	If less than 10 pages, fax n/a	
	information to:	
	If available electronically, email robert@fruchtose.com	
	information to:	

Pursuant to the California Public Records Act, please produce copies of all correspondence, including, but not limited to, emails, text messages, and file attachments, between the office of Gordon Mar, including Supervisor Mar and staff, and Ralph Lane between November 1, 2018 and November 24, 2019.

Copies are 10 cents per page and CDs and audio tapes are \$1.00 each, plus postage. Make check payable to: City and County of San Francisco