File No. <u>191199</u>	Committee Item No. 5 Board Item No. 3 4
	RD OF SUPERVISORS ET CONTENTS LIST
Committee: Rules Committee	Date December 2, 2019
Board of Supervisors Meeting	Date 12 / 10 / 201
Motion   Resolution   Ordinance   Legislative Digest   Budget and Legislative Youth Commission Report   Introduction Form   Department/Agency Commission Report   Memorandum of Underst   Grant Information Form   Grant Budget   Subcontract Budget   Subcontract Budget   Contract/Agreement   Form 126 - Ethics Commission   Award Letter   Application   Form 700   Vacancy Notice   Information Sheet   Public Correspondence   Public Corresp	ver Letter and/or Report standing (MOU) mission
OTHER (Use back side if addition	onal space is needed)
Completed by: Victor Young Completed by:	Date Nov. 26, 2019 Date

[Reappointments, Assessment Appeals Board No. 2 - John Lee, Mervin Conlan, and Yosef Tahbazof]

Motion reappointing John Lee, Mervin Conlan, and Yosef Tahbazof, terms ending September 5, 2022, to the Assessment Appeals Board No. 2.

MOVED, That the Board of Supervisors of the City and County of San Francisco does hereby appoint the hereinafter designated person to serve as a member of the Assessment Appeals Board No. 2, pursuant to the provisions of California Revenue and Taxation Code, Section 1620 et seq., and San Francisco Administrative Code, Section 2B.1 et seq., for the terms specified:

John Lee, seat 2, succeeding themself, term expired, must have a minimum of five years professional experience in the State of California as one of the following: certified public accountant or public accountant; licensed real estate broker; attorney; or a property appraiser accredited by a nationally recognized professional organization, certified by the Office of Real Estate Appraisers, or certified by the State Board of Equalization, for the unexpired portion of a three-year term ending September 5, 2022.

Mervin Conlan, seat 3, succeeding themself, term expired, must have a minimum of five years professional experience in the State of California as one of the following: certified public accountant or public accountant; licensed real estate broker; attorney; or a property appraiser accredited by a nationally recognized professional organization, certified by the Office of Real Estate Appraisers, or certified by the State Board of Equalization, for the unexpired portion of a three-year term ending September 5, 2022.

Yosef Tahbazof, seat 4, succeeding themself, term expired, must have a minimum of five years professional experience in the State of California as one of the following: certified public accountant or public accountant; licensed real estate broker; attorney; or a property

appraiser accredited by a nationally recognized professional organization, certified by the Office of Real Estate Appraisers, or certified by the State Board of Equalization, for the unexpired portion of a three-year term ending September 5, 2022.

#### Assessment Appeals Board City and County of San Francisco (415) 554-6778 Fax (415) 554-6775



#### City Hall, Room 405 1 Dr. Carlton B. Goodlett Place San Francisco, CA 94102-4697

Complete and return this original Application to the Assessment Appeals Board
Application for Appointment to: Board 1 or Board 1 Alternate  (Please circle one) Board 2 or Board 2 Alternate  Board 3 or Board 3 Alternate
Enter your name, mailing address and daytime telephone number in the spaces provided. Because this form is a document available for public review, you may list your business/office address, telephone number and e-mail address in lieu of your home address or other personal contact information.
Do you authorize release of your private/personal information?   ves no
Name: Home Address:
City: SAN TRANCISCO State: CA Zip code: 94121
Business Address: 1699 Van NESS AUF City: SANT FRANCISIOS State: CA Zip Code: 94109
Home Phone: 415-447-627   Fax #:
Pager #: E-Mail Address:
Are you a United States citizen, or a resident alien who is eligible for and has applied for citizenship? Yes \( \subseteq \) No
Have you ever been convicted of a felony in this state, or convicted of any offense which, if committed in this state, would be a felony?   Yes No  (If yes, please attach a statement describing the offense(s) for which you have been convicted, the date of the conviction(s), and the court(s) that convicted you.)
Pursuant to Ordinance No. 393-98 the following qualifications are required:
A person shall not be eligible for nomination for membership on an assessment appeals board unless he or she has a minimum of five years' professional experience in this state as one of the following: (1) certified public accountant or public accountant; (2) licensed real estate broker; (3) attorney; or (4) property appraiser accredited by a nationally recognized professional organization, or property appraiser certified by either the Office of Real Estate Appraiser or by the State Board of Equalization. Documentation of qualifying experience must be submitted with this application form. This requirement does not apply to incumbent board members nominated for appointment to their same seats.
Please state your qualifications: RFAC ESTATE BROKER, ASSESSEMENT APPEARS  FOARD MEMBER STATE 2013
Please state your business and/or professional experience: REM ESTATE BROKER SINCE (988) ARTS MEMBER SINCE (013)
Occupation: RFAL ELTATE BYCOUEN Education: MRA - UC BELLELEY
Civic Activities: PRESIDENT OF ST ARSOCIATION OF RESTOURS, CHINGS REAL EXTRE ASSOCIATION
Ethnicity (optional): ASIAN Sex (optional): MM [F
Other Personal Information (optional)
Would you be able to attend Day Meetings? Yes No Evening meetings? Yes No How many days a week would you be available for hearings? How many evenings a week? Have you attended an Assessment Appeals Board meeting? Yes No
Appearance before the RULES COMMITTEE is a requirement before any appointment can be made.  Please Note: Your application will be retained for one yeaf.  Date: 7 (9 2019)  Applicant's Signature.
For Office Use Only: Appointed to Board #: Seat #: Term Expires:

Please type or print in ink.

# CALIFORNIA FORM 700 FAIR POLITICAL PRACTICES COMMISSION A PUBLIC DOCUMENT

## STATEMENT OF ECONOMIC INTERESTS COVER PAGE

Date Initial Filing Received Official Use Only

> E-Filed 03/10/2019 22:29:14

Filing ID: 177662526

NAME OF FILER	(LAST)		(FIRST)		(MIDDLE)
Lee, John M.					
1. Office, Ager	ncy, or Court	2000 H PO 02 2000 C 1000 C 1000			
Agency Name	(Do not use acronyms)			·	
City and Co	unty of San Francisco				
Division, Board,	Department, District, if applicable		Your Position		
Assessment	Appeals Board		Member		
► If filling for mi	ultiple positions, list below or on an attachment. (I	Do not us	e acronyms)		
Agency:			Position:		
2. Jurisdiction	n of Office (Check at least one box)				
State			Judge or Cour	rt Commissioner (Stat	tewide Jurisdiction)
. Multi-County	,		X County of _S	an Francisco	
X City of	San Francisco		Other		
3. Type of Sta	atement (Check at least one box)				осно «Морекон», на биго дополно в Евбер и композва Максоний «Морекон» и постоложения и постоя на выполнения в В применя применения в применени
	e period covered is January 1, 2018, through		Leaving Offi	ice: Date Left	
De - <b>or-</b>	cember 31, 2018		_	(Check or	•
Т	he period covered is/, through	gh	O The peri	od covered is Janu	ary 1, 2018, through the date
	December 31, 2018		leaving offi	ce.	
☐ Assuming	Office: Date assumed		of leaving		/, through the date
Candidate:	Date of Election and office s	ought, if	different than Part 1:		
4. Schedule Si	ummary (must complete) → Total n	umber	of pages including	this cover page	. 16
Schedules a			( <b>3 .</b>	[ <b>3</b> -	·
X Sched	ule A-1 - Investments - schedule attached		X Schedule C - Inco	me. Loans. & Busine	ess Positions - schedule attached
	ule A-2 - Investments - schedule attached		·	me – Gifts – schedu	
☐ Sched	ule B - Real Property - schedule attached		Schedule E - Inco	me – Gifts – Travel i	Payments - schedule attached
-or-				·	
☐ None -	No reportable interests on any schedule				·
5. Verification			•		
MAILING ADDRESS (Business or Agend	S STREET by Address Recommended - Public Document)	CITY		STATE	ZIP CODE
		San	Francisco	CA	94109
DAYTIME TELEPH	ONE NUMBER		E-MAIL ADDRESS	•	
hous used all	responsible diligence in prenaving this statement.	have re-	ioused this statement and	to the heat of my len	awladge the information contained
	reasonable diligence in preparing this statement. I ny attached schedules is true and complete. I acl				omende the illionignon contailled
I certify under	penalty of perjury under the laws of the State	of Califo	rnia that the foregoing	is true and correct	
Date Signed	03/10/2019		Signature John M.	Lee	
-	(month, day, year)		(File	e tne originally signed paper s	talement with your filing official.)

## SCHEDULE A-1 Investments

#### Stocks, Bonds, and Other Interests

(Ownership Interest is Less Than 10%)

Investments must be itemized.

Do not attach brokerage or financial statements.

CALIFORNIA FORM 700 FAIR POLITICAL PRACTICES COMMISSION	)
Name	
Lee, John M.	_

► NAME OF BUSINESS ENTITY .	NAME OF BUSINESS ENTITY		
Oracle	Intel Corporation		
GENERAL DESCRIPTION OF THIS BUSINESS	GENERAL DESCRIPTION OF THIS BUSINESS		
Software	Computers		
FAID MADIZET VALUE	FAIR MARKET VALUE		
FAIR MARKET VALUE  [7] \$2,000 - \$10,000  [X] \$10,001 - \$100,000	\$2,000 - \$10,000   X \$10,001 - \$100,000		
\$100,001 - \$1,000,000	\$100,001 - \$1,000,000 Over \$1,000,000		
Land	hand to the threat		
NATURE OF INVESTMENT  X Stock Other	NATURE OF INVESTMENT  X Stock Other		
[A] Stock [Describe]	. (Describe)		
Partnership O Income Received of \$0 - \$499 O Income Received of \$500 or More (Report on Schedule C)	Partnership O Income Received of \$0 - \$499 O Income Received of \$500 or More (Report on Schedule C).		
IF APPLICABLE, LIST DATE:	IF APPLICABLE, LIST DATE:		
, ,18 , ,18	/ /18 / /18		
ACQUIRED DISPOSED	ACQUIRED DISPOSED		
► NAME OF BUSINESS ENTITY	► NAME OF BUSINESS ENTITY		
Microsoft	Time Warner		
GENERAL DESCRIPTION OF THIS BUSINESS	GENERAL DESCRIPTION OF THIS BUSINESS		
Computers .	Entertainment		
FAIR MARKET VALUE	FAIR MARKET VALUE		
<u>X</u> \$10,000 - \$100,000	X \$2,000 - \$10,000		
S100,001 - \$1,000,000 Over \$1,000,000	\$100,001 - \$1,000,000 Over \$1,000,000		
NATURE OF INVESTMENT	NATURE OF INVESTMENT  Stock Other		
(Describe)	(Describe)		
Partnership O Income Received of \$0 - \$499 O Income Received of \$500 or More (Report on Schedule C)	Partnership O Income Received of \$0 - \$499 O Income Received of \$500 or More (Report on Schedule C)		
IF APPLICABLE, LIST DATE:	IF APPLICABLE, LIST DATE:		
, , <b>18</b> , , <b>18</b> .	/ /18 / /18		
ACQUIRED DISPOSED:	ACQUIRED DISPOSED		
► NAME OF BUSINESS ENTITY	► NAME OF BUSINESS ENTITY		
LSI Corporation	IBM OF THE PHONES.		
GENERAL DESCRIPTION OF THIS BUSINESS	GENERAL DESCRIPTION OF THIS BUSINESS		
Computers	Conmputers		
FAIR MARKET VALUE	FAIR MARKET VALUE		
	☐ \$2,000 - \$10,000		
Short 100,001 - \$1,000,000 Short 1,000,000	S100,001 - \$1,000,000 Over \$1,000,000		
NATURE OF INVESTMENT	NATURE OF INVESTMENT		
X Stock Other(Describe)	X Stock Other (Describe)		
Partnership O Income Received of \$0 - \$499	Partnership O Income Received of \$0 - \$499		
O Income Received of \$500 or More (Report on Schedule C)	O Income Received of \$500 or More (Report on Schedule C)		
IF APPLICABLE, LIST DATE:	IF APPLICABLE, LIST DATE:		
ACQUIRED DISPOSED	ACQUIRED DISPOSED		
Comments	· •		

## SCHEDULE A-1 Investments

#### Stocks, Bonds, and Other Interests

(Ownership Interest is Less Than 10%)

Investments must be itemized.

Do not attach brokerage or financial statements.

CALIFORNIA FORM 700
FAIR POLITICAL PRACTICES COMMISSION
Name
Lee, John M.

► NAME OF BUSINESS ENTITY	► NAME OF BUSINESS ENTITY
Merck	Qualcomm
GENERAL DESCRIPTION OF THIS BUSINESS	GENERAL DESCRIPTION OF THIS BUSINESS
Pharmaceutical	Computer
FAID MADIVET VALUE	PAID MADVET AGULUS
FAIR MARKET VALUE  \$2,000 - \$10,000  \$\overline{X}\$10,001 - \$100,000	FAIR MARKET VALUE  ☐ \$2,000 - \$10,000  X \$10,001 - \$100,000
\$100,001 - \$1,000,000 Over \$1,000,000	\$100,001 - \$1,000,000
NATURE OF INVESTMENT  X Stock Other	NATURE OF INVESTMENT  X Stock Other
(Describe)	(Describe)
Partnership O Income Received of \$0 - \$499 O Income Received of \$500 or More (Report on Schedule C)	Partnership O Income Received of \$0 - \$499 O Income Received of \$500 or More (Report on Schedule C)
IF APPLICABLE, LIST DATE:	IF APPLICABLE, LIST DATE:
, , 18 , , 18	
ACQUIRED DISPOSED	ACQUIRED DISPOSED
NAME OF BUSINESS ENTITY	► NAME OF BUSINESS ENTITY
Times Warner Cable	Bank of America
GENERAL DESCRIPTION OF THIS BUSINESS	GENERAL DESCRIPTION OF THIS BUSINESS
Cable	Banking
FAIR MARKET VALUE	FAIR MARKET VALUE
\$2,000 - \$10,000	X \$2,000 - \$10,000
\$100,001 - \$1,000,000 Over \$1,000,000	S100,001 - \$1,000,000 Over \$1,000,000
NATURE OF INVESTMENT	NATURE OF INVESTMENT
X Stock Other	X Stock Other
(Describe)	(Describe)
Partnership O Income Received of \$0 - \$499 O Income Received of \$500 or More (Report on Schedule C)	Partnership O Income Received of \$0 - \$499 O Income Received of \$500 or More (Report on Schedule C)
·	
IF APPLICABLE, LIST DATE:	IF APPLICABLE, LIST DATE:
/ /18 / /18	/ /18 / /18
ACQUIRED DISPOSED	ACQUIRED DISPOSED
NAME OF PHONESO FAIRING	NAME OF BURNESS SAFETY
► NAME OF BUSINESS ENTITY .	NAME OF BUSINESS ENTITY
GENERAL DESCRIPTION OF THIS BUSINESS	GENERAL DESCRIPTION OF THIS BUSINESS
CENTER DECOME HON OF THE BOOKERS	SERVICE DECORAL MONOCI TIMO DOCINEGO
FAIR MARKET VALUE	FAIR MARKET VALUE
\$2,000 - \$10,000 \$10,001 - \$100,000	\$2,000 - \$10,000 \qquad \qqqqqqqqqqqqqqqqqqqqqqqqqqqqqqqqqqqq
S100,001 - \$1,000,000 Over \$1,000,000	S100,001 - \$1,000,000 Over \$1,000,000
NATURE OF INVESTMENT	NATURE OF INVESTMENT
Stock Other	Stock Other
(Describe)	(Describe)
Partnership O Income Received of \$0 - \$499 O Income Received of \$500 or More (Report on Schedule C)	Partnership O Income Received of \$0 - \$499 O Income Received of \$500 or More (Report on Schedule C)
IF APPLICABLE, LIST DATE:	IF APPLICABLE, LIST DATE:
ACQUIRED DISPOSED ·	ACQUIRED DISPOSED
Comments:	··

#### **SCHEDULE A-2** Investments, Income, and Assets of Business Entities/Trusts

CALIFORNIA FOR	RM 700
FAIR POLITICAL PRACTIC	CES COMMISSION
Name	·
, _	
Lee, John M.	•

► 1. BUSINESS ENTITY OR TRUST	► 1. BUSINESS ENTITY OR TRUST
John M Lee and Lily T Lee Revocable Trust	SkyHigh Enterprises, Inc
Name	Name
San Francisco, CA 94109	San Francisco, CA 94129
Address (Business Address Acceptable) Check one	Address (Business Address Acceptable) Check one
☐ Trust, go to 2 ☐ Business Entity, complete the box, then go to 2	Trust, go to 2 X Business Entity, complete the box, then go to 2
GENERAL DESCRIPTION OF THIS BUSINESS	GENERAL DESCRIPTION OF THIS BUSINESS
	Investments
FAIR MARKET VALUE IF APPLICABLE, LIST DATE:	FAIR MARKET VALUE IF APPLICABLE, LIST DATE:
\$0 - \$1,999 \$2,000 - \$10,000 	X
\$10,001 - \$100,000 ACQUIRED DISPOSED	\$10,001 - \$100,000 ACQUIRED DISPOSED
\$100,001 - \$1,000,000 Over \$1,000,000	\$100,001 - \$1,000,000 Over \$1,000,000
NATURE OF INVESTMENT	NATURE OF INVESTMENT
Partnership Sole Proprietorship Other	Partnership Sole Proprietorship X Corporation Other
YOUR BUSINESS POSITION	YOUR BUSINESS POSITION SkyHigh Enterprises, Inc.
➤ 2. IDENTIFY THE GROSS INCOME RECEIVED (INCLUDE YOUR PRO RATA SHARE OF THE GROSS INCOME <u>TO</u> THE ENTITY/TRUST)	➤ 2. IDENTIFY THE GROSS INCOME RECEIVED (INCLUDE YOUR PRO RATA SHARE OF THE GROSS INCOME TO THE ENTITY/TRUST)
\$0 - \$499 \$10,001 - \$100,000	X \$0 - \$499
\$500 - \$1,000 X OVER \$100,000	500 - \$1,000 OVER \$100,000 S1,001 - \$10,000
	➤ 3. LIST THE NAME OF EACH REPORTABLE SINGLE SOURCE OF
INCOME OF \$10,000 OR MORE (Attach a separate sheet if necessary.)  None or X Names listed below  Matthew Schlachtman	INCOME OF \$10,000 OR MORE (Attach a separate sheet if necessary.)  X None or Names listed below
Alice Sun	
,	
Sarah Arnott.	
▶ 4. INVESTMENTS AND INTERESTS IN REAL PROPERTY HELD OR LEASED BY THE BUSINESS ENTITY OR TRUST	► 4. INVESTMENTS AND INTERESTS IN REAL PROPERTY HELD OR LEASED BY THE BUSINESS ENTITY OR TRUST
Check one box:	Check one box:
☐ INVESTMENT X REAL PROPERTY	☐ INVESTMENT ☐ REAL PROPERTY
Name of Business Entity, if Investment, <u>or</u> Assessor's Parcel Number or Street Address of Real Property	Name of Business Entity, if Investment, or Assessor's Parcel Number or Street Address of Real Property
Rental Property	Assessor of article Number of officer Address of Near Froperty
Description of Business Activity or	Description of Business Activity or
City or Other Precise Location of Real Property	City or Other Precise Location of Real Property
FAIR MARKET VALUE IF APPLICABLE, LIST DATE;	FAIR MARKET VALUE IF APPLICABLE, LIST DATE:
\$2,000 - \$10,000 \$10,001 - \$100,000	\$2,000 - \$10,000 \$10,001 - \$100,000 \$10,001 - \$100,000
\$100,001 - \$1,000,000 ACQUIRED DISPOSED	\$100,001 - \$1,000,000 ACQUIRED DISPOSED
X Over \$1,000,000	Over \$1,000,000
NATURE OF INTEREST	NATURE OF INTEREST
X Property Ownership/Deed of Trust Stock Partnership	Property Ownership/Deed of Trust Stock Partnership
Leasehold Other	Leasehold Other
X Check box if additional schedules reporting investments or real property are attached	Check box if additional schedules reporting investments or real property are attached
	FPPC Form 700 (2018/2019) Sch. A-2
Comments:	EPPC Advice Email: advice@fnnc.ca.gov

## **SCHEDULE A-2**

## Investments, Income, and Assets of Business Entities/Trusts (Ownership Interest is 10% or Greater)

	46-4			Ç	Z	$\bigcap$
CAL	<b>IFOR</b>	NIAE	ORN		IJ	J
FAIR F	OLITICA	NL PRA	CTICES	COMI	NISSIC	N
Nam	е	-				Kentaga
Lee,	John	М.				

> 1. BUSINESS ENTITY OR TRUST John M Lee and Lily T Lee Revocable	► 1. BUSINESS ENTITY OR TRUST
Trust (CONTINUATION) Name	Name
Address (Business Address Acceptable)  Check one  Trust, go to 2  Business Entity, complete the box, then go to 2	Address (Business Address Acceptable)  Check one  Trust, go to 2  Business Entity, complete the box, then go to 2
GENERAL DESCRIPTION OF THIS BUSINESS	GENERAL DESCRIPTION OF THIS BUSINESS
YOUR BUSINESS POSITION	YOUR BUSINESS POSITION
> 2. IDENTIFY THE GROSS INCOME RECEIVED (INCLUDE YOUR PRO RATA SHARE OF THE GROSS INCOME TO THE ENTITY/TRUST)  \$0 - \$499	➤ 2. IDENTIFY THE GROSS INCOME RECEIVED (INCLUDE YOUR PRO RATA SHARE OF THE GROSS INCOME TO THE ENTITY/TRUST)  \$0 - \$499
3. LIST THE NAME OF EACH REPORTABLE SINGLE SOURCE OF INCOME OF \$10,000 OR MORE (Attach a separate sheet if nacessary.)      None or Names listed below	➤ 3. LIST THE NAME OF EACH REPORTABLE SINGLE SOURCE OF INCOME OF \$10,000 OR MORE (Attach a separate sheet if necessary.)  None or Names listed below
► 4. INVESTMENTS AND INTERESTS IN REAL PROPERTY HELD OR LEASED BY THE BUSINESS ENTITY OR TRUST  Check one box:  INVESTMENT  X REAL PROPERTY	➤ 4. INVESTMENTS AND INTERESTS IN REAL PROPERTY HELD OR LEASED BY THE BUSINESS ENTITY OR TRUST  Check one box:  □ INVESTMENT □ REAL PROPERTY
Name of Business Entity, if Investment, or Assessor's Parcel Number or Street Address of Real Property Rental Property	Name of Business Entity, if Investment, or Assessor's Parcel Number or Street Address of Real Property
Description of Business Activity <u>or</u> City or Other Precise Location of Real Property	Description of Business Activity <u>or</u> City or Other Precise Location of Real Property
FAIR MARKET VALUE   IF APPLICABLE, LIST DATE:   \$2,000 - \$10,000	FAIR MARKET VALUE IF APPLICABLE, LIST DATE:  \$2,000 - \$10,000 \$10,001 - \$10,000 \$100,001 - \$1,000,000 Over \$1,000,000
NATURE OF INTEREST  X Property Ownership/Deed of Trust  Stock Partnership	NATURE OF INTEREST  Property Ownership/Deed of Trust  Stock  Partnership
Leasehold Other	Leasehold Other  Check box if additional schedules reporting investments or real property
are attached  Comments:	FPPC Form 700 (2018/2019) Sch. A-2

#### **SCHEDULE A-2**

## Investments, Income, and Assets of Business Entities/Trusts (Ownership Interest is 10% or Greater)

CALIFORNIA	EOBM-	7M
FAIR POLITICAL PR		
Name	,	
Lee, John M.	·	

Address (Business Address Acceptable)  Check one  Trust, go to 2 Business Entity, complete the box, then go to general Description of this business  FAIR MARKET VALUE IF APPLICABLE, LIST DATE:  \$0 - \$1,999
Check one Trust, go to 2 Business Entity, complete the box, then go to GENERAL DESCRIPTION OF THIS BUSINESS  FAIR MARKET VALUE IF APPLICABLE, LIST DATE: \$0 - \$1,999 \$2,000 - \$10,000 \$10,001 - \$100,000 \$100,001 - \$1,000,000 Over \$1,000,000 NATURE OF INVESTMENT Partnership Sole Proprietorship  YOUR BUSINESS POSITION  > 2. IDENTIFY THE GROSS INCOME RECEIVED (INCLUDE YOUR PRO RASHARE OF THE GROSS INCOME TO THE ENTITY/TRUST) \$0 - \$499 \$10,001 - \$100,000
Trust, go to 2
FAIR MARKET VALUE   IF APPLICABLE, LIST DATE:   \$0 - \$1,999
\$0 - \$1,999 \$2,000 - \$10,000 \$10,001 - \$100,000 \$100,001 - \$1,000,000 \$100,001 - \$1,000,000 Over \$1,000,000  NATURE OF INVESTMENT Partnership Sole Proprietorship  YOUR BUSINESS POSITION  > 2. IDENTIFY THE GROSS INCOME RECEIVED (INCLUDE YOUR PRO RASHARE OF THE GROSS INCOME TO THE ENTITY/TRUST)  \$0 - \$499 \$10,001 - \$100,000
Partnership
➤ 2. IDENTIFY THE GROSS INCOME RECEIVED (INCLUDE YOUR PRO RASHARE OF THE GROSS INCOME TO THE ENTITY/TRUST)  \$0 - \$499  \$10,001 - \$100,000
SHARE OF THE GROSS INCOME <u>TO</u> THE ENTITY/TRUST)  \$10,001 - \$100,000
1 1 1 1 1 1 1 1 1 1 1 1 1 1 1 1 1 1 1
S500 - \$1,000 OVER \$100,000 OVER \$100,000
➤ 3. LIST THE NAME OF EACH REPORTABLE SINGLE SOURCE OF INCOME OF \$10,000 OR MORE (Attach a separate sheet if necessary.)  None or Names listed below
➤ 4. INVESTMENTS AND INTERESTS IN REAL PROPERTY HELD OR LEASED BY THE BUSINESS ENTITY OR TRUST  Check one box:    INVESTMENT   REAL PROPERTY
Name of Business Entity, if Investment, or Assessor's Parcel Number or Street Address of Real Property
Description of Business Activity or City or Other Precise Location of Real Property
FAIR MARKET VALŪE IF APPLICABLE, LIST DATE:  \$2,000 - \$10,000  \$10,001 - \$100,000  \$100,001 - \$1,000,000  Over \$1,000,000  DISPOSED
NATURE OF INTEREST Property Ownership/Deed of Trust Stock Partnership
Leasehold Other

### **SCHEDULE A-2** Investments, Income, and Assets of Business Entities/Trusts (Ownership Interest is 10% or Greater)

CAL	IFORN	IA FC	RM	70	)0
FAIR F	OLITICAL	PRACT	ICES C	OMMISS	ION
Nam	Э				
Lee,	John N	1.			

▶ 1. BUSINESS ENTITY OR TRUST	► 1. BUSINESS ENTITY OR TRUST
John M Lee and Lily T Lee Revocable Trust(CONTINUATION)	
Name	Name
Address (Business Address Acceptable)	Address (Business Address Acceptable)
Check one ☐ Trust, go to 2 ☐ Business Entity, complete the box, then go to 2	Check one    Trust, go to 2   Business Entity, complete the box, then go to 2
☐ Hust, go to 2 ☐ Business Entity, complete the box, then go to 2	☐ Trust, go to 2 ☐ Business Entity, complete the box, then go to 2
GENERAL DESCRIPTION OF THIS BUSINESS	GENERAL DESCRIPTION OF THIS BUSINESS
FAIR MARKET VALUE IF APPLICABLE, LIST DATE:	FAIR MARKET VALUE IF APPLICABLE, LIST DATE:
	\$0 - \$1 999
\$2,000 - \$10,000	\$2,000 - \$10,000
\$100,001 - \$1,000,000	\$100,001 - \$1,000,000
Over \$1,000,000	Over \$1,000,000
NATURE OF INVESTMENT Partnership Sole Proprietorship	NATURE OF INVESTMENT Partnership Sole Proprietorship
Other	Other
YOUR BUSINESS POSITION	YOUR BUSINESS POSITION
▶ 2. IDENTIFY THE GROSS INCOME RECEIVED (INCLUDE YOUR PRO RATA SHARE OF THE GROSS INCOME <u>TO</u> THE ENTITY/TRUST)	► 2. IDENTIFY THE GROSS INCOME RECEIVED (INCLUDE YOUR PRO RATA SHARE OF THE GROSS INCOME TO THE ENTITY/TRUST)
\$0 - \$499 \$10,001 - \$100,000	\$0 - \$499 \$10,001 - \$100,000
☐ \$500 - \$1,000 ☐ OVER \$100,000	\$500 - \$1,000
L. S1,001 - \$10,000  ➤ 3. LIST THE NAME OF EACH REPORTABLE SINGLE SOURCE OF	➤ 3. LIST THE NAME OF EACH REPORTABLE SINGLE SOURCE OF
INCOME OF \$10,000 OR MORE (Attach a separate sheet if necessary.)	INCOME OF \$10,000 OR MORE (Attach a separate sheet if necessary.)
None or Names listed below	None or Names listed below
▶ 4. INVESTMENTS AND INTERESTS IN REAL PROPERTY HELD OR LEASED BY THE BUSINESS ENTITY OR TRUST	► 4. INVESTMENTS AND INTERESTS IN REAL PROPERTY HELD OR LEASED BY THE BUSINESS ENTITY OR TRUST
Check one box:	Check one box:
INVESTMENT X REAL PROPERTY	INVESTMENT REAL PROPERTY
Name of Business Entity, if Investment, <u>or</u> Assessor's Parcel Number or Street Address of Real Property	Name of Business Entity, if Investment, <u>or</u> Assessor's Parcel Number or Street Address of Real Property
Rental Property	
Description of Business Activity <u>or</u> City or Other Precise Location of Real Property	Description of Business Activity <u>or</u> City or Other Precise Location of Real Property
FAIR MARKET VALUE IF APPLICABLE, LIST DATE:  \$2,000 - \$10,000	FAIR MARKET VALUE IF APPLICABLE, LIST DATE:
\$10,001 - \$100,000	\$10,001 - \$100,000
X Over \$1,000,000	Over \$1,000,000
NATURE OF INTEREST	NATURE OF INTEREST
Property Ownership/Deed of Trust   Stock   Partnership	Property Ownership/Deed of Trust Stock Partnership
Leasehold Other	Leasehold Other
Check box if additional schedules reporting investments or real property are attached	Check box if additional schedules reporting investments or real property are attached
aro anaoneu	1 are autorieu

### **SCHEDULE A-2** Investments, Income, and Assets of Business Entities/Trusts (Ownership Interest is 10% or Greater)

CAI	IFOR	NUA E	OPW	-5/	ΑY	
	OLITICA				IISSIO	N.
Nam	е					
Lee,	John	м.				

▶ 1. BUSINESS ENTITY OR TRUST	▶ 1. BUSINESS ENTITY OR TRUST
John M Lee and Lily T Lee Revocable Trust(CONTINUATION)	
Name	Name
Address (Business Address Acceptable)	Address (Business Address Acceptable)
Check one	Check one
☐ Trust, go to 2 ☐ Business Entity, complete the box, then go to 2	☐ Trust, go to 2 ☐ Business Entity, complete the box, then go to 2
GENERAL DESCRIPTION OF THIS BUSINESS	GENERAL DESCRIPTION OF THIS BUSINESS
FAIR MARKET VALUE IF APPLICABLE, LIST DATE:	FAIR MARKET VALUE IF APPLICABLE, LIST DATE:
\$0 - \$1,999 \$2,000 - \$10,000	\$0 - \$1,999 \$2,000 - \$10,000 \$2,000 - \$10,000
\$10,001 - \$100,000 ACQUIRED DISPOSED	\$10,001 - \$100,000 ACQUIRED DISPOSED
\$100,001 - \$1,000,000 Over \$1,000,000	\$100,001 - \$1,000,000 Over \$1,000,000
NATURE OF INVESTMENT	NATURE OF INVESTMENT
Partnership Sole Proprietorship Other	Partnership Sole Proprietorship Other
YOUR BUSINESS POSITION	YOUR BUSINESS POSITION
➤ 2. IDENTIFY THE GROSS INCOME RECEIVED (INCLUDE YOUR PRO RATA SHARE OF THE GROSS INCOME TO THE ENTITY/TRUST)	➤ 2. IDENTIFY THE GROSS INCOME RECEIVED (INCLUDE YOUR PRO RATA SHARE OF THE GROSS INCOME <u>TO</u> THE ENTITY/TRUST)
☐ \$0 - \$499 ☐ \$10,001 - \$100,000	. \$0 - \$499
\$500 - \$1,000 OVER \$100,000	\$500 - \$1,000 OVER \$100,000
LJ \$1,001 - \$10,000	
➤ 3. LIST THE NAME OF EACH REPORTABLE SINGLE SOURCE OF INCOME OF \$10,000 OR MORE (Attach a separate sheet if necessary.)	► 3. LIST THE NAME OF EACH REPORTABLE SINGLE SOURCE OF INCOME OF \$10,000 OR MORE (Atlach a separate sheet if necessary.)
☐ None or ☐ Names listed below	☐ None or ☐ Names listed below
<u> </u>	
***************************************	
	·
▶ 4. INVESTMENTS AND INTERESTS IN REAL PROPERTY HELD OR	▶ 4. INVESTMENTS AND INTERESTS IN REAL PROPERTY HELD OR
LEASED BY THE BUSINESS ENTITY OR TRUST	LEASED BY THE BUSINESS ENTITY OR TRUST
Check one box:    INVESTMENT   X  REAL PROPERTY	Check one box:
	· · · · · · · · · · · · · · · · · · ·
Name of Business Entity, if Investment, <u>or</u> Assessor's Parcel Number or Street Address of Real Property	Name of Business Entity, if Investment, <u>or</u> Assessor's Parcel Number or Street Address of Real Property
Rental Property	
Description of Business Activity <u>or</u> City or Other Precise Location of Real Property	Description of Business Activity or. City or Other Precise Location of Real Property
FAIR MARKET VALUE IF APPLICABLE, LIST DATE:	FAIR MARKET VALUE IF APPLICABLE, LIST DATE:
□ \$2 000 - \$10 000	[ \$2,000 - \$10,000
\$10,001 - \$100,000	\$10,001 - \$100,000
X \$100,001 - \$1,000,000 ACQUIRED DISPOSED  ☐ Over \$1,000,000	\$100,001 - \$1,000,000 ACQUIRED DISPOSED  Over \$1,000,000
NATURE OF INTEREST	NATURE OF INTEREST
X Property Ownership/Deed of Trust   Stock   Partnership	Property Ownership/Deed of Trust Stock Partnership
Leasehold Other	Leasehold Other
Check box if additional schedules reporting investments or real property	Check box if additional schedules reporting investments or real property
are attached	are attached

#### SCHEDULE A-2

## Investments, Income, and Assets of Business Entities/Trusts

	u.						<b>73</b> 3	0
CAL	IFOR	NIA	FO	<b>5</b> M	7/	[7]		
r .	OLITIC/					issir		
Nam	e							
					•			
Lee,	John	Μ.						

▶ 1. BUSINESS ENTITY OR TRUST	► 1. BUSINESS ENTITY OR TRUST
John M Lee and Lily T Lee Revocable Trust(CONTINUATION)	
Name .	Name
Address (Business Address Acceptable)	Address (Business Address Acceptable)
Check one	Check one
☐ Trust, go to 2 ☐ Business Entity, complete the box, then go to 2	☐ Trust, go to 2 ☐ Business Entity, complete the box, then go to 2
GENERAL DESCRIPTION OF THIS BUSINESS	GENERAL DESCRIPTION OF THIS BUSINESS
	FAIR MARKET VALUE IF APPLICABLE, LIST DATE:
T to - \$1 999	□ \$0 - \$1 999
\$2,000 - \$10,000	\$2,000 - \$10,000
\$1,00,001 - \$1,000,000	\$100,001 - \$1,000,000
Over \$1,000,000	Over \$1,000,000
NATURE OF INVESTMENT Partnership Sole Proprietorship	NATURE OF INVESTMENT Partnership Sole Proprietorship
Other.	Other
YOUR BUSINESS POSITION	YOUR BUSINESS POSITION
► 2. IDENTIFY THE GROSS INCOME RECEIVED (INCLUDE YOUR PRO RATA SHARE OF THE GROSS INCOME <u>TO</u> THE ENTITY/TRUST)	▶ 2. IDENTIFY THE GROSS INCOME RECEIVED (INCLUDE YOUR PRO RATA SHARE OF THE GROSS INCOME TO THE ENTITY/TRUST)
☐ \$0 - \$499 ☐ \$10,001 - \$100,000	\$0 - \$499 \qquad \qqquad \qqqqqqqqqqqqqqqqqqqqqqqqqqqqqqqqqqqq
☐ \$1,000 ☐ OVER \$100,000 ☐ \$1,001 - \$10,000	\$500 - \$1,000 OVER \$100,000
≥ 3. LIST THE NAME OF EACH REPORTABLE SINGLE SOURCE OF	➤ 3. LIST THE NAME OF EACH REPORTABLE SINGLE SOURCE OF
INCOME OF \$10,000 OR MORE (Attach a separate sheet if necessary.)  None or Names listed below	INCOME OF \$10,000 OR MORE (Attach a separate sheet if necessary.)  None or Names listed below
Notic of   Natiles listed below	Notice of Natities listed below
▶ 4. INVESTMENTS AND INTERESTS IN REAL PROPERTY HELD OR LEASED <u>BY</u> THE BUSINESS ENTITY OR TRUST	▶ 4. INVESTMENTS AND INTERESTS IN REAL PROPERTY HELD OR LEASED BY THE BUSINESS ENTITY OR TRUST
Check one box:	Check one box:
INVESTMENT X REAL PROPERTY	☐ INVESTMENT ☐ REAL PROPERTY
Name of Business Entity, if Investment, <u>or</u> Assessor's Parcel Number or Street Address of Real Property	Name of Business Entity, if Investment, <u>or</u> Assessor's Parcel Number or Street Address of Real Property
Real Property	Doubling & Duban Author
Description of Business Activity <u>or</u> City or Other Precise Location of Real Property	Description of Business Activity or City or Other Precise Location of Real Property
FAIR MARKET VALUE IF APPLICABLE, LIST DATE:	FAIR MARKET VALUE IF APPLICABLE, LIST DATE:
\$2,000 - \$10,000 \$10,001 - \$100,000 \$10,001 - \$100,000	\$2,000 - \$10,000 \$10,001 - \$100,000 \$10,001 - \$100,000
\$100,001 - \$1,000,000 ACQUIRED DISPOSED	\$100,001 - \$1,000,000 ACQUIRED DISPOSED
X Over \$1,000,000	Over \$1,000,000
NATURE OF INTEREST	NATURE OF INTEREST
X Property Ownership/Deed of Trust   Stock Partnership	Property Ownership/Deed of Trust Stock Partnership
Leasehold Other	Leasehold Other
☐ Check box if additional schedules reporting investments or real property are attached	Check box if additional schedules reporting investments or real property are attached
2.0 4.40.100	1 and discounted

### SCHEDULE A-2

## Investments, Income, and Assets of Business Entities/Trusts

-CAL	(FOR	N///A≔	<del>-</del> -01-	18/4	71	M
	OLITIC					SION
Nam	е		-			,
Lee,	John	М.				

► 1. BUSINESS ENTITY OR TRUST	► 1. BUSINESS ENTITY OR TRUST
John M Lee and Lily T Lee Revocable Trust(CONTINUATION)	
Name	Name ·
Address (Business Address Acceptable)	Address (Business Address Acceptable)
Check one  Trust, go to 2 Business Entity, complete the box, then go to 2	Check one  Trust, go to 2 Business Entity, complete the box, then go to 2
GENERAL DESCRIPTION OF THIS BUSINESS	GENERAL DESCRIPTION OF THIS BUSINESS
FAIR MARKET VALUE IF APPLICABLE, LIST DATE:  \$0 - \$1,999	FAIR MARKET VALUE IF APPLICABLE, LIST DATE:  \$0 - \$1,999
NATURE OF INVESTMENT Partnership Sole Proprietorship Other	NATURE OF INVESTMENT  Partnership Sole Proprietorship Other
YOUR BUSINESS POSITION	YOUR BUSINESS POSITION
▶ 2. IDENTIFY THE GROSS INCOME RECEIVED (INCLUDE YOUR PRO RATA SHARE OF THE GROSS INCOME TO THE ENTITY/TRUST)	► 2. IDENTIFY THE GROSS INCOME RECEIVED (INCLUDE YOUR PRO RATA SHARE OF THE GROSS INCOME TO THE ENTITY/TRUST)
\$0 - \$499 \$10,001 - \$100,000 \$500 - \$1,000 \$0VER \$100,000 \$1,001 - \$10,000	\$0 - \$499 \$10,001 - \$100,000 \$500 - \$1,000 OVER \$100,000 \$1,001 - \$10,000
3. LIST THE NAME OF EACH REPORTABLE SINGLE SOURCE OF INCOME OF \$10,000 OR MORE (Attach a separate sheet if necessary.)      None or Names listed below	➤ 3. LIST THE NAME OF EACH REPORTABLE SINGLE SOURCE OF INCOME OF \$10,000 OR MORE (Attach a separate sheet if necessary.)  None or Names listed below
► 4. INVESTMENTS AND INTERESTS IN REAL PROPERTY HELD OR LEASED BY THE BUSINESS ENTITY OR TRUST  Check one box:  INVESTMENT  REAL PROPERTY	➤ 4. INVESTMENTS AND INTERESTS IN REAL PROPERTY HELD OR LEASED BY THE BUSINESS ENTITY OR TRUST  Check one box:  INVESTMENT  REAL PROPERTY
Name of Business Entity, if Investment, <u>or</u> Assessor's Parcel Number or Street Address of Real Property	Name of Business Entity, if Investment, or Assessor's Parcel Number or Street Address of Real Property
Real Property  Description of Business Activity <u>or</u> City or Other Precise Location of Real Property	Description of Business Activity <u>or</u> City or Other Precise Location of Real Property
FAIR MARKET VALUE   IF APPLICABLE, LIST DATE:   \$2,000 - \$10,000   / /18	FAIR MARKET VALUE   IF-APPLICABLE, LIST DATE:   \$2,000 - \$10,000
NATURE OF INTEREST  X Property Ownership/Deed of Trust  Stock  Partnership	NATURE OF INTEREST Property Ownership/Deed of Trust Stock Partnership
Leasehold Other	Leasehold Other
☑ Check box if additional schedules reporting investments or real property are attached	Check box if additional schedules reporting investments or real property are attached

## **SCHEDULE A-2** Investments, Income, and Assets of Business Entities/Trusts (Ownership Interest is 10% or Greater)

	100				776	M
	FOR		A THE WALLEY	21/2 CO 10 10 10 10 10 10 10 10 10 10 10 10 10		U.
FAIR P	OLITICA	L PRA	CTICE	s con	INISSI	ON
Nam	9					
Lee,	John.	М.				

► 1. BUSINESS ENTITY OR TRUST	► 1. BUSINESS ENTITY OR TRUST
John M Lee and Lily T Lee Revocable Trust(CONTINUATION)	}
Name	Name
Address (Business Address Acceptable)	Address (Business Address Acceptable)
Check one	Check one
☐ Trust, go to 2 ☐ Business Entity, complete the box, then go to 2	☐ Trust, go to 2 ☐ Business Entity, complete the box, then go to 2
GENERAL DESCRIPTION OF THIS BUSINESS	GENERAL DESCRIPTION OF THIS BUSINESS
FAIR MARKET VALUE IF APPLICABLE, LIST DATE:	FAIR MARKET VALUE IF APPLICABLE, LIST DATE:
☐ \$0 . \$1.000	□ \$n - \$1 ggg
\$2,000 - \$10,000	\$2,000 - \$10,000
\$10,001 - \$100,000 ACQUIRED DISPOSED	\$10,001 - \$100,000 ACQUIRED DISPOSED
Over \$1,000,000	Over \$1,000,000
NATURE OF INVESTMENT	NATURE OF INVESTMENT
Partnership Sole Proprietorship Other	Partnership Sole Proprietorship Other
YOUR BUSINESS POSITION	YOUR BUSINESS POSITION
▶ 2. IDENTIFY THE GROSS INCOME RECEIVED (INCLUDE YOUR PRO RATA SHARE OF THE GROSS INCOME <u>TO</u> THE ENTITY/TRUST)	➤ 2. IDENTIFY THE GROSS INCOME RECEIVED (INCLUDE YOUR PRO RATA SHARE OF THE GROSS INCOME TO THE ENTITY/TRUST)
□ \$0 - \$499 □ \$10,001 - \$100,000	\$10,001 - \$100,000
☐ \$500 - \$1,000 ☐ OVER \$100,000	S500 - \$1,000 OVER \$100,000
∐ \$1,001 - \$10,000	,
➤ 3. LIST THE NAME OF EACH REPORTABLE SINGLE SOURCE OF INCOME OF \$10,000 OR MORE (Attach a separate sheet if necessary.)	➤ 3. LIST THE NAME OF EACH REPORTABLE SINGLE SOURCE OF INCOME OF \$10,000 OR MORE (Attach a separate sheet if necessary.)
None or Names listed below	☐ None . or ☐ Names listed below
· · · · · · · · · · · · · · · · · · ·	
▶ 4. INVESTMENTS AND INTERESTS IN REAL PROPERTY HELD OR LEASED BY THE BUSINESS ENTITY OR TRUST	► 4. INVESTMENTS AND INTERESTS IN REAL PROPERTY HELD OR LEASED BY THE BUSINESS ENTITY OR TRUST
Check one box:	Check one box:
☐ INVESTMENT X REAL PROPERTY	INVESTMENT REAL PROPERTY
Name of Business Entity, if Investment, or	Name of Business Entity, if Investment, or
Assessor's Parcel Number or Street Address of Real Property	Assessor's Parcel Number or Street Address of Real Property
Rental Property	
Description of Business Activity <u>or</u> City or Other Precise Location of Real Property	Description of Business Activity <u>or</u> City or Other Precise Location of Real Property
FAIR MARKET VALUE IF APPLICABLE, LIST DATE:	FAIR MARKET VALUE IF APPLICABLE, LIST DATE:
\$2,000 - \$10,000	\$2,000 - \$10,000
\$10,001 - \$100,000     10   10   10   10   10   10	\$10,001 - \$100,000
Over \$1,000,000	Over \$1,000,000
NATURE OF INTEREST	NATURE OF INTEREST
X   Property Ownership/Deed of Trust   Stock   Partnership	Property Ownership/Deed of Trust Stock Partnership
Leasehold Other	Leasehold Other
Check box if additional schedules reporting investments or real property	Trs. remaining  Check box if additional schedules reporting investments or real property
are attached	are attached
	EDDC Form 700 (2040)2040) C-L A 2

#### **SCHEDULE A-2** Investments, Income, and Assets of Business Entities/Trusts

	100			L7	W
CAL	IFORN	IIA F	DRM		
FAIR F	OLITICAL	L PRAC	TICES (	COMMIS	SION
Nam	е :				
Lee,	John :	м.			

▶ 1. BUSINESS ENTITY OR TRUST  John M Lee and Lily T Lee Revocable	➤ 1. BUSINESS ENTITY OR TRUST
Trust (CONTINUATION) Name	Name
Address (Business Address Acceptable)  Check one  Trust, go to 2  Business Entity, complete the box, then go to 2	Address (Business Address Acceptable)  Check one  Trust, go to 2  Business Entity, complete the box, then go to 2
GENERAL DESCRIPTION OF THIS BUSINESS	GENERAL DESCRIPTION OF THIS BUSINESS
➤ 2. IDENTIFY THE GROSS INCOME RECEIVED (INCLUDE YOUR PRO RATA SHARE OF THE GROSS INCOME TO THE ENTITY/TRUST)  \$0 - \$499	➤ 2. IDENTIFY THE GROSS INCOME RECEIVED (INCLUDE YOUR PRO RATA SHARE OF THE GROSS INCOME TO THE ENTITY/TRUST)  \$0 - \$499
➤ 3. LIST THE NAME OF EACH REPORTABLE SINGLE SOURCE OF INCOME OF \$10,000 OR MORE (Attach a separate sheet if necessary.)  None or Names listed below	➤ 3. LIST THE NAME OF EACH REPORTABLE SINGLE SOURCE OF INCOME OF \$10,000 OR MORE (Attach a separate sheet if necessary.)  None or Names listed below
► 4. INVESTMENTS AND INTERESTS IN REAL PROPERTY HELD OR LEASED BY THE BUSINESS ENTITY OR TRUST  Check one box:  INVESTMENT  REAL PROPERTY	➤ 4. INVESTMENTS AND INTERESTS IN REAL PROPERTY HELD OR LEASED BY THE BUSINESS ENTITY OR TRUST  Check one box:  □ INVESTMENT □ REAL PROPERTY
Name of Business Entity, if Investment, <u>or</u> Assessor's Parcel Number or Street Address of Real Property <u>SF Investment Real Estate</u> Description of Business Activity <u>or</u>	Name of Business Entity, if Investment, or Assessor's Parcel Number or Street Address of Real Property  Description of Business Activity or
City or Other Precise Location of Real Property  FAIR MARKET VALUE   FAPPLICABLE, LIST DATE:   \$2,000 - \$10,000   \$10,001 - \$100,000   \$100,001 - \$1,000,000   ACQUIRED   DISPOSED   Significant Street   Significant Stree	City or Other Precise Location of Real Property  FAIR MARKET VALUE
NATURE OF INTEREST    X   Property Ownership/Deed of Trust	NATURE OF INTEREST Property Ownership/Deed of Trust Stock Partnership Leasehold Yrs. remaining
Check box if additional schedules reporting Investments or real property are attached  Comments:	Check box if additional schedules reporting investments or real property are attached  FPPC Form 700 (2018/2019) Sch. A-2  FPPC Advice Figure 3 days @fnps. ca. gov.

#### SCHEDULE A-2 Investments, Income, and Assets of Business Entities/Trusts

Charles of the Control of the Contro	IFORI		Company of the Compan		
Nam					
Lee,	John	М.		 	-

▶ 1. BUSINESS ENTITY OR TRUST	▶ 1. BUSINESS ENTITY OR TRUST
John M Lee and Lily T Lee Revocable Trust(CONTINUATION)	
Name	Name
Address (Business Address Acceptable)	Address (Business Address Acceptable)
Check one	Check one
☐ Trust, go to 2 ☐ Business Entity, complete the box, then go to 2	☐ Trust, go to 2 ☐ Business Entity, complete the box, then go to 2
GENERAL DESCRIPTION OF THIS BUSINESS	GENERAL DESCRIPTION OF THIS BUSINESS
FAIR MARKET VALUE IF APPLICABLE, LIST DATE:	FAIR MARKET VALUE IF APPLICABLE, LIST DATE:
\$0 - \$1,999 \$2,000 - \$10,000 \$2,000 - \$10,000 \$1,000	\$0 - \$1,999 \$2,000 - \$10,000 \$10,000
\$2,000 - \$10,000	\$2,000 - \$10,000
\$100,001 - \$1,000,000	\$100,001 - \$1,000,000
Over \$1,000,000	Over \$1,000,000
NATURE OF INVESTMENT Partnership Sole Proprietorship	NATURE OF INVESTMENT Partnership Sole Proprietorship
Other	Other
YOUR BUSINESS POSITION	YOUR BUSINESS POSITION
▶ 2. IDENTIFY THE GROSS INCOME RECEIVED (INCLUDE YOUR PRO RATA SHARE OF THE GROSS INCOME TO THE ENTITY/TRUST)	➤ 2. IDENTIFY THE GROSS INCOME RECEIVED (INCLUDE YOUR PRO RATA SHARE OF THE GROSS INCOME TO THE ENTITY/TRUST)
□ \$0 - \$499 □ \$10,001 - \$100,000	\$0 - \$499 \$10,001 - \$100,000
\$500 - \$1,000 OVER \$100,000	\$500 - \$1,000 OVER \$100,000
\$1,001 - \$10,000 '  3. LIST THE NAME OF EACH REPORTABLE SINGLE SOURCE OF.	\$1,001 - \$10,000  3. LIST THE NAME OF EACH REPORTABLE SINGLE SOURCE OF
INCOME OF \$10,000 OR MORE (Attach a separate sheet if necessary.)  None or Names listed below	INCOME OF \$10,000 OR MORE (Attach a separate sheet if necessary.)  None or Names listed below
➤ 4. INVESTMENTS AND INTERESTS IN REAL PROPERTY HELD OR LEASED BY THE BUSINESS ENTITY OR TRUST.	➤ 4: INVESTMENTS AND INTERESTS IN REAL PROPERTY HELD OR LEASED BY THE BUSINESS ENTITY OR TRUST
Check one box:	Check one box:
☐ INVESTMENT X REAL PROPERTY	INVESTMENT REAL PROPERTY
	·
Name of Business Entity, if Investment, or	Name of Business Entity, if Investment, or
Assessor's Parcel Number or Street Address of Real Property	Assessor's Parcel Number or Street Address of Real Property
SF Investment Real Estate	
Description of Business Activity or City or Other Precise Location of Real Property	Description of Business Activity or City or Other Precise Location of Real Property
FAIR MARKET VALUE IF APPLICABLE, LIST DATE:  \$2,000 - \$10,000	FAIR MARKET VALUE IF APPLICABLE, LIST DATE:
\$10,001 - \$100,000	\$10,001 - \$100,000
\$100,001 - \$1,000,000 ACQUIRED DISPOSED	\$100,001 - \$1,000,000 ACQUIRED DISPOSED
X Over \$1,000,000	Over \$1,000,000
NATURE OF INTEREST  ☑ Property Ownership/Deed of Trust ☐ Stock ☐ Partnership	NATURE OF INTEREST Property Ownership/Deed of Trust Stock Partnership
Leasehold Other	Leasehold Other
Check box if additional schedules reporting investments or real property are attached	Check box if additional schedules reporting investments or real property are attached
	EPPC Form 700 (2018/2019) Sch. A.2

Additional Single Sources of Income of \$10,000 or more for John M Lee and Lily T Lee Revocable Trust

Scott Bullard
Lowell Tong
Eric Le
Peter Wilke
SF Housing Authority
James Gutierrez
Alyssa Gibson
Siqi Lyu
Yufan Niu
Chang Xu
Luorong Wang
Nicholas Krebs
Shelby Bump
Nupur Shar
Neerav Manikial
David Warren
Gabriella Ruis
Daniel Figueroa
Rosa Espinoza
Marta Espinoza Alas
Jore Avalos
Hubhaus

### SCHEDULE C Income, Loans, & Business **Positions** (Other than Gifts and Travel Payments)

CAL	IFORI	NIA F	ORI	n	76	m
FAIR P		COMPAND TO SERVICE STATE OF		70 CONTRACTOR -	MISSI	ON
Name	9					O STANSON
				•		
Lee,	John	М.				

1. INCOME RECEIVED	► 1. INCOME RECEIVED		
NAME OF SOURCE OF INCOME	NAME OF SOURCE OF INCOME		
Dignity Health	City of San Francisco		
ADDRESS (Business Address Acceptable)	ADDRESS (Business Address Acceptable)		
San Francisco, CA 94109	San Francisco, CA 94103		
BUSINESS ACTIVITY, IF ANY, OF SOURCE	BUSINESS ACTIVITY, IF ANY, OF SOURCE		
VOLID DI INIVERS POSITION	VOLUD DUGINIFOO DOGITION		
YOUR BUSINESS POSITION	YOUR BUSINESS POSITION .		
GROSS INCOME RECEIVED No Income - Business Position Only	GROSS INCOME RECEIVED No Income - Business Position On		
\$500 - \$1,000 \$1,001 - \$10,000 \$\begin{align*} \begin{align*} \be	X \$500 - \$1,000		
<u>Σν Ε</u> Ι ( φ100,000			
CONSIDERATION FOR WHICH INCOME WAS RECEIVED	CONSIDERATION FOR WHICH INCOME WAS RECEIVED		
Salary X Spouse's or registered domestic partner's income (For self-employed use Schedule A-2.)	Spouse's or registered domestic partner's income (For self-employed use Schedule A-2.)		
Partnership (Less than 10% ownership. For 10% or greater use Schedule A-2.)	Partnership (Less than 10% ownership. For 10% or greater use Schedule A-2.)		
Sale of	Sale of		
(Real property, car, boat, etc.)	(Real property, car, boat, etc.)		
Commission or Rental Income, list each source of \$10,000 or more	Commission or Rental Income, list each source of \$10,000 or more		
(Describe)	(Describe)		
Other	Other		
(Describe)	(Describe)		
> 2. LOANS RECEIVED OR OUTSTANDING DURING THE REPORTING PER	IOD		
* You are not required to report loans from a commercial	lending institution, or any indebtedness created as part of		
	ne lender's regular course of business on terms available to		
members of the public without regard to your official sta regular course of business must be disclosed as follows	atus. Personal loans and loans received not in a lender's		
regular course of business must be disclosed as follows			
NAME OF LENDER*	INTEREST RATE TERM (Months/Years)		
	% None		
ADDRESS (Business Address Acceptable)			
	SECURITY FOR LOAN		
BUSINESS ACTIVITY, IF ANY, OF LENDER	None Personal residence		
	Real Property		
HIGHEST BALANCE DURING REPORTING PÉRIOD	Street address		
\$500 - \$1,000	City		
\$1,001 - \$10,000			
\$10,001 - \$100,000	Guarantor		
OVER \$100,000	Other		
	(Describe)		
	·		

## SCHEDULE C Income, Loans, & Business Positions (Other than Gifts and Travel Payments)

CALIFORNIA	FORM 700
FAIR POLITICAL PR	ACTICES COMMISSION
Name	·
Lee, John M.	

▶ 1. INCOME RECEIVED	▶ 1. INCOME RECEIVED
NAME OF SOURCE OF INCOME	NAME OF SOURCE OF INCOME
Pacific Union International	
ADDRESS (Business Address Acceptable)	ADDRESS (Business Address Acceptable)
San Francisco, CA 94109	- PURINTED A STRUCTURE AND OF SOURCE
BUSINESS ACTIVITY, IF ANY, OF SOURCE	BUSINESS ACTIVITY, IF ANY, OF SOURCE
YOUR BUSINESS POSITION	YOUR BUSINESS POSITION
GROSS INCOME RECEIVED No Income - Business Position Only  \$500 - \$1,000 \$1,001 - \$100,000  \$10,001 - \$100,000  \$2 OVER \$100,000	GROSS INCOME RECEIVED No Income - Business Position On \$500 - \$1,000 \$1,001 - \$10,000 OVER \$100,000
CONSIDERATION FOR WHICH INCOME WAS RECEIVED  Salary Spouse's or registered domestic partner's income (For self-employed use Schedule A-2.)  Partnership (Less than 10% ownership. For 10% or greater use Schedule A-2.)  Sale of (Real property, car, boat, etc.)  Loan repayment  X Commission or Rental Income, list each source of \$10,000 or more Pacific Union International  (Describe)  Other (Describe)  * You are not required to report loans from a commercial retail installment or credit card transaction, made in	CONSIDERATION FOR WHICH INCOME WAS RECEIVED  Salary Spouse's or registered domestic partner's income (For self-employed use Schedule A-2.)  Partnership (Less than 10% ownership. For 10% or greater use Schedule A-2.)  Sale of (Real property, car, boat, etc.)  Loan repayment  Commission or Rental Income, list each source of \$10,000 or more (Describe)  Other (Describe)  ERIOD  ial lending institution, or any indebtedness created as part of the lender's regular course of business on terms available to status. Personal loans and loans received not in a lender's
NAME OF LENDER*	. INTEREST RATE TERM (Months/Years)
ADDRESS (Business Address Acceptable)	%
	SECURITY FOR LOAN
BUSINESS ACTIVITY, IF ANY, OF LENDER	None Personal residence
	Real Property
HIGHEST BALANCE DURING REPORTING PERIOD	Street address
\$500 - \$1,000	
\$1,001 - \$10,000	
\$10,001 - \$100,000	Guarantor
OVER \$100,000	
	Other
Comments:	

#### **Assessment Appeals Board** City and County of San Francisco (415) 554-6778 Fax (415) 554-6775



#### City Hall, Room 405 1 Dr. Carlton B. Goodlett Place San Francisco, CA 94102-4697

. Complete and	d return this origina	I Application to th	e Assess	sment Appeals Board	
Application for A (Please circ		Board 1 Board 2 Board 3	or or or	Board 1 Alternate Board 2 Alternate Board 3 Alternate	
Enter your name, mailing address a for public review, you may list your other personal contact information.	business/office address	number in the spaces s, telephone number	provided. and e-mail	Because this form is a doc address in lieu of your home	rment available address or
Do you authorize release of you	ır private/personal in	formation?	yes 🔀	no	
Name: MERVIN C	ONLAN	_ Home Address: _			· · · · · · · · · · · · · · · · · · ·
City: SAN FrANC	1500	State: C	CA	_ Zip code: _ <del>9 4</del> /	18
Business Address: 333	16 Th NE	City: <i>5/</i>		State: A Zip Cod	e:94118
Home Phone: 4/5=		ne: <u>415-75-</u> 1.	-6/3.	Z Fax #:	
Pager #:					
Are you a United States citizen,	or a resident alien w	ho is eligible for and	has app	olled for citizenship? 🕱 `	/es ☐ No
Have you ever been convicted of would be a felony? The Yes (If yes, please attach a the date of the conviction)	🔇 No statement describing	the offense(s) for v	vhlch you	•	ls state,
Pursuant to Ordinance No. 39		<u></u>		·	•
A person snail not be en she has a minimum of five years accountant or public accountant nationally recognized profession Appraiser or by the State Board application form. This requirem same seats.	s <sup>-</sup> professional expen t; (2) licensed real es nal organization, or p l of Equalization. Dod	lence in this state a tate broker; (3) atto roperty appraiser ce cumentation of qual	s one of t rney; or ( ertified by Ifying exp	4) property appraiser acci either the Office of Real perience must be submitte	oublic redited by a Estate d with this
Please state your qualifications:	Lic Real	Eglate F	pps	riser & Bro	kei.
Please state your business and/				•	
Occupation: REAL EST					
Civic Activities:					
Ethnicity (optional):	•	Sex (optional):	□м	□F .	•
Other Personal Information (opti	onal)				
Would you be able to attend Day How many days a week would y Have you attended an Assessm	ou be available for h	earings? <u>.5</u>		· 7+	No .
Appearance before the	RULES COMMITTE lease Note: Your ap	E is a requirement plication will be reta	before a	ny appointment can be	made.
Date: 7/26/19		Signature: M.	,		*
	I to Board #:	Seat #:	~~~~~		~ ~ · · · · ·
		2133			sed July 2013

# CALIFORNIA FORM 700 FAIR POLITICAL PRACTICES COMMISSION A PUBLIC DOCUMENT

## STATEMENT OF ECONOMIC INTERESTS COVER PAGE

Date Initial Filing Received Official Use Only

> E-Filed 03/29/2019 16:50:50

> Filing ID: 178646320

Please type or print in inl	<b>c.</b> .				178646320
NAME OF FILER	(LAST)		(FIRST)	·	(MIDDLE)
Conlan, Mervin Igna	atius			UZW.	
1. Office, Agency, o	r Court	•			:
Agency Name (Do not	use acronyms)		A. C.		
City and County	of San Francisco			· .	
Division, Board, Departs	ment, District, if applicable		Your Position		
Assessment Appea	ls Board		Member		
► If filing for multiple p	ositions, list below or on an attachme	nt. (Do not u	se acronyms)		
Agency:			Position:		
2. Jurisdiction of C	Office (Check at least one box)	•			
X State			☐ Judge or Cour	t Commissioner (Sta	tewide Jurisdiction)
X Multi-County San I	Francisco		. X County of Sa	n Francisco	
X City ofSan_F	rancisco		Other		
·					
	nt (Check at least one box)		П om	D 1 1 11	
X Annual:The period December	d covered is January 1, 2018, thro 31, 2018	ugh	∐ Leaving Oπe	ce: Date Left : (Check or	*
-or-	od covered is,	lhealigh	O The perio	•	ary 1, 2018, through the date
•	er 31, 2018	unougn	of .		
Assuming Office:	Date assumed/		leaving offic  ☐ The perio of leaving	d covered is	J, through the date
Candidate:Date of	Election and o	ffice sought, if	different than Part 1:		
4. Schedule Summa		al number	of pages including	this cover page	4
Schedules attach					
	- Investments - schedule attached	•			ess Positions – schedule attached
	- Investments - schedule attached		Schedule D - Incor		· ·
	Real Property - schedule attached		Schedule E = Incon	ne – Giits – Travei i	Payments – schedule attached
None Novem	antable interests on any cabad	ula.		•	
	ortable interests on any sched	uie			
5. Verification					
MAILING ADDRESS (Business or Agency Address	STREET Recommended - Public Document)	CITY		STATE .	ZIP CODE
		San	Francisco	CA	94118
DAYTIME TELEPHONE NUM	BER		E-MAIL ADDRESS		
( )	ble diligence in preparing this statement	unt I have ""	iouad this statement and	to the best of my !	auladaa tha information and the d
herein and in any attac	ble diligence in preparing this stateme hed schedules is true and complete.	l acknowledg	e this is a public docume	nt.	-
I certify under penalty	of perjury under the laws of the S	State of Califo	ornia that the foregoing	is true and correct	·
Date Signed 03/29/	2019		Signature Mervin Ic	natius Conlan	
Date digited	(month, day, year)		(File	the originally signed papers	tatement with your filing official.)

## SCHEDULE A-1 Investments

#### Stocks, Bonds, and Other Interests

(Ownership Interest is Less Than 10%)

Investments must be itemized.

Do not attach brokerage or financial statements.

CALIFO FAIR POLITI			ZOO MISSION	)-
Name			***************************************	
Conlan,	Mervin	Ignatiu	S	

A MAKE OF PHONEOG PATTO	ALANE OF BUODEOO FACITY
NAME OF BUSINESS ENTITY	NAME OF BUSINESS ENTITY
Ed Jones	Ed Jones
GENERAL DESCRIPTION OF THIS BUSINESS	GENERAL DESCRIPTION OF THIS BUSINESS
Investment advisory	Investment Advisory
FAIR MARKET VALUE	FAIR MARKET VALUE
\$2,000 - \$10,000 \$10,001 - \$100,000	\$2,000 - \$10,000 \$10,001 - \$100,000
X \$100,001 - \$1,000,000	X \$100,001 - \$1,000,000 Over \$1,000,000
NATURE OF INVESTMENT Stock X Other stocks/bonds/mutual funds	NATURE OF INVESTMENT Stock X Other Bonds
(Describe)	, (Describe)
Partnership O Income Received of \$0 - \$499 O Income Received of \$500 or More (Report on Schedule C)	Partnership O Income Received of \$0 - \$499 O Income Received of \$500 or More (Report on Schedule C)
IF APPLICABLE, LIST DATE:	IF APPLICABLE, LIST DATE:
, ,18 , ,18	/ 18 / / 18
ACQUIRED DISPOSED	ACQUIRED DISPOSED
NAME OF BUSINESS ENTITY	► NAME OF BUSINESS ENTITY
MANUE OF BUSINESS ENTITY	NAME OF BOSINESS ENTITY
OFFICIAL PROPRIETON OF THE PHONESO	OFFICE A PEOPLETIAL OF THE PHONES
GENERAL DESCRIPTION OF THIS BUSINESS	GENERAL DESCRIPTION OF THIS BUSINESS
'	
FAID MADIET VALUE	FAID MADIZET VALUE
FAIR MARKET VALUE	FAIR MARKET VALUE
\$2,000 - \$10,000 \$110,001 - \$100,000 \$100,000 Over \$1,000,000	\$2,000 - \$10,000
S100,001 - \$1,000,000 Over \$1,000,000	\$100,001 - \$1,000,000 Over \$1,000,000
NATURE OF INVESTMENT	NATURE OF INVESTMENT
Stock Other (Describe)	Stock Other (Describe)
Partnership O Income Received of \$0 - \$499	Partnership O Income Received of \$0 - \$499
O Income Received of \$500 or More (Report on Schedule C)	O Income Received of \$500 or More (Report on Schedule C)
IF APPLICABLE, LIST DATE:	IF APPLICABLE, LIST DATE:
, ,18 , ,18	
ACQUIRED DISPOSED	ACQUIRED DISPOSED .
	LA MANGE CONTROL CONTROL
► NAME OF BUSINESS ENTITY	► NAME OF BUSINESS ENTITY
GENERAL DESCRIPTION OF THIS BUSINESS	GENERAL DESCRIPTION OF THIS BUSINESS
FAIR MARKET VALUE	FAIR MARKET VALUE
\$2,000 - \$10,000 \$10,000 \$10,000	\$2,000 - \$10,000
S100,001 - \$1,000,000 Over \$1,000,000	\$100,001 - \$1,000,000 Over \$1,000,000
NATURE OF INVESTMENT	NATURE OF INVESTMENT
Stock Other	Stock Other
(Describe)  Partnership O Income Received of \$0 - \$499	(Describe)  Partnership O Income Received of \$0 - \$499
O Income Received of \$500 or More (Report on Schedule C)	Income Received of \$500 or More (Report on Schedule C)
IF APPLICABLE, LIST DATE:	IF APPLICABLE, LIST DATE:
<u></u>	
ACQUIRED DISPOSED	ACQUIRED DISPOSED
Comments	

#### **SCHEDULE A-2** Investments, Income, and Assets of Business Entities/Trusts

CALIFO	RNIA F	ORM	7(0)0)
FAIR POLIT		CTICES COM	NOISSION
Name			
Conlan,	Mervin	Ignatius	

▶ 1. BUSINESS ENTITY OR TRUST	▶ 1. BUSINESS ENTITY OR TRUST
Conlan Appraisers	•
Name	Name
San Francisco, CA 94118	
Address (Business Address Acceptable)	Address (Business Address Acceptable)
Check one ☐ Trust, go to 2 ☑ Business Entity, complete the box, then go to 2	Check one  ☐ Trust, go to 2 ☐ Business Entity, complete the box, then go to 2
GENERAL DESCRIPTION OF THIS BUSINESS	GENERAL DESCRIPTION OF THIS BUSINESS
Real Estate Appraisal	
FAIR MARKET VALUE IF APPLICABLE, LIST DATE:	FAIR MARKET VALUE IF APPLICABLE, LIST DATE:
30 - \$1,999 \$2,000 - \$10,000 1 18	\$0 - \$1,999 \$2,000 - \$10,000/
\$2,000 - \$10,000	\$2,000 - \$10,000 ACQUIRED DISPOSED
\$100,001 - \$1,000,000	\$100,001 - \$1,000,000 .
Over \$1,000,000	Over \$1,000,000
NATURE OF INVESTMENT Partnership X Sole Proprietorship	NATURE OF INVESTMENT Partnership Sole Proprietorship
Other	Other
YOUR BUSINESS POSITION Owner	YOUR BUSINESS POSITION
➤ 2. IDENTIFY THE GROSS INCOME RECEIVED (INCLUDE YOUR PRO RATA SHARE OF THE GROSS INCOME TO THE ENTITY/TRUST)	➤ 2. IDENTIFY THE GROSS INCOME RECEIVED (INCLUDE YOUR PRO RATA SHARE OF THE GROSS INCOME TO THE ENTITY/TRUST)
☐ \$0 - \$499 ☐ \$10,001 - \$100,000 ☐ \$500 - \$1,000 ☐ OVER \$100,000	\$10,001 - \$100,000 \$500 - \$1,000 OVER \$100,000
\$1,001 - \$10,000	\$1,001 - \$10,000
➤ 3. LIST THE NAME OF EACH REPORTABLE SINGLE SOURCE OF	➤ 3. LIST THE NAME OF EACH REPORTABLE SINGLE SOURCE OF
INCOME OF \$10,000 OR MORE (Attach a separate sheet if necessary.)  X None or Names listed below	INCOME OF \$10,000 OR MORE (Attach a separate sheet if necessary.)  None or Names listed below
VI Marties rigidal pelow	Notice of Mariles listed below
► 4. INVESTMENTS AND INTERESTS IN REAL PROPERTY HELD OR LEASED BY THE BUSINESS ENTITY OR TRUST	► 4. INVESTMENTS AND INTERESTS IN REAL PROPERTY HELD OR LEASED BY THE BUSINESS ENTITY OR TRUST
Check one box:	Check one box:
☐ INVESTMENT ☐ REAL PROPERTY	☐ INVESTMENT ☐ REAL PROPERTY
Name of Business Entity, if Investment, <u>or</u>	Name of Business Entity, if Investment, <u>or</u>
Assessor's Parcel Number or Street Address of Real Property	Assessor's Parcel Number or Street Address of Real Property
Description of Business Activity <u>or</u> · City or Other Precise Location of Real Property	Description of Business Activity <u>or</u> City or Other Precise Location of Real Property
Oily of Other Freedoc Education of Near Freeze Ly	Oly of Other Frederick of Real Frederick
FAIR MARKET VALUE IF APPLICABLE, LIST DATE:	FAIR MARKET VALUE IF APPLICABLE, LIST DATE:
\$2,000 - \$10,000 \$10,001 - \$100,000 \$10,001 - \$100,000	\$10,001 - \$100,000
\$100,001 - \$1,000,000 ACQUIRED DISPOSED	\$100,001 - \$1,000,000 ACQUIRED DISPOSED
Over \$1,000,000	Over \$1,000,000
NATURE OF INTEREST	NATURE OF INTEREST
Property Ownership/Deed of Trust Stock Partnership	Property Ownership/Deed of Trust Stock Partnership
Leasehold Other	Leasehold Other
Check box if additional schedules reporting investments or real property	Yrs. remaining  Check box if additional schedules reporting investments or real property
are attached	are attached
Comments:	FPPC Form 700 (2018/2019) Sch. A-2

### SCHEDULE C Income, Loans, & Business **Positions**(Other than Gifts and Travel Payments)

CA	iif0	RNIA	ORM	-70	0(
2000		ICAL-PRA	CTICES C	:OMMISS	ION.
Nam	ne				
Con	lan,	Mervin	Ignat	ius	

ADDRESS (Business Address Acceptable)  San Francisco, CA 94118 BUSINESS ACTIVITY, IF ANY, OF SOURCE  Real Estate Appraising  YOUR BUSINESS POSITION  Dwner  GROSS INCOME RECEIVED No Income - Business Position Only \$500 - \$1,000 \$1,001 - \$10,000  X \$10,001 - \$100,000 OVER \$100,000	1. INCOME RECEIVED	► 1. INCOME RECEIVED
ADDRESS (Business Address Acceptable)  ADDRESS (Business Address Acceptable)  ADDRESS (Business Address Acceptable)  ADDRESS (Business Address Acceptable)  BISINESS ACTIVITY, IF ANY, OF SOURCE  BUSINESS ACTIVITY, IF ANY, OF LENDER  BUSINESS ACTIVITY, IF ANY, O	NAME OF SOURCE OF INCOME	NAME OF SOURCE OF INCOME
Bas Prancisco, CA 94118  USINESS ACTIVITY, IF ANY, OF SOURCE  seal Batate Appraiging  OVER BUSINESS POSITION  Dense Prancisco, CA 94118  BUSINESS ACTIVITY, IF ANY, OF SOURCE  Seal Batate Appraiging  OVER \$1000	Conlan Appraisers	
BUSINESS ACTIVITY, IF ANY, OF SOURCE seal Eastate Appraising OWNER GEORGE BUSINESS POSITION  Demonstrate BROSS INCOME RECEIVED   No Income - Business Position Only   \$500 - \$1,000   \$1,001 - \$10,000   \$1,001 - \$10,000   \$1,001 - \$10,000   \$10,000   \$10,000	ADDRESS (Business Address Acceptable)	ADDRESS (Business Address Acceptable)
Real Estate Appraising	San Francisco, CA 94118	
YOUR BUSINESS POSITION    YOUR BUSINESS POSITION	BUSINESS ACTIVITY, IF ANY, OF SOURCE	BUSINESS ACTIVITY, IF ANY, OF SOURCE
PROSE INCOME RECEIVED   No Income - Business Position Only \$ 5500 - \$1,000   \$1,001 - \$10,000   \$1,000 - \$1,000   \$1,000 - \$1,000   \$1,000	Real Estate Appraising	WOULD BLIGHTON POCITION
ROSS INCOME RECEIVED  No Income - Business Position Only \$500 - \$1,000  \$1,001 - \$10,000  \$3,000  \$3,0	YOUR BUSINESS POSITION .	YOUR BUSINESS POSITION
\$500 - \$1,000	Owner	
Stitution   Stit		
CONSIDERATION FOR WHICH INCOME WAS RECEIVED    Salary   Spouse's or registered domestic partner's income (For self-employed use Schedule A-2.)   Partnership (Less than 10% ownership. For 10% or greater use Schedule A-2.)   Sale of   Real property, car, boat, etc.)   Partnership (Less than 10% ownership. For 10% or greater use Schedule A-2.)   Sale of   Real property, car, boat, etc.)   Partnership (Less than 10% ownership. For 10% or greater use Schedule A-2.)   Sale of   Real property, car, boat, etc.)   Partnership (Less than 10% ownership. For 10% or greater use Schedule A-2.)   Sale of   Real property, car, boat, etc.)   Real property, car,		
Salary   Spouse's or registered domestic partner's income (For self-employed use Schedule A-2.)  Partnership (Less than 10% ownership. For 10% or greater use Schedule A-2.)  Sale of   Partnership (Less than 10% ownership. For 10% or greater use Schedule A-2.)  Sale of   Partnership (Less than 10% ownership. For 10% or greater use Schedule A-2.)  Sale of   Partnership (Less than 10% ownership. For 10% or greater use Schedule A-2.)  Sale of   Partnership (Less than 10% ownership. For 10% or greater use Schedule A-2.)  Sale of   Partnership (Less than 10% ownership. For 10% or greater use Schedule A-2.)  Sale of   Partnership (Less than 10% ownership. For 10% or greater use Schedule A-2.)  Sale of   Partnership (Less than 10% ownership. For 10% or greater use Schedule A-2.)  Sale of   Partnership (Less than 10% ownership. For 10% or greater use Schedule A-2.)  Sale of   Partnership (Less than 10% ownership. For 10% or greater use Schedule A-2.)  Sale of   Partnership (Less than 10% ownership. For 10% or greater use Schedule A-2.)  Sale of   Partnership (Less than 10% ownership. For 10% or greater use Schedule A-2.)  Sale of   Partnership (Less than 10% ownership. For 10% or greater use Schedule A-2.)  Sale of   Partnership (Less than 10% ownership. For 10% or greater use Schedule A-2.)  Sale of   Partnership (Less than 10% ownership. For 10% or greater use Schedule A-2.)  Sale of   Partnership (Less than 10% ownership. For 10% or greater use Schedule A-2.)  Sale of   Partnership (Less than 10% ownership. For 10% or greater use Schedule A-2.)  Sale of   Partnership (Less than 10% ownership. For 10% or greater use Schedule A-2.)  Sale of   Partnership (Less than 10% ownership. For 10% or greater use Schedule A-2.)  Sale of   Partnership (Less than 10% ownership. For 10% or greater use Schedule A-2.)  Sale of   Partnership (Less than 10% ownership. For 10% or greater use Schedule A-2.)  Sale of   Partnership (Less than 10% ownership. For 10% or greater use Schedule A-2.)  Sale of   Partnership (Less than 10% ownershi	x \$10,001 - \$100,000	[] OVER \$100,000
For self-employed use Schedule A-2.)   Partnership (Less than 10% ownership. For 10% or greater use Schedule A-2.)   Partnership (Less than 10% ownership. For 10% or greater use Schedule A-2.)   Sale of	CONSIDERATION FOR WHICH INCOME WAS RECEIVED	
Pattnership (Less than 10% ownership. For 10% or greater use Schedule A-2.)   Sale of		
Sale of	Partnership (Less than 10% ownership. For 10% or greater use	Partnership (Less than 10% ownership. For 10% or greater use
Commission or   Rental Income, list each source of \$10,000 or more   Commission or   Rental Income, list each source of \$10,000 or more   Commission or   Rental Income, list each source of \$10,000 or more   Commission or   Rental Income, list each source of \$10,000 or more   Commission or   Rental Income, list each source of \$10,000 or more   Commission or   Rental Income, list each source of \$10,000 or more   Commission or   Rental Income, list each source of \$10,000 or more   Commission or   Rental Income, list each source of \$10,000 or more   Commission or   Rental Income, list each source of \$10,000 or more   Commission or   Rental Income, list each source of \$10,000 or more   Commission or   Rental Income, list each source of \$10,000 or more   Commission or   Rental Income, list each source of \$10,000 or more   Commission or   Rental Income, list each source of \$10,000 or more   Commission or   Rental Income, list each source of \$10,000 or more   Commission or   Rental Income, list each source of \$10,000 or more   Commission or   Rental Income, list each source of \$10,000 or more   Commission or   Rental Income, list each source of \$10,000 or more   Commission or   Rental Income, list each source of \$10,000 or   Rental Income, list each source of \$10,		· · · · · · · · · · · · · · · · · · ·
Commission or Rental Income, list each source of \$10,000 or more    Commission or Rental Income, list each source of \$10,000 or more	(Real property, car, boat, etc.)	
(Describe)  (Descr	Loan repayment	Loan repayment
Other   Professional fees   Other   Other   (Describe)	Commission or Rental Income, list each source of \$10,000 or more	Commission or Rental Income, list each source of \$10,000 or more
Other   Professional fees   Other   Other   (Describe)		<u> </u>
2. LOANS RECEIVED OR OUTSTANDING DURING THE REPORTING PERIOD  You are not required to report loans from a commercial lending institution, or any indebtedness created as part of a retail installment or credit card transaction, made in the lender's regular course of business on terms available members of the public without regard to your official status. Personal loans and loans received not in a lender's regular course of business must be disclosed as follows:  NAME OF LENDER*  INTEREST RATE  TERM (Months/Years)  ADDRESS (Business Address Acceptable)  SECURITY FOR LOAN  BUSINESS ACTIVITY, IF ANY, OF LENDER  Real Property  Street address  HIGHEST BALANCE DURING REPORTING PERIOD  \$500 - \$1,000  \$10,001 - \$10,000  OVER \$100,000	·	(Describe)
*You are not required to report loans from a commercial lending institution, or any indebtedness created as part of a retail installment or credit card transaction, made in the lender's regular course of business on terms available members of the public without regard to your official status. Personal loans and loans received not in a lender's regular course of business must be disclosed as follows:  NAME OF LENDER*  INTEREST RATE  TERM (Months/Years)  ADDRESS (Business Address Acceptable)  SECURITY FOR LOAN  BUSINESS ACTIVITY, IF ANY, OF LENDER  Real Property  Street address  HIGHEST BALANCE DURING REPORTING PERIOD  \$10,001 - \$10,000  OVER \$100,000	X Other professional fees (Describe)	Other(Describe)
You are not required to report loans from a commercial lending institution, or any indebtedness created as part of a retail installment or credit card transaction, made in the lender's regular course of business on terms available members of the public without regard to your official status. Personal loans and loans received not in a lender's regular course of business must be disclosed as follows:  NAME OF LENDER*  INTEREST RATE  TERM (Months/Years)  ADDRESS (Business Address Acceptable)  SECURITY FOR LOAN  BUSINESS ACTIVITY, IF ANY, OF LENDER  Real Property  HIGHEST BALANCE DURING REPORTING PERIOD  \$500 - \$1,000  \$10,001 - \$100,000  OVER \$100,000	2. LOANS RECEIVED OR OUTSTANDING DURING THE REPORTING P	ERIOD
a retail installment or credit card transaction, made in the lender's regular course of business on terms available members of the public without regard to your official status. Personal loans and loans received not in a lender's regular course of business must be disclosed as follows:  NAME OF LENDER*  INTEREST RATE  TERM (Months/Years)	You are not required to report loans from a commerc	ial lending institution, or any indebtedness created as part of
regular course of business must be disclosed as follows:  NAME OF LENDER*  INTEREST RATE  — % None  ADDRESS (Business Address Acceptable)  SECURITY FOR LOAN  BUSINESS ACTIVITY, IF ANY, OF LENDER  — None  — Personal residence  — Real Property  — Street address  — City  — \$10,001 - \$10,000  — OVER \$100,000		
NAME OF LENDER*  INTEREST RATE  SECURITY FOR LOAN  BUSINESS ACTIVITY, IF ANY, OF LENDER  HIGHEST BALANCE DURING REPORTING PERIOD  \$500 - \$1,000  \$10,001 - \$100,000  OVER \$100,000		
### ADDRESS (Business Address Acceptable)  ###################################	regular course of business must be disclosed as follo	ows:
ADDRESS (Business Address Acceptable)  SECURITY FOR LOAN  BUSINESS ACTIVITY, IF ANY, OF LENDER  Real Property  Street address  HIGHEST BALANCE DURING REPORTING PERIOD  \$500 - \$1,000  \$10,001 - \$10,000  OVER \$100,000	NAME OF LENDER*	INTEREST RATE TERM (Months/Years)
ADDRESS (Business Address Acceptable)  SECURITY FOR LOAN  BUSINESS ACTIVITY, IF ANY, OF LENDER  Real Property  Street address  HIGHEST BALANCE DURING REPORTING PERIOD  \$500 - \$1,000  \$1,001 - \$10,000  OVER \$100,000		
SECURITY FOR LOAN  SUSINESS ACTIVITY, IF ANY, OF LENDER    None	DDRESS (Business Address Acceptable)	%
Real Property   Street address	, ,	SECURITY FOR LOAN
Street address   Stre	BUSINESS ACTIVITY, IF ANY, OF LENDER	☐ None ☐ Personal residence
Street address   Stre		□ Post Possets
\$500 - \$1,000 City \$1,001 - \$10,000  \$10,001 - \$100,000  OVER \$100,000	HIGHEST BALANCE DURING REPORTING PERIOD	Street address
\$1,001 - \$10,000		
Guarantor   Guarantor   Other   Othe		City
OVER \$100,000	•	Guarantor
,	[] O∧EK ₱100°000	
		(= 330.00)

#### Assessment Appeals Board City and County of San Francisco (415) 554-6778 Fax (415) 554-6775



#### City Hall, Room 405 1 Dr. Carlton B. Goodlett Place San Francisco, CA 94102-4697

Revised July 2013

Complete and return this original Application to the Assessment Appeals Board
Application for Appointment to: <u>Board 1</u> or Board 1 Alternate (Please circle one) <u>Board 2</u> or Board 2 Alternate Board 3 or Board 3 Alternate
Enter your name, mailing address and daylime telephone number in the spaces provided. Because this form is a document avail for public review, you may list your business/office address, telephone number and e-mail address in lieu of your home address of other personal contact information.
Do you authorize release of your private/personal information?
Name: Yosef Tahbazof Home Address:
City: San Francisco State: Zlp code:
Business Address: 4742 Mission Street City: San Francisco State: CA Zip Code: 94112
Home Phone: Work Phone: Fax #:
Pager #: E-Mail Address:yosef@tahbazoflaw.com
Are you a United States citizen, or a resident alien who is eligible for and has applied for citizenship? 🗵 Yes 🗌 N
Have you ever been convicted of a felony in this state, or convicted of any offense which, if committed in this state, would be a felony? Yes No  (If yes, please altach a statement describing the offense(s) for which you have been convicted, the date of the conviction(s), and the court(s) that convicted you.)
Pursuant to Ordinance No. 393-98 the following qualifications are required:
A person shall not be eligible for nomination for membership on an assessment appeals board unless he or she has a minimum of five years' professional experience in this state as one of the following: (1) certified public accountant or public accountant; (2) licensed real estate broker; (3) attorney; or (4) property appraiser accredited by nationally recognized professional organization, or property appraiser certified by either the Office of Real Estate Appraiser or by the State Board of Equalization. Documentation of qualifying experience must be submitted with this application form. This requirement does not apply to incumbent board members nominated for appointment to their same seats.
• •
Please state your qualifications: Attorney specializing in real estate.  I've been a commissioner of the AAB for the past 6 years.
Please state your business and/or professional experience: Attorney specializing in real estate.
Occupation: Law Education: BS, JD
Civic Activities: Assessment Appeals Board.
Ethnicity (optional): Sex (optional): M F
Other Personal Information (optional)
Would you be able to attend Day Meetings?   Yes  No Evening meetings?  Yes  No How many days a week would you be available for hearings?  As needed How many evenings a week?  As needed How many evenings a week?  No No
Appearance before the RULES COMMITTEE Is a requirement before any appointment can be made.  Please Note: Your application will be retained for one year.
Date: 9/17/19 Applicant's Signature:
For Office Use Only: Appointed to Board #: Seat #: Term Expires:

# CALIFORNIA FORM 700 FAIR POLITICAL PRACTICES COMMISSION A PUBLIC DOCUMENT

## STATEMENT OF ECONOMIC INTERESTS COVER PAGE

Date Initial Filing Received Official Use Only

> E-Filed 03/28/2019 11:07:10

Filing ID:

178520439 Please type or print in ink. NAME OF FILER (LAST) Tahbazof, Yosef 1. Office, Agency, or Court Agency Name (Do not use acronyms) City and County of San Francisco Division, Board, Department, District, if applicable Your Position Assessment Appeals Board Member ▶ If filing for multiple positions, list below or on an attachment. (Do not use acronyms) Agency: Position: 2. Jurisdiction of Office (Check at least one box) x State Judge or Court Commissioner (Statewide Jurisdiction) X County of San Francisco Multi-County . San Francisco X City of . Other . 3. Type of Statement (Check at least one box) Leaving Office: Date Left \_\_\_\_\_/\_ X Annual: The period covered is January 1, 2018, through December 31, 2018 (Check one circle) -or-O The period covered is January 1, 2018, through the date The period covered is \_ December 31, 2018 leaving office. O The period covered is \_\_\_\_\_\_, through the date Assuming Office: Date assumed \_\_ of leaving office. Candidate: Date of Election\_ and office sought, if different than Part 1: 4. Schedule Summary (must complete) Schedules attached Schedule A-1 - Investments - schedule attached Schedule C - Income, Loans, & Business Positions - schedule attached X Schedule A-2 - Investments - schedule attached Schedule D - Income - Gifts - schedule attached X Schedule B - Real Property - schedule attached Schedule E - Income - Gifts - Travel Payments - schedule attached -or-■ None - No reportable interests on any schedule 5. Verification MAILING ADDRESS CITY STATE ZIP CODE STREET (Business or Agency Address Recommended - Public Document) San Francisco DAYTIME TELEPHONE NUMBER E-MAIL ADDRESS I have used all reasonable diligence in preparing this statement. I have reviewed this statement and to the best of my knowledge the information contained herein and in any attached schedules is true and complete. I acknowledge this is a public document. I certify under penalty of perjury under the laws of the State of California that the foregoing is true and correct. Signature Yosef Tahbazof Date Signed \_03/28/2019 (File the originally signed paper statement with your filing official.) (month, day, year)

#### SCHEDULE A-2 Investments, Income, and Assets of Business Entities/Trusts

CALIFORNIA FORM 700
FAIR POLITICAL PRACTICES COMMISSION Name
Tahbazof, Yosef

► 1. BUSINESS ENTITY OR TRUST	▶ 1. BUSINESS ENTITY OR TRUST
SST Investments, LLC	Tahbazof Law Firm, LLP
Name	Name
San Francisco, CA 94103 Address (Business Address Acceptable)	San Francisco, CA 94103 Address (Business Address Acceptable)
Check one	Check one
☐ Trust, go to 2	☐ Trust, go to 2 ☑ Business Entity, complete the box, then go to 2
GENERAL DESCRIPTION OF THIS BUSINESS	GENERAL DESCRIPTION OF THIS BUSINESS
Real estate development & investment	Legal services
FAIR MARKET VALUE IF APPLICABLE, LIST DATE:	FAIR MARKET VALUE IF APPLICABLE, LIST DATE:
\$2,000 - \$10,000	\$1,999 \$2,000 - \$10,000
\$10,001 - \$100,000 . ACQUIRED DISPOSED \$100,001 - \$1,000,000	区 \$10,001 - \$100,000 ACQUIRED DISPOSED
	Over \$1,000,000
NATURE OF INVESTMENT	NATURE OF INVESTMENT
Partnership. Sole Proprietorship X LLC Other	Partnership Sole Proprietorship X LLP Other
YOUR BUSINESS POSITION	YOUR BUSINESS POSITION Partner
▶ 2. IDENTIFY THE GROSS INCOME RECEIVED (INCLUDE YOUR PRO RATA SHARE OF THE GROSS INCOME <u>TO</u> THE ENTITY/TRUST)	➤ 2. IDENTIFY THE GROSS INCOME RECEIVED (INCLUDE YOUR PRO RATA SHARE OF THE GROSS INCOME TO THE ENTITY/TRUST)
□ \$0 - \$499	□ \$0 - \$499
\$500 - \$1,000 OVER \$100,000 \$1,001 - \$10,000	Ston - \$1,000 OVER \$100,000 OVER \$100,000
➤ 3. LIST THE NAME OF EACH REPORTABLE SINGLE SOURCE OF	➤ 3. LIST THE NAME OF EACH REPORTABLE SINGLE SOURCE OF
INCOME OF \$10,000 OR MORE (Attach a separate sheet if necessary.)  X None or Names listed below	INCOME OF \$10,000 OR MORE (Attach a separate sheet if necessary.)  None or Names listed below
-	
▶ 4. INVESTMENTS AND INTERESTS IN REAL PROPERTY HELD OR LEASED BY THE BUSINESS ENTITY OR TRUST	➤ 4. INVESTMENTS AND INTERESTS IN REAL PROPERTY HELD OR LEASED BY THE BUSINESS ENTITY OR TRUST
Check one box:	Check one box:
NVESTMENT X REAL PROPERTY	INVESTMENT REAL PROPERTY
Name of Business Entity, if Investment, <u>or</u> Assessor's Parcel Number or Street Address of Real Property	Name of Business Entity, if Investment, <u>or</u> Assessor's Parcel Number or Street Address of Real Property
San Jose	Description of Business Activity or
Description of Business Activity <u>or</u> City or Other Precise Location of Real Property	City or Other Precise Location of Real Property
FAIR MARKET VALUE IF APPLICABLE, LIST DATE:	FAIR MARKET VALUE IF APPLICABLE, LIST DATE:
\$2,000 - \$10,000 \$10,001 - \$100,000	\$2,000 - \$10,000 \$10,001 - \$100,000 \$10,001 - \$100,000
\$100,001 - \$1,000,000 ACQUIRED DISPOSED	\$100,001 - \$1,000,000 ACQUIRED DISPOSED
X Over \$1,000,000	Over \$1,000,000
NATURE OF INTEREST	NATURE OF INTEREST
X Property Ownership/Deed of Trust Stock Partnership	Property Ownership/Deed of Trust Stock Partnership
Leasehold Other	Leasehold Other
X Check box if additional schedules reporting investments or real property are attached	Check box if additional schedules reporting investments or real property are attached

## **SCHEDULE A-2** Investments, Income, and Assets of Business Entities/Trusts (Ownership Interest is 10% or Greater)

CALIFOR	NIA FOR	n 7	00
FAIR POLITICA	AL PRACTICE	ES COMMI	SSION
Name			
Tahbazof,	Yosef	-	· · · · · · · · · · · · · · · · · · ·

1. BUSINESS ENTITY OR TRUST	➤ 1. BUSINESS ENTITY OR TRUST
SYTS Investments, LLC	
Name .	Name
San Francisco, CA 94103 Address (Business Address Acceptable)	Address (Business Address Acceptable)
Check one	Check one
☐ Trust, go to 2 ☑ Business Entity, complete the box, then go to 2	☐ Trust, go to 2 ☐ Business Entity, complete the box, then go to 2
GENERAL DESCRIPTION OF THIS BUSINESS	GENERAL DESCRIPTION OF THIS BUSINESS
Real Estate Development & Management	
FAIR MARKET VALUE IF APPLICABLE, LIST DATE:	FAIR MARKET VALUE IF APPLICABLE, LIST DATE:
\$0 - \$1,999 \$2,000 - \$10,000	\$0 - \$1,999 \$2,000 - \$10,000
\$10,001 - \$100,000 ACQUIRED DISPOSED	\$10,001 - \$100,000 ACQUIRED DISPOSED
\$100,001 - \$1,000,000   X Over \$1,000,000	\$100,001 - \$1,000,000 Over \$1,000,000
NATURE OF INVESTMENT	NATURE OF INVESTMENT
Partnership Sole Proprietorship X LLC	Partnership Sole Proprietorship Cother
YOUR BUSINESS POSITION Member; Attorney	YOUR BUSINESS POSITION
➤ 2. IDENTIFY THE GROSS INCOME RECEIVED (INCLUDE YOUR PRO RATA SHARE OF THE GROSS INCOME <u>TO</u> THE ENTITY/TRUST)	➤ 2. IDENTIFY THE GROSS INCOME RECEIVED (INCLUDE YOUR PRO RATA SHARE OF THE GROSS INCOME TO THE ENTITY/TRUST)
\$0 - \$499	\$0 - \$499 \$10,001 - \$100,000
S500 - \$1,000 X OVER \$100,000	5500 - \$1,000 OVER \$100,000
LJ \$1,001 - \$10,000	
3. LIST THE NAME OF EACH REPORTABLE SINGLE SOURCE OF INCOME OF \$10,000 OR MORE (Attach a separate sheet if necessary.)      None or Names listed below	➤ 3. LIST THE NAME OF EACH REPORTABLE SINGLE SOURCE OF INCOME OF \$10,000 OR MORE (Attach a separate sheet if necessary.)  None or Names listed below
IN THE INTERPOLATION	Trong of Author listed scient
▶ 4. INVESTMENTS AND INTERESTS IN REAL PROPERTY HELD OR LEASED BY THE BUSINESS ENTITY OR TRUST	▶ 4. INVESTMENTS AND INTERESTS IN REAL PROPERTY HELD OR LEASED BY THE BUSINESS ENTITY OR TRUST
Check one box:	Check one box:
☐ INVESTMENT X REAL PROPERTY	☐ INVESTMENT ☐ REAL PROPERTY
Name of Business Entity, if Investment, or	Name of Business Entity, if Investment, or
Assessor's Parcel Number or Street Address of Real Property	Assessor's Parcel Number or Street Address of Real Property
San Francisco	Developing of Division Asia in
Description of Business Activity <u>or</u> City or Other Precise Location of Real Property	Description of Business Activity or City or Other Precise Location of Real Property
FAIR MARKET VALUE IF APPLICABLE, LIST DATE:	FAIR MARKET VALUE IF APPLICABLE, LIST DATE:
\$2,000 - \$10,000	\$2,000 - \$10,000
\$10,001 - \$100,000	\$10,001 - \$100,000
\$100,001 - \$1,000,000 ACQUIRED DISPOSED  X Over \$1,000,000	\$100,001 - \$1,000,000 ACQUIRED DISPOSED  Over \$1,000,000 .
NATI DE OF INTEDEST	MATI DE DE INTEDECT
NATURE OF INTEREST  X Property Ownership/Deed of Trust  Stock  Partnership	NATURE OF INTEREST  Property Ownership/Deed of Trust  Stock  Partnership
Leasehold Other	Leasehold Other
X Check box if additional schedules reporting investments or real property are attached	Check box if additional schedules reporting investments or real property are attached

#### SCHEDULE A-2 Investments, Income, and Assets of Business Entities/Trusts

CALIFOR	NIA FO	RM	70	
FAIR POLITICA Name	AL PRACT	ICES CO	MMISS	ION
Name				
Tahbazof,	Yosef			

▶ 1. BUSINESS ENTITY OR TRUST	► 1. BUSINESS ENTITY OR TRUST
SST Investments, LLC(CONTINUATION)	
Name ·	Name
Address (Business Address Acceptable)	Address (Business Address Acceptable)
Check one	Check one
☐ Trust, go to 2 ☐ Business Entity, complete the box, then go to 2	☐ Trust, go to 2 ☐ Business Entity, complete the box, then go to 2
GENERAL DESCRIPTION OF THIS BUSINESS	GENERAL DESCRIPTION OF THIS BUSINESS
FAIR MARKET VALUE IF APPLICABLE, LIST DATE:	FAIR MARKET VALUE IF APPLICABLE, LIST DATE:
□ \$0 - \$1 000	0 0 0 0 0 0 0 0 0 0 0 0 0 0 0 0 0 0 0 0
\$2,000 - \$10,000 <u>//18</u> / <u>18</u>	\$2,000 - \$10,000
\$\big \$ \$10,001 - \\$100,000 ACQUIRED DISPOSED \$\big \$ \$100,001 - \\$1,000,000	\$10,001 - \$100,000 ACQUIRED DISPOSED \$1,000,000
Over \$1,000,000	Over \$1,000,000
NATURE OF INVESTMENT	NATURE OF INVESTMENT
Partnership Sole Proprietorship Other	Partnership. Sole Proprietorship Other
YOUR BUSINESS POSITION	YOUR BUSINESS POSITION
► 2. IDENTIFY THE GROSS INCOME RECEIVED (INCLUDE YOUR PRO RATA SHARE OF THE GROSS INCOME TO THE ENTITY/TRUST)	➤ 2. IDENTIFY THE GROSS INCOME RECEIVED (INCLUDE YOUR PRO RATA SHARE OF THE GROSS INCOME TO THE ENTITY/TRUST)
☐ \$0 - \$499 ☐ \$10,001 - \$100,000	☐ \$0 - \$499 ☐ \$10,001 - \$100,000
\$500 - \$1,000 OVER \$100,000	S500 - \$1,000 OVER \$100,000
\$1,001 - \$10,000	\$1,001 - \$10,000
3. LIST THE NAME OF EACH REPORTABLE SINGLE SOURCE OF INCOME OF \$10,000 OR MORE (Attach a separate sheet if necessary.)      None or Names listed below	➤ 3. LIST THE NAME OF EACH REPORTABLE SINGLE SOURCE OF INCOME OF \$10,000 OR MORE (Attach a separate sheet if necessary.)  None or Names listed below
	Names listed below
▶ 4. INVESTMENTS AND INTERESTS IN REAL PROPERTY HELD OR LEASED BY THE BUSINESS ENTITY OR TRUST	► 4. INVESTMENTS AND INTERESTS IN REAL PROPERTY HELD OR LEASED BY THE BUSINESS ENTITY OR TRUST
Check one box:	Check one box:
☐ INVESTMENT X REAL PROPERTY	☐ INVESTMENT ☐ REAL PROPERTY
Name of Business Entity, if Investment, or	Name of Business Entity, if Investment, or
Assessor's Parcel Number or Street Address of Real Property	Assessor's Parcel Number or Street Address of Real Property
San Francisco	
Description of Business Activity <u>or</u> City or Other Precise Location of Real Property	Description of Business Activity <u>or</u> City or Other Precise Location of Real Property
FAIR MARKET VALUE IF APPLICABLE, LIST DATE:	FAIR MARKET VALUE IF APPLICABLE, LIST DATE:
\$2,000 - \$10,000	\$2,000 - \$10,000
\$10,001 - \$100,000	\$10,001 - \$100,000
\$100,001 - \$1,000,000 ACQUIRED DISPOSED   X  Over \$1,000,000	\$1,000,001 - \$1,000,000 ACQUIRED DISPOSED  Over \$1,000,000
NATURE OF INTEREST  X Property Ownership/Deed of Trust Stock Partnership	NATURE OF INTEREST Property Ownership/Deed of Trust Stock Partnership
Leasehold Other	Leasehold Other
X Check box if additional schedules reporting investments or real property	Check box if additional schedules reporting investments or real property
are attached	are attached

#### SCHEDULE A-2 Investments, Income, and Assets of Business Entities/Trusts

CALIFORNIA FO	<b>70</b>	
Name		
Tahbazof, Yosef	 	

► 1. BUSINESS ENTITY OR TRUST	▶ 1. BUSINESS ENTITY OR TRUST
SST Investments, LLC(CONTINUATION)	
Name	Name
Address (Business Address Acceptable)	Address (Business Address Acceptable)
Check one  Trust, go to 2  Business Entity, complete the box, then go to 2	Check one ☐ Trust, go to 2 ☐ Business Entity, complete the box, then go to 2
GENERAL DESCRIPTION OF THIS BUSINESS	GENERAL DESCRIPTION OF THIS BUSINESS
FAIR MARKET VALUE IF APPLICABLE, LIST DATE:	
\$0 - \$1,999	\$0 - \$1,999
\$2,000 - \$10,000	\$2,000 - \$10,000
\$100,001 - \$1,000,000	\$100,001 - \$1,000,000
Over \$1,000,000	Over \$1,000,000
NATURE OF INVESTMENT Partnership Sole Proprietorship	NATURE OF INVESTMENT Partnership Sole Proprietorship
YOUR BUSINESS POSITION	YOUR BUSINESS POSITION
➤ 2. IDENTIFY THE GROSS INCOME RECEIVED (INCLUDE YOUR PRO RATA	> 2. IDENTIFY THE GROSS INCOME RECEIVED (INCLUDE YOUR PRO RATA
SHARE OF THE GROSS INCOME TO THE ENTITY/TRUST)	SHARE OF THE GROSS INCOME TO THE ENTITY/TRUST)
\$0 - \$499 \$10,001 - \$100,000	\$10,001 - \$100,000
☐ \$500 - \$1,000 ☐ OVER \$100,000 ☐ \$1,001 - \$10,000	│
➤ 3. LIST THE NAME OF EACH REPORTABLE SINGLE SOURCE OF	➤ 3. LIST THE NAME OF EACH REPORTABLE SINGLE SOURCE OF
INCOME OF \$10,000 OR MORE (Attach a separate sheet if necessary.).  None or Names listed below	INCOME OF \$10,000 OR MORE (Attach a separate sheet if necessary.)  None or Names listed below
Notice of Names isted below	Notice of     Matties listed petow
,	·
► 4. INVESTMENTS AND INTERESTS IN REAL PROPERTY HELD OR LEASED BY THE BUSINESS ENTITY OR TRUST	► 4. INVESTMENTS AND INTERESTS IN REAL PROPERTY HELD OR LEASED BY THE BUSINESS ENTITY OR TRUST
Check one box:	Check one box:
☐ INVESTMENT X REAL PROPERTY	☐ INVEST,MENT ☐ REAL PROPERTY
Name of Business Entity, if Investment, or Assessor's Parcel Number or Street Address of Real Property	Name of Business Entity, if Investment, or Assessor's Parcel Number or Street Address of Real Property
San Francisco	Assessor's Parcel Number of Street Address of Real Property
Description of Business Activity or	Description of Business Activity or
City or Other Precise Location of Real Property	City or Other Precise Location of Real Property
FAIR MARKET VALUE IF APPLICABLE, LIST DATE:	FAIR MARKET VALUE IF APPLICABLE, LIST DATE:
\$2,000 - \$10,000 \$10,001 - \$100,000	\$2,000 - \$10,000 \$10,001 - \$100,000 \$10,001 - \$100,000
\$1,000,001 - \$1,000,000 ACQUIRED DISPOSED  X Over \$1,000,000	\$1,000,001 - \$1,000,000 ACQUIRED DISPOSED Over \$1,000,000
·	
NATURE OF INTEREST    X   Property Ownership/Deed of Trust	│ NATURE OF INTEREST │
Leasehold Yrs. remaining Other Other	Leasehold Other
Check box if additional schedules reporting investments or real property are attached	Check box if additional schedules reporting investments or real property.
	I I

### **SCHEDULE A-2** Investments, Income, and Assets of Business Entities/Trusts (Ownership Interest is 10% or Greater)

CALIFORNIA FORM	700
FAIR POLITICAL PRACTICES CON	MISSION
Name	
Tahbazof, Yosef	

SST Investments, LLC(CONTINUATION)	
Name .	Name
Address (Business Address Acceptable)	Address (Business Address Acceptable)
Check one  Trust, go to 2  Business Entity, complete the box, then go to 2	Check one    Check one   Business Entity, complete the box, then go to
I must, go to 2 I business Emily, complete the box, their go to 2	Indist, go to 2 Business Entity, complete the box, then go to
GENERAL DESCRIPTION OF THIS BUSINESS	GENERAL DESCRIPTION OF THIS BUSINESS
FAIR MARKET VALUE . IF APPLICABLE, LIST DATE:	FAIR MARKET VALUE IF APPLICABLE, LIST DATE:
\$0 - \$1,999 \$2,000 - \$40,000 / /18 / /18	1
\$2,000 - \$10,000	\$2,000 - \$10,000
\$100,001 - \$1,000,000	\$100,001 - \$1,000,000
Over \$1,000,000	Over \$1,000,000
NATURE OF INVESTMENT  Partnership  Sole Proprietorship	NATURE OF INVESTMENT Partnership Sole Proprietorship
Other  OUR BUSINESS POSITION	YOUR BUSINESS POSITION
2. IDENTIFY THE GROSS INCOME RECEIVED (INCLUDE YOUR PRO RAT SHARE OF THE GROSS INCOME TO THE ENTITY/TRUST)	A > 2. IDENTIFY THE GROSS INCOME RECEIVED (INCLUDE YOUR PRO R. SHARE OF THE GROSS INCOME TO THE ENTITY/TRUST)
☐ \$10,001 - \$100,000	\$0 - \$499 \$10,001 - \$100,000
\$500 - \$1,000 OVER \$100,000	S500 - \$1,000 OVER \$100,000
\$1,001 - \$10,000 ·	\$1,001 - \$10,000
3. LIST THE NAME OF EACH REPORTABLE SINGLE SOURCE OF INCOME OF \$10,000 OR MORE (Attach a separate sheet if necessary.)	➤ 3. LIST THE NAME OF EACH REPORTABLE SINGLE SOURCE OF INCOME OF \$10,000 OR MORE (Attach a separate sheet if necessary.)
None or Names listed below	None or Names listed below
A INVESTMENTS AND INTEDESTS IN DEAL DEADEDTY HE D. OD	A INVESTMENTS AND INTERESTS IN REAL PROPERTY HELD OR
4. INVESTMENTS AND INTERESTS IN REAL PROPERTY HELD OR LEASED BY THE BUSINESS ENTITY OR TRUST	► 4. INVESTMENTS AND INTERESTS IN REAL PROPERTY HELD OR LEASED BY THE BUSINESS ENTITY OR TRUST
LEASED BY THE BUSINESS ENTITY OR TRUST	► 4. INVESTMENTS AND INTERESTS IN REAL PROPERTY HELD OR LEASED BY THE BUSINESS ENTITY OR TRUST  Check one box:
LEASED BY THE BUSINESS ENTITY OR TRUST	LEASED BY THE BUSINESS ENTITY OR TRUST
LEASED BY THE BUSINESS ENTITY OR TRUST Check one box:	LEASED BY THE BUSINESS ENTITY OR TRUST  Check one box:
LEASED BY THE BUSINESS ENTITY OR TRUST  Check one box:  INVESTMENT  REAL PROPERTY  Name of Business Entity, if Investment, or	LEASED BY THE BUSINESS ENTITY OR TRUST  Check one box:  INVESTMENT REAL PROPERTY  Name of Business Entity, if Investment, or
Check one box:  INVESTMENT  REAL PROPERTY  Name of Business Entity, if Investment, or Assessor's Parcel Number or Street Address of Real Property	LEASED BY THE BUSINESS ENTITY OR TRUST  Check one box:  INVESTMENT REAL PROPERTY
LEASED BY THE BUSINESS ENTITY OR TRUST  Check one box:  INVESTMENT  REAL PROPERTY  Name of Business Entity, if Investment, or Assessor's Parcel Number or Street Address of Real Property  San Francisco	LEASED BY THE BUSINESS ENTITY OR TRUST  Check one box:  INVESTMENT REAL PROPERTY  Name of Business Entity, if Investment, or Assessor's Parcel Number or Street Address of Real Property
LEASED BY THE BUSINESS ENTITY OR TRUST  Check one box:  INVESTMENT  REAL PROPERTY  Name of Business Entity, if Investment, or Assessor's Parcel Number or Street Address of Real Property	LEASED BY THE BUSINESS ENTITY OR TRUST  Check one box:  INVESTMENT REAL PROPERTY  Name of Business Entity, if Investment, or
LEASED BY THE BUSINESS ENTITY OR TRUST  Check one box:  INVESTMENT  REAL PROPERTY  Name of Business Entity, if investment, or Assessor's Parcel Number or Street Address of Real Property  San Francisco  Description of Business Activity or	LEASED BY THE BUSINESS ENTITY OR TRUST  Check one box:  INVESTMENT REAL PROPERTY  Name of Business Entity, if Investment, or Assessor's Parcel Number or Street Address of Real Property  Description of Business Activity or
LEASED BY THE BUSINESS ENTITY OR TRUST  Check one box:  INVESTMENT  REAL PROPERTY  Name of Business Entity, if investment, or Assessor's Parcel Number or Street Address of Real Property  San Francisco  Description of Business Activity or City or Other Precise Location of Real Property  FAIR MARKET VALUE  \$2,000 - \$10,000	LEASED BY THE BUSINESS ENTITY OR TRUST  Check one box:  ☐ INVESTMENT ☐ REAL PROPERTY  Name of Business Entity, if Investment, or Assessor's Parcel Number or Street Address of Real Property  Description of Business Activity or City or Other Precise Location of Real Property  FAIR MARKET VALUE ☐ IF APPLICABLE, LIST DATE: ☐ \$2,000 - \$10,000
LEASED BY THE BUSINESS ENTITY OR TRUST  Check one box:  INVESTMENT  REAL PROPERTY  Name of Business Entity, if Investment, or Assessor's Parcel Number or Street Address of Real Property  San Francisco  Description of Business Activity or City or Other Precise Location of Real Property  FAIR MARKET VALUE  \$2,000 - \$10,000  \$10,001 - \$100,000	LEASED BY THE BUSINESS ENTITY OR TRUST  Check one box:  ☐ INVESTMENT ☐ REAL PROPERTY  Name of Business Entity, if Investment, or Assessor's Parcel Number or Street Address of Real Property  Description of Business Activity or City or Other Precise Location of Real Property  FAIR MARKET VALUE ☐ \$2,000 - \$10,000 ☐ \$10,001 - \$100,000 ☐ \$10,001 - \$100,000 ☐ \$10,001 - \$100,000 ☐ \$10,001 - \$100,000 ☐ \$10,000
LEASED BY THE BUSINESS ENTITY OR TRUST  Check one box:  INVESTMENT  REAL PROPERTY  Name of Business Entity, if Investment, or Assessor's Parcel Number or Street Address of Real Property  Gan Francisco  Description of Business Activity or City or Other Precise Location of Real Property  FAIR MARKET VALUE  \$2,000 - \$10,000  \$10,001 - \$100,000  \$100,001 - \$1,000,000  ACQUIRED  DISPOSED	LEASED BY THE BUSINESS ENTITY OR TRUST  Check one box:  ☐ INVESTMENT ☐ REAL PROPERTY  Name of Business Entity, if Investment, or Assessor's Parcel Number or Street Address of Real Property  Description of Business Activity or City or Other Precise Location of Real Property  FAIR MARKET VALUE ☐ IF APPLICABLE, LIST DATE: ☐ \$2,000 - \$10,000
LEASED BY THE BUSINESS ENTITY OR TRUST  Check one box:  INVESTMENT  REAL PROPERTY  Name of Business Entity, if Investment, or Assessor's Parcel Number or Street Address of Real Property  Gan Francisco  Description of Business Activity or City or Other Precise Location of Real Property  FAIR MARKET VALUE  \$2,000 - \$10,000  \$10,001 - \$100,000  \$100,001 - \$1,000,000  ACQUIRED  DISPOSED  Over \$1,000,000	Check one box:  INVESTMENT REAL PROPERTY  Name of Business Entity, if Investment, or Assessor's Parcel Number or Street Address of Real Property  Description of Business Activity or City or Other Precise Location of Real Property  FAIR MARKET VALUE IF APPLICABLE, LIST DATE: \$2,000 - \$10,000 \$10,001 - \$100,000 \$100,001 - \$1,000,000 ACQUIRED DISPOSED Over \$1,000,000
LEASED BY THE BUSINESS ENTITY OR TRUST  Check one box:  INVESTMENT  REAL PROPERTY  Name of Business Entity, if Investment, or Assessor's Parcel Number or Street Address of Real Property  Ban Francisco  Description of Business Activity or City or Other Precise Location of Real Property  FAIR MARKET VALUE  \$2,000 - \$10,000  \$10,001 - \$100,000  \$100,001 - \$1,000,000  ACQUIRED  DISPOSED	LEASED BY THE BUSINESS ENTITY OR TRUST  Check one box:  ☐ INVESTMENT ☐ REAL PROPERTY  Name of Business Entity, if Investment, or Assessor's Parcel Number or Street Address of Real Property  Description of Business Activity or City or Other Precise Location of Real Property  FAIR MARKET VALUE ☐ \$2,000 - \$10,000 ☐ \$10,001 - \$100,000 ☐ \$10,001 - \$1,000,000 ☐ \$100,001 - \$1,000,000 ☐ \$100,001 - \$1,000,000 ☐ \$100,001 - \$1,000,000 ☐ \$100,000
LEASED BY THE BUSINESS ENTITY OR TRUST  Check one box:  INVESTMENT  REAL PROPERTY  Name of Business Entity, if investment, or Assessor's Parcel Number or Street Address of Real Property  San Francisco  Description of Business Activity or City or Other Precise Location of Real Property  FAIR MARKET VALUE  \$2,000 - \$10,000  \$10,001 - \$100,000  \$10,001 - \$1,000,000  ACQUIRED  DISPOSED  NATURE OF INTEREST  Property Ownership/Deed of Trust  Stock  Partnership	Check one box:  INVESTMENT REAL PROPERTY  Name of Business Entity, if Investment, or Assessor's Parcel Number or Street Address of Real Property  Description of Business Activity or City or Other Precise Location of Real Property  FAIR MARKET VALUE IF APPLICABLE, LIST DATE: \$2,000 - \$10,000 \$10,001 - \$1,000 \$100,001 - \$1,000,000 \$100,001 - \$1,000,000 Over \$1,000,000  NATURE OF INTEREST Property Ownership/Deed of Trust Stock Partnership
LEASED BY THE BUSINESS ENTITY OR TRUST  Check one box:  INVESTMENT  REAL PROPERTY  Name of Business Entity, if Investment, or Assessor's Parcel Number or Street Address of Real Property  San Francisco  Description of Business Activity or City or Other Precise Location of Real Property  FAIR MARKET VALUE  \$2,000 - \$10,000  \$10,001 - \$10,000  \$10,001 - \$1,000,000  ACQUIRED  DISPOSED  NATURE OF INTEREST	Check one box:  INVESTMENT REAL PROPERTY  Name of Business Entity, if Investment, or Assessor's Parcel Number or Street Address of Real Property  Description of Business Activity or City or Other Precise Location of Real Property  FAIR MARKET VALUE IF APPLICABLE, LIST DATE: \$2,000 - \$10,000 \$10,001 - \$100,000 \$10,001 - \$1,000,000 Over \$1,000,000 NATURE OF INTEREST

### **SCHEDULE A-2** Investments, Income, and Assets of Business Entities/Trusts (Ownership Interest is 10% or Greater)

CALIFORNIA FORM 70	
FAIR POLITICAL PRACTICES COMMISSION Name	M.
Tahbazof, Yosef	

▶ 1. BUSINESS ENTITY OR TRUST	➤ 1, BUSINESS ENTITY OR TRUST
SST Investments, LLC(CONTINUATION)	
Name .	Name ·
Address (Business Address Acceptable)	Address (Business Address Acceptable)
Check one  Trust, go to 2  Business Entity, complete the box, then go to 2	Check one  ☐ Trust, go to 2 ☐ Business Entity, complete the box, then go to 2
Indist, go to 2 Dusiness Entity, complete the box, then go to 2	index, go to 2 industriess Entity, complete the box, their go to 2
GENERAL DESCRIPTION OF THIS BUSINESS	GENERAL DESCRIPTION OF THIS BUSINESS
FAIR MARKET VALUE IF APPLICABLE, LIST DATE:	FAIR MARKET VALUE IF APPLICABLE, LIST DATE:
\$0 - \$1,999 \$2,000 - \$10,000 1,2000 - \$10,000	\$\begin{align*} \begin{align*} \begi
\$2,000 - \$10,000	\$2,000 - \$10,000 - 10,000   10   10   10   10   10   10
\$100,001 - \$1,000,000	\$100,001 - \$1,000,000
Over \$1,000,000	Over \$1,000,000
NATURE OF INVESTMENT  Partnership Sole Proprietorship	NATURE OF INVESTMENT Partnership Sole Proprietorship
Other	. Other
YOUR BUSINESS POSITION	YOUR BUSINESS POSITION
▶ 2. IDENTIFY THE GROSS INCOME RECEIVED (INCLUDE YOUR PRO RATA SHARE OF THE GROSS INCOME TO THE ENTITY/TRUST)	▶ 2. IDENTIFY THE GROSS INCOME RECEIVED (INCLUDE YOUR PRO RATA SHARE OF THE GROSS INCOME TO THE ENTITY/TRUST)
\$0 - \$499 \$10,001 - \$100,000	\$0 - \$499 \$10,001 - \$100,000
\$500 - \$1,000 OVER \$100,000	\$500 - \$1,000 OVER \$100,000
S1,001 - \$10,000	\$1,001 - \$10,000
➤ 3. LIST THE NAME OF EACH REPORTABLE SINGLE SOURCE OF INCOME OF \$10,000 OR MORE (Attach a separate sheet if necessary.)	➤ 3. LIST THE NAME OF EACH REPORTABLE SINGLE SOURCE OF INCOME OF \$10,000 OR MORE (Attach a separate sheet if necessary.)
None or Names listed below	None or Names listed below
-	
·	
► 4. INVESTMENTS AND INTERESTS IN REAL PROPERTY HELD OR	► 4. INVESTMENTS AND INTERESTS IN REAL PROPERTY HELD OR
LEASED BY THE BUSINESS ENTITY OR TRUST Check one box:	LEASED BY THE BUSINESS ENTITY OR TRUST Check one box:
X INVESTMENT   REAL PROPERTY	INVESTMENT REAL PROPERTY
480 Potrero  Name of Business Entity, if Investment, <u>ο</u> Γ	Name of Business Entity, if Investment, or
Assessor's Parcel Number or Street Address of Real Property	Assessor's Parcel Number or Street Address of Real Property
San Francisco  Description of Business Activity or	Description of Business Artifity or
City or Other Precise Location of Real Property	Description of Business Activity or City or Other Precise Location of Real Property
FAIR MARKET VALUE IF APPLICABLE, LIST DATE:	FAIR MARKET VALUE IF APPLICABLE, LIST DATE:
\$2,000 - \$10,000 \$10,001 - \$100,000 \$10,001 - \$100,000	\$2,000 - \$10,000
\$10,001 - \$100,000	\$10,001 - \$100,000
X Over \$1,000,000	Over \$1,000,000
NATURE OF INTEREST	NATURE OF INTEREST
X Property Ownership/Deed of Trust Stock Partnership	☐ Property Ownership/Deed of Trust ☐ Stock ☐ Partnership
Leasehold Other	Leasehold Other
Check box if additional schedules reporting investments or real property	Check box if additional schedules reporting investments or real property
are attached	are attached

#### SCHEDULE A-2 Investments, Income, and Assets of Business Entities/Trusts

700
CALIFORNIA FORM 700
FAIR POLITICAL PRACTICES COMMISSION
Name
Tahbazof, Yosef

▶ 1. BUSINESS ENTITY OR TRUST	▶ 1. BUSINESS ENTITY OR TRUST
SST Investments, LLC(CONTINUATION)	
Name	Name
Address (Business Address Acceptable)	Address (Business Address Acceptable)
Check one ☐ Trust, go to 2 ☐ Business Entity, complete the box, then go to 2	Check one ☐ Trust, go to 2 ☐ Business Entity, complete the box, then go to 2
Indist, go to 2 Dusiness Entity, complete the box, then go to 2	Trust, go to 2
GENERAL DESCRIPTION OF THIS BUSINESS	GENERAL DESCRIPTION OF THIS BUSINESS
FAIR MARKET VALUE IF APPLICABLE, LIST DATE:	FAIR MARKET VALUE : IF APPLICABLE, LIST DATE:
1 T to t1 000	1 C 0 01 000
\$0 - \$1,999 \$2,000 - \$10,000 \$2,000 - \$10,000 \$10,001 - \$100,000 ACQUIRED DISPOSED	\$2,000 - \$10,000
\$100,001 - \$1,000,000 *** *** **** *****************	\$100,001 - \$1,000,000
Over \$1,000,000	Over \$1,000,000
NATURE OF INVESTMENT	NATURE OF INVESTMENT
Partnership Sole Proprietorship Cother	Partnership Sole Proprietorship Other
YOUR BUSINESS POSITION	YOUR BUSINESS POSITION
➤ 2. IDENTIFY THE GROSS INCOME RECEIVED (INCLUDE YOUR PRO RATA SHARE OF THE GROSS INCOME <u>TO</u> THE ENTITY/TRUST)	➤ 2. IDENTIFY THE GROSS INCOME RECEIVED (INCLUDE YOUR PRO RATA SHARE OF THE GROSS INCOME TO THE ENTITY/TRUST)
□ \$0 - \$499 □ \$10,001 - \$100,000	\$0 - \$499 \$10,001 - \$100,000
S500 - \$1,000 OVER \$100,000	
☐ \$1,001 - \$10,000	
➤ 3. LIST THE NAME OF EACH REPORTABLE SINGLE SOURCE OF INCOME OF \$10,000 OR MORE (Attach a separate sheet if necessary.)	➤ 3. LIST THE NAME OF EACH REPORTABLE SINGLE SOURCE OF INCOME OF \$10,000 OR MORE (Attach a separate sheet if necessary.)
None or Names listed below	☐ None . or ☐ Names listed below
The state of the s	,
	·
▶ 4. INVESTMENTS AND INTERESTS IN REAL PROPERTY HELD OR	► 4. INVESTMENTS AND INTERESTS IN REAL PROPERTY HELD OR
LEASED BY THE BUSINESS ENTITY OR TRUST	LEASED BY THE BUSINESS ENTITY OR TRUST
Check one box:	Check one box:
NVESTMENT X REAL PROPERTY	INVESTMENT REAL PROPERTY
Name of Business Entity, if Investment, <u>or</u> Assessor's Parcel Number or Street Address of Real Property	Name of Business Entity, if Investment, <u>or</u> Assessor's Parcel Number or Street Address of Real Property
San Francisco	7 Sacces of a real Number of Cheek Address of Real Freporty
Description of Business Activity or	Description of Business Activity or
City or Other Precise Location of Real Property	City or Other Precise Location of Real Property
FAIR MARKET VALUE IF APPLICABLE, LIST DATE:	FAIR MARKET VALUE IF APPLICABLE, LIST DATE:
\$2,000 - \$10,000 \$10,001 - \$100,000 \$10,001 - \$100,000 \$10,001 - \$100,000	\$2,000 - \$10,000 \$10,001 - \$100,000 \$10,001 - \$100,000
\$10,001 - \$100,000	\$100,001 - \$1,000,000 ACQUIRED DISPOSED
X Over \$1,000,000	Over \$1,000,000
NATURE OF INTEREST	NATURE OF INTEREST
X Property Ownership/Deed of Trust Stock Partnership	☐ Property Ownership/Deed of Trust ☐ Stock ☐ Partnership
Leasehold Other	Leasehold Other
Check box if additional schedules reporting investments or real property	Yrs. remaining  Check box if additional schedules reporting investments or real property
are attached	are attached .
	•

#### SCHEDULE A-2 Investments, Income, and Assets of Business Entities/Trusts

	P
CALIFORNIA FORM. / UU	
FAIR POLITICAL PRACTICES COMMISSION	
Name	
Tahbazof, Yosef	_

▶ 1. BUSINESS ENTITY OR TRUST	▶ 1. BUSINESS ENTITY OR TRUST
SST Investments, LLC(CONTINUATION)	
Name	Name
Address (Business Address Acceptable)	Address (Business Address Acceptable)
Check one  Trust, go to 2  Business Entity, complete the box, then go to 2	Check one  Trust, go to 2  Business Entity, complete the box, then go to 2
GENERAL DESCRIPTION OF THIS BUSINESS	GENERAL DESCRIPTION OF THIS BUSINESS
FAIR MARKET VALUE   IF APPLICABLE, LIST DATE:   \$0 - \$1,999   / 18	FAIR MARKET VALUE IF APPLICABLE, LIST DATE:  \$0 - \$1,999
Partnership Sole Proprietorship Other  YOUR BUSINESS POSITION	Partnership Sole Proprietorship Other  YOUR BUSINESS POSITION
➤ 2. IDENTIFY THE GROSS INCOME RECEIVED (INCLUDE YOUR PRO RATA	> 2. IDENTIFY THE GROSS INCOME RECEIVED (INCLUDE YOUR PRO RATA
SHARE OF THE GROSS INCOME TO THE ENTITY/TRUST)	SHARE OF THE GROSS INCOME TO THE ENTITY/TRUST)
\$0 - \$499 \$10,001 - \$100,000 OVER \$100,000 \$500 - \$1,000 OVER \$100,000	\$\begin{array}{c} \ \ \ \ \ \ \ \ \ \ \ \ \ \ \ \ \ \ \
➤ 3. LIST THE NAME OF EACH REPORTABLE SINGLE SOURCE OF INCOME OF \$10,000 OR MORE (Atlach a separate sheet if necessary.)	➤ 3. LIST THE NAME OF EACH REPORTABLE SINGLE SOURCE OF INCOME OF \$10,000 OR MORE (Attach a separate sheet if necessary)
None or Names listed below	☐ None or ☐ Names listed below
SA INVESTMENTS AND INTERPRETS IN DEAL DEADEDTY USIN OR	A INVESTMENTS AND INTERFETS IN DEAU REODERTY HELD OR
▶ 4. INVESTMENTS AND INTERESTS IN REAL PROPERTY HELD OR LEASED <u>BY</u> THE BUSINESS ENTITY OR TRUST	► 4. INVESTMENTS AND INTERESTS IN REAL PROPERTY HELD OR LEASED BY THE BUSINESS ENTITY OR TRUST
Check one box:	Check one box:  INVESTMENT REAL PROPERTY
INVESTMENT X REAL PROPERTY	INVESTMENT REAL PROPERTY
Name of Business Entity, if Investment, or	Name of Business Entity, if Investment, or
Assessor's Parcel Number or Street Address of Real Property	Assessor's Parcel Number or Street Address of Real Property
San Francisco Description of Business Activity or	Description of Business Activity or
City or Other Precise Location of Real Property	City or Other Precise Location of Real Property
FAIR MARKET VALUE IF APPLICABLE, LIST DATE:  \$2,000 - \$10,000 \$10,001 - \$100,000 \$100,001 - \$1,000,000 X Over \$1,000,000	FAIR MARKET VALUE IF APPLICABLE, LIST DATE:  \$2,000 - \$10,000
NATURE OF INTEREST  X Property Ownership/Deed of Trust  Stock  Partnership	NATURE OF INTEREST Property Ownership/Deed of Trust Stock Partnership
Leasehold Yrs. remaining Other	Leasehold Other
Check box if additional schedules reporting investments or real property are attached	Check box if additional schedules reporting investments or real property are attached

#### SCHEDULE A-2 Investments, Income, and Assets of Business Entities/Trusts

CALIFORNIA FORM 700
FAIR POLITICAL PRACTICES COMMISSION
Name
Tahbazof, Yosef

► 1. BUSINESS ENTITY OR TRUST	► 1. BUSINESS ENTITY OR TRUST
SST Investments, LLC(CONTINUATION)	
Name	Name · · · · · · · · · · · · · · · · · · ·
Address (Business Address Acceptable)	Address (Business Address Acceptable)
Check one	Check one
☐ Trust, go to 2 ☐ Business Entity, complete the box, then go to 2	☐ Trust, go to 2 ☐ Business Entity, complete the box, then go to 2
GENERAL DESCRIPTION OF THIS BUSINESS	GENERAL DESCRIPTION OF THIS BUSINESS
FAIR MARKET VALUE IF APPLICABLE, LIST DATE:	FAIR MARKET VALUE IF APPLICABLE, LIST DATE:
\$0 - \$1,999 \$2,000 - \$1,000 \$2,000 - \$10,000 \$1,000	\$0 - \$1,999 \$2,000 - \$10,000 / /18 / /18
\$2,000 - \$10,000	\$2,000 - \$10,000
\$100,001 - \$1,000,000	\$100,001 - \$1,000,000
Over \$1,000,000	Over \$1,000,000
NATURE OF INVESTMENT Partnership Sole Proprietorship Other	NATURE OF INVESTMENT Partnership Sole Proprietorship Other
YOUR BUSINESS POSITION	YOUR BUSINESS POSITION
▶ 2. IDENTIFY THE GROSS INCOME RECEIVED (INCLUDE YOUR PRO RATA SHARE OF THE GROSS INCOME <u>TO</u> THE ENTITY/TRUST)	▶ 2. IDENTIFY THE GROSS INCOME RECEIVED (INCLUDE YOUR PRO RATA SHARE OF THE GROSS INCOME TO THE ENTITY/TRUST)
☐ \$0 - \$499 ☐ \$10,001 - \$100,000	\$0 - \$499 \$10,001 - \$100,000
☐ \$500 - \$1,000 ☐ OVER \$100,000 ☐ \$1,001 - \$10,000	☐ \$500 - \$1,000 ☐ OVER \$100,000 ☐ \$1,001 - \$10,000
➤ 3. LIST THE NAME OF EACH REPORTABLE SINGLE SOURCE OF	➤ 3. LIST THE NAME OF EACH REPORTABLE SINGLE SOURCE OF
None or Names listed below	INCOME OF \$10,000 OR MORE (Attach a separate sheet if necessary.)  None or Names listed below
➤ 4. INVESTMENTS AND INTERESTS IN REAL PROPERTY HELD OR	► 4. INVESTMENTS AND INTERESTS IN REAL PROPERTY HELD OR
LEASED BY THE BUSINESS ENTITY OR TRUST	LEASED BY THE BUSINESS ENTITY OR TRUST
Check one box:	Check one box:
NVESTMENT X REAL PROPERTY	INVESTMENT REAL PROPERTY
Name of Business Entity, if Investment, <u>or</u> Assessor's Parcel Number or Street Address of Real Property	Name of Business Entity, if Investment, or Assessor's Parcel Number or Street Address of Real Property
San Francisco	Description of Business Activity or
Description of Business Activity <u>or</u> City or Other Precise Location of Real Property	City or Other Precise Location of Real Property
FAIR MARKET VALUE IF APPLICABLE, LIST DATE:	FAIR MARKET VALUE IF APPLICABLE, LIST DATE:
\$2,000 - \$10,000 \$10,001 - \$100,000 \$10,001 - \$100,000	\$2,000 - \$10,000 \$10,001 - \$100,000//
\$100,001 - \$100,000 ACQUIRED DISPOSED	\$100,001 - \$1,000,000 ACQUIRED DISPOSED
X Over \$1,000,000	Over \$1,000,000
NATURE OF INTEREST	NATURE OF INTEREST
X Property Ownership/Deed of Trust Stock Partnership	Property Ownership/Deed of Trust Stock Partnership
Leasehold Yrs. remaining Other	Leasehold Other
Check box if additional schedules reporting investments or real property are attached	Check box if additional schedules reporting investments or real property are attached

## SCHEDULE A-2 Investments, Income, and Assets of Business Entities/Trusts

CALIF	DRNIA F	ORM	700
	TICAL PRAC		MISSION
Name			
Tahbazo	of, Yosef		

1. BUSINESS ENTITY OR TRUST	➤ 1. BUSINESS ENTITY OR TRUST
SST Investments, LLC(CONTINUATION)	
Name	Name
Address (Business Address Acceptable)	Address (Business Address Acceptable)
Check one	Check one
☐ Trust, go to 2 ☐ Business Entity, complete the box, then go to 2	☐ Trust, go to 2 ☐ Business Entity, complete the box, then go to 2
GENERAL DESCRIPTION OF THIS BUSINESS	GENERAL DESCRIPTION OF THIS BUSINESS
FAIR MARKET VALUE IF APPLICABLE, LIST DATE:	FAIR MARKET VALUE 1F APPLICABLE, LIST DATE:  □ \$0 - \$1,999
\$2,000 - \$10,000	\$2,000 - \$10,000
\$10,001 - \$100,000 ACQUIRED DISPOSED \$100,001 - \$1,000,000	\$10,001 - \$100,000 ACQUIRED DISPOSED \$100,001 - \$1,000,000
Over \$1,000,000	Over \$1,000,000
NATURE OF INVESTMENT	NATURE OF INVESTMENT
Partnership Sole Proprietorship Other	Partnership Sole Proprietorship Other
YOUR BUSINESS POSITION	YOUR BUSINESS POSITION
► 2. IDENTIFY THE GROSS INCOME RECEIVED (INCLUDE YOUR PRO RATA SHARE OF THE GROSS INCOME TO THE ENTITY/TRUST)	➤ 2. IDENTIFY THE GROSS INCOME RECEIVED (INCLUDE YOUR PRO RATA SHARE OF THE GROSS INCOME TO THE ENTITY/TRUST)
\$0 - \$499  \$10,001 - \$100,000	\$0 - \$499
\$500 - \$1,000 OVER \$100,000	\$500 - \$1,000 OVER \$100,000
LI \$1,001 - \$10,000	\$1,001 - \$10,000
➤ 3. LIST THE NAME OF EACH REPORTABLE SINGLE SOURCE OF INCOME OF \$10,000 OR MORE (Attach a separate sheet if necessary)	➤ 3. LIST THE NAME OF EACH REPORTABLE SINGLE SOURCE OF INCOME OF \$10,000 OR MORE (Attach a separate sheet if necessary.)
None or Names listed below ·	☐ None or ☐ Names listed below
	·
▶ 4. Investments and interests in real property Held or Leased by the Business entity or trust	▶ 4. INVESTMENTS AND INTERESTS IN REAL PROPERTY HELD OR LEASED BY THE BUSINESS ENTITY OR TRUST.
Check one box:	Check one box;
☐ INVESTMENT X REAL PROPERTY	☐ INVESTMENT ☐ REAL PROPERTY
Name of Business Entity, if Investment, <u>or</u>	Name of Business Entity, if Investment, or
Assessor's Parcel Number or Street Address of Real Property	Assessor's Parcel Number or Street Address of Real Property
San Francisco	Description of Business Activity or
Description of Business Activity <u>or</u> City or Other Precise Location of Real Property	City or Other Precise Location of Real Property
FAIR MARKET VALUE IF APPLICABLE, LIST DATE:	FAIR MARKET VALUE IF APPLICABLE, LIST DATE:
\$2,000 - \$10,000	\$2,000 - \$10,000
\$10,001 - \$100,000	\$10,001 - \$100,000
X Over \$1,000,000	Over \$1,000,000
NATURE OF INTEREST	NATURE OF INTEREST
☑ Property Ownership/Deed of Trust ☐ Stock ☐ Partnership	Property Ownership/Deed of Trust Stock Partnership
Leasehold Other	Leasehold Other
X Check box if additional schedules reporting investments or real property	Check box if additional schedules reporting investments or real property
are attached	are attached

## **SCHEDULE A-2** Investments, Income, and Assets of Business Entities/Trusts (Ownership Interest is 10% or Greater)

CALIFORNIA FORM 70 FAIR POLITICAL PRACTICES COMMISSION	
Name	
Tahbazof, Yosef	•

► 1. BUSINESS ENTITY OR TRUST	► 1. BUSINESS ENTITY OR TRUST
SST Investments, LLC(CONTINUATION)	
Name	Name _
Address (Business Address Acceptable)	Address (Business Address Acceptable)
Check one ☐ Trust, go to 2 ☐ Business Entity, complete the box, then go to 2	Check one ☐ Trust, go to 2 ☐ Business Entity, complete the box, then go to 2
GENERAL DESCRIPTION OF THIS BUSINESS	GENERAL DESCRIPTION OF THIS BUSINESS
FAIR MARKET VALUE IF APPLICABLE, LIST DATE:	FAIR MARKET VALUE IF APPLICABLE, LIST DATE:  ☐ \$0 - \$1,999
\$2,000 - \$10,000	\$2,000 - \$10,000
\$10,001 - \$100,000 ACQUIRED DISPOSED	\$10,001 - \$100,000 ACQUIRED DISPOSED
Over \$1,000,000	Over \$1,000,000
NATURE OF INVESTMENT  Partnership Sole Proprietorship Other	NATURE OF INVESTMENT  Partnership Sole Proprletorship Other
YOUR BUSINESS POSITION	YOUR BUSINESS POSITION
➤ 2. IDENTIFY THE GROSS INCOME RECEIVED (INCLUDE YOUR PRO RATA SHARE OF THE GROSS INCOME <u>TO</u> THE ENTITY/TRUST)	➤ 2. IDENTIFY THE GROSS INCOME RECEIVED (INCLUDE YOUR PRO RATA SHARE OF THE GROSS INCOME TO THE ENTITY/TRUST)
\$0 - \$499 \$10,001 - \$100,000	\$0 - \$499 \$10,001 - \$100,000
☐ \$500 - \$1,000 ☐ OVER \$100,000 ☐ \$1,001 - \$10,000	\$500 - \$1,000
➤ 3. LIST THE NAME OF EACH REPORTABLE SINGLE SOURCE OF INCOME OF \$10,000 OR MORE (Attach a separate sheet if necessary.)	➤ 3. LIST THE NAME OF EACH REPORTABLE SINGLE SOURCE OF INCOME OF \$10,000 OR MORE (Attach à separate sheet if necessary.)
None or Names listed below	☐ None or ☐ Names listed below
· · · · · · · · · · · · · · · · · · ·	
► 4. INVESTMENTS AND INTERESTS IN REAL PROPERTY HELD OR LEASED BY THE BUSINESS ENTITY OR TRUST	► 4. INVESTMENTS AND INTERESTS IN REAL PROPERTY HELD OR LEASED BY THE BUSINESS ENTITY OR TRUST
Check one box:	Check one box:
INVESTMENT X REAL PROPERTY	INVESTMENT   REAL PROPERTY
Name of Business Entity, if Investment, <u>or</u> Assessor's Parcel Number or Street Address of Real Property	Name of Business Entity, if Investment, or Assessor's Parcel Number or Street Address of Real Property
San Francisco	And the state of t
Description of Business Activity or City or Other Precise Location of Real Property	Description of Business Activity or City or Other Precise Location of Real Property
FAIR MARKET VALUE IF APPLICABLE, LIST DATE:	FAIR MARKET VALUE IF APPLICABLE, LIST DATE:
\$2,000 - \$10,000 \$10,001 - \$100,000 \$10,001 - \$100,000	\$2,000 - \$10,000 \$10,001 - \$100,000 \$10,001 - \$100,000
\$100,001 - \$1,000,000 ACQUIRED DISPOSED  X Over \$1,000,000	\$100,001 - \$1,000,000 ACQUIRED DISPOSED  Over \$1,000,000
NATURE OF INTEREST	NATURE OF INTEREST
X Property Ownership/Deed of Trust Stock Partnership	Property Ownership/Deed of Trust Stock Partnership
Leasehold Other	Leasehold Other
Check box if additional schedules reporting investments or real property are attached	Check box if additional schedules reporting investments or real property are attached

## SCHEDULE A-2 Investments, Income, and Assets of Business Entities/Trusts

CALIFOR	NIA EOR	70	M
FAIR POLITIC	CONTRACTOR OF THE PARTY OF THE	Commence of the second second	ION
Name			
Tahbazof,	Yosef		

	11
Name	Name .
Address (Business Address Acceptable)	Address (Business Address Acceptable)
Check one ☐ Trust, go to 2 ☐ Business Entity, complete the box, then go to 2	Check one ☐ Trust, go to 2 ☐ Business Entity, complete the box, then go to
☐ Hust, go to 2 ☐ Business Entity, complete the box, then go to 2	I must, go to 2
GENERAL DESCRIPTION OF THIS BUSINESS	GENERAL DESCRIPTION OF THIS BUSINESS
FAIR MARKET VALUE IF APPLICABLE, LIST DATE:	FAIR MARKET VALUE IF APPLICABLE, LIST DATE:
= \$0 - \$1,999 = \$2,000	\$0 - \$1,999 
\$2,000 - \$10,000	\$2,000 - \$10,000
\$100,001 - \$1,000,000	\$100,001 - \$1,000,000
Over \$1,000,000	Over \$1,000,000
NATURE OF INVESTMENT	NATURE OF INVESTMENT
Partnership Sole Proprietorship Other	Partnership Sole Proprietorship Other
YOUR BUSINESS POSITION	YOUR BUSINESS POSITION
2. IDENTIFY THE GROSS INCOME RECEIVED (INCLUDE YOUR PRO RATA SHARE OF THE GROSS INCOME TO THE ENTITY/TRUST)	A ► 2. IDENTIFY THE GROSS INCOME RECEIVED (INCLUDE YOUR PRO RAT SHARE OF THE GROSS INCOME <u>TO</u> THE ENTITY/TRUST)
☐ \$0 - \$499 ☐ \$10,001 - \$100,000	\$0 - \$499 \$10,001 - \$100,000
\$500 - \$1,000 OVER \$100,000	S500 - \$1,000 OVER \$100,000
\$1,001 - \$10,000	\$1,001 - \$10,000
3. LIST THE NAME OF EACH REPORTABLE SINGLE SOURCE OF	> 3. LIST THE NAME OF EACH REPORTABLE SINGLE SOURCE OF
INCOME OF \$10,000 OR MORE (Attach a separate sheet if necessary.)  None or Names listed below	INCOME OF \$10,000 OR MORE (Attach a separate sheet if necessary.)  None or Names listed below
None or Names listed below	Mone of I names listed below
4. INVESTMENTS AND INTERESTS IN REAL PROPERTY HELD OR	▶ 4. INVESTMENTS AND INTERESTS IN REAL PROPERTY HELD OR
LEASED BY THE BUSINESS ENTITY OR TRUST	LEASED BY THE BUSINESS ENTITY OR TRUST
Check one box:	Check one box:
INVESTMENT X REAL PROPERTY	I INVESTMENT REAL PROPERTY
Name of Business Entity, if Investment, or	Name of Business Entity, if Investment, or
Assessor's Parcel Number or Street Address of Real Property	Assessor's Parcel Number or Street Address of Real Property
San Francisco	
Description of Business Activity or	Description of Business Activity or
City or Other Precise Location of Real Property	City or Other Precise Location of Real Property
FAIR MARKET VALUE IF APPLICABLE, LIST DATE:	FAIR MARKET VALUE IF APPLICABLE, LIST DATE:
\$2,000 - \$10,000 \$10,001 - \$100,000 / 118 / 118	\$2,000 - \$10,000 / 18 / 18
	\$10,001 - \$100,000
\$100,001 - \$1,000,000 ACQUIRED DISPOSED	Over \$1,000,000
NATURE OF INTEREST	NATURE OF INTEREST
X       Property Ownership/Deed of Trust       Stock       Partnership	Property Ownership/Deed of Trust Stock Partnership
Leasehold Other	-     Leasehold Other

## **SCHEDULE A-2** Investments, Income, and Assets of Business Entities/Trusts (Ownership Interest is 10% or Greater)

CALIFOR	NIA FO	DRM	70	
FAIR POLITIC			OMMISS	ION
Name		the San		
Tahbazof,	Yosef			

► 1. BUSINESS ENTITY OR TRUST	▶ 1. BUSINESS ENTITY OR TRUST
SST Investments, LLC(CONTINUATION)	
Name	Name
Address (Business Address Acceptable)	Address (Business Address Acceptable)
Check one  Trust, go to 2 Business Entity, complete the box, then go to 2	Check one  Trust, go to 2  Business Entity, complete the box, then go to 2
GENERAL DESCRIPTION OF THIS BUSINESS	GENERAL DESCRIPTION OF THIS BUSINESS
FAIR MARKET VALUE IF APPLICABLE, LIST DATE:  \$0 - \$1,999	FAIR MARKET VALUE   IF APPLICABLE, LIST DATE:   \$0 - \$1,999   \$2,000 - \$10,000   \$10,001 - \$100,000   ACQUIRED   DISPOSED   DISPOSED
Partnership Sole Proprietorship Other	Partnership Sole Proprietorship Other
YOUR BUSINESS POSITION	YOUR BUSINESS POSITION
▶ 2. IDENTIFY THE GROSS INCOME RECEIVED (INCLUDE YOUR PRO RATA SHARE OF THE GROSS INCOME TO THE ENTITY/TRUST)	▶ 2. IDENTIFY THE GROSS INCOME RECEIVED (INCLUDE YOUR PRO RATA SHARE OF THE GROSS INCOME TO THE ENTITY/TRUST)
\$0 - \$499	\$0 - \$499
➤ 3. LIST THE NAME OF EACH REPORTABLE SINGLE SOURCE OF INCOME OF \$10,000 OR MORE (Attach a separate sheet if necessary.)  None or Names listed below	➤ 3. LIST THE NAME OF EACH REPORTABLE SINGLE SOURCE OF INCOME OF \$10,000 OR MORE (Atlach a separate sheet if necessary.)  None or Names listed below
► 4. INVESTMENTS AND INTERESTS IN REAL PROPERTY HELD OR LEASED BY THE BUSINESS ENTITY OR TRUST  Check one box:  INVESTMENT  REAL PROPERTY	➤ 4. INVESTMENTS AND INTERESTS IN REAL PROPERTY HELD OR LEASED BY THE BUSINESS ENTITY OR TRUST  Check one box:  □ INVESTMENT. □ REAL PROPERTY
Name of Business Entity, if Investment, or Assessor's Parcel Number or Street Address of Real Property	Name of Business Entity, if Investment, or Assessor's Parcel Number or Street Address of Real Property
San Francisco  Description of Business Activity <u>or</u> City or Other Precise Location of Real Property	Description of Business Activity or City or Other Precise Location of Real Property
FAIR MARKET VALUE   IF APPLICABLE, LIST DATE:   \$2,000 - \$10,000   \$10,001 - \$100,000   \$100,001 - \$1,000,000   ACQUIRED   DISPOSED   X Over \$1,000,000	FAIR MARKET VALUE   IF APPLICABLE, LIST DATE:   \$2,000 - \$10,000
NATURE OF INTEREST  X Property Ownership/Deed of Trust  Stock  Partnership	NATURE OF INTEREST Property Ownership/Deed of Trust Stock Partnership
Leasehold Other	Leasehold Other
☑ Check box if additional schedules reporting investments or real property are attached	Check box if additional schedules reporting investments or real property are attached

### SCHEDULE A-2 Investments, Income, and Assets of Business Entities/Trusts

		7.		Œ	7.7	
CALI	FOR	JIA F	ORM	TI	U	IJ
FAIR PO	DLITICA	L PRAC	TICES	COMN	IISSIO	N .
Name	-					
Tahba	zof,	Yosef				

▶ 1. BUSINESS ENTITY OR TRUST	▶ 1. BUSINESS ENTITY OR TRUST
SST Investments, LLC(CONTINUATION)	
Name · .	Name
Address (Business Address Acceptable)	Address (Business Address Acceptable)
Check one	Check one
☐ Trust, go to 2 ☐ Business Entity, complete the box, then go to 2	☐ Trust, go to 2 ☐ Business Entity, complete the box, then go to 2
GENERAL DESCRIPTION OF THIS BUSINESS	GENERAL DESCRIPTION OF THIS BUSINESS
FAIR MARKET VALUE IF APPLICABLE, LIST DATE:	FAIR MARKET VALUE IF APPLICABLE, LIST DATE:
□ ¢n , ¢1 ggg	☐ \$n ± \$1 999
\$2,000 - \$10,000	\$2,000 - \$10,000
\$10,001 - \$100,000 ACQUIRED DISPOSED \$1,000,000	\$10,001 - \$100,000 ACQUIRED DISPOSED
Over \$1,000,000	Over \$1,000,000
NATURE OF INVESTMENT	NATURE OF INVESTMENT
Partnership Sole Proprietorship Other	Partnership Sole Proprietorship
YOUR BUSINESS POSITION	YOUR BUSINESS POSITION
➤ 2. IDENTIFY THE GROSS INCOME RECEIVED (INCLUDE YOUR PRO RATA SHARE OF THE GROSS INCOME <u>TO</u> THE ENTITY/TRUST)	➤ 2. IDENTIFY THE GROSS INCOME RECEIVED (INCLUDE YOUR PRO RATA SHARE OF THE GROSS INCOME TO THE ENTITY/TRUST)
☐ \$0 - \$499 ☐ \$10,001 - \$100,000	\$0 - \$499 \$10,001 - \$100,000
\$500 - \$1,000 OVER \$100,000	\$500 - \$1,000 OVER \$100,000
∐ \$1,001 - \$10,000	
➤ 3. LIST THE NAME OF EACH REPORTABLE SINGLE SOURCE OF INCOME OF \$10,000 OR MORE (Attach a separate sheet if necessary.)  None or Names listed below	3. LIST THE NAME OF EACH REPORTABLE SINGLE SOURCE OF INCOME OF \$10,000 OR MORE (Attach a separate sheet if necessary.)  None or Names listed below
▶ 4. INVESTMENTS AND INTERESTS IN REAL PROPERTY HELD OR LEASED BY THE BUSINESS ENTITY OR TRUST	► 4. INVESTMENTS AND INTERESTS IN REAL PROPERTY HELD OR LEASED BY THE BUSINESS ENTITY OR TRUST
Check one box:	Check one box:
NVESTMENT X REAL PROPERTY	INVESTMENT REAL PROPERTY
Name of Business Entity, if Investment, <u>or</u> Assessor's Parcel Number or Street Address of Real Property	Name of Business Entity, if Investment, <u>or</u> Assessor's Parcel Number or Street Address of Real Property
San Francisco	
Description of Business Activity or	Description of Business Activity or
City or Other Precise Location of Real Property	City or Other Precise Location of Real Property
FAIR MARKET VALUE IF APPLICABLE, LIST DATE:	FAIR MARKET VALUE IF APPLICABLE, LIST DATE:
\$2,000 - \$10,000 \$10,001 - \$100,000 1, 18	\$2,000 - \$10,000 \$10,001 - \$100,000 \$10,001 - \$100,000 \$10,001 - \$100,000
\$10,001 - \$100,000	\$10,001 - \$100,000
X Over \$1,000,000	Over \$1,000,000
NATURE OF INTEREST    X   Property Ownership/Deed of Trust	NATURE OF INTEREST  Property Ownership/Deed of Trust  Stock  Partnership
Leasehold Yrs. remaining Other	Leasehold Other
X Check box if additional schedules reporting investments or real property	Check box if additional schedules reporting investments or real property
are attached	are attached

## SCHEDULE A-2 Investments, Income, and Assets of Business Entities/Trusts

CALIFORNIA FORM 7	00
FAIR POLITICAL PRACTICES COMMINICATION NAME	NOISS
Tahbazof, Yosef	

► 1. BUSINESS ENTITY OR TRUST	► 1. BUSINESS ENTITY OR TRUST
SST Investments, LLC(CONTINUATION)  Name	Name
Address (Business Address Acceptable) Check one	Address (Business Address Acceptable) Check one
☐ Trust, go to 2 ☐ Business Entity, complete the box, then go to 2	☐ Trust, go to 2 ☐ Business Entity, complete the box, then go to 2
GENERAL DESCRIPTION OF THIS BUSINESS	GENERAL DESCRIPTION OF THIS BUSINESS
FAIR MARKET VALUE IF APPLICABLE, LIST DATE:	FAIR MARKET VALUE IF APPLICABLE, LIST DATE:
\$2,000 - \$10,000	\$2,000 - \$10,000
\$10,001 - \$100,000 ACQUIRED DISPOSED \$100,001 - \$1,000,000	\$10,001 - \$100,000 ACQUIRED DISPOSED \$100,001 - \$1,000,000
Over \$1,000,000	Over \$1,000,000
NATURE OF INVESTMENT Partnership Sole Proprietorship	NATURE OF INVESTMENT Partnership Sole Proprietorship
Other  YOUR BUSINESS POSITION	Other YOUR BUSINESS POSITION
► 2. IDENTIFY THE GROSS INCOME RECEIVED (INCLUDE YOUR PRO RATA SHARE OF THE GROSS INCOME <u>TO</u> THE ENTITY/TRUST)	► 2. IDENTIFY THE GROSS INCOME RECEIVED (INCLUDE YOUR PRO RATA SHARE OF THE GROSS INCOME TO THE ENTITY/TRUST)
□ \$0 - \$499 □ \$10,001 - \$100,000	\$0 - \$499 \$10,001 - \$100,000
☐ \$500 - \$1,000 ☐ OVER \$100,000 ☐ \$1,001 - \$10,000	\$500 - \$1,000
▶ 3. LIST THE NAME OF EACH REPORTABLE SINGLE SOURCE OF	➤ 3. LIST THE NAME OF EACH REPORTABLE SINGLE SOURCE OF
INCOME OF \$10,000 OR MORE (Attach a separate sheet if necessary.)  None or Names listed below	INCOME OF \$10,000 OR MORE (Attach a separate sheet if necessary.)  None or Names listed below
1	
► 4. INVESTMENTS AND INTERESTS IN REAL PROPERTY HELD OR	► 4. INVESTMENTS AND INTERESTS IN REAL PROPERTY HELD OR
LEASED BY THE BUSINESS ENTITY OR TRUST	LEASED BY THE BUSINESS ENTITY OR TRUST
Check one box:  INVESTMENT  REAL PROPERTY	Check one box:      INVESTMENT
INVESTMENT ZA NEZETNOTENT	
Name of Business Entity, if Investment, <u>or</u>	Name of Business Entity, if Investment, or
Assessor's Parcel Number or Street Address of Real Property	Assessor's Parcel Number or Street Address of Real Property
San Francisco  Description of Business Activity or	Description of Business Activity or
City or Other Precise Location of Real Property	City or Other Precise Location of Real Property
FAIR MARKET VALUE IF APPLICABLE, LIST DATE:	FAIR MARKET VALUE IF APPLICABLE, LIST DATE:
\$2,000 - \$10,000 \$10,001 - \$100,000	\$2,000 - \$10,000 \$10,001 - \$100,000 \$10,001 - \$100,000
\$100,001 - \$1,000,000 ACQUIRED DISPOSED	\$100,001 - \$1,000,000 ACQUIRED DISPOSED
<u>X</u> Over \$1,000,000	Over \$1,000,000
NATURE OF INTEREST  X Property Ownership/Deed of Trust Stock ☐ Partnership	NATURE OF INTEREST Property Ownership/Deed of Trust Stock Partnership
Leasehold Other	Leasehold Other
☑ Check box if additional schedules reporting investments or real property are attached	Check box if additional schedules reporting investments or real property are attached
	TPD0 F - 700 (0) (4) (0) (1)

## **SCHEDULE A-2**

### Investments, Income, and Assets of Business Entities/Trusts

700	
CALIFORNIA FORM / UU	
FAIR POLITICAL PRACTICES COMMISSION	
Name	
Tahbazof, Yosef	-

► 1. BUSINESS ENTITY OR TRUST	▶ 1. BUSINESS ENTITY OR TRUST
SST Investments, LLC(CONTINUATION) Name	Name
Address (Business Address Acceptable)  Check one  Trust, go to 2  Business Entity, complete the box, then go to 2	Address (Business Address Acceptable)  Check one  Trust, go to 2  Business Entity, complete the box, then go to 2
GENERAL DESCRIPTION OF THIS BUSINESS	GENERAL DESCRIPTION OF THIS BUSINESS
FAIR MARKET VALUE   IF APPLICABLE, LIST DATE:   \$0 - \$1,999   \$2,000 - \$10,000   ACQUIRED   DISPOSED   \$100,001 - \$1,000,000   Over \$1,000,000	FAIR MARKET VALUE IF APPLICABLE, LIST DATE:  \$0 - \$1,999 \$2,000 - \$10,000 \$10,001 - \$100,000 \$100,001 - \$1,000,000 Over \$1,000,000
NATURE OF INVESTMENT  Partnership Sole Proprietorship Other  YOUR BUSINESS POSITION	NATURE OF INVESTMENT Partnership Sole Proprietorship Other  YOUR BUSINESS POSITION
➤ 2. IDENTIFY THE GROSS INCOME RECEIVED (INCLUDE YOUR PRO RATA SHARE OF THE GROSS INCOME TO THE ENTITY/TRUST)	> 2. IDENTIFY THE GROSS INCOME RECEIVED (INCLUDE YOUR PRO RATA SHARE OF THE GROSS INCOME TO THE ENTITY/TRUST)
\$17.00   \$1,000   \$1,	\$0 - \$499 \$10,001 - \$100,000 \$500 - \$1,000 \$0 OVER \$100,000
➤ 3. LIST THE NAME OF EACH REPORTABLE SINGLE SOURCE OF INCOME OF \$10,000 OR MORE (Attach a separate sheet if necessary.)  None or Names listed below	➤ 3. LIST THE NAME OF EACH REPORTABLE SINGLE SOURCE OF INCOME OF \$10,000 OR MORE (Attach a separate sheet if necessary.)  None or Names listed below
► 4. INVESTMENTS AND INTERESTS IN REAL PROPERTY HELD OR LEASED BY THE BUSINESS ENTITY OR TRUST  Check one box:  INVESTMENT  REAL PROPERTY	➤ 4. INVESTMENTS AND INTERESTS IN REAL PROPERTY HELD OR LEASED BY THE BUSINESS ENTITY OR TRUST.  Check one box:  INVESTMENT REAL PROPERTY
Name of Business Entity, if Investment, <u>or</u> Assessor's Parcel Number or Street Address of Real Property	Name of Business Entity, if Investment, <u>or</u> Assessor's Parcel Number or Street Address of Real Property
San Francisco  Description of Business Activity or City or Other Precise Location of Real Property	Description of Business Activity or City or Other Precise Location of Real Property
FAIR MARKET VALUE IF APPLICABLE, LIST DATE:  \$\begin{array}{cccccccccccccccccccccccccccccccccccc	FAIR MARKET VALUE   IF APPLICABLE, LIST DATE:   \$2,000 - \$10,000
NATURE OF INTEREST  X Property Ownership/Deed of Trust  Stock  Partnership	NATURE OF INTEREST Property Ownership/Deed of Trust Stock Partnership
☐ Leasehold ☐ Other ☐ Other ☐ Other ☐ Check box if additional schedules reporting investments or real property	Leasehold Other Other Other Check box if additional schedules reporting investments or real property
are attached  Comments:	FPPC Form 700 (2018/2019) Sch. A-2

## SCHEDULE A-2 Investments, Income, and Assets of Business Entities/Trusts

CALIFORNIA FORM 700
FAIR POLITICAL PRACTICES COMMISSION Name
Tahbazof, Yosef

▶ 1. BUSINESS ENTITY OR TRUST	▶ 1. BUSINESS ENTITY OR TRUST
SST Investments, LLC(CONTINUATION)	
Name .	Name
Address (Business Address Acceptable)	Address (Business Address Acceptable)
Check one	Check one
☐ Trust, go to 2 ☐ Business Entity, complete the box, then go to 2	☐ Trust, go to 2 ☐ Business Entity, complete the box, then go to 2
GENERAL DESCRIPTION OF THIS BUSINESS	GENERAL DESCRIPTION OF THIS BUSINESS
FAIR MARKET VALUE IF APPLICABLE, LIST DATE:	FAIR MARKET VALUE IF APPLICABLE, LIST DATE:
\$0 - \$1,999 \$2,000 - \$10,000 / /18 / /18	\$0 - \$1,999 \$2,000 - \$40,000 1 178 / 178
\$2,000 - \$10,000	\$2,000 - \$10,000
\$100,001 - \$1,000,000	\$100,001 - \$1,000,000
Over \$1,000,000	Over \$1,000,000
NATURE OF INVESTMENT Partnership Sole Proprietorship	NATURE OF INVESTMENT Partnership Sole Proprietorship
Other	Other
YOUR BUSINESS POSITION	YOUR BUSINESS POSITION
➤ 2. IDENTIFY THE GROSS INCOME RECEIVED (INCLUDE YOUR PRO RATA SHARE OF THE GROSS INCOME TO THE ENTITY/TRUST)	➤ 2. IDENTIFY THE GROSS INCOME RECEIVED (INCLUDE YOUR PRO RATA SHARE OF THE GROSS INCOME <u>TO</u> THE ENTITY/TRUST)
□ \$0 - \$499 □ \$10,001 - \$100,000	\$0 - \$499 \$10,001 - \$100,000
\$500 - \$1,000 OVER \$100,000	\$500 - \$1,000 OVER \$100,000
☐ \$1,001 - \$10,000	<u> </u>
➤ 3. LIST THE NAME OF EACH REPORTABLE SINGLE SOURCE OF INCOME OF \$10,000 OR MORE (Attach a separate sheet if necessary.)  None or Names listed below	➤ 3. LIST THE NAME OF EACH REPORTABLE SINGLE SOURCE OF INCOME OF \$10,000 OR MORE (Attach a separate sheet if necessary.)  None or Names listed below
•	
▶ 4. Investments and interests in real property held or Leased <u>by</u> the business entity or trust	► 4. INVESTMENTS AND INTERESTS IN REAL PROPERTY HELD OR LEASED BY THE BUSINESS ENTITY OR TRUST
Check one box:	Check one box:
☐ INVESTMENT      X   REAL PROPERTY	☐ INVESTMENT ☐ REAL PROPERTY
Name of Business Entity if Investment or	Name of Business Entity if Investment or
Name of Business Entity, if Investment, or Assessor's Parcel Number or Street Address of Real Property	Name of Business Entity, if Investment, or Assessor's Parcel Number or Street Address of Real Property
San Francisco	
Description of Business Activity <u>or</u> City or Other Precise Location of Real Property	Description of Business Activity <u>or</u> City or Other Precise Location of Real Property
FAIR MARKET VALUE IF APPLICABLE, LIST DATE:	FAIR MARKET VALUE IF APPLICABLE, LIST DATE:
T \$2 000 - \$10 000	☐ \$2 000 - \$10 000
\$10,001 - \$100,000	\$10,001 - \$100,000
\$\ \tag{100,001 - \\$1,000,000}  \text{ACQUIRED}  \text{DISPOSED} \\ \text{\text{X}}  \text{Over \\$1,000,000}  \text{\text{CQUIRED}}  \text{DISPOSED}	\$100,001 - \$1,000,000 ACQUIRED DISPOSED  Over \$1,000,000
NATURE OF INTEREST    X   Property Ownership/Deed of Trust	NATURE OF INTEREST Property Ownership/Deed of Trust Stock Partnership
Leasehold Other	Leasehold Other
Yrs. remaining	Yrs, remaining
Check box if additional schedules reporting investments or real property are attached	Check box if additional schedules reporting investments or real property are attached

## **SCHEDULE A-2**

## Investments, Income, and Assets of Business Entities/Trusts (Ownership Interest is 10% or Greater)

CALIFOR			<b>400</b>
FAIR POLITICA Name	N. PRAGIII	A-S GOIM	MISSION -
Tahbazof,	Yosef		

▶ 1. BUSINESS ENTITY OR TRUST	► 1. BUSINESS ENTITY OR TRUST
SST Investments, LLC(CONTINUATION)	
Name	Name
Address (Business Address Acceptable)	Address (Business Address Acceptable)
Check one  Trust, go to 2  Business Entity, complete the box, then go to 2	Check one ☐ Trust, go to 2 ☐ Business Entity, complete the box, then go to 2
GENERAL DESCRIPTION OF THIS BUSINESS	GENERAL DESCRIPTION OF THIS BUSINESS
FAIR MARKET VALUE IF APPLICABLE, LIST DATE:  \$\begin{array}{cccccccccccccccccccccccccccccccccccc	FAIR MARKET VALUE IF APPLICABLE, LIST DATE:  \$0 - \$1,999
Partnership Sole Proprietorship Other	Partnership Sole Proprietorship Cther
YOUR BUSINESS POSITION	YOUR BUSINESS POSITION
➤ 2. IDENTIFY THE GROSS INCOME RECEIVED (INCLUDE YOUR PRO RATA SHARE OF THE GROSS INCOME TO THE ENTITY/TRUST)	➤ 2. IDENTIFY THE GROSS INCOME RECEIVED (INCLUDE YOUR PRO RATA SHARE OF THE GROSS INCOME TO THE ENTITY/TRUST)
☐ \$0 - \$499 ☐ \$1,001 - \$100,000 ☐ \$500 - \$1,000 ☐ OVER \$100,000 ☐ \$1,001 - \$10,000	\$0 - \$499
➤ 3. LIST THE NAME OF EACH REPORTABLE SINGLE SOURCE OF INCOME OF \$10,000 OR MORE (Attach a separate sheet if necessary.)  None or Names listed below	➤ 3. LIST THE NAME OF EACH REPORTABLE SINGLE SOURCE OF INCOME OF \$10,000 OR MORE (Attach a separate sheet if necessary.)  None or Names listed below
➤ 4. INVESTMENTS AND INTERESTS IN REAL PROPERTY HELD OR LEASED BY THE BUSINESS ENTITY OR TRUST	➤ 4. INVESTMENTS AND INTERESTS IN REAL PROPERTY HELD OR LEASED BY THE BUSINESS ENTITY OR TRUST
Check one box:	Check one box:
☐ INVESTMENT X REAL PROPERTY	INVESTMENT   REAL PROPERTY
Name of Business Entity, if Investment, or Assessor's Parcel Number or Street Address of Real Property	Name of Business Entity, if Investment, <u>or</u> Assessor's Parcel Number or Street Address of Real Property
San Francisco  Description of Business Activity or  City or Other Precise Location of Real Property	Description of Business Activity or City or Other Precise Location of Real Property
FAIR MARKET VALUE IF APPLICABLE, LIST DATE:	FAIR MARKET VALUE IF APPLICABLE, LIST DATE:
\$2,000 - \$10,000 \$10,001 - \$100,000 \$100,001 - \$1,000,000 \$100,001 - \$1,000,000 \$\times\$ ACQUIRED DISPOSED	\$2,000 - \$10,000 \$10,001 - \$100,000 \$100,001 - \$1,000,000 Over \$1,000,000  ACQUIRED DISPOSED
NATURE OF INTEREST    Property Ownership/Deed of Trust   Stock   Partnership	NATURE OF INTEREST Property Ownership/Deed of Trust Stock Partnership
Leasehold Other	Leasehold Other
Check box if additional schedules reporting investments or real property are attached	Check box if additional schedules reporting investments or real property are attached
Comments:	FPPC Form 700 (2018/2019) Sch. A-2

### **SCHEDULE A-2**

# Investments, Income, and Assets of Business Entities/Trusts

CALIFORNIA FORM 700 FAIR POLITICAL PRACTICES COMMISSION
Name .
Tahbazof, Yosef

▶ 1. BUSINESS ENTITY OR TRUST	► 1. BUSINESS ENTITY OR TRUST
SST Investments, LLC(CONTINUATION)	
Name	Name
Address (Business Address Acceptable)	Address (Business Address Acceptable)
Check one  Trust, go to 2  Business Entity, complete the box, then go to 2	Check one  ☐ Trust, go to 2 ☐ Business Entity, complete the box, then go to 2
GENERAL DESCRIPTION OF THIS BUSINESS	GENERAL DESCRIPTION OF THIS BUSINESS
FAIR MARKET VALUE IF APPLICABLE, LIST DATE:	FAIR MARKET VALUE IF APPLICABLE, LIST DATE;
\$0 - \$1,999	\$0 - \$1,999
\$2,000 - \$10,000	\$2,000 - \$10,000
\$100,001 - \$1,000,000 Over \$1,000,000	\$1,00,001 - \$1,000,000 Over \$1,000,000
NATURE OF INVESTMENT	NATURE OF INVESTMENT
Partnership Sole Proprietorship Other	Partnership Sole Proprietorship Other
YOUR BUSINESS POSITION	YOUR BUSINESS POSITION
▶ 2. IDENTIFY THE GROSS INCOME RECEIVED (INCLUDE YOUR PRO RATA SHARE OF THE GROSS INCOME TO THE ENTITY/TRUST)	▶ 2. IDENTIFY THE GROSS INCOME RECEIVED (INCLUDE YOUR PRO RATA SHARE OF THE GROSS INCOME <u>TO</u> THE ENTITY/TRUST)
\$0 - \$499 \$10,001 - \$100,000	\$0 - \$499 \$10,001 - \$100,000 \$500 - \$1,000 \$0VER \$100,000
☐ \$500 - \$1,000 ☐ OVER \$100,000 ☐ \$1,001 - \$10,000	\$500 - \$1,000 OVER \$100,000 S1,001 - \$10,000
➤ 3. LIST THE NAME OF EACH REPORTABLE SINGLE SOURCE OF INCOME OF \$10,000 OR MORE (Attach a separate sheet if necessary)	➤ 3. LIST THE NAME OF EACH REPORTABLE SINGLE SOURCE OF INCOME OF \$10,000 OR MORE (Atlach a separate sheet if necessary.)
None or Names listed below	None or Names listed below
▶ 4. INVESTMENTS AND INTERESTS IN REAL PROPERTY HELD OR LEASED BY THE BUSINESS ENTITY OR TRUST	► 4. INVESTMENTS AND INTERESTS IN REAL PROPERTY HELD OR LEASED BY THE BUSINESS ENTITY OR TRUST
Chèck one box:	Check one box:
☐ INVESTMENT X REAL PROPERTY	☐ INVESTMENT ☐ REAL PROPERTY
Name of Business Entity, if Investment, <u>or</u> Assessor's Parcel Number or Street Address of Real Property	Name of Business Entity, if Investment, or Assessor's Parcel Number or Street Address of Real Property
San Francisco	
Description of Business Activity <u>or</u> City or Other Precise Location of Real Property	Description of Business Activity <u>or</u> City or Other Precise Location of Real Property
FAIR MARKET VALUE IF APPLICABLE, LIST DATE:	FAIR MARKET VALUE IF APPLICABLE, LIST DATE:
\$2,000 - \$10,000 \$10,001 - \$100,000	\$2,000 - \$10,000 \$10,001 - \$100,000 \$10,001 - \$100,000
\$100,001 - \$1,000,000 ACQUIRED DISPOSED	\$100,001 - \$1,000,000 ACQUIRED DISPOSED
X Over \$1,000,000	Over \$1,000,000
NATURE OF INTEREST  X Property Ownership/Deed of Trust  Stock  Partnership	NATURE OF INTEREST  Property Ownership/Deed of Trust  Stock  Partnership
Leasehold Other	Leasehold Other
Check box if additional schedules reporting investments or real property are attached	Check box if additional schedules reporting investments or real property are attached

## **SCHEDULE A-2** Investments, Income, and Assets of Business Entities/Trusts (Ownership Interest is 10% or Greater)

CALIFOR	NIA FORM 700	THE PERSON NAMED IN
FAIR POLITICA	L PRACTICES COMMISSION	
Name	-	•
Tahbazof,	Yosef	_

1. BUSINESS ENTITY OR TRUST	▶ 1. BUSINESS ENTITY OR TRUST
SST Investments, LLC(CONTINUATION)	
Name	Name
Address (Business Address Acceptable)	Address (Business Address Acceptable)
Check one	Check one
☐ Trust, go to 2 ☐ Business Entity, complete the box, then go to 2	☐ Trust, go to 2 ☐ Business Entity, complete the box, then go to 2
GENERAL DESCRIPTION OF THIS BUSINESS	GENERAL DESCRIPTION OF THIS BUSINESS
FAIR MARKET VALUE IF APPLICABLE, LIST DATE:	FAIR MARKET VALUE IF APPLICABLE, LIST DATE:
\$2,000 - \$10,000	\$2,000 - \$10,000
\$10,001 - \$100,000 ACQUIRED DISPOSED	\$10,001 - \$100,000 ACQUIRED DISPOSED
Over \$1,000,000	Over \$1,000,000
NATURE OF INVESTMENT	NATURE OF INVESTMENT
Partnership Sole Proprietorship Other	Partnership Sole Proprietorship Other
YOUR BUSINESS POSITION	YOUR BUSINESS POSITION
➤ 2. IDENTIFY THE GROSS INCOME RECEIVED (INCLUDE YOUR PRO RATA SHARE OF THE GROSS INCOME TO THE ENTITY/TRUST)	▶ 2. IDENTIFY THE GROSS INCOME RECEIVED (INCLUDE YOUR PRO RATA SHARE OF THE GROSS INCOME TO THE ENTITY/TRUST)
☐ \$0 - \$499 ☐ \$10,001 - \$100,000 ☐ \$500 - \$1,000 ☐ OVER \$100,000	
\$1,001 - \$10,000	\$1,001 - \$10,000
▶ 3. LIST THE NAME OF EACH REPORTABLE SINGLE SOURCE OF	➤ 3. LIST THE NAME OF EACH REPORTABLE SINGLE SOURCE OF
INCOME OF \$10,000 OR MORE (Attach a separate sheet if necessary.)  None or Names listed below	INCOME OF \$10,000 OR MORE (Attach a separate sheet if necessary.)  None or Names listed below
Trained liefed soles.	Trained local policy
▶ 4. INVESTMENTS AND INTERESTS IN REAL PROPERTY HELD OR	► 4. INVESTMENTS AND INTERESTS IN REAL PROPERTY HELD OR
LEASED BY THE BUSINESS ENTITY OR TRUST	LEASED BY THE BUSINESS ENTITY OR TRUST
Check one box:	Check one box:
☐ INVESTMENT	INVESTMENT REAL PROPERTY
Name of Business Entity, if Investment, or	Name of Business Entity, if Investment, or
Assessor's Parcel Number or Street Address of Real Property	Assessor's Parcel Number or Street Address of Real Property
San Francisco	Description of Business Activity or
Description of Business Activity <u>or</u> City or Other Precise Location of Real Property	Description of Business Activity or City or Other Precise Location of Real Property
FAIR MARKET VALUE IF APPLICABLE, LIST DATE:	FAIR MARKET VALUE IF APPLICABLE, LIST DATE:
\$2,000 - \$10,000	\$2,000 - \$10,000
\$10,001 - \$100,000	\$10,001 - \$100,000
X Over \$1,000,000	Over \$1,000,000
NATURE OF INTEREST	NATURE OF INTEREST
X Property Ownership/Deed of Trust	Property Ownership/Deed of Trust Stock Partnership
Leasehold Other	Leasehold Other
Yrs. remaining	Yrs. remaining
Check box if additional schedules reporting investments or real property are attached	Check box if additional schedules reporting investments or real property are attached
Comments:	FPPC Form 700 (2018/2019) Sch. A-2

### **SCHEDULE A-2**

## Investments, Income, and Assets of Business Entities/Trusts (Ownership Interest is 10% or Greater)

CALIFOR	NIA FO	RM T	70	
FAIR POLITICA Name			MISSIC	M
Tahbazof,	Yosef	<del></del>		

► 1. BUSINESS ENTITY OR TRUST	► 1. BUSINESS ENTITY OR TRUST
SST Investments, LLC(CONTINUATION)  Name	Name
Address (Business Address Acceptable)  Check one  Trust, go to 2  Business Entity, complete the box, then go to 2	Address (Business Address Acceptable)  Check one  Trust, go to 2  Business Entity, complete the box, then go to
GENERAL DESCRIPTION OF THIS BUSINESS  FAIR MARKET VALUE	GENERAL DESCRIPTION OF THIS BUSINESS  FAIR MARKET VALUE
\$10,001 - \$100,000 \$500 - \$1,000 \$1,001 - \$10,000 \$1,001 - \$10,000 \$1,001 - \$10,000	SHARE OF THE GROSS INCOME TO THE ENTITY/TRUST)  \$0 - \$499
INCOME OF \$10,000 OR MORE (Attach a separate sheet if necessary.)  None or Names listed below	INCOME OF \$10,000 OR MORE (Attach a separate sheet if necessary.)  None or Names listed below
- 4. INVESTMENTS AND INTERESTS IN REAL PROPERTY HELD OR LEASED BY THE BUSINESS ENTITY OR TRUST  Check one box:  INVESTMENT  X REAL PROPERTY	► 4. INVESTMENTS AND INTERESTS IN REAL PROPERTY HELD OR LEASED BY THE BUSINESS ENTITY OR TRUST  Check one box:  □ INVESTMENT □ REAL PROPERTY
Name of Business Entity, if Investment, <u>or</u> Assessor's Parcel Number or Street Address of Real Property San Francisco	Name of Business Entity, if Investment, <u>or</u> Assessor's Parcel Number or Street Address of Real Property
Description of Business Activity or City or Other Precise Location of Real Property  FAIR MARKET VALUE	Description of Business Activity or City or Other Precise Location of Real Property  FAIR MARKET VALUE
NATURE OF INTEREST  X Property Ownership/Deed of Trust Stock Partnership  Leasehold Other	NATURE OF INTEREST Property Ownership/Deed of Trust Stock Partnership Leasehold Yrs. remaining Other
Check box if additional schedules reporting investments or real property are attached  Comments:	Check box if additional schedules reporting investments or real property are attached  FPPC Form 700 (2018/2019) Sch.

### SCHEDULE A-2 Investments, Income, and Assets of Business Entities/Trusts

CALIFOR		700 commission
Name		
Tahbazof,	Yosef	

► 1. BUSINESS ENTITY OR TRUST	➤ 1. BUSINESS ENTITY OR TRUST
SST Investments, LLC(CONTINUATION)	
Name	Name
Address (Business Address Acceptable)	Address (Business Address Acceptable)
Check one  Trust, go to 2  Business Entity, complete the box, then go to 2	Check one  Trust, go to 2  Business Entity, complete the box, then go to 2
GENERAL DESCRIPTION OF THIS BUSINESS .	GENERAL DESCRIPTION OF THIS BUSINESS
FAIR MARKET VALUE IF APPLICABLE, LIST DATE:	FAIR MARKET VALUE IF APPLICABLE, LIST DATE:
\$0 - \$1,999	\$0 - \$1,999
\$2,000 - \$10,000	\$2,000 - \$10,000
\$100,001 - \$1,000,000 Over \$1,000,000	
NATURE OF INVESTMENT	NATURE OF INVESTMENT
Partnership Sole Proprietorship Other	Partnership Sole Proprietorship Other
YOUR BUSINESS POSITION	YOUR BUSINESS POSITION
<ul> <li>2. IDENTIFY THE GROSS INCOME RECEIVED (INCLUDE YOUR PRO RATA SHARE OF THE GROSS INCOME TO THE ENTITY/TRUST)</li> </ul>	➤ 2. IDENTIFY THE GROSS INCOME RECEIVED (INCLUDE YOUR PRO RATA SHARE OF THE GROSS INCOME TO THE ENTITY/TRUST)
\$0 - \$499 \$10,001 - \$100,000	\$0 - \$499 \$10,001 - \$100,000
\$500 - \$1,000	\$500 - \$1,000
▶ 3. LIST THE NAME OF EACH REPORTABLE SINGLE SOURCE OF	➤ 3. LIST THE NAME OF EACH REPORTABLE SINGLE SOURCE OF
INCOME OF \$10,000 OR MORE (Atlach a separate sheet if necessary.)  None or Names listed below	INCOME OF \$10,000 OR MORE (Attach a separate sheet if necessary.)  None or Names listed below
. ,	
▶ 4. INVESTMENTS AND INTERESTS IN REAL PROPERTY HELD OR	► 4. INVESTMENTS AND INTERESTS IN REAL PROPERTY HELD OR
LEASED BY THE BUSINESS ENTITY OR TRUST Check one box:	LEASED BY THE BUSINESS ENTITY OR TRUST  Check one box:
INVESTMENT X REAL PROPERTY	☐ INVESTMENT ☐ REAL PROPERTY
· · · · · · · · · · · · · · · · · · ·	
Name of Business Entity, if Investment, or	Name of Business Entity, if Investment, or
Assessor's Parcel Number or Street Address of Real Property	Assessor's Parcel Number or Street Address of Real Property
San Francisco  Description of Business Activity <u>or</u>	Description of Business Activity or
City or Other Precise Location of Real Property	City or Other Precise Location of Real Property .
FAIR MARKET VALUE IF APPLICABLE, LIST DATE:	FAIR MARKET VALUE IF APPLICABLE, LIST DATE:
\$10,001 - \$100,000/1 <u>8</u>	\$10,001 - \$100,000// <u>18</u>
\$1,000,001 - \$1,000,000 ACQUIRED DISPOSED  X Over \$1,000,000	\$100,001 - \$1,000,000 ACQUIRED DISPOSED  Over \$1,000,000
NATURE OF INTEREST	NATURE OF INTEREST
X Property Ownership/Deed of Trust	Property Ownership/Deed of Trust Stock Partnership
Leasehold Other	Leasehold Other
Check box if additional schedules reporting investments or real property are attached	Check box if additional schedules reporting investments or real property are attached
	· -

## SCHEDULE A-2 Investments, Income, and Assets of Business Entities/Trusts

AN ISONIA FORM 700	
CALIFORNIA FORM / UL FAIR POLITICAL PRACTICES COMMISSION	
Name	
Tahbazof, Yosef	

► 1. BUSINESS ENTITY OR TRUST	► 1. BUSINESS ENTITY OR TRUST
SYTS Investments, LLC(CONTINUATION)	•
Name ·	Name
Address (Business Address Acceptable)	Address (Business Address Acceptable)
Check one	Check one
☐ Trust, go to 2 ☐ Business Entity, complete the box, then go to 2	☐ Trust, go to 2 ☐ Business Entity, complete the box, then go to 2
GENERAL DESCRIPTION OF THIS BUSINESS	GENERAL DESCRIPTION OF THIS BUSINESS
FAIR MARKET VALUE IF APPLICABLE, LIST DATE:	FAIR MARKET VALUE IF APPLICABLE, LIST DATE:
\$\begin{align*} \begin{align*} \begi	\$0 - \$1,999 \$1,900 - \$1,000 / 1/18 / 1/18
\$2,000 - \$10,000	\$2,000 - \$10,000
\$100,001 - \$1,000,000	\$100,001 - \$1,000,000
Over \$1,000,000	Over \$1,000,000
NATURE OF INVESTMENT  Partnership Sole Proprietorship	NATURE OF INVESTMENT Partnership Sole Proprietorship
Other	Other
YOUR BUSINESS POSITION	YOUR BUSINESS POSITION
► 2. IDENTIFY THE GROSS INCOME RECEIVED (INCLUDE YOUR PRO RATA SHARE OF THE GROSS INCOME <u>10</u> THE ENTITY/TRUST)	► 2. IDENTIFY THE GROSS INCOME RECEIVED (INCLUDE YOUR PRO RATA SHARE OF THE GROSS INCOME <u>TO</u> THE ENTITY/TRUST)
□ \$0 - \$499 □ \$10,001 - \$100,000	\$0 - \$499 \$10,001 - \$100,000
\$500 - \$1,000 OVER \$100,000	\$500 - \$1,000
	> 3. LIST THE NAME OF EACH REPORTABLE SINGLE SOURCE OF
INCOME OF \$10,000 OR MORE (Attach a separate sheet if necessary.)	INCOME OF \$10,000 OR MORE (Attach a separate sheet if necessary.)
None or Names listed below	None or Names listed below
► 4. INVESTMENTS AND INTERESTS IN REAL PROPERTY HELD OR LEASED BY THE BUSINESS ENTITY OR TRUST	► 4. INVESTMENTS AND INTERESTS IN REAL PROPERTY HELD OR LEASED BY THE BUSINESS ENTITY OR TRUST
Check one box:	Check one box;
☐ INVESTMENT X REAL PROPERTY	☐ INVESTMENT ☐ REAL PROPERTY
Name of Business Entity, if Investment, or	Name of Business Entity, if Investment, or
Assessor's Parcel Number or Street Address of Real Property	Assessor's Parcel Number or Street Address of Real Property
San Francisco	
Description of Business Activity <u>or</u> City or Other Precise Location of Real Property	Description of Business Activity <u>or.</u> City or Other Precise Location of Real Property
CAID MADIZET VALUE IE ADDITOADIE LIGEDATE.	FAID MADIZET VALUE
FAIR MARKET VALUE IF APPLICABLE, LIST DATE:  [ \$2,000 - \$10,000	FAIR MARKET VALUE IF APPLICABLE, LIST DATE:  ☐ \$2,000 - \$10,000
\$10,001 - \$100,000	\$10,001 - \$100,000
\$100,001 - \$1,000,000 ACQUIRED DISPOSED .  X Over \$1,000,000	\$100,001 - \$1,000,000 ACQUIRED DISPOSED  Over \$1,000,000
NATURE OF INTEREST  X Property Ownership/Deed of Trust Stock Partnership	NATURE OF INTEREST  Property Ownership/Deed of Trust  Stock  Partnership
Leasehold Other	Leasehold Other
Check box if additional schedules reporting investments or real property are attached	Check box if additional schedules reporting investments or real property are attached
	1 are analytical

## **SCHEDULE A-2** Investments, Income, and Assets of Business Entities/Trusts (Ownership Interest is 10% or Greater)

CALIFORNIA FORM FAIR POLITICAL PRACTICES COMMISSION Name Tahbazof, Yosef

▶ 1. BUSINESS ENTITY OR TRUST	► 1. BUSINESS ENTITY OR TRUST
SYTS Investments, LLC(CONTINUATION)	
Name	Name
Address (Business Address Acceptable)	Address (Business Address Acceptable)
Check one ☐ Trust, go to 2 ☐ Business Entity, complete the box, then go to 2	Check one  Trust, go to 2  Business Entity, complete the box, then go to 2
GENERAL DESCRIPTION OF THIS BUSINESS	GENERAL DESCRIPTION OF THIS BUSINESS
FAIR MARKET VALUE IF APPLICABLE, LIST DATE:  \$\begin{array}{cccccccccccccccccccccccccccccccccccc	FAIR MARKET VALUE IF APPLICABLE, LIST DATE:  \$0 - \$1,999
NATURE OF INVESTMENT Partnership Sole Proprietorship Other  Other	NATURE OF INVESTMENT Partnership Sole Proprietorship Other
YOUR BUSINESS POSITION	YOUR BUSINESS POSITION
2. IDENTIFY THE GROSS INCOME RECEIVED (INCLUDE YOUR PRO RATA SHARE OF THE GROSS INCOME TO THE ENTITY/TRUST)  \$0 - \$499	> 2. IDENTIFY THE GROSS INCOME RECEIVED (INCLUDE YOUR PRO RATA SHARE OF THE GROSS INCOME TO THE ENTITY/TRUST)  \$0 - \$499
> 3. LIST THE NAME OF EACH REPORTABLE SINGLE SOURCE OF INCOME OF \$10,000 OR MORE (Attach a separate sheet if inscessary.)  None or Names listed below	➤ 3. LIST THE NAME OF EACH REPORTABLE SINGLE SOURCE OF INCOME OF \$10,000 OR MORE (Attach a separate sheet if necessary)  None or Names listed below
➤ 4. INVESTMENTS AND INTERESTS IN REAL PROPERTY HELD OR LEASED BY THE BUSINESS ENTITY OR TRUST	► 4. INVESTMENTS AND INTERESTS IN REAL PROPERTY HELD OR LEASED BY THE BUSINESS ENTITY OR TRUST
Check one box:	Check one box:
☐ INVESTMENT	INVESTMENT REAL PROPERTY
Name of Business Entity, if Investment, <u>or</u> Assessor's Parcel Number or Street Address of Real Property	Name of Business Entity, if Investment, <u>or</u> Assessor's Parcel Number or Street Address of Real Property
San Francisco  Description of Business Activity or  City or Other Precise Location of Real Property	Description of Business Activity <u>or</u> City or Other Precise Location of Real Property
FAIR MARKET VALUE   IF APPLICABLE, LIST DATE:   \$2,000 - \$10,000	FAIR MARKET VALUE IF APPLICABLE, LIST DATE:  \$2,000 - \$10,000
NATURE OF INTEREST  ☐ Property Ownership/Deed of Trust ☐ Stock ☐ Partnership	NATURE OF INTEREST  Property Ownership/Deed of Trust  Stock  Partnership
Leasehold Other	Leasehold Other
Yrs. remaining  Check box if additional schedules reporting investments or real property are attached	Yrs. remaining  Check box if additional schedules reporting investments or real property are attached
Comments:	FPPC Form 700 (2018/2019) Sch. A-2

## **SCHEDULE A-2** Investments, Income, and Assets of Business Entities/Trusts (Ownership Interest is 10% or Greater)

CALIFORNIA FORM 700	Commence of the last of the la
FAIR POLITICAL PRACTICES COMMISSION Name	
Tahbazof, Yosef	_

► 1. BUSINESS ENTITY OR TRUST	► 1. BUSINESS ENTITY OR TRUST
SYTS Investments, LLC(CONTINUATION)	
Name	Name
Address (Business Address Acceptable)	Address (Business Address Acceptable)
Check one	Check one
☐ Trust, go to 2 ☐ Business Entity, complete the box, then go to 2	☐ Trust, go to 2 ☐ Business Entity, complete the box, then go to 2
GENERAL DESCRIPTION OF THIS BUSINESS	GENERAL DESCRIPTION OF THIS BUSINESS
FAIR MARKET VALUE IF APPLICABLE, LIST DATE:	FAIR MARKET VALUE IF APPLICABLE, LIST DATE:
\$0 - \$1,999 \$2,000 - \$10,000 / 18 / 18	\$0 - \$1,999 \$2,000 - \$10,000 / 1/18 / 1/18
\$2,000 - \$10,000	\$2,000 - \$10,000
\$100,001 - \$1,000,000	\$100,001 - \$1,000,000 .
Over \$1,000,000	Over \$1,000,000
NATURE OF INVESTMENT	NATURE OF INVESTMENT
Partnership Sole Proprletorship Other	Partnership Sole Proprietorship. Other
YOUR BUSINESS POSITION	YOUR BUSINESS POSITION
► 2. IDENTIFY THE GROSS INCOME RECEIVED (INCLUDE YOUR PRO RATA SHARE OF THE GROSS INCOME TO THE ENTITY/TRUST)	► 2. IDENTIFY THE GROSS INCOME RECEIVED (INCLUDE YOUR PRO RATA SHARE OF THE GROSS INCOME TO THE ENTITY/TRUST)
☐ \$0 - \$499 ☐ \$10,001 - \$100,000	□ \$0 - \$499 □ \$10,001 - \$100,000
S500 - \$1,000 OVER \$100,000	\$500 - \$1,000 OVER \$100,000
LJ \$1,001 - \$10,000	\$1,001 - \$10,000
➤ 3. LIST THE NAME OF EACH REPORTABLE SINGLE SOURCE OF INCOME OF \$10,000 OR MORE (Attach a separate sheet if necessary.)	▶ 3. LIST THE NAME OF EACH REPORTABLE SINGLE SOURCE OF INCOME OF \$10,000 OR MORE (Attach a separate sheet if necessary.)
None or Names listed below	☐ None or ☐ Names listed below
► 4. INVESTMENTS AND INTERESTS IN REAL PROPERTY HELD OR LEASED <u>BY</u> THE BUSINESS ENTITY OR TRUST	► 4. INVESTMENTS AND INTERESTS IN REAL PROPERTY HELD OR LEASED BY THE BUSINESS ENTITY OR TRUST
Check one box:	Check one box:
INVESTMENT X REAL PROPERTY	INVESTMENT REAL PROPERTY
	<del>-</del>
Name of Business Entity, if Investment, or	Name of Business Entity, if Investment, or
Assessor's Parcel Number or Street Address of Real Property	Assessor's Parcel Number or Street Address of Real Property
San Francisco	
Description of Business Activity or	Description of Business Activity or
City or Other Precise Location of Real Property	City or Other Precise Location of Real Property
FAIR MARKET VALUE IF APPLICABLE, LIST DATE:	FAIR MARKET VALUE IF APPLICABLE, LIST DATE:
\$2,000 - \$10,000 \$10,001 - \$100,000	\$2,000 - \$10,000 \$10,001 - \$100,000/18
\$10,001 - \$100,000	\$100,001 - \$1,000,000 ACQUIRED DISPOSED
Over \$1,000,000	Over \$1,000,000
NATURE OF INTEREST	NATURE OF INTEREST
X Property Ownership/Deed of Trust Stock Partnership	Property Ownership/Deed of Trust Stock Partnership
Leasehold Other	Leasehold Other
Check box if additional schedules reporting investments or real property are attached	Check box if additional schedules reporting investments or real property are attached

### SCHEDULE A-2 Investments, Income, and Assets of Business Entities/Trusts

	YN
CALIFORNIA FORM  FAIR POLITICAL PRACTICES COMMISS	ION
Name	
Tahbazof, Yosef	

▶ 1. BUSINESS ENTITY OR TRUST	► 1. BUSINESS ENTITY OR TRUST
SYTS Investments, LLC(CONTINUATION)	
Name .	Name
Address (Business Address Acceptable)	Address (Business Address Acceptable)
Check one  ☐ Trust, go to 2 ☐ Business Entity, complete the box, then go to 2	Check one  ☐ Trust, go to 2 ☐ Business Entity, complete the box, then go to 2
GENERAL DESCRIPTION OF THIS BUSINESS	GENERAL DESCRIPTION OF THIS BUSINESS
FAIR MARKET VALUE IF APPLICABLE, LIST DATE:	FAIR MARKET VALUE IF APPLICABLE, LIST DATE:
\$0 - \$1,999	\$0 - \$1,999
NATURE OF INVESTMENT Partnership Sole Proprietorship Other	NATURE OF INVESTMENT Partnership Sole Proprietorship Other
YOUR BUSINESS POSITION	YOUR BUSINESS POSITION
➤ 2. IDENTIFY THE GROSS INCOME RECEIVED (INCLUDE YOUR PRO RATA SHARE OF THE GROSS INCOME TO THE ENTITY/TRUST)	➤ 2. IDENTIFY THE GROSS INCOME RECEIVED (INCLUDE YOUR PRO RATA SHARE OF THE GROSS INCOME TO THE ENTITY/TRUST)
\$0 - \$499	\$0 - \$499 \$10,001 - \$100,000 OVER \$100,000 OVER \$100,000
3. LIST THE NAME OF EACH REPORTABLE SINGLE SOURCE OF INCOME OF \$10,000 OR MORE (Attach a separate sheet if necessary.)      None or Names listed below	➤ 3. LIST THE NAME OF EACH REPORTABLE SINGLE SOURCE OF INCOME OF \$10,000 OR MORE (Attach a separate sheet if necessary.)  None or Names listed below
► 4. INVESTMENTS AND INTERESTS IN REAL PROPERTY HELD OR LEASED BY THE BUSINESS ENTITY OR TRUST  Check one box:	▶ 4. INVESTMENTS AND INTERESTS IN REAL PROPERTY HELD OR LEASED BY THE BUSINESS ENTITY OR TRUST  Check one box:
☐ INVESTMENT X REAL PROPERTY	☐ INVESTMENT ☐ REAL PROPERTY
Name of Business Entity, if Investment, <u>or</u> Assessor's Parcel Number or Street Address of Real Property San Jose	Name of Business Entity, if Investment, <u>or</u> Assessor's Parcel Number or Street Address of Real Property
Description of Business Activity <u>or</u> City or Other Precise Location of Real Property	Description of Business Activity or City or Other Precise Location of Real Property
FAIR MARKET VALUE   IF APPLICABLE, LIST DATE:   \$2,000 - \$10,000   / 18	FAIR MARKET VALUE   IF APPLICABLE, LIST DATE:   \$2,000 - \$10,000   / 18
NATURE OF INTEREST  ☑ Property Ownership/Deed of Trust ☐ Stock ☐ Partnership	NATURE OF INTEREST Property Ownership/Deed of Trust Stock Partnership
Leasehold Other	Leasehold Other
Yrs. remaining  Check box if additional schedules reporting investments or real property are attached	Yrs. remaining  Check box if additional schedules reporting investments or real property are attached

## **SCHEDULE B** Interests in Real Property (Including Rental Income)

CALIFORNIA FORM 700 FAIR POLITICAL PRACTICES COMMISSION
Name
Tahbazof, Yosef

ASSESSOR'S PARCEL NUMBER OR STREET ADDRESS	► ASSESSOR'S PARCEL NUMBER OR STREET ADDRESS
50-52 Elgin Park	
CITY	CITY
San Francisco	
FAIR MARKET VALUE IF APPLICABLE, LIST DATE:	FAIR MARKET VALUE IF APPLICABLE, LIST DATE:
\$10,001 - \$100,000	\$10,001 - \$100,000
\$100,001 - \$1,000,000 ACQUIRED DISPOSED	\$100,001 - \$1,000,000 ACQUIRED DISPOSED
X Over \$1,000,000	Over \$1,000,000
NATURE OF INTEREST	NATURE OF INTERFET
NATURE OF INTEREST  X Ownership/Deed of Trust Easement	NATURE OF INTEREST  Ownership/Deed of Trust  Easement
A Contensitipineed of finds.	CWINIONIPLECT OF THAT
Leasehold	Leasehold Dubble
Yrs. remaining Other	Yrs. remaining Other
IF RENTAL PROPERTY, GROSS INCOME RECEIVED	IF RENTAL PROPERTY, GROSS INCOME RECEIVED
S0 - \$499 S500 - \$1,000 S1,001 - \$10,000	S0 - \$499 S500 - \$1,000 S1,001 - \$10,000
☐ \$10,001 - \$100,000 ☐ OVER \$100,000	S10,001 - \$100,000 OVER \$100,000
SOURCES OF RENTAL INCOME: If you own a 10% or greater interest, list the name of each tenant that is a single source of income of \$10,000 or more.	SOURCES OF RENTAL INCOME: If you own a 10% or greater interest, list the name of each tenant that is a single source of income of \$10,000 or more.
None	☐ None
'	
	· ·
business on terms available to members of the public	al lending institution made in the lender's regular course of without regard to your official status. Personal loans and
	without regard to your official status. Personal loans and
business on terms available to members of the public	without regard to your official status. Personal loans and
business on terms available to members of the public loans received not in a lender's regular course of busin	without regard to your official status. Personal loans and ness must be disclosed as follows:
business on terms available to members of the public loans received not in a lender's regular course of busin NAME OF LENDER*	without regard to your official status. Personal loans and ness must be disclosed as follows:  NAME OF LENDER*
business on terms available to members of the public loans received not in a lender's regular course of busin	without regard to your official status. Personal loans and ness must be disclosed as follows:
business on terms available to members of the public loans received not in a lender's regular course of busin NAME OF LENDER*  ADDRESS (Business Address Acceptable)	without regard to your official status. Personal loans and ness must be disclosed as follows:  NAME OF LENDER*  ADDRESS (Business Address Acceptable)
business on terms available to members of the public loans received not in a lender's regular course of busin NAME OF LENDER*	without regard to your official status. Personal loans and ness must be disclosed as follows:  NAME OF LENDER*
business on terms available to members of the public loans received not in a lender's regular course of busin NAME OF LENDER*  ADDRESS (Business Address Acceptable)	without regard to your official status. Personal loans and ness must be disclosed as follows:  NAME OF LENDER*  ADDRESS (Business Address Acceptable)  BUSINESS ACTIVITY, IF ANY, OF LENDER
business on terms available to members of the public loans received not in a lender's regular course of busin NAME OF LENDER*  ADDRESS (Business Address Acceptable)	without regard to your official status. Personal loans and ness must be disclosed as follows:  NAME OF LENDER*  ADDRESS (Business Address Acceptable)
business on terms available to members of the public loans received not in a lender's regular course of busin NAME OF LENDER*  ADDRESS (Business Address Acceptable)  BUSINESS ACTIVITY, IF ANY, OF LENDER	without regard to your official status. Personal loans and ness must be disclosed as follows:  NAME OF LENDER*  ADDRESS (Business Address Acceptable)  BUSINESS ACTIVITY, IF ANY, OF LENDER
business on terms available to members of the public loans received not in a lender's regular course of busin NAME OF LENDER*  ADDRESS (Business Address Acceptable)  BUSINESS ACTIVITY, IF ANY, OF LENDER  INTEREST RATE  Mone  None	without regard to your official status. Personal loans and ness must be disclosed as follows:  NAME OF LENDER*  ADDRESS (Business Address Acceptable)  BUSINESS ACTIVITY, IF ANY, OF LENDER  INTEREST RATE TERM (Months/Years)
business on terms available to members of the public loans received not in a lender's regular course of busin NAME OF LENDER*  ADDRESS (Business Address Acceptable)  BUSINESS ACTIVITY, IF ANY, OF LENDER  INTEREST RATE TERM (Months/Years)	without regard to your official status. Personal loans and ness must be disclosed as follows:  NAME OF LENDER*  ADDRESS (Business Address Acceptable)  BUSINESS ACTIVITY, IF ANY, OF LENDER  INTEREST RATE TERM (Months/Years)  ———————————————————————————————————
business on terms available to members of the public loans received not in a lender's regular course of busin NAME OF LENDER*  ADDRESS (Business Address Acceptable)  BUSINESS ACTIVITY, IF ANY, OF LENDER  INTEREST RATE TERM (Months/Years)	without regard to your official status. Personal loans and ness must be disclosed as follows:  NAME OF LENDER*  ADDRESS (Business Address Acceptable)  BUSINESS ACTIVITY, IF ANY, OF LENDER  INTEREST RATE TERM (Months/Years)
business on terms available to members of the public loans received not in a lender's regular course of busin NAME OF LENDER*  ADDRESS (Business Address Acceptable)  BUSINESS ACTIVITY, IF ANY, OF LENDER  INTEREST RATE TERM (Months/Years)	without regard to your official status. Personal loans and ness must be disclosed as follows:  NAME OF LENDER*  ADDRESS (Business Address Acceptable)  BUSINESS ACTIVITY, IF ANY, OF LENDER  INTEREST RATE TERM (Months/Years)  ———————————————————————————————————
business on terms available to members of the public loans received not in a lender's regular course of busin NAME OF LENDER*  ADDRESS (Business Address Acceptable)  BUSINESS ACTIVITY, IF ANY, OF LENDER  INTEREST RATE TERM (Months/Years)	without regard to your official status. Personal loans and ness must be disclosed as follows:  NAME OF LENDER*  ADDRESS (Business Address Acceptable)  BUSINESS ACTIVITY, IF ANY, OF LENDER  INTEREST RATE TERM (Months/Years)
business on terms available to members of the public loans received not in a lender's regular course of busin NAME OF LENDER*  ADDRESS (Business Address Acceptable)  BUSINESS ACTIVITY, IF ANY, OF LENDER  INTEREST RATE TERM (Months/Years)	without regard to your official status. Personal loans and ness must be disclosed as follows:  NAME OF LENDER*  ADDRESS (Business Address Acceptable)  BUSINESS ACTIVITY, IF ANY, OF LENDER  INTEREST RATE TERM (Months/Years)  ———————————————————————————————————

### San Francisco BOARD OF SUPERVISORS

Date Printed:

March 21, 2017

Date Established:

December 24, 1998

Active

#### ASSESSMENT APPEALS BOARD NO. 2

#### Contact and Address:

Dawn Duran Assessment Appeals Board City Hall, Room 405

Phone: (415) 554-6778 Fax: (415) 554-6775

Email: Dawn.Duran@sfgov.org

#### **Authority:**

Administrative Code, Chapter 2B et seq. (Added by Ordinance No. 37-67; Amended by Ordinances Nos. 110-68, 82-94, 86-96, 393-98, 273-99, and 128-13) and California Revenue and Taxation Code, Section 1620-1630.

#### **Board Qualifications:**

The Assessment Appeals Board No. 2 consists of eight (8) members (five (5) regular members, and three (3) alternate members) all appointed by the Board of Supervisors. No person may concurrently hold a seat on more than one of the three Assessment Appeals Boards.

The Board members' term of office is three years, beginning on the first Monday in September. In the event of a vacancy, the newly appointed member shall serve for the remainder of the unexpired term.

The Board shall have the following qualifications as stated in the eligibility criteria set forth in California Revenue and Taxation Code, Section 1624.05, as follows: Must have a minimum of five years professional experience in the State of California as one of the following: Certified Public Accountant or Public Accountant; licensed Real Estate Broker; Attorney; or a Property Appraiser accredited by a nationally recognized professional organization, certified by the Office of Real Estate Appraisers, or certified by the State Board of Equalization.

Hearing Officers: The regular and alternate members of the Board shall also serve as hearing officers. The Clerk shall designate members to act as hearing officers for particular applications using a rotating system designed to assure that all members with the same priority level have an equal opportunity over time to participate as hearing officers. The Clerk shall designate hearing

"R Board Description" (Screen Print)

### San Francisco BOARD OF SUPERVISORS

officers in the following priority order: (1) the regular member of Assessment Appeals Board No. 3; (2) the alternate members of Assessment Appeals Board No. 3; (3) the alternate members of Assessment Appeals Board No. 2; (4) the alternate members of Assessment Appeals Board No. 1; (5) the regular members of Assessment Appeals Board No. 2; and (6) the regular members of Assessment Appeals Board No. 1. In their capacity as assessment hearing officers, the officers shall serve at the pleasure of and by contract with the Board of Supervisors.

It shall be the duty of each Assessment Appeals Board to equalize the valuation of the taxable property within the City and County for the purposes of taxation in the manner and subject to the limitations contained in Article XIII of the California State Constitution. Assessment Appeals Board No. 2 shall have jurisdiction to hear applications for reductions only for property assessed at less than \$50,000,000, excluding applications involving possessory interests or real property located all or in part within Assessor's Block Nos. 1-876 or 3701-3899, and reduction for residential real property consisting of four units or less within Assessor's Block Nos. 1-876 or 3701-3899.

Compensation: \$100 for each one-half day of service.

Report: Pursuant to California Revenue and Taxation Code, Section 1639, the hearing officer shall prepare a summary report of the proceedings together with a recommendation on the application and shall transmit this report and recommendation to the Clerk of the Board of Supervisors.

Sunset Clause: None

"R Board Description" (Screen Print)

#### **BOARD of SUPERVISORS**



City Hall
1 Dr. Carlton B. Goodlett Place, Room 244
San Francisco 94102-4689
Tel. No. 554-5184
Fax No. 554-5163
TDD/TTY No. 554-5227

#### **VACANCY NOTICE**

### **ASSESSMENT APPEALS BOARD NO. 2**

#### Replaces All Previous Notices

NOTICE IS HEREBY GIVEN of the following seat information and term expirations (in **bold**), appointed by the Board of Supervisors:

Seat 1, Louisa Mendoza, term expires September 3, 2021, must have a minimum of five years professional experience in the State of California as one of the following: certified public accountant or public accountant; licensed real estate broker; attorney; or a property appraiser accredited by a nationally recognized professional organization, certified by the Office of Real Estate Appraisers, or certified by the State Board of Equalization, for a three-year term.

**Seat 2**, succeeding John Lee, term expires September 2, 2019, must have a minimum of five years professional experience in the State of California as one of the following: certified public accountant or public accountant; licensed real estate broker; attorney; or a property appraiser accredited by a nationally recognized professional organization, certified by the Office of Real Estate Appraisers, or certified by the State Board of Equalization, for a three-year term ending September 5, 2022.

**Seat 3**, succeeding Mervin Conlan, term expires September 2, 2019, must have a minimum of five years professional experience in the State of California as one of the following: certified public accountant or public accountant; licensed real estate broker; attorney; or a property appraiser accredited by a nationally recognized professional organization, certified by the Office of Real Estate Appraisers, or certified by the State Board of Equalization, for a three-year term ending September 5, 2022.

**Seat 4,** succeeding Yosef Tahbazof, term expires September 2, 2019, must have a minimum of five years professional experience in the State of California as one of the following: certified public accountant or public accountant; licensed real estate broker; attorney; or a property appraiser accredited by a nationally recognized professional organization, certified by the Office of Real Estate Appraisers, or certified by the State Board of Equalization, for a three-year term ending September 5, 2022.

Seat 5, Daniel Hershkowitz, term expires September 6, 2021, must have a minimum of five years professional experience in the State of California as one of the following: certified public accountant or public accountant; licensed real estate broker; attorney; or a property appraiser accredited by a nationally recognized professional organization, certified by the Office of Real Estate Appraisers, or certified by the State Board of Equalization, for a three-year term.

Seat 6 (Alternate Member), Joyce Lewis, term expires September 6, 2021, must have a minimum of five years professional experience in the State of California as one of the following: certified public accountant or public accountant; licensed real estate broker; attorney; or a property appraiser accredited by a nationally recognized professional organization, certified by the Office of Real Estate Appraisers, or certified by the State Board of Equalization, for a three-year term.

Seat 7 (Alternate Member), Angela Cheung, term expires September 6, 2021, must have a minimum of five years professional experience in the State of California as one of the following: certified public accountant or public accountant; licensed real estate broker; attorney; or a property appraiser accredited by a nationally recognized professional organization, certified by the Office of Real Estate Appraisers, or certified by the State Board of Equalization, for a three-year term.

Seat 8 (Alternate Member), Elizabeth Zareh, term expires September 7, 2020, must have a minimum of five years professional experience in the State of California as one of the following: certified public accountant or public accountant; licensed real estate broker; attorney; or a property appraiser accredited by a nationally recognized professional organization, certified by the Office of Real Estate Appraisers, or certified by the State Board of Equalization, for a three-year term.

<u>Prohibition</u>: No member shall, within the three years immediately preceding his/her appointment to the Board, have been an employee of an assessor's office.

Report: None.

Sunset Date: None.

Additional information relating to the Assessment Appeals Board No. 2 may be obtained by reviewing Administrative Code, Chapter 2B, available at <a href="http://www.sfbos.org/sfmunicodes">http://www.sfbos.org/sfmunicodes</a> or by visiting the Assessment Appeals Board's website at <a href="http://www.sfbos.org/aab">http://www.sfbos.org/aab</a>.

Interested persons may obtain an application from the Assessment Appeals Board website at <a href="http://www.sfbos.org/aab">http://www.sfbos.org/aab</a> app or from the Rules Committee Clerk, and should be submitted to: 1 Dr. Carlton B. Goodlett Place, Room 244, San Francisco, CA 94102-4689. All applicants must be residents of San Francisco, unless otherwise stated.

Pursuant to Board of Supervisors Rules of Order 2.32 (Motion No. 05-92) all applicants applying for this Board must complete and submit, with their application, a copy (**not original**) of their Form 700, Statement of Economic Interests. Applications will not be considered if a copy of the Form 700 is not submitted. Form 700, Statement of Economic Interests, may be obtained at <a href="http://www.sfbos.org/form700">http://www.sfbos.org/form700</a>.


Next Steps: Applicants who meet minimum qualifications will be contacted by the Rules Committee Clerk once the Rules Committee Chair determines the date of the hearing. Members of the Rules Committee will consider the appointment(s) at the meeting and applicant(s) may be asked to state their qualifications. The appointment(s) of the individual(s) who are recommended by the Rules Committee will be forwarded to the Board of Supervisors for final approval.

Please Note: Depending upon the posting date, a vacancy may have already been filled. To determine if a vacancy for this Board is still available, or if you require additional information, please call the Rules Committee Clerk at (415) 554-5184.

Angela Calvillo Clerk of the Board

DATED/POSTED: July 1, 2019

# GENDER ANALYSIS OF COMMISSIONS AND BOARDS





City and County of San Francisco London N. Breed Mayor

Department on the Status of Women Emily M. Murase, PhD Director



### Acknowledgements

The data collection and analysis for this report was conducted by Public Policy Fellow Diana McCaffrey with support from Policy and Projects Director Elizabeth Newman, Associate Director Carol Sacco, and Director Emily Murase, PhD, at the San Francisco Department on the Status of Women.

The San Francisco Department on the Status of Women would like to thank the various policy body members, Commission secretaries, and department staff who graciously assisted in collecting demographic data and providing information about their respective policy bodies.

#### San Francisco Commission on the Status of Women

President Debbie Mesloh Vice President Breanna Zwart Commissioner Shokooh Miry Commissioner Carrie Schwab-Pomerantz Commissioner Andrea Shorter Commissioner Julie D. Soo

Emily M. Murase, PhD, Director Department on the Status of Women

This report is available at the San Francisco Department on the Status of Women website, <a href="https://sfgov.org/dosw/gender-analysis-reports">https://sfgov.org/dosw/gender-analysis-reports</a>.

## Contents

Table of Figures	3
Executive Summary	4
I. Introduction	7
II. Gender Analysis Findings	8
A. Gender	8
B. Race and Ethnicity	11
C. Race and Ethnicity by Gender	14
D. LGBTQ Identity	16
E. Disability Status	16
F. Veteran Status	17
G. Policy Bodies by Budget	
H. Comparison of Advisory Body and Commission and Board Demographics	19
I. Demographics of Mayoral, Supervisorial, and Total Appointees	. <sub>.</sub> 20
III. Conclusion	21
IV. Methodology and Limitations	23
Appondix	

## Table of Figures

Figure 1: Summary Data of Policy Body Demographics, 2019	8
Figure 2: 10-Year Comparison of Representation of Women on Policy Bodies	8
Figure 3: Commissions and Boards with Highest Percentages of Women, 2019 Compared to 2017, 2	2015
	9
Figure 4: Commissions and Boards with Lowest Percentage of Women, 2019 Compared to 2017, 20	)15
	10
Figure 5: Advisory Bodies with the Highest and Lowest Percentage of Women, 2019	10
Figure 6: 10-Year Comparison of People of Color's Representation of Policy Bodies	11
Figure 7: Race and Ethnicity of Appointees Compared to San Francisco Population, 2019	12
Figure 8: Commissions and Boards with Highest Percentage of People of Color, 2019 Compared to 2	2017,
2015	12
Figure 9: Commissions and Boards with Lowest Percentage of People of Color, 2019 Compared to 2	2017,
2015	13
Figure 10: Advisory Bodies with the Highest and Lowest Percentage of People of Color, 2019	14
Figure 11: 10-Year Comparison of Representation of Women of Color on Policy Bodies	14
Figure 12: Appointees by Race/Ethnicity and Gender, 2019	
Figure 13: San Francisco Population by Race/Ethnicity, 2019	15
Figure 14: LGBTQ Identity of Appointees, 2019	<u></u> 16
Figure 15: LGBTQ Population of Appointees, 2019	16
Figure 16: San Francisco Adult Population with a Disability by Gender, 2017	17
Figure 17: Appointees with One or More Disabilities by Gender, 2019	
Figure 18: San Francisco Adult Population with Military Service by Gender, 2017	17
Figure 19: Appointees with Military Service, 2019	17
Figure 20: Percent of Women, Women of Color, and People of Color on Commissions and Boards w	vith
Largest and Smallest Budgets in Fiscal Year 2018-2019	18
Figure 21: Demographics of Commissions and Boards with Largest Budgets, 2019	19
Figure 22: Demographics of Commissions and Boards with Smallest Budgets, 2019	19
Figure 23: Demographics of Appointees on Commission and Boards and Advisory Bodies, 2019	20
Figure 24: Demographics of Mayoral, Supervisorial, and Total Appointees, 2019	20
Figure 25: Policy Body Demographics, 2019	24
Figure 26: San Francisco Population Estimates by Race/Ethnicity, 2017	26
Figure 27: San Francisco Population Estimates by Race/Ethnicity and Gender, 2017	26

### **Executive Summary**

In 2008, San Francisco voters overwhelmingly approved a City Charter Amendment (section 4.101) establishing as City policy for the membership of Commissions and Boards to reflect the diversity of San Francisco's population, and that appointing officials be urged to support the nomination, appointment, and confirmation of these candidates. Additionally, it requires the San Francisco Department on the Status of Women to conduct and publish a gender analysis of Commissions and Boards every two years.

The 2019 Gender Analysis of Commissions and Boards includes more policy bodies such as task forces, committees, and advisory bodies, than previous analyses, which were limited to Commissions and Boards. Data was collected from 84 policy bodies and from a total of 741 members mostly appointed by the Mayor and Board of Supervisors. These policy bodies fall under two categories designated by the San Francisco Office of the City Attorney. The first category, referred to as "Commissions and Boards," are policy bodies with decision-making authority and whose members are required to submit financial disclosures to the Ethics Commission. The second category, referred to as "Advisory Bodies," are policy bodies with advisory function whose members do not submit financial disclosures to the Ethics Commission. This report examines policy bodies and appointees both comprehensively as a whole and separately by the two categories.

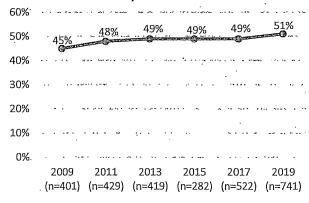
The 2019 Gender Analysis evaluates the representation of women; people of color; lesbian, gay, bisexual, transgender, queer, and questioning (LGBTQ) individuals; people with disabilities; and veterans on San Francisco policy bodies.

#### **Key Findings**

#### Gender

- Women's representation on policy bodies is 51%, slightly above parity with the San Francisco female population of 49%.
- Since 2009, there has been a small but steady increase in the representation of women on San Francisco policy bodies.

## 10-Year Comparison of Representation of Women on Policy Bodies

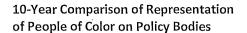


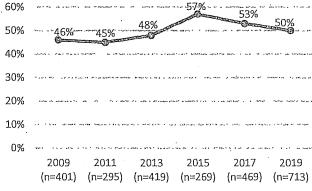
Source: SF DOSW Data Collection & Analysis.

<sup>&</sup>lt;sup>1</sup> "List of City Boards, Commissions, and Advisory Bodies Created by Charter, Ordinance, or Statute," Office of the City Attorney, https://www.sfcityattorney.org/wp-content/uploads/2016/01/Commission-List-08252017.pdf, (August 25, 2017).

#### Race and Ethnicity

- People of color are underrepresented on policy bodies compared to the population. Although people of color comprise 62% of San Francisco's population, just 50% of appointees identify as a race other than white.
- While the overall representation of people of color has increased between 2009 and 2019, as the Department collected data on more appointees, the representation of people of color has decreased over the last few years. The percentage of appointees of color decreased from 53% in 2017 to 49% in 2019.





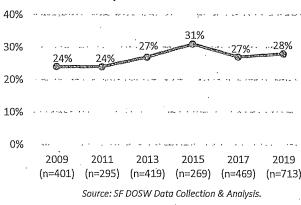
Source: SF DOSW Data Collection & Analysis.

As found in previous reports, Latinx and Asian groups are underrepresented on San Francisco policy bodies compared to the population. Latinx individuals are 14% of the population but make up only 8% of appointees. Asian individuals are 31% of the population but make up only 18% of appointees.

#### Race and Ethnicity by Gender

- ➤ On the whole, women of color are 32% of the San Francisco population, and 28% of appointees. Although still below parity, 28% is a slight increase compared to 2017, which showed 27% women of color appointees.
- Meanwhile, men of color are underrepresented at 21% of appointees compared to 31% of the San Francisco population.

## 10-Year Comparison of Representation of Women of Color on Policy Bodies



- ➤ Both White women and men are overrepresented on San Francisco policy bodies. White women are 23% of appointees compared to 17% of the San Francisco population. White men are 26% of appointees compared to 20% of the population.
- ➤ Black and African American women and men are well-represented on San Francisco policy bodies. Black women are 9% of appointees compared to 2.4% of the population, and Black men are 5% of appointees compared to 2.5% of the population.
- > Latinx women are 7% of the San Francisco population but 3% of appointees, and Latinx men are 7% of the population but 5% of appointees.
- Asian women are 17% of the San Francisco population but 11% of appointees, and Asian men are 15% of the population but just 7% of appointees.

#### **Additional Demographics**

- > Out of the 74% of appointees who responded to the survey question on LGBTQ identity, 19% identify as lesbian, gay, bisexual, transgender, nonbinary, queer, or questioning, and 81% of appointees identify as straight/heterosexual.
- > Out of the 70% of appointees who responded to the question on disability, 11% identify as having one or more disabilities, which is just below the 12% of the adult population with a disability in San Francisco.
- > Out of the 67% of appointees who responded to the question on veteran status, 7% have served in the military compared to 3% of the San Francisco population.

#### Proxies for Influence: Budget & Authority

- ➤ Although women are half of all appointees, those Commissions and Boards with the largest budgets have fewer women and especially fewer women of color. Meanwhile, women exceed representation on Boards and Commissions with the smallest budgets and women of color reach parity with the population on the smallest budgeted Commissions and Boards.
- > Although still underrepresented relative to the San Francisco population, there is a larger percentage of people of color on Commissions and Boards with both the largest and smallest budgets compared to overall appointees.
- > The percentage of total women is greater on Advisory Bodies than Commissions and Boards. Women are 54% of appointees on Advisory Bodies and 48% of appointees on Commissions and Boards. However, the percentages of people of color and women of color on Commissions and Boards exceed the percentages of people of color and women of color on Advisory Bodies.

#### **Appointing Authorities**

Mayoral appointments include 55% women, 52% people of color, and 30% women of color, which is more diverse by gender and race compared to both Supervisorial appointments and total appointments.

#### Demographics of Appointees Compared to the San Francisco Population

	Women	People of Color	Women of Color	LGBTQ	Disability Status	Veteran Status
San Francisco Population	49%	62%	32%	6%-15%*	12%	3%
Total Appointees	51%	50%	28%	19%	11%	7%
10 Largest Budgeted Commissions & Boards	41%	55%	23%		di garaga Egrapida	
10 Smallest Budgeted Commissions & Boards	52%	54%	32%		namena i su en en ancio. Na en	
Commissions and Boards	48%	52%	30%	ennementendendendenden.	nden guren grafe de mejpeen metro suignos meneros con	languagu dan
Advisory Bodies	54%	49%	28%		mis nemāt garams na parti. Montaus montaus damen	mannene Proposition

Sources: 2017 American Community Survey 5-Year Estimates, SF DOSW Data Collection & Analysis, 2019, \*Note: Estimates vary by source. See page 16 for a detailed breakdown.

### I. Introduction

Inspired by the 4th UN World Conference on Women in Beijing, San Francisco became the first city in the world to adopt a local ordinance reflecting the principles of the U.N. Convention on the Elimination of All Forms of Discrimination (CEDAW), an international bill of rights for women. The CEDAW Ordinance was passed unanimously by the San Francisco Board of Supervisors and signed into law by Mayor Willie L. Brown, Jr. on April 13, 1998.<sup>2</sup> In 2002, the CEDAW Ordinance was revised to address the intersection of race and gender and incorporate reference to the UN Convention on the Elimination of all Forms of Race Discrimination. The Ordinance requires City Government to take proactive steps to ensure gender equity and specifies "gender analysis" as a preventive tool to identify and address discrimination. Since 1998, the Department on the Status of Women has employed this tool to analyze the operations of 10 City Departments using a gender lens.

In 2007, the Department on the Status of Women conducted the first gender analysis to evaluate the number of women appointed to City Commissions and Boards. The findings of this analysis informed a City Charter Amendment developed by the Board of Supervisors for the June 2008 Election. This City Charter Amendment (Section 4.101) was overwhelmingly approved by voters and made it city policy that:

- The membership of Commissions and Boards are to reflect the diversity of San Francisco's population,
- Appointing officials are to be urged to support the nomination, appointment, and confirmation of these candidates, and
- The Department on the Status of Women is required to conduct and publish a gender analysis of Commissions and Boards every 2 years.

The 2019 Gender Analysis examines the representation of women; people of color; lesbian, gay, bisexual, transgender, queer, and questioning (LGBTQ) individuals; people with disabilities; and veterans on San Francisco policy bodies primarily appointed by the Mayor and the Board of Supervisors. This year's analysis included more outreach to policy bodies as compared to previous analyses that were limited to Commissions and Boards. As a result, more appointees were included in the data collection and analysis than even before. These policy bodies fall under two categories designated by the San Francisco Office of the City Attorney. The first category, referred to as "Commissions and Boards;" are policy bodies with decision-making authority and whose members are required to submit financial disclosures to the Ethics Commission, and the second category, referred to as "Advisory Bodies," are policy bodies with advisory function whose members do not submit financial disclosures to the Ethics Commission. A detailed description of methodology and limitations can be found at the end of this report on page 23.

<sup>&</sup>lt;sup>2</sup> San Francisco Administrative Code Chapter 33.A. http://library.amlegal.com/nxt/gateway.dll/California/administrative/chapter33alocalimplementationoftheunited? f=templates\$fn=default.htm\$3.0\$vid=amlegal:sanfrancisco\_ca\$anc=JD\_Chapter33A.

### II. Gender Analysis Findings

Many aspects of San Francisco's diversity are reflected in the overall population of appointees on San Francisco policy bodies. The analysis includes 84 policy bodies, of which 823 of the 887 seats are filled leaving 7% vacant. As outlined below in the summary chart, slightly more than half of appointees are women, half of appointees are people of color, 28% are women of color, 19% are LGBTQ, 11% have a disability, and 7% are veterans.

Figure 1: Summary Data of Policy Body Demographics, 2019

Appointee Demographics	Percentage of Appointees
Women (n=741)	51%
People of Color (n=706)	50%
Women of Color (n=706)	28%
LGBTQ Identified (n=548)	. 19%
People with Disabilities (n=516)	11%
Veteran Status (n=494)	7%

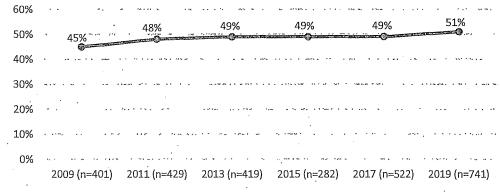
Source: SF DOSW Data Collection & Analysis.

However, further analysis reveals underrepresentation of particular groups. Subsequent sections present comprehensive data analysis providing comparison to previous years, detailing the variables of gender, race/ethnicity, LGBTQ identity, disability, veteran status, and policy body characteristics of budget size, decision-making authority, and appointment authority.

#### A. Gender

On San Francisco policy bodies, 51% of appointees identify as women, which is slightly above parity compared to the San Francisco female population of 49%. The representation of women remained stable at 49% from 2013 until 2017. This year, the representation of women increased by 2 percentage points, which could be partly due to the larger sample size used in this year's analysis compared to previous years. A 10-year comparison shows that the representation of women appointees has gradually increased since 2009 by a total of six percentage points.

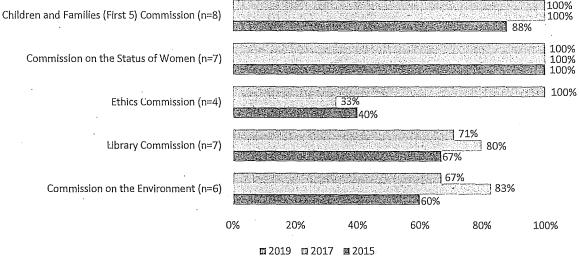
Figure 2: 10-Year Comparison of Representation of Women on Policy Bodies



Source: SF DOSW Data Collection & Analysis.

Figures 3 and 4 analyze Commissions and Boards. Figure 3 showcases the five Commissions and Boards with the highest representation of women appointees as compared to 2015 and 2013. The Children and Families (First Five) Commission and the Commission on the Status of Women are currently comprised of all women appointees. This finding has been consistent for the Commission on the Status of Women in 2015 and 2017. While the Ethics Commission has 100% women appointees, much more than 2015 and 2017, its small size of five appointees means that minimal changes in its demographic composition greatly impacts percentages. This is also the case for other policy bodies with a small number of members. The Library Commission and the Commission on the Environment are fourth and fifth on the list at 71% and 67% women, respectively, with long standing female majorities on each.

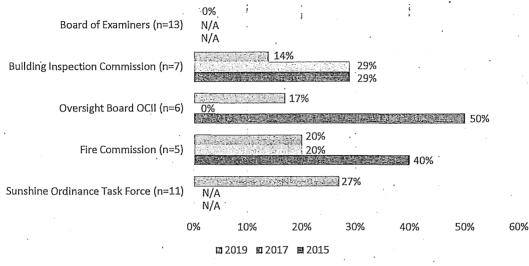
Figure 3: Commissions and Boards with Highest Percentages of Women, 2019 Compared to 2017, 2015



Source: SF DOSW Data Collection & Analysis.

Out of the Commissions and Boards in this section, 23 have 40% or less women. The five Commissions and Boards with the lowest representation of women are displayed in Figure 4. The lowest percentage is found on the Board of Examiners where currently *none* of the 13 appointees are women. Unfortunately, demographic data is unavailable for the Board of Examiners for 2017 and 2015. Next is the Building Inspection Commission at 14%, which is a decrease of female representation compared to 2017 and 2015. The Oversight Board of Community Investment and Infrastructure, Fire Commission, and Sunshine Ordinance Task Force also have some of the lowest percentages of women at 17%, 20%, and 27%, respectively. Unfortunately, the Sunshine Ordinance Task Force did not participate in previous analyses and therefore demographics data is unavailable for 2017 and 2015.


Figure 4: Commissions and Boards with Lowest Percentage of Women, 2019 Compared to 2017, 2015



Source: SF DOSW Data Collection & Analysis.

In addition to Commissions and Boards, Advisory Bodies were examined for the highest and lowest percentages of women. This is the first year such bodies have been included, thus comparison to previous years is unavailable. Figure 9 below displays the five Advisory Bodies with the highest and the five with the lowest representations of women. The Workforce Community Advisory Committees has the greatest representation of women at 100%, followed by the Office of Early Care and Education Citizen's Advisory Committee at 89%. The Advisory Bodies with the lowest percentage of women are the Urban Forestry Council at 8% of the 13-member body and the Abatement Appeals Board at 14% of the 7-member body.

Figure 5: Advisory Bodies with the Highest and Lowest Percentage of Women, 2019



#### B. Race and Ethnicity

Data on racial and ethnic identity was collected for 706, or 95%, of the 741 surveyed appointees. Although half of appointees identify as a race or ethnicity other than white or Caucasian, people of color are still underrepresented compared to the San Francisco population of 62%. The representation of people of color has increased since 2009 but has decreased following 2015. The number of appointees analyzed increased substantially in 2017 and 2019 compared to 2015, and these larger data samples have coincided with smaller percentages of people of color. The percentage decrease following 2017 could be partially due to the inclusion of more policy and advisory bodies, as the representation of people of color on Commissions and Boards dropped only slightly from 53% in 2017 to 52% in 2019.

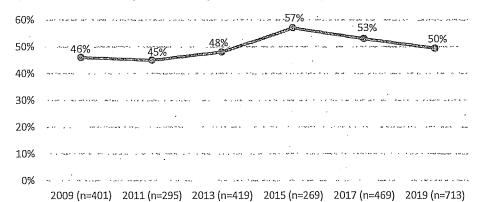


Figure 6: 10-Year Comparison of Representation of People of Color on Policy Bodies

Source: SF DOSW Data Collection & Analysis.

The racial and ethnic breakdown of policy body members compared to the San Francisco population is shown in Figure 7. This analysis reveals underrepresentation and overrepresentation in San Francisco policy bodies for certain racial and ethnic groups. Half of all appointees are white, an overrepresentation by more than 10 percentage points. The Black and African American community is well represented on appointed policy bodies at 14% compared to 5% of the population of San Francisco. Characterizing this as an overrepresentation is inaccurate given the representation of Black or African American people on policy bodies has been consistent over the years while the San Francisco population has declined over the same period.<sup>3</sup> Furthermore, the most recent nationwide estimate for the Black or African American population is 13%, which is nearly equal to the 14% of Black or African American appointees present on San Francisco policy bodies.<sup>4</sup>

Considerably underrepresented racial and ethnic groups on San Francisco policy bodies compared to the San Francisco population are individuals who identify as Asian or Latinx. While Asians are 31% of the San Francisco population, they only make up 18% of appointees. While the Latinx population of San Francisco is 14%, only 8% of appointees are Latinx. Although there is a small population of Native

<sup>&</sup>lt;sup>3</sup> Samir Gambhir and Stephen Menendian, "Racial Segregation in the Bay Area, Part 2," *Haas Institute for a Fair and Inclusive Society* (2018).

<sup>&</sup>lt;sup>4</sup> US Census Bureau, 2018, Retrieved from https://www.census.gov/quickfacts/fact/table/US/PST045218.

Americans and Alaska Natives in San Francisco of 0.4%, none of the surveyed appointees identified themselves as such.

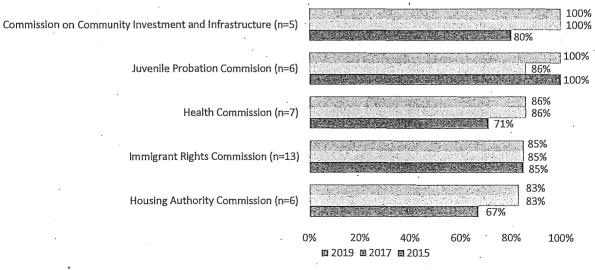
50% ■ Appointees (N=706) 50% Population (N=864,263) 40% 31% 30% 18% 20% 10% 0% White, Not Two or More Other Race Asian Hispanic or Native · Hispanic or Latinx African Hawaiian and American Races Latinx American Pacific and Alaska Islander Native

Figure 7: Race and Ethnicity of Appointees Compared to San Francisco Population, 2019

Sources: 2017 American Community Survey 5-Year Estimates, SF DOSW Data Collection & Analysis.

The next two graphs illustrate Commissions and Boards, and Advisory Bodies with the highest and lowest percentages of people of color. As shown in Figure 8, the Commission on Community Investment and Infrastructure remained at 100% from 2017, while the Juvenile Probation Commission has returned to 100% this year after a dip in 2017. Next is the Health Commission, Immigrant Rights Commission, and Housing Authority Commission at 86%, 85%, and 83%, respectively. Percentages of people of color on both the Health Commission and the Housing Authority Commission increased following 2015, and have remained consistent since 2017.

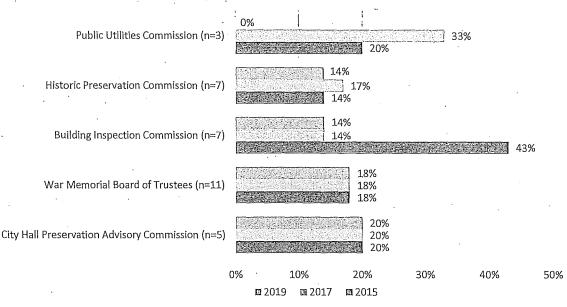
Figure 8: Commissions and Boards with Highest Percentage of People of Color, 2019 Compared to 2017, 2015



Source: SF DOSW Data Collection & Analysis.

There are 23 policy bodies that have 40% or less appointees who identified a racial and ethnic category other than white. Although the Public Utilities Commission has two vacancies, *none* of the current appointees identify as people of color. The Historic Preservation Commission and Building Inspection Commission are both at 14% representation for people of color. The Building Inspection Commission had a large drop from 43% in 2015, with the percentage of people of color decreasing to 14% in 2017 and remaining at this percent for 2019. Lastly, the War Memorial Board of Trustees and City Hall Preservation Advisory Commission have 18% and 20%, respectively.


Figure 9: Commissions and Boards with Lowest Percentage of People of Color, 2019 Compared to 2017, 2015



Source: SF DOSW Data Collection & Analysis.

In addition to Commissions and Boards, Advisory Bodies were examined for the highest and lowest percentages of people of color. This is the first year such bodies have been included, thus comparison to previous years is unavailable. All members of the Workforce Community Advisory Committee are people of color. People of color comprise 80% of the Sugary Drinks Distributor Tax Advisory Committee, and 75% of appointees on the Children, Youth and Their Families Oversight and Advisory Committee, the Golden Gate Park Concourse Authority, and the Local Homeless Coordinating Board. Out of the five Advisory Bodies with the lowest representation of people of color, the Ballot Simplification Committee and the Mayor's Disability Council have 25% appointees of color, and the Abatement Appeals Board has 14% appointees of color. The Urban Forestry and the Pedestrian Safety Advisory Committee have no people of color currently serving.

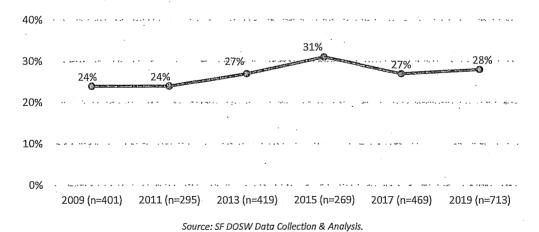
Figure 10: Advisory Bodies with the Highest and Lowest Percentage of People of Color, 2019



## C. Race and Ethnicity by Gender

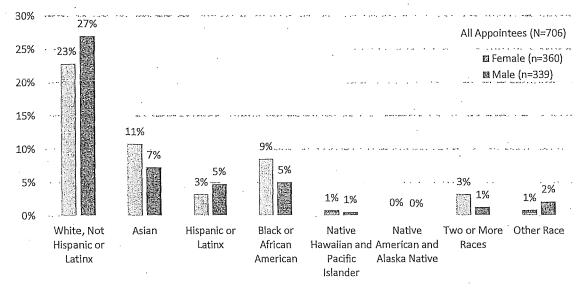
White men and women are overrepresented on San Francisco policy bodies, while Asian and Latinx men and women are underrepresented. While women of color continue to be underrepresented at 28% compared to the San Francisco population of 32%, this is a slight increase from 2017 which showed 27% women of color. Meanwhile, men of color are 21% of appointees compared to 31% of the San Francisco population.

Figure 11: 10-Year Comparison of Representation of Women of Color on Policy Bodies



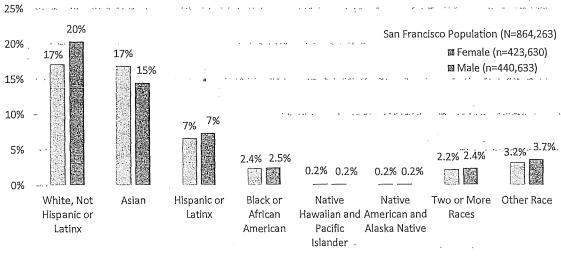
The following figures present the breakdown for appointees and the San Francisco population by race and ethnicity and gender. White men and women are overrepresented, holding 27% and 23% of appointments, respectively, compared to 20% and 17% of the population, respectively. Asian men and women are both greatly underrepresented with Asian women making up 11% of appointees compared to 17% of the population while Asian men comprise 7% of appointees and 15% of the population. Latinx men and women are also underrepresented, particularly Latinx women, who are 3% of appointees and 7% of the population, while Latinx men are 5% of appointees and 7% of the population. Black or African American men and women are well-represented with Black women comprising 9% of appointees and Black men comprising 5% of appointees. Pacific Islander men and women, and multiethnic women also exceed parity with the population. Although Native American men and women make up only 0.4% of San Francisco's population, none of the surveyed appointees identified themselves as such.

Figure 12: Appointees by Race/Ethnicity and Gender, 2019



Source: SF DOSW Data Collection & Analysis.

Figure 13: San Francisco Population by Race/Ethnicity, 2019



Source: 2017 American Community Survey 5-Year Estimates.

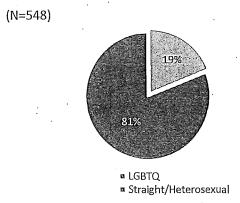
#### D. LGBTQ Identity

Lesbian, gay, bisexual, transgender, queer, and questioning (LGBTQ) identity data was collected from 548, or 75%, of the 741 surveyed appointees, which is much more data on LGBTQ identity compared to previous reports. Due to limited and outdated information on the population of the LGBTQ community in San Francisco, it is difficult to adequately assess the representation of the LGBTQ community. However, compared to available San Francisco, larger Bay Area, and national data, the LGBTQ community is well represented on San Francisco policy bodies. Recent research estimates the national LGBT population is 4.5%. The LGBT population of the San Francisco and greater Bay Area is estimated to rank the highest of U.S. cities at 6.2%, while a 2006 survey found that 15.4% of adults in San Francisco identify as LGBT.

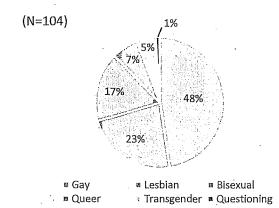
Of the appointees who responded to this question, 19% identify as LGBTQ and 81% identify as straight or heterosexual. Of the LGBTQ appointees, 48% identify as gay, 23% as lesbian, 17% as bisexual, 7% as queer, 5% as transgender, and 1% as questioning. Data on LGBTQ identity by race was not captured. Efforts to capture data on LGBTQ identity by race for future reports would enable more intersectional analysis.

Figure 14: LGBTQ Identity of Appointees, 2019

Figure 15: LGBTQ Population of Appointees, 2019



Source: SF DOSW Data Collection & Analysis.



Source: SF DOSW Data Collection & Analysis.

#### E. Disability Status

Overall, 12% of adults in San Francisco have one or more disabilities, and when broken down by gender, 6.2% are women and 5.7% are men. Disability data for transgender and gender non-conforming individuals in San Francisco is currently unavailable. Data on disability was obtained from 516, or 7.0%, of the 714 appointees who participated in the survey. Of the 516 appointees, 11.2% reported to have one

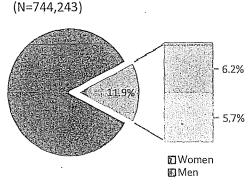
<sup>&</sup>lt;sup>5</sup> Frank Newport, "In U.S., Estimate of LGBT Population Rises to 4.5%," *GALLUP* (May 22, 2018) https://news.gallup.com/poll/234863/estimate-lgbt-population-rises.aspx.

<sup>&</sup>lt;sup>6</sup> Gary J. Gates and Frank Newport, "San Francisco Metro Area Ranks Highest in LBGT Percentage," *GALLUP* (March 20, 2015) https://news.gallup.com/poll/182051/san-francisco-metro-area-ranks-highest-lgbt-percentage.aspx?utm\_source=Social%20lssues&utm\_medium=newsfeed&utm\_campaign=tiles.

<sup>&</sup>lt;sup>7</sup> Gary J. Gates, "Same Sex Couples and the Gay, Lesbian, Bisexual Population: New Estimates from the American Community Survey," The Williams Institute on Sexual Orientation Law and Public Policy, UCLA School of Law (2006).

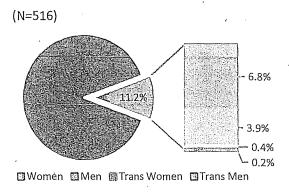
or more disabilities, which is near parity with the San Francisco population. Of the 11.2% appointees with one or more disabilities, 6.8% are women, 3.9% are men, 0.4% are trans women, and 0.2% are trans men.

Figure 16: San Francisco Adult Population with a Disability by Gender, 2017



Source: 2017 American Community Survey 5-Year Estimates.

Figure 17: Appointees with One or More Disabilities by Gender, 2019

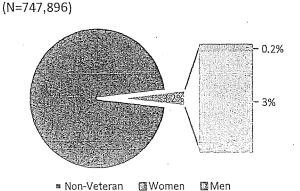


Source: SF DOSW Data Collection & Analysis.

#### F. Veteran Status

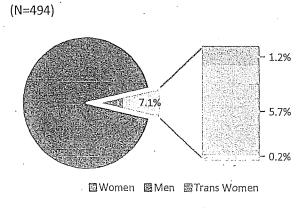
Overall, 3.2% of the adult population in San Francisco has served in the military. There is a considerable difference by gender, as male veterans are 3% and female veterans are 0.2% of the population. Data on veteran status was obtained from 494, or 67%, of appointees who participated in the survey. Of the 494 appointees who responded to this question, 7.1% have served in the military. Like the San Francisco population, there is a large difference by gender, as men comprise 5.7% and women make up only 1.2% of the total number of veteran appointees. Of participating appointees, 0.2% of veterans are trans women. Veteran status data on transgender and gender non-conforming individuals in San Francisco is currently unavailable.

Figure 18: San Francisco Adult Population with Military Service by Gender, 2017



Source: 2017 American Community Survey 5-Year Estimates.

Figure 19: Appointees with Military Service, 2019



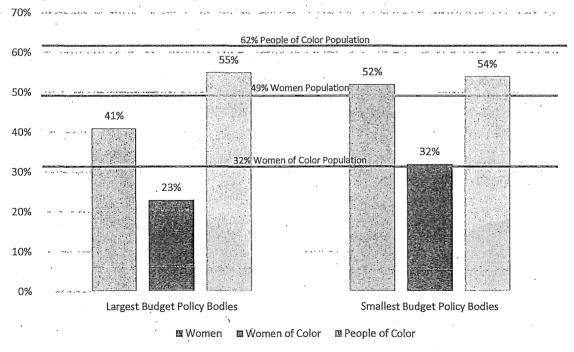
Source: SF DOSW Data Collection & Analysis.

### G. Policy Bodies by Budget

This report also examines whether policy bodies with the largest and smallest budget sizes and other characteristics are demographically representative of the San Francisco population. In this section, budget size is used as a proxy for influence. Although this report has expanded the scope of analysis to include more policy bodies compared to previous reports, this section of analysis was limited to Commissions and Boards with decision-making authority and whose members file financial disclosures with the Ethics Commission. The purpose of this analysis is to evaluate the demographics for the spectrum of budgetary influence of policy bodies with decision-making authority in San Francisco.

Overall, appointees from the 10 largest budgeted Commissions and Boards are 55% people of color, 41% women, and 23% women of color. Appointees from the 10 smallest budgeted Commissions and Boards are 54% people of color, 52% women, and 32% women of color. Although still below parity with the San Francisco population, the representation of people of color on both the largest and smallest budgeted policy bodies is greater than the percentage of people of color for all appointees combined (50%). For women and women of color, their representation meets or exceeds parity with the population on the 10 smallest budgeted bodies. However, it falls far below parity for the 10 largest budgeted bodies. The representation of total women and women of color is greater on smaller budgeted policy bodies by 27%, and 39%, respectively.

Figure 20: Percent of Women, Women of Color, and People of Color on Commissions and Boards with Largest and Smallest Budgets in Fiscal Year 2018-2019



Source: SF DOSW Data Collection & Analysis.

Figure 21: Demographics of Commissions and Boards with Largest Budgets, 2019

Body	FY18-19 Budget	Total Seats	Filled seats	Women	Women of Color	People of Color
Health Commission	\$2,200,000,000	7.	7	29%	14%	86%
Public Utilities Commission	\$1,296,600,000	5	3	67%	0%	0%
MTA Board of Directors and Parking Authority Commission	\$1,200,000,000	7	7	57%	14%	43%
Airport Commission	\$1,000,000,000	5	5	40%	20%	40%
Commission on Community Investment and Infrastructure	\$745,000,000	5	. 5	60%	60%	100%
Police Commission	\$687,139,793	7	7	43%	43%	71%
Health Authority (Plan Governing Board)	\$666,000,000	19	15	33%	27%	47%
Human Services Commission	\$529,900,000	5	5	40%	0%	40%
Fire Commission	\$400,721,970	5	5	20%	20%	40%
Aging and Adult Services Commission	\$334,700,000	7	7	43%	14%	57%
Total	\$9,060,061,763	72	66	41%	23%	55%

Source: SF DOSW Data Collection & Analysis.

Figure 22: Demographics of Commissions and Boards with Smallest Budgets, 2019

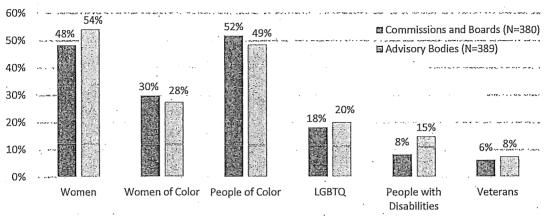
Body	FY18-19 Budget	Total Seats	Filled Seats	Women	Women of color	People of Color
Rent Board Commission	\$8,543,912	10	. 9	44%	11%	33%
Commission on the Status of Women	\$8,048,712	7	7	100%	71%	71%
Ethics Commission	\$6,458,045	5	4	100%	50%	50%
Human Rights Commission	\$4,299,600	12	10	50%	50%	70%
Small Business Commission	\$2,242,007	7	7	43%	29%	43%
Civil Service Commission	\$1,262,072	5	4	50%	0%	25%
Board of Appeals	\$1,072,300	5	5	40%	20%	40%
Entertainment Commission	\$1,003,898	7	7	29%	14%	57%
Assessment Appeals Board No.1, 2, & 3	\$663,423	24	18	39%	22%	44%
Youth Commission	\$305,711	17	16	56%	44%	75%
Total	\$33,899,680	99	87	52%	32%	54%

Source: SF DOSW Data Collection & Analysis.

#### H. Comparison of Advisory Body and Commission and Board Demographics

The comparison of the two policy body categories in this section provides another proxy for influence, as Commissions and Boards whose members file disclosures of economic interest have greater decision-making authority in San Francisco than Advisory Bodies whose members do not file economic interest disclosures. The percentages of total women, LGBTQ people, people with disabilities, and veterans are larger for total appointees on Advisory Bodies. However, the percentages of women of color and people of color on Commissions and Boards slightly exceeds the percentages of women of color and people of color on Advisory Bodies.

Figure 23: Demographics of Appointees on Commission and Boards and Advisory Bodies, 2019

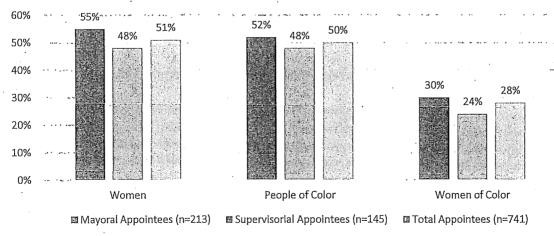


Source: SF DOSW Data Collection & Analysis.

#### I. Demographics of Mayoral, Supervisorial, and Total Appointees

Figure 24 compares the representation of women, women of color, and people of color for appointments made by the Mayor, Board of Supervisors, and by the total of all approving authorities combined. Mayoral appointments are more diverse, and consist of more women, women of color, and people of color compared to Supervisorial appointments. Mayoral appointments include 55% women, 30% women of color, and 52% people of color, while Supervisorial appointments are 48% women, 24% women of color, and 48% people of color. The total of all approving authorities combined average out at 51% women, 28% women of color, and 50% people of color. This disparity in diversity between Mayoral and Supervisorial appointments may be due in part to the appointment section process for each authority. The 11-member Board of Supervisors only sees applicants for specific bodies through the 3-member Rules Committee or by designees, stipulated in legislation (e.g. "renter," "landlord," "consumer advocate"), whereas the Mayor typically has the ability to take total appointments into account during selections, and can therefore better address gaps in diversity.

Figure 24: Demographics of Mayoral, Supervisorial, and Total Appointees, 2019



Source: SF DOSW Data Collection & Analysis.

# III. Conclusion

Since the first gender analysis of Commissions and Boards in 2007, the representation of women appointees on San Francisco policy bodies has gradually increased. The 2019 Gender Analysis finds the percentage of women appointees is 51%, which slightly exceeds the population of women in San Francisco.

When appointee demographics are analyzed by gender and race, women of color continue to be underrepresented on San Francisco policy bodies compared to the San Francisco population. Most notably underrepresented are Asian women who make up 17% of the population but only 11% of appointees, and Latinx women who make up 7% of the population but only 3% of appointees. Additionally, men of color are underrepresented relative to their San Francisco population, primarily Asian and Latinx men.

Furthermore, when analyzing the demographic composition of larger and smaller budgeted Commissions and Boards, women are underrepresented on those with the largest budgets, and overrepresented or reach parity with the population on smaller budgeted Commissions and Boards. These two trends are amplified for women of color appointees. Women comprise 41% of total appointees on the largest budgeted policy bodies, which is 8 percentage points below the population, and women of color comprise 23% of total appointees on the largest budgeted policy bodies, 9 percentage points below their San Francisco population. Comparatively, women are 52% of total appointees on the smallest budgeted policy bodies, and women of color are 32% of appointees, which is equal to the San Francisco population. However, the issue of largest and smallest budgeted policy bodies does not seem to impact the representation of people of color. People of color make up 55% of appointees on the largest budgeted policy bodies and 54% of appointees on the smallest budgeted policy bodies compared to 50% of total appointees. Nonetheless, these percentages still fall below the San Francisco population of people of color at 62%.

In addition to using budget size as a proxy for influence, this report analyzed demographic characteristics of appointees on Commissions and Boards who file disclosures of economic interest and have decision-making authority, and appointees on Advisory Bodies who do not file economic interest disclosures. Over half (54%) of appointees on Advisory Bodies are women, while 48% of appointees on Commissions and Boards are women. Although 48% is only slightly below the San Francisco population of women, women comprise a decently higher percentage of appointees on Advisory Bodies compared to Commissions and Boards.

This year's report features more data on LGBTQ identity, veteran status, and disability than previous gender analyses. The 2019 Gender Analysis found a relatively high representation of LGBTQ individuals on San Francisco policy bodies. For the appointees that provided LGBTQ identity information, 19% identify as LGBTQ with the largest subset being gay men at 48%. It is recommended for future gender analyses to collect LGBTQ data by race and gender to provide additional intersectional analysis. The representation of appointees with disabilities is 11%, just below the 12% population. Veterans are highly represented on San Francisco policy bodies at 7% compared to the veteran population of 3%.

Additionally, this report evaluates and compares the representation of women, women of color, and people of color appointees by the Mayor, Board of Supervisors, and by the total of all approving authorities combined. Mayoral appointees include 55% women, 30% women of color, and 52% people

of color, which overall is more diverse by gender and race compared to both Supervisorial appointees and total appointees.

This report is intended to advise the Mayor, Board of Supervisors, and other appointing authorities, as they select appointments for policy bodies of the City and County of San Francisco. In spirit of the 2008 City Charter Amendment that establishes this biennial Gender Analysis report requirement and the importance of diversity on San Francisco policy bodies, efforts to address gaps in diversity and inclusion should remain at the forefront when making appointments in order to accurately reflect the population of San Francisco.

# IV. Methodology and Limitations

This report focuses on City and County of San Francisco Commissions, Boards, Task Forces, Councils, and Committees that have the majority of members appointed by the Mayor and Board of Supervisors and that have jurisdiction limited to the City. The gender analysis reflects data from the policy bodies that provided information to the Department on the Status of Women through digital and paper survey.

Data was requested from 90 policy bodies and acquired from 84 different policy bodies and a total of 741 appointees. A Commissioner or Board member's gender identity, race/ethnicity, sexual orientation, disability status, and veteran status were among data elements collected on a voluntary basis. Data on lesbian, gay, bisexual, transgender, queer, or questioning (LGBTQ) identity, disability, and veteran status of appointees were incomplete or unavailable for some appointees but are included to the extent possible. As the fundamental objective of this report is to surface patterns of underrepresentation, every attempt has been made to reflect accurate and complete information in this report. Data for some policy bodies was incomplete, and all appointees who responded were included in the total demographic categories. Only policy bodies with full data on gender and race for all appointees were included in sections comparing demographics of individual bodies. It should be noted that for policy bodies with a small number of members, the change of a single individual greatly impacts the percentages of demographic categories. As such, these percentages should be interpreted with this in mind.

The surveyed policy bodies fall under two categories designated by the San Francisco Office of the City Attorney document entitled *List of City Boards, Commissions, and Advisory Bodies Created by Charter, Ordinance, or Statute.* This document separates San Francisco policy bodies into two different categories. The first category includes Commissions and Boards with decision-making authority and whose members are required to submit financial disclosures with the Ethics Commission, and the second category encompasses Advisory Bodies whose members do not submit financial disclosures with the Ethics Commission. Depending on the analysis criteria in each section of this report, the surveyed policy bodies and appointees are either examined comprehensively as a whole or examined separately in the two categories designated by the Office of the City Attorney.

Data from the U.S. Census 2013-2017 American Community Survey 5-Year Estimates provides a comparison to the San Francisco population. Figures 26 and 27 in the Appendix display these population estimates by race/ethnicity and gender.

<sup>&</sup>lt;sup>8</sup> "List of City Boards, Commissions, and Advisory Bodies Created by Charter, Ordinance, or Statute," Office of the City Attorney, https://www.sfcityattorney.org/wp-content/uploads/2016/01/Commission-List-08252017.pdf, (August 25, 2017).

# Appendix

Figure 25: Policy Body Demographics, 20199

Policy Body Policy Body	Total Seats	Filled Seats	FY18-19 Budget	Women	Women of Color	People of Color
Abatement Appeals Board	7	7	\$76,500,000	14%	0%	14%
Aging and Adult Services Commission	7	7	\$334,700,000	- 57%	33%	57%
Airport Commission	5	5	\$1,000,000,000	40%	50%	40%
Arts Commission	15	15	\$37,000,000	67%	50%	60%
Asian Art Commission	27	27	\$30,000,000	63%	71%	59%
Assessment Appeals Board No.1	8	. 5	\$663,423	20%	0%	20%
Assessment Appeals Board No.2	8	. 8	. ***	50%	75%	63%
Assessment Appeals Board No.3	. 8	. 4	-	50%	50%	50%
Ballot Simplification Committee	5	4	\$0	75%	33%	25%
Bayview Hunters Point Citizens Advisory Committee	_ 12	9	. \$0	33%	100%	67%
Board of Appeals	5	5	\$1,072,300	40%	50%	40%
Board of Examiners	13	13	\$0	0%	0%	46%
Building Inspection Commission	7	7	\$76,500,000	14%	0%	14%
Child Care Planning and Advisory Council	25	19	\$26,841	84%	50%	50%
Children and Families Commission (First 5)	9	8	\$28,002,978	100%	75%	75%
Children, Youth, and Their Families Oversight and Advisory Committee	11	10	\$155,224,346	50%	80%	75%
Citizen's Committee on Community Development	9	8	\$39,696,467	75%	67%	63%.
City Hall Preservation Advisory Commission	5	5	\$0	60%	33%	20%
Civil Service Commission	. 5	4	\$1,262,072	50%	0%	25%
Commission on Community Investment and Infrastructure	5	5	\$745,000,000	60%	100%	100%
Commission on the Aging Advisory Council	22	15	- \$0	80%	33%	31%
Commission on the Environment	7	.6	\$27,280,925	67%	50%	50%
Commission on the Status of Women	7	7	\$8,048,712	100%	71%	71%
Dignity Fund Oversight and Advisory Committee	11	11	\$3,000,000	82%	33%	45%
Eastern Neighborhoods Citizens Advisory Committee	19	13	\$0	38%	40%	44%
Elections Commission	.7	7	\$15,238,360	57%	25%	29%
Entertainment Commission	7	7	\$1,003,898	29%	50%	57%
Ethics Commission	5	4	\$6,458,045	100%	50%	50%
Film Commission	11	11	\$0	55%	67%	50%
Fire Commission	. 5	5	\$400,721,970	20%	100%	40%
Golden Gate Park Concourse Authority	7	6	\$0	50%	67%	75%

<sup>&</sup>lt;sup>9</sup> Figure 25 only includes policy bodies with complete data on gender for all appointees. Some bodies had incomplete data on race/ethnicity of appointees. For these, percentages for people of color are calculated out of known race/ethnicity.

Policy Body	Total Seats	Filled Seats	FY18-19 Budget	Women	Women of Color	People of Color
Health Authority (Plan Governing Board)	19	15	\$666,000,000	33%	80%	50%
Health Commission	7	7	\$2,200,000,000	43%	50%	86%
Health Service Board	7	6	\$11,632,022	33%	0%	50%
Historic Preservation Commission	7	. 7	\$53,832,000	43%	33%	14%
Housing Authority Commission	7	. 6	\$60,894,150	50%	100%	83%
Human Rights Commission	12	10	\$4,299,600	60%	100%	70%
Human Services Commission	5	5	\$529,900,000	40%	0%	40%
Immigrant Rights Commission	15	13	\$0	54%	86%	85%
In-Home Supportive Services Public Authority	13	9	\$70,729,667	44%	50%	56%
Juvenile Probation Commission	7	6	\$48,824,199	33%	100%	100%
Library Commission	7	7	\$160,000,000	71%	40%	57%
Local Homeless Coordinating Board	9	9	\$40,000,000	56%	60%	75%
Mayor's Disability Council	11	8	\$0	75%	17%	25%
Mental Health Board	17	15	\$184,962	73%	64%	73%
MTA Board of Directors and Parking Authority	7	. 7	\$1,200,000,000	57%	25%	43%
Commission						
Office of Early Care and Education Citizens' Advisory	9	9	\$0	89%	50%	56%
Committee						
Oversight Board (COII)	7	6	\$745,000,000	17%	100%	67%
Pedestrian Safety Advisory Committee	. 17	13	. \$0	46%	17%	. 8%
Planning Commission	7	-6	\$53,832,000	50%	67%	33%
Police Commission	7	7	\$687,139,793	43%	100%	71%
Port Commission	5	. 5	\$192,600,000	60%	67%	60%
Public Utilities Citizen's Advisory Committee	17	13	\$0	54%	14%	31%
Public Utilities Commission	5	3	\$1,296,600,000	67%	0%	0%
Public Utilities Rate Fairness Board	7	6	\$0	33%	100%	67%
Public Utilities Revenue Bond Oversight Committee	7	5	\$0	40%	50%	40%
Recreation and Park Commission	7	7	\$230,900,000	29%	50%	43%
Reentry Council	24	23	\$0	43%	70%	70%
Rent Board Commission	10	9	\$8,543,912	44%	25%	33%
Residential Users Appeal Board	3	2	\$0	0%	0%	50%
Retirement System Board	7	7	\$95,000,000	43%	67%	29%
Sentencing Commission	13	13	\$0	31%	25%	67%
Small Business Commission	7	7	\$2,242,007	43%	67%	43%
SRO Task Force	12	12	\$0	42%	25%	55%
Sugary Drinks Distributor Tax Advisory Committee	16	15	\$0	67%	70%	80%
Sunshine Ordinance Task Force	11	11	\$0	27%	67%	36%
Sweatfree Procurement Advisory Group	11	7	\$0	43%	67%	43%
Treasure Island Development Authority	7	6	\$18,484,130	50%	N/A	N/A

Policy Body	Total Seats	Filled Seats	FY18-19 Budget	Women	Women of Color	People of Color
Treasure Island/Yerba Buena Island Citizens Advisory Board	.17	13	\$0	54%	N/A	N/A
Urban Forestry Council	15	13	\$153,626	8%	0%	0%
Veterans Affairs Commission	17	11	\$0	36%	50%	55%
War Memorial Board of Trustees	11	11	\$18,185,686	55%	33%	18%
Workforce Community Advisory Committee	8	4	. \$0	100%	100%	100%
Youth Commission	17	16	\$305,711	56%	78%	75%

Source: SF DOSW Data Collection & Analysis, 2019.

Figure 26: San Francisco Population Estimates by Race/Ethnicity, 2017

Race/Ethnicity	Total				
	Estimate	Percent			
San Francisco County California	864,263				
White, Not Hispanic or Latino	353,000	38%			
Asian	295,347	31%			
Hispanic or Latinx	131,949	14%			
Some other Race	64,800	7%			
Black or African American	45,654	5%			
Two or More Races	43,664	5%			
Native Hawaiian and Pacific Islander	3,226	0.3%			
Native American and Alaska Native	3,306	0.4%			

Source: 2017 American Community Survey 5-Year Estimates.

Figure 27: San Francisco Population Estimates by Race/Ethnicity and Gender, 2017

Race/Ethnicity	Total		Fen	nale	Male		
	Estimate	Percent	Estimate	Percent	Estimate	Percent	
San Francisco County California	864,263	-	423,630	49%	440,633	51%	
White, Not Hispanic or Latino	353,000	38%	161,381	17%	191,619	20%	
Asian	295,347	31%	158,762	17%	136,585	15%	
Hispanic or Latinx	131,949	14%	62,646	7%	69,303	7%	
Some Other Race	64,800	7%	30,174	3%	34,626	4%	
Black or African American	45,654	5%	22,311	2.4%	23,343	2.5%	
Two or More Races	43,664	5%	21,110	2.2%	22,554	2.4%	
Native Hawaiian and Pacific Islander	3,226	0.3%	1,576	0.2%	1,650	0.2%	
Native American and Alaska Native	3,306	0.4%	1,589	0.2%	1,717	0.2%	

Source: 2017 American Community Survey 5-Year Estimates.

City and County of San Francisco
Department on the Status of Women
25 Van Ness Avenue, Suite 240
San Francisco, California 94102
sfgov.org/dosw
dosw@sfgov.org
415.252.2570