File No.	191275	Committee Item No.	2
	•	Board Item No.	

COMMITTEE/BOARD OF SUPERVISORS

AGENDA PACKET CONTENTS LIST

Committee:	Rules Committee	Date	December 16, 2019
Board of Su	pervisors Meeting	Date	
Cmte Boar	rd		
	Motion Resolution Ordinance Legislative Digest Budget and Legislative Analyst Report Youth Commission Report Introduction Form Department/Agency Cover Letter and Memorandum of Understanding (MO Grant Information Form Grant Budget Subcontract Budget Contract/Agreement Form 126 - Ethics Commission Award Letter Application Form 700 Vacancy Notice Information Sheet Public Correspondence	l/or Re	port
OTHER	(Use back side if additional space is	neede	d)
Completed k		_ Date Date	<u>December 12, 2019</u>



Board of Supervisors City and County of San Francisco 1 Dr. Carlton B. Goodlett Place, Room 244 (415) 554-5184 FAX (415) 554-7714

Application for Boards, Commission	ns, Committees, & Task Forces
Name of Board, Commission, Committee, or Task	Force: Eastern Neighborhoods Citizens Advisory Committee
Seat # or Category (If applicable): Board of S	upervisors District: 10
_{Name:} J.R. Eppler	
Home Address:	Zip: 94110
Home Phone: Cocupati	on: Attorney
Work Phone: 415-574-0775 Employe	self Self
Business Address: 1459 18th Street, #3	
Business E-Mail: jr@epplerlegal.com Ho	
Pursuant to Charter Section 4.101 (a)2, Boar the Charter must consist of electors (registe San Francisco. For certain other bodies, the residency requirement.	red voters) of the City and County of
Check All That Apply:	
Registered voter in San Francisco: Yes 🔳 No	If No, where registered:
Resident of San Francisco Yes No If N	lo, place of residence:
Pursuant to Charter section 4.101 (a)1, please s	

represent the communities of interest, neighborhoods, and the diversity in ethnicity, race, age, sex, sexual orientation, gender identity, types of disabilities, and any other relevant demographic qualities of the City and County of San Francisco:

I serve as president of the Potrero Boosters Neighborhood Association, as a board member of the Potrero Hill Democratic Club, Potrero Dogpatch Merchants Association and Friends of the Dogpatch Hub, and as a member of the UCSF Community Advisory Group. In these roles, I have gained a deep experience on how neighborhood matters ranging from transit, open space, land use and development, childcare and schools, public works affect the whole of the Potrero community. That community includes San Franciscans from 0 to 100 years of age, of varied abilities, who've just moved to the neighborhood or who were born on the Hill, who live in public housing or in recently built condos.

As a result I have advocated for additional youth and elder programming from our parks and libraries; more equitable transit access for our communities of color; increased participation of organized labor in neighborhood development and sidewalks and streetscapes better accessible to our differently-abled residents. I have also worked to foster better neighborhood coordination between Potrero Hill, Dogpatch, Bayview, Mission Bay and the Mission.

Business and/or professional experience:
Principal Attorney, Eppler Legal, 2014 to present. Associate Attorney, Crowell & Moring LLP, 2012 to 2014. Associate Attorney, Manatt, Phelps & Phillips LLP, 2009 to 2012. Associate Attorney, Heller Ehrman LLP, 2007 to 2008.
As an attorney, I have focused on corporate transactions, governance and business issues for small and medium sized businesses in the technology, finance, healthcare, investment, restaurant, consulting and non-profit industries. I have provided pro bono services for students facing suspension from school, San Franciscans facing eviction, unhoused San Franciscans and community organizations.
Civic Activities:
President, Potrero Boosters Neighborhood Association Board Member, Potrero-Dogpatch Merchants Association Board Member, Potrero Hill Democratic Club Board Member, Friends of the Dogpatch Community Hub Member, UCSF Community Advisory Group Member, Railyard Alignment and Benefits Study Community Working Group Member, SFMTA Transportation Task Force 2045 Member, SFMTA Potrero Yard Neighborhood Working Group Member, UCSF Dogpatch Community Task Force Member, Potrero Gateway Park Steering Committee of the Mariposa-Utah Neighborhood Association
Have you attended any meetings of the Board/Commission to which you wish appointment? Yes No
For appointments by the Board of Supervisors, appearance before the RULES COMMITTEE is requirement before any appointment can be made. (Applications must be received 10 days before the scheduled hearing.)
Date: September 23, 2019 Applicant's Signature: (required)
(Manually sign or type your complete name. NOTE: By typing your complete name, you are hereby consenting to use of electronic signature.)
<u>Please Note</u> : Your application will be retained for one year. Once Completed, this form, includin all attachments, become public record.
FOR OFFICE USE ONLY: Appointed to Seat #: Term Expires: Date Seat was Vacated:

01/20/12

MEMORANDUM

TO:	Victor Young, Rules Committee Clerk	k
FROM:	Percy Burch, Office of Supervisor Sh	amann Walton MS
DATE:	September 24, 2019	
SUBJECT:	Eastern Neighborhood Citizen Advise Appointment by Supervisor Shamani	
•		•
	ised that Supervisor Walton has select eighborhood Citizen Advisory Committe	
This appointm	ent will fill seat #1.	
J.R. Eppler's a	iddress:	
Attachment: A	application	
For Clerk's off	ice use only:	
Seat No.	Term Expiration Date:	Seat Vacated:



Board of Supervisors City and County of San Francisco 1 Dr. Carlton B. Goodlett Place, Room 244 (415) 554-5184 FAX (415) 554-5163

Application for Boards, Commissions, Committees, & Task Forces Name of Board, Commission, Committee, or Task Force: Reappointment: EN CAC Seat # or Category (If applicable): Seat #2 Name: Irma Lewis Home Address Occupation: Business Consultant Home Phone: Self Employer: Work Phone: 415 Business Address: Pennsylvania Avenue Zip: 94107 Business E-Mail: _____ Home E-Mail: _____ Pursuant to Charter, Section 4.101(a)(2), Boards and Commissions established by the Charter must consist of electors (registered voters) of the City and County of San Francisco. For certain other bodies, the Board of Supervisors can waive the residency requirement. Check All That Apply: Resident of San Francisco: Yes ■ No □ If No, place of residence: _____ Registered Voter in San Francisco: Yes ■ No □ If No, where registered: Pursuant to Charter, Section 4.101(a)(1), please state how your qualifications represent the communities of interest, neighborhoods, and the diversity in ethnicity, race, age, sex, sexual orientation, gender identity, types of disabilities, and any other relevant demographic qualities of the City and County of San Francisco: have been a resident of San Francisco for over 20 years, residing in District 10 for the past 8. am active member of my community, with activities including:

Toes and Paws for Green Space - President and co-founder - achieved record participation for Esprit Park work parties; convened D10 Candidate forum; park stewardship activities EN CAC - Active executive team member

Dogpatch Community Task Force - made the business case for UCSF \$5 Million funding for the Esprit Renovation Project, working with community stakeholders to reach consensus, in collaboration with SF Planning

Business and/or pro	ofessional experience:				
performance for glob As a successful cons deep expertise in lea	ence driving organizationa al, complex enterprises in ultant & executive with Su ding senior level, cross fu onal goals, including brand	consumer pr n Microsyste nctional team	oducts, technolo ms, Levi Strauss s in forging collal	gy and education. , and Avon, I have porations to attain	
				·	
				•	
,	·				
Civic Activities:					•
services to various co	ic activities noted in under ommunity not for profits.	·	, ,		
Board;JLSF - Board	e: various fundraisers; Glof Directors; Committee C ling Funds, and Fashion S	hair for Edge	wood Family Cer		
				·	
nave you alterided any m	neetings of the Board/Commiss	on to which you	wish appointment?	Yes ☑ No □	
Committee, Once yo	ned by the Board of Super ur application is received,	the Rules Co	ommittee Clerk w	ill contact you when	I
Committee. Once yo		the Rules Co	ommittee Clerk w	ill contact you when	ı .
Committee. Once yo	ur application is received,	the Rules Co	ommittee Clerk w	ill contact you when	I
Committee, Once yo	ur application is received,	the Rules Co	ommittee Clerk w	ill contact you when	
Committee. Once yo a hearing is schedule	ur application is received, d. <i>(Please submit your a</i>	the Rules Copplication 10	ommittee Clerk w	ill contact you when	
Committee. Once yo a hearing is schedule	ur application is received,	the Rules Copplication 10	ommittee Clerk water the second t	ill contact you when cheduled hearing.)	-
Committee. Once yo a hearing is schedule Date: 8/14/2019 Please Note: Your a	ur application is received, d. <i>(Please submit your a</i>	the Rules Copplication 10 (required) for one year.	ommittee Clerk was before the some self-content of the some self-conten	ill contact you when cheduled hearing.) your complete name. complete name, you are se of electronic signature.)	
Committee. Once yo a hearing is schedule Date: 8/14/2019 Please Note: Your apall atta	ur application is received, d. (Please submit your applicant's Signature: pplication will be retained chments, become public r	the Rules Copplication 10 (required) for one year.	ommittee Clerk was before the some self-content of the some self-conten	ill contact you when cheduled hearing.) your complete name. complete name, you are se of electronic signature.)	
Committee. Once yo a hearing is schedule Date: 8/14/2019 Please Note: Your apail atta	ur application is received, d. (Please submit your applicant's Signature: pplication will be retained chments, become public r	the Rules Copplication 10 (required) for one year. ecord.	ommittee Clerk was before the solution the solution of the sol	ill contact you when cheduled hearing.) your complete name. complete name, you are se of electronic signature.)	
Committee. Once yo a hearing is schedule Date: 8/14/2019 Please Note: Your a	ur application is received, d. (Please submit your applicant's Signature: pplication will be retained chments, become public received.	the Rules Copplication 10 (required) for one year. ecord.	ommittee Clerk was before the solution the solution of the sol	your complete name. complete name. complete name, you are se of electronic signature.) this form, includin	

Member, Board of Supervisors District 10



City and County of San Francisco

SHAMANN WALTON

華頌善

TO:	Victor Young, Rules Committee Clerk	
FROM:	Percy Burch, Office of Supervisor Shamann Walton	
DATE:	September 27, 2019	
SUBJECT:	Eastern Neighborhoods Citizens Advisory Committee Appointment by Supervisor Shamann Walton	
Eastern Neighb	sed that Supervisor Walton has selected Irma Lewis to be appointed to th orhoods Citizens Advisory Committee.	е
This appointme	nt will fill seat #2.	٠,
Irma Lewis' add	lress:	
Attachment: Ap	pplication	
For Clerk's offic	e use only:	
Seat No	Term Expiration Date: Seat Vacated:	

City Hall • 1 Dr. Carlton B. Goodlett Place • Room 244 • San Francisco, California 94102-4689 • (415) 554-7670 Fax (415) 554-7674 • TDD/TTY (415) 554-5227 • E-mail: Shamann.Walton@sfgov.org



Board of Supervisors City and County of San Francisco 1 Dr. Carlton B. Goodlett Place, Room 244 (415) 554-5184 FAX (415) 554-5163

Application for Boards, Commissions, Committees, & Task Forces Name of Board, Commission, Committee, or Task Force: District: 10 Seat # or Category (If applicable): _{Name:} Jole<u>ne K</u>Yee Street Home Address Molher, Fundralser, Friends of Franklin Square Board Member Home Phone: Occupation: Work Phone: Employer: Business Address: Zip: Business E-Mail: Home E-Mail Pursuant to Charter, Section 4.101(a)(2), Boards and Commissions established by the Charter must consist of electors (registered voters) of the City and County of San Francisco. For certain other bodies, the Board of Supervisors can waive the residency requirement. Check All That Apply: Resident of San Francisco: Yes ■ No □ If No, place of residence: Registered Voter in San Francisco: Yes ■ No □ If No, where registered: __ Pursuant to Charter, Section 4.101(a)(1), please state how your qualifications represent the communities of interest, neighborhoods, and the diversity in ethnicity, race, age, sex, sexual orientation, gender identity, types of disabilities, and any other relevant demographic qualities of the City and County of San Francisco: I currently reside in District 10 at the border of the Potrero Hill and Mission neighborhoods. I've lived here since 2001. I am the mother of two young children currently in SFUSD schools. I am an Asian American.

				•		
						•
Business an	d/or professio	onal experience:		,		
l am currently a served for one 2 advocates for in attend public sc	standing membe 2 year term. I am nprovements at o hools in San Frar	er of ENCAC for District a board member of Frie our neighborhood park. ncisco. As an active me within District 10 and the	ends of Franklin I am also the mo ember of the PTA	Square, an all volur ther of two young c and local park volu	iteer group that hildren who currently	
Public Finance I	Division. In this ro and water and se	es serving as Assistant ble, I oversaw public find wer districts in the state and in public finance, cap	ance credit revie es of Oregon, Wa	ws for transit agend ishington, Idaho, Ai	ies, school districts, izona, Colorado,	
					•	
		**************************************				_]
Current ENC	es: AC board men	mhor	 			7
Board memb	er of Friends o	of Franklin Square don Alternative Ele	mentary Scho	ol		
·						
<u> </u>		•			•	1
Have you attend	ed any meetings	of the Board/Commiss	ion to which you	wish appointment?	Yes ☑ No []
Appointments Committee.	confirmed by	the Board of Super	rvisors require the Rules Co	an appearance mmittee Clerk w	before the Rules	en
Appointments Committee.	confirmed by	the Board of Super	rvisors require the Rules Co	an appearance mmittee Clerk w	before the Rules	en
Appointments Committee.	confirmed by	the Board of Super	rvisors require the Rules Co	an appearance mmittee Clerk w	before the Rules	en
Appointments Committee.	confirmed by	the Board of Super	rvisors require the Rules Co	an appearance mmittee Clerk w	before the Rules	en
Appointments Committee. (a hearing is s	s confirmed by Once your app cheduled. <i>(Pl</i> e	the Board of Super lication is received, ease submit your a	rvisors require the Rules Co pplication 10 d	an appearance mmittee Clerk w lays before the s	before the Rules ill contact you wh scheduled hearing	en
Appointments Committee. (a hearing is s	s confirmed by Once your app cheduled. <i>(Pl</i> e	the Board of Super	rvisors require the Rules Co pplication 10 d	an appearance mmittee Clerk w lays before the s	before the Rules ill contact you wh scheduled hearing	en
Appointments Committee. (a hearing is s	s confirmed by Once your app cheduled. <i>(Pl</i> e	the Board of Super lication is received, ease submit your a	rvisors require the Rules Co pplication 10 d	an appearance mmittee Clerk w lays before the s Jolene K Y (Manually sign or type NOTE: By typing you	before the Rules ill contact you wh scheduled hearing	en g.)
Appointments Committee. Ca hearing is s Date: July 25	confirmed by Once your app cheduled. (Place of the cheduled) (Place of the che	the Board of Super lication is received, ease submit your a	rvisors require the Rules Co pplication 10 c	an appearance mmittee Clerk w lays before the s Jolene K Y (Manually sign or type NOTE: By typing you hereby consenting to u	before the Rules ill contact you when scheduled hearing because the beginning because the beginning because the beginning because the beginning because the between the beginning because the between the because the beginning because the between the because the between the because the between the because the because the between the because th	en g.)
Appointments Committee. Ca hearing is s Date: July 25	confirmed by Once your app cheduled. (Place of the cheduled) (Place of the che	the Board of Super lication is received, ease submit your ap licant's Signature	rvisors require the Rules Co pplication 10 c	an appearance mmittee Clerk w lays before the s Jolene K Y (Manually sign or type NOTE: By typing you hereby consenting to u	before the Rules ill contact you when scheduled hearing because the beginning because the beginning because the beginning because the beginning because the between the beginning because the between the because the beginning because the between the because the between the because the between the because the because the between the because th	en g.)
Appointments Committee. (a hearing is s Date: July 25	s confirmed by Once your app cheduled. <i>(Pla</i> 5, 2019 App Your applicati	the Board of Super lication is received, ease submit your ap licant's Signature	rvisors require the Rules Co pplication 10 c	an appearance mmittee Clerk w lays before the s Jolene K Y (Manually sign or type NOTE: By typing you hereby consenting to u	before the Rules ill contact you when scheduled hearing because the beginning because the beginning because the beginning because the beginning because the between the beginning because the between the because the beginning because the between the because the between the because the between the because the because the between the because th	en g.)
Appointments Committee. Ca hearing is s Date: July 25	s confirmed by Once your app cheduled. (Place of the cheduled) (Place of the c	the Board of Super lication is received, ease submit your ap licant's Signature	rvisors require the Rules Co pplication 10 of (required)	an appearance mmittee Clerk w lays before the s Jolene K Y (Manually sign or type NOTE: By typing you hereby consenting to u	before the Rules ill contact you when scheduled hearing between the complete name. The complete name is of electronic signature it, this form, included	en g.)
Appointments Committee. (a hearing is s Date: July 25	s confirmed by Once your app cheduled. (Place of the cheduled) (Place of the c	the Board of Super lication is received, ease submit your ap licant's Signature ion will be retained ats, become public r	rvisors require the Rules Co pplication 10 of (required)	an appearance mmittee Clerk was before the selection of t	before the Rules ill contact you when scheduled hearing between the complete name. The complete name is of electronic signature it, this form, included	en g.)
Appointments Committee. (a hearing is s Date: July 25	s confirmed by Once your app cheduled. (Place of the cheduled) (Place of the c	the Board of Super lication is received, ease submit your ap licant's Signature ion will be retained ats, become public r	rvisors require the Rules Co pplication 10 of (required)	an appearance mmittee Clerk was before the selection of t	before the Rules ill contact you when scheduled hearing between the complete name. The complete name is of electronic signature it, this form, included	en g.)

Member, Board of Supervisors District 10



City and County of San Francisco

SHAMANN WALTON 華頌善

ሕ	ATTA	AT CO TO	٨	MITTERIA	A
1.0	/0 R-1 1 %	/H U B B €	(X	1 MAI 17 17 11 11 11 11 11 11 11 11 11 11 11	/ N

TO:	Victor Young, Rules Committee Clerk
FROM:	Percy Burch, Office of Supervisor Shamann Walton
DATE:	September 27, 2019
SUBJECT:	Eastern Neighborhoods Citizens Advisory Committee Appointment by Supervisor Shamann Walton
	ed that Supervisor Walton has selected Jolene K. Yee to be appointed to the rhoods Citizens Advisory Committee.
This appointmen	t will fill seat #3.
Jolene K. Yee's	address:
Attachment: App	plication
For Clerk's office	use only:

City Hall • 1 Dr. Carlton B. Goodlett Place • Room 244 • San Francisco, California 94102-4689 • (415) 554-7670 Fax (415) 554-7674 • TDD/TTY (415) 554-5227 • E-mail: Shamann.Walton@sfgov.org

_ Term Expiration Date:

Save Form



Board of Supervisors City and County of San Francisco 1 Dr. Carlton B. Goodlett Place, Room 244 (415) 554-5184 FAX (415) 554-7714

Application for Boards, Commissions, Co	
Name of Board, Commission, Committee, or Task Force: _	· ·
Seat # or Category (If applicable): Seat 1	10 District:
Keith Goldstein	
Home Address	94107 Zip:
Home Phone: Occupation: reti	
Work Phone: Employer:	
Business Address:	Zin:
Business E-Mail: Home E-N	
Pursuant to Charter Section 4.101 (a)2, Boards and the Charter must consist of electors (registered vot San Francisco. For certain other bodies, the Board residency requirement. Check All That Apply:	ers) of the City and County of
Registered voter in San Francisco: Yes 🔳 No 🗍 If	No. where registered:
Resident of San Francisco Yes No If No, plac	
Pursuant to Charter section 4.101 (a)1, please state ho represent the communities of interest, neighborhoods ethnicity, race, age, sex, sexual orientation, gender ide and any other relevant demographic qualities of the Ci Francisco:	, and the diversity in entity, types of disabilities,
D10 resident since 1974. Board member Potrero Boosters President PDMA 2005-2017 VP Golden Gate Senior Services Treasurer SFCDMA	

Owner Everest Materproofing & Restoration until 2016	
Owner Everest Waterproofing & Restoration until 2016.	
·	
•	
	·
ivic Activities:	
See above.	
	·
ood runners volunteer 1991- current	
co-chaor Potrero Hill festival	
o-founder and president Nepal SEEDS charity	1
•	
	,
ave you attended any meetings of the Board/Commission to which yo	u wish appointment? Yes 🛅 No 🦳
	yangani Dagani
•	
or appointments by the Board of Supervisors, appearance	before the RIII ES COMMITTEE is a
equirement before any appointment can be made. (Application	alions musi be received to days
efore the scheduled hearing.)	•
proto and contraction makingly	
oroto ano constante mannigry	
orara ura adribadi radimigiy	
one and conteduce meaningly	
roto and contocation meaningly	
store the edited treatmigry	
store the edited treatmight	
store the edited treatmigry	
	M M
10-24-2017	-00 Ol
10-24-2017	al Der
10-24-2017	(Manually sign or type your complete name.
10-24-2017	(Manually sign or type your complete name. NOTE: By typing your complete name, you are
10-24-2017	
10-24-2017	NOTE: By typing your complete name, you are
10-24-2017	NOTE: By typing your complete name, you are
ate:Applicant's Signature: (required)	NOTE: By typing your complete name, you are hereby consenting to use of electronic signature.)
ate:Applicant's Signature: (required)	NOTE: By typing your complete name, you are hereby consenting to use of electronic signature.)
ate:Applicant's Signature: (required) Lease Note	NOTE: By typing your complete name, you are hereby consenting to use of electronic signature.)
ate:Applicant's Signature: (required)	NOTE: By typing your complete name, you are hereby consenting to use of electronic signature.)
ate: 10-24-2017 Applicant's Signature: (required) [ease Note: Your application will be retained for one year.	NOTE: By typing your complete name, you are hereby consenting to use of electronic signature.)
ate: Applicant's Signature: (required) Applicant's Signature: (required) Applicant's Signature: (required) Applicant's Signature: (required) Applicant's Signature: (required)	NOTE: By typing your complete name, you are hereby consenting to use of electronic signature.)
ate:Applicant's Signature: (required) lease Note: Your application will be retained for one year all attachments, become public record.	NOTE: By typing your complete name, you are hereby consenting to use of electronic signature.)

01/20/12

Member, Board of Supervisors District 10



City and County of San Francisco

SHAMANN WALTON 華頌善

MEMORANDUM

TO:

Victor Young, Rules Committee Clerk

FROM:

Percy Burch, Office of Supervisor Shamann Walton

DATE:

September 27, 2019

SUBJECT:

Eastern Neighborhoods Citizens Advisory Committee

Appointment by Supervisor Shamann Walton

Please be advised that Supervisor Walton has selected Keith Goldstein to be appointed to the Eastern Neighborhoods Citizens Advisory Committee.

This appointment will fill seat #4.

Keith Goldstein's address:



Attachment: Application

For Clerk's office use only:

Seat No. _____ Term Expiration Date: _____ Seat Vacated: _____

City Hall • 1 Dr. Carlton B. Goodlett Place • Room 244 • San Francisco, California 94102-4689 • (415) 554-7670 Fax (415) 554-7674 • TDD/TTY (415) 554-5227 • E-mail: Shamann.Walton@sfgov.org

BOARD of SUPERVISORS



City Hall
1 Dr. Carlton B. Goodlett Place, Room 244
San Francisco 94102-4689
Tel. No. 554-5184
Fax No. 554-5163
TDD/TTY No. 554-5227

VACANCY NOTICE

EASTERN NEIGHBORHOODS COMMUNITY ADVISORY COMMITTEE

Replaces All Previous Notices

NOTICE IS HEREBY GIVEN of the following vacancies (in bold) and term expirations, appointed by the Board of Supervisors:

Seat 1, succeeding Keith Goldstein, term expired, must be nominated by the District 10 Supervisor, and shall live, work or own a business in the "Plan Area" they are appointed to represent, for the unexpired portion of a two-year term ending October 19, 2021.

Seat 2, succeeding Irma Lewis, term expired, must be nominated by the District 10 Supervisor, and shall live, work or own a business in the "Plan Area" they are appointed to represent, for the unexpired portion of a two-year term ending October 19, 2021, 2021.

Seat 3, succeeding Jolene Yee, term expired, must be nominated by the District 10 Supervisor, and shall live, work or own a business in the "Plan Area" they are appointed to represent, for the unexpired portion of a two-year term ending October 19 2021.

Seat 4, succeeding Walker Bass, term expired, must be nominated by the District 10 Supervisor, and shall live, work or own a business in the "Plan Area" they are appointed to represent, for the unexpired portion of a two-year term ending October 19, 2021.

Vacant Seat 5, succeeding Chirag Bhakta, must be nominated by the District 9 Supervisor, and shall live, work or own a business in the "Plan Area" they are appointed to represent, for the unexpired portion of a two-year term ending October 19, 2021.

Seat 6, succeeding Sarah Souza, term expired, must be nominated by the District 9 Supervisor, and shall live, work or own a business in the "Plan Area" they are appointed to represent, for the unexpired portion of a two-year term ending October 19, 2021.

Seat 7, succeeding Sara Fenske Bahat, term expired, must be nominated by the District 8 Supervisor, and shall live, work or own a business in the "Plan Area" they are appointed to represent, for the unexpired portion of a two-year term ending October 19, 2021.

The three designated "Plan Areas" of the Eastern Neighborhoods Area Plan, include: 1) Showplace Square/Potrero Hill, 2) Mission, and 3) Central Waterfront.

Additional Qualifications: All members shall represent the diversity of the Eastern Neighborhoods, including resident renters, resident homeowners, low-income residents, local merchants, established neighborhood groups within the Plan Area, and other groups identified through refinement of the process.

Reports: Provide written recommendations to the Planning Commission regarding the approval of In-Kind Agreements, monitor compliance with the requirements of In-Kind Agreements, report non-compliance to appropriate City agencies, and request appropriate enforcement of compliance by appropriate City agencies.

<u>Sunset Date</u>: The Committee will automatically terminate on January 1, 2024, unless the Board of Supervisors extends the Eastern Neighborhoods Citizens Advisory Committee's term by Ordinance.

Additional information relating to the Eastern Neighborhoods Community Advisory Committee, or other seats on this body that are appointed by another authority, may be obtained by reviewing Administrative Code Article XXXII of Chapter 5 available at http://www.sfbos.org/sfmunicodes or by visiting the Committee's website at http://sf-planning.org/eastern-neighborhoods-citizens-advisory-committee.

Interested persons may obtain an application from the Board of Supervisors website at http://www.sfbos.org/vacancy application or from the Rules Committee Clerk at 1 Dr. Carlton B. Goodlett Place, Room 244, San Francisco, CA 94102-4689. Completed applications should be submitted to the Clerk of the Board. All applicants must be residents of San Francisco, unless otherwise stated.

<u>Next Steps</u>: Applicants who are nominated by a District Supervisor and meet minimum qualifications will be contacted by the Rules Committee Clerk once the Rules Committee Chair determines the date of the hearing. Members of the Rules Committee will consider the appointment(s) at the meeting and the applicant(s) may be asked to state their qualifications. The appointment(s) of the individual(s) who are recommended by the Rules Committee will be forwarded to the Board of Supervisors for final approval.

Please Note: Depending upon the posting date, a vacancy may have already been filled. To determine if any vacancy for this Committee is still available, or if you require additional information, please call the Rules Committee Clerk at (415) 554-5184.

Further Note: Additional seats on this body may be available through other appointing authorities, including the Mayor.

· Angela Calvillo · Clerk of the Board

DATED/POSTED: December 2, 2019

Administrative Code Article XXXII of Chapter 5 (Ordinance No. 242-19) (formerly Administrative Code, Section 10E.2(d) (Ordinance Nos. 58-09, 230-09, 197-11, 44-13, and 71-14) (formerly Administrative Code, Section 10E.2 (Ordinance Nos. 500-85, 263-99, 199-06, and 300-08))

The Eastern Neighborhoods Community Advisory Committee was established to be the advisory body charged with providing input to City agencies and decision makers on all activities related to the implementation of the Eastern Neighborhoods Area Plans: 1) Mission, 2) Showplace Square/Potrero Hill, and 3) Central Waterfront (Plan Areas). The CAC shall provide input on the prioritization of public benefits funded with revenues collected from development projects within the Mission, 2) Showplace Square/Potrero Hill, and 3) Central Waterfront, updating the public benefits program, relaying information to community members in each of the three neighborhoods regarding the status of development proposals in the three Eastern Neighborhoods Plan Areas, and providing input to Plan Area monitoring efforts.

The CAC shall consist of eleven (11) members that represent the diversity of the Eastern Neighborhoods (key stakeholders), including resident renters, resident homeowners, low-income residents, local merchants, established neighborhoods groups within the Plan Area, and other groups identified through refinement of the CAC process:

BOARD OF SUPERVISORS APPOINTMENTS (7 Total)

- > Four (4) members nominated by the District 10 Supervisor
- > Two (2) members nominated by the District 9 Supervisor
- > One (1) member nominated by the District 8 Supervisor

MAYORAL APPOINTMENTS (4 Total)

- > Three (3) members, with one (1) member representing each of the three neighborhoods
- > One (1) at-large member from any of the three neighborhoods

Additional Qualifications: All members shall live, work or own a business in the Plan Area they are appointed to represent.


Term: Members shall serve for two-year terms.

Administration: The Planning Department or the Interagency Plan Implementation Committee shall designate necessary staffing from relevant agencies to the Committee.

Reports: The Committee shall provide written recommendations to the Planning Department and the Interagency Planning and Implementation Committee on prioritizing the community improvement projects and identifying implementation details as part of the annual expenditure program that is adopted by the Board of Supervisors. In addition, the Committee shall provide written recommendations to the Planning Commission regarding the approval of In-Kind Agreements, monitor compliance with the requirements of In-Kind Agreements, report non-compliance to appropriate City agencies, and request appropriate enforcement of compliance by appropriate City agencies.

Sunset Date: The CAC will automatically terminate on January 1, 2024, unless the Board of Supervisors extends the Committee's term by Ordinance.

GENDER ANALYSIS OF COMMISSIONS AND BOARDS





City and County of San Francisco London N. Breed Mayor Department on the Status of Women Emily M. Murase, PhD Director



Acknowledgements

The data collection and analysis for this report was conducted by Public Policy Fellow Diana McCaffrey with support from Policy and Projects Director Elizabeth Newman, Associate Director Carol Sacco, and Director Emily Murase, PhD, at the San Francisco Department on the Status of Women.

The San Francisco Department on the Status of Women would like to thank the various policy body members, Commission secretaries, and department staff who graciously assisted in collecting demographic data and providing information about their respective policy bodies.

San Francisco Commission on the Status of Women

President Debbie Mesloh
Vice President Breanna Zwart
Commissioner Shokooh Miry
Commissioner Carrie Schwab-Pomerantz
Commissioner Andrea Shorter
Commissioner Julie D. Soo

Emily M. Murase, PhD, Director Department on the Status of Women

This report is available at the San Francisco Department on the Status of Women website, https://sfgov.org/dosw/gender-analysis-reports.

Contents

Table of Figures	3
Executive Summary	4
I. Introduction	7
II. Gender Analysis Findings	8
A. Gender	8
B. Race and Ethnicity	11
C. Race and Ethnicity by Gender	14
D. LGBTQ Identity	16
E. Disability Status	16
F. Veteran Status	17
G. Policy Bodies by Budget	18
H. Comparison of Advisory Body and Commission and Board Demographics	19
I. Demographics of Mayoral, Supervisorial, and Total Appointees	20
III. Conclusion	21
IV. Methodology and Limitations	23
Annendix	24

Table of Figures

Figure 1: Summary Data of Policy Body Demographics, 2019	8
Figure 2: 10-Year Comparison of Representation of Women on Policy Bodies	8
Figure 3: Commissions and Boards with Highest Percentages of Women, 2019 Compared to 2017,	
	9
Figure 4: Commissions and Boards with Lowest Percentage of Women, 2019 Compared to 2017, 2	2015
	10
Figure 5: Advisory Bodies with the Highest and Lowest Percentage of Women, 2019	10
Figure 6: 10-Year Comparison of People of Color's Representation of Policy Bodies	11
Figure 7: Race and Ethnicity of Appointees Compared to San Francisco Population, 2019	12
Figure 8: Commissions and Boards with Highest Percentage of People of Color, 2019 Compared to	2017,
2015	12
Figure 9: Commissions and Boards with Lowest Percentage of People of Color, 2019 Compared to	2017,
2015	13
Figure 10: Advisory Bodies with the Highest and Lowest Percentage of People of Color, 2019	14
Figure 11: 10-Year Comparison of Representation of Women of Color on Policy Bodies	14
Figure 12: Appointees by Race/Ethnicity and Gender, 2019	15
Figure 13: San Francisco Population by Race/Ethnicity, 2019	15
Figure 14: LGBTQ Identity of Appointees, 2019	16
Figure 15: LGBTQ Population of Appointees, 2019	16
Figure 16: San Francisco Adult Population with a Disability by Gender, 2017	17
Figure 17: Appointees with One or More Disabilities by Gender, 2019	17
Figure 18: San Francisco Adult Population with Military Service by Gender, 2017	17
Figure 19: Appointees with Military Service, 2019	17
Figure 20: Percent of Women, Women of Color, and People of Color on Commissions and Boards	with
Largest and Smallest Budgets in Fiscal Year 2018-2019	18
Figure 21: Demographics of Commissions and Boards with Largest Budgets, 2019	19
Figure 22: Demographics of Commissions and Boards with Smallest Budgets, 2019	19
Figure 23: Demographics of Appointees on Commission and Boards and Advisory Bodies, 2019	20
Figure 24: Demographics of Mayoral, Supervisorial, and Total Appointees, 2019	20
Figure 25: Policy Body Demographics, 2019	
Figure 26: San Francisco Population Estimates by Race/Ethnicity, 2017	
Figure 27: San Francisco Population Estimates by Race/Ethnicity and Gender, 2017	26

Executive Summary

In 2008, San Francisco voters overwhelmingly approved a City Charter Amendment (section 4.101) establishing as City policy for the membership of Commissions and Boards to reflect the diversity of San Francisco's population, and that appointing officials be urged to support the nomination, appointment, and confirmation of these candidates. Additionally, it requires the San Francisco Department on the Status of Women to conduct and publish a gender analysis of Commissions and Boards every two years.

The 2019 Gender Analysis of Commissions and Boards includes more policy bodies such as task forces, committees, and advisory bodies, than previous analyses, which were limited to Commissions and Boards. Data was collected from 84 policy bodies and from a total of 741 members mostly appointed by the Mayor and Board of Supervisors. These policy bodies fall under two categories designated by the San Francisco Office of the City Attorney. The first category, referred to as "Commissions and Boards," are policy bodies with decision-making authority and whose members are required to submit financial disclosures to the Ethics Commission. The second category, referred to as "Advisory Bodies," are policy bodies with advisory function whose members do not submit financial disclosures to the Ethics Commission. This report examines policy bodies and appointees both comprehensively as a whole and separately by the two categories.

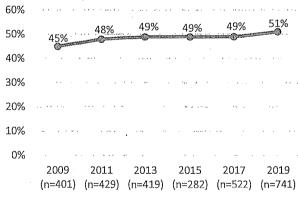
The 2019 Gender Analysis evaluates the representation of women; people of color; lesbian, gay, bisexual, transgender, queer, and questioning (LGBTQ) individuals; people with disabilities; and veterans on San Francisco policy bodies.

Key Findings

Gender

- Women's representation on policy bodies is 51%, slightly above parity with the San Francisco female population of 49%.
- Since 2009, there has been a small but steady increase in the representation of women on San Francisco policy bodies.

10-Year Comparison of Representation of Women on Policy Bodies



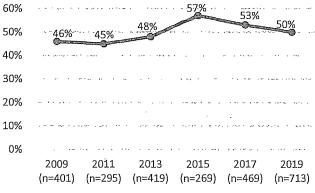
Source: SF DOSW Data Collection & Analysis.

¹ "List of City Boards, Commissions, and Advisory Bodies Created by Charter, Ordinance, or Statute," Office of the City Attorney, https://www.sfcityattorney.org/wp-content/uploads/2016/01/Commission-List-08252017.pdf, (August 25, 2017).

Race and Ethnicity

- People of color are underrepresented on policy bodies compared to the population. Although people of color comprise 62% of San Francisco's population, just 50% of appointees identify as a race other than white.
- While the overall representation of people of color has increased between 2009 and 2019, as the Department collected data on more appointees, the representation of people of color has decreased over the last few years. The percentage of appointees of color decreased from 53% in 2017 to 49% in 2019.

10-Year Comparison of Representation of People of Color on Policy Bodies



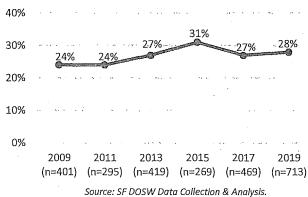
Source: SF DOSW Data Collection & Analysis.

As found in previous reports, Latinx and Asian groups are underrepresented on San Francisco policy bodies compared to the population. Latinx individuals are 14% of the population but make up only 8% of appointees. Asian individuals are 31% of the population but make up only 18% of appointees.

Race and Ethnicity by Gender

- On the whole, women of color are 32% of the San Francisco population, and 28% of appointees. Although still below parity, 28% is a slight increase compared to 2017, which showed 27% women of color appointees.
- Meanwhile, men of color are underrepresented at 21% of appointees compared to 31% of the San Francisco population.

10-Year Comparison of Representation of Women of Color on Policy Bodies



- ➤ Both White women and men are overrepresented on San Francisco policy bodies. White women are 23% of appointees compared to 17% of the San Francisco population. White men are 26% of appointees compared to 20% of the population.
- ➤ Black and African American women and men are well-represented on San Francisco policy bodies. Black women are 9% of appointees compared to 2.4% of the population, and Black men are 5% of appointees compared to 2.5% of the population.
- Latinx women are 7% of the San Francisco population but 3% of appointees, and Latinx men are 7% of the population but 5% of appointees.
- Asian women are 17% of the San Francisco population but 11% of appointees, and Asian men are 15% of the population but just 7% of appointees.

Additional Demographics

- > Out of the 74% of appointees who responded to the survey question on LGBTQ identity, 19% identify as lesbian, gay, bisexual, transgender, nonbinary, queer, or questioning, and 81% of appointees identify as straight/heterosexual.
- > Out of the 70% of appointees who responded to the question on disability, 11% identify as having one or more disabilities, which is just below the 12% of the adult population with a disability in San Francisco.
- > Out of the 67% of appointees who responded to the question on veteran status, 7% have served in the military compared to 3% of the San Francisco population.

Proxies for Influence: Budget & Authority

- Although women are half of all appointees, those Commissions and Boards with the largest budgets have fewer women and especially fewer women of color. Meanwhile, women exceed representation on Boards and Commissions with the smallest budgets and women of color reach parity with the population on the smallest budgeted Commissions and Boards.
- > Although still underrepresented relative to the San Francisco population, there is a larger percentage of people of color on Commissions and Boards with both the largest and smallest budgets compared to overall appointees.
- > The percentage of total women is greater on Advisory Bodies than Commissions and Boards. Women are 54% of appointees on Advisory Bodies and 48% of appointees on Commissions and Boards. However, the percentages of people of color and women of color on Commissions and Boards exceed the percentages of people of color and women of color on Advisory Bodies.

Appointing Authorities

Mayoral appointments include 55% women, 52% people of color, and 30% women of color, which is more diverse by gender and race compared to both Supervisorial appointments and total appointments.

Demographics of Appointees Compared to the San Francisco Population

	Women	People of Color	Women of Color	LGBTQ	Disability Status	Veteran Status
San Francisco Population	49%	62%	32%	6%-15%*	12%	3%
Total Appointees	51%	.50%	28%	19%	11%	7%
10 Largest Budgeted Commissions & Boards	41%	55%	23%			
10 Smallest Budgeted Commissions & Boards	52%	54%	32%	7(19) 15 (19) 1 (10) 100		
Commissions and Boards	48%	52%	30%			
Advisory Bodies	54%	49%	28%		en Asia di Salamania di Salamani Salamania di Salamania di Salama	

Sources: 2017 American Community Survey 5-Year Estimates, SF DOSW Data Collection & Analysis, 2019, *Note: Estimates vary by source. See page 16 for a detailed breakdown.

I. Introduction

Inspired by the 4th UN World Conference on Women in Beijing, San Francisco became the first city in the world to adopt a local ordinance reflecting the principles of the U.N. Convention on the Elimination of All Forms of Discrimination (CEDAW), an international bill of rights for women. The CEDAW Ordinance was passed unanimously by the San Francisco Board of Supervisors and signed into law by Mayor Willie L. Brown, Jr. on April 13, 1998.² In 2002, the CEDAW Ordinance was revised to address the intersection of race and gender and incorporate reference to the UN Convention on the Elimination of all Forms of Race Discrimination. The Ordinance requires City Government to take proactive steps to ensure gender equity and specifies "gender analysis" as a preventive tool to identify and address discrimination. Since 1998, the Department on the Status of Women has employed this tool to analyze the operations of 10 City Departments using a gender lens.

In 2007, the Department on the Status of Women conducted the first gender analysis to evaluate the number of women appointed to City Commissions and Boards. The findings of this analysis informed a City Charter Amendment developed by the Board of Supervisors for the June 2008 Election. This City Charter Amendment (Section 4.101) was overwhelmingly approved by voters and made it city policy that:

- The membership of Commissions and Boards are to reflect the diversity of San Francisco's population,
- Appointing officials are to be urged to support the nomination, appointment, and confirmation of these candidates, and
- The Department on the Status of Women is required to conduct and publish a gender analysis of Commissions and Boards every 2 years.

The 2019 Gender Analysis examines the representation of women; people of color; lesbian, gay, bisexual, transgender, queer, and questioning (LGBTQ) individuals; people with disabilities; and veterans on San Francisco policy bodies primarily appointed by the Mayor and the Board of Supervisors. This year's analysis included more outreach to policy bodies as compared to previous analyses that were limited to Commissions and Boards. As a result, more appointees were included in the data collection and analysis than even before. These policy bodies fall under two categories designated by the San Francisco Office of the City Attorney. The first category, referred to as "Commissions and Boards," are policy bodies with decision-making authority and whose members are required to submit financial disclosures to the Ethics Commission, and the second category, referred to as "Advisory Bodies," are policy bodies with advisory function whose members do not submit financial disclosures to the Ethics Commission. A detailed description of methodology and limitations can be found at the end of this report on page 23.

² San Francisco Administrative Code Chapter 33.A.

http://library.amlegal.com/nxt/gateway.dll/California/administrative/chapter33alocalimplementationoftheunited? f=templates\$fn=default.htm\$3.0\$vid=amlegal:sanfrancisco_ca\$anc=JD_Chapter33A.

II. Gender Analysis Findings

Many aspects of San Francisco's diversity are reflected in the overall population of appointees on San Francisco policy bodies. The analysis includes 84 policy bodies, of which 823 of the 887 seats are filled leaving 7% vacant. As outlined below in the summary chart, slightly more than half of appointees are women, half of appointees are people of color, 28% are women of color, 19% are LGBTQ, 11% have a disability, and 7% are veterans.

Figure 1: Summary Data of Policy Body Demographics, 2019

Appointee Demographics	Percentage of Appointees
Women (n=741)	51%
People of Color (n=706)	50%
Women of Color (n=706)	28%
LGBTQ Identified (n=548)	19%
People with Disabilities (n=516)	11%
Veteran Status (n=494)	7%

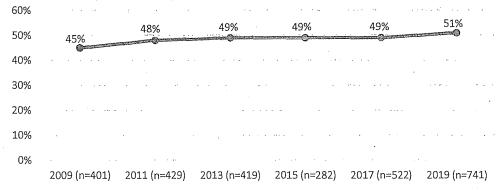
Source: SF DOSW Data Collection & Analysis.

However, further analysis reveals underrepresentation of particular groups. Subsequent sections present comprehensive data analysis providing comparison to previous years, detailing the variables of gender, race/ethnicity, LGBTQ identity, disability, veteran status, and policy body characteristics of budget size, decision-making authority, and appointment authority.

A. Gender

On San Francisco policy bodies, 51% of appointees identify as women, which is slightly above parity compared to the San Francisco female population of 49%. The representation of women remained stable at 49% from 2013 until 2017. This year, the representation of women increased by 2 percentage points, which could be partly due to the larger sample size used in this year's analysis compared to previous years. A 10-year comparison shows that the representation of women appointees has gradually increased since 2009 by a total of six percentage points.

Figure 2: 10-Year Comparison of Representation of Women on Policy Bodies



Source: SF DOSW Data Collection & Analysis.

Figures 3 and 4 analyze Commissions and Boards. Figure 3 showcases the five Commissions and Boards with the highest representation of women appointees as compared to 2015 and 2013. The Children and Families (First Five) Commission and the Commission on the Status of Women are currently comprised of all women appointees. This finding has been consistent for the Commission on the Status of Women in 2015 and 2017. While the Ethics Commission has 100% women appointees, much more than 2015 and 2017, its small size of five appointees means that minimal changes in its demographic composition greatly impacts percentages. This is also the case for other policy bodies with a small number of members. The Library Commission and the Commission on the Environment are fourth and fifth on the list at 71% and 67% women, respectively, with long standing female majorities on each.

Children and Families (First 5) Commission (n=8)

Commission on the Status of Women (n=7)

Ethics Commission (n=4)

Library Commission (n=7)

Commission on the Environment (n=6)

0%

20%

40%

60%

100%

83%

60%

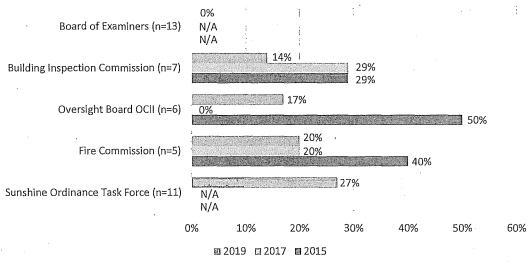
100%

Figure 3: Commissions and Boards with Highest Percentages of Women, 2019 Compared to 2017, 2015

Source: SF DOSW Data Collection & Analysis.

Out of the Commissions and Boards in this section, 23 have 40% or less women. The five Commissions and Boards with the lowest representation of women are displayed in Figure 4. The lowest percentage is found on the Board of Examiners where currently *none* of the 13 appointees are women. Unfortunately, demographic data is unavailable for the Board of Examiners for 2017 and 2015. Next is the Building Inspection Commission at 14%, which is a decrease of female representation compared to 2017 and 2015. The Oversight Board of Community Investment and Infrastructure, Fire Commission, and Sunshine Ordinance Task Force also have some of the lowest percentages of women at 17%, 20%, and 27%, respectively. Unfortunately, the Sunshine Ordinance Task Force did not participate in previous analyses and therefore demographics data is unavailable for 2017 and 2015.

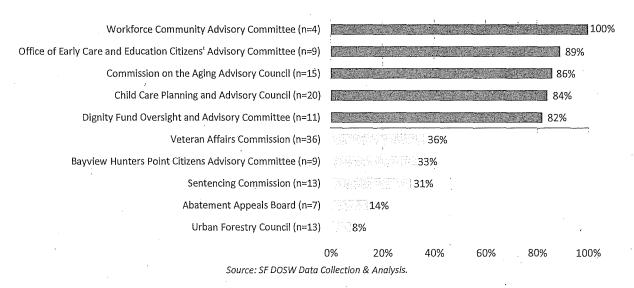
Figure 4: Commissions and Boards with Lowest Percentage of Women, 2019 Compared to 2017, 2015



Source: SF DOSW Data Collection & Analysis.

In addition to Commissions and Boards, Advisory Bodies were examined for the highest and lowest percentages of women. This is the first year such bodies have been included, thus comparison to previous years is unavailable. Figure 9 below displays the five Advisory Bodies with the highest and the five with the lowest representations of women. The Workforce Community Advisory Committees has the greatest representation of women at 100%, followed by the Office of Early Care and Education Citizen's Advisory Committee at 89%. The Advisory Bodies with the lowest percentage of women are the Urban Forestry Council at 8% of the 13-member body and the Abatement Appeals Board at 14% of the 7-member body.

Figure 5: Advisory Bodies with the Highest and Lowest Percentage of Women, 2019



B. Race and Ethnicity

Data on racial and ethnic identity was collected for 706, or 95%, of the 741 surveyed appointees. Although half of appointees identify as a race or ethnicity other than white or Caucasian, people of color are still underrepresented compared to the San Francisco population of 62%. The representation of people of color has increased since 2009 but has decreased following 2015. The number of appointees analyzed increased substantially in 2017 and 2019 compared to 2015, and these larger data samples have coincided with smaller percentages of people of color. The percentage decrease following 2017 could be partially due to the inclusion of more policy and advisory bodies, as the representation of people of color on Commissions and Boards dropped only slightly from 53% in 2017 to 52% in 2019.

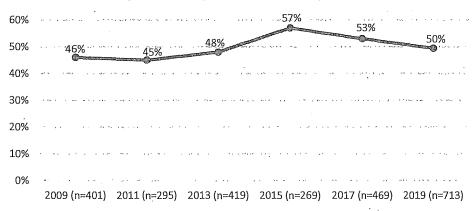


Figure 6: 10-Year Comparison of Representation of People of Color on Policy Bodies

Source: SF DOSW Data Collection & Analysis.

The racial and ethnic breakdown of policy body members compared to the San Francisco population is shown in Figure 7. This analysis reveals underrepresentation and overrepresentation in San Francisco policy bodies for certain racial and ethnic groups. Half of all appointees are white, an overrepresentation by more than 10 percentage points. The Black and African American community is well represented on appointed policy bodies at 14% compared to 5% of the population of San Francisco. Characterizing this as an overrepresentation is inaccurate given the representation of Black or African American people on policy bodies has been consistent over the years while the San Francisco population has declined over the same period.³ Furthermore, the most recent nationwide estimate for the Black or African American population is 13%, which is nearly equal to the 14% of Black or African American appointees present on San Francisco policy bodies.⁴

Considerably underrepresented racial and ethnic groups on San Francisco policy bodies compared to the San Francisco population are individuals who identify as Asian or Latinx. While Asians are 31% of the San Francisco population, they only make up 18% of appointees. While the Latinx population of San Francisco is 14%, only 8% of appointees are Latinx. Although there is a small population of Native

³ Samir Gambhir and Stephen Menendian, "Racial Segregation in the Bay Area, Part 2," Haas Institute for a Fair and Inclusive Society (2018).

⁴ US Census Bureau, 2018, Retrieved from https://www.census.gov/quickfacts/fact/table/US/PST045218.

Americans and Alaska Natives in San Francisco of 0.4%, none of the surveyed appointees identified themselves as such.

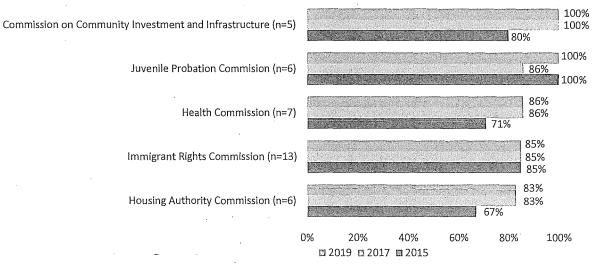
60% 50% ■ Appointees (N=706) 50% @ Population (N=864,263) 38% 40% 31% 30% 18% 20% 14% 14% 8% 10% 0.3% 0% 0.4% 0% White, Not Asian Hispanic or Native Native Two or More Other Race Hispanic or Latinx African Hawaiian and American Races Latinx American Pacific and Alaska Islander Native

Figure 7: Race and Ethnicity of Appointees Compared to San Francisco Population, 2019

Sources: 2017 American Community Survey 5-Year Estimates, SF DOSW Data Collection & Analysis.

The next two graphs illustrate Commissions and Boards, and Advisory Bodies with the highest and lowest percentages of people of color. As shown in Figure 8, the Commission on Community Investment and Infrastructure remained at 100% from 2017, while the Juvenile Probation Commission has returned to 100% this year after a dip in 2017. Next is the Health Commission, Immigrant Rights Commission, and Housing Authority Commission at 86%, 85%, and 83%, respectively. Percentages of people of color on both the Health Commission and the Housing Authority Commission increased following 2015, and have remained consistent since 2017.

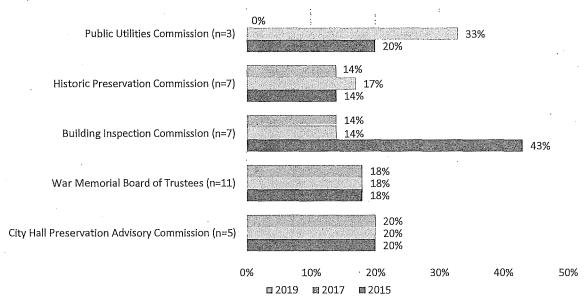
Figure 8: Commissions and Boards with Highest Percentage of People of Color, 2019 Compared to 2017, 2015



Source: SF DOSW Data Collection & Analysis.

There are 23 policy bodies that have 40% or less appointees who identified a racial and ethnic category other than white. Although the Public Utilities Commission has two vacancies, *none* of the current appointees identify as people of color. The Historic Preservation Commission and Building Inspection Commission are both at 14% representation for people of color. The Building Inspection Commission had a large drop from 43% in 2015, with the percentage of people of color decreasing to 14% in 2017 and remaining at this percent for 2019. Lastly, the War Memorial Board of Trustees and City Hall Preservation Advisory Commission have 18% and 20%, respectively.

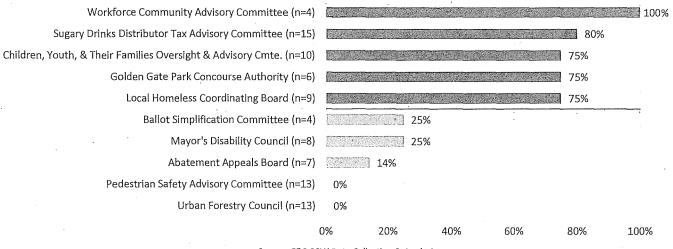
Figure 9: Commissions and Boards with Lowest Percentage of People of Color, 2019 Compared to 2017, 2015



Source: SF DOSW Data Collection & Analysis.

In addition to Commissions and Boards, Advisory Bodies were examined for the highest and lowest percentages of people of color. This is the first year such bodies have been included, thus comparison to previous years is unavailable. All members of the Workforce Community Advisory Committee are people of color. People of color comprise 80% of the Sugary Drinks Distributor Tax Advisory Committee, and 75% of appointees on the Children, Youth and Their Families Oversight and Advisory Committee, the Golden Gate Park Concourse Authority, and the Local Homeless Coordinating Board. Out of the five Advisory Bodies with the lowest representation of people of color, the Ballot Simplification Committee and the Mayor's Disability Council have 25% appointees of color, and the Abatement Appeals Board has 14% appointees of color. The Urban Forestry and the Pedestrian Safety Advisory Committee have no people of color currently serving.

Figure 10: Advisory Bodies with the Highest and Lowest Percentage of People of Color, 2019

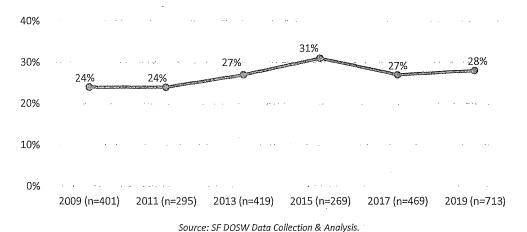


Source: SF DOSW Data Collection & Analysis.

C. Race and Ethnicity by Gender

White men and women are overrepresented on San Francisco policy bodies, while Asian and Latinx men and women are underrepresented. While women of color continue to be underrepresented at 28% compared to the San Francisco population of 32%, this is a slight increase from 2017 which showed 27% women of color. Meanwhile, men of color are 21% of appointees compared to 31% of the San Francisco population.

Figure 11: 10-Year Comparison of Representation of Women of Color on Policy Bodies



The following figures present the breakdown for appointees and the San Francisco population by race and ethnicity and gender. White men and women are overrepresented, holding 27% and 23% of appointments, respectively, compared to 20% and 17% of the population, respectively. Asian men and women are both greatly underrepresented with Asian women making up 11% of appointees compared to 17% of the population while Asian men comprise 7% of appointees and 15% of the population. Latinx men and women are also underrepresented, particularly Latinx women, who are 3% of appointees and 7% of the population, while Latinx men are 5% of appointees and 7% of the population. Black or African American men and women are well-represented with Black women comprising 9% of appointees and Black men comprising 5% of appointees. Pacific Islander men and women, and multiethnic women also exceed parity with the population. Although Native American men and women make up only 0.4% of San Francisco's population, none of the surveyed appointees identified themselves as such.

30% 27% All Appointees (N=706) 25% 23% Female (n=360) 20% 15% 11% 10% 5% 5% 3% 1% 0% 0% 0% Other Race White, Not Asian Hispanic or Black or Native Native Two or More Hispanic or Latinx African Hawaiian and American and Races Latinx American Pacific Alaska Native Islander

Figure 12: Appointees by Race/Ethnicity and Gender, 2019

Source: SF DOSW Data Collection & Analysis.

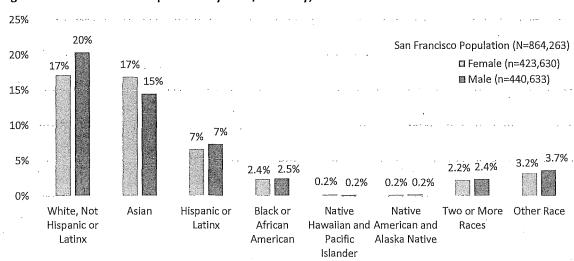


Figure 13: San Francisco Population by Race/Ethnicity, 2019

Source: 2017 American Community Survey 5-Year Estimates.

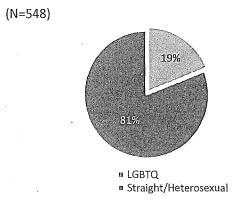
D. LGBTQ Identity

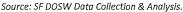
Lesbian, gay, bisexual, transgender, queer, and questioning (LGBTQ) identity data was collected from 548, or 75%, of the 741 surveyed appointees, which is much more data on LGBTQ identity compared to previous reports. Due to limited and outdated information on the population of the LGBTQ community in San Francisco, it is difficult to adequately assess the representation of the LGBTQ community. However, compared to available San Francisco, larger Bay Area, and national data, the LGBTQ community is well represented on San Francisco policy bodies. Recent research estimates the national LGBT population is 4.5%. The LGBT population of the San Francisco and greater Bay Area is estimated to rank the highest of U.S. cities at 6.2%, while a 2006 survey found that 15.4% of adults in San Francisco identify as LGBT.

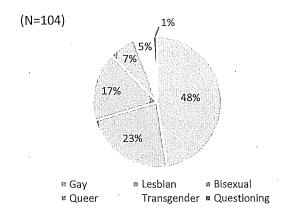
Of the appointees who responded to this question, 19% identify as LGBTQ and 81% identify as straight or heterosexual. Of the LGBTQ appointees, 48% identify as gay, 23% as lesbian, 17% as bisexual, 7% as queer, 5% as transgender, and 1% as questioning. Data on LGBTQ identity by race was not captured. Efforts to capture data on LGBTQ identity by race for future reports would enable more intersectional analysis.

Figure 14: LGBTQ Identity of Appointees, 2019

Figure 15: LGBTQ Population of Appointees, 2019







Source: SF DOSW Data Collection & Analysis.

E. Disability Status

Overall, 12% of adults in San Francisco have one or more disabilities, and when broken down by gender, 6.2% are women and 5.7% are men. Disability data for transgender and gender non-conforming individuals in San Francisco is currently unavailable. Data on disability was obtained from 516, or 70%, of the 714 appointees who participated in the survey. Of the 516 appointees, 11.2% reported to have one

⁵ Frank Newport, "In U.S., Estimate of LGBT Population Rises to 4.5%," *GALLUP* (May 22, 2018) https://news.gallup.com/poll/234863/estimate-lgbt-population-rises.aspx.

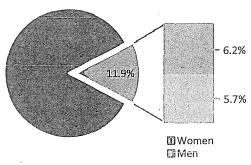
⁶ Gary J. Gates and Frank Newport, "San Francisco Metro Area Ranks Highest in LBGT Percentage," *GALLUP* (March 20, 2015) https://news.gallup.com/poll/182051/san-francisco-metro-area-ranks-highest-lgbt-percentage.aspx?utm_source=Social%20lssues&utm_medium=newsfeed&utm_campaign=tiles.

⁷ Gary J. Gates, "Same Sex Couples and the Gay, Lesbian, Bisexual Population: New Estimates from the American Community Survey," *The Williams Institute on Sexual Orientation Law and Public Policy, UCLA School of Law* (2006).

or more disabilities, which is near parity with the San Francisco population. Of the 11.2% appointees with one or more disabilities, 6.8% are women, 3.9% are men, 0.4% are trans women, and 0.2% are trans men.

Figure 16: San Francisco Adult Population with a Disability by Gender, 2017

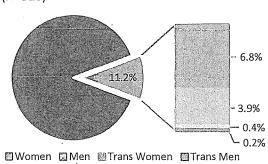
(N=744,243)



Source: 2017 American Community Survey 5-Year Estimates.

Figure 17: Appointees with One or More Disabilities by Gender, 2019





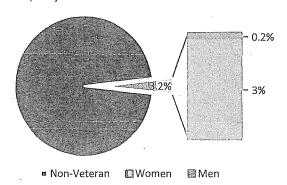
Source: SF DOSW Data Collection & Analysis.

F. Veteran Status

Overall, 3.2% of the adult population in San Francisco has served in the military. There is a considerable difference by gender, as male veterans are 3% and female veterans are 0.2% of the population. Data on veteran status was obtained from 494, or 67%, of appointees who participated in the survey. Of the 494 appointees who responded to this question, 7.1% have served in the military. Like the San Francisco population, there is a large difference by gender, as men comprise 5.7% and women make up only 1.2% of the total number of veteran appointees. Of participating appointees, 0.2% of veterans are trans women. Veteran status data on transgender and gender non-conforming individuals in San Francisco is currently unavailable.

Figure 18: San Francisco Adult Population with Military Service by Gender, 2017

(N=747,896)



Source: 2017 American Community Survey 5-Year Estimates.

Figure 19: Appointees with Military Service, 2019

(N=494)

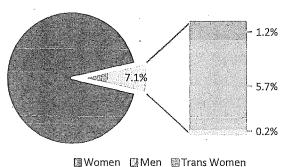


圖 Women 圖 Wien 圖 Irans Womer

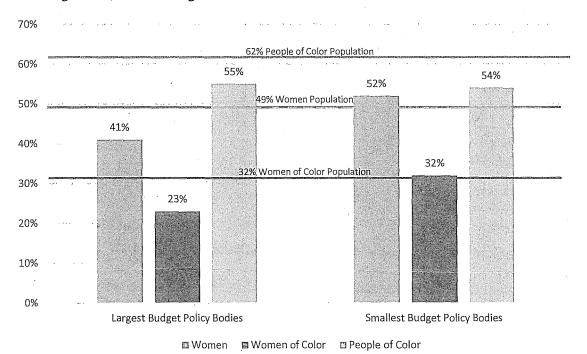
Source: SF DOSW Data Collection & Analysis.

G. Policy Bodies by Budget

This report also examines whether policy bodies with the largest and smallest budget sizes and other characteristics are demographically representative of the San Francisco population. In this section, budget size is used as a proxy for influence. Although this report has expanded the scope of analysis to include more policy bodies compared to previous reports, this section of analysis was limited to Commissions and Boards with decision-making authority and whose members file financial disclosures with the Ethics Commission. The purpose of this analysis is to evaluate the demographics for the spectrum of budgetary influence of policy bodies with decision-making authority in San Francisco.

Overall, appointees from the 10 largest budgeted Commissions and Boards are 55% people of color, 41% women, and 23% women of color. Appointees from the 10 smallest budgeted Commissions and Boards are 54% people of color, 52% women, and 32% women of color. Although still below parity with the San Francisco population, the representation of people of color on both the largest and smallest budgeted policy bodies is greater than the percentage of people of color for all appointees combined (50%). For women and women of color, their representation meets or exceeds parity with the population on the 10 smallest budgeted bodies. However, it falls far below parity for the 10 largest budgeted bodies. The representation of total women and women of color is greater on smaller budgeted policy bodies by 27%, and 39%, respectively.

Figure 20: Percent of Women, Women of Color, and People of Color on Commissions and Boards with Largest and Smallest Budgets in Fiscal Year 2018-2019



Source: SF DOSW Data Collection & Analysis.

Figure 21: Demographics of Commissions and Boards with Largest Budgets, 2019

Body	FY18-19 Budget	Total Seats	Filled seats	Women	Women of Color	People of Color
Health Commission	\$2,200,000,000	7	. 7	29%	14%	86%
Public Utilities Commission	\$1,296,600,000	5	3	67%	. 0%	0%
MTA Board of Directors and Parking Authority Commission	\$1,200,000,000	7	7	57%	14%	43%
Airport Commission	\$1,000,000,000	5	5	40%	20%	40%
Commission on Community Investment and Infrastructure	\$745,000,000	5	5	60%	60%	100%
Police Commission	\$687,139,793	7	7	43%	43%	71%
Health Authority (Plan Governing Board)	\$666,000,000	19	15	33%	27%	47%
Human Services Commission	\$529,900,000	5	5	40%	0%	40%
Fire Commission	\$400,721,970	5	5	20%	20%	40%
Aging and Adult Services Commission	\$334,700,000	7	7	43%	14%	57%
Total	\$9,060,061,763	72	66	41%	23%	55%

Source: SF DOSW Data Collection & Analysis.

Figure 22: Demographics of Commissions and Boards with Smallest Budgets, 2019

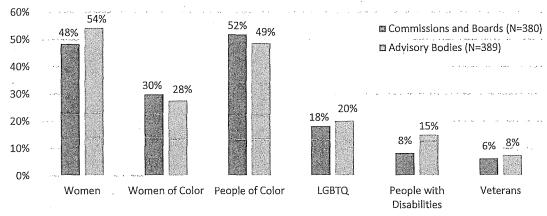
Body	FY18-19 Budget	Total Seats	Filled Seats	Women	Women of color	People of Color
Rent Board Commission	\$8,543,912	10	9	44%	11%	33%
Commission on the Status of Women	\$8,048,712	. 7	. 7	100%	71%	71%
Ethics Commission	\$6,458,045	5	4	100%	50%	50%
Human Rights Commission	\$4,299,600	12	10	50%	50%	70%
Small Business Commission	\$2,242,007	7	7	43%	29%	43%
Civil Service Commission	\$1,262,072	5	4	50%	0%	25%
Board of Appeals	\$1,072,300	5	5	40%	20%	40%
Entertainment Commission	\$1,003,898	7	7	29%	14%	57%
Assessment Appeals Board No.1, 2, & 3	\$663,423	24	18	39%	22%	44%
Youth Commission	\$305,711	17	16	56%	44%	75%
Total	\$33,899,680	99	87	52%	32%	54%

Source: SF DOSW Data Collection & Analysis.

H. Comparison of Advisory Body and Commission and Board Demographics

The comparison of the two policy body categories in this section provides another proxy for influence, as Commissions and Boards whose members file disclosures of economic interest have greater decision-making authority in San Francisco than Advisory Bodies whose members do not file economic interest disclosures. The percentages of total women, LGBTQ people, people with disabilities, and veterans are larger for total appointees on Advisory Bodies. However, the percentages of women of color and people of color on Commissions and Boards slightly exceeds the percentages of women of color and people of color on Advisory Bodies.

Figure 23: Demographics of Appointees on Commission and Boards and Advisory Bodies, 2019

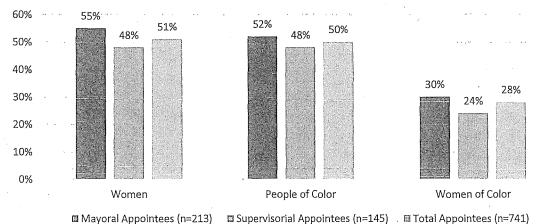


Source: SF DOSW Data Collection & Analysis.

I. Demographics of Mayoral, Supervisorial, and Total Appointees

Figure 24 compares the representation of women, women of color, and people of color for appointments made by the Mayor, Board of Supervisors, and by the total of all approving authorities combined. Mayoral appointments are more diverse, and consist of more women, women of color, and people of color compared to Supervisorial appointments. Mayoral appointments include 55% women, 30% women of color, and 52% people of color, while Supervisorial appointments are 48% women, 24% women of color, and 48% people of color. The total of all approving authorities combined average out at 51% women, 28% women of color, and 50% people of color. This disparity in diversity between Mayoral and Supervisorial appointments may be due in part to the appointment section process for each authority. The 11-member Board of Supervisors only sees applicants for specific bodies through the 3-member Rules Committee or by designees, stipulated in legislation (e.g. "renter," "landlord," "consumer advocate"), whereas the Mayor typically has the ability to take total appointments into account during selections, and can therefore better address gaps in diversity.

Figure 24: Demographics of Mayoral, Supervisorial, and Total Appointees, 2019



Source: SF DOSW Data Collection & Analysis.

III. Conclusion

Since the first gender analysis of Commissions and Boards in 2007, the representation of women appointees on San Francisco policy bodies has gradually increased. The *2019 Gender Analysis* finds the percentage of women appointees is 51%, which slightly exceeds the population of women in San Francisco.

When appointee demographics are analyzed by gender and race, women of color continue to be underrepresented on San Francisco policy bodies compared to the San Francisco population. Most notably underrepresented are Asian women who make up 17% of the population but only 11% of appointees, and Latinx women who make up 7% of the population but only 3% of appointees. Additionally, men of color are underrepresented relative to their San Francisco population, primarily Asian and Latinx men.

Furthermore, when analyzing the demographic composition of larger and smaller budgeted Commissions and Boards, women are underrepresented on those with the largest budgets, and overrepresented or reach parity with the population on smaller budgeted Commissions and Boards. These two trends are amplified for women of color appointees. Women comprise 41% of total appointees on the largest budgeted policy bodies, which is 8 percentage points below the population, and women of color comprise 23% of total appointees on the largest budgeted policy bodies, 9 percentage points below their San Francisco population. Comparatively, women are 52% of total appointees on the smallest budgeted policy bodies, and women of color are 32% of appointees, which is equal to the San Francisco population. However, the issue of largest and smallest budgeted policy bodies does not seem to impact the representation of people of color. People of color make up 55% of appointees on the largest budgeted policy bodies and 54% of appointees on the smallest budgeted policy bodies compared to 50% of total appointees. Nonetheless, these percentages still fall below the San Francisco population of people of color at 62%.

In addition to using budget size as a proxy for influence, this report analyzed demographic characteristics of appointees on Commissions and Boards who file disclosures of economic interest and have decision-making authority, and appointees on Advisory Bodies who do not file economic interest disclosures. Over half (54%) of appointees on Advisory Bodies are women, while 48% of appointees on Commissions and Boards are women. Although 48% is only slightly below the San Francisco population of women, women comprise a decently higher percentage of appointees on Advisory Bodies compared to Commissions and Boards.

This year's report features more data on LGBTQ identity, veteran status, and disability than previous gender analyses. The 2019 Gender Analysis found a relatively high representation of LGBTQ individuals on San Francisco policy bodies. For the appointees that provided LGBTQ identity information, 19% identify as LGBTQ with the largest subset being gay men at 48%. It is recommended for future gender analyses to collect LGBTQ data by race and gender to provide additional intersectional analysis. The representation of appointees with disabilities is 11%, just below the 12% population. Veterans are highly represented on San Francisco policy bodies at 7% compared to the veteran population of 3%.

Additionally, this report evaluates and compares the representation of women, women of color, and people of color appointees by the Mayor, Board of Supervisors, and by the total of all approving authorities combined. Mayoral appointees include 55% women, 30% women of color, and 52% people

of color, which overall is more diverse by gender and race compared to both Supervisorial appointees and total appointees.

This report is intended to advise the Mayor, Board of Supervisors, and other appointing authorities, as they select appointments for policy bodies of the City and County of San Francisco. In spirit of the 2008 City Charter Amendment that establishes this biennial Gender Analysis report requirement and the importance of diversity on San Francisco policy bodies, efforts to address gaps in diversity and inclusion should remain at the forefront when making appointments in order to accurately reflect the population of San Francisco.

IV. Methodology and Limitations

This report focuses on City and County of San Francisco Commissions, Boards, Task Forces, Councils, and Committees that have the majority of members appointed by the Mayor and Board of Supervisors and that have jurisdiction limited to the City. The gender analysis reflects data from the policy bodies that provided information to the Department on the Status of Women through digital and paper survey.

Data was requested from 90 policy bodies and acquired from 84 different policy bodies and a total of 741 appointees. A Commissioner or Board member's gender identity, race/ethnicity, sexual orientation, disability status, and veteran status were among data elements collected on a voluntary basis. Data on lesbian, gay, bisexual, transgender, queer, or questioning (LGBTQ) identity, disability, and veteran status of appointees were incomplete or unavailable for some appointees but are included to the extent possible. As the fundamental objective of this report is to surface patterns of underrepresentation, every attempt has been made to reflect accurate and complete information in this report. Data for some policy bodies was incomplete, and all appointees who responded were included in the total demographic categories. Only policy bodies with full data on gender and race for all appointees were included in sections comparing demographics of individual bodies. It should be noted that for policy bodies with a small number of members, the change of a single individual greatly impacts the percentages of demographic categories. As such, these percentages should be interpreted with this in mind.

The surveyed policy bodies fall under two categories designated by the San Francisco Office of the City Attorney document entitled *List of City Boards, Commissions, and Advisory Bodies Created by Charter, Ordinance, or Statute.*⁸ This document separates San Francisco policy bodies into two different categories. The first category includes Commissions and Boards with decision-making authority and whose members are required to submit financial disclosures with the Ethics Commission, and the second category encompasses Advisory Bodies whose members do not submit financial disclosures with the Ethics Commission. Depending on the analysis criteria in each section of this report, the surveyed policy bodies and appointees are either examined comprehensively as a whole or examined separately in the two categories designated by the Office of the City Attorney.

Data from the U.S. Census 2013-2017 American Community Survey 5-Year Estimates provides a comparison to the San Francisco population. Figures 26 and 27 in the Appendix display these population estimates by race/ethnicity and gender.

⁸ "List of City Boards, Commissions, and Advisory Bodies Created by Charter, Ordinance, or Statute," Office of the City Attorney, https://www.sfcityattorney.org/wp-content/uploads/2016/01/Commission-List-08252017.pdf, (August 25, 2017).

Appendix

Figure 25: Policy Body Demographics, 20199

Policy Body	Total Seats	Filled Seats	FY18-19 Budget	Women	Women of Color	People of Color
Abatement Appeals Board	7	7	\$76,500,000	14%	0%	14%
Aging and Adult Services Commission	7	7	\$334,700,000	57%	33%	57%
Airport Commission	5	5	\$1,000,000,000	40%	50%	40%
Arts Commission	15	15	\$37,000,000	67%	50%	60%
Asian Art Commission	27	27	\$30,000,000	63%	71%	59%
Assessment Appeals Board No.1	8	5	\$663,423	20%	0%	20%
Assessment Appeals Board No.2	8	8		50%	75%	63%
Assessment Appeals Board No.3	8	4	-	50%	50%	50%
Ballot Simplification Committee	5	. 4	\$0	75%	33%	25%
Bayview Hunters Point Citizens Advisory Committee	12	9	\$0	33%	100%	67%
Board of Appeals	5	5	\$1,072,300	40%	50%	40%
Board of Examiners	13	13	\$0	0%	0%	46%
Building Inspection Commission	7	7	\$76,500,000	14%	0%	14%
Child Care Planning and Advisory Council	25	19	\$26,841	84%	50%	50%
Children and Families Commission (First 5)	. 9	8	\$28,002,978	100%	75%	75%
Children, Youth, and Their Families Oversight and Advisory Committee	11	10	\$155,224,346	50%	80%	75%
Citizen's Committee on Community Development	9	8	\$39,696,467	75%	67%	63%
City Hall Preservation Advisory Commission	5	5	\$0	60%	33%	20%
Civil Service Commission	5	4	. \$1,262,072	50%	. 0%	25%
Commission on Community Investment and Infrastructure	5	5	\$745,000,000	60%	100%	100%
Commission on the Aging Advisory Council	22	15	\$0	80%	33%	31%
Commission on the Environment	7	6	\$27,280,925	67%	50%	50%
Commission on the Status of Women	7	7	\$8,048,712	100%	71%	71%
Dignity Fund Oversight and Advisory Committee	11	11	\$3,000,000	82%	33%	45%
Eastern Neighborhoods Citizens Advisory Committee	19	13	\$0	38%	40%	44%
Elections Commission	7	7	\$15,238,360	57%	25%	29%
Entertainment Commission	7	7	\$1,003,898	29%	50%	57%
Ethics Commission	5	4	\$6,458,045	100%	50%	50%
Film Commission	11	11	\$0	55%	67%	50%
Fire Commission	5	5	\$400,721,970	20%	100%	40%
Golden Gate Park Concourse Authority	7	6	\$0	50%	67%	75%

⁹ Figure 25 only includes policy bodies with complete data on gender for all appointees. Some bodies had incomplete data on race/ethnicity of appointees. For these, percentages for people of color are calculated out of known race/ethnicity.

Policy Body	Total Seats	Filled Seats	FY18-19 Budget	Women	Women of Color	People of Color
Health Authority (Plan Governing Board)	19	15	\$666,000,000	33%	80%	50%
Health Commission	7	7	\$2,200,000,000	43%	50%	86%
Health Service Board	7	6	\$11,632,022	33%	0%	50%
Historic Preservation Commission	7	7	\$53,832,000	43%	33%	14%
Housing Authority Commission	7	6	\$60,894,150	50%	100%	83%
Human Rights Commission	12	10	\$4,299,600	60%	100%	70%
Human Services Commission	5	5	\$529,900,000	40%	0%	40%
Immigrant Rights Commission	15	13	\$0	54%	86%	85%
In-Home Supportive Services Public Authority	13	9	\$70,729,667	44%	50%	56%
Juvenile Probation Commission	7	6	\$48,824,199	33%	100%	100%
Library Commission	7	7	\$160,000,000	71%	40%	57%
Local Homeless Coordinating Board	9	9	\$40,000,000	56%	60%	75%
Mayor's Disability Council	11	8	\$0	75%	17%	25%
Mental Health Board	17	15	\$184,962	73%	64%	73%
MTA Board of Directors and Parking Authority	7	7	\$1,200,000,000	57%	25%	43%
Commission						
Office of Early Care and Education Citizens' Advisory	9	9	\$0	89%	50%	56%
Committee						
Oversight Board (COII)	7	6	\$745,000,000	17%	100%	67%
Pedestrian Safety Advisory Committee	17	13	\$0	46%	17%	8%
Planning Commission	7	6	\$53,832,000	50%	67%	33%
Police Commission	7	7	\$687,139,793	43%	100%	71%
Port Commission	5	5	\$192,600,000	60%	67%	60%
Public Utilities Citizen's Advisory Committee	17	13	\$0	54%	14%	31%
Public Utilities Commission	5	3	\$1,296,600,000	67%	0%	0%
Public Utilities Rate Fairness Board	7	6	\$0	33%	100%	67%
Public Utilities Revenue Bond Oversight Committee	7	5	\$0	40%	50%	40%
Recreation and Park Commission	7	7	\$230,900,000	29%	50%	43%
Reentry Council	24	23	\$0	43%	70%	70%
Rent Board Commission	10	9	\$8,543,912	44%	25%	33%
Residential Users Appeal Board	3	. 2	\$0	0%	0%	50%
Retirement System Board	7	. 7	\$95,000,000	43%	67%	29%
Sentencing Commission	13	13	\$0	31%	25%	67%
Small Business Commission	7	7	\$2,242,007	43%	67%	43%
SRO Task Force	12	12	\$0	42%	25%	55%
Sugary Drinks Distributor Tax Advisory Committee	16	15	\$0	67%	70%	. 80%
Sunshine Ordinance Task Force	11	11	\$0	27%	67%	36%
Sweatfree Procurement Advisory Group	11	7	\$0	43%	67%	43%
Treasure Island Development Authority	7	6	\$18,484,130	50%	N/A	N/A

Policy Body	Total Seats	Filled Seats	FY18-19 Budget	Women	Women of Color	People of Color
Treasure Island/Yerba Buena Island Citizens Advisory Board	17	13	\$0	54%	N/A	N/A
Urban Forestry Council	15	13	\$153,626	. 8%	0%	0%
Veterans Affairs Commission	17	11	\$0	36%	50%	55%
War Memorial Board of Trustees	11	11	\$18,185,686	55%	33%	18%
Workforce Community Advisory Committee	8	4	\$0	100%	100%	100%
Youth Commission	17	16	\$305,711	56%	78%	. 75%

Source: SF DOSW Data Collection & Analysis, 2019.

Figure 26: San Francisco Population Estimates by Race/Ethnicity, 2017

Race/Ethnicity	To	tal
	Estimate	Percent
San Francisco County California	864,263	-
White, Not Hispanic or Latino	353,000	38%
Asian	295,347	31%
Hispanic or Latinx	131,949	14%
Some other Race	64,800	7%
Black or African American	45,654	5%
Two or More Races	43,664	5%
Native Hawaiian and Pacific Islander	3,226	0.3%
Native American and Alaska Native	3,306	0.4%

Source: 2017 American Community Survey 5-Year Estimates.

Figure 27: San Francisco Population Estimates by Race/Ethnicity and Gender, 2017

Race/Ethnicity	1	Total Female			Male			
	Estimate	Percent	Estimate	Percent	Estimate	Percent		
San Francisco County California	864,263	-	423,630	49%	440,633	51%		
White, Not Hispanic or Latino	353,000	38%	161,381	17%	191,619	20%		
Asian	295,347	31%	158,762	17%	136,585	15%		
Hispanic or Latinx	131,949	14%	62,646	7%	69,303	7%		
Some Other Race	64,800	7%	30,174	3%	34,626	4%		
Black or African American	45,654	5%	22,311	2.4%	23,343	2.5%		
Two or More Races	43,664	5%	21,110	2.2%	22,554	2.4%		
Native Hawaiian and Pacific Islander	3,226	0.3%	1,576	0.2%	1,650	0.2%		
Native American and Alaska Native	3,306	0.4%	1,589	0.2%	1,717	0.2%		

Source: 2017 American Community Survey 5-Year Estimates.

City and County of San Francisco
Department on the Status of Women
25 Van Ness Avenue, Suite 240
San Francisco, California 94102
sfgov.org/dosw
dosw@sfgov.org
415.252.2570