

EMERGENCY DEPARTMENT & ZSFG UPDATE

3/5/2020





San Francisco Department of Public Health

CONCERNS

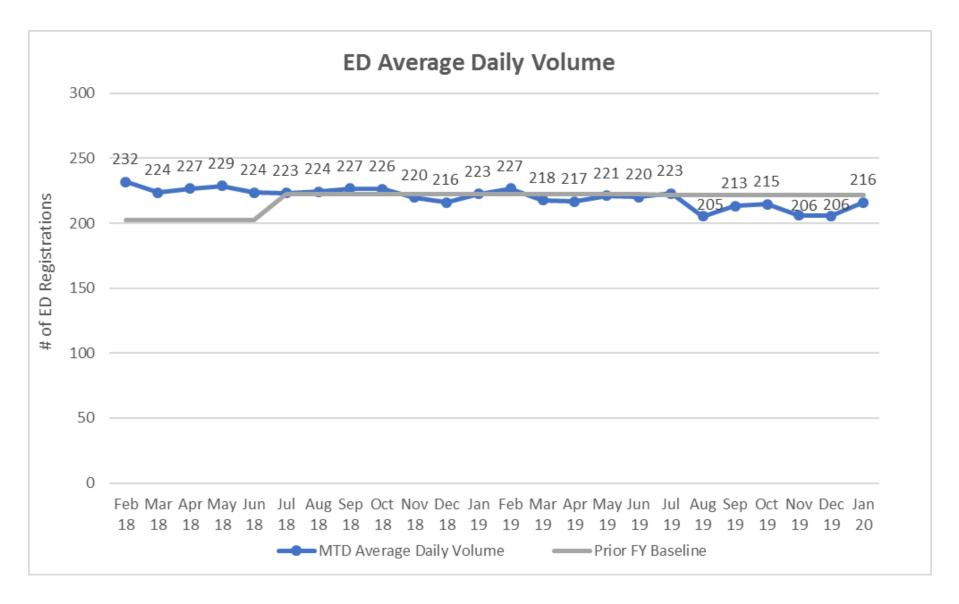
Staffing Safety Flow

NURSE STAFFING

- Nurses are at the core of our service, making up about 30% of our team hospital-wide.
- We have 877.6 FTE budgeted nurses hospital-wide.
- Leaves, modified duty and vacancies impact staffing.
- 19.5% of budgeted FTEs are vacant or on a leave, about half of these are vacancies.
- Training programs impact staffing, training as many as
 72 RNs per year. Programs last 6 -12 weeks
- In order to serve our patients, we make up vacancies with temporary staff, registry and overtime.

EMERGENCY DEPARTMENT

- ED visit volume has been relatively flat since January, 2018
- Since 2014, we've budgeted 33 additional nursing positions.
- Currently, vacancies, leaves and modified duty in the ED make up 17.2% of the total staffing.
- ED runs 4 training programs per year, training up to 40 RNs.



EMERGENCY DEPARTMENT

Position Type	Budgeted FTE	Vacancies, Leaves, and Modified Duty	P103/ Temp, Registry, and OT
RN (2320)	144.1	24.9	47.1
RN Manager (2322)	3	0	0
Clinical Nurse Specialist (2323)	2	1	0
Nurse Supervisor (2324)	1	0	0
Nurse Practitioner (2328)	23.38	.9	2.98

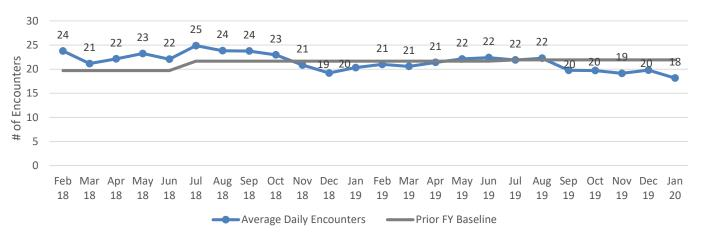
RN: Vacancies = 19.5; Leaves = 9.8; Modified = 0.6

PSYCHIATRY

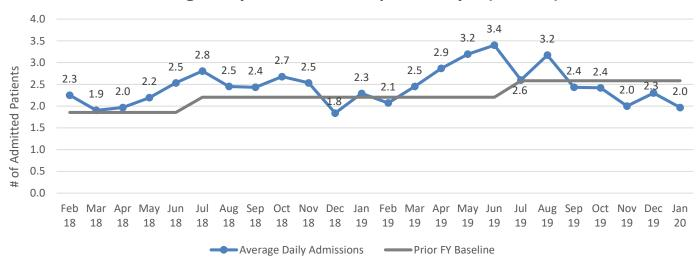
- Vacancies, leaves and modified duty in Psych make up 22.8% of the total staffing.
- Leaves make up a higher proportion of vacancies in psychiatry than in other areas – about 60%.

PSYCH

Average Daily PES Encounters



Average Daily Admissions to Inpatient Psych (7B & 7C)



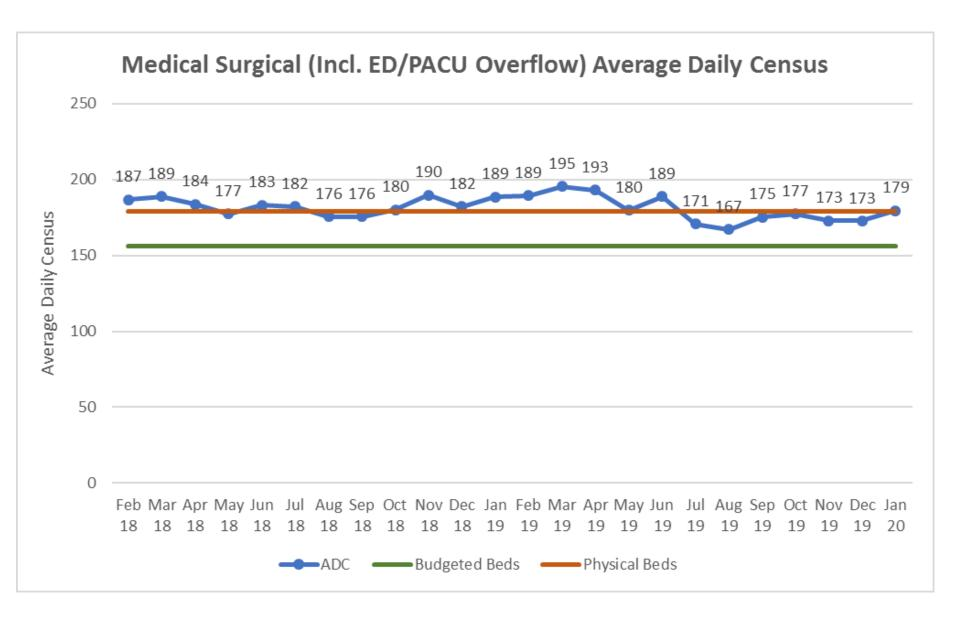
PSYCH

Position Type	Budgeted FTE	Vacancies, Leaves, and Modified Duty	P103/ TempN, Registry, and OT
RN (2320)	80.4	18.3	24.3
RN Manager (2322)	3	0	0
Clinical Nurse Specialist (2323)	1	0	0

RN: Vacancies = 9.5; Leaves = 14.8; Modified = 0.9

MEDICAL SURGICAL

- Med Surg census is higher than planned: 164 vs 179 or more.
- To accommodate this volume, H58 has been open, intermittently, since late 2017, with 8 15 patients.
 We've submitted a budget initiative to fund this permanently starting in July.
- Vacancies, leaves and modified duty in Med Surg are 20.3% of the total staffing.
- RNs that enter the ZSFG ED, Critical Care, and Perioprative training programs typically come from ZSFG Med Surg units which increases turnover.



MED-SURG

Position Type	Budgeted FTE	Vacancies, Leaves, and Modified Duty	P103/ TempN, Registry, and OT
RN (2320)	266.6	54	77.25
RN Manager (2322)	5	1	0
Clinical Nurse Specialist (2323)	3	0	0

RN: Vacancies = 23.5; Leaves = 26.9; Modified = 3.6

2. WORKPLACE VIOLENCE

Nationally

 According to American College of Emergency Physicians 70% of emergency room nurses and 47% of emergency room physicians have been physically assaulted at work

At ZSFG

 Patient on employee batteries and assault account for 86% of reported crime with high concentration in ED, Psych and PES

ZSFG Workplace Violence Committee

• Prevent and improve response to incidents of violence.

PRIORITIES

- Ensure integrity of data and reporting
- Assess and improve effectiveness of Crisis Prevention Institute training
- Perfect Code Tan
- Expand reach of Behavioral Emergency Response Team
- Maintain Regulatory Compliance with Cal-OHSA & TJC

2. WORKPLACE VIOLENCE 2020 MILESTONES

When	What
December	Expanded BERT team rounding in the ED
January	 First Townhall series Implemented new WPV log Deployed psych tech to the ED Review all reported workplace violence incidents weekly
February	 Deployed WPV investigation toolkit and are training managers and charge nurses in its use Developed training plan for WPV stratified by department and risk level
March	 Send out FAQ based on Townhall feedback Improvement Event focused on WPV - Week of March 30th
April	 Deploy improvement event deliverables Update staff through quarterly Equity Newsletter Update Health Commission

ED BACKGROUND: PATIENT VOLUME

	Total	ESI1/2	ESI 3	ESI 4/5
Daily ED volume CY18	226 ± 15	25%	47%	28%
Daily ED Volume CY19	219 ± 13	26%	49%	25%

25% increase in ED volume from 7/2014-7/2018

Volume peaks between 8AM and 7PM

	Walk in	Ambulance	PES Transfers	Admit Percent
ED volume CY18	72%	28%		16.6%
ED Volume CY19 (to date)	71.5 %	28.5%	10/day	16.7%

Hospital at >100% capacity with to 25%-30% of beds occupied by LLOC patients

 Long LOS (avg 10 hours) of admitted patients in the ED