File No. <u>200230</u>

Committee Item No. <u>1</u> Board Item No.

COMMITTEE/BOARD OF SUPERVISORS

AGENDA PACKET CONTENTS LIST

Committee: Budget & Appropriations Committee

Date April 8, 2020

Date _____

Board of Supervisors Meeting

Cmte Board

	Motion
\Box \Box	Resolution
	Ordinance
	Legislative Digest
	Budget and Legislative Analyst Report
\square	Youth Commission Report
	Introduction Form
	Department/Agency Cover Letter and/or Report
	MOU
	Grant Information Form
	Grant Budget
	Subcontract Budget
	Contract/Agreement
	Form 126 – Ethics Commission
	Award Letter
	Application
	PHONE COMPSDONGPACE
	Public Correspondence
	•
OTHER	(Use back side if additional space is needed)
OTHER	(Use back side if additional space is needed)
	•
	(Use back side if additional space is needed)
	(Use back side if additional space is needed)
	(Use back side if additional space is needed)
	(Use back side if additional space is needed)
	(Use back side if additional space is needed)
	(Use back side if additional space is needed)
	(Use back side if additional space is needed)
	(Use back side if additional space is needed)
	(Use back side if additional space is needed)
	(Use back side if additional space is needed)
	(Use back side if additional space is needed)

City Budget Outlook: March Joint Report & COVID Related Budget Updates



CITY & COUNTY OF SAN FRANCISCO

Office of the Controller Mayor's Budget Office

April 1, 2020

Presentation outline

Current Fiscal Year

- Economic impacts
- Tax revenue losses

Budget Outlook

- Tax revenue projections
- Updated shortfall projections

Early economic impacts

SF businesses and workers affected by shelter in place

- 14,000 businesses fully/partially impacted (monthly revs = \$3B)
- 166,000 employees (monthly payroll = \$900M)

Statewide

- More than 1 million new jobless claims from March 13-25
- 10-20% unemployment likely by the end of April

City financial impacts – Recession scenarios

Recession

- Recession near certain
- Data is limited early forecasts differ on severity

Limited impact scenario

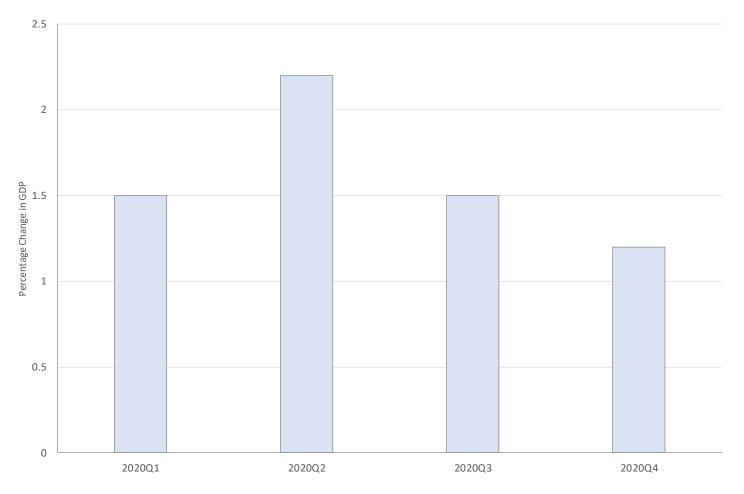
- Severe losses in coming three months
- Quick recovery underway by end of 2020

Extended impact scenario

- More severe losses in coming six months
- Extended recovery through 2021 and beyond

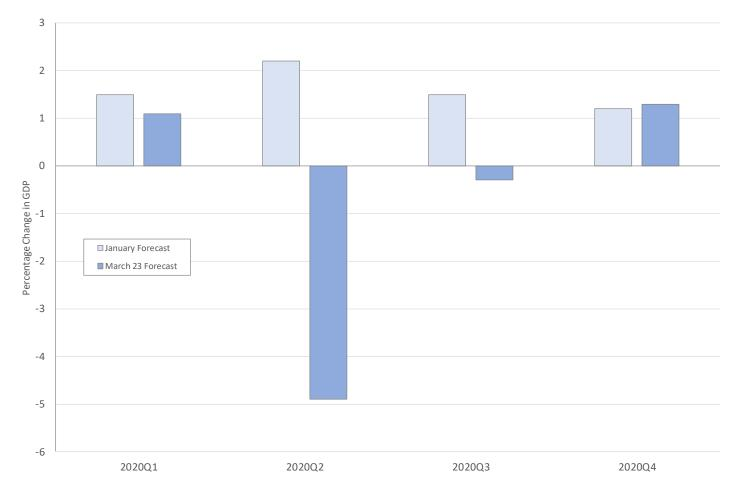
Moody's GDP forecast: January 2020

Moody's Forecast Change in U.S. Real GDP for 2020, as of January Annualized, Quarter-to-Quarter



Moody's GDP forecast: March 23rd Update

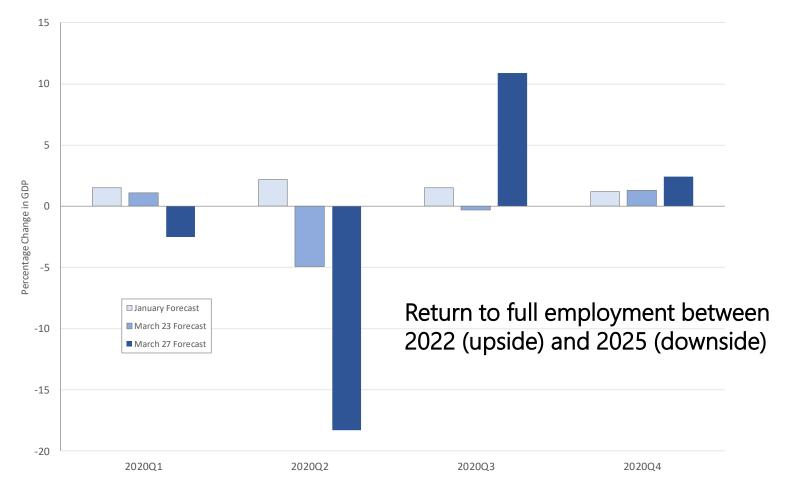
Moody's Forecast Change in U.S. Real GDP for 2020 Annualized, Quarter-to-Quarter



6

Moody's GDP forecast: March 27th Update

Moody's Forecast Change in U.S. Real GDP for 2020 Annualized, Quarter-to-Quarter



7

City financial impacts

Sharp and immediate losses (current year)

- Hotel taxes
- Sales, parking, and other local taxes
- Transfer taxes and interest earnings

Delayed losses (coming fiscal years)

- Property taxes
- Business taxes
- Others

Current year losses – General Fund (\$M)

98	98
(2)	(50)
18	18
(112)	(124)
(88)	(118)
(68)	(109)
(59)	(70)
(311)	(453)
46	67
	(112) (88) (68) (59) (311)

Current year losses – Other funds (\$M)

	Limited	Extended	
Select Enterprise Funds			
Airport	(190)	(220)	
MTA	(170)	(250)	
Port	(23)	(30)	
Select Enterprises	(383)	(500)	

Three year General Fund revenue losses (\$M)

	Limited	Extended	
FY19-20	(167)	(287)	
FY20-21	(333)	(584)	
FY21-22	(220)	(388)	
Three Year Total	(720)	(1,259)	

* Updated revenue losses net verssus prior projection, net of baselines

March budget outlook (\$M)

Cumulative budget shortfall through FY21-22

- January projection = \$419M
- March projection = \$1.1B \$1.7B

	FY19-20	<u>Limited Scenario</u> FY20-21	FY21-22	<u>Ex</u> FY19-20	<u>ttended Scenario</u> FY20-21	FY21-22
Previous projection (January)		(195)	(224)		(195)	(224)
Revised revenue outlook (March)	(167)	(333)	(220)	(287)	(584)	(388)
Revised projection (March)	(167)	(528)	(444)	(287)	(779)	(612)
Cummulative through FY21-22			(1,139)			(1,678)

Not included in March projection (Coming in April update)

- COVID response expenses
- Federal and State relief and stimulus
- Retirement system losses & contributions
- Other department revenue & expenditure trends
- Budget actions Spending reductions, reserve draws, others

Reserves

City reserve position better than prior two recessions

- Rainy day & stabilization reserves = \$590M
- General reserve = \$150M
- Other reserve balances available to offset some reductions in one-time program spending

Reserves will soften the budget impact but will not be sufficient to carry the City through multi-year revenue losses

Federal and State relief and stimulus

3 Federal relief bills & 1 State stimulus bill to support workers, businesses, public health systems, and state & local governments

Relief for private businesses and workers

- Sick leave expansion
- Unemployment extension and expansion
- Small business loans / grants
- Individual household payments
- Other

Federal and State relief and stimulus

Relief for public agencies

- FEMA & CalOES disaster relief
- Federal COVID stimulus bills
 - State and local governments
 - Transit agencies
 - Hospitals & healthcare systems
 - Other

City Community Support

Relief for residents, workers, businesses, & City contracted non-profits

- Small Business tax & fee deferral
- Grant and relief funds for small businesses, artists, and other philanthropic support
- Relief for residents eviction moratorium, sick leave for private sector workers, MTA and PUC fee/billing relief
- City employee leave benefits and contract continuity for city contracted non-profits

City Emergency Response Spending

City departments have incurred costs related to direct health crisis needs, including:

- Staffing costs to stabilize and support the health care workforce
- Health equipment and safety supplies (ex. PPE)
- Testing and treatment
- Other staff time, IT, EOC supplies dedicated to COVID response

Additional work to be done on the level of reimbursement and direct support from the state and federal government to offset these costs

Additional City Response Programs

City departments, including DPH, HSA, and HSH, have key programs underway to address additional response capacity and needs

- Additional surge planning for our hospital system
- Hotel and shelter placements for vulnerable populations and front-line workers

Review is on-going to utilize state and federal government resources available to help support these necessary programs

Revised Budget Timeline

- March 31 release updated projections & revised budget timeline
- Mid/Late-April updated Joint Report issued
- May revised budget instructions to departments
- June & July Mayor's phase of budget
- August Board Budget Committee phase
- September Budget at full Board of Supervisors
- October 1 Mayor signs budget

Planning for Rebalancing Plan

Pause non-essential hiring and spending

- Instructions to departments:
 - No new hiring except for essential workers
 - Prioritize essential capital projects pause others
 - Pause new programs that have not started

Mayor's Office is developing current year rebalancing plan that includes reduced spending to offset current year shortfalls

Questions or comments?

Print Form
Introduction Form
By a Member of the Board of Supervisors or Mayor By a Member of the Board of Supervisors or Mayor
I hereby submit the following item for introduction (select only one):
1. For reference to Committee. (An Ordinance, Resolution, Motion or Charter Amendment).
2. Request for next printed agenda Without Reference to Committee.
✓ 3. Request for hearing on a subject matter at Committee.
4. Request for letter beginning :"Supervisor inquiries"
5. City Attorney Request.
6. Call File No. from Committee.
7. Budget Analyst request (attached written motion).
8. Substitute Legislation File No.
9. Reactivate File No.
10. Topic submitted for Mayoral Appearance before the BOS on
Please check the appropriate boxes. The proposed legislation should be forwarded to the following:
Small Business Commission Vouth Commission Ethics Commission
Planning Commission Building Inspection Commission
Note: For the Imperative Agenda (a resolution not on the printed agenda), use the Imperative Form.
Sponsor(s):
Fewer
Subject:
Hearing- FY 2020-21 and FY 2021-22 Budget Process and Updates
The text is listed:
Hearing to review the budget process and related updates for Fiscal Years 2020-2021 and 2021-2022.
Signature of Sponsoring Supervisor:

For Clerk's Use Only