Castro Community Benefit District Renewal & Expansion



2005 Began Providing Supplemental Dollars

Over Past 15 Years Raised:

- \$6,409,866 Assessments
- \$2,185,465 Grants
- \$ 600,458 Donations, Merchant Sponsorships, Contracts for Services

•\$9,195,789 TOTAL RAISED

Providing Supplemental Services

- > Castro Clean Team
- Public Safety: SF Patrol Special Police
- Public Space Management & Activation
- Neighborhood Beautification

Clean Team Services

Cleaning Public Realm:

- Sweeps sidewalks, curbline, tops off city trash cans 7 days/week removes average of 7,860 lbs of trash a month
- > Removes graffiti within 24 hours of notification public and private property
- > Steam cleans every parcel at least every two months
- ➤ Cleaning Dispatch phone number for urgent calls/spot cleaning 7 days/week

Public Safety Services

- ➤ S.F. Patrol Special Police
 - ➤ Patrols on foot and in vehicle 7 nights/week
 - > Focus on quality of life infractions
 - > Combines compassion with enforcement


Public Space Management & Activation



Neighborhood Beautification

- ➤ Augment City Projects with Private Dollars Castro St. Sidewalk Widening Project
 - > Rainbow Crosswalks
 - ➤ LED Celebratory Lights
 - > History Walk
- > Public Art







Renewal & Expansion

Year 1 (January 2021 - December 2021)

- >\$819,403 Assessment Revenue
- >\$ 46,872 General Benefit Revenue (5.41%)

>\$866,275 - TOTAL BUDGET

Map and Zones

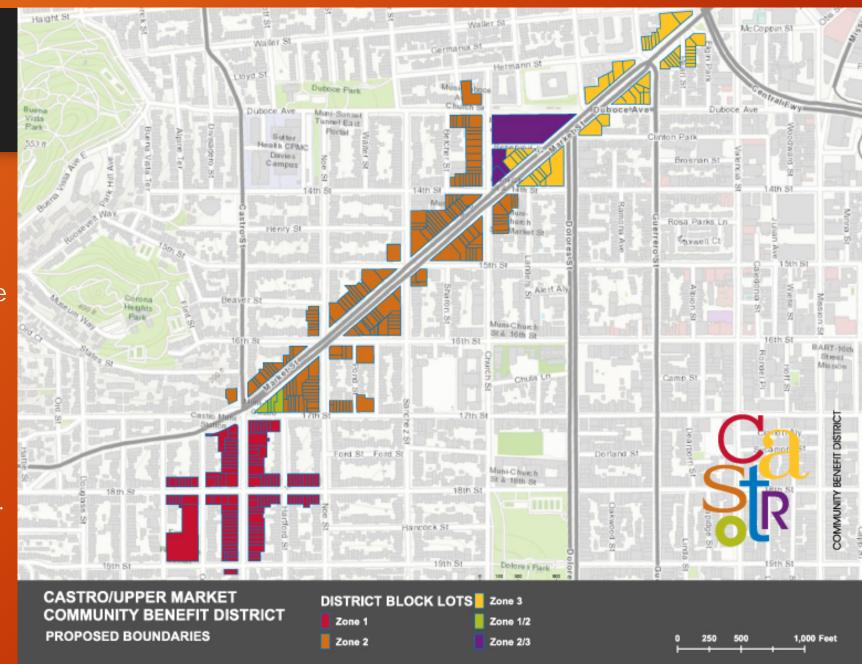
3 Zones for cleaning purposes:

Zone 1 - highest level of service

Zone 2 - mid-level of service

Zone 3 - lower level of service

Zones developed based on historic need of each block. Assessment rate varies by zone.



Duration - 15 Years

- ➤ The District will have a 15-year life.
- Assessments would be collected for the first 15 years beginning July 1, 2020 and ending on June 30, 2035.
- Expenditures of those collected assessments can continue up to 6 months after the end of the assessment collection period (December 31, 2035), at which point the District would then be terminated, if not renewed.

Annual Budget Per Management Plan

YEAR 1

82.	483
ļ	OZ_{μ}

➤ Landscaping Services \$ 2,500

Marketing Services \$ 9,000

Contingency & Administration \$272,349

> TOTAL ESTIMATED COSTS (FY2020/21) \$866,275

Supplemental Services To Be Provided

- Cleaning Services
- Landscaping
- Marketing
- Contingency & General Administration




Cleaning Services





Landscaping



- Landscaping within public plazas will be done as needed and as approved by the Board of Directors.
- As funding allows, new plantings, and sidewalk planters might be considered.



Marketing









Contingency & General Administration





THANK YOU!