# CITY & COUNTY OF SAN FRANCISCO HUMAN SERVICES AGENCY

#### **Human Services Agency FY20-21 and FY21-22 Budget**



**Budget and Appropriations Committee August 13, 2020** 

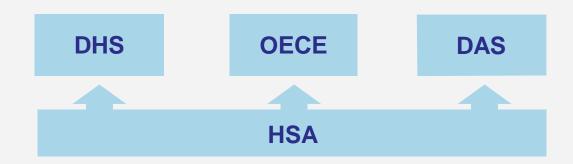


#### **HSA Overview**

**Mission:** To promote well-being and economic security among individuals, families, and communities in San Francisco.

HSA is comprised of three City Departments with one administrative foundation:

- Department of Human Services (DHS)
- Office of Early Care and Education (OECE)
- Department of Disability and Aging Services (DAS)



#### **ADMINISTRATION**

HR, Facilities, Contracts, Budget and Fiscal, Communications, IT, Planning

#### **HSA Overview**

HSA delivers safety net services including:

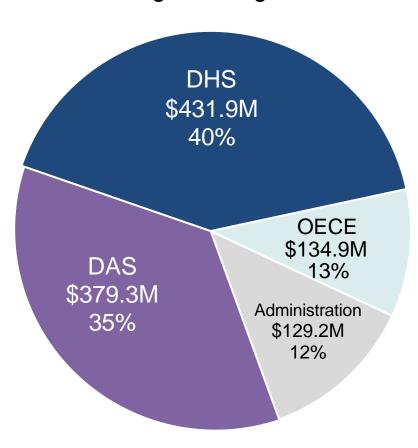
- cash assistance,
- food and nutritional support,
- health insurance,
- employment training and placement,
- early education,
- supportive services and
- protective services.

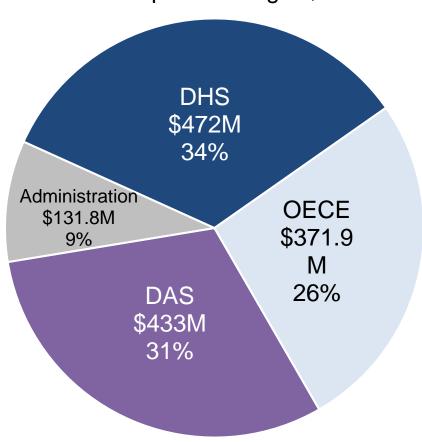
Each year it connects 260,000 San Franciscans to needed services and resources.

## **HSA Budget by Department**

FY19-20 Original Budget \$1.075 B

FY20-21 Proposed Budget \$1.409 B





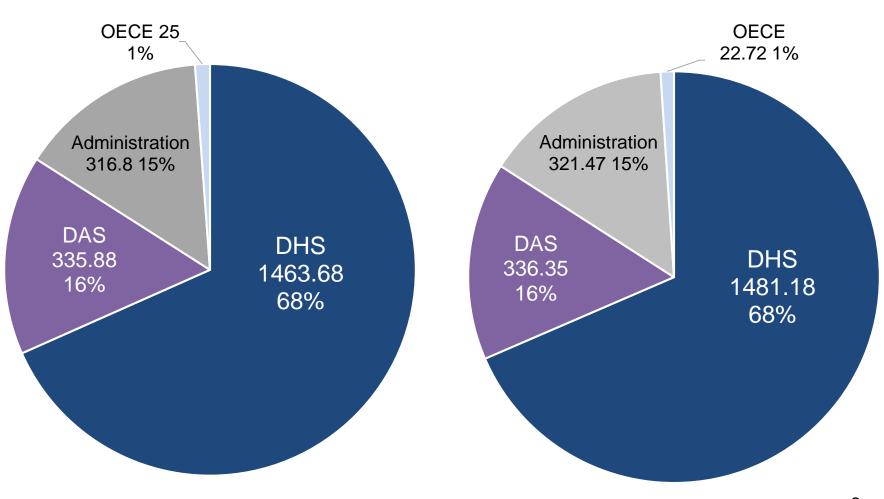
# **HSA Budget: Major Increases**

Major Changes over FY19-20 Budget	FY20-21	FY21-22
OECE: Prop C Funding	\$273 M	\$160 M
DAS: CoVid Emergency Feeding	\$45 M	
DAS: IHSS MOE	\$1 M	\$12 M
DHS: Cash Assistance in CAAP & CalWORKs	\$19 M	\$27 M
DHS: JobsNow and CoVid Paid Sick Leave	\$16 M	\$7 M
Total	\$354 M	\$206 M

### **HSA FTEs by Department**

FY19-20 Original FTEs: 2141.36

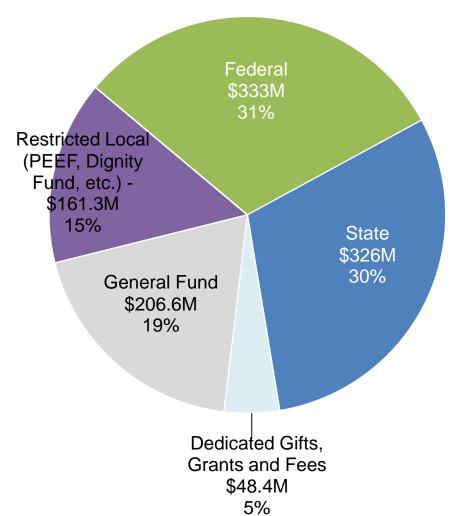
FY20-21 Proposed FTEs: 2161.72

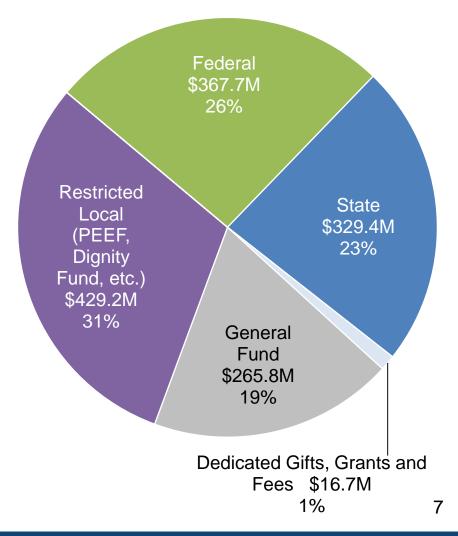


# **HSA Budget by Sources**



FY20-21 Proposed Budget \$1.409 B





# **HSA** and the City's Emergency Response

- CoVid-19 emergency and the recession have increased the need for social services and safety net programs
- HSA has been deeply engaged in emergency-response efforts in housing, feeding, essential-worker childcare, and paid sick-leave for small businesses in coordination with the EOC / CCC
- HSA has also modified practices to continue and expand services
  - Agency service center lobbies currently closed to the public, with limited exceptions
  - Have seen significant growth in online applications
  - Stepping up communications and outreach efforts
  - Leveraging flexibilities from State and federal gov't
- Maximizing staff telecommute but dedicated to uninterrupted service delivery; continue to work through protocols to protect health and safety of staff and the public where in-person interaction is necessary

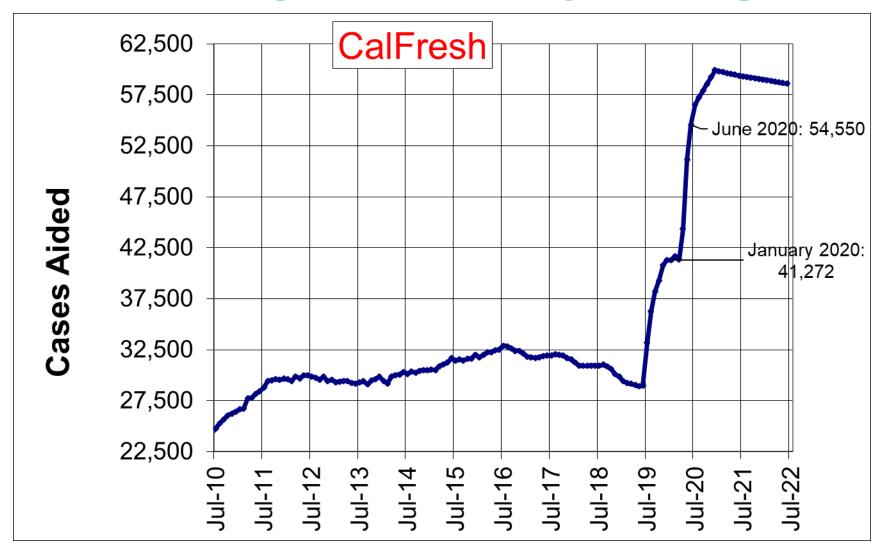
## **Agency Budget Strategies**

- Maximize State and Federal revenues for our programs
  - Allow for some growth in CalWORKS, Employment Services, and CalFresh costs in response to caseload growth and backlog of case work, while using some revenue growth to balance
- Consolidate staff at new 1650 Mission space; give up leases at several smaller HSA sites
- Redeploy and spend down one-time balances in General Fund continuing projects and special funds
- Minimal, targeted reductions to focus funds on core services

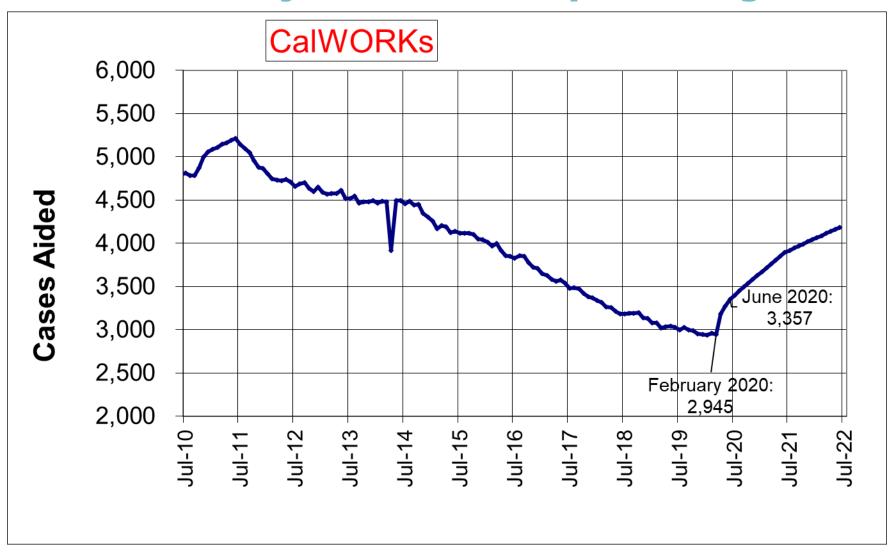
# **Focus on Equity**

- Pandemic has impacted SF communities disproportionately and calls for targeted response
  - Food and nutritional support to high-need communities
  - Leveraging federal and state revenue to significantly expand HSA's JobsNow subsidized employment program
  - Hotel room acquisition for 'vulnerable' homeless
- HSA takes a data-driven approach to assessing needs gaps and structural inequities in service delivery
- Office of Diversity, Equity and Inclusion created at HSA; its mission is to weave racial equity into services, staffing and agency policies
- Equity lens embedded in decision-making at earliest stages of program planning

#### **Caseload Projections - Safety Net Programs**



#### **Caseload Projections - Safety Net Programs**



### **Caseload Projections - Safety Net Programs**



# **Major Budget Changes: DHS**

- Includes growth in cash payments for CalWORKs (\$9 M, backed by revenue) and CAAP (\$10 M)
- \$9 M in one-time City funding with OEWD to reimburse small businesses with employees in SF to provide paid sick time
- \$7 M in new investments in Jobs Now subsidized employment and Career Pathways based on increased State funding for CalWORKs and projected growth in caseloads
  - About 1,000 more wage subsidy slots

# **Major Budget Changes: OECE**

- Public health guidance limits the number of children in classrooms by 50%; providers must face revenue shortfalls while incurring increased costs to maintain healthy/safe classrooms.
- The State, which is the largest funder of the childcare system, will keep provider rates flat with some flexibilities in reimbursement
- In response to these challenges, OECE will:
  - Focus is core services by prioritizing populations in vulnerable categories that includes children of color and low-income families
  - 2. Maintain childcare system capacity
- PEEF has a loss of \$9.3 M in revenue for FY2020-21 & FY2021-22
  - Reduced PEEF funding will be offset by spend down of one-time balances and targeted reductions

## **Proposition C: ECE for All Initiative**

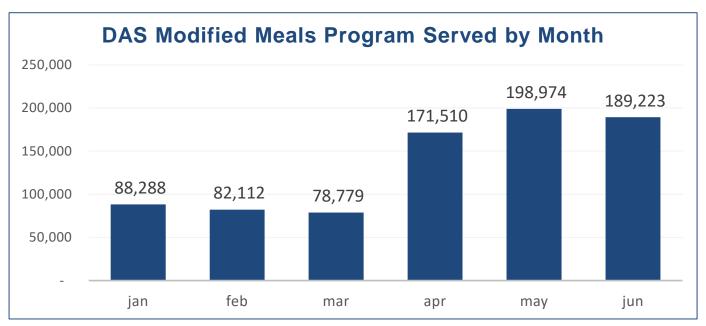
In 2018 and 2019, OECE held a series of community sessions with ECE stakeholders to prioritize Prop C funding, which includes advancing workforce equity and increasing children's access to high-quality early care and education.

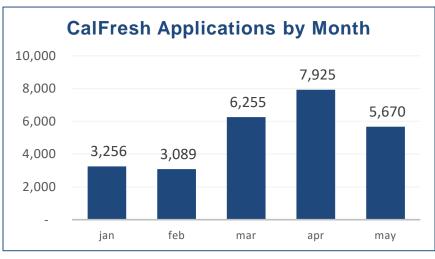
- 1. Increase the quality and availability of early care and education by raising employee compensation levels to attract qualified staff
- 2. Close the pay gap of the early care and education workforce, primarily comprised of women and people of color.
- 3. Increase spaces/access for infant and toddlers in priority neighborhoods.
- Ensure children have the best opportunities by implementing early learning standards and measuring child outcomes
- 5. Stabilize the City's fragile network of nonprofit and family childcare with supplemental grants.

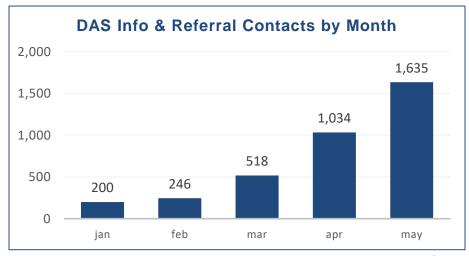
# **Major Budget Changes: DAS**

- \$3 M in Dignity Fund annual growth paused in FY20-21 due to City's revised revenue projection
- Community-based organization contract budgets shifting to better support nutrition / food security among disabled and seniors
- IHSS provider wage increase of \$0.75 an hour effective in Sept.; delay saved \$1.7 M in IHSS Maintenance of Effort (MOE) payment in FY20-21
- Includes \$45.7 M CoVid Feeding budget for CCC for FY20-21; includes:
  - Great Plates Delivered restaurant-meals program for older adults in partnership with SF New Deal and Off the Grid
  - Food pantries and home-delivered groceries
  - Isolation and Quarantine emergency delivered meals or groceries for CoVid+ households
  - Food for homeless persons living on the streets
  - Increased funding for already-established DAS nutrition network of CBO meal providers serving seniors and disabled San Franciscans

# **Food Security Has Been an Urgent Need**







**Questions?**