



# Department of Technology FY 20/21 BOS Budget & Appropriations Committee

August 2020

Supporting the delivery of high-quality public services in the City & County of San Francisco.



#### DT Strategies for Greater Efficiency & Savings

Targeting Savings Through Optimized Efficiency

#### **Efficiency → Savings → Reaching Budget Targets**

- 1. How can DT trim services? What do we no longer provide? What is no longer used?
- 2. Can DT cut legacy system costs by accelerating legacy system decommissioning?
- 3. How can DT accelerate consolidation/centralization of tech to achieve cost effectiveness and ensure security?
- 4. Where can DT find enterprise service delivery that achieve economies of scale?
- 5. Where can DT achieve savings by improving supply chain management?
- 6. Where are DT's new operational efficiencies?
- 7. How can we optimize services and staffing to meet our core mission?



### DT - Citywide Cost Reductions

Targeted Savings Through Shared Services, Partnering with OCA and Optimizing Use

Savings from Enterprise A	Agreements	
Enterprise Contract (EA)	FY20/21 Savings	3-Yr Savings
Microsoft (licenses + Support)	\$2.1M	\$6.7M
Cisco	\$2.6M	\$6.0M
Salesforce	\$2.7M	TBD (EA expires 06/21)
VMWare	\$1.2M	\$3.6M
Adobe	\$1.0M	TBD (EA expires 08/20)
DocuSign	\$0.7M	\$2.1M
AT&T, Verizon & Sprint	\$0.4M	\$1.2M
CommVault	\$0.2M	\$0.6M
TOTAL SAVINGS:	\$10.9M	\$20.2M

Savings from Turning Off Unu	ised Tech	
Service	FY20/21 Savings	3-Yr Savings
Cellular Services (phones, iPads)	\$1.0M	\$2M
Telcom Circuits	\$0.5M	\$2M
TOTAL SAVINGS:	\$1.5M	\$4.0M
Savings from Rightsizing		
Service	FY20/21 Savings	3-Yr Savings
Remove Ghost Work Order to DT	\$4.0M	
Microsoft Licenses	\$0.9M	\$2.7M
Smartnet	\$0.5M	\$2M
TOTAL SAVINGS:	\$5.4M	\$5.0M



#### **DT Contract Re-Negotiating**

Achieving Savings in Existing City Contracts

supplier to the City	Impact	Savings
SalesForce 10% reduction for Salesforce Marketing Cloud	Office of Small Business	Awaiting PO
CommVault 15% reduction to support and maintenance	PUC, MTA, city depts	\$77,000 for two years
Adobe Reduction to Adobe Acrobat cost & no cost transaction	Citywide	\$40,000, \$600,000 one yr
Microsoft Reduction in Teams license cost & 3,000 licenses no cost for 6 mo.	Citywide	\$200,000
Trident IBM support services	Citywide	\$98,000 per year
ESTIMATED SAVINGS:		\$415,000



### **DT Budget Reductions**

Targeting Savings To Specific Expenditures and Projects

Line Item DT Budget Reductions	
Enterprise Contract (EA)	FY20/21 Savings
Reduce Admin Costs: Attorney Fees, Training, Travel, Interns	\$0.2M
Delay purchase MS Email security – EMS & ATP	\$1.9M
Delay Business Systems – Oracle Compliance, Telecom App, Billing Replacement	\$.45M
Resize MS Unified Support, VmWare licensing, Comvault, JUSTIS Oracle Hub, Smartnet	\$1.1M
Cut Strategy and Industry Consulting Support	\$0.4M
Eliminate 200 Paul Rent Cost after Lease expires by accelerating the move	\$0.6M
Reduce Cybersecurity capacity	\$0.3M
Attrition Saving	\$2.0M
TOTAL SAVINGS:	\$7.4M



### **DT Budget Overview**

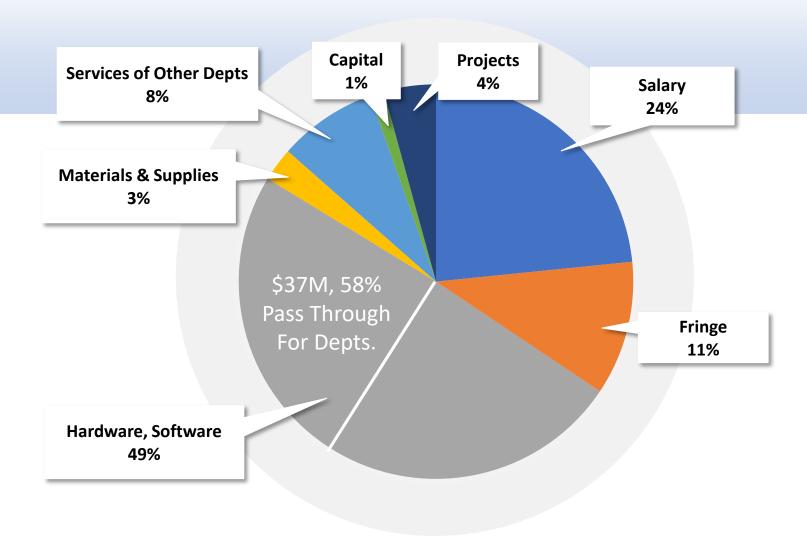
Comparing the Budget from FY 19-20 to FYs 20-21 and 21-22

	FY 19-20	FY 20-21	FY 21-22 (Est)
Base Budget (excluding COIT funding)	\$127M	\$128M	\$123M
Contractual Increases for Hardware Software Compliance and Capacity Demand (MS 0365, Citywide Motorola radio maintenance, etc.)		\$6.4M	\$7.2M
<b>DT Reductions</b> (5.4% of base) (ongoing savings through operational efficiencies, contract increase freezes, hiring delays, project holds)		(\$7.0M)	(\$5.0M)
Technical Adjustments (3.2% of base) (remove initiatives and other capital items included in base)		(\$4.1M)	\$0.5M
COIT Allocation - UTN, VoIP, Cloud, JUSTIS	\$6.9M	\$5.0M	\$4.0M
Capital Investment (Fiber to Housing, mainframe lease, disaster recovery data storage)	\$6.2M	\$1.5M	\$1.3M
Special Project Add: OV Project for ENV		\$1.2M	
TOTAL BUDGET:	\$140M	\$131M	\$131M



#### **Budget Uses by Expenditure Type**

Allocation of Cost Categories

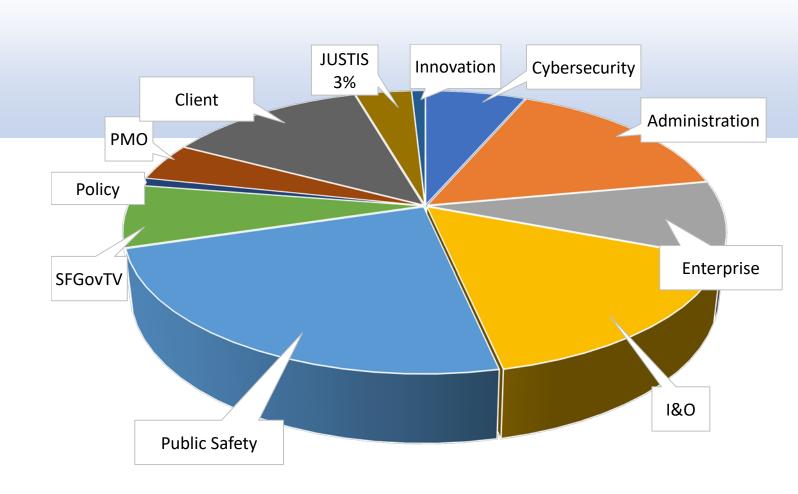




### DT Staff Resource by Division

Staff Allocation by Division

DT To	tal Headco	ount	
	FY 19-20	FY 20-21	FY 21-22 (Est.)
FTE	220	222	225
Elimin	Positions ated Posi Jnfilled (a gress		41 0 23 18







How does your budget reflect your efforts to advance racial equity and address disparities for communities of color and our most vulnerable residents?

Give examples.



#### Workforce Equity

How does DT compare to Tech Industry Workforce Diversity?

Tech Company	% non-white
DT	68%
еВау	60%
Facebook	59%
Pinterest	50%
Yahoo	50%
Microsoft	49%
LinkedIn	47%
Google and Apple	45%
Pandora	29%
HP	29%

DT is proud to report that **68**% of our department is people of color. This systemic issue is difficult to confront within tech.

<b>Total Count</b>	0/
	%
4	2%
119	46%
23	9%
29	11%
83	32%
	119 23 29



#### Closing the Digital Divide with Internet Service

Delivering Equal Access for Student Distance Learning, Telemedicine, Jobs and CITY SERVICES DT Public Safety, MOHCD Digital Equity Program, SFUSD, MonkeyBrains, SFHousing Authority

#### Fiber to Housing Results – 35 sites and 5,000 units total

• 2017-2019 1,600 units, wired

• 2019-2020 2,132 units wired, 1,300 units wifi (525 students)

• COVID May-June COVID shelter sites & test sites - 5 sites, 545 beds

20 Community Rooms with wifi completed in 4 weeks

Student Learning Community Hubs connectivity & devices

\$1.0M

\$600/unit

#### Fiber to Housing Work Plan for FY 20/21

- Budget is \$900k routers, training program, fiber installation
- Priority areas: Sites with minimal face plate work due to COVID, Public Housing and Supportive Housing (RAD, HopeSF, Hope 6, public housing small sites with sufficient wiring)
- Contacting H.S.H. regarding Homeless Shelters
- Contacting SFUSD regarding affordable housing sites with larger student populations



#### **Recently Connected**

#### **Public Housing & COVID FY19/20**


- 1296 Shotwell July 2019
- Willie B Kennedy August 2019
- Parcel Q Sunnydale October 2019
- 440 Golden Gate, Homeless Transition Center July 2019
- Star Hotel November 2019
- Mission Hotel December 2019
- Hayes Valley South, 401 Rose December 2019
   (+5 main buildings, 46 connections)
- Hayes Valley North, Linden Alley February 2020
   (7 Building Blocks, 60 units)
- 525 5<sup>th</sup> ST February 2020
- 680 Bryant Transition Center February 2020
- Embarcadero Transition Center March 2020
- Abigail Hotel McAllister, Covid -19 March 2020
- 121 7<sup>th</sup> St Hotel Americania Covid 19 March 2020
- 654 5<sup>th</sup> St Covid -19 Shelter Beds March 2020
- Palace of Fine Arts Covid shelter April 2020
- 365 Fulton, Richardson Apartments April 2020
- Alice Griffith #3 April 2020 (unknown number of units)
- Alice Griffith #1 April 2020 (unknown number of units)
- La Luna Hotel Covid 19 Shelter April 2020
- Hunters View phase 2 (4 buildings) June 2020











## THANK YOU!

**Questions & Comments** 

