

# Electronic Monitoring Program Annual Review

#### Budget & Finance Committee September 30, 2020



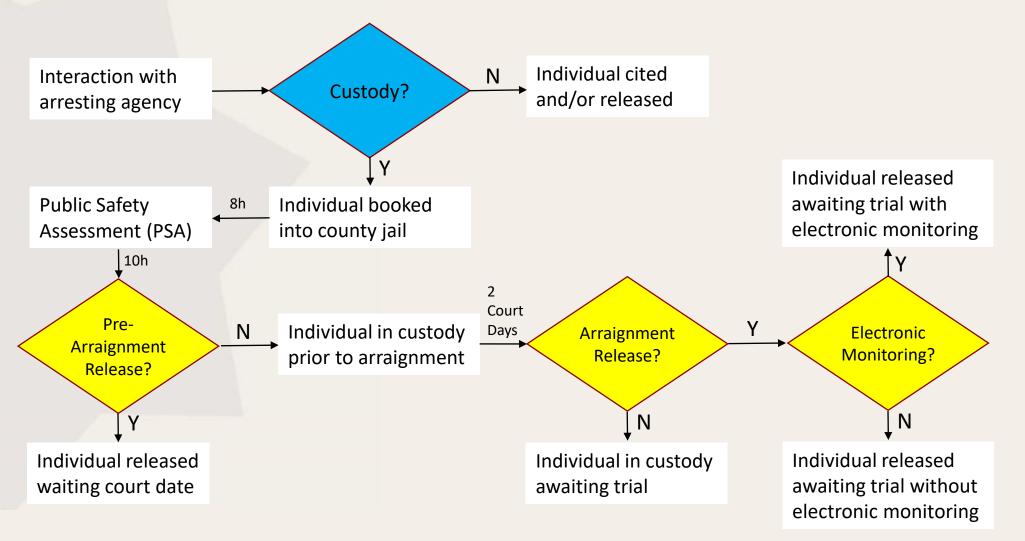
## Purpose for Presentation

#### •California Penal Code 1203.016 requires annual Board review:

- ✓ Electronic Monitoring (EM) Program rules and regulations
  - Scope of Services Unchanged since 2019 contract approval by Board
- ✓ Evidence of Financial Responsibility
  - Liability Insurance



### Electronic Monitoring Assignment Process





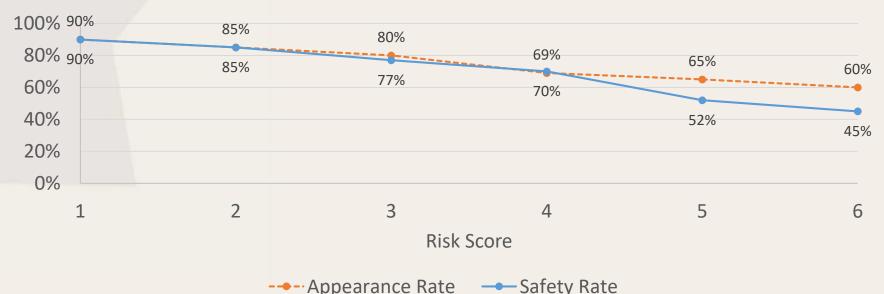
#### Public Safety Assessment – Decision Making Framework

		Safety Rate					
	Score	1	2	3	4	5	6
Appearance Rate	1	3,319	1,951				
	2	119	1,469	3,070	2,425	68	
	3		373	2,157	2,950	475	87
	4		101	487	1,274	1,117	341
	5		7	118	1,121	1,447	821
Ą	6				36	137	820

Public Safety Assessments (PSA) Number of PSAs Scored - May 2016 to Dec 2019

**Decision Making Framework Recommendation** Green: OR - No Active Supervision Yellow: OR - Minimum Supervision Orange: SFPDP - Assertive Case Management Red: Release Not Recommended

#### Appearance & Safety Rates





#### San Francisco Sheriff's Office

# Impact / Effectiveness

September 26, 2016

- 2,147 Est. jail population without alternatives to incarceration
- **1,351** Actual jail population
  - 796 Individuals out of custody on pretrial release and sentenced to alternatives\*

37% of total on alternatives

September 26, 2019

- 2,729 Est. jail population without alternatives to incarceration
- **1,277** Actual jail population
- 1,452 Individuals out of custody on pretrial release and sentenced to alternatives\*

53% of total on alternatives

September 26, 2020

2,129 Est. jail population without alternatives to incarceration

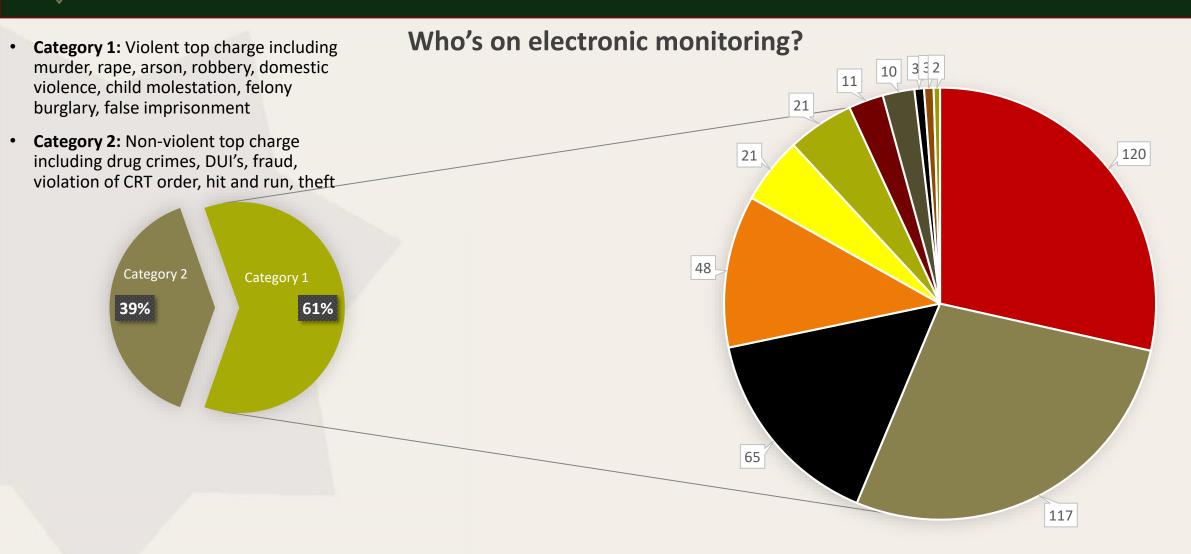
- 785 Actual jail population
- 1,344 Individuals out of custody on pretrial release and sentenced to alternatives\*

63% of total on alternatives

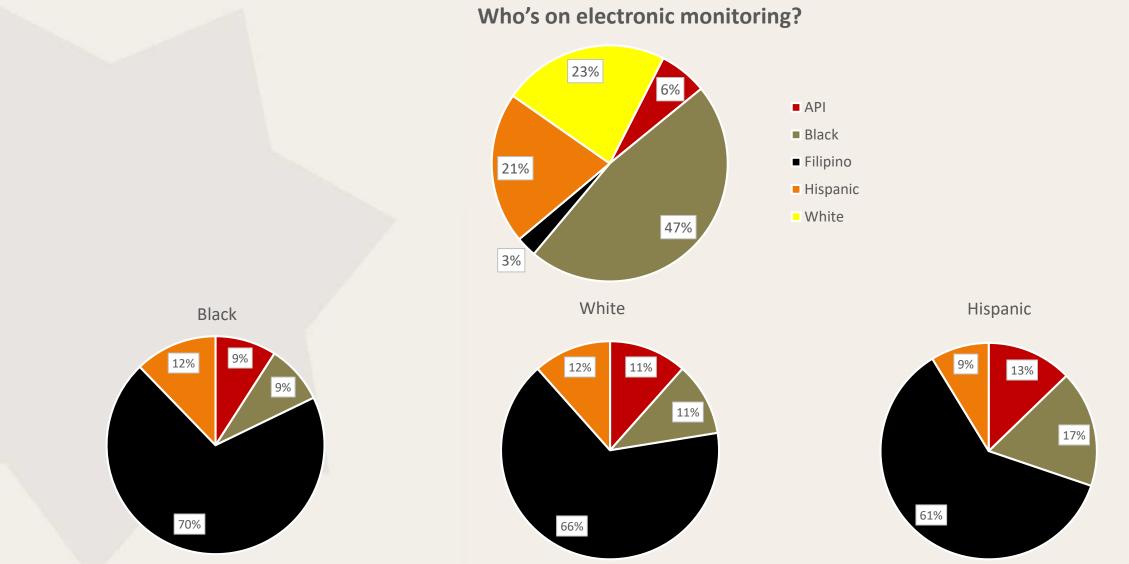
\*Including Electronic Monitoring



#### San Francisco Sheriff's Office







No Active Supervision Minimum Supervision Assertive Case Management Release Not Recommended



