File No	201085	Committee Item No3	
		Board Item No. 5	

COMMITTEE/BOARD OF SUPERVISORS

AGENDA PACKET CONTENTS LIST

Committee:	Budget & Finance Committee		Date November 4, 2020
Board of Su	pervisors Meeting		Date November 10, 2020
Cmte Boa	rd		
	Motion		
	Resolution		
	Ordinance		
	Legislative Digest		
	Budget and Legislative Analyst R Youth Commission Report	eport	
HH	Introduction Form		
HH	Department/Agency Cover Letter	and/o	r Report
	MOU		•
	Grant Information Form		
	Grant Budget		
H	Subcontract Budget		
H	Contract/Agreement Form 126 – Ethics Commission		
H	Award Letter		
HH	Application		
	Public Correspondence		
OTHER	(Use back side if additional space	e is ne	eeded)
X X	Department Presentations		
H			
H			
H			
HH			
Completed	hy Linda Wong	oto	October 20, 2020
Completed	,	ate ate	October 30, 2020 November 5, 2020
- July lotou	~j. <u>=::::aa :::5::9</u>	~··~	

[Appropriation - General Obligation Bond Proceeds - Public Health and Safety Series 2020D -1 DPH and DPW - \$126,925,000 - Affordable Housing Series 2020C - MOHCD - \$260,000,000 2 - Affordable Housing Series 2020F - MOHCD - \$102,580,000 - FY2020-2021] 3 Ordinance appropriating \$126,925,000 of Series 2020D Public Health and Safety 4 General Obligation Bond Proceeds to the Department of Public Health (DPH) and 5 Department of Public Works (DPW) in Fiscal Year 2020-2021 for facility upgrades in 6 **Zuckerberg San Francisco General Hospital, Southeast and other community health** 7 centers and neighborhood fire stations; \$260,000,000 of Series 2020C Affordable 8 Housing General Obligation Bond Proceeds to the Mayor's Office of Housing and 9 10 Community Development (MOHCD) for public, low-income, preservation and middleincome, and senior housing projects; \$102,580,000 of Series 2020F Affordable Housing 11 - Preservation and Seismic Safety General Obligation Bond to MOHCD for preservation 12 and seismic safety projects, and placing these funds on Controller's Reserve pending 13 14 sale of the bonds. 15 16 Note: **Unchanged Code text and uncodified text** are in plain Arial font. **Additions to Codes** are in *single-underline italics Times New Roman font*. 17 **Deletions to Codes** are in *strikethrough italics Times New Roman font*. Board amendment additions are in double-underlined Arial font. 18 **Board amendment deletions** are in strikethrough Arial font. Asterisks (* * * *) indicate the omission of unchanged Code 19 subsections or parts of tables. 20 21 Be it ordained by the People of the City and County of San Francisco: 22 23 Section 1. The sources of funding outlined below are herein appropriated in the Department 24 of Public Health and the Department of Public Works in Fiscal Year 2020-2021. 25

Public Health and Safety Series 2020D

Sources

1

3	Fund /	Project & Activity /	Account	Description	Amount
4	Department ID	Authority			
5	15517	10030254-0008	480111	GO Bonds – Series	\$108,878,507
6	CPXCF 16 PH &	PW PHS Master Project	Proceeds	2020D Proceeds	
7	SFTY 3 rd S20D /	Reserves - ZSFG BLDG	from Sale of		
8	251664 HGH Facilities	5 2016 PHSB BOND	Bonds		
9	Management	/11498 - HB Zsfg Bldg 5			
10		2016 Public Hlt			
11					
12	15517 - CPXCF 16 PH	10030254-0005	480111	GO Bonds – Series	\$11,728,677
13	& SFTY 3 rd S20D /	PW PHS Master Project	Proceeds	2020D Proceeds	
14	207982 HPC Capital	Reserves - SOUTHEAST	from Sale of		
15	Projects	HC PHSB BOND / 11500	Bonds		
16		- HB Southeast Hc 16			
17		Public Hlth			
18					
19	15517 - CPXCF 16 PH	10030254-0004	480111	GO Bonds – Series	\$3,751,570
20	& SFTY 3 rd S20D /	PW PHS Master Project	Proceeds	2020D Proceeds	
21	207982 HPC Capital	Reserves - DPH	from Sale of		
22	Projects	COMMUNITY HEALTH	Bonds		
23		PHS BOND / 11496 -			
24		HB Dph Community			
25		Health 2016 P			

1	Fund /	Project & Activity /	Account	Description	Amount
2	Department ID	Authority			
3					
4	15517 - CPXCF 16 PH	10030254-0002	480111	GO Bonds – Series	\$2,566,246
5	& SFTY 3 rd S20D/	PW PHS Master Project	Proceeds	2020D Proceeds	
6	229787 DPW BDC	Reserves -	from Sale of		
7	Architect Services	NEIGHBORHOOD FIRE	Bonds		
8		STATIONS /			
9		11497 -			
10		HB Neighborhood Fire			
11		Stations			
12				_	
13	Total Sources Public	Health and Safety Series 20	020D		\$126,925,000
14				_	

Section 2. The uses of funding outlined below are herein appropriated in the Department of Public Health for facility upgrades at San Francisco General Hospital, the Southeast Community Health Center and other health centers, and in the Department of Public Works for upgrades to neighborhood fire stations.

Uses

2	Fund /	Project & Activity /	Account	Description	Amount
3	Department ID	Authority			
4	15517 - CPXCF 16 PH	10030254-0008	567000	Zuckerberg San	\$107,764,985
5	& SFTY 3 rd S20D/	PW PHS Master Project	Bldgs, Struct	Francisco General	
6	251664 HGH Facilities	Reserves - ZSFG BLDG	& Imprv Proj-	Hospital Building 5	
7	Management	5 2016 PHSB BOND /	Budget		
8		11498 - HB Zsfg Bldg 5			
9		2016 Public Hlt			
10					
11	15517 - CPXCF 16 PH	10027404-0003 – 2016	581130	CSA 0.2%	\$215,530
12	& SFTY 3 rd S20D/	PH AND SAFETY	GF-CON-	Controller's Audit	
13	251664 HGH Facilities	BOND A - PHS	Internal Audits	Fund	
14	Management	MASTER PROJECT /			
15		11494 - HB 2016 Public			
16		Health And Safe			
17					
18	15517 - CPXCF 16 PH	10030254-0005	567000 Bldgs,	Southeast	\$11,608,725
19	& SFTY 3 rd S20D/	PW PHS Master Project	Struct & Imprv	Community Health	
20	207982 HPC Capital	Reserves -	Proj-Budget	Center	
21	Projects	SOUTHEAST HC PHSB			
22		BOND /			
23		11500 -			
24		HB Southeast Hc 16			
25		Public Hlth			

1	Fund /	Project & Activity /	Account	Description	Amount
2	Department ID	Authority			
3					
4	15517 - CPXCF 16 PH	10030254-0004	567000 Bldgs,	Community Health	\$3,713,202
5	& SFTY 3 rd S20D/	PW PHS Master Project	Struct & Imprv	Centers	
6	207982 HPC Capital	Reserves - DPH	Proj-Budget		
7	Projects	COMMUNITY HEALTH			
8		PHS BOND /			
9		11496 -			
10		HB Dph Community			
11		Health 2016 P			
12					
13	15517 - CPXCF 16 PH	10027404-0003 - 2016	581130 GF-	CSA 0.2%	\$30,644
14	& SFTY 3 rd S20D/	PH AND SAFETY	CON-Internal	Controller's Audit	
15	207982 HPC Capital	BOND A - PHS	Audits	Fund	
16	Projects	MASTER PROJECT /			
17		11494 - HB 2016 Public			
18		Health And Safe			
19					
20					
21					
22					
23					
24					
25					

Fund /	Project & Activity /	Account	Description	Amount
Department ID	Authority			
15517 - CPXCF 16 PH	10030254-0002	567000 Bldgs,	Neighborhood Fire	\$2,540,000
& SFTY 3 rd S20D/	PW PHS Master Project	Struct & Imprv	Stations	
229787 DPW BDC	Reserves -	Proj-Budget		
Architect Services	NEIGHBORHOOD FIRE			
	STATION / 11497 -			
	HB Neighborhood Fire			
	Stations			
15517 - CPXCF 16 PH	10027404-0003 - 2016	581130 GF-	CSA 0.2%	\$5,080
& SFTY 3 rd S20D/	PH AND SAFETY	CON-Internal	Controller's Audit	
229787 DPW BDC	BOND A - PHS	Audits	Fund	
Architect Services	MASTER PROJECT /			
	11494 -			
	HB 2016 Public Health			
	And Safe			
15517 - CPXCF 16 PH	10027404-0003 - 2016	573110 –	Cost of Issuance	\$602,596
& SFTY 3 rd S20D/	PH AND SAFETY	Bond		
251664 HGH Facilities	BOND A - PHS	Issuance Cost		
Management	MASTER PROJECT /	- Unamortized		
	11494 -			
	HB 2016 Public Health			
	And Safe			
	Department ID 15517 - CPXCF 16 PH & SFTY 3rd S20D/ 229787 DPW BDC Architect Services 15517 - CPXCF 16 PH & SFTY 3rd S20D/ 229787 DPW BDC Architect Services 15517 - CPXCF 16 PH & SFTY 3rd S20D/ 251664 HGH Facilities	Department ID Authority 15517 - CPXCF 16 PH 10030254-0002 & SFTY 3rd S20D/ PW PHS Master Project 229787 DPW BDC Reserves - Architect Services NEIGHBORHOOD FIRE STATION / 11497 - HB Neighborhood Fire Stations Stations 15517 - CPXCF 16 PH 10027404-0003 - 2016 & SFTY 3rd S20D/ PH AND SAFETY Architect Services MASTER PROJECT / 11494 - HB 2016 Public Health And Safe PH AND SAFETY 251664 HGH Facilities BOND A - PHS Management MASTER PROJECT / 11494 - HB 2016 Public Health	Department ID Authority 15517 - CPXCF 16 PH 10030254-0002 567000 Bldgs, & SFTY 3rd S20D/ PW PHS Master Project Struct & Imprv 229787 DPW BDC Reserves - Proj-Budget Architect Services NEIGHBORHOOD FIRE STATION / 11497 - HB Neighborhood Fire Stations 581130 GF- & SFTY 3rd S20D/ PH AND SAFETY CON-Internal 229787 DPW BDC BOND A - PHS Audits Architect Services MASTER PROJECT / 11494 - HB 2016 Public Health And Safe 15517 - CPXCF 16 PH 10027404-0003 - 2016 573110 - & SFTY 3rd S20D/ PH AND SAFETY Bond 251664 HGH Facilities BOND A - PHS Issuance Cost Management MASTER PROJECT / - Unamortized 11494 - HB 2016 Public Health	Department ID Authority 15517 - CPXCF 16 PH 10030254-0002 567000 Bldgs, Struct & Improve Stations & SFTY 3rd S20D/ PW PHS Master Project Project Struct & Improve Stations Stations Architect Services NEIGHBORHOOD FIRE STATION / 11497 - HB Neighborhood Fire Stations STATION / 11497 - CON-Internal Stations 15517 - CPXCF 16 PH 10027404-0003 - 2016 S81130 GF- CON-Internal STATION / ST

1	Fund /	Project & Activity /	Account	Description	Amount
2	Department ID	Authority			
3	15517 - CPXCF 16 PH	10027404-0003 - 2016	581420 GF-	GO Bond Oversight	\$126,925
4	& SFTY 3 rd S20D/	PH AND SAFETY	GEN-GOBOC	Committee	
5	251664 HGH Facilities	BOND A - PHS	0.1%	(GOBOC)	
6	Management	MASTER PROJECT /	Recovery		
7		11494 -			
8		HB 2016 Public Health			
9		And Safe 11494 -			
10		HB 2016 Public Health			
11		And Safe			
12					
13	15517 - CPXCF 16 PH	10027404-0003 -	573110 –	Underwriter's	\$317,313
14	& SFTY 3 rd S20D/	2016 PH AND SAFETY	Bond	Discount	
15	251664 HGH Facilities	BOND A - PHS	Issuance Cost		
16	Management	MASTER PROJECT /	- Unamortized		
17		11494 -			
18		HB 2016 Public Health			
19		And Safe			
20					A400.005.005
21	Total Uses Public Hea	Ith and Safety Series 2020)D	=	\$126,925,000

Section 3. The sources of funding outlined below are herein appropriated in the Mayor's Office of Housing and Community Development in Fiscal Year 2020-2021.

22

23

24

Affordable Housing Series 2020C

Sources

\sim
~
v

1

4	Fund /	Project & Activity /	Account	Description	Amount
5	Department ID	Authority			
6	10567 – SR 19 AFFORD	10036733-0001 - 2019	480111 Proceeds	GO Bonds –	\$50,620,000
7	Housing 1st S20C/	HOUS GOB PUB HOU	from Sale of	Series 2020C	
8	232065 MYR Housing &	1 st 20C - Proceeds Pool	Bonds	Proceeds	
9	Community Dev	/ 21550 – 2019 HOUS			
10		GOB PUB HOU 1st 20C			
11					
12	10567 – SR 19 AFFORD	10036734-0001 -	480111 Proceeds	GO Bonds –	\$143,700,000
13	Housing 1st S20C/	2019 HOUS GOB LOW	from Sale of	Series 2020C	
14	232065 MYR Housing &	INC 1 st 20C - Proceeds	Bonds	Proceeds	
15	Community Dev	Pool /			
16		21551 – 2019 HOUS			
17		GOB LOW INC 1st 20C			
18					
19	10567 – SR 19 AFFORD	10036735-0001 - 2019	480111 Proceeds	GO Bonds –	\$37,100,000
20	Housing 1st S20C/	HOUS GOB PRES MID	from Sale of	Series 2020C	
21	232065 MYR Housing &	1 st 20C - Proceeds Pool	Bonds	Proceeds	
22	Community Dev	/ 21552 – 2019 HOUS			
23		GOB PRES MID 1st 20C			
24					
25					

1	Fund /	Project & Activity /	Account	Description	Amount
2	Department ID	Authority			
3	10567 – SR 19 AFFORD	10036736-0001 -	480111 Proceeds	GO Bonds –	\$21,200,000
4	Housing 1st S20C/	2019 HOUS GOB	from Sale of	Series 2020C	
5	232065 MYR Housing &	SENIOR 1st 20C -	Bonds	Proceeds	
6	Community Dev	Proceeds Pool /			
7		21553 – 2019 HOUS			
8		GOB SENIOR 1st 20C			
9					
10	10567 – SR 19 AFFORD	10036737-0001 - 2019	480111 Proceeds	GO Bonds –	\$7,380,000
11	Housing 1st S20C/	HOUS GOB COI 1st 20C	from Sale of	Series 2020C	
12	232065 MYR Housing &	- Proceeds Pool /	Bonds	Proceeds	
13	Community Dev	21554 – 2019 HOUS			
14		GOB COI 1st 20C			
15					
16	Total Sources Affordable Housing Series 2020C				

17

18

19

20

Section 4. The uses of funding outlined below are herein appropriated in Mayor's Office of Housing and Community Development for affordable public housing, low-income housing, preservation and middle-income housing, and senior housing.

21

22 23

24

1	Fund /	Project & Activity /	Account	Description	Amount
2	Department ID	Authority			
3	10567 – SR 19	10036733-0001 - 2019	539200 Loans	Project Fund –	\$50,620,000
4	AFFORD Housing 1st	HOUS GOB PUB HOU	Issued by City	Public Housing	
5	S20C/	1st 20C -Proceeds Pool /			
6	232065 MYR Housing	21550 – 2019 HOUS			
7	& Community Dev	GOB PUB HOU 1st 20C			
8					
9	10567 – SR 19	10036734-0001 2019	539200 Loans	Project Fund –	\$143,700,000
10	AFFORD Housing 1st	HOUS GOB LOW INC 1st	Issued by City	Low-Income	
11	S20C/	20C - Proceeds Pool /		Housing	
12	232065 MYR Housing	21551 – 2019 HOUS			
13	& Community Dev	GOB LOW INC 1st 20C			
14					
15	10567 – SR 19	10036735-0001 - 2019	539200 Loans	Project Fund –	\$37,100,000
16	AFFORD Housing 1st	HOUS GOB PRES MID	Issued by City	Preservation/	
17	S20C/	1st 20C - Proceeds Pool /		Middle-income	
18	232065 MYR Housing	21552 – 2019 HOUS			
19	& Community Dev	GOB PRES MID 1st 20C			
20					
21	10567 – SR 19	10036736-0001 - 2019	539200 Loans	Project Fund –	\$21,200,000
22	AFFORD Housing 1st	HOUS GOB SENIOR 1st	Issued by City	Senior Housing	
23	S20C/	20C - Proceeds Pool /			
24	232065 MYR Housing	21553 – 2019 HOUS			
25	& Community Dev	GOB SENIOR 1st 20C			

Fund /	Project & Activity /	Account	Description	Amount
Department ID	Authority			
10567 – SR 19	10036737-0001 - 2019	581130 GF-CON-	CSA 0.2%	\$505,240
AFFORD Housing 1st	HOUS GOB COI 1st 20C -	Internal Audits	Controller's Audit	
S20C/	Proceeds Pool / 21554 –		Fund	
232065 MYR Housing	2019 HOUS GOB COI 1st			
& Community Dev	20C			
10567 – SR 19	10036737-0001 - 2019	573110 - Bond	Cost of Issuance	\$1,151,985
AFFORD Housing 1st	HOUS GOB COI 1st 20C -	Issuance Cost -		
S20C/	Proceeds Pool / 21554 –	Unamortized		
232065 MYR Housing	2019 HOUS GOB COI 1st			
& Community Dev	20C			
10567 – SR 19	10036737-0001 - 2019	581420	GO Bond	\$255,555
AFFORD Housing 1st	HOUS GOB COI 1st 20C -	GEN-GOBOC	Oversight	
S20C/	Proceeds Pool / 21554 –	0.1%	Committee	
232065 MYR Housing	2019 HOUS GOB COI 1st	Recovery	(CGOBOC)	
& Community Dev	20C			
10567 – SR 19	10036737-0001 - 2019	573110	Underwriter's	\$1,022,220
AFFORD Housing 1st	HOUS GOB COI 1st 20C -	Bond Issuance	Discount	
S20C/	Proceeds Pool / 21554 –	Cost -		
232065 MYR Housing	2019 HOUS GOB COI 1st	Unamortized		
& Community Dev	20C			
	Department ID 10567 - SR 19 AFFORD Housing 1st S20C/ 232065 MYR Housing & Community Dev 10567 - SR 19 AFFORD Housing 1st S20C/ 232065 MYR Housing & Community Dev 10567 - SR 19 AFFORD Housing 1st S20C/ 232065 MYR Housing & Community Dev 10567 - SR 19 AFFORD Housing 1st S20C/ 232065 MYR Housing & Community Dev	Department ID	Department ID	Department ID

1	Fund /	Project & Activity /	Account	Description	Amount
2	Department ID	Authority			
3	10567 – SR 19	10036737-0001 - 2019	573110	Reserve for	\$4,445,000
4	AFFORD Housing 1st	HOUS GOB COI 1st 20C -	Bond Issuance	Market	
5	S20C/	Proceeds Pool / 21554 -	Cost -	Uncertainty	
6	232065 MYR Housing	2019 HOUS GOB COI 1st	Unamortized		
7	& Community Dev	20C			
8					
9	Total Uses Affordable	Housing Series 2020C			\$260,000,000

Section 5. The sources of funding outlined below are herein appropriated in the Mayor's

Office of Housing and Community Development for preservation and seismic safety projects

in Fiscal Year 2020-2021.

Affordable Housing - Preservation and Seismic Safety Series 2020F

Sources

10

14

15

16

Fund /	Project & Activity /	Account	Description	Amount
Department ID	Authority			
10568 – SR 2016	10036729-0001 - 2016	480111 Proceeds	GO Bonds –	\$5,567,541
HOUS REHAB GO2nd	HOUS GOB COI 2 nd 20F	from Sale of	Series 2020F	
2020F/	- Proceeds Pool / 21546	Bonds	Proceeds	
232065 MYR Housing	– 2016 HOUS GOB COI			
& Community Dev	2 nd 20F			
	Department ID 10568 - SR 2016 HOUS REHAB GO2nd 2020F/ 232065 MYR Housing	Department ID Authority 10568 – SR 2016 10036729-0001 - 2016 HOUS REHAB GO2nd HOUS GOB COI 2nd 20F 2020F/ - Proceeds Pool / 21546 232065 MYR Housing - 2016 HOUS GOB COI	Department ID Authority 10568 – SR 2016 10036729-0001 - 2016 480111 Proceeds HOUS REHAB GO2nd HOUS GOB COI 2nd 20F from Sale of 2020F/ - Proceeds Pool / 21546 Bonds 232065 MYR Housing - 2016 HOUS GOB COI	Department ID Authority 10568 – SR 2016 10036729-0001 - 2016 480111 Proceeds GO Bonds – HOUS REHAB GO2nd HOUS GOB COI 2nd 20F from Sale of Series 2020F 2020F/ - Proceeds Pool / 21546 Bonds Proceeds 232065 MYR Housing - 2016 HOUS GOB COI

1	Fund /	Project & Activity /	Account	Description	Amount
2	Department ID	Authority			
3	10568 – SR 2016	10036730-0001 – 2016	480111 Proceeds	GO Bonds –	\$34,012,613
4	HOUS REHAB GO2nd	HOUS GOB MR 2 nd	from Sale of	Series 2020F	
5	2020F/	2020F - Proceeds Pool /	Bonds	Proceeds	
6	232065 MYR Housing	21547 2016 HOUS GOB			
7	& Community Dev	AFF ND 2 nd 20F			
8					
9	10568 – SR 2016	10036731-0001 - 2016	480111 Proceeds	GO Bonds –	\$61,647,860
10	HOUS REHAB GO2nd	HOUS GOB MR 2 nd 20F -	from Sale of	Series 2020F	
11	2020F/	Proceeds Pool / 21548 –	Bonds	Proceeds	
12	232065 MYR Housing	2016 HOUS GOB MR 2 nd			
13	& Community Dev	20F			
14					
15	10568 – SR 2016	10036732-0001 2016	480111 Proceeds	GO Bonds –	\$1,351,986
16	HOUS REHAB GO2nd	HOUS GOB COI 2 nd 20F	from Sale of	Series 2020F	
17	2020F/	- Proceeds Pool / 21549	Bonds	Proceeds	
18	232065 MYR Housing	– 2016 HOUS GOB COI			
19	& Community Dev	2 nd 20F			
20					
21	Total Sources Affordal	ole Housing - Preservation	and Seismic Safety S	Series 2020F	\$102,580,000

Section 6. The uses of funding outlined below are herein appropriated in the Mayor's Office of Housing and Community Development for preservation and seismic safety projects in Fiscal Year 2020-2021.

22

23

24

Fund /	Project & Activity /	Account	Description	Amount
Department ID	Authority			
10568 – SR 2016	10036729-0001 – 2016	539200 - Loans	Deferred	\$5,567,541
HOUS REHAB GO2nd	HOUS GOB AFFDEF 2 nd	Issued by City	repayment below	
2020F/	2020F - Proceeds Pool /		Market rate loans	
232065 MYR Housing	21546 – 2016 HOUS			
& Community Dev	GOB AFFDEF 2 nd 20F			
10568 – SR 2016	10036730-0001 – 2016	539200 Loans	Below Market	\$34,012,613
HOUS REHAB GO2nd	HOUS GOB AFF ND 2 nd	Issued by City	Rate Housing	
2020F/	2020F - Proceeds Pool /			
232065 MYR Housing	21547 – 2016 HOUS			
& Community Dev	GOB AFF ND 2 nd 20F			
10568 – SR 2016	10036731-0001 – 2016	539200 - Loans	Market Rate	\$61,647,860
HOUS REHAB GO2nd	HOUS GOB MR 2 nd	Issued by City	Housing	
2020F/	2020F - Proceeds Pool /			
232065 MYR Housing	21548 - 2016 HOUS			
& Community Dev	GOB MR 2 nd 20F			
10568 – SR 2016	10036732-0001 0001 -	581130 GF-CON-	CSA 0.2%	\$202,456
HOUS REHAB GO2nd	HOUS GOB COI 2020F -	Internal Audits	Controller's Audit	
2020F/	Proceeds Pool / 21549 –		Fund	
232065 MYR Housing	2016 HOUS GOB COI 2 nd			
& Community Dev	20F			
	Department ID 10568 – SR 2016 HOUS REHAB GO2nd 2020F/ 232065 MYR Housing & Community Dev 10568 – SR 2016 HOUS REHAB GO2nd 2020F/ 232065 MYR Housing & Community Dev 10568 – SR 2016 HOUS REHAB GO2nd 2020F/ 232065 MYR Housing & Community Dev 10568 – SR 2016 HOUS REHAB GO2nd 2020F/ 232065 MYR Housing & Community Dev	Department ID Authority 10568 – SR 2016 10036729-0001 – 2016 HOUS REHAB GO2nd HOUS GOB AFFDEF 2nd 2020F/ 2020F - Proceeds Pool / 232065 MYR Housing 21546 – 2016 HOUS & Community Dev GOB AFFDEF 2nd 20F 10568 – SR 2016 10036730-0001 – 2016 HOUS REHAB GO2nd HOUS GOB AFF ND 2nd 2020F/ 2020F - Proceeds Pool / 232065 MYR Housing 21547 – 2016 HOUS & Community Dev GOB AFF ND 2nd 20F HOUS GOB MR 2nd HOUS GOB MR 2nd 2020F/ 2020F - Proceeds Pool / 232065 MYR Housing 21548 – 2016 HOUS & Community Dev GOB MR 2nd 20F 10568 – SR 2016 10036732-0001 0001 - 10568 – SR 2016 10036732-0001 0001 - HOUS REHAB GO2nd HOUS GOB COI 2020F - 2020F/ Proceeds Pool / 21549 - 2020F/ Proceeds Pool / 21549 -	Department ID	Department ID Authority 539200 – Loans Deferred HOUS REHAB GO2nd HOUS GOB AFFDEF 2nd Issued by City repayment below 2020F/ 2020F - Proceeds Pool / Issued by City repayment below 232065 MYR Housing 21546 – 2016 HOUS Market rate loans & Community Dev GOB AFFDEF 2nd 20F Below Market HOUS REHAB GO2nd HOUS GOB AFF ND 2nd Issued by City Rate Housing 2020F/ 2020F - Proceeds Pool / Issued by City Rate Housing & Community Dev GOB AFF ND 2nd 20F Issued by City Market Rate HOUS REHAB GO2nd HOUS GOB MR 2nd Issued by City Housing 2020F/ 2020F - Proceeds Pool / Issued by City Housing 2020F/ 2020F - Proceeds Pool / Issued by City Housing 2020F/ 2020F - Proceeds Pool / Issued by City Housing 4 Community Dev GOB MR 2nd 2nd Issued by City Housing 5 Sapaco - Loans Market Rate Housing 6 Community Dev GOB MR 2nd 2nd Issued by City<

1	Fund /	Project & Activity /	Account	Description	Amount
2	Department ID	Authority			
3	10568 – SR 2016	10036732-0001 0001 -	573110	Costs of Issuance	\$790,500
4	HOUS REHAB GO2nd	HOUS GOB COI 2020F -	Bond Issuance		
5	2020F/	Proceeds Pool / 21549 –	Cost -		
6	232065 MYR Housing	2016 HOUS GOB COI 2 nd	Unamortized		
7	& Community Dev	20F			
8					
9	10568 – SR 2016	10036732-0001 - HOUS	581420	GO Bond	\$102,580
10	HOUS REHAB GO2nd	GOB COI 2020F -	GEN-GOBOC	Oversight	
11	2020F/	Proceeds Pool / 21549 –	0.1%	Committee	
12	232065 MYR Housing	2016 HOUS GOB COI 2 nd	Recovery	(CGOBOC)	
13	& Community Dev	20F			
14					
15	10568 – SR 2016	10036732-0001 - 2016	573110	Underwriter's	\$256,450
16	HOUS REHAB GO2nd	HOUS GOB COI 2020F -	Bond Issuance	Discount	
17	2020F/	Proceeds Pool / 21549 –	Cost -		
18	232065 MYR Housing	2016 HOUS GOB COI 2 nd	Unamortized		
19	& Community Dev	20F			
20					
21	Total Uses Affordable	Housing - Preservation and	I Seismic Safety Se	eries 2020F	\$102,580,000

Section 7. The Controller is authorized to record transfers between funds and adjust the accounting treatment of sources and uses appropriated in this Ordinance as necessary to conform with Generally Accepted Accounting Principles and other laws.

22

23

24

1	Section 8. The total uses appropriations outli	ned above for Public Health and Safety Series
2	2020D in section 2 of \$126,925,000, for Affor	dable Housing Series 2020C in section 4 of
3	\$260,000,000 and for Preservation and Seisr	nic Safety Series 2020F in section 6 of
4	\$102,580,000 are placed on Controller's Res	erve pending the receipt of actual proceeds from
5	issuance of General Obligation Bonds.	
6		
7		
8	APPROVED AS TO FORM:	FUNDS AVAILABLE:
9	DENNIS J. HERRERA, City Attorney	BEN ROSENFIELD, Controller
10	By: /s/	By: /s/
11	JON GIVNER Deputy City Attorney	BEN ROSENFIELD Controller
12		
13		
14		
15		
16		
17		
18		
19		
20		
21		
22		
23		
24		
25		

Item 3	Department:
File 20-1085	Controller's Office
Continued from 10/28/20	

EXECUTIVE SUMMARY

Legislative Objectives

 The proposed ordinance would appropriate \$126.9 million in 2016 Public Health & Safety General Obligation Bonds to the Department of Public Health, and \$260 million of 2019 Affordable Housing General Obligation Bonds and \$102.6 million of PASS General Obligation Bonds to the Mayor's Office of Housing & Community Development.

Key Points

• On October 6, 2020, the Board of Supervisors approved Files 20-1091, 20-1092, 20-1093, and 20-1094, which were four resolutions authorizing actions and approving documents associated with the sale and issuance of General Obligation Bonds. In particular, the resolutions authorized (1) issuance of \$600 million in 2019 Affordable Housing General Obligation Bonds; (2) sale of \$260 million of 2019 Affordable Housing General Obligation Bonds; (3) sale of \$102.6 million of Preservation and Seismic Safety ("PASS") General Obligation Bonds (4) sale of \$126.9 million of 2016 Public Health & Safety General Obligation Bonds. The appropriation ordinance providing the spending authority for these bonds' proceeds was not considered at that time.

Fiscal Impact

• The proposed appropriation totals \$489,505,000. The total projected total debt service over the term of the bonds would be \$762,059,000 and the estimated average annual debt service is \$26,670,000.

Policy Consideration

- Of the \$252.6 million in Affordable Housing Bond proceeds for housing projects, the top three neighborhoods that would receive Affordable Housing Bond proceeds based on identified projects include the Outer Mission, Visitacion Valley, and Treasure Island, totaling \$136.7 million in bond proceeds
- Of the \$101.2 million in PASS Bond proceeds for housing projects, the top three neighborhoods that would receive PASS Bond proceeds based on identified projects include the Mission, the Tenderloin, and Bernal Heights, totaling \$53.9 million in bond proceeds.

Recommendation

Approve the proposed ordinance.

MANDATE STATEMENT

City Charter Section 9.105 states that amendments to the Annual Appropriations Ordinance, after the Controller certifies the availability of funds, are subject to Board of Supervisors approval by ordinance.

BACKGROUND

On October 6, 2020, the Board of Supervisors approved Files 20-1091, 20-1092, 20-1093, and 20-1094, which were four resolutions authorizing actions and approving documents associated with the sale and issuance of General Obligation Bonds. In particular, the resolutions authorized (1) issuance of \$600 million in 2019 Affordable Housing General Obligation Bonds; (2) sale of \$260 million of 2019 Affordable Housing General Obligation Bonds; (3) sale of \$102.6 million of Preservation and Seismic Safety ("PASS") General Obligation Bonds; and (4) sale of \$126.9 million of 2016 Public Health & Safety General Obligation Bonds. The appropriation ordinance providing the spending authority for these bonds' proceeds was not considered at that time.

DETAILS OF PROPOSED LEGISLATION

The proposed ordinance would appropriate \$126.9 million in 2016 Public Health & Safety General Obligation Bonds to the Department of Public Health, and \$260 million of 2019 Affordable Housing General Obligation Bonds and \$102.6 million of PASS General Obligation Bonds to the Mayor's Office of Housing & Community Development (MOHCD). The details of the proposed uses for the bond proceeds are shown below.

FISCAL IMPACT

Table 1 below summarizes the uses of PASS, Affordable Housing, and Public Health and Safety bond proceeds.

Table 1: Sources and Uses of Bond Proceeds

	Series 2020D Public Health & Safety	Series 2020C Affordable Housing	Series 2020F PASS
Sources			
Bond Proceeds	\$126,925,000	\$260,000,000	\$102,580,000
Uses			
San Francisco General Hospital Building 5	\$107,764,985		
Southeast Community Health Center	11,608,725		
Community Health Centers	3,713,202		
Neighborhood Fire Stations	2,540,000		
Public Housing		50,620,000	
Low Income Housing		143,700,000	
Preservation - Middle Income Housing		37,100,000	
Senior Housing		21,200,000	
Deferred Below Market Rate Program			5,567,541
Below Market Rate Program			34,012,613
Market Rate Program			61,647,860
Subtotal Projects	\$125,626,912	\$252,620,000	\$101,228,014
City Services Auditor	\$251,254	\$505,240	\$202,456
General Obligation Bond Oversight Committee	126,925	255,555	102,580
Costs of Issuance ^a	602,596	1,151,985	790,500
Underwriters Discount ^b	317,313	1,022,220	256,450
Reserve for Market Uncertainty ^e		4,445,000	
Subtotal Oversight & Financing	\$1,298,088	\$7,380,000	\$1,351,986
Total	\$126,925,000	\$260,000,000	\$102,580,000

Source: Proposed Appropriation Ordinance

The proposed appropriation totals \$489,505,000. As noted in our October 6, 2020 report to the Budget & Finance Committee on Files 20-1091 - 20-1094, the total debt service on all bond issuances associated with the proposed appropriation would cost \$762,059,000 over the term of the bonds. Estimated average annual debt service is \$26,670,000.

POLICY CONSIDERATIONS

The October 28, 2020 Budget and Finance Committee continued the proposed ordinance to the Budget and Finance meeting of November 4, 2020 in order to receive a report from the Mayor's Office of Housing and Community Development on the geographic distribution of affordable housing projects. According to the Planning Department's 2018 Housing Needs and Trends

^a Costs of issuance include costs to complete the transaction such as legal, rating and municipal advisor fees.

^b Underwriters discount is the difference in the price paid to the issuer and the prices at which the bonds are initially offered to investors.

^c Reserve for market uncertainty accounts for changes in interest rates at time of sale of bonds.

Report, 60 percent of the City's affordable units are located in five neighborhoods in the eastern part of the city, including the Tenderloin, South of Market, Western Addition, Bayview Hunters Point, and the Mission.

Table 2 below summarizes the neighborhood distribution of housing projects that have been identified by MOHCD to receive the proposed Affordable Housing and PASS bond proceeds.

Table 2: Housing Projects Neighborhood Summary

	Caria - 2020C	
Neighborhood	Series 2020C Affordable Housing	Series 2020F PASS
Bayview Hunters Point	7 thoradole frousing	\$2,024,000
Bernal Heights		10,428,000
Chinatown	3,000,000	8,508,000
Haight Ashbury	3,000,000	2,000,000
Hayes Valley	4,000,000	2,000,000
, ,	4,000,000	002.000
Lone Mountain/USF		892,000
Mission		26,186,000
Outer Mission	53,600,000	
Outer Richmond		1,318,000
South of Market	25,000,000	4,572,000
Tenderloin		17,272,000
Treasure Island	38,000,000	
Twin Peaks	3,000,000	
Visitacion Valley	45,120,000	
Subtotal	\$171,720,000	\$73,200,000
(14 Neighborhoods)	(7 Neighborhoods)	(9 Neighborhoods)
Geographic Equity ^a	30,000,000	
Other Scattered/Not Specified	49,400,000	28,028,000
Subtotal Neighborhood Not Specified	\$79,400,000	\$28,028,000
Legal and Other Incidentals	1,500,000	
Total Projects	\$252,620,000	\$101,228,000

Source: MOHCD October 6, 2020 Presentation to the Budget & Finance Committee

Of the \$252.6 million in Affordable Housing Bond proceeds for housing projects, \$171.7 million (68.0 percent) would fund projects in seven neighborhoods, \$79.4 million (31.4 percent) would fund projects that have not yet been identified (including \$30 million dedicated for projects in neighborhoods with limited affordable housing production), and \$1.5 million (0.6 percent) would fund legal and other incidental project costs. The top three neighborhoods that would receive Affordable Housing Bond proceeds based on identified projects include the Outer Mission,

SAN FRANCISCO BOARD OF SUPERVISORS

BUDGET AND LEGISLATIVE ANALYST

^a \$30 million dedicated for projects in neighborhoods with: (a) limited affordable housing production; or (b) limited affordable housing production <u>and</u> a high number of housing units removed from protected status

Visitacion Valley, and Treasure Island, totaling \$136.7 million in bond proceeds (54.1 percent of project spending).

Of the \$101.2 million in PASS Bond proceeds for housing projects, \$73.2 million (72.3 percent) would fund projects in nine neighborhoods and \$28.0 million (27.7 percent) would fund projects that have not yet been identified. The top three neighborhoods that would receive PASS Bond proceeds based on identified projects include the Mission, the Tenderloin, and Bernal Heights, totaling \$53.9 million in bond proceeds (53.2 percent of project spending).

Tables 3 and 4 below detail the specific Affordable Housing and PASS bond projects.

Table 3: Series 2020C Affordable Housing Projects

Project Name	Units	Amount	Neighborhood
HOPE SF - Sunnydale Ph 1B, Blk 7 & 9			
Vertical & Infra Predev	0	\$8,120,000	Visitacion Valley
HOPE SF - Sunnydale 1A-3 Infrastructure			
Gap	172	16,000,000	Visitacion Valley
SFHA Potrero & Sunnydale Accelerated			
Conversion HQS	125	5,000,000	Visitacion Valley
HOPE SF - Sunnydale Blk 3A Vertical Gap	0	14,500,000	Visitacion Valley
HOPE SF - Sunnydale Blk 3B Vertical Gap	0	1,500,000	Visitacion Valley
Public Housing Scattered Sites	70	5,000,000	*
Legal and other incidentals		500,000	
Subtotal Public Housing	367	\$50,620,000	
Geographic Equity Family Acquisition**	75	15,000,000	*
921 Howard Gap	102	17,500,000	South of Market
Balboa Park Upper Yard Gap	130	15,600,000	Outer Mission
4840 Mission Gap	130	38,000,000	Outer Mission
Treasure Island C3.1 Mercy + CC Gap	135	38,000,000	Treasure Island
Perm Supportive for Single Adults	75	10,000,000	*
Perm Supportive for People with Chronic			
Mental Illness	4	5,000,000	*
78 Haight - Parcels (R, S &) U Gap	60	4,000,000	Hayes Valley
Legal and other incidentals		600,000	
Subtotal Low-Income Housing	711	143,700,000	
Preservation: Small Sites NOFA	94	29,400,000	*
Middle Income: 921 Howard Gap	101	7,500,000	South of Market
Legal and other incidentals		200,000	
Subtotal Preservation and Middle-Income		•	
Housing	195	37,100,000	
Laguna Honda Hospital Senior Housing		-	
Predev	100	3,000,000	Twin Peaks
Geographic Equity Senior Acquisition**	75	15,000,000	Not Specified
772 Pacific Predev	70	3,000,000	Chinatown
Legal and other incidentals		200,000	
Subtotal Senior Housing	245	21,200,000	
Total	1,518	\$252,620,000	

Source: MOHCD October 6, 2020 Presentation to the Budget & Finance Committee

^{*} Neighborhood not specified

^{**} Dedicated for projects in neighborhoods with: (a) limited affordable housing production; or (b) limited affordable housing production and a high number of housing units removed from protected status

Table 4: Series 2020F PASS Projects

Project Name	Units	Loans	Neighborhood
344 Precita Ave	3	\$988,000	Bernal Heights
3840 Folsom St	4	706,000	Bernal Heights
Pigeon Palace	6	1,739,000	Mission
308 Turk St	20	3,190,000	Tenderloin
SOMA - TBD	4	621,000	South of Market
239 Clayton St	8	2,000,000	Haight Ashbury
151 Duboce Ave	4	643,000	Mission
3800 Mission St	5	1,378,000	Bernal Heights
Mission - TBD	25	2,783,000	Mission
Merry-Go-Round House	14	2,154,000	Mission
534 Natoma St	5	1,296,000	South of Market
1049 Market St	15	688,000	South of Market
3254-3264 23rd St	6	2,386,000	Mission
Tenderloin1 - TBD	33	10,106,000	Tenderloin
1684 Grove St	3	892,000	Lone Mountain/USF
1353 Folsom St	3	918,000	South of Market
Bayview - TBD	10	2,024,000	Bayview Hunters Point
2260 Mission St	6	1,725,000	Mission
1500 Cortland Ave	4	792,000	Bernal Heights
568 Natoma St	5	1,049,000	South of Market
380 San Jose Ave	4	850,000	Mission
644 Guerrero St	4	709,000	Mission
3225 24th St	6	1,542,000	Mission
Through Line Apartments	88	8,508,000	Chinatown
3198 24th St	8	4,255,000	Mission
Tenderloin2 - TBD	62	3,976,000	Tenderloin
Bernal - TBD	26	5,651,000	Bernal Heights
3329 20th St	10	1,192,000	Mission
269 Richland Ave	6	913,000	Bernal Heights
4042 Fulton St	5	1,318,000	Outer Richmond
63 Lapidge St	6	1,615,000	Mission
Scattered - TBD	70	28,028,000	*
1015 Shotwell St	10	3,395,000	Mission
3353 26th St	10	1,198,000	Mission
Total	498	101,228,000	

Source: MOHCD October 6, 2020 Presentation to the Budget & Finance Committee

^{*} Neighborhood not specified

RECOMMENDATION

Approve the proposed ordinance.

Item 2	Department:	
File 20-1085	Controller's Office	

EXECUTIVE SUMMARY

Legislative Objectives

 The proposed ordinance would appropriate \$126.9 million in 2016 Public Health & Safety General Obligation Bonds to the Department of Public Health, and \$260 million of 2019 Affordable Housing General Obligation Bonds and \$102.6 million of PASS General Obligation Bonds to the Mayor's Office of Housing & Community Development.

Key Points

• On October 6, 2020, the Board of Supervisors approved Files 20-1091, 20-1092, 20-1093, and 20-1094, which were four resolutions authorizing actions and approving documents associated with the sale and issuance of General Obligation Bonds. In particular, the resolutions authorized (1) issuance of \$600 million in 2019 Affordable Housing General Obligation Bonds; (2) sale of \$260 million of 2019 Affordable Housing General Obligation Bonds; (3) sale of \$102.6 million of Preservation and Seismic Safety ("PASS") General Obligation Bonds (4) sale of \$126.9 million of 2016 Public Health & Safety General Obligation Bonds. The appropriation ordinance providing the spending authority for these bonds' proceeds was not considered at that time.

Fiscal Impact

• The proposed appropriation totals \$489,505,000. The total projected total debt service over the term of the bonds would be \$762,059,000 and the estimated average annual debt service is \$26,670,000.

Recommendation

Approve the proposed ordinance.

MANDATE STATEMENT

City Charter Section 9.105 states that amendments to the Annual Appropriations Ordinance, after the Controller certifies the availability of funds, are subject to Board of Supervisors approval by ordinance.

BACKGROUND

On October 6, 2020, the Board of Supervisors approved Files 20-1091, 20-1092, 20-1093, and 20-1094, which were four resolutions authorizing actions and approving documents associated with the sale and issuance of General Obligation Bonds. In particular, the resolutions authorized (1) issuance of \$600 million in 2019 Affordable Housing General Obligation Bonds; (2) sale of \$260 million of 2019 Affordable Housing General Obligation Bonds; (3) sale of \$102.6 million of Preservation and Seismic Safety ("PASS") General Obligation Bonds (4) sale of \$126.9 million of 2016 Public Health & Safety General Obligation Bonds. The appropriation ordinance providing the spending authority for these bonds' proceeds was not considered at that time.

DETAILS OF PROPOSED LEGISLATION

The proposed ordinance would appropriate \$126.9 million in 2016 Public Health & Safety General Obligation Bonds to the Department of Public Health, and \$260 million of 2019 Affordable Housing General Obligation Bonds and \$102.6 million of PASS General Obligation Bonds to the Mayor's Office of Housing & Community Development. The details of the proposed uses for the bond proceeds are shown below.

FISCAL IMPACT

Table 1 below summarizes the uses of PASS, Affordable Housing, and Public Health and Safety bond proceeds.

Table 1: Sources and Uses of Bond Proceeds

	Series 2020D Public Health & Safety	Series 2020C Affordable Housing	Series 2020F PASS
Sources			
Bond Proceeds	\$126,925,000	\$260,000,000	\$102,580,000
Uses			
San Francisco General Hospital Building 5	\$107,764,985		
Southeast Community Health Center	11,608,725		
Community Health Centers	3,713,202		
Neighborhood Fire Stations	2,540,000		
Public Housing		50,620,000	
Low Income Housing		143,700,000	
Preservation - Middle Income Housing		37,100,000	
Senior Housing		21,200,000	
Deferred Below Market Rate Program			5,567,541
Below Market Rate Program			34,012,613
Market Rate Program			61,647,860
Subtotal Projects	\$125,626,912	\$252,620,000	\$101,228,014
City Services Auditor	\$251,254	\$505,240	\$202,456
General Obligation Bond Oversight Committee	126,925	255,555	102,580
Costs of Issuance ^a	602,596	1,151,985	790,500
Underwriters Discount ^b	317,313	1,022,220	256,450
Reserve for Market Uncertainty ^e		4,445,000	
Subtotal Oversight & Financing	\$1,298,088	\$7,380,000	\$1,351,986
Total	\$126,925,000	\$260,000,000	\$102,580,000

Source: Proposed Appropriation Ordinance

The proposed appropriation totals \$489,505,000. As noted in our October 6, 2020 report to the Budget & Finance Committee on Files 20-1091-20-1094, the total debt service on all bond issuances associated with the proposed appropriation would cost \$762,059,000 over the term of the bonds. Estimated average annual debt service is \$26,670,000.

RECOMMENDATION

Approve the proposed ordinance.

^a Costs of issuance include costs to complete the transaction such as legal, rating and municipal advisor fees.

^b Underwriters discount is the difference in the price paid to the issuer and the prices at which the bonds are initially offered to investors.

^c Reserve for market uncertainty accounts for changes in interest rates at time of sale of bonds.

Affordable Housing GO Bonds

Request for Appropriation Approval 1st Issuance 2019 and 2nd Issuance 2016

Budget and Finance Committee November 4, 2020



Mayor's Office of Housing and Community Development

City and County of San Francisco

2019 & 2016 Affordable Housing Bond Action before Committee

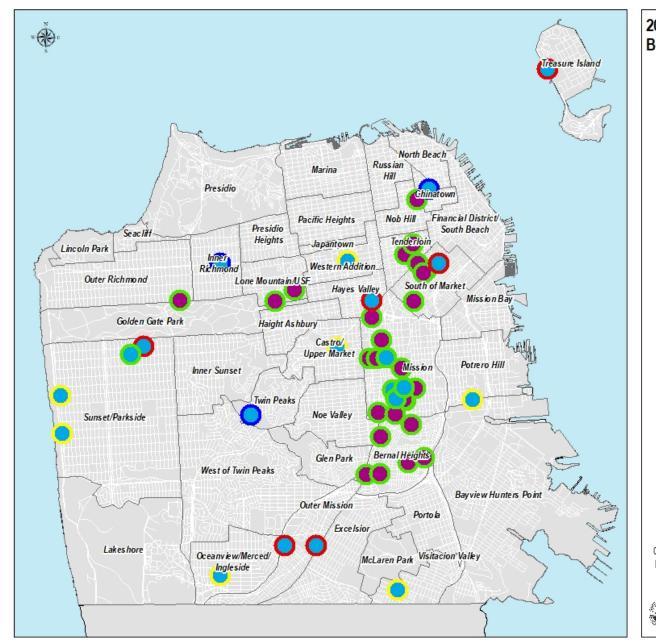


Action item recommending to approve:

Ordinance appropriating \$126,925,000 of Series 2020D Public Health and Safety General Obligation Bond Proceeds to the Department of Public Health (DPH) and Department of Public Works (DPW) in Fiscal Year 2020-2021 for facility upgrades in Zuckerberg San Francisco General Hospital, Southeast and other community health centers and neighborhood fire stations; \$260,000,000 of Series 2020C Affordable Housing **General Obligation Bond Proceeds to the Mayor's Office of** Housing and Community Development (MOHCD) for public, low-income, preservation and middle-income, and senior housing projects; \$102,580,000 of Series 2020F Affordable Housing, Preservation and Seismic Safety General Obligation Bond to MOHCD for preservation and seismic safety projects, and placing these funds on Controller's Reserve pending sale of the bonds.

2019 & 2016 Affordable Housing Bond Appropriations





2016 & 2019 GO Bond Funded Projects

Fund Source

2016 GOB



Category

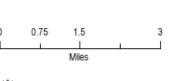
Preservation

Public Housing

Low Income Housing

Middle Income

Senior Housing





2019 & 2016 Affordable Housing Bond Appropriations



Geographical Diversity Definition (from 2019 GO Bond Report)

Neighborhoods which experience limited affordable housing production; or neighborhoods facing both limited affordable housing production as well as a high number of housing units removed from protected status.

2019 Affordable Housing Bond Appropriations



Geographic Diversity in 1st 2019 GO Bond Issuance

Projects in 8 of 11 Supervisorial districts:

- 2550 Irving (geographic equity/ family) (D4)
- 921 Howard (D6)
- Balboa Park Upper Yard (D11)
- 4840 Mission (D11)
- Treasure Island (D6)
- 78 Haight (D5)
- Public Housing Scattered Sites: Great Highway (D4), 363 Noe (D8), San Jule (D5), 4101 Noriega (D4)
- Laguna Honda (D7)
- 4200 Geary Senior (D1)
- Homeless housing (TBD)
- All HOPE SF projects are in D10.

2019 Affordable Housing Bond Appropriations



Geographic Diversity in Future 2019 GO Bond Issuances

Preliminary planning for the second and third issuances includes additional projects in Districts 3 and 9:

- 1515 South Van Ness (D9)
- 1939 Market (D8)
- Laguna Honda (D7)
- 772 Pacific (D3)
- 730 Stanyan (D5)
- Balboa Reservoir (D11)


Permanent Supportive Housing at 1064 Mission

Geographic Diversity Strategies



Geographic Diversity Strategies – Implemented Across MOHCD Fund Sources

- MOHCD is adapting our procurement process to attract new partners who may be focused on development in new areas of the City.
- Economic downturn may create new opportunities for additional sites in new areas.



Questions?

Combined G.O. Bond Appropriation

Public Health and Safety 2020D, Affordable Housing 2020C, Affordable Housing – PASS 2020F



CITY & COUNTY OF SAN FRANCISCO

Appropriation Ordinance

Appropriates the proceeds from three General Obligation bond issuances whose sale resolutions were approved by the Budget and Finance Committee and full Board on Tuesday, October 6th:

- Public Health and Safety, 2020D: \$126.9M to the Department of Public Health and Department of Public Works
- Affordable Housing, 2020C: \$260.0M to the Mayor's Office of Housing and Community Development
- Preservation and Seismic Safety (PASS), 2020F: \$102.6M to the Mayor's
 Office of Housing and Community Development

Funds are placed on Controller's Reserve pending completion of sale transactions.

Public Health and Safety 2020D – Est. Sources and Uses

2020D

Maximum Not to Exceed Amount: \$126,925,000

Estimated Sources:

Par Amount \$126,925,000

Total Estimated Sources: \$126,925,000

Estimated Uses:

Project Fund Deposits

 Project Fund
 \$125,626,913

 CSA Audit Fee
 \$251,254

Total Project Fund Deposits: \$125,878,166

Cost of Issuance \$602,596 Underwriter's Discount \$317,313 CGOBOC Fee \$126,925 Total Delivery Expense: \$1,046,834

Total Estimated Uses: \$126,925,000

Affordable Housing 2020C – Est. Sources and Uses

2020C

Maximum Not to Exceed Amount:	\$260,000,000
Reserve for Market Uncertainty	\$4,445,000
Estimated Sources:	
Par Amount	\$255,555,000
Total Estimated Sources:	\$260,000,000
Estimated Uses:	
Project Fund Deposits:	
Project Fund	\$252,620,000
CSA Audit Fee	\$505,240
Total Project Fund Deposits:	\$253,125,240
Cost of Issuance	\$1,151,985
Underwriter's Discount	\$1,022,220
CGOBOC Fee	\$255,555
Total Delivery Expense:	\$2,429,760
Reserve for Market Uncertainty	\$4,445,000
Total Estimated Uses:	\$260,000,000

PASS 2020F – Est. Sources and Uses

				Affordable	
				Below	
			Market	Market	
	2020F	_	Rate	Rate	Deferred
			60.90%	33.60%	5.50%
Maximum Not to Exceed Amount:	102,580,000				
Sources:					
Par Amount	102,580,000	100.0%	62,471,220	34,466,880	5,641,900
Total Sources:	102,580,000	100.0%	62,471,220	34,466,880	5,641,900
Uses:					
Project Fund Deposits:					
Project Fund	101,228,014	98.7%	61,647,861	34,012,613	5,567,541
CSA Audit Fee	202,456	0.2%	123,296	68,025	11,135
Total Project Fund Deposits:	101,430,470	98.9%	61,771,156	34,080,638	5,578,676
Cost of Issuance	790,500	0.8%	481,415	265,608	43,478
Underwriter's Discount	256,450	0.3%	156,178	86,167	14,105
CGOBOC Fee	102,580	0.1%	62,471	34,467	5,642
Total Delivery Expense:	1,149,530	1.1%	700,064	386,242	63,224
Additional Proceeds	-	0.0%	-	-	-
Total Uses:	102,580,000	100.0%	62,471,220	34,466,880	5,641,900

Questions?