

Through Vision Zero SF we commit to working together to prioritize street safety and eliminate traffic deaths in San Francisco.

VISION ZERO UPDATE

10/20/20

Ryan Reeves, SFMTA Vision Zero Program Lead

INTERDEPARTMENTAL PROGRAM/ DATA-DRIVEN APPROACH

People make mistakes, no one should die when this happens

TRADITIONAL APPROACH

Traffic deaths are INEVITABLE

PERFECT human behavior

Prevent COLLISIONS

INDIVIDUAL responsibility

Saving lives is **EXPENSIVE**

VISION ZERO

Traffic deaths are PREVENTABLE

Integrate **HUMAN FAILING** in approach

Prevent FATAL AND SEVERE CRASHES

SYSTEMS approach

Saving lives is **NOT EXPENSIVE**

VISION/HANETWORK

VS

MULTI-DEPARTMENT, CITYWIDE POLICY

Transportation Authority Vision Zero
Committee

Community & City Vision Zero Task Force

San Francisco Vision Zero

Data & Inputs

Legislative Agenda

Safe Streets

Engineering complete streets projects

Traffic calming in neighborhoods

Safe People

Educating and raising awareness about street safety

Enforcing traffic laws

Safe Vehicles

Using technology to ensure a safe system











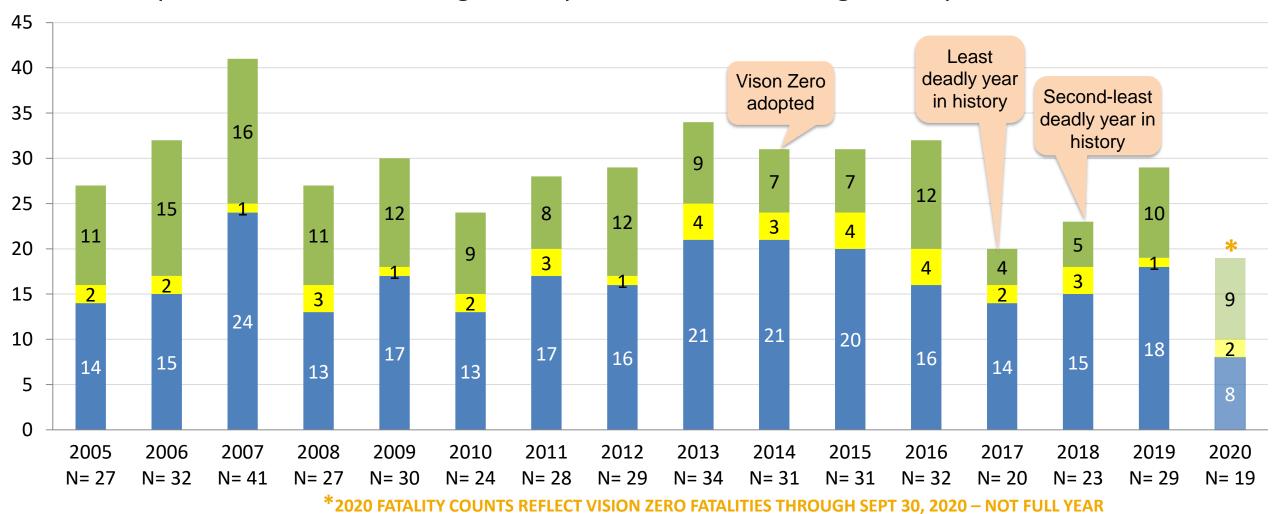






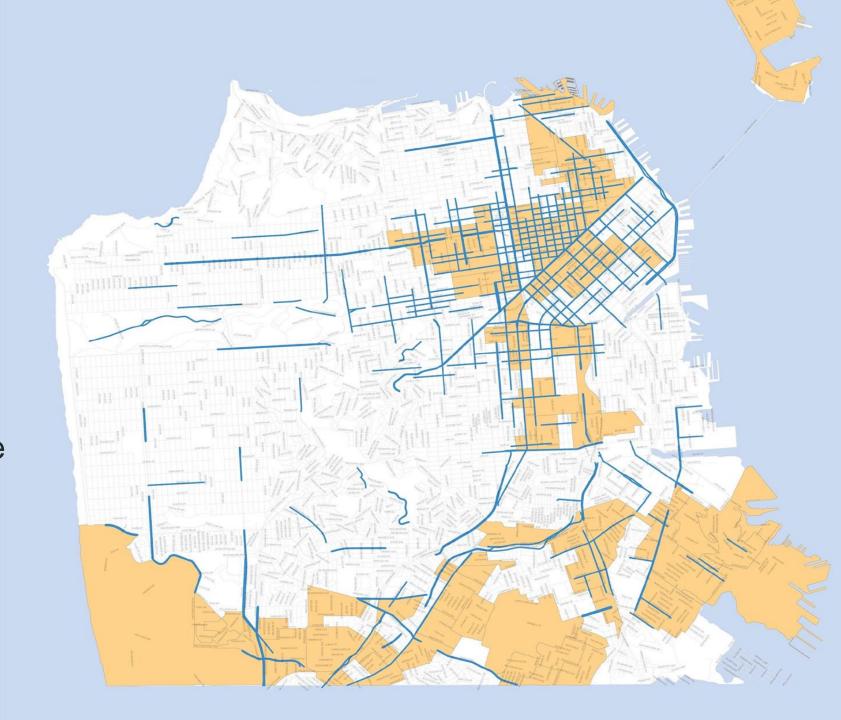
TRENDS: WE HAVE MUCH MORE WORK TO DO TO SAVE LIVES

■ People Killed While Walking ■ People Killed While Biking ■ People Killed in Vehicles

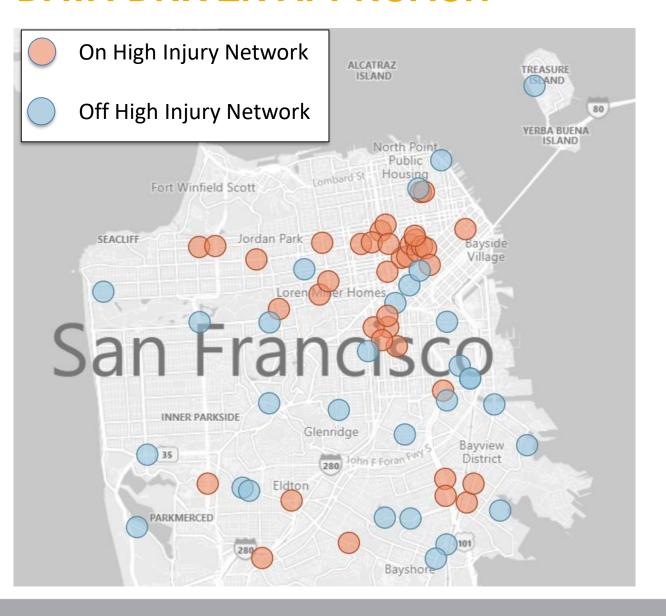


High Injury Network: A Predictive Tool for Targeted Actions

- 13% of City Streets
 account for 75% of severe and fatal injuries
- Half of the network in Communities of Concern – which include 1/3 of City Streets
- Developed based on both hospital data and police data



DATA-DRIVEN APPROACH

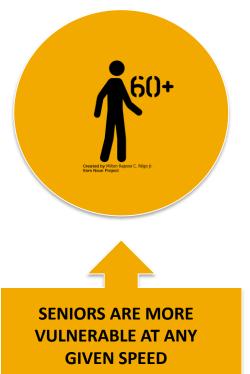


2018 – 2020 (September) Traffic Deaths

- 55% (N=39/71) of traffic fatalities occurred on the Vision Zero High Injury Network
- ~60% (N=43/71) of traffic fatalities occurred in a Community of Concern
- 31% (N=22/71) of traffic fatalities were of Seniors (aged 65+)
 - 41% (N=17/41) of pedestrian deaths were Seniors


FOCUSING ON SLOWER SPEEDS TO SAVE LIVES





Street Design Goals: Slow Speeds

Lane Reductions




Protected Intersections



Street Design Goals: Improve Visibility

Painted Safety Zones



Daylighting



Street Design Goals: Reduce Conflicts

Boarding Islands



Leading Pedestrian Intervals



Protected Bikeways



Bicycle Traffic Signals

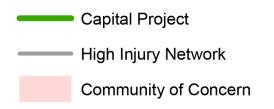


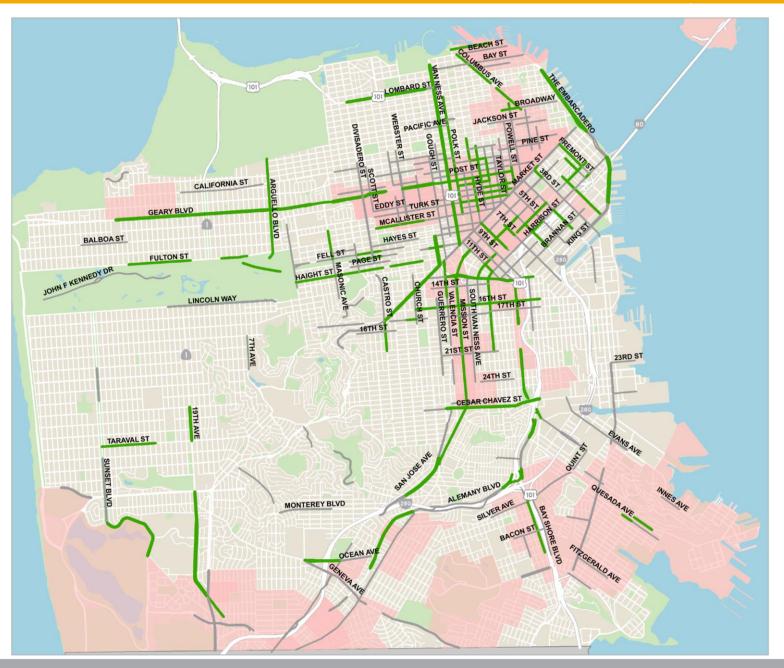
OUR APPROACH

EVOLVING APPROACH: CAPITAL PROJECTS


Major Capital Projects including:

- Van Ness
- Geary
- 2nd Street
- 6th Street





QUICK-BUILDS VS STREETSCAPE PROJECTS



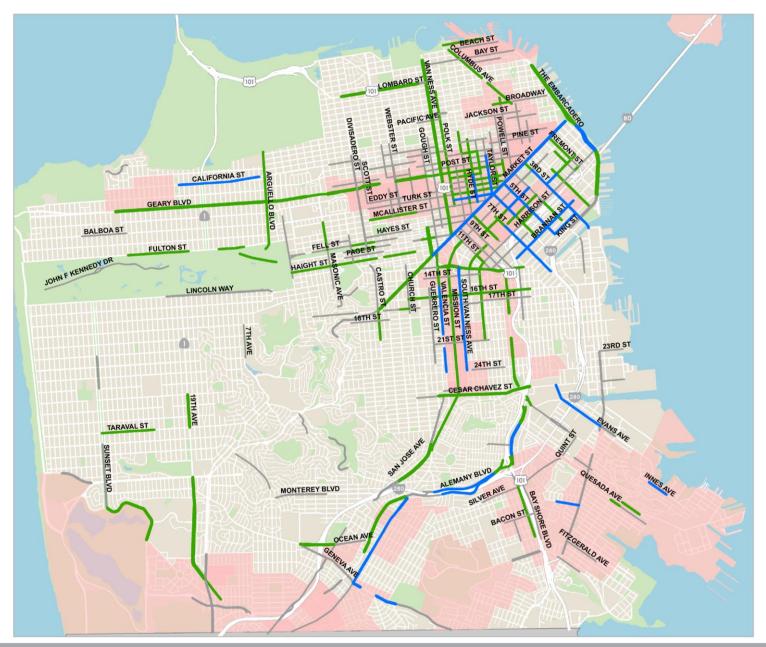






EVOLVING APPROACH:QUICK BUILDS





ADVANCING A QUICK BUILD PROGRAM

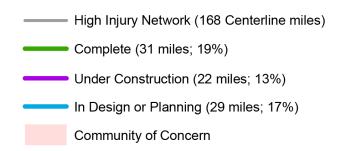
- **50+ Miles** of low-cost, quick & effective safety improvements
- \$20-30 million in investment over 5 years
- 1/10 of the cost of major capital projects

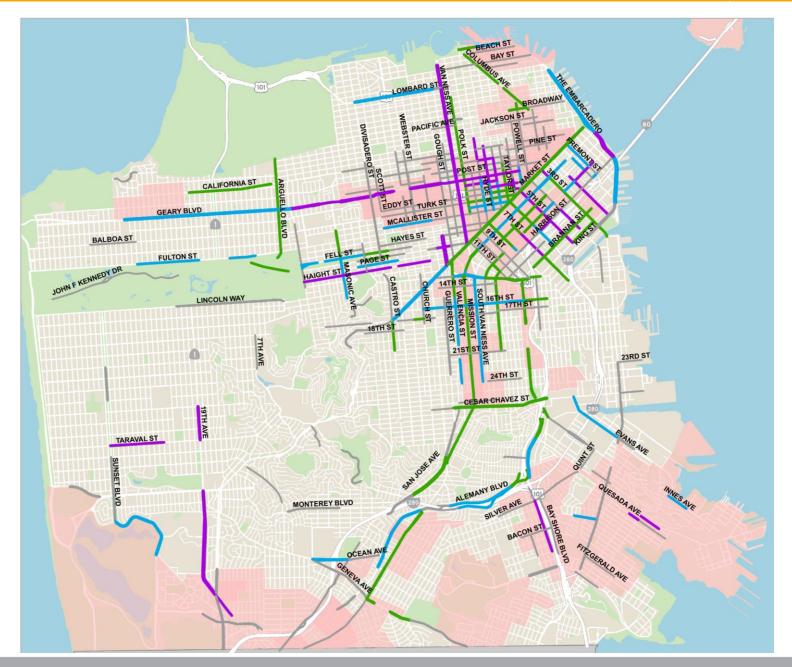




FOCUSED CORRIDOR WORK ON THE HIGH INJURY NETWORK

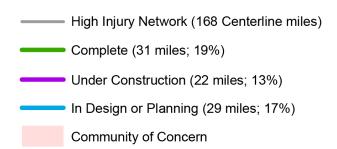
- **53 Miles** Complete or In Construction
- 29 Miles in Design or Planning

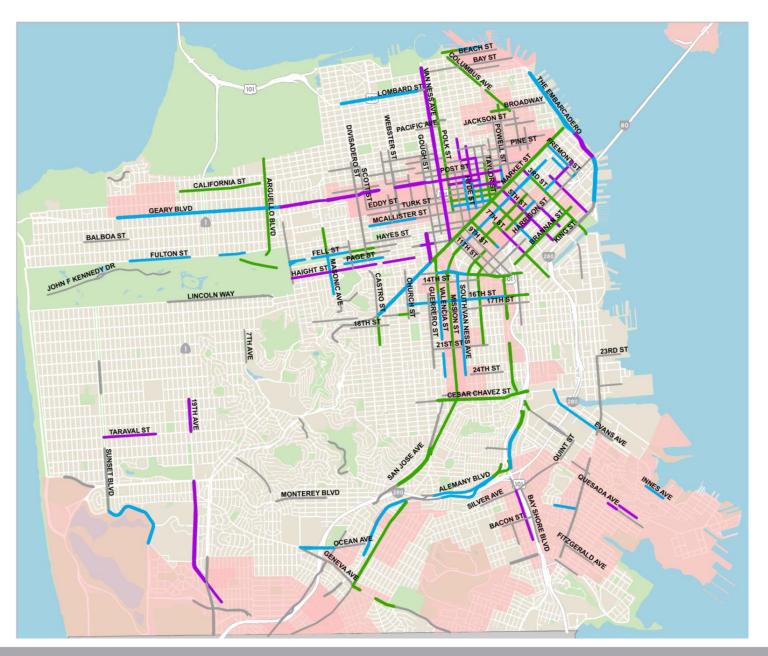




COMPLETING REMAINING PROJECTS ON THE HIGH INJURY NETWORK

- ~\$85 million for quick builds vs.
 - ~ \$1.7 billion for complete streets projects








PROGRAM HIGHLIGHTS

CITYWIDE DAYLIGHTING PROGRAM

~500 intersections completed within last year

Upcoming funding allocation for additional

\$500K



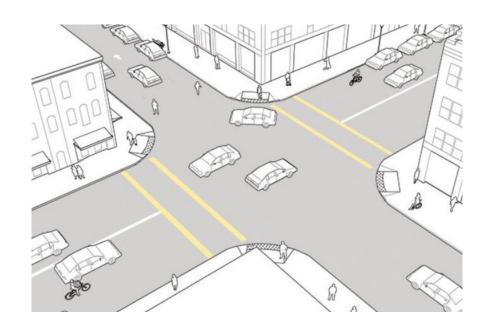


Planned Intersection Daylighting




PROGRAM HIGHLIGHTS

CONTINENTAL CROSSWALKS







PROGRAM HIGHLIGHTS

SIGNAL RETIMING

Walk Speed 3.0



65% completed on HIN

Leading Pedestrian Intervals



CROSSWALK HEAD STARTS:

Let people start to cross and be seen before cars enter the intersection.

SEÑAL DE CRUCE PEATONAL ADELANTADA: Permite a la gente cruzar y ser vista antes

路口之前, 讓過街 的行人進入駕車

PAGPAPAUNA SA MGA TAO SA TAWIRAN (CROSSWALK HEAD STARTS):

This street improvement brought to you by Vision Zero SF. #VisionZeroAtWork



70% completed on HIN

SAFE STREETS: UPCOMING PROGRAMMATIC WORK









20 MPH Speed Reduction No Turn On Red Senior Slow Zones High Injury Network Daylighting

Targeted Education and Outreach

Just 5 miles over the limit is twice as likely to kill.



sticktothelimitsf.org/Chinese






41% of pedestrian collisions occur in a crosswalk.

PEDESTRIANS HAVE RIGHT OF WAY.



SAFE PEOPLE: UPCOMING WORK





Left turns education campaign

Motorcycle Safety Campaign

WE KNOW WE NEED MORE

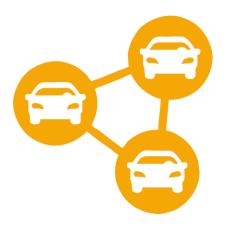
GETTING TO ZERO WILL REQUIRE MORE

TRANSFORMATIVE POLICIES









Automated Enforcement

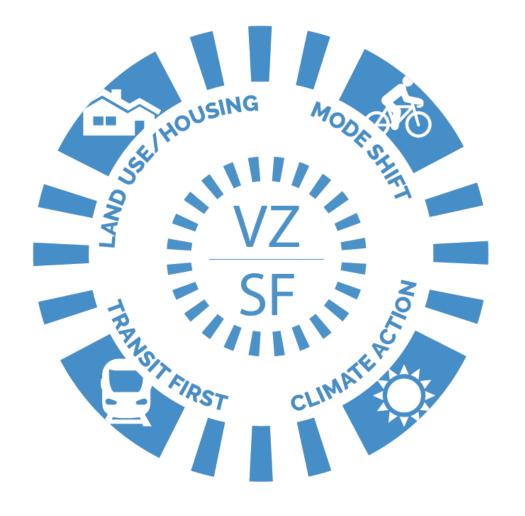
Pricing and Reducing Vehicle Miles Travelled

Urban Speed
Limit
Setting

Local Regulation
Of Transportation
Network
Companies

GETTING TO ZERO WILL REQUIRE MORE

COMPLEMENTARY GOALS








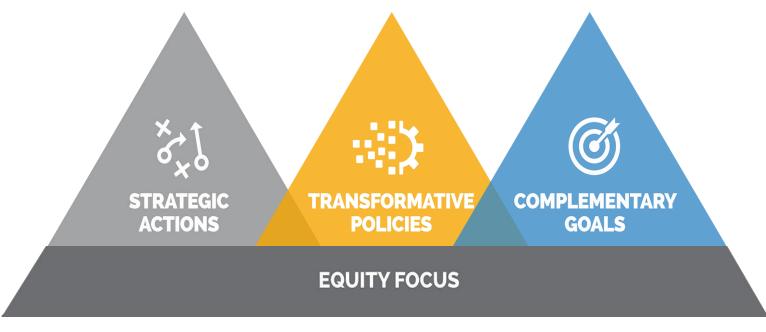






REVISITING THE ACTION STRATEGY





Early 2021 will revisit Action Strategy – updating our commitments & actions



Thank you!

VISIONZEROSF.ORG