

View of 617 Sanchez Street Looking East



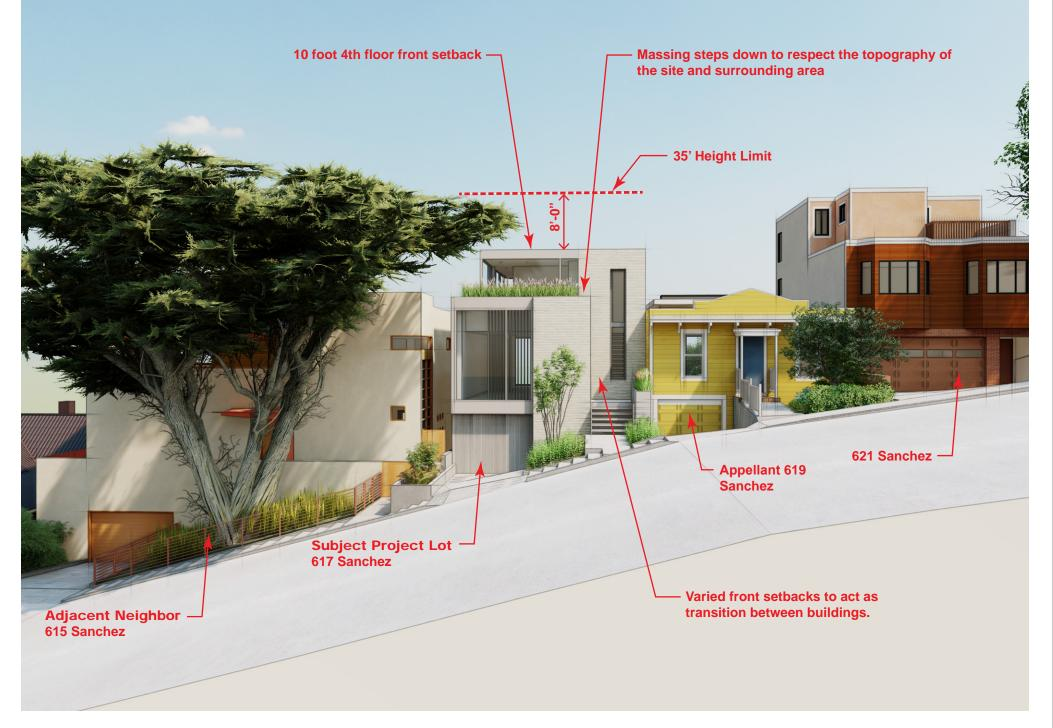
View of Opposite Side of 617 Sanchez Street Looking West



View of 617 Sanchez Street Looking East



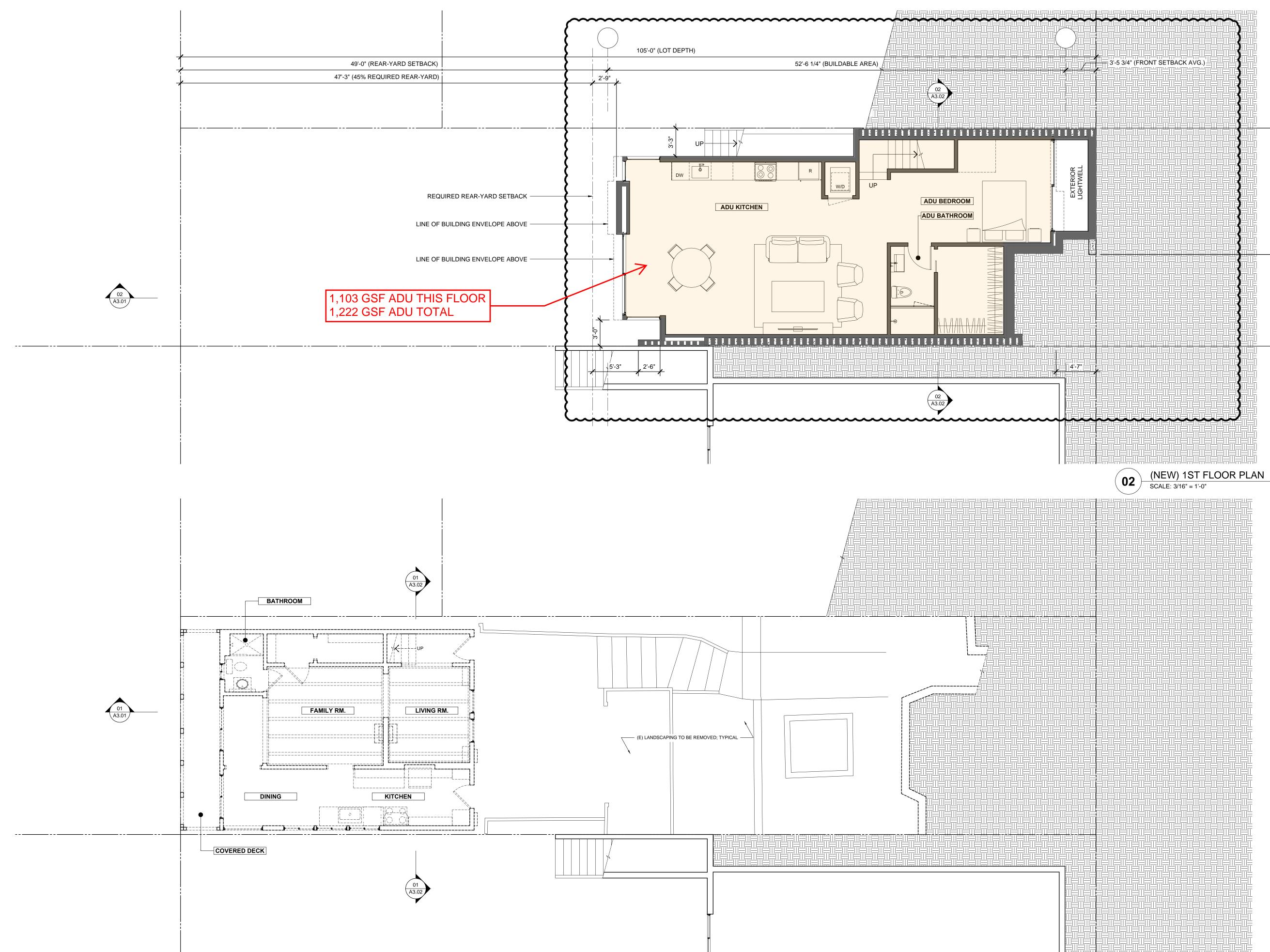
View of 617 Sanchez Street Looking West



Rendering of Front (West) Along Sanchez Street with Adjacent Properties



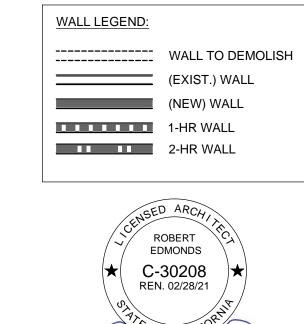
Rendering of Rear (East) with Adjacent Properties (Without Notch to be Added)



(EXISTING) 1ST FLOOR PLAN SCALE: 3/16" = 1'-0" (01)

NO:	DATE:	SUBMISSION:
01	01.05.19	PRE-APP MEETING
02	01.07.19	SITE PERMIT
03	07.22.19	NOPDR #1
04	01.23.20	PLANNING HEARING
05	10.28.20	ADU REVISION

EDMONDS + LEE ARCHITECTS, INC. 2601 Mission St., #503 San Francisco, CA 94110 T 415 . 285 . 1300 www.edmondslee.com





(02) (A3.01)

14'-6'

10'-6"

PROJECT: SANCHEZ STREET RESIDENCE 617 SANCHEZ STREET SAN FRANCISCO, CA 94114

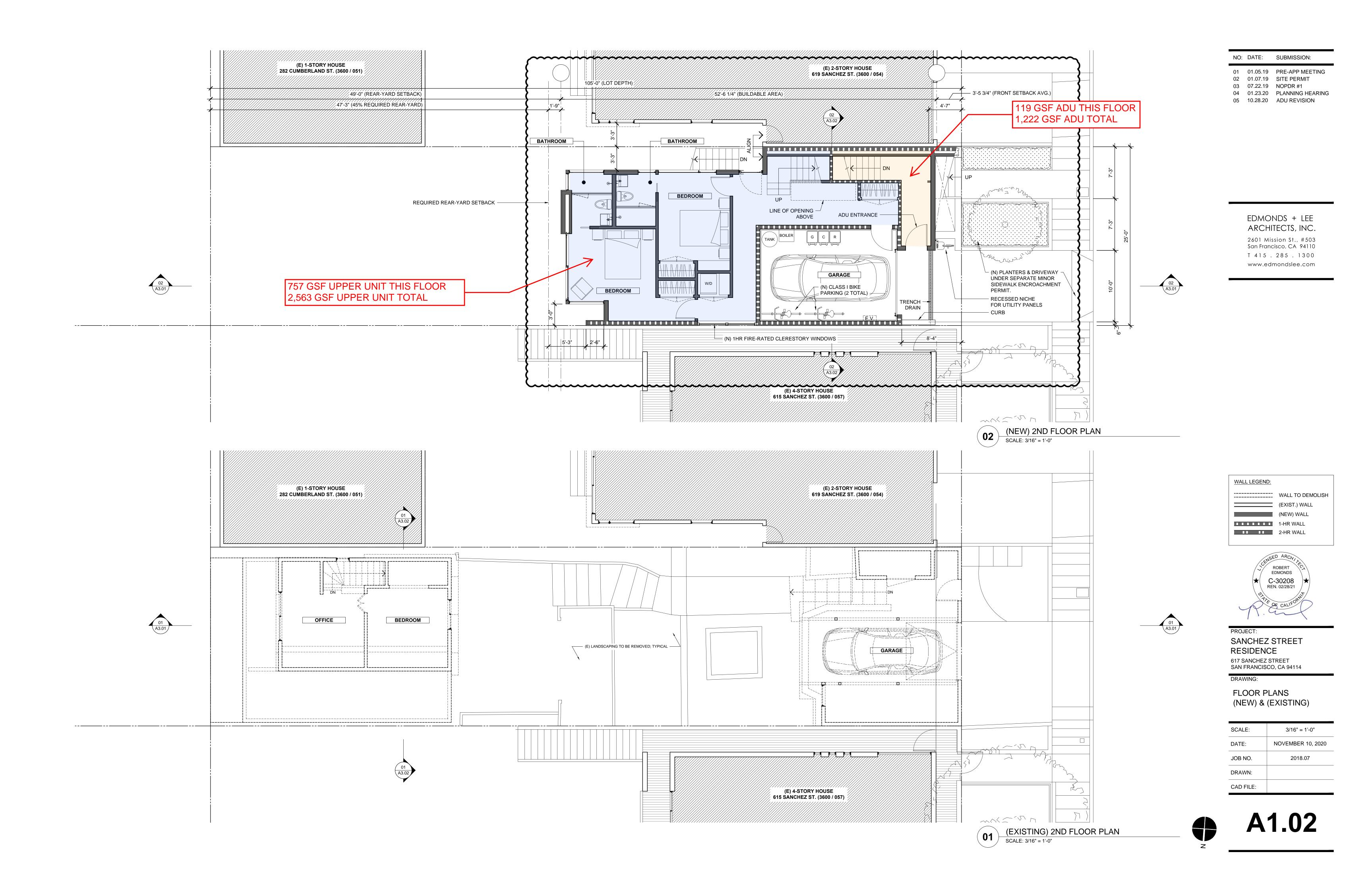
DRAWING:

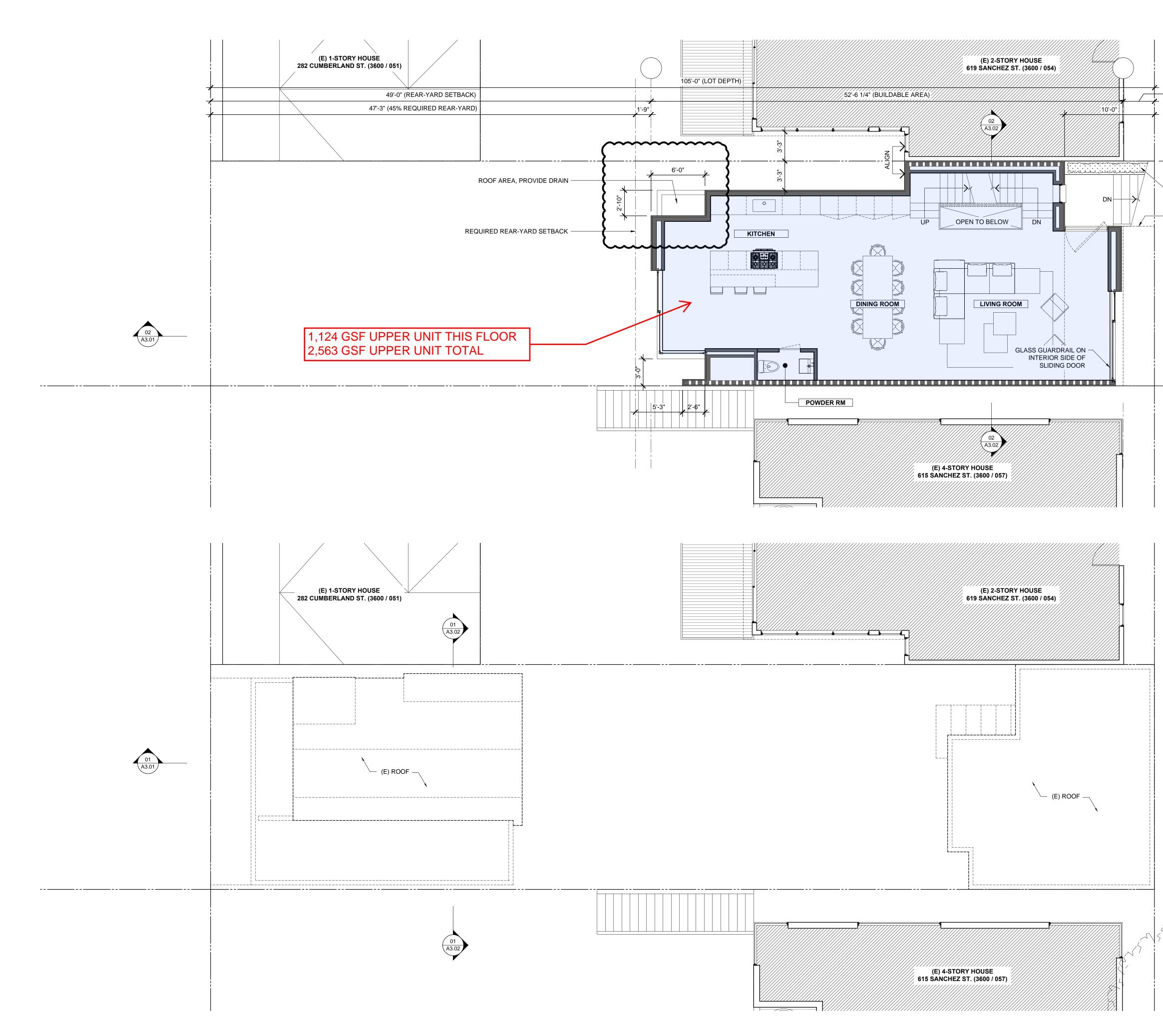
FLOOR PLANS (NEW) & (EXISTING)

SCALE:	3/16" = 1'-0"
DATE:	NOVEMBER 10, 2020
JOB NO.	2018.07
DRAWN:	
CAD FILE:	



A1.01





3'-5 3/4" (FRONT SETBACK AVG.)

- PLANTER WITHIN FRONT SETBACK. 12.4 SF REQ'D, 18 SF PROVIDED

FRONT SETBACK AREA PER PLANING SECTION 132(g) = 62 SF. 20% LANDSCAPING REQ'D = 12.4 SF

02 (NEW) 3RD FLOOR PLAN SCALE: 3/16" = 1'-0"

Land Le June

(EXISTING) ROOF PLAN SCALE: 3/16" = 1'-0"

NO:	DATE:	SUBMISSION:
01	01.05.19	PRE-APP MEETING
02	01.07.19	SITE PERMIT
03	07.22.19	NOPDR #1
04	01.23.20	PLANNING HEARING
05	10.28.20	ADU REVISION

EDMONDS + LEE ARCHITECTS, INC. 2601 Mission St., #503 San Francisco, CA 94110 T 415 . 285 . 1300 www.edmondslee.com

01 A3.01

02 (A3.01)

 WALL LEGEND:

 WALL TO DEMOLISH

 (EXIST.) WALL

 (NEW) WALL

 1-HR WALL

 2-HR WALL



PROJECT: SANCHEZ STREET RESIDENCE 617 SANCHEZ STREET SAN FRANCISCO, CA 94114

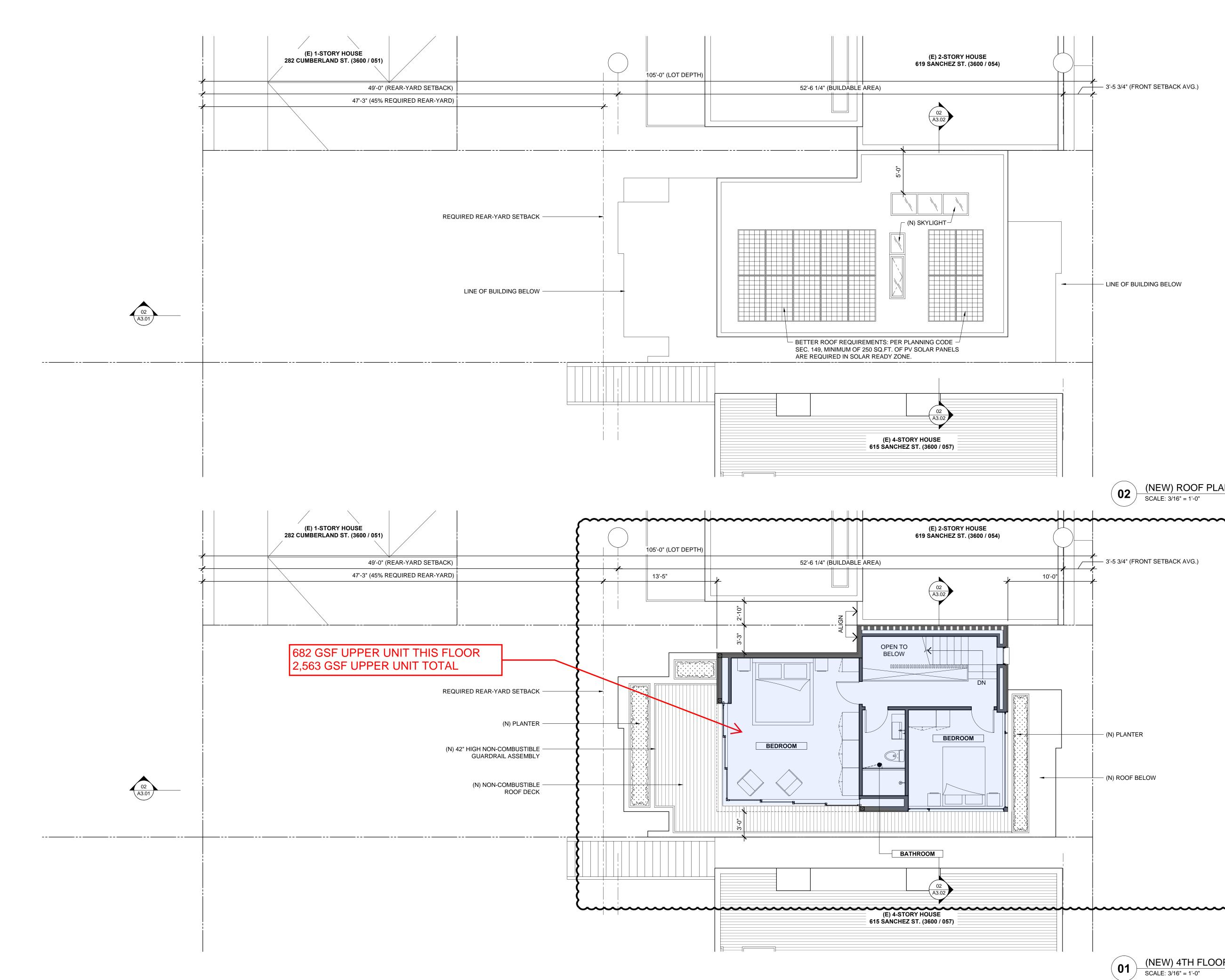
DRAWING:

FLOOR PLANS (NEW) & (EXISTING)

SCALE:	3/16" = 1'-0"
DATE:	NOVEMBER 10, 2020
JOB NO.	2018.07
DRAWN:	
CAD FILE:	

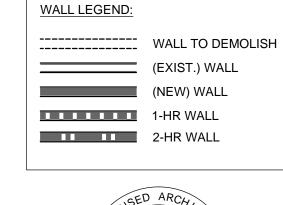






NO:	DATE:	SUBMISSION:
01	01.05.19	PRE-APP MEETING
02	01.07.19	SITE PERMIT
03	07.22.19	NOPDR #1
04	01.23.20	PLANNING HEARING
05	10.28.20	ADU REVISION

EDMONDS + LEE ARCHITECTS, INC. 2601 Mission St., #503 San Francisco, CA 94110 T 415 . 285 . 1300 www.edmondslee.com





PROJECT: SANCHEZ STREET RESIDENCE 617 SANCHEZ STREET SAN FRANCISCO, CA 94114

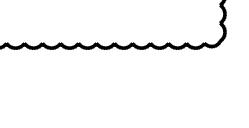
FLOOR PLANS (NEW)

DRAWING:

SCALE:	3/16" = 1'-0"
DATE:	NOVEMBER 10, 2020
JOB NO.	2018.07
DRAWN:	
CAD FILE:	







(NEW) 4TH FLOOR PLAN SCALE: 3/16" = 1'-0"





(02)

(NEW) ROOF PLAN SCALE: 3/16" = 1'-0"

— (N) PLANTER

— (N) ROOF BELOW

(01