San Francisco Human Services Agency: Investments, Clients, and Services in Lakeview/OMI

Trent Rhorer, Executive Director, Human Services Agency Shireen McSpadden, Executive Director, Department of Disability and Aging Service Ingrid Mezquita, Executive Director, Office of Early Care and Education

February 3, 2021



San Francisco Human Services Agency







-oundation



SAN FRANCISCO HUMAN SERVICES AGENCY

San Francisco Human Services Agency



3 Departments



2,500 Employees



60+ Community Services



Hundreds of Community
Partners



Serving 1 in 4 San Franciscans



Over \$1 Billion Budget



Department of Benefits and Family Support (BFS): Public Benefit Programs

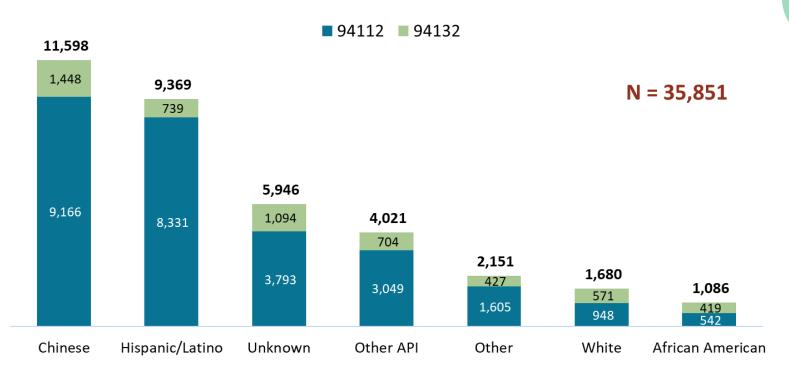
Data as of December 2020

- Almost 36,000 residents of the Lakeview and OMI receive one or more public benefits through BFS.
- 83% reside in the 94112 zip code (versus the 94132).
- Clients in these two zip codes represent 17% of all public benefit clients in San Francisco.

Program	94112 Clients	94132 Clients	Total
Medi-Cal	27,434	5,402	32,836
CalFresh	8,794	2,136	10,930
CalWORKs	576	161	737
CAAP	177	57	234
Any of Above	29,779	6,072	35,851



BFS Demographics: Public Benefits Recipients Across Four Main Programs (Medi-Cal, CalFresh, CalWORKs & CAAP)





BFS: Workforce Development - JobsNOW!

Between 2013 and 2020

- BFS placed over 700
 Lakeview/OMI residents in jobs,
 about 160 of which were
 unsubsidized
- BFS placed nearly 300 residents in 94112 and over 94132 residents in Public Service Trainee (City employment opportunities)

Type of Job/Wage Subsidy	94112	94132	Total
Career Pathways	6		6
Individualized Training			
Internship Program	22	11	33
On the Job Training	7	6	13
Public Service Trainee (subsidized City job)	292	109	401
Unsubsidized Job	119	39	158
Wage Subsidy (subsidized private market job)	90	35	125
TOTAL	536	200	736



BFS: Neighborhood Programs

Family Resource Centers

OMI Family Resource Center (CBO: Urban Services YMCA)

- Basic needs assistance, food pantry, parenting support, educational workshops, community and family events, service referrals
- Food pantry in-person; other services remote/hybrid, including:
 - Regular wellness checks
 - Distribution of COVID relief Give2SF-funded food relief cards
 - Delivery of emergency baby supplies for quarantined families
- 485 individuals served in FY 18-19

Excelsior Family Connections (CBO: Portola Family Connections)

- Same services as above
- 461 individuals served in FY 18-19



BFS: Neighborhood Programs & Expansion

CalFresh/Medi-Cal Enrollment Outstation

- At Catholic Charities OMI Senior Center on Beverly Street
 - Initiated to help SSI recipients enroll in CalFresh
 - Now, about 2,000 SSI recipients in 94112 are enrolled in CalFresh, and over 500 in 94132
 - Location determined based on analysis of community demographics and needs

Possible D11 HSA-BFS Satellite Office

- High concentration of public benefit enrollees in D11 (17% of Citywide)
- Need only growing
- Community residents cited food security and employment services as high priorities at Invest in Black Town Hall
- Exploring opening a BFS satellite office pre-pandemic; now want to partner with Supervisor's Office and the community to revisit interest



Office of Early Care and Education (OECE)

Overview of Investments and Services in Lakeview/OMI

- In FY 19/20, OECE invested about \$17M in 100 family child care homes and 18 child care centers in 94112 and 94132
- Most of the sites funded (78%) were family child care homes in 94112
- Nearly 2,000 children were served, two-thirds in 94112
- Assessing current capacity
- Committed to increasing access to serve more children and sites over the next 5 years



Office of Early Care and Education

Overview of Investments and Services in Lakeview/OMI

Fiscal Year 2019-2020	94112	94132	9	4112 + 94132
Total # of City-funded sites:	100	18		118
Centers	8	10		18
Family child care homes	92	8		100
Total # of children:	1274	638		1912
In centers	654	577		1231
In family child care homes	620	61		681
Total amount of City				
Investment:	\$ 13,729,103	\$ 3,211,595	\$	16,940,698
Centers	\$ 4,856,184	\$ 2,371,396	\$	7,227,581
Family child care homes	\$ 8,872,918	\$ 840,199	\$	9,713,117



Disability and Aging Services (DAS)

Data as of December 2020

- Residents of the Lakeview,
 Oceanview, Merced Heights, and
 Ingleside communities represent
 about 12% of our clients in In Home Supportive Services (IHSS)
 and our community partnerships
- Most DAS clients in Lakeview/OMI reside in 94112 (over 70%)

Program	94112 Clients	94132 Clients	Total
Community Partnerships	2,420	887	3,307
Meals and Groceries	1,666	537	2,203
Community Centers	874	451	1,325
IHSS	2,142	662	2,804



DAS Community Services in 94112 and 94132

Data as of December 2020

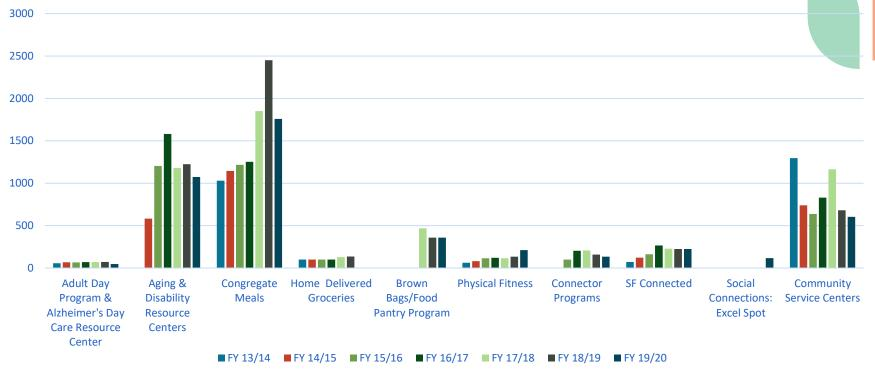
- Community Service Centers*
 - Recreational and educational activities
 - SF Connected computer labs
 - Communal dining
- Always Active physical fitness classes
- Adult Day and Alzheimer's Day Programs

- Aging & Disability Resource Center
- Community Connector neighborhood program
- Case management
- Food pantries and home-delivered meals and groceries
- Legal services

*OMI Senior Center, IT Bookman Community Center, Excelsior Community Center, YMCA Mission, YMCA Park Merced, YMCA Stonestown, CHAMPSS at Henry's Hunan



DAS Client Enrollment in Community Services by Year: 2013-2020





Expanded DAS Community Engagement & Investments in 94112 and 94132

- Commitment: Increase support of anchor organizations for the Black/African-American community in OMI
 - DAS funded IT Bookman to launch a new dinner service through a recent \$100,000 Board addback
 - DAS providing additional funding for IT Bookman and BHNC for culturally relevant groceries
- Commitment: Identify funds to allocate through a participatory process with community
 - DAS identified \$75K for this year and \$150K for each of the next 3
 years to be allocated through this community process



Expanded DAS Community Engagement & Investments in 94112 and 94132

- Commitment: Recruit homecare providers for IHSS from the Black/African-American residents in the OMI
 - Met with CBOs to discuss strategy
 - DAS to include a flyer in 1,600 home-delivered groceries, encouraging older adults and people with disabilities to motivate their family and friends to apply to be a home care provider
 - IHSS Public Authority is partnering with Family Connections (in 94112) and other CBOs to conduct virtual outreach and recruitment.



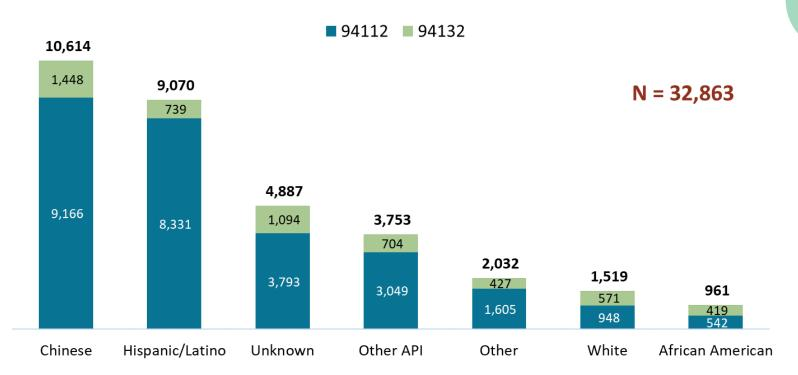
Thank you! Questions?



Additional Demographic Detail on HSA Clients in the Lakeview/OMI

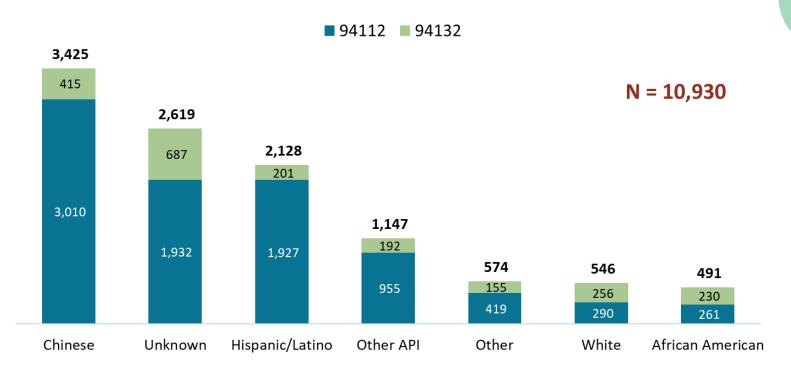


Medi-Cal Recipients



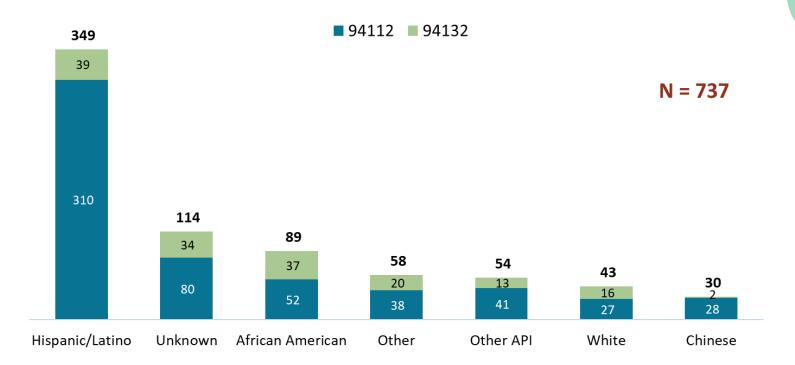


CalFresh Recipients



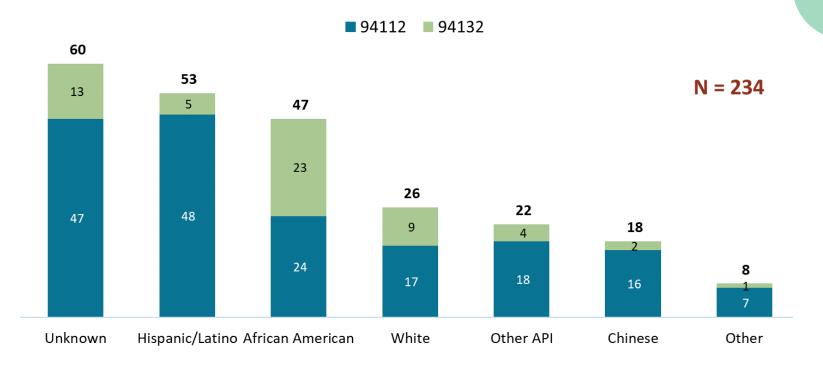


CalWORKs Recipients



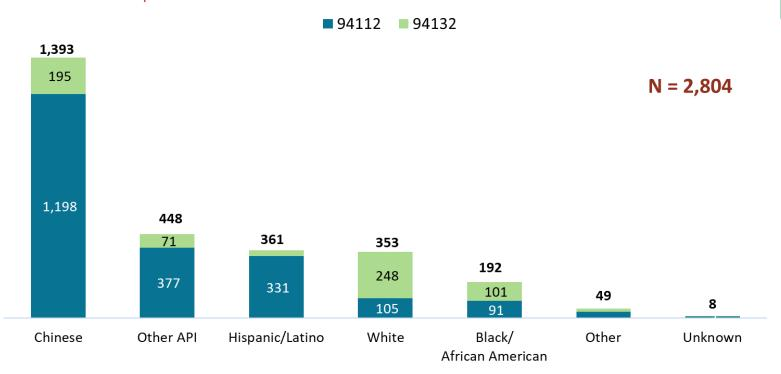


County Adult Assistance Programs (CAAP)



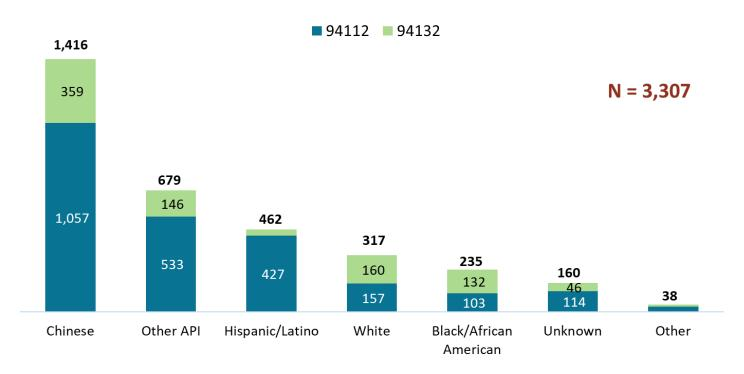


DAS: In-Home Supportive Services Clients





DAS: Office of Community Partnerships





Enrollment in DAS Community Services by Year

Program	FY 13/14	FY 14/15	FYI 15/16	FY 16/17	FY 17/18	FY 18/19	FY 19/20
Adult Day & Alzheimer's Day Care	57	67	66	69	69	71	47
Aging & Disability Resource Centers		583	1203	1581	1179	1225	1074
Community Service Centers	1295	739	637	830	1164	681	604
Congregate Meals	1029	1144	1216	1252	1851	2450	1759
Connector Programs	n/a	n/a	100	204	207	158	133
Groceries	n/a	n/a	n/a	n/a	468	358	358
Physical Fitness	61	80	115	120	114	133	211
SF Connected	72	123	161	265	228	225	225
Social Connections: Excel Spot	n/a	n/a	n/a	n/a	n/a	n/a	117

