

San Francisco Assisted Living Facility Capacity

Update from 2019 Long-Term Care Coordinating Council Report

Susie Smith, Deputy Director of Policy and Planning March 15, 2021





Background: 2019 Report

"Supporting Affordable Assisted Living in San Francisco"

2019 Assisted Living Facility Report

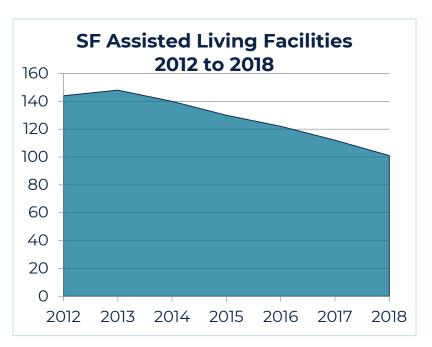
Background and Context

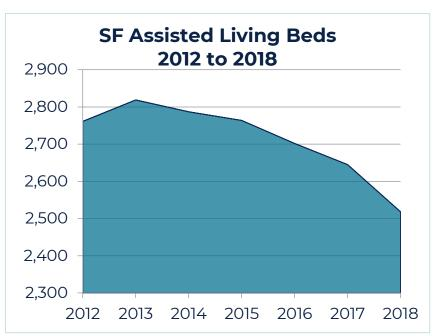
- Long-Term Care Coordinating Council (LTCCC) advises the Mayor and City on policy, planning, and service delivery issues for older adults and people with disabilities to promote an integrated and accessible long-term care system.
- Study prompted by concern that people in need of assisted living are unable to procure for a variety of reasons, particularly low-income individuals
- Report published in January 2019 with key findings and recommendations



San Francisco Assisted Living Capacity

Change Between 2012 and 2018



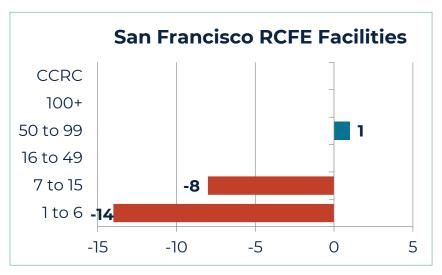


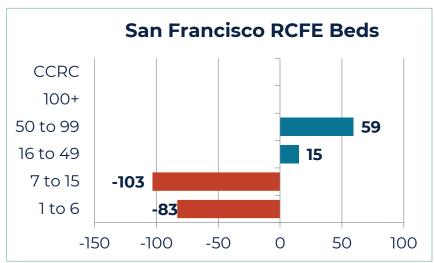
Source: CA Department of Social Services, August 2018



Residential Care Facilities for the Elderly

Change Between 2012 and 2018



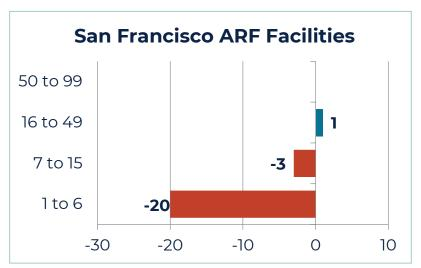


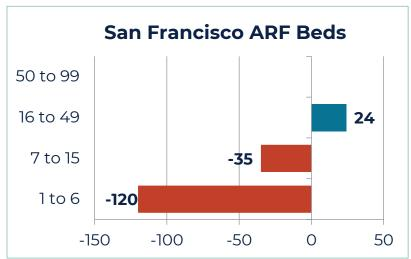
Source: CA Department of Social Services, August 2018



Adult Residential Facilities

Change Between 2012 and 2018





Source: CA Department of Social Services, August 2018





Updated Data on Assisted Living Capacity

2021 Trends

Current Capacity

San Francisco Assisted Living Facilities

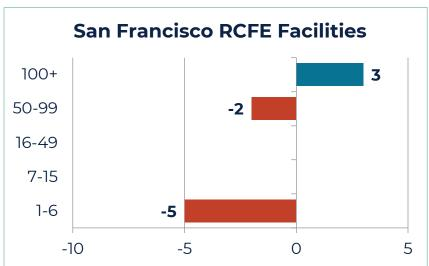
RCFE January 2021		
Size	Facilities	Beds
(# Beds)		
1-6	15	88
7-15	19	237
16-49	8	279
50-99	4	263
100+	9	1,442
Total	55	2,309

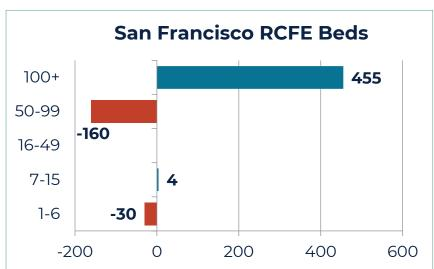
ARF January 2021		
Size	Facilities	Beds
(# Beds)		
1-6	24	142
7-15	7	80
16-49	6	161
50-99	1	55
100+	0	0
Total	38	438



Residential Care Facilities for the Elderly

Change Between 2018 and 2021



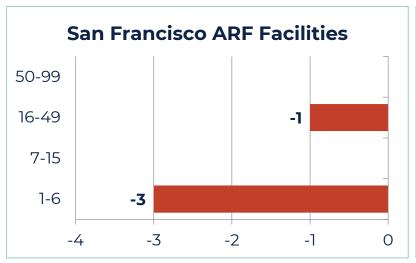


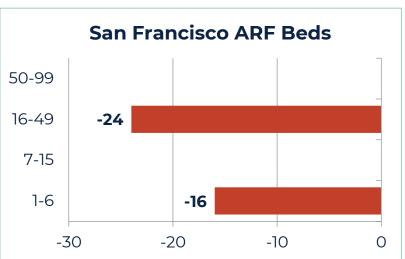
Source: CA Department of Social Services, January 2021



Adult Residential Facilities

Change Between 2018 and 2021





Source: CA Department of Social Services, January 2021







www.sfhsa.org