File No.	210370	Committee Item No1	
		Board Item No.	

# **COMMITTEE/BOARD OF SUPERVISORS**

AGENDA PACKET CONTENTS LIST

Committee:	Rules Committee	<b>Date</b> _April 19, 2021
	_	_
Cmte Boar  Cmte Boar  X X X X X X X X X X X X X X X X X X	Motion Resolution Ordinance Legislative Digest Budget and Legislative Analyst Rep Youth Commission Report Introduction Form Department/Agency Cover Letter and Memorandum of Understanding (McGrant Information Form Grant Budget Subcontract Budget Contract/Agreement Form 126 - Ethics Commission Award Letter Application Form 700	nd/or Report
X	Vacancy Notice Information Sheet	
OTHER	Public Correspondence  (Use back side if additional space is	s needed)
Completed b	by: Victor Young	<b>Date</b> <u>April 15, 2021</u> <b>Date</b>

Save Form Print Form



# Board of Supervisors City and County of San Francisco 1 Dr. Carlton B. Goodlett Place, Room 244 (415) 554-5184 FAX (415) 554-7714

Application for Boards, Commissions, Committees, & Task Forces							
Name of Board, Commission, Committee, or Task Force: Sunshine	Ordinance Task Force						
Seat # or Category (If applicable): Seat 4	District:						
Name: <u>Jaya Padmanabhan</u>							
	Zip: <u>94022</u>						
Occupation: Freelance Jou	ırnalist and Consultant						
Employer: Self							
Business Address: 13114 Maple Leaf Court, Los Altos Hills, CA	Zip: <u>94022</u>						
Business E-Mail: <u>jaya@ethnicmediaservices.org</u> Home E-Mail:							
Pursuant to Charter Section 4.101 (a)2, Boards and Committhe Charter must consist of electors (registered voters) of the San Francisco. For certain other bodies, the Board of Superesidency requirement.	he City and County of						
Check All That Apply:							
Registered voter in San Francisco: Yes  No If No, when County	e registered: <u>Santa Clara</u>						

Pursuant to Charter section 4.101 (a)1, please state how your qualifications represent the communities of interest, neighborhoods, and the diversity in ethnicity, race, age, sex, sexual orientation, gender identity, types of disabilities, and any other relevant demographic qualities of the City and County of San Francisco:

Resident of San Francisco Yes V No If No, place of residence: Los Altos Hills

If selected, I will be filling the task force seat reserved for a journalist from ethnic media. I am from and belong to ethnic media. I was the previous editor of India Currents, a 33-year-old publication, in the Bay Area, curating the Indian American story. I currently work as a consultant for a San Francisco-based non-profit Ethnic Media Services, helping with ethnic media briefings and training sessions, as well as writing and editing for ethnic media distribution.

# **Business and/or professional experience:**

For the last five years, I've been writing a column for The San Francisco Examiner commenting on issues relating to communities of color in San Francisco. Some of my recent columns have focused on increasing the census count in hard-to-count districts; highlighting the experiences of black children growing up in the city; commenting on the backlash against Asian Americans; profiling the Mongolian community; chronicling the influence of immigrants working in health care and calling attention to the Nigerian success story. Additionally, since early 2018, I've worked on ethnic media projects, including developing a peer-to-peer student messaging model on depression on California college campuses, leading a reporting project on California water management, and briefing ethnic media on immigrant rights.

## **Civic Activities:**

Since January 2020, I've been an active volunteer with Ethnic Media Services and the Office of Civic Engagement and Immigrant Affairs to increase the Census 2020 participation in San Francisco. (I waived my remuneration for the work I did from January 2020 to October 2020). I've conducted youth workshops across San Francisco, engaging students with the idea of the census and what it means for communities of color.

As part of the Writer's Grotto, a San Francisco-based consortium of professional writers, I conduct free journalism workshops for writers of color. The most recent one was held on October 18<sup>th</sup> with 22 local participants.

22 local partic	•	TOT WITE 13 OF COLOT. 1	The most recent	one was neid on ode	oci io with
Have you attende	ed any meetir	gs of the Board/Commi	ssion to which you	u wish appointment?	Yes No No
	efore any a	ppointment can be i		before the RULES ( tions must be receiv	
<b>Date:</b> November	· 5, 2020 <b>A</b>	oplicant's Signatu	re: (required)	Jaya Padmanabhan	
		-		(Manually sign or type you NOTE: By typing your con hereby consenting to use of	plete name, you are
		ation will be retaine ents, become public		Once Completed, th	is form, including
FOR OFFICE US Appointed to Sea	-	Term Expires:	Date	Seat was Vacated:	



**OFFICERS** 

President Ben Trefny

Vice President Joe Fitzgerald Rodriguez

> Treasurer Liz Enochs

BOARD MEMBERS

Rebecca Bowe

L.A. Chung

Liz Wagner

Carl T. Hall

Lila LaHood

Valerie Bush

Luis Felipe Godinez

Meaghan Mitchell

Ida Mojadad

**Troy Williams** 

Alexis Terrazas

Anita Varma

November 6, 2020

San Francisco Board of Supervisors Rules Committee Honorable Hillary Ronen Honorable Gordon Mar Honorable Catherine Stefani City Hall, Room 244 1 Dr. Carlton B. Goodlett Place San Francisco, CA 94102

# **RE: Nominating Jaya Padmanabhan to the Sunshine Ordinance Task Force**

Dear Supervisors,

The Society of Professional Journalists, Northern California Chapter ("SPJ NorCal") is pleased to nominate Jaya Padmanabhan for appointment to Seat 4 on the City's Sunshine Ordinance Task Force.

Section 67.30(a) of the Sunshine Ordinance reserves a voting seat on the SOTF for a journalist nominated by SPJ NorCal whose work serves ethnic communities. The law stipulates that all SOTF members must "have experience and/or demonstrated interest in the issues of citizen access and participation in local government."

Ms. Padmanabhan writes the biweekly "In Brown Type" column in the San Francisco Examiner, opining on issues affecting San Francisco's ethnic, immigrant and refugee communities. She is Director of Programs at Ethnic Media Services, a new San Francisco-based nonprofit led by former New America Media founder Sandy Close, which seeks to invigorate the ethnic media sector with editorial expertise and business advice. Through this role, Ms. Padmanabhan coordinated with the City of San Francisco to increase ethnic and youth participation in the U.S. census, and recently led a group of journalists from ethnic media to report on California's water management. Ms. Padmanabhan is the former editor-in-chief of India Currents, a Bay Area-based media outlet covering the Indian diaspora in the United States; she emigrated from India to California more than 30 years ago.

Ms. Padmanabhan's diligence for detail and passion for government transparency and civic life makes her an excellent candidate for the Sunshine Ordinance Task Force. We strongly urge you to consider her candidacy and to forward her nomination to the full Board as expeditiously as possible.

Thank you for your time and attention to this matter.

Sincerely,

Christine Peek, SPJ NorCal Freedom of Information Committee co-chair Lauren Smiley, SPJ NorCal Freedom of Information Committee co-chair



# STATEMENT OF ECONOMIC INTERESTS COVER PAGE

Date Initial Filing Received
Filing Official Use Only

Please type or print in ink.

COVER PAGE
A PUBLIC DOCUMENT

NAME OF FILER (L	AST)	(FIRST)			(MIDDLE)
1. Office, Age	ency, or Court				
Agency Name	(Do not use acronyms)				_
Division, Board	d, Department, District, if applicable		Your Positio	n	
► If filing for	multiple positions, list below or on an attachi	ment. (Do not use	e acronyms)		
Agency:			Position:		
2. Jurisdiction	on of Office (Check at least one box)				
State				etired Judge, Pro Tem Jud Jurisdiction)	dge, or Court Commissioner
Multi-Coun	nty		County of		
			Other		
3. Type of S	statement (Check at least one box)				
	The period covered is January 1, 2019, through December 31, 2019.	ough	Leaving	Office: Date Left(Check one	
-or-	The period covered is/	, through		period covered is January ng office.	1, 2019, through the date of
Assumin	g Office: Date assumed//			period covered is/. ate of leaving office.	, through
Candidat	e: Date of Election	and office sought,	if different than Par	rt 1:	
	Summary (must complete) > s attached	Total number	of pages includ	ding this cover pag	re:
Sched	lule A-1 - Investments – schedule attached		Schedule C - Inc	ome, Loans, & Business	Positions – schedule attached
	lule A-2 - Investments - schedule attached			ome – Gifts – schedule a	
Sched	lule B - Real Property – schedule attached		Schedule E - Inco	ome – Gifts – Travel Pay	ments - schedule attached
-or- Nor	<b>1e -</b> No reportable interests on any s	schedule			
5. Verification	n				
MAILING ADDRE (Business or Age	SS STREET ncy Address Recommended - Public Document)	CITY		STATE	ZIP CODE
DAYTIME TELEP	PHONE NUMBER		EMAIL ADDRESS		
1.6	II managa kila dilika mana kina mana kila di kila kila kila kila kila kila kila kil	word there	l	and to the best Cold	unicaliza the information of the t
	Il reasonable diligence in preparing this stater any attached schedules is true and complete				wiedge the information contained
I certify unde	er penalty of perjury under the laws of the	State of Californ	nia that the foregoi	ing is true and correct.	
Date Signed		S	ignature	Jaya Padmanabhan	
- <b>3</b> /	(month, day, year)	-		File the originally signed paper state	ment with your filing official.)

This document was exported from Numbers. Each table was converted to an Excel worksheet. All other objects on each Numbers sheet were placed on separate worksheets. Please be aware that formula calculations may differ in Excel.

Numbers Sheet Name	Numbers Table Name	Excel Worksheet Name
Schedule A-1		
	Table 1	Schedule A-1
Schedule B		
	Table 1	Schedule B
Schedule C		
	Table 1	Schedule C

	SCHEDULE A-1				700					
	Investments			CALIFORNIA FOR						
	Stocks, Bonds, and Other I	nterests		Name	o commission					
	(Ownership Interest is Less Th		Jaya Padmana	bhan						
	Do not attach brokerage or financial s									
<blue> is a required field</blue>										
NAME OF BUSINESS ENTITY	GENERAL DESCRIPTION OF THIS BUSINESS ACTIVITY	FAIR MARKET VALUE (Select from drop down list)	NATURE OF INVESTMENT (Select from drop down list. If "other," describe)	(mm/d	E, LIST DATE d/2019) DISPOSED					
3M COMPANY (MMM)	consumer goods	\$10,001 - \$100,000	Stock							
ABBOTT LABORATORIES	pharmaceuticals	\$2,000 - \$10,000	Stock							
ABBVIE INC COM ACCENTURE	pharmaceuticals consulting services	\$2,000 - \$10,000 \$2,000 - \$10,000	Stock Stock							
ADOBE INC	Software	\$10,001 - \$100,000	Stock							
ADVANCED ENERGY	technology	\$2,000 - \$10,000	Stock							
ADVANCED MICRODEVICES	technology	\$2,000 - \$10,000	Stock							
AFLAC INCORPORATED	insurance	\$2,000 - \$10,000	Stock							
ALASKA AIR	airline	\$2,000 - \$10,000	Stock							
ALLSTATE CORP ALNYLAM PHARMACEUTICALS INC	insurance pharmaceuticals	\$2,000 - \$10,000 \$2,000 - \$10,000	Stock Stock	1				-		+
ALPHABET INC	technology	\$10,001 - \$100,000	Stock							
AMAZON INC AMERICAN EXPRESS	E-tailer	\$100,001 - \$1,000,000	Stock							
	travel and credit card	\$2,000 - \$10,000 \$2,000 - \$10,000	Stock Stock				-			
AMERICAN TOWER REIT COM AMERIPRISE FINANCIAL INC	real estate investment insurance	\$2,000 - \$10,000	Stock							-
AMGEN INC	pharmaceuticals	\$2,000 - \$10,000	Stock							
ANTHEM INC	insurance	\$2,000 - \$10,000	Stock							-
ARCHER DANIELS MIDLAND	technology	\$10,001 - \$100,000 \$2,000 - \$10,000	Stock Stock				-			-
AT&T INC	Food processing and commodities trading telecommunications	\$2,000 - \$10,000	Stock							
AUTOZONE INC	automotive parts and accessories	\$2,000 - \$10,000	Stock							
BALL CORP	aluminum packaging	\$2,000 - \$10,000	Stock							
BAXTER INTERNATIONAL BECTON DICKINSON	medical products medical technology	\$2,000 - \$10,000 \$2,000 - \$10,000	Stock Stock							
BERKSHIRE HATHAWAY	conglomerate: insurance. real estate. energy	\$10,001 - \$100,000	Stock							
BIOGEN INC	pharmaceuticals	\$2,000 - \$10,000	Stock							
BRISTOL MEYERS BROADCOM	pharmaceuticals technology	\$2,000 - \$10,000 \$10,001 - \$100,000	Stock Stock	-			-			<del></del>
CAPITAL ONE FINANCIAL	credit card	\$2,000 - \$10,000	Stock							
CARRIER GLOBAL	HVAC	\$2,000 - \$10,000	Stock							
CATERPILLAR INC	construction and mining equipment	\$2,000 - \$10,000	Stock							-
CHARLES RIVER LABS CHEVRON	research energy	\$2,000 - \$10,000 \$2,000 - \$10,000	Stock Stock							
CINTAS CORP	corporate identity uniforms	\$2,000 - \$10,000	Stock							
CISCOSYS INC	technoloav	\$10,001 - \$100,000	Stock							
CITRIX SYSTEMS INC	technology	\$2,000 - \$10,000 \$2,000 - \$10,000	Stock Stock	-			-			<del></del>
COCA COLA CO COGNIZANT TECH SOLUTIONS	beverage	\$2,000 - \$10,000	Stock							-
COMCAST	telecommunications	\$10,001 - \$100,000	Stock							
COSTCO WHOLESALE	warehouse	\$10,001 - \$100,000	Stock							<u> </u>
CREDIT ACCEPTANCE CORP	finance communications infrastructure	\$2,000 - \$10,000 \$2,000 - \$10,000	Stock Stock					-		+
CVS HEALTH CORP	retailer	\$2,000 - \$10,000	Stock							
DANAHER CORP	science and technology innovator	\$10,001 - \$100,000	Stock							
DARDEN RESTAURANTS	restaurants	\$2,000 - \$10,000 \$2,000 - \$10,000	Stock Stock							-
DEERE & CO DEXCOM INC	agricultural, construction and forestry healthcare	\$2,000 - \$10,000	Stock							-
DOMINION ENERGY	Power and energy	\$2,000 - \$10,000	Stock							
EDWARD LIFESCIENCES	medical technology	\$2,000 - \$10,000	Stock							
EQUIFAX EACEROOK INC	technology	\$2,000 - \$10,000 \$10,001 - \$100,000	Stock Stock	+			-	-	-	+
FACEBOOK INC FEDEX CORP	technology shipping	\$2,000 - \$10,000	Stock					<u> </u>		
FIDELITY NATIONAL	finance	\$2,000 - \$10,000	Stock							
FORTINET	technology	\$10,001 - \$100,000	Stock	-			-	-		
GARMIN LTD GENERAL DYNAMICS CORP	GPS navigation aerospace and defense	\$2,000 - \$10,000 \$2,000 - \$10,000	Stock Stock	+			-	-	-	+
GENUINE PARTS CO	automotive parts and accessories	\$2,000 - \$10,000	Stock							
GILEAD SCIENCE	medical research and technology	\$2,000 - \$10,000	Stock							
HERSHEY CO	chocolates and snacks	\$2,000 - \$10,000	Stock				-	-		
HOME DEPOT HONEYWELL INTERNATIONAL	hardware store conglomerate: aerospace, building technology,	\$2,000 - \$10,000 \$2,000 - \$10,000	Stock Stock	+			-	-		+
HUBBELL INC	electrical and electronic products	\$2,000 - \$10,000	Stock							
INTEL CORP	technology	\$2,000 - \$10,000	Stock	ļ			<u> </u>	<u> </u>		<del></del>
INTUIT INC	business and financial consulting	\$2,000 - \$10,000	Stock			ļ		<u> </u>		

	1	An ann Air ann	10: 1							
INTUITIVE SURGICAL INC	robotic surgery	\$2,000 - \$10,000	Stock							
IONIS PHARMACEUTICAL INC	pharmaceuticals	\$2,000 - \$10,000	Stock							
JOHNSON & JOHNSON	health care products	\$10,001 - \$100,000	Stock							
JP MORGAN CHASE & CO	financial holding	\$10,001 - \$100,000	Stock							
KILROY REALTY CORP	real estate investment	\$2,000 - \$10,000	Stock							
LAMAR ADVERTISING CO	outdoor advertising	\$2,000 - \$10,000	Stock	ĺ		ĺ				
LEIDOS HOLDINGS		\$2,000 - \$10,000	Stock							
LENDING TREE INC	scientific, engineering and information tech.	\$2,000 - \$10,000	Stock							
	comparison shop for home loans	\$2,000 - \$10,000	Stock							
LINCOLN ELEC HOLDINGS INC										
LOWES COMPANIES INC	home improvement	\$2,000 - \$10,000	Stock							
M&T BANK CORP	commercial banking and investment services	\$2,000 - \$10,000	Stock							
MARKEL CORP	insurance	\$2,000 - \$10,000	Stock							
MARSH AND MCLENNAN COS	consulting services	\$2,000 - \$10,000	Stock							
MASTERCARD	payment solutions	\$2,000 - \$10,000	Stock							
MCDONALDS	restaurants	\$2,000 - \$10,000	Stock							
MCKESSON CORP		\$2,000 - \$10,000	Stock							
	pharmaceuticals	\$2,000 - \$10,000	Stock							
MEDTRONIC PLC SHS	medical technology									
MERCK & CO INC	pharmaceuticals	\$2,000 - \$10,000	Stock							
MERCURY SYSTEMS INC	technology	\$2,000 - \$10,000	Stock							
MICRON TECH INC	computer memory producer	\$2,000 - \$10,000	Stock							
MICROSOFT CORP	technology	\$10,001 - \$100,000	Stock							_
MONOLITHIC PWR SYSTEMS	power management solutions	\$2,000 - \$10,000	Stock							
NETFLIX INC	entertainment service	\$10,001 - \$100,000	Stock							
NIKE INC	shoes	\$2,000 - \$10,000	Stock	i e		i e				
NORDSON CP		\$2,000 - \$10,000	Stock							
	adhesives	\$2,000 - \$10,000	Stock		-		-		-	
NORFOLK SOUTHERN CORP	industrial products transporter		****	-						
NORTHROP GRUMMAN CP	global security	\$2,000 - \$10,000	Stock							
NRG ENERGY INC	Power and energy	\$2,000 - \$10,000	Stock							
NVIDIA CORP	technology	\$2,000 - \$10,000	Stock							
ORACLE CORP	technoloav	\$2,000 - \$10,000	Stock							
PAYPAL HOLDINGS INC	technology	\$10,001 - \$100,000	Stock							
PEPSICO INC	beverages and snacks	\$2,000 - \$10,000	Stock							
PFIZER INC	pharmaceutical research	\$2.000 - \$10.000	Stock							
		\$2,000 - \$10,000	Stock							
PHILIP MORRIS INTL INC	tobacco and cigarettes	\$10,001 - \$100,000								
PROCTOR & GAMBLE	consumer packaged goods		Stock							
PUBLIC STORAGE	self storage	\$2,000 - \$10,000	Stock							
QUALCOMM INC	technology	\$10,001 - \$100,000	Stock							
RAYTHEON TECHNOLOGIES	defense and cybersecurity	\$2,000 - \$10,000	Stock							
RESMED INC	medical equipment	\$2,000 - \$10,000	Stock							
REVANCE THERAPEUTICS INC		\$2,000 - \$10,000	Stock							
ROYAL CARIBBEAN CRUISES	travel	\$2,000 - \$10,000	Stock	ĺ		ĺ				
SALESFORCE INC	technology	\$2,000 - \$10,000	Stock							
STRYKER CORP	medical technology	\$2,000 - \$10,000	Stock							
T-MOBILE US INC	wireless communications services	\$2,000 - \$10,000	Stock							
TESLA INC		\$10,001 - \$100,000	Stock							
	electric vehicles			-	-	-	-		-	
TEXAS INSTRUMENTS	technology	\$2,000 - \$10,000	Stock							
THERMOFISHER SCIENTIFIC	scientific instrumentation	\$10,001 - \$100,000	Stock							_
TJXCOS INC	apparel and home fashion	\$2,000 - \$10,000	Stock							
					-		-		-	
TOLL BROTHERS	luxury home builder	\$2,000 - \$10,000	Stock							
TRADE DESK INC	digital advertising platform	\$2,000 - \$10,000	Stock							_
USBANCORP COM	financial services holding	\$2,000 - \$10,000	Stock							
		\$2,000 - \$10,000	Stock		-		-		-	
UNITED THERAPEUTICS CORP										
UNITED HEALTH GROUP INC	Health insurance carrier	\$10,001 - \$100,000	Stock							
VERIZON COMMUNICATIONS	technology and communications	\$10,001 - \$100,000	Stock							
VERTEX PHARMACEUTICALS		\$2,000 - \$10,000	Stock		-		-		-	
	pharmaceuticals									
VISA INC	global payments technology	\$10,001 - \$100,000	Stock							
WALMART INC	retailer	\$2,000 - \$10,000	Stock							
		\$10,001 - \$100,000	Stock		-		-		-	
WALT DISNEY CO HOLDINGS	conglomerate: entertainment									
ZOOM VIDEO	technology and communications	\$2,000 - \$10,000	Stock							
XCEL ENERGY INC	energy	\$2,000 - \$10,000	Stock							
					-		-		-	
YUM BRANDS	Pizza company	\$2,000 - \$10,000	Stock							
ZIMMER BIOMET HOLDINGS	medical device	\$2,000 - \$10,000	Stock							
ZOETIS INC	animal health	\$2,000 - \$10,000	Stock							
===::0:::0		\$2,000 - \$10,000	Stock	-		-				
		φ2,000 - φ10,000	SIUGK							

						SCHEDULE	В		CALIFOR	NIA FORM	70
						Real			FAIR POLITICA	L PRACTICES CO	OMMISSION
						Rental			Name		
									Jaya Padm	nanabhan	
<blue> is a re</blue>	quired field						*You are not require institutions made in available to membe	the lender's re	egular course	e of busines	s on terms
Select from drop down	list						Personal loans and business must be d	loans receive	d not in a len		
eal Property Disclosu	re						Lender Disclosure				
STREET ADDRESS OR PRECISE LOCATION AND CITY	FAIR MARKET VALUE*	LIST DATE ACQUIRED OR DISPOSED (mm/dd/2018)	A or D	NATURE OF INTEREST* (if "other," describe)	IF RENTAL PROPERTY, LIST GROSS INCOME RECEIVED*	SOURCE OF RENTAL INCOME OF \$10,000 OR MORE	NAME AND ADDRESS	BUSINESS ACTIVITY, IF ANY	INTEREST RATE (%)	TERM (Mos/Yrs)	HIGHEST BALANCE
0 Rausch Street, SF	Over \$1,000,000	6/1/2015		Ownership/Deed	\$1,001-						
		-									
		-									
		-									
		-									
		-									
		-									
		+	-								
		+									
		-									
		+									
		+									
		1									
		1									
		1									
		1									
		1									

					SCHEDULE C				CALIFOR	NIA FORM 700
				Incom	ne, Loans, & Bu	siness			FAIR POLITICAL	PRACTICES COMMISSION
					Positions				Name	
				(Other tha	n Gifts and Travel	Payments)			Jaya Padm	anabhan
<blue> is a re</blue>					created as part of a	retail installmen	t or credit c	ard transa	ction, made	tions, or any indebtednes in the lender's regular ut regard to your official
* Select from drop d	own list				course of business on terms available to members of the public without regard to your official status. Personal loans and loans received not in a lender's regular course of business must disclosed as follows:					
1. Income Received					2. Loans Received or	Outstanding				
NAME AND ADDRESS OF SOURCE	ACTIVITY, IF ANY		RECEIVED*	CONSIDERATION FOR WHICH INCOME WAS RECEIVED* (if "other," describe)	NAME AND ADDRESS OF LENDER** (Business Address Acceptable) AND GUARANTOR, IF ANY	BUSINESS ACTIVITY, IF ANY	HIGHEST BALANCE*	INTEREST RATE (%)	TERM (Mos/Yrs)	SECURITY FOR LOAN REAL PROPERTY ADDRESS/OTHER INFORMATION*
Ethnic Media Services	Non-profit advocacy to enable ethnic media sustain	Programs	\$10,001- \$100,000	Salary						
San Francisco Examiner	Newspaper	Columnist	\$1,001- \$10,000	Salary						


From: Richard Knee

To: Ronen, Hillary; Stefani, Catherine (BOS); Mar, Gordon (BOS)

Cc: Young, Victor (BOS); jaya.padmanabhan@gmail.com; Peskin, Aaron (BOS); Hepner, Lee (BOS)

Subject: Sunshine Ordinance Task Force appointment Date: Friday, December 4, 2020 1:15:58 AM

Importance: High

This message is from outside the City email system. Do not open links or attachments from untrusted

Board of Supervisors Rules Committee Honorable Hillary Ronen, Chair Honorable Catherine Stefani Honorable Gordon Mar

Re: Nomination of Jaya Padmanabhan to Sunshine Ordinance Task Force seat: Strongly support

During a lengthy interview with the Freedom of Information Committee of the Society of Professional Journalists' Northern California Chapter ("SPJ NorCal"), of which I am a member, Jaya Padmanabhan impressed me as someone knowledgeable on sunshine law, passionate about government transparency, and of pleasant demeanor and temperament well suited for dealing with the tension that at times surfaces during Task Force proceedings. Moreover, filling the seat for which she is nominated is extremely important, given the Task Force's depleted membership.

Also, Supervisor Aaron Peskin and his legislative aide Lee Hepner deserve thanks for leading the way in enabling SPJ NorCal to succeed New America Media as nominator for the seat for which Ms. Padmanabhan is applying.

Sincerely,
Richard Knee
Former Sunshine Ordinance Task Force member and chair

Cc: Victor Young, Clerk of the Rules Committee; Jaya Padmanabhan; Supervisor

Aaron Peskin; Lee Hepner Bcc: Other interested persons



Virus-free. www.avast.com



# Board of Supervisors City and County of San Francisco 1 Dr. Carlton B. Goodlett Place, Room 244 (415) 554-5184 FAX (415) 554-5163

# **Application for Boards, Commissions, Committees, & Task Forces** SUNSHINE ORDINANCE TASK FOF Name of Board, Commission, Committee, or Task Force: 6 (currently), 7, 8, 9 OR 10 Seat # or Category (If applicable): District: BRUCE WOLFE Name: 94117 Zip: Chief Information Officer/Social Worker Occupation: 415-456-5692 Alcohol Justice \_\_\_\_\_ Employer: \_\_\_\_\_ Work Phone: \_ 24 Belvedere St 94901 Business Address: \_\_\_\_\_ Zip: \_\_\_\_\_ Business E-Mail: \_\_\_\_\_ Home E-Mail: \_\_\_\_\_ Pursuant to Charter, Section 4.101(a)(2), Boards and Commissions established by the Charter must consist of electors (registered voters) of the City and County of San Francisco. For certain other bodies, the Board of Supervisors can waive the residency requirement. Check All That Apply: Resident of San Francisco: Yes ■ No □ If No, place of residence:

Pursuant to Charter, Section 4.101(a)(1), please state how your qualifications represent the communities of interest, neighborhoods, and the diversity in ethnicity, race, age, sex, sexual orientation, gender identity, types of disabilities, and any other relevant demographic qualities of the City and County of San Francisco:

Registered Voter in San Francisco: Yes ■ No □ If No, where registered:

Current Chair and Member of SOTF. I work for a consumer advocacy organization that works with access to public documents on local, state and federal levels. I am also a person with a disability. My occupation in the technology field lends added value to this position in bringing expertise and understanding to the SOTF and also ability to review city applications to assure compliance with the Sunshine Ordinance. My interest, knowledge, experience and focus on open government dates back to 1993 here in San Francisco and prior in New York.


Business and/or professional experience:	
Please see cover letter and resumen/CV attached.	
Civic Activities:  Please see cover letter and resumen/CV attached.	
Have you attended any meetings of the Board/Commission to which you wish appointment?	Yes ■ No □
Appointments confirmed by the Board of Supervisors require an appearance b Committee. Once your application is received, the Rules Committee Clerk will a hearing is scheduled. (Please submit your application 10 days before the sc	contact you when
Date: 06/01/2020 Applicant's Signature: (required)    Comparison of the property of the proper	complete name, you are
<u>Please Note</u> : Your application will be retained for one year. Once completed, all attachments, become public record.	this form, including
FOR OFFICE USE ONLY: Appointed to Seat #: Date Seat was Vacated:	

# CALIFORNIA FORM 700 FAIR POLITICAL PRACTICES COMMISSION A PUBLIC DOCUMENT

# STATEMENT OF ECONOMIC INTERESTS COVER PAGE

Please type or print in ink.

NAME OF FILER (LAST)	(FIRST)			(MIDDLE)			
Wolfe	Bruce	<del>)</del>		М			
1. Office, Agency	, or Court						
Agency Name (Do Sunshine Ordin	not use acronyms) nance Task Force						
Division, Board, Dep	partment, District, if applicable	Your Positi	ion				
► If filing for multip	▶ If filing for multiple positions, list below or on an attachment. (Do not use acronyms)						
Agency:		Position: _					
2. Jurisdiction o	f Office (Check at least one box)						
State		☐ Judge or	Court Commissioner (State San Francisco of	,			
	rancisco						
Oity of							
3. Type of Stater	ment (Check at least one box)						
	eriod covered is January 1, 2017, through mber 31, 2017.	Leaving (Check	Office: Date Left/. one)				
The p	period covered is/, the mber 31, 2017.	10ugii	period covered is January ing office.	1, 2017, through the date of			
☐ Assuming Office	ce: Date assumed/		period covered is/_ date of leaving office.	/, through			
Candidate: Da	ate of Election and office	sought, if different than Pa	art 1:				
4. Schedule Sun Schedules at		umber of pages inclu	uding this cover page	e:			
<ul><li>☐ Schedule A</li><li>☐ Schedule A</li></ul>	-1 - Investments – schedule attached -2 - Investments – schedule attached - Real Property – schedule attached	- schedule attached Schedule D - Income - Gifts - schedule attached					
<b>⋈ None</b> - No	reportable interests on any schedule						
5. Verification							
MAILING ADDRESS (Business or Agency Add	ress Recommended - Public Document)	CITY	STATE	ZIP CODE			
		San Francisco    E-MAIL ADDRESS	CA	94117			
	tement I ha		and to the hest of my know	yladge the information contained			
tement. I have reviewed this statement and to the best of my knowledge the information contained herein and in any attached schedules is true and complete. I acknowledge this is a public document.							
I certify under pen	I certify under penalty of perjury under the laws of the State of California that the foregoing is true and correct.						
04/1a	8/2018	Signature					
	(month, day, year)	<u> </u>	(File the originally signed statement	with your filing official.)			



06/01/2020

Rules Committee - SF Board of Supervisors 1 Dr. Carlton B. Goodlett Place San Francisco, CA 94102-4689

# Dear Chair Hillary Ronen and Supervisors

Thank you for the opportunity, once again, of your consideration for re-appointment to the Sunshine Ordinance Task Force. I desire reappointment to Seat #6 which I am applying for unless you see fit to appoint me to another such as #7, 8, 9 or 10 of which I am eligible, too.

My history here is well known and my complete resume is attached to the application. I enjoy the work and service to the citizens and residents of San Francisco in this way of helping to ensure open government. While fully employed, I am able to fulfill my duties on the SOTF due to flexibility in my schedule. As our world is ever changing there is still much to do, much to streamline, much to build on. I am committed to SOTF's efficacy and continued success as I know you are, too.


There is a lot I bring to this body in experience, expertise and history to add to the collective brain trust. For instance, as an IT professional, with the changing environment of technology comes new and innovative ways to deliver services that I have been participant in for some time. As the city's new technology systems come online, more efficiency of compliance of Sunshine will be apparent thus reducing time in fulfilling the public's requests. This is for certain. As a social worker, martial arts instructor, governance advisor and computing trainer, I bring ample methods of instructional delivery to help bolster training in Sunshine where it's needed.

There is much to be done in increasing the efficiency of the Sunshine Ordinance Task Force process and its charge. Over the past two years, much progress has been made to bring inefficiencies into order and, if it be your pleasure, I plan on continuing this work in conjunction with various connected city offices to continue that trend towards fruition. For instance, the advent of the Digital Services Team allows SOTF to collaborate to ensure that all city/county departments and agencies have as much public information available on their website to the public as possible reducing staff time. In addition, the excitement of the adoption of the NextRequest platform. Some other areas of ongoing work are increased training to struggling departments; streamlined the hearing process to reduce time spent by all parties; resolving concerns about compliance at the administrative level before becoming official complaints; ensuring administration of the SOTF functions are adequately supported so that it can perform efficiently. These are all just a smattering of areas that I continue to be helpful with along with your support.

Once again, I appreciate the opportunity to serve once again, and will work deliberately and more closely with you and the city family to help ensure that, both, we maintain the integrity of open government and deliver it to the people of the City and County of San Francisco.

Yours Truly,

Bruce M. Wolfe, M.S.W.



#### **RESUME**

#### HIGHLIGHTS

- Experienced & learned in CA government & nonprofit open meetings, public records and higher education laws
- Experience and learned in disability policy and regulations
- Experienced & learned in budgets and budgeting
- Information Technology Professional
- Social Worker
- Experienced in organizational governance. Revised many organizational constitutions, bylaws, policies, rules & other governing documents including proposed legislation for local and state legislatures. Co-wrote several legislative bills including AB1857- Gloria Romero Open Meetings Act of 2000
- Over twenty-five years' management experience emphasizing a collaborative yet decisive style as a team player, board member and in board dynamics.
- Adept at building productive relationships to further the organization's goals.
- Persuasive skills, both written and verbal.
- Specific focus on personal leadership and program development.
- Excellent nonprofit policy and legislative skills.

### DEVELOPMENT / MOTIVATION WHILE SERVING ON BOARDS & BODIES

- Increases participation in representation and administration decisionmaking
- Assists in identifying interests and concerns, and finds innovative ways to implement them.
- Increases motivation for participation and public speaking.
- Able to write persuasive letters and documents, frequently influencing decision makers.
- Helps members develop leadership skills and motivation to carry out their concerns without substantial reproach.

# **BUSINESS & EMPLOYMENT**

2007-present Chief Information, Security & Technology Officer (CISTO) and Social Worker Alcohol Justice – The Industry Watchdog (formerly, The Marin Institute), San Rafael, CA

# **EXPERIENCE**

2018-present Policy Committee California Community Land Trust Network

2016-present President SF Community Land Trust

History: 2003-2010, 2012-2014 Board member

2016-present Treasurer Care Association

2010-present President DogPAC of SF

2009-2011 Treasurer Harvey Milk LGBT Democratic Club PAC

2016-present Vice-President Haight Ashbury Neighborhood Council

History: 1996-present Board and general member

2016-present Chair SF Sunshine Ordinance Task Force

History: 2005-2012 Vice-Chair and Member

2008-2010 President GreenCampaigns, a division of Vcampaign, Inc

**2004-present Co-Founder/-Coordinator SF Clean Energy Advocates** 

2004-present Co-Founder/-Coordinator PublicNet-SF

2005-2018 Member Sierra Club – SF Group and Bay Area Chapter

2006-2008 SF Ambassador Voters Injured At Work (VIAW)

**2006-2008 Steering Committee Member SF Coalition for Transit Justice** 

2004-2006 Council Member SF Department of Health -

Eastern Neighborhoods Community Health Impact Assessment (ENCHIA)

Community representative/advocate on housing issues from SF Community Land Trust

# 2004-2008 Committee member (appointed by SFUSD Commissioner Eric Mar)

Prop H (Ammiano) – SFUSD School Enrichment Fund Advisory Committee to Board of Education To review programs and services as outlined in Prop H, and make recommendations to the Board of Education

# 2004 Senior Campaign Staffer

# Ross Mirkarimi for Supervisor, San Francisco

Managed facilities, technology, organizational infrastructure

Notable: Managed telecommunications and computer network, provided organizational infrastructure support, campaign team, promotional fulfillment.

# January-July, 2004 Financial Manager

# SF Student Community Housing Organization (SFSCHO)

Managed finances and budget

Notable: Put org back in financial stability

# 2004-2006 Founding Member

**Progressive Voter Project (PVP)** 

# 2003, August-December Senior Campaign Volunteer

Matt Gonzalez for Mayor, San Francisco

#### 2001-2004 Chair/member

# **Learning Support Services Coalition - San Francisco**

Board development, policy creation and strategy planning

Notable: Concerns with school social workers, psychologists, counselors and nurses in San Francisco Unified School District

-Led successful campaign to increase staff rolls of School Social Workers and Nurses in SF Unified School District through the passage of Prop H (Sup. Ammiano, 2004)

# 2001-2010 Education & Training Team Coordinator

# National Association of Social Workers (NASW)-CA Chapter; Social Action/Social Justice Council

Provide educational and training plans and processes

Notable: Design and facilitate annual Social Action Workshop conference for over 300 participants

# **2000-2002 Intern** (required for college coursework)

# Assemblywoman Carole Migden

Case mgmt., field work, policy analysis

Notable: Helped countless constituents; co-brokered funding for CALLES Anti-Gang/Violence Prevention Program; gave presentations on behalf of the Assemblywoman.

# 2000-2003 Steering committee member

# **Education In Action (EIA)**

Fundraising and community organizing

# 1999-2001 Worker Representative

CA Department of Industrial Relations, Commission on Health & Safety and Worker's Compensation (CHSWC) Advisory Committee

## **1999-2000 Intern** (required for college coursework)

# Roma Guy, MSW, Supervisor, Bay Area Homelessness Program (BAHP), S.F., CA

Case manager and disability coordinator

# **1998-2000 Intern** (required for college coursework)

# Tenant/Owner Development Corp (TODCO), S.F., CA

Notable: Created computerized map of housing inventory in the South of market district of S.F.

#### 1994-2000 Peer counselor/Presenter

East Bay RSI Support Group, Oakland, CA

## 1994-2000 Community advocate

WORKSAFE! Representing workplace safety and workers' compensation policy

## 1993-1997 Advisor and creative consultant

# Health Arts Wellness Services, Berkeley, CA

Notable: Development of The Desktop Vacation<sup>tm</sup>, on-site ergonomic preventative health and safety programs for business, and Stress Warning Radar<sup>tm</sup>.

# 1993-1997 Consultant and producer/director

### Vision Arts Video/Media Research Associates, S.F., CA

Notable: Consultant for video productions of educational videos of Chinese internal health & martial arts.

# 1991-present Health Educator/Instructor

# Integral Ch'uan Institute, Berkeley, CA

Instructor for the martial and health art of Ch'i Kung(Qigong), T'ai Chi Ch'uan(taijiquan) & other Chinese Internal Arts; general operations of school; develop & manage website and arrange international touring circuit.

# 1992-97 National Executive Secretary, Chinese Martial Arts Program & Level 1 Judge Amateur Athletic Union (AAU), Orlando, FL

# 1991-92 Assemblyline trainer and supervisor, End-of-line technician

#### **Audible Illusions**

All provisions from ground-up assembly through delivery of esoteric, electronic audio components and speakers.

# 1990-91 Trail guide, wrangler, ranch hand

# Holidays On Horseback, Descanso, CA

Performed all duties of ranch management including dispatching and care of over forty horses and other farm animals.

#### 1986-90 Owner

# Counter Theft/Clandestine Enterprises, Mamaroneck/Harrison, NY

Sales, Service and Installation of professional-grade wireless/wired security products, telephone and data systems, closed-circuit video, Audio and cable systems, trained complete staff including motivational management and ergonomic health & safety.

### 1981-87 Owner

# BG's Autosound/Westchester Autophonics, Ltd., White Plains, NY

Duties: Sales service, Installation of custom, esoteric car audio systems, burglar alarms and accessories, trained complete staff including motivational management and workplace/ergonomic health & safety.

# 1994-1998 Peace Officer of the State of New York, Supervisor/Agent

# Yonkers' Society for the Prevention of Cruelty to Children (SPCC), Yonkers, NY

Duties: Sworn supervisor/agent for NY state chartered nonprofit agency in the investigation and protection of child abuse & neglect victims.

## 1983-85 Partner & Talent Manager

# IMMP Media productions, Ltd., Hartsdale/New York, NY

Duties: Oversight on business operations, provided contacts, Public Relations, and consulted & advised talent agents.

#### 1981-1990 Instructor/Student

# Red Lion T'ai Chi Ch'uan School, Dobbs Ferry, NY

Duties: Instructed others in the nature, study & practice of T=ai Chi as a health preventative maintenance program, philosophy and martial art. Learned the art of teaching and assessing student's needs

# 1976-82 Sound reinforcement engineer, technician, operator and stage hand Pragmatech Sound Corp., New Rochelle/Bronx, NY

Duties: All facets of business & operations on-the-road.

# **EDUCATION ACTIVITY, STUDENT GOVERNMENT & CAMPUS POSITIONS**

# San Francisco State University, S.F., CA

### 1999-2000 President

# Associated Students of San Francisco State University, Inc. (ASISFSU), SF, CA

Notable: developed campus shared governance program for student participation; Prevented student fee increase; Organized students on campus policies on sweatshops; Co-wrote Gloria Romero Open Meetings Act of 2000; Organized students on housing & homelessness issues; CFA Teach-in speaker

# 1998-99, 2001-2002 College of Health & Human Services Representative & Chief Justice/Parliamentarian

# Associated Students of San Francisco State University, Inc. (ASISFSU), SF, CA

Notable: Developed book loan program; Organized students on prison industrial complex; Organized students on athletics issues; Revise bylaws & policies; Organized students on housing & homelessness issues; Organized students on disability issues; CFA Teach-in speaker

# 2002-2003 Vice-President of External Affairs

# Associated Students of San Francisco State University, Inc. (ASISFSU), SF, CA & CA State Student Association (CSSA) Legislative Affairs Officer & Chair

Notable: Brought accountability to organization; Carried legislation to Capitol; Coordinated with Legislative Affairs Director on legislation & lobbying efforts; Wrote legislation & policies; Oversaw Lobby Corps officer & clinic; Oversaw CHESS

#### 1998-2003 Shared Governance

# Associated Students of San Francisco State University, Inc. (ASISFSU), SF, CA

CSU: CalState Chancellor's Advisory Cmte. On Services To Students With Disabilities.

SFSU: Student affairs cmte., Advisory Cmte. On Students, Faculty & Staff with Disabilities, College of Extended Learning Dean Search Cmte., Student/Campus Fee Advisory Cmte., Human Relations Advisory Cmte., Academic Senate, Franciscan Shops, Inc. Board of Directors

# City College of San Francisco (CCSF), S.F., CA

# Notable: Taught the nature of stress management and preventative health care in the workplace.

1995-2000 Instructor for Faculty/staff Flex Days; Featured guest speaker for Concert & Lecture series; Instructor for various classes (volunteer)

# City College of San Francisco (CCSF), S.F.,CA

# 1997-98 Executive Vice-president/Vice-president of Administration

**Associated Students of CCSF** (student activity)

# 1996-97 Director of Technology

**Associated Students of CCSF** (student activity)

### 1996-98 Campus Representative

California State Assn. of Community Colleges (CALSACC) (student activity)

# 1996-98 Campus Representative

# **United States Student Assn. (student activity)**

Notable: Work on Dream Act with Senator Paul Wellstone

#### 1996-97 Intern

# **High tech Center for Disabled People at CCSF**

Assist and aide users in the use of computers, software and stress management.

# 1995-98 Member/Organizer

# **Political Action Coalition at CCSF**

Notable: No on Props 209, 187; Yes on Props 221, 227

## 1995-1998 Created T'ai Chi club

## 1995-1997 Member

- -Disabled Students Club
- -Shared Governance at CCSF
- College Advisory Council, Teaching & Learning Technology Roundtable, Academic Policies Cmte., Computer Policies cmte., Campus Arts Cmte.

# **EDUCATION**

# San Francisco State University (SFSU), S.F., CA

School of Social Work

Graduated: Bachelor's in Social Work (B.S.W.), 2000 Post-Graduate: Master's in Social Work (M.S.W.), 2004

# City College of San Francisco (CCSF); S.F., CA

Undergraduate, focus: Social Work, Interpersonal Communication, Adaptive technology, labor studies 1995-98 High Tech Center, intern T'ai Chi Club. President Disability Rights Club, member

# Institute for Audio Research; Greenwich Village, NY

Audio engineering, 1979-80

All facets from the nature and physics of sound to production & mastering.

# Monmouth College; West Long Branch, NJ

Undergraduate, electronic Engineering, 1978-79

Technician & Deejay for WMCX-Fm stereo; Technician and operator of audio/visual; Lighting, audio & production designer for drama dept.

# New Rochelle High School; New Rochelle, NY

Graduate, class of 1978

Audio/visual & technology operator, Stage crew, lighting/audio designer and engineer.

# **Relevant Skills and Experience**

### **Social work:**

- -non-profit mgmt
- -grantwriting & fundraising
- -organizational development
- -empowering and motivating organizational steps
- -conflict & crisis mgmt
- -Policy development
- -budget development & tracking
- -program development
- -leadership & group development
- -Interviewing & counseling
- -Working w/ diverse communities
- -Recognizing students' needs in the context of personal, family and community and applying methods of resolution
- -Community organizing
- specializing in student gov'ts
- -Meeting facilitation

#### **Business:**

- -Program development
- -Budget & finance
- -Human resources
- -Risk mgmt
- -Workplace safety
- & revision
- -Org'l development
- -Meeting faciliation with parliamentarian skills
- -Board development
- -Office mgmt
- -IT mgmt, network infrastructure & security
- -Communications systems
- -Social office communication
- -Inventory control
- -External resource assessment

References furnished upon request

- -Org'l legal aspects
- -Political analysis & legislation development
- -Contracts & agreements
- -Org'l direction for electoral campaigns
- -Facilities mgmt & operations

## Related skills & experience:

- -Insurance
- -Risk mgmt
- -Workplace safety
- -Counseling on business issues
- -Org'l direction for electoral campaigns
- -IT, network and website mgmt
- -Policy & Legislative creation & analysis

#### Skills

- -Interpersonal communicator
- -Computer technology: Windows, Macintosh, networks: Experienced with voice-recognition applications, i.e., DragonDictate® and many other computer programs;
- -Advanced experience of Internet
- -Legal & business experience w/ 501c3 nonprofits -Proficient in the art of T'ai Chi Ch'uan and other Chinese Internal Health Arts
  - -Ability to assess others learning processes and skills, and occupational talents
  - -Experienced in the teaching process
  - -Experienced working with people with disabilities in various settings
  - -Calm, patient, attentive, supportive listener
  - -Assertive towards reaching goals
  - -Resourceful, motivated and contributing
- -Bylaws/Policy/Resolutions creation, development -Cheerful, respectful and sensitive to others' needs

Date Initial Filing Received
Filing Official Use Only

# CALIFORNIA FORM 700 FAIR POLITICAL PRACTICES COMMISSION A PUBLIC DOCUMENT

# STATEMENT OF ECONOMIC INTERESTS COVER PAGE

1287785

Ple	ase type or print in ink.							
NAME OF FILER (LAST)		(FIRST)	(MIDDLE)					
Wo	olfe, Bruce							
1.	Office, Agency, or Court							
	Agency Name (Do not use acronyms)							
	City and County of San Francisco							
	Division, Board, Department, District, if applicable	Your Position						
	Sunshine Ordinance Task Force	Member						
	▶ If filing for multiple positions, list below or on an attachment. (Do not use acronyms)							
	Agency: Position:							
2.	Jurisdiction of Office (Check at least one box)							
	State	Judge, Retired Judge, Pro Tem Judge, or Court Commissioner (Statewide Jurisdiction)						
	Multi-County	X   County of San Francisco						
	City of	Other						
3.	Type of Statement (Check at least one box)							
	Annual:The period covered is January 1, 2019 through December 31, 2019	Leaving Office: Date Left/(Check one circle)						
	The period covered is/, through December 31, 2019	<ul> <li>The period covered is Jar leaving office.</li> </ul>	nuary 1, 2019 through the date of					
	Assuming Office: Date assumed/	<ul><li>The period covered is</li><li>of leaving office.</li></ul>	/, through the date					
	Candidate:Date of Election and office sought,	if different than Part 1:						
4. 3	Schedule Summary (must complete)     ▶	er of pages including this cover p	ane: 1					
	Schedules attached	or pages morading this cover p	uge					
	Schedule A-1 - Investments – schedule attached	Schadula C - Income Loans & Ru	usiness Positions — schedule attached					
	Schedule A-2 - Investments – schedule attached	Schedule C - Income, Loans, & Business Positions – schedule attached  Schedule D - Income – Gifts – schedule attached						
	Schedule B - Real Property – schedule attached	Schedule E - Income – Gifts – Tra						
-0	r-	_	•					
	None - No reportable interests on any schedule							
5.	Verification							
	MAILING ADDRESS STREET CITY (Business or Agency Address Recommended - Public Document)	STATE	ZIP CODE					
	Sar	n Francisco CA	94117					
		E-MAIL ADDRESS						
sotf@brucewolfe.net								
	I have used all reasonable diligence in preparing this statement. I have reviewed this statement and to the best of my knowledge the information contained herein and in any attached schedules is true and complete. I acknowledge this is a public document.							
	I certify under penalty of perjury under the laws of the State of California that the foregoing is true and correct.							
	Date Signed _03/03/2020	Signature Bruce Wolfe	the state of the s					
	(month, day, year)	(File the originally signed pa	aper statement with your filing official.)					

#### **BOARD of SUPERVISORS**



City Hall
1 Dr. Carlton B. Goodlett Place, Room 244
San Francisco 94102-4689
Tel. No. 554-5184
Fax No. 554-5163
TDD/TTY No. 554-5227

## **VACANCY NOTICE**

## SUNSHINE ORDINANCE TASK FORCE

# **Replaces All Previous Notices**

NOTICE IS HEREBY GIVEN of the following vacancies, upcoming term expirations and information on currently held seats, appointed by the Board of Supervisors:

Seat 1, Dean Schmidt, term expiring April 27, 2022, must be nominated by the local chapter of the Society of Professional Journalists and be an attorney, for a two-year term.

Seat 2, Lila LaHood, term expiring April 27, 2022, must be nominated by the local chapter of the Society of Professional Journalists and be a journalist, for a two-year term.

Seat 3, Kevin Frazier, term expiring April 27, 2022, must be a member from the press or electronic media, for a two-year term.

**Seat 4**, succeeding Jaya Padmanabhan, term expiring April 27, 2021, must be nominated by the local chapter of the Society of Professional Journalists and be either a journalist from a racial/ethnic-minority-owned news organization, a journalist whose work focuses on issues impacting minority racial or ethnic communities, or a journalist who works with a media organization or publication whose target audience is a minority racial or ethnic community. For purposes of this subsection (a), the term "journalist" shall be interpreted broadly, including but not limited to freelance journalists, photographers, and videographers, for a two-year term ending April 27, 2023.

Seat 5, Jennifer Wong, term expiring April 27, 2022, must be nominated by the local chapter of the League of Women Voters, for a two-year term.

Seat 6, Laura Stein, term expiring April 27, 2022, must be a member of the public experienced in consumer advocacy, for a two-year term.

Seat 7, Matthew Yankee, term expiring April 27, 2022, must be a member of the public experienced in consumer advocacy, for a two-year term.

Seat 8, Chris Hyland, term expiring April 27, 2021, must have demonstrated interest in, or have experience in, the issues of citizen access and participation in local government, for a two-year term expiring April 27, 2023.

Seat 9, Laurie Jones Neighbors, term expiring April 27, 2022, must have demonstrated interest in, or have experience in, the issues of citizen access and participation in local government, for a two-year term.

Seat 10, Kai Forsley, term expiring April 27, 2022, must have demonstrated interest in, or have experience in, the issues of citizen access and participation in local government, for a two-year term.

**Seat 11**, succeeding Bruce Wolfe, term expiring April 27, 2021, must have demonstrated interest in, or have experience in, the issues of citizen access and participation in local government, for a two-year term ending April 27, 2023.

<u>Additional Qualifications</u>: At all times, the Task Force shall include at least one member who shall be a member of the public who is physically handicapped. All members must have experience and/or demonstrated interest in the issues of citizen access and participation in local government.

<u>Reports</u>: The Task Force shall receive and review the Annual Report of the Supervisor of Public Records and may request additional reports or information, as it deems necessary. It shall also issue public reports, as it sees fit, evaluating compliance with the Sunshine Ordinance (Administrative Code, Chapter 67) and related California laws by the City or any department, officer, or official thereof.

Sunset Date: None.

Additional information relating to the Sunshine Ordinance Task Force, or other seats on this body that are appointed by another authority, may be obtained by reviewing Administrative Code, Section 67.30, at <a href="http://www.sfbos.org/sfmunicodes">http://www.sfbos.org/sfmunicodes</a> or by visiting their website at <a href="http://www.sfbos.org/sunshine">http://www.sfbos.org/sunshine</a>.

Pursuant to Board of Supervisors Rules of Order 2.19 (Motion No. 05-92) all applicants applying for this Commission must complete and submit, with their application, a copy (**not original**) of Form 700, Statement of Economic Interests. Applications will not be considered if a copy of Form 700 is not received. Form 700, Statement of Economic Interests, may be obtained at http://www.sfbos.org/form700.

Interested persons may obtain an application from the Board of Supervisors website at <a href="http://www.sfbos.org/vacancy\_application">http://www.sfbos.org/vacancy\_application</a> or from the Rules Committee Clerk, 1 Dr. Carlton B. Goodlett Place, Room 244, San Francisco, CA 94102-4689. Completed applications should be submitted to the Clerk of the Board. <a href="https://www.sfbos.org/vacancy\_application">All applicants must be residents of San Francisco, unless otherwise stated.</a>

<u>Next Steps</u>: Applicants who meet minimum qualifications will be contacted by the Rules Committee Clerk once the Rules Committee Chair determines the date of the hearing. Members of the Rules Committee will consider the appointment(s) at the meeting and applicant(s) may be asked to state their qualifications. The appointment(s)

of the individual(s) who are recommended by the Rules Committee will be forwarded to the Board of Supervisors for final approval.

Please Note: Depending upon the posting date, a vacancy may have already been filled. To determine if a vacancy for this Task Force is still available, or if you require additional information, please call the Rules Committee Clerk at (415) 554-5184.

Angela Calvillo Clerk of the Board

vy:em:ams

DATED/POSTED: February 26, 2021

# San Francisco BOARD OF SUPERVISORS

Date Printed: March 22, 2017 Date Established: August 18, 1993

Active

### SUNSHINE ORDINANCE TASK FORCE

#### **Contact and Address:**

Victor Young Administrator Board of Supervisors City Hall, Room 244 San Francisco, CA 94102

Phone: (415) 554-5184 Fax: (415) 554-5163 Email: sotf@sfgov.org

## **Authority:**

Administrative Code, Section 67.30 (Ordinance Nos. 265-93; 118-94; 432-94; 287-96; 198-96; 387-98; and Proposition G, November 1999)

# **Board Qualifications:**

The Sunshine Ordinance Task Force (the "Task Force") was established to advise the Board of Supervisors and provide information to other City departments on appropriate ways in which to implement Administrative Code, Chapter 67 (The San Francisco Sunshine Ordinance of 1999) (the "Ordinance"). The Task Force shall develop goals to ensure practice and timely implementation of the Ordinance; propose amendments to the Ordinance; receive and review the annual report of the Supervisor of Public Records and may request additional reports or information; and make referrals to a municipal office with enforcement power under the Ordinance, the California Public Records Act, or the Brown Act, whenever it concludes a person has violated the provisions of the Ordinance.

The Task Force consists of a total of thirteen (13) members:

- > Eleven (11) voting members appointed by the Board of Supervisors
- Two (2) members nominated by the local chapter of the Society of Professional Journalists; one (1) shall be an attorney and one (1) shall be a journalist.
  - One (1) member shall be a member from the press or electronic media.
- One (1) member shall be a journalist from a racial/ethnic-minority-owned news organization and nominated by New California Media.
  - One (1) member nominated by the local chapter of the League of Women Voters.
  - Two (2) members of the public experienced in consumer advocacy.
  - Four (4) members of the public who have demonstrated interest in, or have experience in,

# San Francisco BOARD OF SUPERVISORS

the issues of citizen access and participation in local government.

- > One (1) member shall be the Mayor, or his/her designee, and serve as a non-voting member.
- > One (1) member shall be the Clerk of the Board of Supervisors, or his/her designee, and serve as a non-voting member.

At all times, the Task Force shall include at least one member who shall be a member of the public who is physically handicapped. All members must have experience and/or demonstrated interested in the issues of citizen access and participation in local government. The City Attorney's Office shall assign an attorney to the Task Force who is experienced in public-access law matters and serve as a legal advisor and advocate to the Task Force.

The term of each appointed member shall be two years unless removed by the Board of Supervisors. In the event of such removal or vacancy during the term of office of any appointive member, a successor shall be appointed for the unexpired term of the office vacated.

In addition to regular Task Force meetings, Task Force members are expected to participate in committee work.

Reports: The Task Force shall report annually to the Board of Supervisors on any practical or policy problems encountered in the Administration of the Ordinance. The Task Force shall, as it sees fit, issue public reports evaluating compliance with the Ordinance and related California laws by the City or any department, office or official.

Sunset Date: None.

# GENDER ANALYSIS OF COMMISSIONS AND BOARDS





City and County of San Francisco London N. Breed Mayor

Department on the Status of Women Emily M. Murase, PhD Director



# Acknowledgements

The data collection and analysis for this report was conducted by Public Policy Fellow Diana McCaffrey with support from Policy and Projects Director Elizabeth Newman, Associate Director Carol Sacco, and Director Emily Murase, PhD, at the San Francisco Department on the Status of Women.

The San Francisco Department on the Status of Women would like to thank the various policy body members, Commission secretaries, and department staff who graciously assisted in collecting demographic data and providing information about their respective policy bodies.

#### San Francisco Commission on the Status of Women

President Debbie Mesloh Vice President Breanna Zwart Commissioner Shokooh Miry Commissioner Carrie Schwab-Pomerantz Commissioner Andrea Shorter Commissioner Julie D. Soo

Emily M. Murase, PhD, Director Department on the Status of Women

This report is available at the San Francisco Department on the Status of Women website, <a href="https://sfgov.org/dosw/gender-analysis-reports">https://sfgov.org/dosw/gender-analysis-reports</a>.

# Contents

Table of Figures	3
Executive Summary	4
I. Introduction	7
II. Gender Analysis Findings	8
A. Gender	8
B. Race and Ethnicity	11
C. Race and Ethnicity by Gender	14
D. LGBTQ Identity	16
E. Disability Status	16
F. Veteran Status	17
G. Policy Bodies by Budget	18
H. Comparison of Advisory Body and Commission and Board Demographics	19
I. Demographics of Mayoral, Supervisorial, and Total Appointees	20
III. Conclusion	21
IV. Methodology and Limitations	23
Appendix	24

# Table of Figures

Figure 1: Summary Data of Policy Body Demographics, 2019	8
Figure 2: 10-Year Comparison of Representation of Women on Policy Bodies	8
Figure 3: Commissions and Boards with Highest Percentages of Women, 2019 Compared to 2017,	2015
	9
Figure 4: Commissions and Boards with Lowest Percentage of Women, 2019 Compared to 2017, 2	
	10
Figure 5: Advisory Bodies with the Highest and Lowest Percentage of Women, 2019	10
Figure 6: 10-Year Comparison of People of Color's Representation of Policy Bodies	11
Figure 7: Race and Ethnicity of Appointees Compared to San Francisco Population, 2019	12
Figure 8: Commissions and Boards with Highest Percentage of People of Color, 2019 Compared to	2017,
2015	12
Figure 9: Commissions and Boards with Lowest Percentage of People of Color, 2019 Compared to	2017,
2015	13
Figure 10: Advisory Bodies with the Highest and Lowest Percentage of People of Color, 2019	14
Figure 11: 10-Year Comparison of Representation of Women of Color on Policy Bodies	14
Figure 12: Appointees by Race/Ethnicity and Gender, 2019	15
Figure 13: San Francisco Population by Race/Ethnicity, 2019	15
Figure 14: LGBTQ Identity of Appointees, 2019	16
Figure 15: LGBTQ Population of Appointees, 2019	16
Figure 16: San Francisco Adult Population with a Disability by Gender, 2017	17
Figure 17: Appointees with One or More Disabilities by Gender, 2019	17
Figure 18: San Francisco Adult Population with Military Service by Gender, 2017	17
Figure 19: Appointees with Military Service, 2019	17
Figure 20: Percent of Women, Women of Color, and People of Color on Commissions and Boards	with
Largest and Smallest Budgets in Fiscal Year 2018-2019	18
Figure 21: Demographics of Commissions and Boards with Largest Budgets, 2019	19
Figure 22: Demographics of Commissions and Boards with Smallest Budgets, 2019	19
Figure 23: Demographics of Appointees on Commission and Boards and Advisory Bodies, 2019	20
Figure 24: Demographics of Mayoral, Supervisorial, and Total Appointees, 2019	20
Figure 25: Policy Body Demographics, 2019	24
Figure 26: San Francisco Population Estimates by Race/Ethnicity, 2017	26
Figure 27: San Francisco Population Estimates by Race/Ethnicity and Gender, 2017	

# **Executive Summary**

In 2008, San Francisco voters overwhelmingly approved a City Charter Amendment (section 4.101) establishing as City policy for the membership of Commissions and Boards to reflect the diversity of San Francisco's population, and that appointing officials be urged to support the nomination, appointment, and confirmation of these candidates. Additionally, it requires the San Francisco Department on the Status of Women to conduct and publish a gender analysis of Commissions and Boards every two years.

The 2019 Gender Analysis of Commissions and Boards includes more policy bodies such as task forces, committees, and advisory bodies, than previous analyses, which were limited to Commissions and Boards. Data was collected from 84 policy bodies and from a total of 741 members mostly appointed by the Mayor and Board of Supervisors. These policy bodies fall under two categories designated by the San Francisco Office of the City Attorney. The first category, referred to as "Commissions and Boards," are policy bodies with decision-making authority and whose members are required to submit financial disclosures to the Ethics Commission. The second category, referred to as "Advisory Bodies," are policy bodies with advisory function whose members do not submit financial disclosures to the Ethics Commission. This report examines policy bodies and appointees both comprehensively as a whole and separately by the two categories.

The 2019 Gender Analysis evaluates the representation of women; people of color; lesbian, gay, bisexual, transgender, queer, and questioning (LGBTQ) individuals; people with disabilities; and veterans on San Francisco policy bodies.

## **Key Findings**

#### Gender

- Women's representation on policy bodies is 51%, slightly above parity with the San Francisco female population of 49%.
- Since 2009, there has been a small but steady increase in the representation of women on San Francisco policy bodies.

# **10-Year Comparison of Representation of Women on Policy Bodies**



Source: SF DOSW Data Collection & Analysis.

<sup>&</sup>lt;sup>1</sup> "List of City Boards, Commissions, and Advisory Bodies Created by Charter, Ordinance, or Statute," Office of the City Attorney, https://www.sfcityattorney.org/wp-content/uploads/2016/01/Commission-List-08252017.pdf, (August 25, 2017).

### Race and Ethnicity

- People of color are underrepresented on policy bodies compared to the population. Although people of color comprise 62% of San Francisco's population, just 50% of appointees identify as a race other than white.
- While the overall representation of people of color has increased between 2009 and 2019, as the Department collected data on more appointees, the representation of people of color has decreased over the last few years. The percentage of appointees of color decreased from 53% in 2017 to 49% in 2019.

# 10-Year Comparison of Representation of People of Color on Policy Bodies



Source: SF DOSW Data Collection & Analysis.

As found in previous reports, Latinx and Asian groups are underrepresented on San Francisco policy bodies compared to the population. Latinx individuals are 14% of the population but make up only 8% of appointees. Asian individuals are 31% of the population but make up only 18% of appointees.

# Race and Ethnicity by Gender

- On the whole, women of color are 32% of the San Francisco population, and 28% of appointees. Although still below parity, 28% is a slight increase compared to 2017, which showed 27% women of color appointees.
- Meanwhile, men of color are underrepresented at 21% of appointees compared to 31% of the San Francisco population.

# 10-Year Comparison of Representation of Women of Color on Policy Bodies



- ➤ Both White women and men are overrepresented on San Francisco policy bodies. White women are 23% of appointees compared to 17% of the San Francisco population. White men are 26% of appointees compared to 20% of the population.
- ▶ Black and African American women and men are well-represented on San Francisco policy bodies. Black women are 9% of appointees compared to 2.4% of the population, and Black men are 5% of appointees compared to 2.5% of the population.
- Latinx women are 7% of the San Francisco population but 3% of appointees, and Latinx men are 7% of the population but 5% of appointees.
- Asian women are 17% of the San Francisco population but 11% of appointees, and Asian men are 15% of the population but just 7% of appointees.

#### **Additional Demographics**

- Out of the 74% of appointees who responded to the survey question on LGBTQ identity, 19% identify as lesbian, gay, bisexual, transgender, nonbinary, queer, or questioning, and 81% of appointees identify as straight/heterosexual.
- Out of the 70% of appointees who responded to the question on disability, 11% identify as having one or more disabilities, which is just below the 12% of the adult population with a disability in San Francisco.
- Out of the 67% of appointees who responded to the question on veteran status, 7% have served in the military compared to 3% of the San Francisco population.

#### Proxies for Influence: Budget & Authority

- Although women are half of all appointees, those Commissions and Boards with the largest budgets have fewer women and especially fewer women of color. Meanwhile, women exceed representation on Boards and Commissions with the smallest budgets and women of color reach parity with the population on the smallest budgeted Commissions and Boards.
- Although still underrepresented relative to the San Francisco population, there is a larger percentage of people of color on Commissions and Boards with both the largest and smallest budgets compared to overall appointees.
- The percentage of total women is greater on Advisory Bodies than Commissions and Boards. Women are 54% of appointees on Advisory Bodies and 48% of appointees on Commissions and Boards. However, the percentages of people of color and women of color on Commissions and Boards exceed the percentages of people of color and women of color on Advisory Bodies.

#### **Appointing Authorities**

Mayoral appointments include 55% women, 52% people of color, and 30% women of color, which is more diverse by gender and race compared to both Supervisorial appointments and total appointments.

#### **Demographics of Appointees Compared to the San Francisco Population**

	Women	People of Color	Women of Color	LGBTQ	Disability Status	Veteran Status
San Francisco Population	49%	62%	32%	6%-15%*	12%	3%
Total Appointees	51%	50%	28%	19%	11%	7%
10 Largest Budgeted Commissions & Boards	41%	55%	23%			
10 Smallest Budgeted Commissions & Boards	52%	54%	32%			
Commissions and Boards	48%	52%	30%			
Advisory Bodies	54%	49%	28%			

Sources: 2017 American Community Survey 5-Year Estimates, SF DOSW Data Collection & Analysis, 2019, \*Note: Estimates vary by source. See page 16 for a detailed breakdown.

# I. Introduction

Inspired by the 4th UN World Conference on Women in Beijing, San Francisco became the first city in the world to adopt a local ordinance reflecting the principles of the U.N. Convention on the Elimination of All Forms of Discrimination (CEDAW), an international bill of rights for women. The CEDAW Ordinance was passed unanimously by the San Francisco Board of Supervisors and signed into law by Mayor Willie L. Brown, Jr. on April 13, 1998.<sup>2</sup> In 2002, the CEDAW Ordinance was revised to address the intersection of race and gender and incorporate reference to the UN Convention on the Elimination of all Forms of Race Discrimination. The Ordinance requires City Government to take proactive steps to ensure gender equity and specifies "gender analysis" as a preventive tool to identify and address discrimination. Since 1998, the Department on the Status of Women has employed this tool to analyze the operations of 10 City Departments using a gender lens.

In 2007, the Department on the Status of Women conducted the first gender analysis to evaluate the number of women appointed to City Commissions and Boards. The findings of this analysis informed a City Charter Amendment developed by the Board of Supervisors for the June 2008 Election. This City Charter Amendment (Section 4.101) was overwhelmingly approved by voters and made it city policy that:

- The membership of Commissions and Boards are to reflect the diversity of San Francisco's population,
- Appointing officials are to be urged to support the nomination, appointment, and confirmation
  of these candidates, and
- The Department on the Status of Women is required to conduct and publish a gender analysis of Commissions and Boards every 2 years.

The 2019 Gender Analysis examines the representation of women; people of color; lesbian, gay, bisexual, transgender, queer, and questioning (LGBTQ) individuals; people with disabilities; and veterans on San Francisco policy bodies primarily appointed by the Mayor and the Board of Supervisors. This year's analysis included more outreach to policy bodies as compared to previous analyses that were limited to Commissions and Boards. As a result, more appointees were included in the data collection and analysis than even before. These policy bodies fall under two categories designated by the San Francisco Office of the City Attorney. The first category, referred to as "Commissions and Boards," are policy bodies with decision-making authority and whose members are required to submit financial disclosures to the Ethics Commission, and the second category, referred to as "Advisory Bodies," are policy bodies with advisory function whose members do not submit financial disclosures to the Ethics Commission. A detailed description of methodology and limitations can be found at the end of this report on page 23.

<sup>&</sup>lt;sup>2</sup> San Francisco Administrative Code Chapter 33.A.

http://library.amlegal.com/nxt/gateway.dll/California/administrative/chapter33alocalimplementationoftheunited? f=templates\$fn=default.htm\$3.0\$vid=amlegal:sanfrancisco\_ca\$anc=JD\_Chapter33A.

# II. Gender Analysis Findings

Many aspects of San Francisco's diversity are reflected in the overall population of appointees on San Francisco policy bodies. The analysis includes 84 policy bodies, of which 823 of the 887 seats are filled leaving 7% vacant. As outlined below in the summary chart, slightly more than half of appointees are women, half of appointees are people of color, 28% are women of color, 19% are LGBTQ, 11% have a disability, and 7% are veterans.

Figure 1: Summary Data of Policy Body Demographics, 2019

Appointee Demographics	Percentage of Appointees
Women (n=741)	51%
People of Color (n=706)	50%
Women of Color (n=706)	28%
LGBTQ Identified (n=548)	19%
People with Disabilities (n=516)	11%
Veteran Status (n=494)	7%

Source: SF DOSW Data Collection & Analysis.

However, further analysis reveals underrepresentation of particular groups. Subsequent sections present comprehensive data analysis providing comparison to previous years, detailing the variables of gender, race/ethnicity, LGBTQ identity, disability, veteran status, and policy body characteristics of budget size, decision-making authority, and appointment authority.

#### A. Gender

On San Francisco policy bodies, 51% of appointees identify as women, which is slightly above parity compared to the San Francisco female population of 49%. The representation of women remained stable at 49% from 2013 until 2017. This year, the representation of women increased by 2 percentage points, which could be partly due to the larger sample size used in this year's analysis compared to previous years. A 10-year comparison shows that the representation of women appointees has gradually increased since 2009 by a total of six percentage points.

Figure 2: 10-Year Comparison of Representation of Women on Policy Bodies



Figures 3 and 4 analyze Commissions and Boards. Figure 3 showcases the five Commissions and Boards with the highest representation of women appointees as compared to 2015 and 2013. The Children and Families (First Five) Commission and the Commission on the Status of Women are currently comprised of all women appointees. This finding has been consistent for the Commission on the Status of Women in 2015 and 2017. While the Ethics Commission has 100% women appointees, much more than 2015 and 2017, its small size of five appointees means that minimal changes in its demographic composition greatly impacts percentages. This is also the case for other policy bodies with a small number of members. The Library Commission and the Commission on the Environment are fourth and fifth on the list at 71% and 67% women, respectively, with long standing female majorities on each.



Figure 3: Commissions and Boards with Highest Percentages of Women, 2019 Compared to 2017, 2015

Source: SF DOSW Data Collection & Analysis.

Out of the Commissions and Boards in this section, 23 have 40% or less women. The five Commissions and Boards with the lowest representation of women are displayed in Figure 4. The lowest percentage is found on the Board of Examiners where currently *none* of the 13 appointees are women. Unfortunately, demographic data is unavailable for the Board of Examiners for 2017 and 2015. Next is the Building Inspection Commission at 14%, which is a decrease of female representation compared to 2017 and 2015. The Oversight Board of Community Investment and Infrastructure, Fire Commission, and Sunshine Ordinance Task Force also have some of the lowest percentages of women at 17%, 20%, and 27%, respectively. Unfortunately, the Sunshine Ordinance Task Force did not participate in previous analyses and therefore demographics data is unavailable for 2017 and 2015.

Figure 4: Commissions and Boards with Lowest Percentage of Women, 2019 Compared to 2017, 2015



Source: SF DOSW Data Collection & Analysis.

In addition to Commissions and Boards, Advisory Bodies were examined for the highest and lowest percentages of women. This is the first year such bodies have been included, thus comparison to previous years is unavailable. Figure 9 below displays the five Advisory Bodies with the highest and the five with the lowest representations of women. The Workforce Community Advisory Committees has the greatest representation of women at 100%, followed by the Office of Early Care and Education Citizen's Advisory Committee at 89%. The Advisory Bodies with the lowest percentage of women are the Urban Forestry Council at 8% of the 13-member body and the Abatement Appeals Board at 14% of the 7-member body.

Figure 5: Advisory Bodies with the Highest and Lowest Percentage of Women, 2019



#### B. Race and Ethnicity

Data on racial and ethnic identity was collected for 706, or 95%, of the 741 surveyed appointees. Although half of appointees identify as a race or ethnicity other than white or Caucasian, people of color are still underrepresented compared to the San Francisco population of 62%. The representation of people of color has increased since 2009 but has decreased following 2015. The number of appointees analyzed increased substantially in 2017 and 2019 compared to 2015, and these larger data samples have coincided with smaller percentages of people of color. The percentage decrease following 2017 could be partially due to the inclusion of more policy and advisory bodies, as the representation of people of color on Commissions and Boards dropped only slightly from 53% in 2017 to 52% in 2019.

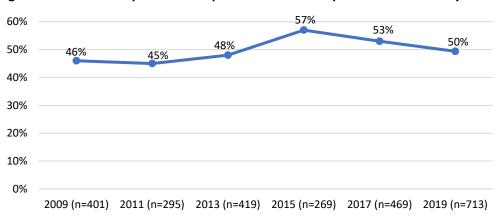


Figure 6: 10-Year Comparison of Representation of People of Color on Policy Bodies

Source: SF DOSW Data Collection & Analysis.

The racial and ethnic breakdown of policy body members compared to the San Francisco population is shown in Figure 7. This analysis reveals underrepresentation and overrepresentation in San Francisco policy bodies for certain racial and ethnic groups. Half of all appointees are white, an overrepresentation by more than 10 percentage points. The Black and African American community is well represented on appointed policy bodies at 14% compared to 5% of the population of San Francisco. Characterizing this as an overrepresentation is inaccurate given the representation of Black or African American people on policy bodies has been consistent over the years while the San Francisco population has declined over the same period.<sup>3</sup> Furthermore, the most recent nationwide estimate for the Black or African American population is 13%, which is nearly equal to the 14% of Black or African American appointees present on San Francisco policy bodies.<sup>4</sup>

Considerably underrepresented racial and ethnic groups on San Francisco policy bodies compared to the San Francisco population are individuals who identify as Asian or Latinx. While Asians are 31% of the San Francisco population, they only make up 18% of appointees. While the Latinx population of San Francisco is 14%, only 8% of appointees are Latinx. Although there is a small population of Native

<sup>&</sup>lt;sup>3</sup> Samir Gambhir and Stephen Menendian, "Racial Segregation in the Bay Area, Part 2," *Haas Institute for a Fair and Inclusive Society* (2018).

<sup>&</sup>lt;sup>4</sup> US Census Bureau, 2018, Retrieved from https://www.census.gov/quickfacts/fact/table/US/PST045218.

Americans and Alaska Natives in San Francisco of 0.4%, none of the surveyed appointees identified themselves as such.

60% 50% ■ Appointees (N=706) 50% Population (N=864,263) 38% 40% 31% 30% 18% 20% 14% 14% 8% 10% 5% 3% 1% 0% 0.4% 0.3% 0% White, Not Asian Hispanic or Black or Native Native Two or More Other Race Hispanic or Latinx African Hawaiian and American Races Latinx American Pacific and Alaska Islander Native

Figure 7: Race and Ethnicity of Appointees Compared to San Francisco Population, 2019

Sources: 2017 American Community Survey 5-Year Estimates, SF DOSW Data Collection & Analysis.

The next two graphs illustrate Commissions and Boards, and Advisory Bodies with the highest and lowest percentages of people of color. As shown in Figure 8, the Commission on Community Investment and Infrastructure remained at 100% from 2017, while the Juvenile Probation Commission has returned to 100% this year after a dip in 2017. Next is the Health Commission, Immigrant Rights Commission, and Housing Authority Commission at 86%, 85%, and 83%, respectively. Percentages of people of color on both the Health Commission and the Housing Authority Commission increased following 2015, and have remained consistent since 2017.



Figure 8: Commissions and Boards with Highest Percentage of People of Color, 2019 Compared to 2017, 2015

Source: SF DOSW Data Collection & Analysis.

**■** 2019 **■** 2017 **■** 2015

There are 23 policy bodies that have 40% or less appointees who identified a racial and ethnic category other than white. Although the Public Utilities Commission has two vacancies, *none* of the current appointees identify as people of color. The Historic Preservation Commission and Building Inspection Commission are both at 14% representation for people of color. The Building Inspection Commission had a large drop from 43% in 2015, with the percentage of people of color decreasing to 14% in 2017 and remaining at this percent for 2019. Lastly, the War Memorial Board of Trustees and City Hall Preservation Advisory Commission have 18% and 20%, respectively.

Public Utilities Commission (n=3) 33% 20% 14% Historic Preservation Commission (n=7) 17% 14% 14% Building Inspection Commission (n=7) 14% 43% 18% War Memorial Board of Trustees (n=11) 18% 18% 20% City Hall Preservation Advisory Commission (n=5) 20% 20% 0% 10% 20% 30% 40% 50% **2019 2017 2015** 

Figure 9: Commissions and Boards with Lowest Percentage of People of Color, 2019 Compared to 2017, 2015

Source: SF DOSW Data Collection & Analysis.

In addition to Commissions and Boards, Advisory Bodies were examined for the highest and lowest percentages of people of color. This is the first year such bodies have been included, thus comparison to previous years is unavailable. All members of the Workforce Community Advisory Committee are people of color. People of color comprise 80% of the Sugary Drinks Distributor Tax Advisory Committee, and 75% of appointees on the Children, Youth and Their Families Oversight and Advisory Committee, the Golden Gate Park Concourse Authority, and the Local Homeless Coordinating Board. Out of the five Advisory Bodies with the lowest representation of people of color, the Ballot Simplification Committee and the Mayor's Disability Council have 25% appointees of color, and the Abatement Appeals Board has 14% appointees of color. The Urban Forestry and the Pedestrian Safety Advisory Committee have no people of color currently serving.

Figure 10: Advisory Bodies with the Highest and Lowest Percentage of People of Color, 2019



Source: SF DOSW Data Collection & Analysis.

### C. Race and Ethnicity by Gender

White men and women are overrepresented on San Francisco policy bodies, while Asian and Latinx men and women are underrepresented. While women of color continue to be underrepresented at 28% compared to the San Francisco population of 32%, this is a slight increase from 2017 which showed 27% women of color. Meanwhile, men of color are 21% of appointees compared to 31% of the San Francisco population.

Figure 11: 10-Year Comparison of Representation of Women of Color on Policy Bodies



The following figures present the breakdown for appointees and the San Francisco population by race and ethnicity and gender. White men and women are overrepresented, holding 27% and 23% of appointments, respectively, compared to 20% and 17% of the population, respectively. Asian men and women are both greatly underrepresented with Asian women making up 11% of appointees compared to 17% of the population while Asian men comprise 7% of appointees and 15% of the population. Latinx men and women are also underrepresented, particularly Latinx women, who are 3% of appointees and 7% of the population, while Latinx men are 5% of appointees and 7% of the population. Black or African American men and women are well-represented with Black women comprising 9% of appointees and Black men comprising 5% of appointees. Pacific Islander men and women, and multiethnic women also exceed parity with the population. Although Native American men and women make up only 0.4% of San Francisco's population, none of the surveyed appointees identified themselves as such.



Figure 12: Appointees by Race/Ethnicity and Gender, 2019

Source: SF DOSW Data Collection & Analysis.



Figure 13: San Francisco Population by Race/Ethnicity, 2019

Source: 2017 American Community Survey 5-Year Estimates.

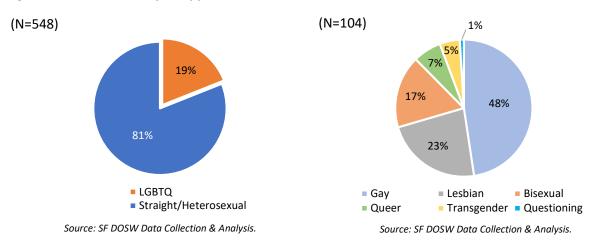
#### D. LGBTQ Identity

Lesbian, gay, bisexual, transgender, queer, and questioning (LGBTQ) identity data was collected from 548, or 75%, of the 741 surveyed appointees, which is much more data on LGBTQ identity compared to previous reports. Due to limited and outdated information on the population of the LGBTQ community in San Francisco, it is difficult to adequately assess the representation of the LGBTQ community. However, compared to available San Francisco, larger Bay Area, and national data, the LGBTQ community is well represented on San Francisco policy bodies. Recent research estimates the national LGBT population is 4.5%. The LGBT population of the San Francisco and greater Bay Area is estimated to rank the highest of U.S. cities at 6.2%, while a 2006 survey found that 15.4% of adults in San Francisco identify as LGBT.

Of the appointees who responded to this question, 19% identify as LGBTQ and 81% identify as straight or heterosexual. Of the LGBTQ appointees, 48% identify as gay, 23% as lesbian, 17% as bisexual, 7% as queer, 5% as transgender, and 1% as questioning. Data on LGBTQ identity by race was not captured. Efforts to capture data on LGBTQ identity by race for future reports would enable more intersectional analysis.

Figure 14: LGBTQ Identity of Appointees, 2019

Figure 15: LGBTQ Population of Appointees, 2019



#### E. Disability Status

Overall, 12% of adults in San Francisco have one or more disabilities, and when broken down by gender, 6.2% are women and 5.7% are men. Disability data for transgender and gender non-conforming individuals in San Francisco is currently unavailable. Data on disability was obtained from 516, or 70%, of the 714 appointees who participated in the survey. Of the 516 appointees, 11.2% reported to have one

<sup>&</sup>lt;sup>5</sup> Frank Newport, "In U.S., Estimate of LGBT Population Rises to 4.5%," *GALLUP* (May 22, 2018) https://news.gallup.com/poll/234863/estimate-lgbt-population-rises.aspx.

<sup>&</sup>lt;sup>6</sup> Gary J. Gates and Frank Newport, "San Francisco Metro Area Ranks Highest in LBGT Percentage," *GALLUP* (March 20, 2015) https://news.gallup.com/poll/182051/san-francisco-metro-area-ranks-highest-lgbt-percentage.aspx?utm source=Social%20Issues&utm medium=newsfeed&utm campaign=tiles.

<sup>&</sup>lt;sup>7</sup> Gary J. Gates, "Same Sex Couples and the Gay, Lesbian, Bisexual Population: New Estimates from the American Community Survey," *The Williams Institute on Sexual Orientation Law and Public Policy, UCLA School of Law* (2006).

or more disabilities, which is near parity with the San Francisco population. Of the 11.2% appointees with one or more disabilities, 6.8% are women, 3.9% are men, 0.4% are trans women, and 0.2% are trans men.

Figure 16: San Francisco Adult Population with a Disability by Gender, 2017



Source: 2017 American Community Survey 5-Year Estimates.

Figure 17: Appointees with One or More Disabilities by Gender, 2019



Source: SF DOSW Data Collection & Analysis.

#### F. Veteran Status

Overall, 3.2% of the adult population in San Francisco has served in the military. There is a considerable difference by gender, as male veterans are 3% and female veterans are 0.2% of the population. Data on veteran status was obtained from 494, or 67%, of appointees who participated in the survey. Of the 494 appointees who responded to this question, 7.1% have served in the military. Like the San Francisco population, there is a large difference by gender, as men comprise 5.7% and women make up only 1.2% of the total number of veteran appointees. Of participating appointees, 0.2% of veterans are trans women. Veteran status data on transgender and gender non-conforming individuals in San Francisco is currently unavailable.

Figure 18: San Francisco Adult Population with Military Service by Gender, 2017

(N=747,896)

3.2%

Non-Veteran Women Men

Source: 2017 American Community Survey 5-Year Estimates.

Figure 19: Appointees with Military Service, 2019



#### G. Policy Bodies by Budget

This report also examines whether policy bodies with the largest and smallest budget sizes and other characteristics are demographically representative of the San Francisco population. In this section, budget size is used as a proxy for influence. Although this report has expanded the scope of analysis to include more policy bodies compared to previous reports, this section of analysis was limited to Commissions and Boards with decision-making authority and whose members file financial disclosures with the Ethics Commission. The purpose of this analysis is to evaluate the demographics for the spectrum of budgetary influence of policy bodies with decision-making authority in San Francisco.

Overall, appointees from the 10 largest budgeted Commissions and Boards are 55% people of color, 41% women, and 23% women of color. Appointees from the 10 smallest budgeted Commissions and Boards are 54% people of color, 52% women, and 32% women of color. Although still below parity with the San Francisco population, the representation of people of color on both the largest and smallest budgeted policy bodies is greater than the percentage of people of color for all appointees combined (50%). For women and women of color, their representation meets or exceeds parity with the population on the 10 smallest budgeted bodies. However, it falls far below parity for the 10 largest budgeted bodies. The representation of total women and women of color is greater on smaller budgeted policy bodies by 27%, and 39%, respectively.

Figure 20: Percent of Women, Women of Color, and People of Color on Commissions and Boards with Largest and Smallest Budgets in Fiscal Year 2018-2019



Figure 21: Demographics of Commissions and Boards with Largest Budgets, 2019

Body	FY18-19 Budget	Total Seats	Filled seats	Women	Women of Color	People of Color
Health Commission	\$2,200,000,000	7	7	29%	14%	86%
Public Utilities Commission	\$1,296,600,000	5	3	67%	0%	0%
MTA Board of Directors and Parking Authority Commission	\$1,200,000,000	7	7	57%	14%	43%
Airport Commission	\$1,000,000,000	5	5	40%	20%	40%
Commission on Community Investment and Infrastructure	\$745,000,000	5	5	60%	60%	100%
Police Commission	\$687,139,793	7	7	43%	43%	71%
Health Authority (Plan Governing Board)	\$666,000,000	19	15	33%	27%	47%
Human Services Commission	\$529,900,000	5	5	40%	0%	40%
Fire Commission	\$400,721,970	5	5	20%	20%	40%
Aging and Adult Services Commission	\$334,700,000	7	7	43%	14%	57%
Total	\$9,060,061,763	72	66	41%	23%	55%

Source: SF DOSW Data Collection & Analysis.

Figure 22: Demographics of Commissions and Boards with Smallest Budgets, 2019

Body	FY18-19 Budget	Total Seats	Filled Seats	Women	Women of color	People of Color
Rent Board Commission	\$8,543,912	10	9	44%	11%	33%
Commission on the Status of Women	\$8,048,712	7	7	100%	71%	71%
Ethics Commission	\$6,458,045	5	4	100%	50%	50%
Human Rights Commission	\$4,299,600	12	10	50%	50%	70%
Small Business Commission	\$2,242,007	7	7	43%	29%	43%
Civil Service Commission	\$1,262,072	5	4	50%	0%	25%
Board of Appeals	\$1,072,300	5	5	40%	20%	40%
Entertainment Commission	\$1,003,898	7	7	29%	14%	57%
Assessment Appeals Board No.1, 2, & 3	\$663,423	24	18	39%	22%	44%
Youth Commission	\$305,711	17	16	56%	44%	75%
Total	\$33,899,680	99	87	52%	32%	54%

Source: SF DOSW Data Collection & Analysis.

## H. Comparison of Advisory Body and Commission and Board Demographics

The comparison of the two policy body categories in this section provides another proxy for influence, as Commissions and Boards whose members file disclosures of economic interest have greater decision-making authority in San Francisco than Advisory Bodies whose members do not file economic interest disclosures. The percentages of total women, LGBTQ people, people with disabilities, and veterans are larger for total appointees on Advisory Bodies. However, the percentages of women of color and people of color on Commissions and Boards slightly exceeds the percentages of women of color and people of color on Advisory Bodies.

60% 54% 52% Commissions and Boards (N=380) 49% 48% 50% Advisory Bodies (N=389) 40% 30% 28% 30% 20% 18% 20% 15% 8% 8% 6% 10% 0% Women of Color **LGBTQ** People with Women People of Color Veterans Disabilities

Figure 23: Demographics of Appointees on Commission and Boards and Advisory Bodies, 2019

Source: SF DOSW Data Collection & Analysis.

#### I. Demographics of Mayoral, Supervisorial, and Total Appointees

Figure 24 compares the representation of women, women of color, and people of color for appointments made by the Mayor, Board of Supervisors, and by the total of all approving authorities combined. Mayoral appointments are more diverse, and consist of more women, women of color, and people of color compared to Supervisorial appointments. Mayoral appointments include 55% women, 30% women of color, and 52% people of color, while Supervisorial appointments are 48% women, 24% women of color, and 48% people of color. The total of all approving authorities combined average out at 51% women, 28% women of color, and 50% people of color. This disparity in diversity between Mayoral and Supervisorial appointments may be due in part to the appointment section process for each authority. The 11-member Board of Supervisors only sees applicants for specific bodies through the 3-member Rules Committee or by designees, stipulated in legislation (e.g. "renter," "landlord," "consumer advocate"), whereas the Mayor typically has the ability to take total appointments into account during selections, and can therefore better address gaps in diversity.



Figure 24: Demographics of Mayoral, Supervisorial, and Total Appointees, 2019

# III. Conclusion

Since the first gender analysis of Commissions and Boards in 2007, the representation of women appointees on San Francisco policy bodies has gradually increased. The *2019 Gender Analysis* finds the percentage of women appointees is 51%, which slightly exceeds the population of women in San Francisco.

When appointee demographics are analyzed by gender and race, women of color continue to be underrepresented on San Francisco policy bodies compared to the San Francisco population. Most notably underrepresented are Asian women who make up 17% of the population but only 11% of appointees, and Latinx women who make up 7% of the population but only 3% of appointees. Additionally, men of color are underrepresented relative to their San Francisco population, primarily Asian and Latinx men.

Furthermore, when analyzing the demographic composition of larger and smaller budgeted Commissions and Boards, women are underrepresented on those with the largest budgets, and overrepresented or reach parity with the population on smaller budgeted Commissions and Boards. These two trends are amplified for women of color appointees. Women comprise 41% of total appointees on the largest budgeted policy bodies, which is 8 percentage points below the population, and women of color comprise 23% of total appointees on the largest budgeted policy bodies, 9 percentage points below their San Francisco population. Comparatively, women are 52% of total appointees on the smallest budgeted policy bodies, and women of color are 32% of appointees, which is equal to the San Francisco population. However, the issue of largest and smallest budgeted policy bodies does not seem to impact the representation of people of color. People of color make up 55% of appointees on the largest budgeted policy bodies and 54% of appointees on the smallest budgeted policy bodies compared to 50% of total appointees. Nonetheless, these percentages still fall below the San Francisco population of people of color at 62%.

In addition to using budget size as a proxy for influence, this report analyzed demographic characteristics of appointees on Commissions and Boards who file disclosures of economic interest and have decision-making authority, and appointees on Advisory Bodies who do not file economic interest disclosures. Over half (54%) of appointees on Advisory Bodies are women, while 48% of appointees on Commissions and Boards are women. Although 48% is only slightly below the San Francisco population of women, women comprise a decently higher percentage of appointees on Advisory Bodies compared to Commissions and Boards.

This year's report features more data on LGBTQ identity, veteran status, and disability than previous gender analyses. The 2019 Gender Analysis found a relatively high representation of LGBTQ individuals on San Francisco policy bodies. For the appointees that provided LGBTQ identity information, 19% identify as LGBTQ with the largest subset being gay men at 48%. It is recommended for future gender analyses to collect LGBTQ data by race and gender to provide additional intersectional analysis. The representation of appointees with disabilities is 11%, just below the 12% population. Veterans are highly represented on San Francisco policy bodies at 7% compared to the veteran population of 3%.

Additionally, this report evaluates and compares the representation of women, women of color, and people of color appointees by the Mayor, Board of Supervisors, and by the total of all approving authorities combined. Mayoral appointees include 55% women, 30% women of color, and 52% people

of color, which overall is more diverse by gender and race compared to both Supervisorial appointees and total appointees.

This report is intended to advise the Mayor, Board of Supervisors, and other appointing authorities, as they select appointments for policy bodies of the City and County of San Francisco. In spirit of the 2008 City Charter Amendment that establishes this biennial Gender Analysis report requirement and the importance of diversity on San Francisco policy bodies, efforts to address gaps in diversity and inclusion should remain at the forefront when making appointments in order to accurately reflect the population of San Francisco.

# IV. Methodology and Limitations

This report focuses on City and County of San Francisco Commissions, Boards, Task Forces, Councils, and Committees that have the majority of members appointed by the Mayor and Board of Supervisors and that have jurisdiction limited to the City. The gender analysis reflects data from the policy bodies that provided information to the Department on the Status of Women through digital and paper survey.

Data was requested from 90 policy bodies and acquired from 84 different policy bodies and a total of 741 appointees. A Commissioner or Board member's gender identity, race/ethnicity, sexual orientation, disability status, and veteran status were among data elements collected on a voluntary basis. Data on lesbian, gay, bisexual, transgender, queer, or questioning (LGBTQ) identity, disability, and veteran status of appointees were incomplete or unavailable for some appointees but are included to the extent possible. As the fundamental objective of this report is to surface patterns of underrepresentation, every attempt has been made to reflect accurate and complete information in this report. Data for some policy bodies was incomplete, and all appointees who responded were included in the total demographic categories. Only policy bodies with full data on gender and race for all appointees were included in sections comparing demographics of individual bodies. It should be noted that for policy bodies with a small number of members, the change of a single individual greatly impacts the percentages of demographic categories. As such, these percentages should be interpreted with this in mind.

The surveyed policy bodies fall under two categories designated by the San Francisco Office of the City Attorney document entitled *List of City Boards, Commissions, and Advisory Bodies Created by Charter, Ordinance, or Statute.*<sup>8</sup> This document separates San Francisco policy bodies into two different categories. The first category includes Commissions and Boards with decision-making authority and whose members are required to submit financial disclosures with the Ethics Commission, and the second category encompasses Advisory Bodies whose members do not submit financial disclosures with the Ethics Commission. Depending on the analysis criteria in each section of this report, the surveyed policy bodies and appointees are either examined comprehensively as a whole or examined separately in the two categories designated by the Office of the City Attorney.

Data from the U.S. Census 2013-2017 American Community Survey 5-Year Estimates provides a comparison to the San Francisco population. Figures 26 and 27 in the Appendix display these population estimates by race/ethnicity and gender.

<sup>&</sup>lt;sup>8</sup> "List of City Boards, Commissions, and Advisory Bodies Created by Charter, Ordinance, or Statute," Office of the City Attorney, https://www.sfcityattorney.org/wp-content/uploads/2016/01/Commission-List-08252017.pdf, (August 25, 2017).

# **Appendix**

Figure 25: Policy Body Demographics, 2019<sup>9</sup>

Figure 25: Policy Body Demographics, 2019		Filled			Women	People
Policy Body	Total Seats	Seats	FY18-19 Budget	Women	of Color	of Color
Abatement Appeals Board	7	7	\$76,500,000	14%	0%	14%
Aging and Adult Services Commission	7	7	\$334,700,000	57%	33%	57%
Airport Commission	5	5	\$1,000,000,000	40%	50%	40%
Arts Commission	15	15	\$37,000,000	67%	50%	60%
Asian Art Commission	27	27	\$30,000,000	63%	71%	59%
Assessment Appeals Board No.1	8	5	\$663,423	20%	0%	20%
Assessment Appeals Board No.2	8	8	-	50%	75%	63%
Assessment Appeals Board No.3	8	4	-	50%	50%	50%
Ballot Simplification Committee	5	4	\$0	75%	33%	25%
Bayview Hunters Point Citizens Advisory Committee	12	9	\$0	33%	100%	67%
Board of Appeals	5	5	\$1,072,300	40%	50%	40%
Board of Examiners	13	13	\$0	0%	0%	46%
Building Inspection Commission	7	7	\$76,500,000	14%	0%	14%
Child Care Planning and Advisory Council	25	19	\$26,841	84%	50%	50%
Children and Families Commission (First 5)	9	8	\$28,002,978	100%	75%	75%
Children, Youth, and Their Families Oversight and Advisory Committee	11	10	\$155,224,346	50%	80%	75%
Citizen's Committee on Community Development	9	8	\$39,696,467	75%	67%	63%
City Hall Preservation Advisory Commission	5	5	\$0	60%	33%	20%
Civil Service Commission	5	4	\$1,262,072	50%	0%	25%
Commission on Community Investment and Infrastructure	5	5	\$745,000,000	60%	100%	100%
Commission on the Aging Advisory Council	22	15	\$0	80%	33%	31%
Commission on the Environment	7	6	\$27,280,925	67%	50%	50%
Commission on the Status of Women	7	7	\$8,048,712	100%	71%	71%
Dignity Fund Oversight and Advisory Committee	11	11	\$3,000,000	82%	33%	45%
Eastern Neighborhoods Citizens Advisory Committee	19	13	\$0	38%	40%	44%
Elections Commission	7	7	\$15,238,360	57%	25%	29%
Entertainment Commission	7	7	\$1,003,898	29%	50%	57%
Ethics Commission	5	4	\$6,458,045	100%	50%	50%
Film Commission	11	11	\$0	55%	67%	50%
Fire Commission	5	5	\$400,721,970	20%	100%	40%
Golden Gate Park Concourse Authority	7	6	\$0	50%	67%	75%

<sup>&</sup>lt;sup>9</sup> Figure 25 only includes policy bodies with complete data on gender for all appointees. Some bodies had incomplete data on race/ethnicity of appointees. For these, percentages for people of color are calculated out of known race/ethnicity.

Policy Body	Total Seats	Filled Seats	FY18-19 Budget	Women	Women of Color	People of Color
Health Authority (Plan Governing Board)	19	15	\$666,000,000	33%	80%	50%
Health Commission	7	7	\$2,200,000,000	43%	50%	86%
Health Service Board	7	6	\$11,632,022	33%	0%	50%
Historic Preservation Commission	7	7	\$53,832,000	43%	33%	14%
Housing Authority Commission	7	6	\$60,894,150	50%	100%	83%
Human Rights Commission	12	10	\$4,299,600	60%	100%	70%
Human Services Commission	5	5	\$529,900,000	40%	0%	40%
Immigrant Rights Commission	15	13	\$0	54%	86%	85%
In-Home Supportive Services Public Authority	13	9	\$70,729,667	44%	50%	56%
Juvenile Probation Commission	7	6	\$48,824,199	33%	100%	100%
Library Commission	7	7	\$160,000,000	71%	40%	57%
Local Homeless Coordinating Board	9	9	\$40,000,000	56%	60%	75%
Mayor's Disability Council	11	8	\$0	75%	17%	25%
Mental Health Board	17	15	\$184,962	73%	64%	73%
MTA Board of Directors and Parking Authority Commission	7	7	\$1,200,000,000	57%	25%	43%
Office of Early Care and Education Citizens' Advisory Committee	9	9	\$0	89%	50%	56%
Oversight Board (COII)	7	6	\$745,000,000	17%	100%	67%
Pedestrian Safety Advisory Committee	17	13	\$0	46%	17%	8%
Planning Commission	7	6	\$53,832,000	50%	67%	33%
Police Commission	7	7	\$687,139,793	43%	100%	71%
Port Commission	5	5	\$192,600,000	60%	67%	60%
Public Utilities Citizen's Advisory Committee	17	13	\$0	54%	14%	31%
Public Utilities Commission	5	3	\$1,296,600,000	67%	0%	0%
Public Utilities Rate Fairness Board	7	6	\$0	33%	100%	67%
Public Utilities Revenue Bond Oversight Committee	7	5	\$0	40%	50%	40%
Recreation and Park Commission	7	7	\$230,900,000	29%	50%	43%
Reentry Council	24	23	\$0	43%	70%	70%
Rent Board Commission	10	9	\$8,543,912	44%	25%	33%
Residential Users Appeal Board	3	2	\$0	0%	0%	50%
Retirement System Board	7	7	\$95,000,000	43%	67%	29%
Sentencing Commission	13	13	\$0	31%	25%	67%
Small Business Commission	7	7	\$2,242,007	43%	67%	43%
SRO Task Force	12	12	\$0	42%	25%	55%
Sugary Drinks Distributor Tax Advisory Committee	16	15	\$0	67%	70%	80%
Sunshine Ordinance Task Force	11	11	\$0	27%	67%	36%
Sweatfree Procurement Advisory Group	11	7	\$0	43%	67%	43%
Treasure Island Development Authority	7	6	\$18,484,130	50%	N/A	N/A

Policy Body	Total Seats	Filled Seats	FY18-19 Budget	Women	Women of Color	People of Color
Treasure Island/Yerba Buena Island Citizens Advisory	17	13	\$0	54%	N/A	N/A
Board						
Urban Forestry Council	15	13	\$153,626	8%	0%	0%
Veterans Affairs Commission	17	11	\$0	36%	50%	55%
War Memorial Board of Trustees	11	11	\$18,185,686	55%	33%	18%
Workforce Community Advisory Committee	8	4	\$0	100%	100%	100%
Youth Commission	17	16	\$305,711	56%	78%	75%

Source: SF DOSW Data Collection & Analysis, 2019.

Figure 26: San Francisco Population Estimates by Race/Ethnicity, 2017

Race/Ethnicity	Total		
	Estimate Percei		
San Francisco County California	864,263	-	
White, Not Hispanic or Latino	353,000	38%	
Asian	295,347	31%	
Hispanic or Latinx	131,949	14%	
Some other Race	64,800	7%	
Black or African American	45,654	5%	
Two or More Races	43,664	5%	
Native Hawaiian and Pacific Islander	3,226	0.3%	
Native American and Alaska Native	3,306	0.4%	

Source: 2017 American Community Survey 5-Year Estimates.

Figure 27: San Francisco Population Estimates by Race/Ethnicity and Gender, 2017

Race/Ethnicity	Total		Fen	nale	Male		
	Estimate	Percent	Estimate	Percent	Estimate	Percent	
San Francisco County California	864,263	-	423,630	49%	440,633	51%	
White, Not Hispanic or Latino	353,000	38%	161,381	17%	191,619	20%	
Asian	295,347	31%	158,762	17%	136,585	15%	
Hispanic or Latinx	131,949	14%	62,646	7%	69,303	7%	
Some Other Race	64,800	7%	30,174	3%	34,626	4%	
Black or African American	45,654	5%	22,311	2.4%	23,343	2.5%	
Two or More Races	43,664	5%	21,110	2.2%	22,554	2.4%	
Native Hawaiian and Pacific Islander	3,226	0.3%	1,576	0.2%	1,650	0.2%	
Native American and Alaska Native	3,306	0.4%	1,589	0.2%	1,717	0.2%	

Source: 2017 American Community Survey 5-Year Estimates.

City and County of San Francisco
Department on the Status of Women
25 Van Ness Avenue, Suite 240
San Francisco, California 94102
sfgov.org/dosw
dosw@sfgov.org
415.252.2570