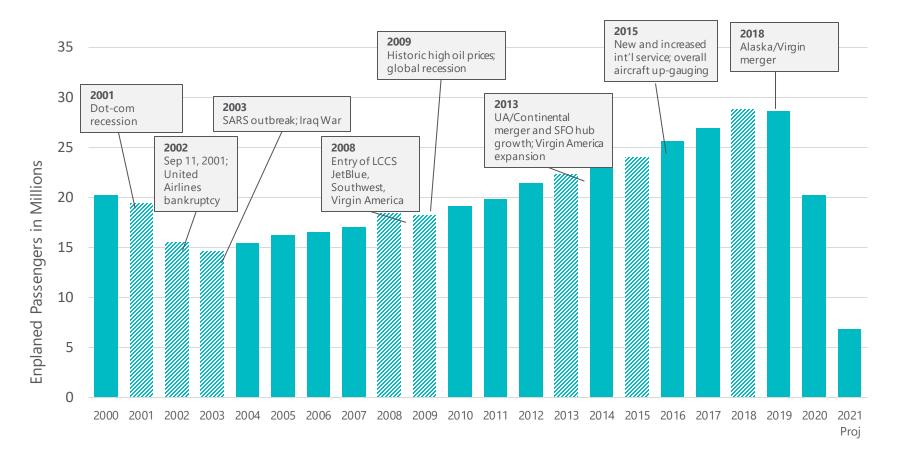
FY 2021/22 & FY 2022/23 Budget Overview

Ivar C. Satero Airport Director May 5, 2021



SFO Has Successfully Managed Through Past Aviation Industry Challenges

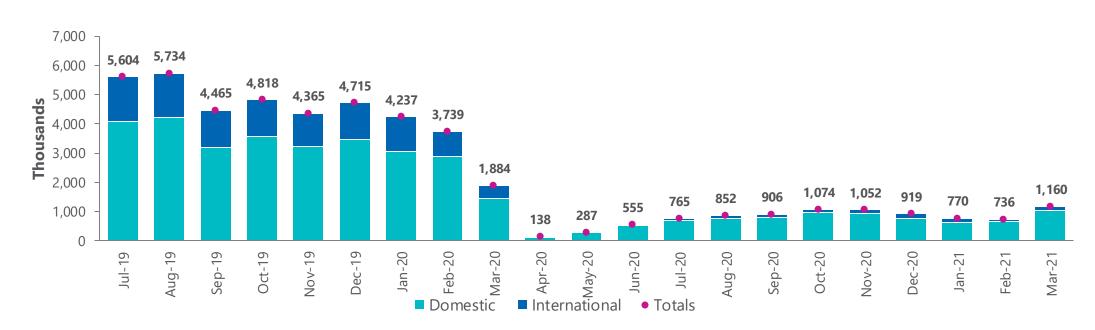
- Track record of strong traffic growth through financial and economic downturns
- 9 consecutive years of passenger growth from FY2010 to FY2018
- Leading Bay Area airport in international and domestic service
- As of CY 2019, SFO was:
 - 7th in U.S. in enplanements
 - 4th in U.S. in international enplanements





Impact of COVID-19 on Passenger Traffic

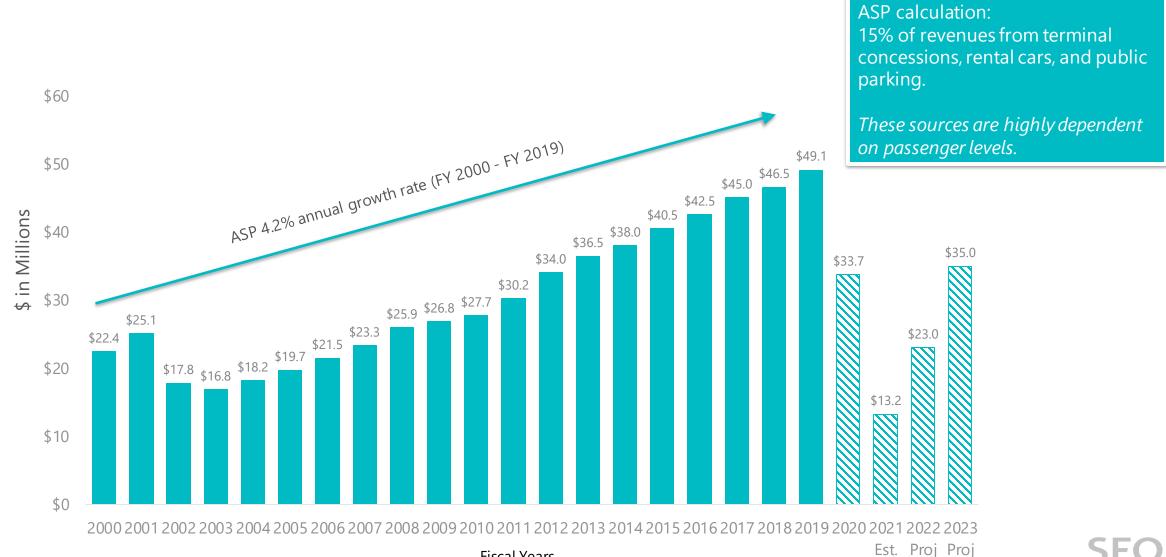
January 2019 – March 2021 Passengers



- SFO was experiencing positive traffic results in FY 2019/20 prior to the onset of COVID-19
- FYTD 2020/21 passenger traffic (through March 2021) is down 79% vs. FYTD 2019/20



Annual Service Payment (ASP) Impacted by Lower Concessions Revenues



Two-Year Operating Budget: Context & Priorities

Proposed Budget addresses impact of COVID-19 pandemic on airport revenues

Budget Context:

- Recovery is anticipated to be a multi-year process
- Current passenger traffic assumptions:
 - FY 2021/22 passenger traffic at 40% of FY 2018/19
 - FY 2022/23 passenger traffic at 59% of FY 2018/19

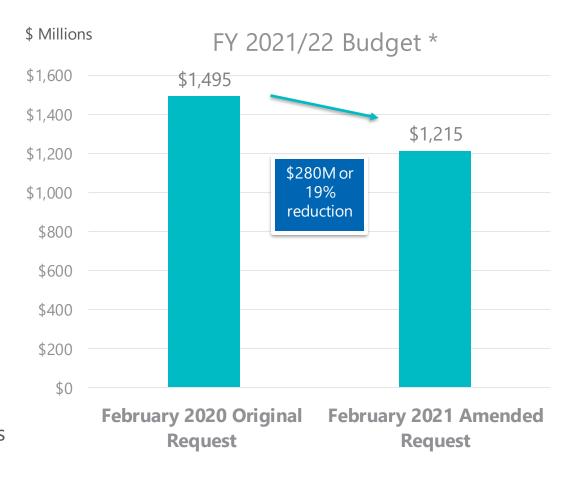
Budget Priorities:

- Support continued safety and security
- Provide necessary funding to meet operational needs
- Maintain Commission's existing workforce
- Keep airline costs competitive
- Preserve financial reserves



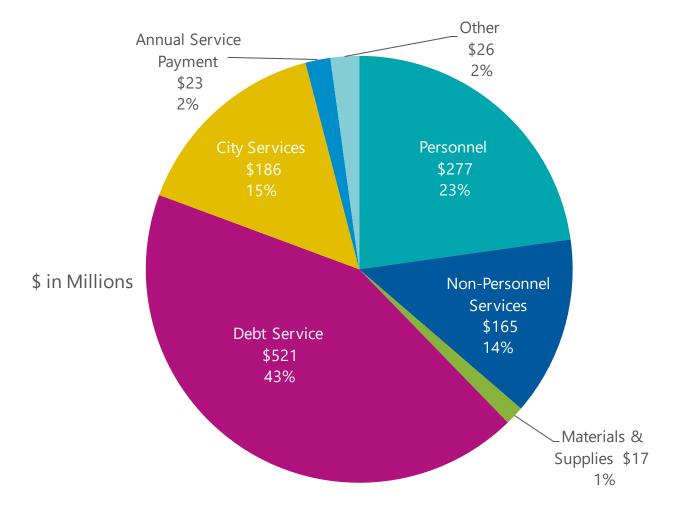
FY 2021/22 Operating Budget Reduced by 19% vs. Pre-COVID-19 Request

- Extensive efforts have been undertaken to reduce current year spending, with savings carried forward into the amended FY 2021/22 budget
- Reductions in FY 2021/22 budget from:
 - Savings in O&M from:
 - Hiring Freeze
 - Reductions in contractual services, work orders, materials and supplies
 - Savings in Debt Service from:
 - Reducing the size of the active Capital Plan by \$2.1Billion
 - Refunding existing bonds at lower interest rates
 - Restructuring May 2022 bond principal payments



^{*} Operating Budget as shown here excludes capital projects and grant funds, which are included in the Annual Appropriation Ordinance

Amended FY 2021/22 Operating Budget Request



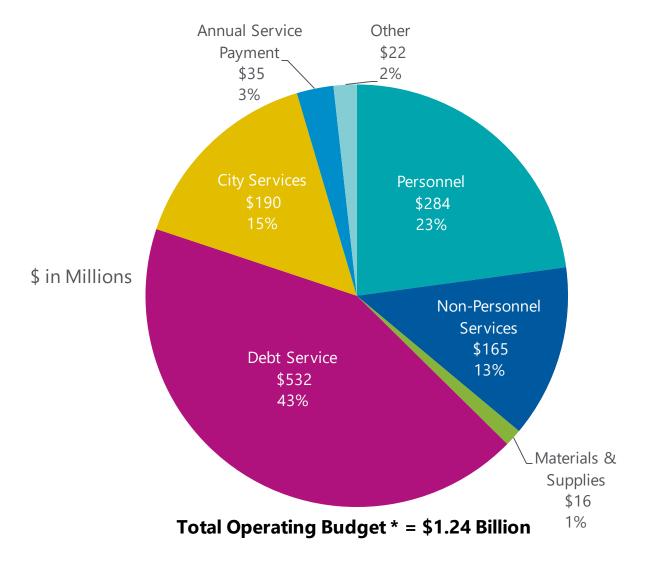
Total Operating Budget * = \$1.21 Billion

Largest Components of Operating Budget

- Debt service = 43%
- Personnel = 23%
- Services of Other City Depts = 15%
- Non-Personnel Services = 14%

SFO

Preliminary FY 2022/23 Operating Budget is 2% Higher than FY 2021/22



Largest Components of Operating Budget

- Debt service = 43%
- Personnel = 23%
- Services of Other City Depts = 15%
- Non-Personnel Services = 13%



^{*} Operating Budget as shown here excludes capital projects and grant funds, which are included in the Annual Appropriation Ordinance

SFO Populations Negatively Impacted by the Pandemic

Private Sector Workforce Small Businesses Pre-COVID, 44,000 private sector employees: **Concessions** 75% Black, Indigenous, and People of Color 69% of leases have owners headquartered in San Francisco and the Bay Area 9% Black or African American 40% of Airport's concession operated by Airport Concessions 18% Hispanic or Latinx Disadvantaged Business Enterprises (ACDBEs) 44% Asian/Pacific Islander Estimated 25% of all concessions sales by Black and Latinx Estimated 75% of private workforce was owners furloughed Most concessions closed in March 2020 Employees working fewer hours during limited Over 1/3 of concessions are still closed operations Open concessions – limited hours Construction Capital plan reduced by \$2.1 billion 112 projects fully or partially suspended \$218M of LBE dollars going to 263 LBE firms potentially affected

SFO Support for Negatively Impacted Populations

Private Sector Employees

- In-person and virtual (7 days a week) navigation support
 - Unemployment
 - Rent/housing stabilization
 - Disability
 - Food support
- 18-30% of Concessions Relief must go to payroll for workers
- Priority Rehire Program for furloughed employees
- Safety and Security Enhancements
 - Expanded and outdoor breakrooms
 - Face mask distribution and compliance checks
- On-site rapid COVID-19 testing and vaccination
- Incoming Opportunities For All (OFA) cohort targeting BIPOC youth

Small Businesses

Concessions

- Linkages to grants, loans, and other resources
- Concessions Rent Relief Program
 - Suspended Minimum Annual Guarantees
 - \$21.8M under CARES Act
 - \$5.9M under Airport Coronavirus
 Response Grant Program
 - Estimated \$24M under American Rescue
 Plan
- Plexiglass installation for Disadvantaged Business Enterprises

Construction

- Continued dedication to 40% small business participation on construction projects
- \$615M in active construction opportunities
- Addition of federally funded projects with Disadvantaged Business Enterprise opportunities





SFO

#SFOStrong

