

San Francisco Recreation & Parks



BOARD OF SUPERVISORS
BUDGET & APPROPRIATIONS COMMITTEE

June 16, 2021

RPD'S FOCUSED RESPONSE TO COVID



ENHANCED
CLEANING/DISINFECTION
PROTOCOLS



PARK RANGERS EDUCATED PUBLIC AND DISTRIBUTED MASKS



SOCIAL DISTANCING CIRCLES



FOOD PANTRIES & COVID TESTING AT PARKS AND REC CENTERS



INDIA BASIN TECH HUB



SLOW STREETS



SAFE SLEEPING VILLAGES



SUPPORTING KIDS

CHILD AND YOUTH SUPPORT DURING COVID



EMERGENCY CHILD & YOUTH CARE

500+ children served 37 RPD sites in the Spring of 2020 Installed wifi at 27 rec facilities



COMMUNITY HUBS INITIATIVE

258 children served 17 RPD sites



VIRTUAL PROGRAMMING

25 adult, youth, and tot programs
13 unique senior programs



SUMMER TOGETHER INITIATIVE

3,000 available camp slots 35 different day camps 30 sites around the city



SAFE PARKS AND PLAYGROUNDS

Adopted safety protocols and limited play capacity 50 handwashing stations

SUPPORTING SMALL BUSINESSES



OUTDOOR SPACES

Provided outdoor spaces for fitness providers and outdoor dining



WAIVED RENTAL FEES

Reduced/refunded fees for league providers



ROBUST OUTREACH

with the business community
to ensure they were aware of
opportunities to work on
projects within the
department

PLANNING FOR THE FUTURE



STRATEGIC PLAN



OPERATIONAL PLAN



CAPITAL PLAN



RACIAL EQUITY ACTION PLAN

Goals and Outcomes for Next 3-5 Years

- 2020 Health & Recovery Bond
- Support City resiliency and recovery
- Address Gaps, Inequities and Inefficiencies










IMPACTFUL INNOVATION WITH TECHNOLOGY

- Smart Parks Strategic Plan
- Online Reservation System
- S.F. One Stop Permit Center
- Technology solutions to promote play in the city
- Expanded Online Outreach and Video Conferencing
- New park evaluation app to improve park maintenance needs
- Digitizing manual processes
- Expanding use of data dashboards



IMPACTFUL INNOVATION IN OUR PARKS



Reverse Osmosis
Recycled Water for
Urban Parkland



SMART Irrigation Controllers



Soil Moisture Sensors



Golden Gate Park
Worm Composting



Nursery Inventory and Management Application



Wildlife Cameras



Counting Technology

CLOSING IDENTIFIED INEQUITIES & GAPS




Access to free, child and youth programming coordinated across the city

- Summer Together
- Regular Equity
 Programming: Requity,
 Peace Parks, TLC
- Museums for All
- Drowning Prevention Program



Digital Inequality

- Expanding access to public wifi at Rec Centers
- India Basin Tech Hub offering free Wi-Fi & Device Lending



Open/Green Space Inequality

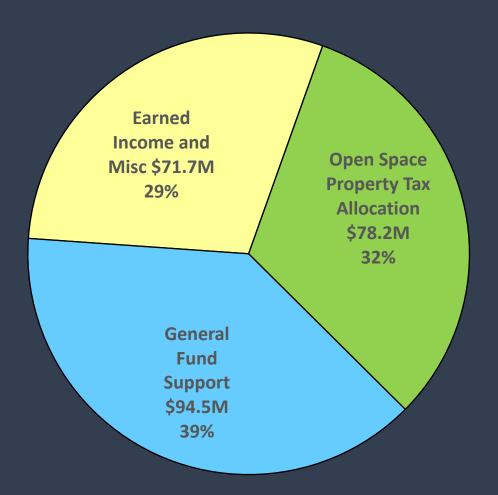
- Acquiring properties in densely populated areas
- Park Stop expansion
- New Rec Center at Herz playground and upgrades to GGP Senior Center

RPD BUDGET PRINCIPLES

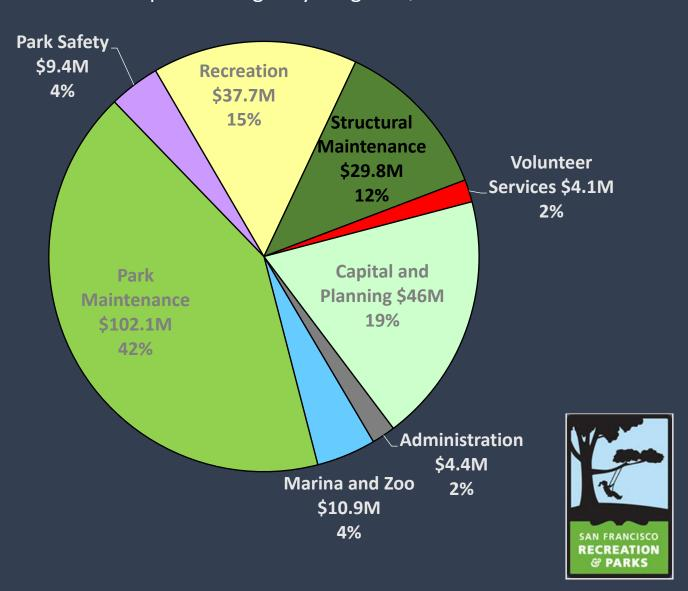
- 1. Make budget choices over the next 24 months that adapt to COVID-19 public health guidance and which most directly align with the Department's strategic plan and commitment to equity.
- 2. Continue the essential role parks played during the pandemic by ensuring our spaces remain safe, clean, and accessible.
- 3. Preserve programs and services that support equitable park access, recreation and youth development for high-needs families and vulnerable populations.
- 4. Honor voter investment in parks and facilities by minimizing cuts to dedicated funding for maintenance.
- 5. Uphold our responsibility as environmental stewards.
- 6. Pursue new ideas and partnerships that improve service delivery, operational efficiency and replace earned revenues impacted by COVID-19.
- 7. Continue to support and cultivate a diverse, connected, and engaged workforce that delivers outstanding service.

RPD FY 21-22 PROPOSED BUDGET

FY21-22 Proposed Budget By Source \$244.3M



FY21-22 Proposed Budget by Program \$244.3M



LEADING WITH OUR VALUES

- **RESPECT** We honor each other, the park users we serve, and the land we steward.
- **RESILIENCE** We address challenges with empathy, perspective, and determination. We creatively adapt to change.
- **RELATIONSHIPS** Our greatest strength lies in the teamwork and trust we cultivate with our colleagues, our park partners, and the park users we serve.
- RESPONSIVENESS We communicate openly, honestly, and reliably
- **RESULTS** Because of our efforts our City is more livable; visitors revel in their experiences and return.





EVALUATING AND MEASURING CONTRACT PERFORMANCE

- Request For Proposals Process
- Park, Recreation, Open Space Advisory Committee (PROSAC)
- Capital Planning Committee
- General Obligation Bond Oversight Committee (GOBOC)
- Rec and Park Commission
- Performance Reporting to Funder and to State for grants
- City Controller's Office
- City Attorney's Office
- Board of Supervisors
- Mayor's Office
- MOUs, Grant Agreements, Leases



MEASURING TO ENSURE THE GREATEST IMPACT FOR RESIDENTS

- Park Scores
- Strategic Plan with Equity Metrics
- Racial Equity Action Plan
- Performance Measurement (metrics and dashboards in most divisions)
- Counting Technology
- Surveys and Evaluations
 - Customer satisfaction survey of class participants
 - System for Observing Play And Recreation in Community (SOPARC)
 - Community Hubs Evaluation
- ...continuously measuring and managing!



PUBLIC ENGAGEMENT AND INVOLVEMENT

- 250,000 hours of Volunteer time in parks
- **Park openings**
- **RPD** budget town hall
- **Updated RPD website**
- **RPD** eNewsletter
- Youth stewardship program
- And more opportunities for the public to engage.















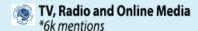
Instagram (@sfrecpark)
10k followers & 1.2 million reaches

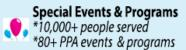
Youtube (@sf rec park) 800 followers & 15k views

I Left My Park in San Francisco 1 podcast episode & 1,000 listens

eNewsletters 155,000 contacts with 1.2 million opens









*COVID impacted











