



San Francisco Public Library

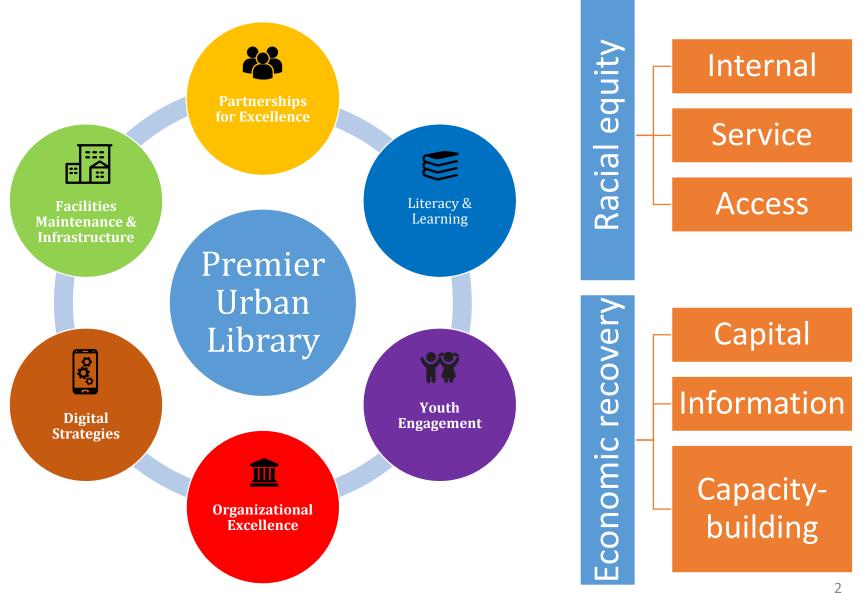
SAN FRANCISCO PUBLIC LIBRARY

FYs 22 & 23 Budget

June 16, 2021



FY22 & FY23 Budget Priorities



SFPL Budget Overview

- FY22: \$171.2M
 - $\circ~$ Following FY21 cuts of \$24.1M and FY22 cuts of \$12.1M from last cycle
 - \circ \$13.7M more than FY22 adopted budget
- FY23: \$172.3M
- Financial empowerment approach to revenues
 - Continuing with fine free SFPL
 - Seeking forgiveness of uncollectible debts
 - \circ $\,$ Free printing and copying

FABULOUSLY FINE FREE San Francisco Public Library







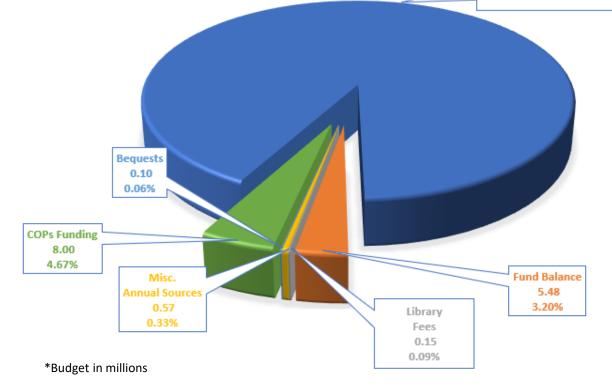
SFPL Budget Sources

| Source Type (budget in millions) | FY21 Budget | FY22 Mayor Phase Budget | FY23 Mayor Phase Budget |
|-------------------------------------|----------------|----------------------------|----------------------------|
| Library Preservation Fund | 147.06 | 156.89 | 171.50 |
| Fund Balance | 3.80 | 5.48 | 0.00 |
| Library Fines & Fees | 0.15 | 0.15 | 0.15 |
| Misc. Annual Sources | 0.59 | 0.57 | 0.57 |
| Bequests | 0.10 | 0.10 | 0.10 |
| COPs Funding | - | 8.00 | 0.00 |
| Total | 151.70 | 171.19 | 172.32 |

SOURCES FY 22 MAYOR PHASE BUDGET

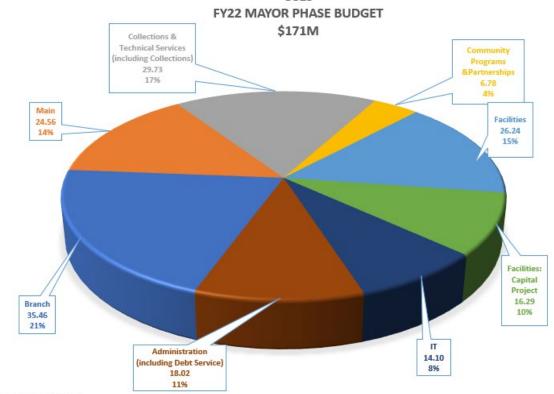
\$171M

Library Preservation Fund 156.89 91.65%



SFPL Budget Uses by Division

| SFPL Division Budgets (in millions) | FY21 Budget | FY22 Budget Mayor Phase | FY23 Budget Mayor Phase | SFPL Division | FY21 Net FTE | FY22 Mayor Phase Net FTE | FY23 Mayor Phase Net FTE |
|--|-------------|----------------------------|----------------------------|-----------------------------------|-----------------|--------------------------------|--------------------------------|
| Branch | 32.64 | 35.46 | 35.64 | Branch | 251.47 | 252.26 | 252.14 |
| Main Collections & Technical Services | 24.11 | 24.56 | 25.27 | Main | 170.47 | 164.56 | 164.52 |
| (including Collections) | 28.09 | 29.73 | 30.81 | Collections & Technical Services | 60.55 | 60.49 | 60.44 |
| Community Programs & Partnerships | 5.43 | 6.78 | 6.88 | Community Programs & Partnerships | 30.71 | 31.77 | 31.77 |
| Facilities | 24.05 | 26.24 | 26.43 | Facilities | 117.44 | 122.13 | 122.09 |
| Facilities: Capital Project | 6.85 | 16.29 | 10.23 | IT | 32.85 | 32.90 | 32.90 |
| IT | 14.11 | 14.10 | 14.34 | Administration | 36.68 | 38.54 | 38.74 |
| Administration (including Debt Service) | 16.43 | 18.02 | 22.72 | Net Total FTE | 700.17 | 702.65 | 702.60 |
| Total | 151.70 | 171.19 | 172.32 | USES | | | |



*Budget in millions

SFPL – Organizational Excellence



- Reduce bias and pursue a more racially just organization through training (Racial Equity Action Plan implementation) and personnel (new DEI position)
- Implementation and maintenance of recent investments (RFID, TBS, POSS, AMHS)
- Continued transparency and clean documentation for Friends and for Commission, including compliance with Executive Directive 20-02 and Controller recommendations

SFPL – Rebuilding for Resilience



- Facilities investments for state of good repair, safe and healthy workplaces, and climate resilience
- Mission Branch Renovation
- Chinatown Branch Renovation
- Ocean View Branch New Construction
- Investments in cultural sector grants and financial empowerment through work orders

SFPL – Impact-Driven Innovation



- Book vending machine pilots at Dogpatch and Hunters View (FY22) and Treasure Island (FY23)
- Youth Engaged in Library Leadership (YELL) expansion and connection to YouthWorks
- Scholars at Home investment in low-income families
- Outreach and engagement with immigrant communities proximate to the Main